Virginia

January 2024 thru December 2024 Filings (Compared to January 2023 thru December 2023)

2024 Overall GRAND TOTAL	Distribution of Caseload		Change*		Percentage (%) of Caselo	Percentage (%) of Caseload		
<b>2,389,215</b> <sup>+134,464</sup>	Criminal	312,873	13%	3.6% ▲	+10,951	Criminal	2023 13.4%	2024 13.1%
2,505,215	Traffic	1,368,116	57%	6.5% ▲	+83,717	Traffic	57.0%	57.3%
2024	Civil	657,763	28%	6.1% ▲	+37,792	Civil	27.5%	27.5%
2023	<b>Civil Commitments</b>	50,463	2%	4.1% ▲	+2,004	<b>Civil Commitments</b>	2.1%	2.1%
	GRAND TOTAL	2,389,215	100%	6.0% ▲	+134,464	GRAND TOTAL	100%	100%

Absolute Chang	% Change	Change	Summary	Code	Case Type Description	Division
+10,77	+6.3%	<b>A</b>	182,749	M	Misdemeanor	Criminal
-1,58	-1.9%	▼	82,033	F	Felony	.i iii iii iai
+1,32	+5.2%	<b>A</b>	26,474	CA	Capias	
+39	+3.0%	<b>A</b>	13,590	SC	Show Cause	
+6	+0.9%	<b>A</b>	7,770	CV	Civil Violation	
-3	-18.0%	▼	137	MO	Motion	
+1	+9.1%	<b>A</b>	120	RL	Restricted Operators License	
+10,95	3.6%		312,873		Total	
+71,22	+7.0%	<b>A</b>	1,082,840	I	Infraction	Traffic
+12,24	+5.0%	<b>A</b>	255,619	M	Misdemeanor	ilailic
-28	-3.0%	▼	9,234	CA	Capias	
+48	+7.4%	<b>A</b>	7,054	SC	Show Cause	
+58	+14.8%	<b>A</b>	4,508	CV	Civil Violation	
+21	+5.4%	<b>A</b>	4,083	F	Felony	
-40	-9.2%	▼	3,984	0	Other	
-13	-25.7%	<u>.</u>	402	MO	Motion	
-20	-34.6%	· ·	392	RL	Restricted Operators License	
+83,71	6.5%	<u> </u>	1,368,116	IXL	Total	
+56,88	+27.2%	<b>A</b>	266,091	WD	Warrant in Debt	Civil
+1,05	+0.6%	<b>A</b>	173,827	GA	Garnishment	Civil
-17,18	-12.6%	_	118,809	UD	Unlawful Detainer	
+1	+0.1%	×	20,964	ОТ	Other	
-13	-1.1%	▼	12,608	AL	Admin License	
+24	+2.0%	À	12,293	PP	Preliminary Protective Order	
+43	+4.7%		9,692	PO	Protective Order	
-37	-4.9%	-	7,227	SC	Show Cause	
-1,23	-15.7%	· ·	6,601	DT	Detinue	
-1,23 -91	-12.8%	. ·		MJ	Motion for Judgment	
+22	+3.9%	<b>X</b>	6,190	IN		
-50	-8.7%	•	5,950	AJ	Interrogatory Abstract	
			5,273			
-	-0.1%		3,708	IM	Impoundment	
-8	-2.3%		3,604	BF	Bond Forfeiture	
-38	-21.0%	<b>V</b>	1,443	ZO	Zoning Violation	
+4	+4.3%	<b>A</b>	1,075	TA	Tenants Assertion	
-12	-14.3%	•	770	OC	Overweight	
-11	-15.1%	▼	635	CC	Counter Claim	
-2	-6.8%	▼	274	CA	Capias	
-3	-11.8%	▼	247	PR	Petition-Restore Arms	
-1	-7.8%	▼	190	MC	Motor Carrier	
+2	+18.2%	<b>A</b>	143	IC	Interrogatory-Not	
-1	-24.6%	▼	46	RL	Restricted Operators License	
-1	-25.8%	<b>V</b>	46	TH	Third Party Claim	
+	+26.7%	<b>A</b>	19	CR	Cross Claim	
+	+116.7%	<b>A</b>	13	BT		Petition to Require Blood Test Mechanic's Lien Detinue Seizure
+	+22.2%	<b>A</b>	11	ML		
+	+75.0%	_ _	7	DZ		
+	+200.0%	<u></u>	3	DS	Distress Seizure	
+	+50.0%	_	3	SR	Emergency Substantial Risk Order	
+	. 50.070	<u> </u>	1	AT		
+	6.1%		<u> </u>	AI	Attachinent	Attachment

<sup>\*</sup> Compared to same time period as previous year

<sup>\*\*</sup> Case Type Categories are defined in the 2017 Virginia Judicial Workload Assessment

Virginia

January 2024 thru December 2024 Filings (Compared to January 2023 thru December 2023)

			Summary	Change	% Change	<b>Absolute Change</b>
Civil	Mental Commitment	MC	21,697	<b>A</b>	+3.8%	+800
Commitments	Temporary Detention Order	TD	16,235	<b>A</b>	+2.6%	+404
Commitments	Emergency Custody Order	EC	7,549	<b>A</b>	+2.4%	+179
	Other	OT	4,279	<b>A</b>	+17.7%	+642
	Medical Emergency Temporary Detention Order	MT	386	▼	-8.1%	-34
	Petition	PT	290	<b>A</b>	+6.2%	+17
	Medical Emergency Custody Order	ME	27		-12.9%	-4
	Total		50,463	<b>A</b>	4.1%	+2,004
	GRAND TOTAL		2,389,215	<b>A</b>	6.0%	+134,464
Eilings by Major C	aca Catagomitt					
Filings by Major C	ase Category**		Summary	Change	% Change	Absolute Change
	ase Category**		Summary 86,116	Change	% Change	Absolute Change
Category	ase Category**			J	3	_
Category Felony	ase Category**		86,116	J	-1.6%	-1,371
Category Felony Garnishment			86,116 179,777	J	-1.6% +0.7%	-1,371 +1,280
Category Felony Garnishment General Civil	/iolation		86,116 179,777 282,269	<b>A</b>	-1.6% +0.7% +24.0%	-1,371 +1,280 +54,604
Category Felony Garnishment General Civil Infraction/Civil V	/iolation Commitments		86,116 179,777 282,269 1,100,062	<b>A A V</b>	-1.6% +0.7% +24.0% +6.9%	-1,371 +1,280 +54,604 +71,322
Category Felony Garnishment General Civil Infraction/Civil V Involuntary Civil	/iolation Commitments		86,116 179,777 282,269 1,100,062 4,569	<b>A A V</b>	-1.6% +0.7% +24.0% +6.9% +16.9%	-1,371 +1,280 +54,604 +71,322 +659
Felony Garnishment General Civil Infraction/Civil V Involuntary Civil Landlord /Tenan	/iolation Commitments nt		86,116 179,777 282,269 1,100,062 4,569 119,884	A A V	-1.6% +0.7% +24.0% +6.9% +16.9% -12.5%	-1,371 +1,280 +54,604 +71,322 +659 -17,139

21,985

2,389,215

**Protective Orders** 

**GRAND TOTAL** 

+3.2%

6.0%

+681

+134,464

 $<sup>\</sup>ensuremath{^{*}}$  Compared to same time period as previous year

<sup>\*\*</sup> Case Type Categories are defined in the 2017 Virginia Judicial Workload Assessment

Chesapeake
District: 1 FIPS: 550

January 2024 thru December 2024 Filings (Compared to January 2023 thru December 2023)

2024 Overall GRAND TOTAL Distribution of Caseload Change\* Percentage (%) of Caseload 2023 12.8% 2024 +2,71712% -2.9% **T** Criminal 11.8% 52,905 Criminal 6,253 -187 35.8% 36% 18,946 18.9% ▲ +3,018 31.7% Civil Civil -0.5% **T** 26,563 50% -139 53.2% 50.2% 2024 **Civil Commitments** 2% 2023 2.2% +25 **Civil Commitments** 2.2% 1,143 2.2% **GRAND TOTAL** 52,905 100% +2,717 5.4% ▲ **GRAND TOTAL** 100% 100%

Civil         Warrant in Debt Garnishment         WD         10,830         ▲         +16.1%           Garnishment         GA         8,911         ▼         -3.8%           Unlawful Detainer         UD         3,538         ▼         −19.4%           Other         OT         541         ▼         −1.8%           Zoning Violation         20         463         ▼         −39.5%           Preliminary Protective Order         PP         411         Å         +3.3%           Show Cause         SC         387         ▼         −11.8%           Protective Order         PP         411         Å         +3.3%           Show Cause         SC         387         ▼         −11.8%           Protective Order         PP         369         Å         +17.1%           Admin License         AL         307         Å         +9.6%           Abstract         AJ         162         ▼         -34.7%           Intergation         BT         105         ▼         -30.5%           Intergation         MJ         108         ▼         -31.6%           Bond Foreiture         BF         105         ▼         -30.5%	Division	Case Type Description	Code	Summary	Change	% Change	Absolute Change
Felony	Criminal	Misdemeanor	M	3,188	<b>A</b>	+4.6%	+14
Show Cause	Criminal	Felony	F	2,269	▼	-13.4%	-35
Show Cause		Capias	CA		<b>A</b>	+13.1%	+7
Civil Violation   Civ   45			SC		▼	-24.6%	-4
Restricted Operators License		Civil Violation	CV		▼	-11.8%	-(
Traffic		Restricted Operators License	RL	1	<b>A</b>	-	+
Infraction			-	6,253	▼	-2.9%	-187
Misdemeanor	Troffic	Infraction	I		<b>A</b>	+38.6%	+3,56
Civil Violation	Hailic	Misdemeanor	M		<b>A</b>	+7.5%	+32
Capias		Civil Violation	CV	830	▼	-50.0%	-83
Felony		Capias	CA		<b>A</b>	+12.1%	+4
Other   Show Cause   SC   79   ▼   -37.3%			F		▼		-3
Show Cause   RL   2   2   3   3   3   3   4   16.1%			0		<b>A</b>		+
Restricted Operators License   RL   2							-4
Total						31.370	
Civil         Warrant in Debt Gamishment         WD         10,830         ▲ +16.1%           Gamishment         GA         8,911         ▼ -3.8%           Unlawful Detainer         UD         3,538         ▼ -19.4%           Other         OT         541         ▼ -18%           Zoning Violation         ZO         463         ▼ -39.5%           Preliminary Protective Order         PP         411         ▲ +3.3%           Show Cause         SC         387         ▼ -11.8%           Protective Order         PO         369         ▲ +17.1%           Admin License         AL         307         ▲ +9.6%           Abstract         AJ         162         ▼ -34.7%           Interrogatory         IN         144         ▲ +27.4%           Detinue         DT         122         ▼ -6.9%           Motion for Judgment         MJ         108         ▼ -31.6%           Bond Forfeiture         BF         105         ▼ -30.5%           Impoundment         IM         55         ▼ -28.6%           Overweight         OC         53         A +112.0%           Tenants Assertion         TA         31         A +6.9%			1/12			18.9%	+3,01
Garnishment	C: 'I		WD				+1,50
Unlawful Detainer	CIVII						-35
Other				3 538			-85
Zoning Violation							-1
Preliminary Protective Order							-30
Show Cause   SC   387   V   -11.8%							+1
Protective Order							+ 1. -5:
Admin License     Abstract     Abstract     Abstract     Al     162     Interrogatory     IN     144     A     +27.4%     Detinue     DT     122     V     -6.9%     Motion for Judgment     MJ     108     Bond Forfeiture     BF     105     Impoundment     IM     55     V     -30.5%     Impoundment     Overweight     OC     53     A     +112.0%     Tenants Assertion     TA     31     A     +6.9%     Petition-Restore Arms     PR     9     A     +12.5%     Counter Claim     CC     8     Capias     CA     3     Third Party Claim     Third Party Claim     Cross Claim     Interrogatory-Not     Interrogatory-Not     Restricted Operators License     Mechanic's Lien     MC     1     Mechanic's Lien     Total  Civil  Temporary Detention Order  Total  T					·		
Abstract							+54
Interrogatory					_		+2
Detinue					•		-8
Motion for Judgment   MJ   108   ▼   -31.6%     Bond Forfeiture   BF   105   ▼   -30.5%     Impoundment   IM   55   ▼   -28.6%     Overweight   OC   53   ▲ +112.0%     Tenants Assertion   TA   31   ▲ +6.9%     Petition-Restore Arms   PR   9   ▲ +12.5%     Counter Claim   CC   8   ▼   -55.6%     Capias   CA   3   ▼   -57.1%     Third Party Claim   TH   3   ⊕     Cross Claim   CR   1   ⊕     Interrogatory-Not   IC   1   ▲   −     Restricted Operators License   RL   1   ▲   −     Mechanic's Lien   ML   0   ▼   -100.0%     Total   26,563   ▼   -0.5%     Civil ommitments   Temporary Detention Order   EC   374   ▼   -1.6%     Mental Commitment   MC   311   ▼   -4.9%     Other   Other   Other   DE   417   26   ▲   +160.0%     Medical Emergency Temporary Detention Order   MT   14   ▼   -26.3%     Petition   PT   1   ▲   −							+3
Bond Forfeiture					•		-
Impoundment							-5
Overweight					▼		-4
Tenants Assertion					▼		-2
Petition-Restore Arms			OC	53	<b>A</b>		+2
Counter Claim		Tenants Assertion	TA	31	<b>A</b>	+6.9%	+
Counter Claim		Petition-Restore Arms	PR	9	<b>A</b> .	+12.5%	+
Capias         CA         3         ▼         -57.1%           Third Party Claim         TH         3         ⊕           Cross Claim         CR         1         ⊕           Interrogatory-Not         IC         1         ▲         -           Restricted Operators License         RL         1         ▲         -           Mechanic's Lien         ML         0         ▼         -100.0%           Total         26,563         ▼         -0.5%           Temporary Detention Order         TD         417         ▲         +9.7%           Emergency Custody Order         EC         374         ▼         -1.6%           Mental Commitment         MC         311         ▼         -4.9%           Other         OT         26         ▲         +160.0%           Medical Emergency Temporary Detention Order         MT         14         ▼         -26.3%           Petition         PT         1         ▲         -26.3%		Counter Claim	CC		▼	-55.6%	-1
Third Party Claim Cross Claim Cross Claim Interrogatory-Not Restricted Operators License Mechanic's Lien  Total  Civil Commitments  Temporary Detention Order Mental Commitment Other Other Medical Emergency Temporary Detention Order Medical Emergency Temporary Detention Order Mental Commitment NC Medical Emergency Temporary Detention Order Medical Emergency Temporary Detention Order Petition  TH 3 CR 1  A   1  A   1  A   1  A   1  A   1  A   1  A   1  A		Capias	CA		▼		
Cross Claim			TH		$\leftrightarrow$		
Interrogatory-Not   IC			CR	1	$\Leftrightarrow$		
Restricted Operators License   ML		The second secon		1	<b>A</b>	_	+
Mechanic's Lien				1	_	_	+
Total   26,563   ▼				Ó	_	-100.0%	
Civil Temporary Detention Order TD 417			1412	26 563	<u> </u>		-139
Emergency Custody Order  Mental Commitment  Other  Medical Emergency Temporary Detention Order  Petition  Emergency Custody Order  MC  374  -1.6%  374  -4.9%  -4.9	Ciil		TD		·		+37
Mental Commitment       MC       311       ▼       -4.9%         Other       OT       26       ▲       +160.0%         Medical Emergency Temporary Detention Order       MT       14       ▼       -26.3%         Petition       PT       1       ▲       -		For any or an Country de Country			-		-1
Other OT 26	commitments				· ·		-1
Medical Emergency Temporary Detention Order MT 14 ▼ -26.3% Petition PT 1 ▲ -					•		+1
Petition PT 1 A -					-		+ 1
				14	<b>V</b>	-20.3%	
Madical Forgon and Contacts Co				1	_	100.004	+ 7
Medical Emergency Custody Order         ME         0         ▼ -100.0%           Total         1,143         ▲ 2.2%			IVIE		<u>▼</u>		-2 +25

<sup>\*</sup> Compared to same time period as previous year

<sup>\*\*</sup> Case Type Categories are defined in the 2017 Virginia Judicial Workload Assessment

Chesapeake
District: 1 FIPS: 550

January 2024 thru December 2024 Filings (Compared to January 2023 thru December 2023)

	Summary	Change	% Change	Absolute Change
GRAND TOTAL	52,905	<b>A</b>	5.4%	+2,717
Filings by Major Case Category**				
Category	Summary	Change	% Change	<b>Absolute Change</b>
Felony	2,433	▼	-13.8%	-388
Garnishment	9,055	<b>A</b>	-3.5%	-324
General Civil	11,095	▼	+14.9%	+1,435
Infraction/Civil Violation	13,809	<b>A</b>	+25.0%	+2,760
Involuntary Civil Commitments	27	<b>A</b>	+170.0%	+17
Landlord /Tenant	3,569	▼	-19.2%	-848
Misdemeanor	8,228	<b>A</b>	+2.0%	+161
Other	3,909	<b>A</b>	-4.0%	-163
Protective Orders	780	<b>A</b>	+9.4%	+67
GRAND TOTAL	52,905	<b>A</b>	5.4%	+2,717

<sup>\*</sup> Compared to same time period as previous year

<sup>\*\*</sup> Case Type Categories are defined in the 2017 Virginia Judicial Workload Assessment

January 2024 thru December 2024 Filings (Compared to January 2023 thru December 2023)

Virginia Beach
District: 2 FIPS: 810

2024 Overall GRAND TOTAL Distribution of Caseload Change\* Percentage (%) of Caseload 2023 11.7% 2024 -2,494 11.3% 11% -5.2% **▼** Criminal 123,752 Criminal 13,955 -765 41% 40.6% 50,225 -5.3% **▼** -2,79242.0% Civil Civil 57,782 47% 2.3% 🔺 +1,31444.7% 46.7% 2024 **Civil Commitments** 1% 2023 1,790 -12.3% **T** -251 **Civil Commitments** 1.6% 1.4% **GRAND TOTAL** 123,752 100% -2.0% **T** -2,494**GRAND TOTAL** 100% 100%

Division	Case Type Description	Code	Summary	Change	% Change	Absolute Change
Criminal	Misdemeanor	M	8,528	▼	-2.8%	-250
Criminal	Felony	F	3,701	▼	-13.7%	-590
	Capias	CA	877	<b>A</b>	+12.6%	+98
	Civil Violation	CV	640	▼	-0.8%	-5
	Show Cause	SC	209	▼	-7.9%	-18
	Total		13,955	▼	-5.2%	-765
Traffic	Infraction	I	36,090	▼	-3.6%	-1,343
	Misdemeanor	M	12,244	▼	-8.7%	-1,162
	Capias	CA	1,084	▼	-0.4%	-4
	Show Cause	SC	439	<b>A</b>	+7.9%	+32
	Other	0	341	▼	-11.9%	-46
	Civil Violation	CV	23		-91.9%	-261
	Restricted Operators License	RL	4_	<u> </u>	-66.7%	-8
	Total		50,225	▼	-5.3%	-2,792
Civil	Garnishment	GA	22,332	<b>A</b>	+11.7%	+2,345
O.O.	Warrant in Debt	WD	17,382	<b>A</b>	+18.4%	+2,697
	Unlawful Detainer	UD	8,675	▼	-27.3%	-3,251
	Motion for Judgment	MJ	2,065	▼	-11.1%	-257
	Abstract	AJ	1,359	<b>A</b>	+24.5%	+267
	Admin License	AL	1,162	▼	-16.6%	-231
	Other	OT	943	▼	-4.1%	-40
	Show Cause	SC	827	▼	-2.1%	-18
	Preliminary Protective Order	PP	705	▼	-0.8%	-6
	Protective Order	PO	608	▼	-1.3%	-8
	Interrogatory	IN	499	▼	-5.1%	-27
	Bond Forfeiture	BF	465	▼	-2.9%	-14
	Detinue	DT	412	▼	-20.5%	-106
	Impoundment	IM	108	▼	-25.5%	-37
	Tenants Assertion	TA	97	<b>A</b>	+9.0%	+8
	Counter Claim	CC	54	▼	-11.5%	-7
	Overweight	OC	50	<b>_</b>	+16.3%	+7
	Capias	CA	15	▼	-34.8%	-8
	Petition-Restore Arms	PR	12	▼	-7.7%	-1
	Third Party Claim	TH	5	▼	-16.7%	-1
	Cross Claim	CR	3	<b>A</b>	+200.0%	+2
	Mechanic's Lien	ML	2	<b>A</b>	-	+2
	Restricted Operators License	RL	2		100.007	-
	Petition to Require Blood Test	ВТ	0	<u>▼</u>	-100.0%	-2
	Total		57,782		2.3%	+1,314
Civil	Mental Commitment	MC	1,110	▼	-5.4%	-63
Commitments	Temporary Detention Order	TD	473	▼	-25.0%	-158
	Other	OT	118	<b>A</b>	+1.7%	+2
	Emergency Custody Order	EC	77	▼	-35.8%	-43
	Petition	PT	11	<b>A</b>	-	+11
	Medical Emergency Temporary Detention Order	MT	1_	<u></u>		_
	Total		1,790	▼	-12.3%	-251
	GRAND TOTAL		123,752	▼	-2.0%	-2,494

<sup>\*</sup> Compared to same time period as previous year

<sup>\*\*</sup> Case Type Categories are defined in the 2017 Virginia Judicial Workload Assessment

January 2024 thru December 2024 Filings (Compared to January 2023 thru December 2023)

**Virginia Beach**District: 2 FIPS: 810

Filings by Major Case Category**				
Category	Summary	Change	% Change	Absolute Change
Felony	3,701	▼	-13.7%	-590
Garnishment	22,831	<b>A</b>	+11.3%	+2,318
General Civil	19,923	<b>A</b>	+13.3%	+2,332
Infraction/Civil Violation	37,144	▼	-4.2%	-1,648
Involuntary Civil Commitments	129	<b>A</b>	+11.2%	+13
Landlord /Tenant	8,772	▼	-27.0%	-3,243
Misdemeanor	20,778	▼	-6.4%	-1,420
Other	9,161	▼	-2.6%	-242
Protective Orders	1,313	▼	-1.1%	-14
GRAND TOTAL	123,752	▼	-2.0%	-2,494

<sup>\*</sup> Compared to same time period as previous year

<sup>\*\*</sup> Case Type Categories are defined in the 2017 Virginia Judicial Workload Assessment

**Portsmouth** District: 3 FIPS: 740

January 2024 thru December 2024 Filings (Compared to January 2023 thru December 2023)

2024 Overall GRAND TOTAL	Distribution of Caseloa	d		Chang	je*	Percentage (%) of Caselo	Percentage (%) of Caseload		
<b>31,240</b> +1,295	Criminal	4.116	13%	-3.2% ▼	-137	Criminal	<u>2023</u> 14.2%	2024 13.2%	
31,240	Traffic	14,024	45%	15.7% ▲	+1,898	Traffic	40.5%	44.9%	
2024	Civil	12,503	40%	-3.8% ▼	-489	Civil	43.4%	40.0%	
2023	<b>Civil Commitments</b>	597	2%	4.0% ▲	+23	<b>Civil Commitments</b>	1.9%	1.9%	
	GRAND TOTAL	31,240	100%	4.3% ▲	+1,295	GRAND TOTAL	100%	100%	

Division	Case Type Description	Code	Summary	Change	% Change	Absolute Change
Criminal	Misdemeanor	M	2,312	▼	-1.2%	-28
Cilililiai	Felony	F	1,263	▼	-11.0%	-156
	Capias	CA	377	<b>A</b>	+4.1%	+15
	Show Cause	SC	107	<b>A</b>	+81.4%	+48
	Civil Violation	CV	57	▼	-21.9%	-16
	Total		4,116	▼	-3.2%	-137
Traffic	Infraction	I	11,984	<b>A</b>	+14.9%	+1,553
Haine	Misdemeanor	M	1,476	<b>A</b>	+14.0%	+181
	Civil Violation	CV	200	<b>A</b>	+6,566.7%	+197
	Capias	CA	183	<b>A</b>	+7.0%	+12
	Show Cause	SC	162	▼	-21.4%	-44
	Restricted Operators License	RL	16	▼	-20.0%	-4
	Felony	F	2	<b>A</b>	-	+2
	Other	0	1	<b>A</b>	_	+1
	Total		14,024	<b>A</b>	15.7%	+1,898
Civil	Warrant in Debt	WD	3,968	<b>A</b>	+36.4%	+1,058
CIVII	Unlawful Detainer	UD	3,758	▼	-12.5%	-539
	Garnishment	GA	2,711	▼	-20.8%	-712
	Other	OT	602	▼	-6.5%	-42
	Motion for Judgment	MJ	468	▼	-7.9%	-40
	Preliminary Protective Order	PP	293	▼	-13.1%	-44
	Protective Order	PO	251	▼	-25.3%	-85
	Abstract	AJ	110	▼	-19.1%	-26
	Show Cause	SC	101	▼	-16.5%	-20
	Interrogatory	IN	72	▼	-21.7%	-20
	Admin License	AL	61	▼	-10.3%	-7
	Detinue	DT	52	<b>A</b>	+33.3%	+13
	Bond Forfeiture	BF	16	<b>A</b>	+6.7%	+1
	Counter Claim	CC	14	▼	-51.7%	-15
	Tenants Assertion	TA	14	▼	-22.2%	-4
	Capias	CA	7	▼	-41.7%	-5
	Petition-Restore Arms	PR	3	$\leftrightarrow$		-
	Overweight	OC	1	<b>A</b>	-	+1
	Restricted Operators License	RL	1	<b>A</b>	-	+1
	Impoundment	IM	0	▼	-100.0%	-2
	Third Party Claim	TH	0	▼	-100.0%	-2
	Total		12,503	▼	-3.8%	-489
Civil	Emergency Custody Order	EC	334	▼	-4.8%	-17
Commitments	Mantal Camanitanant	MC	232	<b>A</b>	+26.8%	+49
Commitments	Other	ОТ	31	▼	-18.4%	-7
	Temporary Detention Order	TD	0	▼	-100.0%	-2
	Total		597	<b>A</b>	4.0%	+23
	GRAND TOTAL		31,240	<b>A</b>	4.3%	+1,295

<sup>\*</sup> Compared to same time period as previous year

<sup>\*\*</sup> Case Type Categories are defined in the 2017 Virginia Judicial Workload Assessment

**Portsmouth**District: 3 FIPS: 740

January 2024 thru December 2024 Filings (Compared to January 2023 thru December 2023)

Filings by Major Case Category**				
Category	Summary	Change	% Change	Absolute Change
Felony	1,265	<b>A</b>	-10.9%	-154
Garnishment	2,783	▼	-20.8%	-732
General Civil	4,497	<b>A</b>	+29.6%	+1,027
Infraction/Civil Violation	12,243	<b>A</b>	+16.5%	+1,736
Involuntary Civil Commitments	31	▼	-18.4%	-7
Landlord /Tenant	3,772	▼	-12.6%	-543
Misdemeanor	3,805	<b>A</b>	+4.1%	+150
Other	2,300	▼	-2.3%	-53
Protective Orders	544	▼	-19.2%	-129
GRAND TOTAL	31,240	<b>A</b>	4.3%	+1,295


<sup>\*</sup> Compared to same time period as previous year

<sup>\*\*</sup> Case Type Categories are defined in the 2017 Virginia Judicial Workload Assessment

Norfolk

January 2024 thru December 2024 Filings (Compared to January 2023 thru December 2023)

District: 4 FIPS: 710



Division	Case Type Description	Code	Summary	Change	% Change	Absolute Change
Criminal	Misdemeanor	M	7,379	<b>A</b>	+17.7%	+1,11(
Cililina	Felony	F	2,733	▼	-0.2%	- 5
	Show Cause	SC	419	<b>A</b>	+21.4%	+74
	Capias	CA	183	▼	-13.7%	-29
	Civil Violation	CV	142	<b></b>	+13.6%	+17
	Total		10,856	<b>A</b>	12.0%	+1,167
Traffic	Infraction	I	36,518	<b>A</b>	+52.9%	+12,630
Hanne	Misdemeanor	M	4,568	<b>A</b>	+19.0%	+729
	Show Cause	SC	261	<b>A</b>	+87.8%	+122
	Other	0	225	▼	-10.7%	-27
	Felony	F	121	<b>A</b>	+12.0%	+13
	Restricted Operators License	RL	28	▼	-42.9%	-21
	Capias	CA	9	▼	-60.9%	-14
	Civil Violation	CV	2		+100.0%	+1
	Total		41,732	<b>A</b>	47.5%	+13,433
Civil	Garnishment	GA	13,063	▼	-27.4%	-4,918
CIVII	Warrant in Debt	WD	11,073	<b>A</b>	+15.3%	+1,470
	Unlawful Detainer	UD	7,948	▼	-19.3%	-1,900
	Other	ОТ	1,869	<b>A</b>	+4.1%	+73
	Preliminary Protective Order	PP	948	▼	-0.6%	-6
	Protective Order	PO	816	<b>A</b>	+3.7%	+29
	Abstract	AJ	652	▼	-14.4%	-110
	Show Cause	SC	512	▼	-31.6%	-237
	Bond Forfeiture	BF	294	▼	-10.6%	-35
	Admin License	AL	241	<b>A</b>	+18.1%	+37
	Interrogatory	IN	208	▼	+11.8%	+22
	Motion for Judgment	MJ	190	▼	-21.2%	-51
	Detinue	DT	174	▼	-24.0%	-55
	Tenants Assertion	TA	120	<b>A</b>	+13.2%	+14
	Counter Claim	CC	36	<b>A</b>	+5.9%	+2
	Impoundment	IM	14	<b>A</b>	+40.0%	+4
	Third Party Claim	TH	7	▼	-12.5%	-1
	Capias	CA	3	▼	-40.0%	-2
	Petition-Restore Arms	PR	2	▼	-50.0%	-2
	Overweight	OC	1	▼	-50.0%	-1
	Detinue Seizure	DZ	0	▼	-100.0%	-1
	Interrogatory-Not	IC	0	▼	-100.0%	-1
	Restricted Operators License	RL	0	▼	-100.0%	-2
	Total		38,171	▼	-12.9%	-5,671
Civil	Emergency Custody Order	EC	264	<b>A</b>	+22.8%	+49
	Mental Commitment	MC	252	▼	-18.2%	-56
ommitments	Temporary Detention Order	TD	98	<b>A</b>	+75.0%	+42
	Petition	PT	43	▼	-41.9%	-31
	Other	ОТ	34	▼	-47.7%	-31
	Medical Emergency Custody Order	ME	1	<b>A</b>	-	+1
	Medical Emergency Temporary Detention Order	MT	0	▼	-100.0%	-9
	Total		692	▼	-4.8%	-35
	GRAND TOTAL		91,451	<b>A</b>	10.8%	+8,894

<sup>\*</sup> Compared to same time period as previous year

<sup>\*\*</sup> Case Type Categories are defined in the 2017 Virginia Judicial Workload Assessment

January 2024 thru December 2024 Filings (Compared to January 2023 thru December 2023)

Norfolk
District: 4 FIPS: 710

Filings by Major Case Category**				
Category	Summary	Change	% Change	Absolute Change
Felony	2,854	<b>A</b>	+0.3%	+8
Garnishment	13,271	▼	-26.9%	-4,896
General Civil	11,626	▼	+13.4%	+1,374
Infraction/Civil Violation	36,888	<b>A</b>	+52.0%	+12,620
Involuntary Civil Commitments	77	▼	-44.6%	-62
Landlord /Tenant	8,068	▼	-18.9%	-1,886
Misdemeanor	11,975	▼	+17.9%	+1,816
Other	4,928	<b>A</b>	-2.0%	-103
Protective Orders	1,764	<b>A</b>	+1.3%	+23
GRAND TOTAL	91,451	<b>A</b>	10.8%	+8,894

<sup>\*</sup> Compared to same time period as previous year

<sup>\*\*</sup> Case Type Categories are defined in the 2017 Virginia Judicial Workload Assessment

**Franklin City**District: 5 FIPS: 620

January 2024 thru December 2024 Filings (Compared to January 2023 thru December 2023)

2024 Overall GRAND TOTAL	Distribution of Caseload		Change*			Percentage (%) of Caseload		
+718							2023	<u>2024</u>
3.976	Criminal	954	24%	14.8% ▲	+123	Criminal	25.5%	24.0%
	Traffic	1,962	49%	38.0% ▲	+540	Traffic	43.6%	49.3%
2024	Civil	992	25%	3.5% ▲	+34	Civil	29.4%	24.9%
2023	<b>Civil Commitments</b>	68	2%	44.7% ▲	+21	<b>Civil Commitments</b>	1.4%	1.7%
	GRAND TOTAL	3,976	100%	22.0% ▲	+718	GRAND TOTAL	100%	100%

## Filings by Division & Code

Division	Case Type Description	Code	Summary	Change	% Change	Absolute Change
Cuincinal	Misdemeanor	M	503	•	+10.3%	+47
Criminal	Felony	F	281	<b>A</b>	+67.3%	+113
	Capias	CA	120	▼	-23.1%	-36
	Show Cause	SC	29	▼	-19.4%	-7
	Civil Violation	CV	21	<b>A</b>	+40.0%	+6
	Total		954	<b>A</b>	14.8%	+123
Traffic	Infraction	I	1,506	<b>A</b>	+44.1%	+461
Haine	Misdemeanor	M	442	<b>A</b>	+20.8%	+76
	Capias	CA	12	<b>A</b>	+100.0%	+6
	Civil Violation	CV	2	▼	-33.3%	-1
	Felony	F	0	▼	-100.0%	-1
	Show Cause	SC	0	▼	-100.0%	-1
	Total		1,962	<b>A</b>	38.0%	+540
Civil	Warrant in Debt	WD	281	<b>A</b>	+33.8%	+71
	Garnishment	GA	277	▼	-9.2%	-28
	Unlawful Detainer	UD	205	$\Leftrightarrow$		-
	Other	OT	83	<b>A</b>	-19.4%	-20
	Detinue	DT	35	▼	-31.4%	-16
	Preliminary Protective Order	PP	28	<b>A</b>	+16.7%	+4
	Motion for Judgment	MJ	20	<b>A</b>	-	+20
	Admin License	AL	18	<b>A</b>	+5.9%	+1
	Protective Order	PO	15	<b>A</b>	+7.1%	+1
	Show Cause	SC	8	$\leftrightarrow$		-
	Bond Forfeiture	BF	7	$\leftrightarrow$		-
	Abstract	AJ	6	▼	-25.0%	-2
	Interrogatory	IN	3	$\Leftrightarrow$		-
	Impoundment	IM	2	$\leftrightarrow$		-
	Third Party Claim	TH	2	<b>A</b>	-	+2
	Capias	CA	1	<b>A</b>	-	+1
	Petition-Restore Arms	PR	1	<b>A</b>	-	+1
	Tenants Assertion	TA	0		-100.0%	-1
	Total		992	<b>A</b>	3.5%	+34
Civil	Emergency Custody Order	EC	34	<b>A</b>	+47.8%	+11
Commitments	Temporary Detention Order	TD	34	<b>A</b>	+88.9%	+16
	Mental Commitment	MC	0	▼	-100.0%	-6
	Total		68	<b>A</b>	44.7%	+21
	GRAND TOTAL		3,976	<b>A</b>	22.0%	+718

Category	Summary	Change	% Change	Absolute Change
Felony	281	•	+66.3%	+112
Garnishment	280	▼	-9.1%	-28
General Civil	339	<b>A</b>	+29.4%	+77
Infraction/Civil Violation	1,529	<b>A</b>	+43.8%	+466
Landlord /Tenant	205	▼	-0.5%	-1
Misdemeanor	945	<b>A</b>	+15.0%	+123

<sup>\*</sup> Compared to same time period as previous year

<sup>\*\*</sup> Case Type Categories are defined in the 2017 Virginia Judicial Workload Assessment

**Franklin City**District: 5 FIPS: 620

January 2024 thru December 2024 Filings (Compared to January 2023 thru December 2023)

GRAND TOTAL	3,976	<b>A</b>	22.0%	+718
Protective Orders	43	<b>A</b>	+13.2%	+5
Other	354	<b>_</b>	-9.2%	-36

<sup>\*</sup> Compared to same time period as previous year

**Isle of Wight**District: 5 FIPS: 093

January 2024 thru December 2024 Filings (Compared to January 2023 thru December 2023)

2024 Overall GRAND TOTAL		Distribution of Caseload			Change*		Percentage (%) of Caselo	Percentage (%) of Caseload	
10,558	+623	Criminal Traffic	1,052 7.140	10% 68%	21.5% <b>▲</b> 2.8% <b>▲</b>	+186	Criminal Traffic	2023 8.7% 69.9%	2024 10.0% 67.6%
2024 2023		Civil Civil Commitments	2,296 70	22% 1%	10.8% ▲ 40.0% ▲	+224 +20	Civil Commitments	20.9% 0.5%	21.7% 0.7%
		GRAND TOTAL	10,558	100%	6.3% ▲	+623	GRAND TOTAL	100%	100%

# Filings by Division & Code

Division	Case Type Description	Code	Summary	Change	% Change	<b>Absolute Change</b>
Criminal	Misdemeanor	M	568	<b>A</b>	+8.0%	+42
Criminal	Felony	F	370	<b>A</b>	+56.8%	+134
	Capias	CA	54	<b>A</b>	+20.0%	+9
	Civil Violation	CV	32	<b>A</b>	+39.1%	+9
	Show Cause	SC	28	▼	-22.2%	-8
	Total		1,052	<b>A</b>	21.5%	+186
Traffic	Infraction	I	5,375	<b>A</b>	+3.0%	+157
Haine	Misdemeanor	M	1,535	<b>A</b>	+5.2%	+76
	Capias	CA	181	▼	-18.5%	-41
	Show Cause	SC	34	<b>A</b>	+3.0%	+1
	Felony	F	12	<b>A</b>	+20.0%	+2
	Civil Violation	CV	2	▼	-60.0%	-3
	Other	0	1		-	+1
	Total		7,140	<b>A</b>	2.8%	+193
Civil	Warrant in Debt	WD	934	<b>A</b>	+39.6%	+265
CIVII	Garnishment	GA	586	<b>A</b>	+7.1%	+39
	Unlawful Detainer	UD	449	▼	-25.9%	-157
	Admin License	AL	75	<b>A</b>	+2.7%	+2
	Other	ОТ	58	<b>A</b>	+23.4%	+11
	Protective Order	PO	44	<b>A</b>	+100.0%	+22
	Preliminary Protective Order	PP	41	<b>A</b>	+156.3%	+25
	Abstract	AJ	18	<b>A</b>	+20.0%	+3
	Detinue	DT	18	▼	-14.3%	-3
	Show Cause	SC	18	<b>A</b>	+200.0%	+12
	Bond Forfeiture	BF	16	<b>A</b>	+300.0%	+12
	Impoundment	IM	15	▼	-16.7%	-3
	Interrogatory	IN	9	▼	-35.7%	-5
	Motion for Judgment	MJ	6	▼	-14.3%	-1
	Capias	CA	4	<b>A</b>	+100.0%	+2
	Counter Claim	CC	1	<b>A</b>	-	+1
	Emergency Substantial Risk Order	SR	1	<b>A</b>	-	+1
	Interrogatory-Not	IC	1	<b>A</b>	-	+1
	Petition-Restore Arms	PR	1	<b>A</b>	-	+1
	Tenants Assertion	TA	1	▼	-50.0%	-1
	Overweight	ОС	0		-100.0%	-3
	Total		2,296		10.8%	+224
Civil	Temporary Detention Order	TD	52	<b>A</b>	+23.8%	+10
Commitments	Emergency Custody Order	EC	18	<b>A</b>	+125.0%	+10
	Total		70	<b>A</b>	40.0%	+20
	GRAND TOTAL		10,558	<b>A</b>	6.3%	+623

Category	Summary	Change	% Change	Absolute Change
Felony	382	<b>A</b>	+55.3%	+136
Garnishment	595	▼	+6.1%	+34
General Civil	968	<b>A</b>	+37.3%	+263

<sup>\*</sup> Compared to same time period as previous year

<sup>\*\*</sup> Case Type Categories are defined in the 2017 Virginia Judicial Workload Assessment

January 2024 thru December 2024 Filings (Compared to January 2023 thru December 2023)

Isle o	f Wight
District: 5	FIPS: 093

GRAND TOTAL	10,558	<b>A</b>	6.3%	+623
Protective Orders	85	<b>A</b>	+123.7%	+47
Other	564	<b>A</b>	+3.9%	+21
New to Workload Study	1	<b>A</b>	-	+1
Misdemeanor	2,103	<b>A</b>	+5.9%	+118
Landlord /Tenant	450	▼	-26.0%	-158
Infraction/Civil Violation	5,410	<b>A</b>	+3.1%	+161

<sup>\*</sup> Compared to same time period as previous year

<sup>\*\*</sup> Case Type Categories are defined in the 2017 Virginia Judicial Workload Assessment

**Southampton** District: 5 FIPS: 175

January 2024 thru December 2024 Filings (Compared to January 2023 thru December 2023)

	2024 Overall GRAND	TOTAL	Distribution of Caseloa	d		Change*		Percentage (%) of Caseload		
		-662							<u>2023</u>	<u>2024</u>
	11,960	002	Criminal	569	5%	19.0% ▲	+91	Criminal	3.8%	4.8%
	,		Traffic	10,326	86%	-7.7% <b>▼</b>	-864	Traffic	88.7%	86.3%
2	024		Civil	1,018	9%	11.6% ▲	+106	Civil	7.2%	8.5%
2	023		<b>Civil Commitments</b>	47	0%	11.9% ▲	+5	<b>Civil Commitments</b>	0.3%	0.4%
			GRAND TOTAL	11,960	100%	-5.2% ▼	-662	GRAND TOTAL	100%	100%

# Filings by Division & Code

Division	Case Type Description	Code	Summary	Change	% Change	Absolute Change
Criminal	Misdemeanor	M	371	<b>A</b>	+21.6%	+66
Cililliai	Felony	F	144	<b>A</b>	+48.5%	+47
	Capias	CA	24	▼	-35.1%	-13
	Show Cause	SC	16	▼	-48.4%	-15
	Civil Violation	CV	14	<b>A</b>	+75.0%	+6
	Total		569	<b>A</b>	19.0%	+91
Traffic	Infraction	I	8,902	▼	-8.0%	-772
Hailic	Misdemeanor	M	1,196	▼	-3.2%	-40
	Capias	CA	184	▼	-16.7%	-37
	Show Cause	SC	39	▼	-22.0%	-11
	Felony	F	3	<b>A</b>	+50.0%	+1
	Civil Violation	CV	2	▼	-60.0%	-3
	Restricted Operators License	RL	0	▼	-100.0%	-2
	Total		10,326	▼	-7.7%	-864
Civil	Warrant in Debt	WD	401	<b>A</b>	+29.8%	+92
CIVII	Garnishment	GA	298	<b>A</b>	+8.4%	+23
	Unlawful Detainer	UD	135	▼	-11.8%	-18
	Other	OT	77	<b>A</b>	+6.9%	+5
	Preliminary Protective Order	PP	29	▼	-9.4%	-3
	Protective Order	PO	24	▼	-7.7%	-2
	Admin License	AL	20	<b>A</b>	+122.2%	+11
	Impoundment	IM	8	<b>A</b>	+300.0%	+6
	Interrogatory	IN	6	▼	-33.3%	-3
	Show Cause	SC	5	<b>A</b>	+66.7%	+2
	Overweight	OC	4	<b>A</b>	-	+4
	Abstract	AJ	3	▼	-70.0%	-7
	Detinue	DT	3	▼	-50.0%	-3
	Bond Forfeiture	BF	2	$\leftrightarrow$		-
	Tenants Assertion	TA	2	<b>A</b>	-	+2
	Motion for Judgment	MJ	1	▼	-50.0%	-1
	Petition-Restore Arms	PR	0	▼	-100.0%	-2
	Total		1,018	<b>A</b>	11.6%	+106
Civil	Temporary Detention Order	TD	29	<b>A</b>	+11.5%	+3
ommitments	Emergency Custody Order	EC	18	<b>A</b>	+12.5%	+2
ominitinents	Total		47	<b>A</b>	11.9%	+5
	GRAND TOTAL		11,960	▼	-5.2%	-662

Category	Summary	Change	% Change	<b>Absolute Change</b>
Felony	147	<b>A</b>	+48.5%	+48
Garnishment	304	▼	+7.0%	+20
General Civil	412	▼	+28.0%	+90
Infraction/Civil Violation	8,922	<b>A</b>	-7.9%	-765
Landlord /Tenant	137	<b>A</b>	-10.5%	-16
Misdemeanor	1,567	▼	+1.6%	+24
Other	418	<b>A</b>	-12.2%	-58

<sup>\*</sup> Compared to same time period as previous year

<sup>\*\*</sup> Case Type Categories are defined in the 2017 Virginia Judicial Workload Assessment

**Southampton**District: 5 FIPS: 175

January 2024 thru December 2024 Filings (Compared to January 2023 thru December 2023)

 Protective Orders
 53
 ▼
 -8.6%
 -5

 GRAND TOTAL
 11,960
 ▼
 -5.2%
 -662

<sup>\*</sup> Compared to same time period as previous year

<sup>\*\*</sup> Case Type Categories are defined in the 2017 Virginia Judicial Workload Assessment

January 2024 thru December 2024 Filings (Compared to January 2023 thru December 2023)

Suffolk
District: 5 FIPS: 800

2024 Overall GRAND TOTAL Distribution of Caseload Change\* Percentage (%) of Caseload 2023 17.7% 2024 +2,49716% 4.2% ▲ 16.4% Criminal 3,670 +147Criminal 22,360 37% 37.1% 8,295 23.3% +1,56533.9% Civil Civil 9,829 44% 8.6% 🔺 +776 45.6% 44.0% 2024 **Civil Commitments** 3% 2.5% 2023 1.6% ▲ **Civil Commitments** 2.8% 566 +9 **GRAND TOTAL** 22,360 100% 12.6% ▲ +2,497**GRAND TOTAL** 100% 100%

Division	Case Type Description	Code	Summary	Change	% Change	<b>Absolute Change</b>
Criminal	Misdemeanor	M	2,230	<b>A</b>	+5.5%	+117
Criminai	Felony	F	1,049		+5.2%	+52
	Capias	CA	221	<b>A</b>	+5.7%	+12
	Show Cause	SC	94	. ▼	-25.4%	-32
	Civil Violation	CV	76	▼	-2.6%	-2
	Total		3,670	<b>A</b>	4.2%	+147
Traffic	Infraction	I	4,650	<b>A</b>	+11.4%	+475
Hallic	Misdemeanor	M	2,238		+25.8%	+459
	Civil Violation	CV	1,135	<b>A</b>	+143.6%	+669
	Capias	CA	181	▼	-17.4%	-38
	Show Cause	SC	75		-5.1%	-4
	Felony	F	16		+33.3%	+4
	Total		8,295	<b>A</b>	23.3%	+1,565
Civil	Warrant in Debt	WD	4,027		+26.0%	+832
CIVII	Garnishment	GA	2,834	<b>A</b>	+6.0%	+161
	Unlawful Detainer	UD	1,417	▼	-4.9%	-73
	Other	OT	412	<b>A</b>	+6.5%	+25
	Preliminary Protective Order	PP	185		-2.1%	-4
	Protective Order	PO	143	<b>A</b>	+10.0%	+13
	Zoning Violation	ZO	129	▼	-18.4%	-29
	Overweight	OC	113	<b>A</b>	+32.9%	+28
	Show Cause	SC	112			-
	Detinue	DT	106	▼	-50.5%	-108
	Abstract	AJ	93		-38.8%	-59
	Admin License	AL	88		-2.2%	-2
	Motor Carrier	MC	59	<b>A</b>	+18.0%	+9
	Interrogatory	IN	46		+7.0%	+3
	Motion for Judgment	MJ	39		-23.5%	-12
	Tenants Assertion	TA	15		+87.5%	+7
	Counter Claim	CC	6		-33.3%	-3
	Capias	CA	2	. ▼	-50.0%	-2
	Bond Forfeiture	BF	1		-88.9%	-8
	Impoundment	IM	1	<b>A</b>	-	+1
	Petition-Restore Arms	PR	1	▼	-66.7%	-2
	Third Party Claim	TH	0		-100.0%	-1
	Total		9,829	-	8.6%	+776
Civil	Temporary Detention Order	TD	229		-14.9%	-40
Commitments	Emergency Custody Order	EC	180		+24.1%	+35
	Mental Commitment	MC	147		+7.3%	+10
	Medical Emergency Temporary Detention Order	MT	7		+133.3%	+4
	Medical Emergency Custody Order	ME	3			-
	Total		566	<b>A</b>	1.6%	+9
	GRAND TOTAL		22,360	<b>A</b>	12.6%	+2,497

<sup>\*</sup> Compared to same time period as previous year

<sup>\*\*</sup> Case Type Categories are defined in the 2017 Virginia Judicial Workload Assessment

January 2024 thru December 2024 Filings (Compared to January 2023 thru December 2023)

Suffolk
District: 5 FIPS: 800


Filings by Major Case Category**				
Category	Summary	Change	% Change	Absolute Change
Felony	1,065	<b>A</b>	+5.6%	+56
Garnishment	2,880	<b>A</b>	+6.0%	+164
General Civil	4,260	▼	+21.3%	+749
Infraction/Civil Violation	6,033	<b>A</b>	+24.3%	+1,179
Landlord /Tenant	1,432	<b>A</b>	-4.4%	-66
Misdemeanor	4,597	<b>A</b>	+13.5%	+547
Other	1,765	<b>A</b>	-7.4%	-141
Protective Orders	328	<b>A</b>	+2.8%	+9
GRAND TOTAL	22,360	<b>A</b>	12.6%	+2,497

<sup>\*</sup> Compared to same time period as previous year

**Brunswick** 

January 2024 thru December 2024 Filings (Compared to January 2023 thru December 2023)

District: 6 FIPS: 025



#### Filings by Division & Code

	- Code					
Division	Case Type Description	Code	Summary	Change	% Change	<b>Absolute Change</b>
Criminal	Misdemeanor	M	350	<b>A</b>	+0.6%	+2
Criminal	Felony	F	158	<b>A</b>	+51.9%	+54
	Capias	CA	30	<b>A</b>	+114.3%	+16
	Show Cause	SC	23	<b>A</b>	+21.1%	+4
	Civil Violation	CV	18	<b>A</b>	+63.6%	+7
	Total		579	<b>A</b>	16.7%	+83
Traffic	Infraction	I	21,687	<b>A</b>	+11.7%	+2,276
Trairic	Misdemeanor	M	5,283	<b>A</b>	+1.4%	+73
	Felony	F	16	<b>A</b>	+60.0%	+6
	Capias	CA	13	<b>A</b>	+85.7%	+6
	Civil Violation	CV	5	$\leftrightarrow$		-
	Restricted Operators License	RL	3	<b>A</b>	-	+3
	Other	0	1	<b>A</b>	-	+1
	Show Cause	SC	1	<b>A</b>	-	+1
	Total		27,009	<b>A</b>	9.6%	+2,366
Civil	Warrant in Debt	WD	448	<b>A</b>	+60.6%	+169
Civii	Garnishment	GA	286	<b>A</b>	+9.2%	+24
	Unlawful Detainer	UD	99	<b>A</b>	+23.8%	+19
	Admin License	AL	32	<b>A</b>	+39.1%	+9
	Other	ОТ	27	<b>_</b>	-25.0%	-9
	Overweight	ОС	20	▼	-23.1%	-6
	Preliminary Protective Order	PP	16	<b>A</b>	+6.7%	+1
	Motor Carrier	MC	14	<b>A</b>	+75.0%	+6
	Impoundment	IM	10	<b>A</b>	+400.0%	+8
	Bond Forfeiture	BF	6	▼	-40.0%	-4
	Detinue	DT	6	<b>A</b>	+50.0%	+2
	Motion for Judgment	MJ	4	_ _	+100.0%	+2
	Protective Order	PO	4	▼	-42.9%	-3
	Interrogatory	IN	3	<b>A</b>	+50.0%	+1
	Show Cause	SC	2	_	-	+2
	Tenants Assertion	TA	1	<u> </u>	_	+1
	Abstract	AJ	Ö	<u>−</u> ▼	-100.0%	-2
	Petition-Restore Arms	PR	0	· <b>▼</b>	-100.0%	-1
	Total		978	<b>A</b>	28.9%	+219
Civil	Temporary Detention Order	TD	23	▼	-14.8%	-4
Commitments	Emergency Custody Order	EC	7	▼	-30.0%	-3
Commitments	Mental Commitment	MC	1	▼	-50.0%	-1
	Total		31	▼	-20.5%	-8
	GRAND TOTAL		28,597	<b>A</b>	10.3%	+2,660
			•			

Category	Summary	Change	% Change	<b>Absolute Change</b>
Felony	174	<b>A</b>	+52.6%	+60
Garnishment	289	<b>A</b>	+9.5%	+25
General Civil	466	<b>A</b>	+60.1%	+175
Infraction/Civil Violation	21,745	<b>A</b>	+11.7%	+2,284

<sup>\*</sup> Compared to same time period as previous year

<sup>\*\*</sup> Case Type Categories are defined in the 2017 Virginia Judicial Workload Assessment

CPSS - GCMS CASELOAD STATISTICS OF THE GENERAL DISTRICT COURTS
January 2024 thru December 2024 Filings (Compared to January 2023 thru December 2023)

Bru	unswick
Dictrict: 6	EIDC: 025

Landlord /Tenant	100	<b>A</b>	+25.0%	+20
Misdemeanor	5,636	<b>A</b>	+1.4%	+78
Other	167	<b>A</b>	+13.6%	+20
Protective Orders	20	▼	-9.1%	-2
GRAND TOTAL	28,597	<b>A</b>	10.3%	+2,660

<sup>\*</sup> Compared to same time period as previous year

<sup>\*\*</sup> Case Type Categories are defined in the 2017 Virginia Judicial Workload Assessment

Emporia

January 2024 thru December 2024 Filings (Compared to January 2023 thru December 2023)

District: 6 FIPS: 595

2024 Overall GRAND TOTAL	Distribution of Caseload			Change	e*	Percentage (%) of Caselo	Percentage (%) of Caseload		
<b>8,824</b> +223	Criminal Traffic	626 6,897	7% 78%	20.8% ▲ -1.3% ▼	+108	Criminal Traffic	2023 6.0% 81.3%	2024 7.1% 78.2%	
2024	Civil	1,276	14%	19.9% ▲	+212	Civil	12.4%	14.5%	
2023	GRAND TOTAL	8,824	100%	-10.7% ▼ 2.6% ▲	+223	Civil Commitments GRAND TOTAL	<u>0.3%</u> 100%	<u>0.3%</u> 100%	

# Filings by Division & Code

Division	Case Type Description	Code	Summary	Change	% Change	Absolute Change
Criminal	Misdemeanor	M	351	<b>A</b>	+27.2%	+75
Criminal	Felony	F	141	<b>A</b>	+11.0%	+14
	Capias	CA	81	<b>A</b>	+6.6%	+5
	Show Cause	SC	37	<b>A</b>	+60.9%	+14
	Civil Violation	CV	16	$\leftrightarrow$		-
	Total		626	<b>A</b>	20.8%	+108
Traffic	Infraction	I	5,818	<b>A</b>	+4.4%	+243
Hallic	Misdemeanor	M	1,051	▼	-24.4%	-340
	Capias	CA	15	<b>A</b>	+15.4%	+2
	Show Cause	SC	5	<b>A</b>	+25.0%	+1
	Felony	F	4	▼	-33.3%	-2
	Other	0	4	<b>A</b>	+100.0%	+2
	Total	-	6,897	▼	-1.3%	-94
Civil	Interrogatory	IN	364	<b>A</b>	+4.9%	+17
Civii	Warrant in Debt	WD	349	<b>A</b>	+56.5%	+126
	Garnishment	GA	263	<b>A</b>	+16.4%	+37
	Detinue	DT	169	<b>A</b>	+55.0%	+60
	Unlawful Detainer	UD	68	▼	-37.0%	-40
	Other	OT	19			-
	Preliminary Protective Order	PP	14	<b>A</b>	+250.0%	+10
	Admin License	AL	10	<b>A</b>	+66.7%	+4
	Protective Order	PO	7	<b>A</b>	-	+7
	Bond Forfeiture	BF	5	$\leftrightarrow$		-
	Show Cause	SC	5	▼	-54.5%	-6
	Capias	CA	1	▼	-50.0%	-1
	Impoundment	IM	1	▼	-50.0%	-1
	Tenants Assertion	TA	1	<b>A</b>	-	+1
	Motion for Judgment	MJ	0	▼	-100.0%	-2
	Total		1,276	<b>A</b>	19.9%	+212
Civil	Temporary Detention Order	TD	19	▼	-5.0%	-1
Commitments	Emergency Custody Order	EC	6	▼	-14.3%	-1
	Mental Commitment	MC	0	▼	-100.0%	-1
	Total		25	▼	-10.7%	-3

Category	Summary	Change	% Change	<b>Absolute Change</b>
Felony	145	▼	+9.0%	+12
Garnishment	627	<b>A</b>	+9.4%	+54
General Civil	522	<b>A</b>	+54.9%	+185
Infraction/Civil Violation	5,838	<b>A</b>	+4.4%	+245
Landlord /Tenant	69	<b>A</b>	-36.1%	-39
Misdemeanor	1,402	<b>A</b>	-15.9%	-265
Other	200	▼	+7.5%	+14
Protective Orders	21	<b>A</b>	+425.0%	+17

<sup>\*</sup> Compared to same time period as previous year

<sup>\*\*</sup> Case Type Categories are defined in the 2017 Virginia Judicial Workload Assessment


January 2024 thru December 2024 Filings (Compared to January 2023 thru December 2023)

**Emporia**District: 6 FIPS: 595

<sup>\*</sup> Compared to same time period as previous year

**Greensville**District: 6 FIPS: 081

January 2024 thru December 2024 Filings (Compared to January 2023 thru December 2023)



## Filings by Division & Code

Tillings by bivisio						
Division	Case Type Description	Code	Summary	Change	% Change	<b>Absolute Change</b>
Criminal	Misdemeanor	M	129	▼	-23.2%	-39
Criminal	Felony	F	116	▼	-18.9%	-27
	Capias	CA	32	▼	-25.6%	-11
	Show Cause	SC	22	<b>A</b>	+10.0%	+2
	Civil Violation	CV	5	▼	-61.5%	-8
	Total		304	▼	-21.4%	-83
Traffic	Infraction	I	9,885	▼	-5.4%	-560
Haine	Misdemeanor	M	4,529	▼	-12.2%	-628
	Capias	CA	57	<b>A</b>	+32.6%	+14
	Show Cause	SC	10	<b>A</b>	+233.3%	+7
	Felony	F	7	▼	-22.2%	-2
	Other	0	5	<b>A</b>	-	+5
	Civil Violation	CV	0	▼	-100.0%	-2
	Total		14,493	▼	-7.4%	-1,166
Civil	Interrogatory	IN	624	<b>A</b>	+4.9%	+29
Civii	Warrant in Debt	WD	312	<b>A</b>	+35.7%	+82
	Garnishment	GA	184	▼	-2.6%	-5
	Unlawful Detainer	UD	66	▼	-19.5%	-16
	Other	OT	26	<b>A</b>	-10.3%	-3
	Preliminary Protective Order	PP	13	<b>A</b>	+30.0%	+3
	Show Cause	SC	12	<b>A</b>	+20.0%	+2
	Admin License	AL	5	▼	-50.0%	-5
	Bond Forfeiture	BF	5	<b>A</b>	+25.0%	+1
	Motion for Judgment	MJ	4	<b>A</b>	+300.0%	+3
	Protective Order	PO	4	$\leftrightarrow$		-
	Detinue	DT	3	$\leftrightarrow$		-
	Tenants Assertion	TA	3	<b>A</b>	-	+3
	Overweight	OC	2	▼	-33.3%	-1
	Impoundment	IM	1	$\leftrightarrow$		-
	Capias	CA	0	▼	-100.0%	-2
	Petition-Restore Arms	PR	0		-100.0%	-1
	Total		1,264	<b>A</b>	7.7%	+90
Civil	Temporary Detention Order	TD	33	<b>A</b>	+32.0%	+8
Commitments	Mental Commitment	MC	28	▼	-6.7%	-2
Commitments	Emergency Custody Order	EC	24	<b></b>	+50.0%	+8
	Total		85	<b>A</b>	19.7%	+14
	GRAND TOTAL		16,146	▼	-6.6%	-1,145

Category	Summary	Change	% Change	Absolute Change
Felony	123	▼	-19.1%	-29
Garnishment	808	<b>A</b>	+3.1%	+24
General Civil	323	<b>A</b>	+36.9%	+87
Infraction/Civil Violation	9,897	<b>A</b>	-5.4%	-566
Landlord /Tenant	69	<b>A</b>	-15.9%	-13
Misdemeanor	4,658	▼	-12.5%	-667

<sup>\*</sup> Compared to same time period as previous year

<sup>\*\*</sup> Case Type Categories are defined in the 2017 Virginia Judicial Workload Assessment

<b>CPSS - GCMS</b>	<b>CASELOAD</b>	<b>STATISTICS OF</b>	THE GENERAL	DISTRICT COURTS

January 2024 thru December 2024 Filings (Compared to January 2023 thru December 2023)

**Greensville**District: 6 FIPS: 081

Other Protective Orders	251 17	<u> </u>	+6.8%	+3
GRAND TOTAL	16,146	▼	-6.6%	-1,145

<sup>\*</sup> Compared to same time period as previous year

<sup>\*\*</sup> Case Type Categories are defined in the 2017 Virginia Judicial Workload Assessment

Hopewell

January 2024 thru December 2024 Filings (Compared to January 2023 thru December 2023)

District: 6 FIPS: 670

2024 Overall GRAND TOTAL Distribution of Caseload			Change*		Percentage (%) of Caseload			
<b>15,911</b> -1,417	Criminal Traffic	1,458 10,353	9% 65%	10.9% <b>▲</b> -16.8% ▼	+143 -2,086	Criminal Traffic	<u>2023</u> 7.6% 71.8%	2024 9.2% 65.1%
2024	Civil	3,497	22%	16.5% ▲	+496	Civil	17.3%	22.0%
2023	<b>Civil Commitments</b>	603	4%	5.2% ▲	+30	<b>Civil Commitments</b>	3.3%	3.8%
	GRAND TOTAL	15,911	100%	-8.2% ▼	-1,417	GRAND TOTAL	100%	100%

Division	Case Type Description	Code	Summary	Change	% Change	Absolute Change
Criminal	Misdemeanor	M	730	<b>A</b>	+14.2%	+91
Criminal	Felony	F	502		+10.6%	+48
	Capias	CA	154			-3
	Show Cause	SC	59		+22.9%	+11
	Civil Violation	CV	12		-29.4%	-5
	Motion	MO	1	<b>A</b>		+1
	Total		1,458	<b>A</b>	10.9%	+143
Traffic	Infraction	I	8,560	<b>V</b>		-1,539
Hailic	Misdemeanor	M	1,678		-23.8%	-525
	Capias	CA	75			-7
	Show Cause	SC	22			-13
	Felony	F	18			-1
	Civil Violation	CV	0		-100.0%	-1
	Total		10,353	▼		-2,086
Civil	Warrant in Debt	WD	1,282	<b>A</b>	+56.9%	+465
CIVII	Garnishment	GA	980		-3.5%	-36
	Unlawful Detainer	UD	882		+3.6%	+31
	Preliminary Protective Order	PP	86		+22.9%	+16
	Other	ОТ	84		+64.7%	+33
	Protective Order	PO	45	<b>A</b>	+25.0%	+9
	Show Cause	SC	40		-9.1%	-4
	Abstract	AJ	19		+58.3%	+7
	Motion for Judgment	MJ	18		-10.0%	-2
	Detinue	DT	15		-58.3%	-21
	Admin License	AL	13		-40.9%	-9
	Interrogatory	IN	11	<b>A</b>	+120.0%	+6
	Tenants Assertion	TA	7	<b>A</b>	+40.0%	+2
	Bond Forfeiture	BF	5	<b>A</b>	+25.0%	+1
	Impoundment	IM	4		_	+4
	Petition-Restore Arms	PR	3		-40.0%	-2
	Counter Claim	CC	1	$\leftrightarrow$		-
	Cross Claim	CR	1	<b>A</b>	_	+1
	Interrogatory-Not	IC	1	<b>V</b>	-66.7%	-2
	Capias	CA	0			-2
	Restricted Operators License	RL	Ö			-1
	Total		3,497	<b>A</b>		+496
Civil	Mental Commitment	MC	333	<b>V</b>	-5.4%	-19
Commitments	Emergency Custody Order	EC	136	<b>A</b>	+61.9%	+52
Commitments	Temporary Detention Order	TD	85		-2.3%	-2
	Other	ОТ	47	<b>A</b>	+6.8%	+3
	Medical Emergency Temporary Detention Order	MT	2			-3
	Medical Emergency Custody Order	ME	0	▼		-1
	Total		603	<b>A</b>	5.2%	+30
	GRAND TOTAL		15,911	▼	-8.2%	-1,417

<sup>\*</sup> Compared to same time period as previous year

<sup>\*\*</sup> Case Type Categories are defined in the 2017 Virginia Judicial Workload Assessment

January 2024 thru December 2024 Filings (Compared to January 2023 thru December 2023)

**Hopewell** District: 6 FIPS: 670


Filings by Major Case Category**				
Category	Summary	Change	% Change	Absolute Change
Felony	520	<b>A</b>	+9.9%	+47
Garnishment	991	<b>A</b>	-2.9%	-30
General Civil	1,325	<b>A</b>	+50.7%	+446
Infraction/Civil Violation	8,572	▼	-15.3%	-1,545
Involuntary Civil Commitments	47	<b>A</b>	+6.8%	+3
Landlord /Tenant	889	<b>A</b>	+3.9%	+33
Misdemeanor	2,408	▼	-15.3%	-435
Other	1,028	<b>A</b>	+3.9%	+39
Protective Orders	131	<b>A</b>	+23.6%	+25
GRAND TOTAL	15,911	▼	-8.2%	-1,417

<sup>\*</sup> Compared to same time period as previous year

<sup>\*\*</sup> Case Type Categories are defined in the 2017 Virginia Judicial Workload Assessment

January 2024 thru December 2024 Filings (Compared to January 2023 thru December 2023)

Prince George
District: 6 FIPS: 149



Criminal         Misdemeanor         M         890           Felony         F         428           Capias         CA         143           Show Cause         SC         56           Civil Violation         CV         45           Restricted Operators License         RL         5           Motion         MO         1           Total         1,568           Traffic         Infraction         I         8,886           Misdemeanor         M         1,840           Capias         CA         79           Felony         F         23           Show Cause         SC         15           Restricted Operators License         RL         9           Civil Violation         CV         3           Other         0         1		
Felony	+27.1	% +190
Capias         CA         143           Show Cause         SC         56           Civil Violation         CV         45           Restricted Operators License         RL         5           Motion         MO         1           Total         1,568           Infraction         I         8,886           Misdemeanor         M         1,840           Capias         CA         79           Felony         F         23           Show Cause         SC         15           Restricted Operators License         RL         9           Civil Violation         CV         3           Other         0         1	-8.0	% -37
Show Cause	-2.7	
Civil Violation         CV         45           Restricted Operators License         RL         5           Motion         MO         1           Traffic         Infraction         I         8,886           Misdemeanor         M         1,840           Capias         CA         79           Felony         F         23           Show Cause         SC         15           Restricted Operators License         RL         9           Civil Violation         CV         3           Other         0         1	▲ +21.7	
Restricted Operators License Motion         RL MO         5 MO         1           Traffic         Total         1,568           Infraction         I 8,886           Misdemeanor         M 1,840           Capias         CA 79           Felony         F 23           Show Cause         SC 15           Restricted Operators License         RL 9           Civil Violation         CV 3           Other         0	+181.3	
Motion         MO         1           Traffic         Infraction         I         8,886           Misdemeanor         M         1,840           Capias         CA         79           Felony         F         23           Show Cause         SC         15           Restricted Operators License         RL         9           Civil Violation         CV         3           Other         0         1	+400.0	
Traffic         Infraction Misdemeanor         I Mm Misdemeanor         Mm M	<b>A</b>	- +1
Misdemeanor         M         1,840           Capias         CA         79           Felony         F         23           Show Cause         SC         15           Restricted Operators License         RL         9           Civil Violation         CV         3           Other         0         1	▲ 14.0	% +193
Misdefinearior   Miscernication   7,840	+27.2	
Felony         F         23           Show Cause         SC         15           Restricted Operators License         RL         9           Civil Violation         CV         3           Other         0         1	+15.3	
Show Cause SC 15 Restricted Operators License RL 9 Civil Violation CV 3 Other O 1	-22.5	
Restricted Operators License RL 9 Civil Violation CV 3 Other O 1	+187.5	
Restricted Operators License RL 9 Civil Violation CV 3 Other O 1	-28.6	% -6
Other 0 1	+200.0	% +6
	$\Leftrightarrow$	-
· · ·	<b>A</b>	- +1
Motion MO 0	-100.0	% -3
Total 10,856	▲ 24.5	% +2,136
Civil Warrant in Debt WD 1,078	<b>▲</b> +7.7	
Garnishment GA 902	▼ -1.7	
Unlawful Detainer UD 439	-24.8	% -145
Other OT 62	-30.3	% -27
Protective Order PO 49	▼ -7.5	% -4
Preliminary Protective Order PP 44	-30.2	% -19
Admin License AL 20	▼ -13.0	% -3
Show Cause SC 19	▼ -57.8	% -26
Impoundment IM 15	▼ -21.1	% -4
Abstract AJ 9	-35.7	% -5
Motion for Judgment MJ 9	-43.8	% -7
Detinue DT 6	+500.0	% +5
Interrogatory IN 5	-54.5	% -6
Bond Forfeiture BF 4	<b>A</b>	- +4
Overweight OC 4	-60.0	% -6
Motor Carrier MC 3	+200.0	
Petition-Restore Arms PR 3	<b>A</b>	- +3
Tenants Assertion TA 3	$\leftrightarrow$	
Interrogatory-Not IC 2	<b>A</b>	- +2
Restricted Operators License RL 1	-83.3	
Third Party Claim TH 1	<b>A</b>	- +1
Emergency Substantial Risk Order SR 0	-100.0	
Total <b>2,678</b>	-6.3	_
Civil Emergency Custody Order EC 20	<b>A</b>	- +20
Towns are a Detection Order	+100.0	
ommitments   Temporary Detention Order   TB   20     20	<b>A</b>	- +1
Total 41	<b>▲</b> 310.0	
GRAND TOTAL 15,143	<b>A</b> 16.8°	

<sup>\*</sup> Compared to same time period as previous year

<sup>\*\*</sup> Case Type Categories are defined in the 2017 Virginia Judicial Workload Assessment

January 2024 thru December 2024 Filings (Compared to January 2023 thru December 2023)

**Prince George**District: 6 FIPS: 149

Filings by Major Case Category**				
Category	Summary	Change	% Change	Absolute Change
Felony	451	<b>A</b>	-4.7%	-22
Garnishment	907	▼	-2.4%	-22
General Civil	1,107	<b>A</b>	+7.6%	+78
Infraction/Civil Violation	8,942	<b>A</b>	+27.5%	+1,928
Landlord /Tenant	442	▼	-24.7%	-145
Misdemeanor	2,745	<b>A</b>	+19.0%	+439
New to Workload Study	0	▼	-100.0%	-1
Other	456	<b>A</b>	-10.2%	-52
Protective Orders	93	▼	-19.8%	-23
GRAND TOTAL	15,143	<b>A</b>	16.8%	+2,180

<sup>\*</sup> Compared to same time period as previous year

<sup>\*\*</sup> Case Type Categories are defined in the 2017 Virginia Judicial Workload Assessment

January 2024 thru December 2024 Filings (Compared to January 2023 thru December 2023)

Surry
District: 6 FIPS: 181

2024 Overall GRAND TOTAL Distribution of Caseload Change\* Percentage (%) of Caseload 2023 12.2% 2024 +1979% Criminal -16.7% **T** Criminal 8.8% 130 -26 1,479 71% 1,054 +183 67.9% 71.3% 21.0% Civil Civil 19.5% 288 19% 16.1% 🔺 +40 19.3% 2024 ■ **Civil Commitments** 0% 0.0% 2023 **Civil Commitments** 0.5% 0.5% 0 **GRAND TOTAL** 1,479 100% 15.4% ▲ +197 **GRAND TOTAL** 100% 100%

#### Filings by Division & Code

Division	Case Type Description	Code	Summary	Change	% Change	Absolute Change
Criminal	Misdemeanor	M	86	▼	-7.5%	-7
Criminai	Felony	F	17	▼	-62.2%	-28
	Civil Violation	CV	11	<b>A</b>	+83.3%	+5
	Capias	CA	10	<b>A</b>	+150.0%	+6
	Show Cause	SC	6	▼	-25.0%	-2
	Total		130	▼	-16.7%	-26
Traffic	Infraction	I	898	<b>A</b>	+24.5%	+177
Haine	Misdemeanor	M	147	<b>A</b>	+5.0%	+7
	Felony	F	4	<b>A</b>	+300.0%	+3
	Show Cause	SC	3	<b>A</b>	+200.0%	+2
	Capias	CA	2	<b>A</b>	+100.0%	+1
	Restricted Operators License	RL	0		-100.0%	-7
	Total		1,054	<b>A</b>	21.0%	+183
Civil	Warrant in Debt	WD	150	<b>A</b>	+40.2%	+43
CIVII	Garnishment	GA	89	<b>A</b>	+4.7%	+4
	Unlawful Detainer	UD	27	<b>A</b>	+58.8%	+10
	Other	OT	7	▼	-53.3%	-8
	Admin License	AL	5	<b>A</b>	+66.7%	+2
	Detinue	DT	2	<b>A</b>	-	+2
	Motion for Judgment	MJ	2	<b>A</b>	-	+2
	Protective Order	PO	2	▼	-71.4%	-5
	Interrogatory	IN	1	<b>A</b>	-	+1
	Preliminary Protective Order	PP	1	▼	-91.7%	-11
	Show Cause	SC	1	$\leftrightarrow$		-
	Tenants Assertion	TA	1	<b>A</b>	-	+1
	Overweight	OC	0		-100.0%	-1
	Total		288		16.1%	+40
Civil	Temporary Detention Order	TD	5	<b>A</b>	+25.0%	+1
Commitments	Emergency Custody Order	EC	2	▼	-33.3%	-1
Commitments	Total		7		0.0%	0
	GRAND TOTAL		1,479	<b>A</b>	15.4%	+197
			7 1,479	<b>A</b>		

Category	Summary	Change	% Change	Absolute Change
Felony	21	<b>A</b>	-54.3%	-25
Garnishment	90	<b>A</b>	+5.9%	+5
General Civil	154	<b>A</b>	+43.9%	+47
Infraction/Civil Violation	909	<b>A</b>	+24.9%	+181
Landlord /Tenant	28	<b>A</b>	+64.7%	+11
Misdemeanor	233	▼	-2.9%	-7
Other	41	<b>A</b>	+2.5%	+1
Protective Orders	3	▼	-84.2%	-16
GRAND TOTAL	1,479	<b>A</b>	15.4%	+197


<sup>\*</sup> Compared to same time period as previous year

<sup>\*\*</sup> Case Type Categories are defined in the 2017 Virginia Judicial Workload Assessment

January 2024 thru December 2024 Filings (Compared to January 2023 thru December 2023)

Sussex

District: 6 FIPS: 183



#### Filings by Division & Code

Division	Case Type Description	Code	Summary	Change	% Change	<b>Absolute Change</b>
Criminal	Misdemeanor	M	226	<b>A</b>	+26.3%	+47
Criminal	Felony	F	117	<b>A</b>	+1.7%	+2
	Civil Violation	CV	28	<b>A</b>	+27.3%	+6
	Capias	CA	23	<b>A</b>	+15.0%	+3
,	Show Cause	SC	16		+23.1%	+3
	Total		410	<b>A</b>	17.5%	+61
Traffic	Infraction	I	14,233	<b>A</b>	+50.7%	+4,790
Harrie	Misdemeanor	M	3,690	<b>A</b>	+5.8%	+203
	Civil Violation	CV	108	<b>A</b>	-	+108
	Capias	CA	95	<b>A</b>	+66.7%	+38
	Show Cause	SC	25	▼	-46.8%	-22
	Felony	F	17	<b>A</b>	+142.9%	+10
	Other	0	2	<b>A</b>	-	+2
	Total		18,170	<b>A</b>	39.3%	+5,129
Civil	Warrant in Debt	WD	346	<b>A</b>	+29.1%	+78
G.V	Garnishment	GA	226	▼	-1.3%	-3
	Unlawful Detainer	UD	57	<b>A</b>	+16.3%	+8
	Other	ОТ	17	<b>A</b>	+21.4%	+3
	Admin License	AL	16	▼	-11.1%	-2
	Preliminary Protective Order	PP	12	▼	-14.3%	-2
	Impoundment	IM	7	▼	-36.4%	-4
	Motion for Judgment	MJ	5	<b>A</b>	+400.0%	+4
	Abstract	AJ	4	<b>A</b>	-	+4
	Detinue	DT	3	<b>A</b>	+50.0%	+1
	Overweight	OC	3	▼	-25.0%	-1
	Protective Order	PO	2	▼	-80.0%	-8
	Tenants Assertion	TA	2	<b>A</b>	+100.0%	+1
	Interrogatory	IN	1	<b>A</b>	-	+1
	Show Cause	SC	1	$\leftrightarrow$		-
	Bond Forfeiture	BF	0	▼	-100.0%	-4
	Capias	CA	0	▼	-100.0%	-1
,	Mechanic's Lien	ML	0		-100.0%	-1
	Total		702	<b>A</b>	11.8%	+74
Civil	Temporary Detention Order	TD	20	$\Leftrightarrow$		-
Commitments	Emergency Custody Order	EC	6	$\leftrightarrow$		-
Committeents	Medical Emergency Custody Order	ME	1	$\leftrightarrow$		-
	Mental Commitment	MC	1_		-	+1
	Total		28	<b>A</b>	3.7%	+1
	GRAND TOTAL		19,310		37.5%	+5,265

Category	Summary	Change	% Change	Absolute Change
Felony	134	<b>A</b>	+9.8%	+12
Garnishment	227	<b>A</b>	-0.9%	-2
General Civil	357	<b>A</b>	+29.3%	+81
Infraction/Civil Violation	14,374	<b>A</b>	+51.8%	+4,905

<sup>\*</sup> Compared to same time period as previous year

<sup>\*\*</sup> Case Type Categories are defined in the 2017 Virginia Judicial Workload Assessment

CPSS - GCMS CASELOAD STATISTICS OF THE GENERAL DISTRICT COURTS January 2024 thru December 2024 Filings (Compared to January 2023 thru December 2023)				Sussex FIPS: 183	
Landlord /Tenant	59	<b>A</b>	+18.0%	+9	
Misdemeanor	3,916	<b>A</b>	+6.8%	+250	
Other	229	<b>A</b>	+9.6%	+20	
Protective Orders	14	▼	-41.7%	-10	
GRAND TOTAL	19.310	<b>A</b>	37.5%	+5,265	

<sup>\*</sup> Compared to same time period as previous year

<sup>\*\*</sup> Case Type Categories are defined in the 2017 Virginia Judicial Workload Assessment

# CPSS - GCMS CASELOAD STATISTICS OF THE GENERAL DISTRICT COURTS January 2024 thru December 2024 Filings (Compared to January 2023 thru December 2023)

Newport News-Civil

District: 7 FIPS: 703

2024 Overall GRAND TOTAL Distribution of Caseload Change\* Percentage (%) of Caseload 2023 0.0% 2024 +385 0% 0.0% Criminal -80.0% **T Criminal** -4 32,563 Civil 97% 31,519 0.9% 🔺 +275 96.8% 97.1% **Civil Commitments** 3% **Civil Commitments** 1,043 +114 2.9% 3.2% 2024 2023 **GRAND TOTAL** 32,563 100% 1.2% +385 100% **GRAND TOTAL** 100%

# Filings by Division & Code

Division	Case Type Description	Code	Summary	Change	% Change	<b>Absolute Change</b>
Criminal	Show Cause	SC	1	$\Leftrightarrow$		_
Criminal	Capias	CA	0	▼	-100.0%	-3
	Misdemeanor	M	0	▼	-100.0%	-1
	Total		1	▼	-80.0%	-4
Civil	Garnishment	GA	10,495	▼	-5.2%	-578
CIVII	Unlawful Detainer	UD	9,282	▼	-6.7%	-664
	Warrant in Debt	WD	8,245	<b>A</b>	+28.2%	+1,814
	Other	ОТ	1,034	<b>A</b>	+19.5%	+169
	Motion for Judgment	MJ	675	▼	-1.0%	-7
	Preliminary Protective Order	PP	488	<b>A</b>	+11.4%	+50
	Show Cause	SC	440	▼	-40.9%	-305
	Protective Order	PO	351	<b>A</b>	+14.0%	+43
	Interrogatory	IN	211	▼	-24.6%	-69
	Abstract	AJ	186	▼	-15.5%	-34
	Detinue	DT	53	▼	-74.1%	-152
	Tenants Assertion	TA	47	<b>A</b>	+51.6%	+16
	Counter Claim	CC	8	▼	-33.3%	-4
	Petition-Restore Arms	PR	2	▼	-33.3%	-1
	Bond Forfeiture	BF	1	<b>A</b>	-	+1
	Emergency Substantial Risk Order	SR	1	<b>A</b>	-	+1
	Cross Claim	CR	0	▼	-100.0%	-1
	Petition to Require Blood Test	BT	0	▼	-100.0%	-1
	Third Party Claim	TH	0	▼	-100.0%	-3
	Total		31,519	<b>A</b>	0.9%	+275
Civil	Temporary Detention Order	TD	611	▼	-2.1%	-13
Commitments	Emergency Custody Order	EC	430	<b>A</b>	+41.0%	+125
commitments	Medical Emergency Temporary Detention Order	MT	1	<b>A</b>	-	+1
	Mental Commitment	MC	1	<b>A</b>	-	+1
	Total		1,043	<b>A</b>	12.3%	+114
	GRAND TOTAL		32,563	<b>A</b>	1.2%	+385

Category	Summary	Change	% Change	Absolute Change
Garnishment	10,706	▼	-5.7%	-647
General Civil	8,995	▼	+22.6%	+1,659
Landlord /Tenant	9,329	<b>A</b>	-6.5%	-648
Misdemeanor	0	▼	-100.0%	-1
New to Workload Study	1	<b>A</b>	-	+1
Other	2,693	<b>A</b>	-2.6%	-72
Protective Orders	839	<b>A</b>	+12.5%	+93
GRAND TOTAL	32,563	<b>A</b>	1.2%	+385

<sup>\*</sup> Compared to same time period as previous year

<sup>\*\*</sup> Case Type Categories are defined in the 2017 Virginia Judicial Workload Assessment

# CPSS - GCMS CASELOAD STATISTICS OF THE GENERAL DISTRICT COURTS January 2024 thru December 2024 Filings (Compared to January 2023 thru December 2023)

**Newport News-Criminal** 

District: 7 FIPS: 701

2024 Overall GRAND TOTAL Distribution of Caseload Change\* Percentage (%) of Caseload 2023 95.8% 2024 -80 95.2% 95% Criminal 9,250 -1.4% **▼** Criminal -136 9,716 5% +55 4.6% 448 14.0% ▲ 4.0% Civil Civil 0% 18 5.9% ▲ +1 0.2% 0.2% 2024 ■ 2023 **GRAND TOTAL** 100% -0.8% **T** -80 **GRAND TOTAL** 100% 9,716 100%

#### Filings by Division & Code

Division	Case Type Description	Code	Summary	Change	% Change	Absolute Change
Criminal	Misdemeanor	M	6,302	<b>A</b>	+3.9%	+237
Criminai	Felony	F	2,526	▼	-11.2%	-320
	Show Cause	SC	152	▼	-1.9%	-3
	Civil Violation	CV	140	▼	-15.2%	-25
	Capias	CA	130	▼	-9.7%	-14
	Motion	MO	0	▼	-100.0%	-1
	Restricted Operators License	RL	0	▼	-100.0%	-10
	Total		9,250	▼	-1.4%	-136
Traffic	Infraction	I	284	<b>A</b>	+18.8%	+45
Hailic	Misdemeanor	M	143	<b>A</b>	+7.5%	+10
	Felony	F	18	▼	-14.3%	-3
	Capias	CA	1	<b>A</b>	-	+1
	Civil Violation	CV	1	<b>A</b>	-	+1
	Show Cause	SC	1	<b>A</b>	-	+1
	Total		448	<b>A</b>	14.0%	+55
Civil	Garnishment	GA	7	<b>A</b>	_	+7
CIVII	Bond Forfeiture	BF	6	▼	-62.5%	-10
	Admin License	AL	2	<b>A</b>	-	+2
	Other	OT	2	<b>A</b>	-	+2
	Impoundment	IM	1	<b>A</b>	-	+1
	Preliminary Protective Order	PP	0	▼	-100.0%	-1
	Total		18	<b>A</b>	5.9%	+1
	GRAND TOTAL		9,716	▼	-0.8%	-80

Category	Summary	Change	% Change	Absolute Change
Felony	2,544	▼	-11.3%	-323
Garnishment	7	<b>A</b>	-	+7
General Civil	2	<b>A</b>	-	+2
Infraction/Civil Violation	425	<b>A</b>	+5.2%	+21
Misdemeanor	6,445	▼	+3.8%	+237
Other	293	<b>A</b>	-7.3%	-23
Protective Orders	0	▼	-100.0%	-1
GRAND TOTAL	9,716	▼	-0.8%	-80

<sup>\*</sup> Compared to same time period as previous year

<sup>\*\*</sup> Case Type Categories are defined in the 2017 Virginia Judicial Workload Assessment

# Newport News-Traffic

January 2024 thru December 2024 Filings (Compared to January 2023 thru December 2023)

District: 7 FIPS: 702



#### Filings by Division & Code

Division	Case Type Description	Code	Summary	Change	% Change	Absolute Change
Criminal	Misdemeanor	M	1,303	▼	-15.3%	-236
Criminai	Civil Violation	CV	212	▼	-21.5%	-58
	Felony	F	177	<b>A</b>	+9.9%	+16
	Show Cause	SC	92	<b>A</b>	+2.2%	+2
	Restricted Operators License	RL	26	<b>A</b>	+100.0%	+13
	Capias	CA	18	▼	-25.0%	-6
	Motion	MO	4	<b>A</b>	+300.0%	+3
	Total		1,832	▼	-12.7%	-266
Traffic	Infraction	I	13,905	<b>A</b>	+20.5%	+2,361
Hailic	Misdemeanor	M	5,148	<b>A</b>	+15.7%	+699
	Other	0	565	▼	-11.9%	-76
	Civil Violation	CV	152	<b>A</b>	+192.3%	+100
	Felony	F	89	▼	-4.3%	-4
	Show Cause	SC	13	▼	-13.3%	-2
	Capias	CA	2	▼	-77.8%	-7
	Restricted Operators License	RL	2	$\leftrightarrow$		-
	Total		19,876	<b>A</b>	18.3%	+3,071
Civil	Admin License	AL	384	▼	-32.9%	-188
CIVII	Impoundment	IM	54	▼	-10.0%	-6
	Bond Forfeiture	BF	21	<b>A</b>	+5.0%	+1
	Other	OT	20	<b>A</b>	+11.1%	+2
	Total		479	▼	-28.5%	-191
	GRAND TOTAL		22,187	<b>A</b>	13.4%	+2,614

Category	Summary	Change	% Change	Absolute Change
Felony	266	<b>A</b>	+4.7%	+12
General Civil	20	<b>A</b>	+11.1%	+2
Infraction/Civil Violation	14,834	<b>A</b>	+18.6%	+2,327
Misdemeanor	6,479	<b>A</b>	+7.9%	+476
Other	588	<b>A</b>	-25.7%	-203
GRAND TOTAL	22,187	<b>A</b>	13.4%	+2,614

<sup>\*</sup> Compared to same time period as previous year

<sup>\*\*</sup> Case Type Categories are defined in the 2017 Virginia Judicial Workload Assessment

Hampton

January 2024 thru December 2024 Filings (Compared to January 2023 thru December 2023)

District: 8 FIPS: 650

2024 Overall GRAND TOTAL	Distribution of Caseloa	oad Change*			Percentage (%) of Caselo			
<b>49,723</b> +5,729	Criminal	6,846	14%	16.6% ▲	+977	Criminal	<u>2023</u> 13.3%	2024 13.8%
_	Traffic	16,336	33%	23.0% ▲	+3,053	Traffic	30.2%	32.9%
2024	Civil	23,806	48%	6.6% ▲	+1,468	Civil	50.8%	47.9%
2023	Civil Commitments	2,735	6%	9.2% ▲	+231	<b>Civil Commitments</b>	5.7%	<u>5.5%</u>
	GRAND TOTAL	49,723	100%	13.0% ▲	+5,729	GRAND TOTAL	100%	100%

Division	Case Type Description	Code	Summary	Change	% Change	Absolute Change
Criminal	Misdemeanor	M	4,205	<b>A</b>	+14.2%	+522
Criminal	Felony	F	1,857	<b>A</b>	+37.9%	+510
	Show Cause	SC	350	▼	-1.7%	-6
	Capias	CA	297	▼	-6.3%	-20
	Civil Violation	CV	137	▼	-17.5%	-29
	Total		6,846	<b>A</b>	16.6%	+977
Traffic	Infraction	I	11,395	<b>A</b>	+22.3%	+2,074
Hallic	Misdemeanor	M	4,707	<b>A</b>	+24.7%	+933
	Felony	F	102	<b>A</b>	+32.5%	+25
	Capias	CA	62	<b>A</b>	+37.8%	+17
	Show Cause	SC	57	<b>A</b>	+29.5%	+13
	Restricted Operators License	RL	12	▼	-40.0%	-8
	Other	0	1	<b>A</b>	-	+1
	Civil Violation	CV	0	▼	-100.0%	-2
	Total		16,336	<b>A</b>	23.0%	+3,053
Civil	Warrant in Debt	WD	9,615	<b>A</b>	+24.0%	+1,859
CIVII	Garnishment	GA	5,705	<b>A</b>	+17.3%	+840
	Unlawful Detainer	UD	5,487	▼	-17.9%	-1,197
	Other	ОТ	590	<b>A</b>	+0.5%	+3
	Preliminary Protective Order	PP	474	▼	-15.1%	-84
	Protective Order	РО	336	▼	-9.9%	-37
	Bond Forfeiture	BF	319	<b>A</b>	+52.6%	+110
	Show Cause	SC	292	<b>A</b>	+15.9%	+40
	Motion for Judgment	MJ	235	<b>A</b>	+43.3%	+71
	Admin License	AL	231	▼	-3.3%	-8
	Abstract	AJ	164	▼	-13.7%	-26
	Interrogatory	IN	138	· <b>▼</b>	-21.1%	-37
	Detinue	DT	99	▼	-43.1%	-75
	Tenants Assertion	TA	68	<b>A</b>	+25.9%	+14
	Counter Claim	CC	39	_	+8.3%	+3
	Impoundment	IM	6	_	-14.3%	-1
	Capias	CA	3	· •	-62.5%	-5
	Restricted Operators License	RL	3	<b>A</b>	-	+3
	Petition-Restore Arms	PR	1	<u></u>	-83.3%	-5
	Third Party Claim	TH	1	$\leftrightarrow$	03.570	-
	Total		23,806	<b>A</b>	6.6%	+1,468
Civil	Mental Commitment	MC	1,205	▼	-13.7%	-191
	T D : :: O !	TD	922	<u>.</u>	+19.4%	+150
Commitments	Emergency Custody Order	EC	449	_	+140.1%	+262
	Other	OT	124	_	+17.0%	+18
	Medical Emergency Temporary Detention Order	MT	35	<u> </u>	-16.7%	-7
	Medical Emergency Custody Order	ME	0	· ·	-100.0%	-1
	Total		2,735	<u> </u>	9.2%	+231
	GRAND TOTAL		49,723	<b>A</b>	13.0%	+5,729

<sup>\*</sup> Compared to same time period as previous year

<sup>\*\*</sup> Case Type Categories are defined in the 2017 Virginia Judicial Workload Assessment

January 2024 thru December 2024 Filings (Compared to January 2023 thru December 2023)

**Hampton** District: 8 FIPS: 650

Filings by Major Case Category**				
Category	Summary	Change	% Change	<b>Absolute Change</b>
Felony	1,959	<b>A</b>	+37.6%	+535
Garnishment	5,843	▼	+15.9%	+803
General Civil	10,115	▼	+23.3%	+1,909
Infraction/Civil Violation	11,533	<b>A</b>	+21.5%	+2,044
Involuntary Civil Commitments	124	<b>A</b>	+17.0%	+18
Landlord /Tenant	5,555	<b>A</b>	-17.6%	-1,183
Misdemeanor	8,927	<b>A</b>	+19.4%	+1,450
Other	4,857	<b>A</b>	+6.0%	+274
Protective Orders	810	▼	-13.0%	-121
GRAND TOTAL	49,723	<b>A</b>	13.0%	+5,729

<sup>\*</sup> Compared to same time period as previous year

<sup>\*\*</sup> Case Type Categories are defined in the 2017 Virginia Judicial Workload Assessment

**Charles City**District: 9 FIPS: 036

January 2024 thru December 2024 Filings (Compared to January 2023 thru December 2023)

2024 Overall GRAND TOTAL	Distribution of Caseload Change*		Percentage (%) of Caselo					
<b>1,568</b> +556	Criminal Traffic	195 1,020	12% 65%	12.1% ▲ 91.0% ▲	+21 +486	Criminal Traffic	<u>2023</u> 17.2% 52.8%	2024 12.4% 65.1%
2024	Civil	347	22%	14.5% ▲	+44	Civil	29.9%	22.1%
2023	<b>Civil Commitments</b>	6	0%	500.0% ▲	+5	<b>Civil Commitments</b>	0.1%	0.4%
	GRAND TOTAL	1,568	100%	54.9% ▲	+556	GRAND TOTAL	100%	100%

# Filings by Division & Code

Division	Case Type Description	Code	Summary	Change	% Change	Absolute Change
Criminal	Misdemeanor	M	123	▼	-6.8%	_9
Criminai	Felony	F	35	<b>A</b>	+94.4%	+17
	Civil Violation	CV	16	<b>A</b>	+300.0%	+12
	Capias	CA	14	▼	-22.2%	-4
	Show Cause	SC	6	<b>A</b>	+200.0%	+4
	Restricted Operators License	RL	1	<b>A</b>	-	+ '
	Total		195	<b>A</b>	12.1%	+21
Traffic	Infraction	I	829	<b>A</b>	+104.2%	+423
Hailic	Misdemeanor	M	172	<b>A</b>	+56.4%	+62
	Show Cause	SC	12	<b>A</b>	+100.0%	+6
	Capias	CA	5	▼	-37.5%	-3
	Restricted Operators License	RL	2	$\leftrightarrow$		-
	Felony	F	0	▼	-100.0%	-2
	Total		1,020	<b>A</b>	91.0%	+486
Civil	Warrant in Debt	WD	182	<b>A</b>	+42.2%	+54
CIVII	Garnishment	GA	95	▼	-3.1%	-3
	Unlawful Detainer	UD	18	▼	-21.7%	-5
	Other	OT	16	▼	+6.7%	+1
	Preliminary Protective Order	PP	10	▼	-23.1%	-3
	Protective Order	PO	10	▼	-23.1%	-3
	Abstract	AJ	4	<b>A</b>	+300.0%	+3
	Interrogatory	IN	4	<b>A</b>	+300.0%	+3
	Detinue	DT	3	<b>A</b>	+50.0%	+1
	Admin License	AL	1	$\leftrightarrow$		-
	Bond Forfeiture	BF	1	▼	-50.0%	-1
	Counter Claim	CC	1	▼	-66.7%	-2
	Motion for Judgment	MJ	1	<b>A</b>	-	+1
	Show Cause	SC	1	$\Leftrightarrow$		-
	Tenants Assertion	TA	0		-100.0%	-2
	Total		347	<b>A</b>	14.5%	+44
Civil	Emergency Custody Order	EC	3	<b>A</b>	_	+3
mmitments	Temporary Detention Order	TD	3	<b>A</b>	+200.0%	+2
	Total		6	<b>A</b>	500.0%	+5
	GRAND TOTAL		1,568	<b>A</b>	54.9%	+556

Category	Summary	Change	% Change	<b>Absolute Change</b>
Felony	35	•	+75.0%	+15
Garnishment	99	<b>A</b>		0
General Civil	186	<b>A</b>	+42.0%	+55
Infraction/Civil Violation	845	<b>A</b>	+106.1%	+435
Landlord /Tenant	18	▼	-28.0%	-7
Misdemeanor	298	<b>A</b>	+22.1%	+54
Other	67	<b>A</b>	+17.5%	+10
Protective Orders	20	▼	-23.1%	-6

<sup>\*</sup> Compared to same time period as previous year

<sup>\*\*</sup> Case Type Categories are defined in the 2017 Virginia Judicial Workload Assessment

January 2024 thru December 2024 Filings (Compared to January 2023 thru December 2023)

**Charles City**District: 9 FIPS: 036

*GRAND TOTAL* 1,568 ▲ 54.9% +556

<sup>\*</sup> Compared to same time period as previous year

Gloucester

January 2024 thru December 2024 Filings (Compared to January 2023 thru December 2023)

District: 9 FIPS: 073



#### Filings by Division & Code

Division	Case Type Description	Code	Summary	Change	% Change	Absolute Change
Criminal	Misdemeanor	M	1,192	<b>A</b>	+10.6%	+114
Criminal	Felony	F	291	▼	-24.2%	-93
	Capias	CA	138	▼	-11.0%	-17
	Show Cause	SC	116	<b>A</b>	+70.6%	+48
	Civil Violation	CV	60	▼	-1.6%	-1
	Total		1,797	<b>A</b>	2.9%	+51
Traffic	Infraction	I	6,124	▼	-9.7%	-661
Harric	Misdemeanor	M	848	<b>A</b>	+2.8%	+23
	Civil Violation	CV	30	<b>A</b>	-	+30
	Felony	F	10	▼	-28.6%	-4
	Show Cause	SC	10	▼	-70.6%	-24
	Capias	CA	4	▼	-69.2%	-9
	Restricted Operators License	RL	2	▼	-60.0%	-3
	Total		7,028	▼	-8.4%	-648
Civil	Warrant in Debt	WD	958	<b>A</b>	+9.4%	+82
GIVII	Garnishment	GA	493	<b>A</b>	+10.0%	+45
	Unlawful Detainer	UD	222	▼	-23.4%	-68
	Other	OT	135	▼	-7.5%	-11
	Admin License	AL	121	▼	-11.7%	-16
	Preliminary Protective Order	PP	92	▼	-2.1%	-2
	Impoundment	IM	89	<b>A</b>	+7.2%	+6
	Protective Order	PO	42	▼	-10.6%	-5
	Bond Forfeiture	BF	20	<b>A</b>	+33.3%	+5
	Interrogatory	IN	14	▼	-44.0%	-11
	Motion for Judgment	MJ	12	▼	-14.3%	-2
	Show Cause	SC	11	<u> </u>	+22.2%	+2
	Abstract	AJ	10	▼	-28.6%	-4
	Detinue	DT	9	<b>▼</b>	-64.0%	-16
	Tenants Assertion	TA	4	<b>A</b>	+33.3%	+1
	Petition-Restore Arms	PR	2	<b>A</b>	+100.0%	+1
	Capias	CA	1	<u> </u>	75.00/	+1
	Counter Claim	CC	1		-75.0%	-3
	Overweight	OC	1	<u>.</u>	-66.7%	-2
	Total		2,237		0.1%	+3
Civil	Temporary Detention Order	TD	49	▼	-10.9%	-6
Commitments	Emergency Custody Order	EC	27	▼	-27.0%	-10
	Mental Commitment	MC	5	<b>A</b>	+400.0%	+4
	Medical Emergency Temporary Detention Order	MT	0	<u></u>	-100.0%	-1
	Total		81	▼	-13.8%	-13
	GRAND TOTAL		11,143	▼	-5.2%	-607

Category	Summary	Change	% Change	<b>Absolute Change</b>
Felony	301	▼	-24.4%	-97
Garnishment	507	▼	+7.2%	+34
General Civil	992	<b>A</b>	+7.0%	+65

<sup>\*</sup> Compared to same time period as previous year

<sup>\*\*</sup> Case Type Categories are defined in the 2017 Virginia Judicial Workload Assessment

CPSS - GCMS CASELOAD STATISTICS OF THE GENERAL DISTRICT COURTS
January 2024 thru December 2024 Filings (Compared to January 2023 thru December 2023)

**Gloucester**District: 9 FIPS: 073

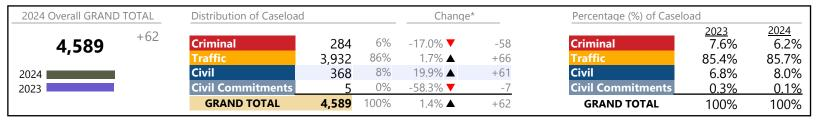
042 ▼ 726 ▲ 134 ▼	+7.0% -4.6% -5.0%	+134 -35 -7
U42 <b>▼</b>	+ /.0%	+134
0.40	7.00/	10.1
226	-22.9%	-67
215	-9.3%	-634
	215 <b>A</b> 226 <b>A</b>	226 -22.9%

<sup>\*</sup> Compared to same time period as previous year

<sup>\*\*</sup> Case Type Categories are defined in the 2017 Virginia Judicial Workload Assessment

January 2024 thru December 2024 Filings (Compared to January 2023 thru December 2023)

King & Queen
District: 9 FIPS: 097



#### Filings by Division & Code

Division	Case Type Description	Code	Summary	Change	% Change	<b>Absolute Change</b>
Criminal	Misdemeanor	M	218	▼	-6.8%	-16
Criminal	Felony	F	36	▼	-29.4%	-15
	Capias	CA	15	▼	-44.4%	-12
	Civil Violation	CV	8	<b>A</b>	+33.3%	+2
	Show Cause	SC	6	▼	-75.0%	-18
	Restricted Operators License	RL	1_		_	+1
	Total		284	▼	-17.0%	-58
Traffic	Infraction	I	3,419	<b>A</b>	+0.1%	+2
Hailic	Misdemeanor	M	496	<b>A</b>	+13.5%	+59
	Capias	CA	9	<b>A</b>	+125.0%	+5
	Show Cause	SC	6	<b>A</b>	+50.0%	+2
	Restricted Operators License	RL	2	▼	-33.3%	-1
	Civil Violation	CV	0	▼	-100.0%	-1
	Total		3,932	<b>A</b>	1.7%	+66
Civil	Warrant in Debt	WD	184	<b>A</b>	+40.5%	+53
CIVII	Garnishment	GA	86	<b>A</b>	+7.5%	+6
	Other	ОТ	29	▼	+3.6%	+1
	Unlawful Detainer	UD	18	▼	-14.3%	-3
	Admin License	AL	17	<b>A</b>	+88.9%	+8
	Preliminary Protective Order	PP	15	<b>A</b>	+36.4%	+4
	Protective Order	PO	10	▼	-23.1%	-3
	Detinue	DT	5	<b>A</b>	+150.0%	+3
	Abstract	AJ	2	$\leftrightarrow$		-
	Impoundment	IM	2	▼	-66.7%	-4
	Counter Claim	CC	0	▼	-100.0%	-1
	Interrogatory	IN	0	▼	-100.0%	-1
	Petition-Restore Arms	PR	0	▼	-100.0%	-2
	Total		368	<b>A</b>	19.9%	+61
Civil	Temporary Detention Order	TD	5	▼	-54.5%	-6
Commitments	Emergency Custody Order	EC	0	▼	-100.0%	-1 - <b>7</b>
Commitments	Total		5	▼	-58.3%	-7
	GRAND TOTAL		4,589	<b>A</b>	1.4%	+62

Category	Summary	Change	% Change	<b>Absolute Change</b>
Felony	36	▼	-29.4%	-15
Garnishment	86	▼	+6.2%	+5
General Civil	192	<b>A</b>	+38.1%	+53
Infraction/Civil Violation	3,427	▼	+0.1%	+3
Landlord /Tenant	18	▼	-14.3%	-3
Misdemeanor	717	<b>A</b>	+6.4%	+43
Other	88	▼	-22.1%	-25
Protective Orders	25	<b>A</b>	+4.2%	+1
GRAND TOTAL	4,589	<b>A</b>	1.4%	+62

<sup>\*</sup> Compared to same time period as previous year

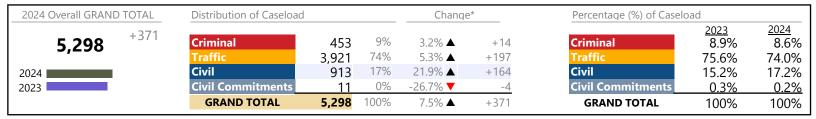
<sup>\*\*</sup> Case Type Categories are defined in the 2017 Virginia Judicial Workload Assessment

January 2024 thru December 2024 Filings (Compared to January 2023 thru December 2023)

King & Queen
District: 9 FIPS: 097

January 2024 thru December 2024 Filings (Compared to January 2023 thru December 2023)

**King William**District: 9 FIPS: 101



#### Filings by Division & Code

Division	Case Type Description Cod	le Summary	Change % Change	e Absolute Change
Criminal	Misdemeanor M	301	+2.7%	+8
Criminai	Felony F	94	+22.1%	+17
	Capias CA	32	-3.0%	· -1
	Show Cause			-6
	Civil Violation CV	9	-40.0%	-6
	Restricted Operators License RI		+200.0%	+2
	Total	453	▲ 3.2%	+14
Traffic	Infraction I	3,439	+7.4%	+238
Hallic	Misdemeanor M	466		-21
	Capias CA			-14
	Civil Violation CV	5	-28.6%	-2
	Show Cause SC	4	-33.3%	<u>-2</u>
	Felony F	2	-33.3%	-1
	Restricted Operators License RI	0	-100.0%	ó -1
	Total	3,921	<b>▲</b> 5.3%	+197
Civil	Warrant in Debt WI	474	+47.2%	+152
CIVII	Garnishment GA	225	+19.7%	+37
	Other			+14
	Unlawful Detainer UE	68		
	Preliminary Protective Order PF	25	+4.2%	+1
	Protective Order PC	18	+5.9%	+1
	Admin License Al	13	-31.6%	-6
	Impoundment IN	9		-6
	Abstract AJ	3		-
	Counter Claim CO	3		
	Detinue D1			5 -1
	Interrogatory	3	$\leftrightarrow$	-
	Motion for Judgment M.	<b>-</b>		+2
	Petition-Restore Arms PF	2	<b>A</b>	+2
	Show Cause SC	1	<b>A</b>	+1
	Bond Forfeiture BF	0	-100.0%	5
	Total	913	▲ 21.9%	+164
Civil	Temporary Detention Order TE	8		
Commitments	Emergency Custody Order EC		-62.5%	<u>5</u> -5
Communents	Total	11	-26.7%	-4
	GRAND TOTAL	5,298	<b>▲</b> 7.5%	+371

Category	Summary	Change	% Change	Absolute Change
Felony	96	▼	+20.0%	+16
Garnishment	228	<b>A</b>	+19.4%	+37
General Civil	488	<b>A</b>	+45.7%	+153
Infraction/Civil Violation	3,453	▼	+7.1%	+230
Landlord /Tenant	68	▼	-33.3%	-34
Misdemeanor	770	<b>A</b>	-1.5%	-12
Other	152	<b>A</b>	-12 1%	-21

<sup>\*</sup> Compared to same time period as previous year

<sup>\*\*</sup> Case Type Categories are defined in the 2017 Virginia Judicial Workload Assessment

January 2024 thru December 2024 Filings (Compared to January 2023 thru December 2023)

King William
District: 9 FIPS: 101

 Protective Orders
 43
 ▲
 +4.9%
 +7.5%

 GRAND TOTAL
 5,298
 ▲
 7.5%
 +37


<sup>\*</sup> Compared to same time period as previous year

<sup>\*\*</sup> Case Type Categories are defined in the 2017 Virginia Judicial Workload Assessment

Mathews

January 2024 thru December 2024 Filings (Compared to January 2023 thru December 2023)

District: 9 FIPS: 115



## Filings by Division & Code

Division	Case Type Description	Code	Summary	Change	% Change	Absolute Change
Criminal	Misdemeanor	M	180	▼	-2.7%	-5
Criminai	Felony	F	44	<b>A</b>	+25.7%	+9
	Civil Violation	CV	12	<b>A</b>	+71.4%	+5
	Show Cause	SC	12	<b>A</b>	+9.1%	+1
	Capias	CA	10	<b>A</b>	+25.0%	+2
	Total		258	<b>A</b>	4.9%	+12
Traffic	Infraction	I	1,109	<b>A</b>	+2.9%	+31
Hallic	Misdemeanor	M	233	<b>A</b>	+5.4%	+12
	Capias	CA	2	▼	-33.3%	-1
	Felony	F	1	▼	-50.0%	-1
	Show Cause	SC	1	▼	-80.0%	-4
	Civil Violation	CV	0	▼	-100.0%	-1
	Restricted Operators License	RL	0	▼	-100.0%	-2
	Total		1,346	<b>A</b>	2.6%	+34
Civil	Warrant in Debt	WD	160	<b>A</b>	+49.5%	+53
CIVII	Garnishment	GA	68	<b>A</b>	+15.3%	+9
	Unlawful Detainer	UD	29	▼	-27.5%	-11
	Other	OT	28	<b>A</b>	+100.0%	+14
	Admin License	AL	27	<b>A</b>	+170.0%	+17
	Preliminary Protective Order	PP	15	<b>A</b>	+150.0%	+9
	Protective Order	PO	9	<b>A</b>	+125.0%	+5
	Detinue	DT	5	<b>A</b>	+66.7%	+2
	Abstract	AJ	3	$\Leftrightarrow$		-
	Impoundment	IM	3	▼	-25.0%	-1
	Interrogatory	IN	2	▼	-60.0%	-3
	Motion for Judgment	MJ	2	<b>A</b>	-	+2
	Counter Claim	CC	0	▼	-100.0%	-1
	Show Cause	SC	0	▼	-100.0%	-4
	Tenants Assertion	TA	0	▼	-100.0%	-1
	Total		351	<b>A</b> .	34.5%	+90
Civil	Temporary Detention Order	TD	8	▼	-11.1%	-1
Commitments	Emergency Custody Order	EC	4	▼	-50.0%	-4
	Total		12	▼	-29.4%	-5
	GRAND TOTAL		1,967	<b>A</b>	7.1%	+131

Category	Summary	Change	% Change	<b>Absolute Change</b>
Felony	45	▼	+21.6%	+8
Garnishment	70	▼	+9.4%	+6
General Civil	170	<b>A</b>	+51.8%	+58
Infraction/Civil Violation	1,121	▼	+3.2%	+35
Landlord /Tenant	29	▼	-29.3%	-12
Misdemeanor	413	▼	+1.2%	+5
Other	95	▼	+21.8%	+17
Protective Orders	24	<b>A</b>	+140.0%	+14

<sup>\*</sup> Compared to same time period as previous year

<sup>\*\*</sup> Case Type Categories are defined in the 2017 Virginia Judicial Workload Assessment

**Mathews**District: 9 FIPS: 115

January 2024 thru December 2024 Filings (Compared to January 2023 thru December 2023)


**GRAND TOTAL** 1,967 ▲ 7.1% +131

<sup>\*</sup> Compared to same time period as previous year

Middlesex

January 2024 thru December 2024 Filings (Compared to January 2023 thru December 2023)

District: 9 FIPS: 119



#### Filings by Division & Code

Division	Casa Turna Description	Code	6	Character	0/ 61	About to Chance
Division	Case Type Description		J	Change	% Change	Absolute Change
Criminal	Misdemeanor	M	370	<b>A</b>	+71.3%	+154
	Felony	F	49	<b>A</b>	+19.5%	+
	Civil Violation	CV	20	<u> </u>	+66.7%	+
	Show Cause	SC	10	<u> </u>	-61.5%	-1
	Capias	CA	9	<u>▼</u>	-60.9%	-14
	Total		458		44.0%	+14
Traffic	Infraction	I	1,072	<b>A</b>	+11.3%	+10
Harric	Misdemeanor	M	221	<b>A</b>	+5.2%	+1
	Capias	CA	3	<b>A</b>	+50.0%	+
	Felony	F	3	▼	-40.0%	-
	Show Cause	SC	3	▼	-25.0%	-
	Civil Violation	CV	1	<b>A</b>	-	+
	Restricted Operators License	RL	0		-100.0%	-
	Total		1,303	<b>A</b>	10.0%	+11
Civil	Warrant in Debt	WD	193	<b>A</b>	+32.2%	+4
CIVII	Garnishment	GA	74	<b>A</b>	+51.0%	+2
	Other	OT	38	▼	-13.6%	-
	Unlawful Detainer	UD	30	▼	-36.2%	-1
	Admin License	AL	19	<b>A</b>	+5.6%	+
	Preliminary Protective Order	PP	18	▼	-14.3%	-
	Protective Order	PO	10	▼	-9.1%	-
	Detinue	DT	8	<b>A</b>	+60.0%	+
	Impoundment	IM	6	$\leftrightarrow$		
	Abstract	AJ	3	<b>A</b>	+50.0%	+
	Bond Forfeiture	BF	2	<b>A</b>	-	+
	Interrogatory	IN	2	<b>A</b>	+100.0%	+
	Petition-Restore Arms	PR	2	<b>A</b>	-	+
	Motion for Judgment	MJ	1	$\leftrightarrow$		
	Show Cause	SC	1	▼	-50.0%	_
	Tenants Assertion	TA	1_		-	+
	Total		408		15.6%	+5
Civil	Temporary Detention Order	TD	16	▼	-23.8%	-
ommitments	Emergency Custody Order	EC	8		+60.0%	+
	Total		24	▼	-7.7%	-
	GRAND TOTAL		2,193	<b>A</b>	16.5%	+31

Category	Summary	Change	% Change	<b>Absolute Change</b>
Felony	52	▼	+13.0%	+6
Garnishment	76	<b>A</b>	+52.0%	+26
General Civil	208	<b>A</b>	+33.3%	+52
Infraction/Civil Violation	1,093	<b>A</b>	+12.1%	+118
Landlord /Tenant	31	<b>A</b>	-34.0%	-16
Misdemeanor	591	▼	+38.4%	+164
Other	114	<b>A</b>	-23.5%	-35
Protective Orders	28	▼	-12.5%	-4

<sup>\*</sup> Compared to same time period as previous year

<sup>\*\*</sup> Case Type Categories are defined in the 2017 Virginia Judicial Workload Assessment

# CPSS - GCMS CASELOAD STATISTICS OF THE GENERAL DISTRICT COURTS January 2024 thru December 2024 Filings (Compared to January 2023 thru December 2023)

Middlesex

District: 9 FIPS: 119

**GRAND TOTAL** 2,193 ▲ 16.5% +311

<sup>\*</sup> Compared to same time period as previous year

New Kent

January 2024 thru December 2024 Filings (Compared to January 2023 thru December 2023)

District: 9 FIPS: 127



#### Filings by Division & Code

Division	Case Type Description	Code	Summary	Change	% Change	Absolute Change
Criminal	Misdemeanor	M	775	<b>A</b>	+18.9%	+123
Criminal	Felony	F	251	▼	-30.9%	-112
	Capias	CA	114	<b>A</b>	+39.0%	+32
	Civil Violation	CV	53	<b>A</b>	+76.7%	+23
	Show Cause	SC	50	<b>A</b>	+51.5%	+17
	Total		1,243	<b>A</b>	7.2%	+83
Traffic	Infraction	I	5,133	▼	-28.2%	-2,021
Hailic	Misdemeanor	M	2,690	▼	-13.0%	-401
	Capias	CA	119	▼	-24.7%	-39
	Show Cause	SC	65	▼	-20.7%	-17
	Civil Violation	CV	23	<b>A</b>	+666.7%	+20
	Felony	F	16	▼	-33.3%	-8
	Total		8,046	▼	-23.5%	-2,466
Civil	Warrant in Debt	WD	638	<b>A</b>	+44.3%	+196
CIVII	Garnishment	GA	285	<b>A</b>	+31.3%	+68
	Admin License	AL	94	<b>A</b>	+22.1%	+17
	Other	OT	53	<b>A</b>	+6.0%	+3
	Unlawful Detainer	UD	34	▼	-2.9%	-1
	Preliminary Protective Order	PP	32	<b>A</b>	+88.2%	+15
	Bond Forfeiture	BF	20	<b>A</b>	+300.0%	+15
	Impoundment	IM	18	▼	-35.7%	-10
	Abstract	AJ	12	<b>A</b>	+71.4%	+5
	Protective Order	PO	12	$\Leftrightarrow$		-
	Interrogatory	IN	10	<b>A</b>	+100.0%	+5
	Detinue	DT	6	<b>A</b>	+200.0%	+4
	Motion for Judgment	MJ	6	<b>A</b>	+50.0%	+2
	Show Cause	SC	6	▼	-14.3%	-1
	Counter Claim	CC	1	▼	-66.7%	-2
	Tenants Assertion	TA	0	▼	-100.0%	-2
	Total		1,227	<b>A</b>	34.4%	+314
Civil	Emergency Custody Order	EC	8	<b>A</b>	+14.3%	+1
Commitments	Temporary Detention Order	TD	5	▼	-16.7%	-1
Communents	Mental Commitment	MC	0	▼	-100.0%	-1
	Petition	PT	0	▼	-100.0%	-2
	Total		13	▼	-18.8%	-3
	_					

Category	Summary	Change	% Change	<b>Absolute Change</b>
Felony	267	▼	-31.0%	-120
Garnishment	295	<b>A</b>	+32.9%	+73
General Civil	665	<b>A</b>	+41.5%	+195
Infraction/Civil Violation	5,209	<b>A</b>	-27.5%	-1,978
Involuntary Civil Commitments	0	▼	-100.0%	-2
Landlord /Tenant	34	▼	-8.1%	-3
Misdemeanor	3,465	<b>A</b>	-7.4%	-278

<sup>\*</sup> Compared to same time period as previous year

<sup>\*\*</sup> Case Type Categories are defined in the 2017 Virginia Judicial Workload Assessment

January 2024 thru December 2024 Filings (Compared to January 2023 th	ru December 2023)		District: 9	FIPS: 127
Other	550	<b>A</b>	+5.0%	+26
Protective Orders	44	<b>A</b>	+51.7%	+15

10,529

**CPSS - GCMS CASELOAD STATISTICS OF THE GENERAL DISTRICT COURTS** 

**GRAND TOTAL** 

* Compared	to same	time	neriod	as	previous year	-
Comparca	to sairit	- UIIIIC	periou	us	picvious year	

**New Kent** 

<sup>\*\*</sup> Case Type Categories are defined in the 2017 Virginia Judicial Workload Assessment

Williamsburg District: 9 FIPS: 830

January 2024 thru December 2024 Filings (Compared to January 2023 thru December 2023)

2024 0	Overall GRAND TOTAL	Distribution of Caseloa	d Change* Percentage (%) of Ca				oad		
	. 1715							2023	2024
2	<b>20,407</b> +4,715	Criminal	2,834	14%	9.5% ▲	+246	Criminal	16.5%	13.9%
	-0, 101	Traffic	10,355	51%	59.0% ▲	+3,842	Traffic	41.5%	50.7%
2024		Civil	4,933	24%	12.7% ▲	+556	Civil	27.9%	24.2%
2023		<b>Civil Commitments</b>	2,285	11%	3.2% ▲	+71	<b>Civil Commitments</b>	14.1%	11.2%
		GRAND TOTAL	20,407	100%	30.0% ▲	+4,715	GRAND TOTAL	100%	100%

## Filings by Division & Code

Criminal Felony         M							
Felony	Division	Case Type Description	Code	Summary	Change	% Change	Absolute Change
Felony	Criminal	Misdemeanor	M	1.620	<b>A</b>	+5.3%	+81
Capias   Show Cause   SC   182	Criminal	Felony	F		<b>A</b>	+32.4%	+157
Show Cause			CA		<b>A</b>		+7
Civil Violation			SC		<b>A</b>	+7.1%	+12
Motion			CV		▼		-4
Traffic   Tra			MO		▼		-7
Misdemeanor		Total			<b>A</b>	9.5%	+246
Misdemeanor	Traffic	Infraction	I	7,905	<b>A</b>	+64.2%	+3,091
Show Cause   SC   77	Hairic	Misdemeanor	M	2,225	<b>A</b>		+710
Civil Violation		Show Cause	SC		<b>A</b>		+1
Felony		Capias	CA	60	<b>A</b>	+9.1%	+5
Other   Restricted Operators License   RL   2		Civil Violation	CV	44	<b>A</b>	+144.4%	+26
Restricted Operators License   RL   2		Felony	F	39	<b>A</b>	+18.2%	+6
Restricted Operators License   RL   2   →		Other	0	2	<b>A</b>	-	+2
Motion		Restricted Operators License	RL		$\Leftrightarrow$		-
Civil         Warrant in Debt Garnishment         WD         2,084         ▲         +56.2% Honor           Garnishment         GA         1,051         ▲         +10.7% +10.7%           Unlawful Detainer         UD         998         ▼         -15.5% -15.5%           Other         OT         189         ▲         -25.0% -25.0%           Preliminary Protective Order         PP         120         ▼         -7.0% -7.0%           Protective Order         PP         120         ▼         -7.0% -7.0%           Protective Order         PP         120         ▼         -7.0% -7.0%           Protective Order         PP         120         ▼         -7.0% -6.1%           Admin License         AL         106         ▼         -25.4%           Interrogatory         IN         77         A         +42.6%           Show Cause         SC         51         A         +50.0%           Impoundment         IM         42         A         +50.0%           Motion for Judgment         MJ         24         X         -59.3%           Bond Forfeiture         BF         23         A         +2,200.0%           Detinue         DT		Motion	MO	1	<b>A</b>	-	+1
Garnishment   GA   1,051   A   +10.7%		Total		10,355	<b>A</b>	59.0%	+3,842
Unlawful Detainer	Civil	Warrant in Debt	WD		<b>A</b>		+750
Other         OT         189         ▲ -25.0%           Preliminary Protective Order         PP         120         ▼ -7.0%           Protective Order         PO         107         ▼ -7.0%           Admin License         AL         106         ▼ -25.4%           Interrogatory         IN         77         ▲ +42.6%           Show Cause         SC         51         ▲ +50.0%           Impoundment         IM         42         ▲ +50.0%           Motion for Judgment         MJ         24         ▼ -59.3%           Bond Forfeiture         BF         23         ▲ +2,200.0%           Detinue         DT         21         ▲ +110.0%           Abstract         AJ         17         ▼ -66.0%           Tenants Assertion         TA         13         ▼ -45.8%           Counter Claim         CC         5         ▼ -37.5%           Petition-Restore Arms         PR         3         ▲ +200.0%           Capias         CA         1         ▼ -83.3%           Overweight         OC         1         ▼ -83.3%           Total         Mental Commitment         MC         1,429         A +3.6%           Other	Civii				<b>A</b>		+102
Preliminary Protective Order		Unlawful Detainer	UD		▼		-183
Protective Order					<b>A</b>		-63
Admin License   AL   106   V   -25.4%     Interrogatory   IN   77		Preliminary Protective Order	PP		▼		-9
Interrogatory   IN   777		Protective Order	PO		▼		-7
Show Cause   SC   51			AL		▼		-36
Impoundment   IM   42			IN		<b>A</b>		+23
Motion for Judgment   BF   24			SC		<b>A</b>		+17
Bond Forfeiture			IM		<b>A</b>		+14
Detinue		Motion for Judgment	MJ		▼		-35
Abstract Tenants Assertion TA 13 V -66.0% Tenants Assertion Counter Claim Counter Claim Petition-Restore Arms PR 3 A +200.0% Capias CA 1 Overweight OC 1 V -83.3%  Total  Mental Commitment Other Temporary Detention Order Emergency Custody Order Total  AJ 17 V -66.0% V -45.8% V -37.5% PR 3 A +200.0% CA 1 V -83.3% A 12.7%  12.7%  Mental Commitment OT 598 A +3.1% V -7.4% Emergency Custody Order EC 71 A +36.5% Total  2,285 A 3.2%		Bond Forfeiture	BF		<b>A</b>		+22
Tenants Assertion		Detinue	DT		<b>A</b>		+11
Counter Claim		Abstract	AJ		▼		-33
Petition-Restore Arms         PR         3         ▲         +200.0%           Capias         CA         1         ↔           Overweight         OC         1         ▼         -83.3%           Total         4,933         ▲         12.7%           Civil Commitment         MC         1,429         ▲         +3.6%           Other         OT         598         ▲         +3.1%           Temporary Detention Order         TD         187         ▼         -7.4%           Emergency Custody Order         EC         71         ▲         +36.5%           Total         2,285         ▲         3.2%		Tenants Assertion			·		-11
Capias Overweight         CA         1         →         -83.3%           Total         4,933         ▲         12.7%           Commitments         Mental Commitment         MC         1,429         ▲         +3.6%           Other Temporary Detention Order Emergency Custody Order         TD         187         ▼         -7.4%           Emergency Custody Order         EC         71         ▲         +36.5%           Total         2,285         ▲         3.2%		Counter Claim	CC	5	▼	-37.5%	-3
Overweight         OC         1         ▼         -83.3%           Total         4,933         ▲         12.7%           Civil Commitment         MC         1,429         ▲         +3.6%           Other         OT         598         ▲         +3.1%           Temporary Detention Order         TD         187         ▼         -7.4%           Emergency Custody Order         EC         71         ▲         +36.5%           Total         2,285         ▲         3.2%		Petition-Restore Arms	PR	3	<b>A</b>	+200.0%	+2
Civil Commitments         Mental Commitment         MC         1,429         ▲         +3.6%           Commitments         Other OT TEMPORARY Detention Order Emergency Custody Order         TD         187         ▼         -7.4%           Emergency Custody Order         EC         71         ▲         +36.5%           Total         2,285         ▲         3.2%			CA	1	$\Leftrightarrow$		-
Civil Commitments         Mental Commitment         MC         1,429         ▲         +3.6%           Other         OT         598         ▲         +3.1%           Temporary Detention Order Emergency Custody Order         TD         187         ▼         -7.4%           Emergency Custody Order         EC         71         ▲         +36.5%           Total         2,285         ▲         3.2%		Overweight	OC	1	▼	-83.3%	-5
Commitments         Other Temporary Detention Order Emergency Custody Order         OT 598 Temporary Detention Order TD 187 Total         → 7.4% Total           Total         2,285         ★ 3.2%		Total		4,933	<b>A</b>	12.7%	+556
Commitments         Other Temporary Detention Order Emergency Custody Order         OT TD	Civil				<b>A</b>		+49
Emergency Custody Order   EC   71   ▲ +36.5%     Total   2,285   ▲ 3.2%							+18
Total <b>2,285</b> ▲ 3.2%		Temporary Detention Order		187	▼		-15
		Emergency Custody Order	EC		<b>A</b>	+36.5%	+19
		Total		2,285	<b>A</b>	3.2%	+71
GRAND TOTAL 20,407 ▲ 30.0%		GRAND TOTAL		20,407	<b>A</b>	30.0%	+4,715

<sup>\*</sup> Compared to same time period as previous year

<sup>\*\*</sup> Case Type Categories are defined in the 2017 Virginia Judicial Workload Assessment

January 2024 thru December 2024 Filings (Compared to January 2023 thru December 2023)

Williamsburg
District: 9 FIPS: 830

Filings by Major Case Category**				
Category	Summary	Change	% Change	Absolute Change
Felony	681	<b>A</b>	+31.5%	+163
Garnishment	1,128	<b>A</b>	+12.5%	+125
General Civil	2,164	<b>A</b>	+52.5%	+745
Infraction/Civil Violation	8,010	<b>A</b>	+63.5%	+3,110
Involuntary Civil Commitments	598	<b>A</b>	+3.1%	+18
Landlord /Tenant	1,011	▼	-16.1%	-194
Misdemeanor	3,847	<b>A</b>	+25.9%	+791
Other	2,741	<b>A</b>	-1.0%	-27
Protective Orders	227	▼	-6.6%	-16
GRAND TOTAL	20,407	<b>A</b>	30.0%	+4,715


<sup>\*</sup> Compared to same time period as previous year

<sup>\*\*</sup> Case Type Categories are defined in the 2017 Virginia Judicial Workload Assessment

January 2024 thru December 2024 Filings (Compared to January 2023 thru December 2023)

York

District: 9 FIPS: 199



#### Filings by Division & Code

Division	Case Type Description	Code	Summary	Change	% Change	<b>Absolute Change</b>
Criminal	Misdemeanor	M	1,540	<b>A</b>	+10.8%	+150
Criminal	Felony	F	728	_ _	+41.1%	+212
	Capias	CA	224	<b>A</b>	+13.7%	+27
	Show Cause	SC	108	<b>A</b>	+3.8%	+4
	Civil Violation	CV	59	<b>A</b>	+22.9%	+11
	Total		2,659	<b>A</b>	17.9%	+404
Traffic	Infraction	I	11,665	<b>A</b>	+20.1%	+1,955
Hailic	Misdemeanor	M	3,186	<b>A</b>	+20.1%	+534
	Felony	F	48	<b>A</b>	+77.8%	+21
	Capias	CA	38	▼	-34.5%	-20
	Show Cause	SC	14	▼	-30.0%	-6
	Restricted Operators License	RL	1	▼	-66.7%	-2
	Civil Violation	CV	0	▼	-100.0%	-1
	Total		14,952	<b>A</b>	19.9%	+2,481
Civil	Warrant in Debt	WD	1,792	<b>A</b>	+38.3%	+496
Civii	Garnishment	GA	969	▼	-7.0%	-73
	Unlawful Detainer	UD	625	▼	-16.9%	-127
	Other	OT	216	<b>A</b>	+35.0%	+56
	Admin License	AL	118	<b>A</b>	+66.2%	+47
	Impoundment	IM	100	<b>A</b>	+112.8%	+53
	Preliminary Protective Order	PP	84	<b>A</b>	+12.0%	+9
	Protective Order	PO	62	▼	-13.9%	-10
	Abstract	AJ	60	<b>A</b>	+53.8%	+21
	Motion for Judgment	MJ	34	▼	-22.7%	-10
	Interrogatory	IN	31	<b>A</b>	+82.4%	+14
	Zoning Violation	ZO	24	▼	-31.4%	-11
	Show Cause	SC	14	<b>A</b>	+27.3%	+3
	Detinue	DT	10	<b>A</b>	+100.0%	+5
	Tenants Assertion	TA	8	<b>A</b>	+14.3%	+1
	Counter Claim	CC	2	▼	-50.0%	-2
	Petition-Restore Arms	PR	2	$\leftrightarrow$		-
	Capias	CA	1	$\Leftrightarrow$		-
	Overweight	OC	1	▼	-66.7%	-2
	Restricted Operators License	RL	0	▼	-100.0%	-1
	Total		4,153	<b>A</b>	12.7%	+469
Civil	Temporary Detention Order	TD	83	<b>A</b>	+59.6%	+31
Commitments	Emergency Custody Order	EC	38	<b>A</b>	+65.2%	+15
Communicine	Medical Emergency Temporary Detention Order	MT	4	▼	-60.0%	-6
	Total		125	<b>A</b>	47.1%	+40
	GRAND TOTAL		21,889	<b>A</b>	18.4%	+3,394

Category	Summary	Change	% Change	Absolute Change
Felony	776	<b>A</b>	+42.9%	+233
Garnishment	1,000	<b>A</b>	-5.6%	-59
General Civil	1,862	<b>A</b>	+37.0%	+503

<sup>\*</sup> Compared to same time period as previous year

<sup>\*\*</sup> Case Type Categories are defined in the 2017 Virginia Judicial Workload Assessment

January 2024 thru December 2024 Filings (Compared to January 2	2023 thru December 2023)		District: 9	FIPS: 199
Infraction/Civil Violation	11,725	▼	+20.1%	+1,963
Landlord /Tenant	633	▼	-16.6%	-126
Misdemeanor	4,751	▼	+16.4%	+670
Other	996	<b>A</b>	+26.9%	+211
Protective Orders	146	▼	-0.7%	-1
GRAND TOTAL	21,889	<b>A</b>	18.4%	+3,394

York

<sup>\*</sup> Compared to same time period as previous year

<sup>\*\*</sup> Case Type Categories are defined in the 2017 Virginia Judicial Workload Assessment

**Appomattox**District: 10 FIPS: 011

January 2024 thru December 2024 Filings (Compared to January 2023 thru December 2023)

2024 Overall GRAND TOTAL	Distribution of Caseload			Change	e*	Percentage (%) of Caseloa		
<b>4,891</b> +413	Criminal Traffic	448 3,326	9% 68%	-38.1% <b>▼</b> 15.9% <b>▲</b>	-276 +456	Criminal Traffic	<u>2023</u> 16.2% 64.1%	2024 9.2% 68.0%
2024	Civil	1,091	22%	26.9% ▲	+231	Civil	19.2%	22.3%
2023	Civil Commitments	26	1%	8.3% ▲	+2	<b>Civil Commitments</b>	0.5%	0.5%
	GRAND TOTAL	4,891	100%	9.2% ▲	+413	GRAND TOTAL	100%	100%

## Filings by Division & Code

Division	Case Type Description	Code	Summary	Change	% Change	Absolute Change
Criminal	Misdemeanor	M	229	▼	-50.3%	-232
Criminai	Felony	F	111	▼	-9.8%	-12
	Capias	CA	53	<b>A</b>	+12.8%	+6
	Show Cause	SC	35	▼	-34.0%	-18
	Civil Violation	CV	20	▼	-50.0%	-20
	Total		448	▼	-38.1%	-276
Traffic	Infraction	I	2,897	<b>A</b>	+25.8%	+594
Hailic	Misdemeanor	M	398	▼	-22.4%	-115
	Show Cause	SC	16	▼	-5.9%	-1
	Capias	CA	9	▼	-43.8%	-7
	Felony	F	6	▼	-71.4%	-15
	Total		3,326	<b>A</b>	15.9%	+456
Civil	Warrant in Debt	WD	542	<b>A</b>	+67.8%	+219
CIVII	Garnishment	GA	242	▼	-8.3%	-22
	Detinue	DT	78	<b>A</b>	+122.9%	+43
	Unlawful Detainer	UD	47	▼	-28.8%	-19
	Other	ОТ	45	<b>A</b>	-2.2%	-1
	Preliminary Protective Order	PP	40	<b>A</b>	+37.9%	+11
	Protective Order	PO	39	<b>A</b>	+44.4%	+12
	Admin License	AL	19	▼	-48.6%	-18
	Show Cause	SC	17	<b>A</b>	+54.5%	+6
	Impoundment	IM	6	$\leftrightarrow$		-
	Bond Forfeiture	BF	5	<b>A</b>	+66.7%	+2
	Abstract	AJ	4	▼	-33.3%	-2
	Interrogatory	IN	3	<b>A</b>	+200.0%	+2
	Capias	CA	2	<b>A</b>	_	+2
	Restricted Operators License	RL	1	<b>A</b>	-	+1
	Zoning Violation	ZO	1	▼	-75.0%	-3
	Motion for Judgment	MJ	0	▼	-100.0%	-1
	Petition-Restore Arms	PR	0	▼	-100.0%	-1
	Total		1,091	<b>A</b>	26.9%	+231
Civil	Emergency Custody Order	EC	16	<b>A</b>	+60.0%	+6
Commitments	Temporary Detention Order	TD	9	▼	-25.0%	-3
Committee its	Mental Commitment	MC	1		-50.0%	-1
	Total		26	<b>A</b>	8.3%	+2

Category	Summary	Change	% Change	<b>Absolute Change</b>
Felony	117	▼	-18.8%	-27
Garnishment	245	<b>A</b>	-7.5%	-20
General Civil	624	<b>A</b>	+72.9%	+263
Infraction/Civil Violation	2,917	▼	+24.5%	+574
Landlord /Tenant	47	▼	-28.8%	-19
Misdemeanor	629	<b>A</b>	-35.7%	-349
Other	233	<b>A</b>	-12.1%	-32

<sup>\*</sup> Compared to same time period as previous year

<sup>\*\*</sup> Case Type Categories are defined in the 2017 Virginia Judicial Workload Assessment

January 2024 thru December 2024 Filings (Compared to January 2023 thru December 2023)

**Appomattox**District: 10 FIPS: 011

Protective Orders	79	<b>A</b>	+41.1%	+23
GRAND TOTAL	4,891	<b>A</b>	9.2%	+413

<sup>\*</sup> Compared to same time period as previous year

<sup>\*\*</sup> Case Type Categories are defined in the 2017 Virginia Judicial Workload Assessment

**Buckingham**District: 10 FIPS: 029

January 2024 thru December 2024 Filings (Compared to January 2023 thru December 2023)

_ 2024 Overall GRAND TOTAL_	Distribution of Caseload			Change	e*	Percentage (%) of Caselo	Caseload	
<b>4,013</b> +440	Criminal Traffic	502 2,691	13% 67%	-18.8% ▼ 15.0% ▲	-116 +350	Criminal Traffic	<u>2023</u> 17.3% 65.5%	2024 12.5% 67.1%
2024	Civil	790	20%	36.4% ▲	+211	Civil	16.2%	19.7%
2023	Civil Commitments	30	1%_	-14.3% <b>▼</b>	-5	Civil Commitments	<u>1.0%</u>	0.7%
	GRAND TOTAL	4,013	100%	12.3% ▲	+440	GRAND TOTAL	100%	100%

# Filings by Division & Code

Criminal         Misdemeanor Felony         M         287         ▼         −25.3           Show Cause         SC         42         ▼         −12.2           Capias         CA         25         ▼         −24.2           Civil Violation         CV         11         A         +10.0           Total         502         Y         −18.8           Traffic           Infraction         I         2,141         A         +12.5           Show Cause         SC         9         A         +125.0           Show Cause         SC         9         A         +125.0           Civil Violation         CV         4         A         −25.1           A Eelony         F         1         A         −25.0           Felony         F         1         A         +25.0           Livil Violation         CV         4         A         −25.0           Warrant in Debt         WD         389         A         +87.0           Garnishment         GA         159         A         +16.1           Other         OT         66         A         +15.5           Impoundment							
Felony	Division (	Case Type Description	Code	Summary	Change	% Change	Absolute Change
Felony	Criminal	Misdemeanor	M	287	▼	-25.3%	-97
Capias	Criminal	elony	F		▼	-4.2%	-6
Capias	9	Show Cause	SC	42	▼	-12.5%	-6
Civil Violation		Capias	CA		▼	-24.2%	-8
Traffic         Infraction Misdemeanor Mm		Civil Violation	CV		<b>A</b>	+10.0%	+1
Misdemeanor   Misdemeanor   Show Cause   SC   9		Total		502	▼	-18.8%	-116
Miscemeanor	Traffic	nfraction	I	2,141	<b>A</b>	+12.1%	+231
Civil Violation	Hairic	√lisdemeanor	M	534	<b>A</b>	+25.1%	+107
Capias   Felony   F	5	Show Cause	SC	9	<b>A</b>	+125.0%	+5
Felony   F	(	Civil Violation	CV	4	<b>A</b>	-	+4
Total   Z,691	(	Capias	CA	2	<b>A</b>	-	+2
Civil   Warrant in Debt   WD   389	F	elony	F	1	<b>A</b>	-	+1
Garnishment   GA   159		Total		2,691	<b>A</b>	15.0%	+350
Garnishment         GA         159         ▲         + 16.2           Other         OT         66         ▲         +15.8           Impoundment         IM         47         ▲         +56.7           Unlawful Detainer         UD         37         ▼         -43.9           Admin License         AL         29         ▲         +20.8           Admin License         PP         23         ▲         +9.5           Preliminary Protective Order         PP         23         ▲         +9.5           Protective Order         PO         23         ▲         +43.8           Detinue         DT         11         ▲         +57.1           Show Cause         SC         3         ▼         -40.0           Bond Forfeiture         BF         1         ▲           Interrogatory         IN         1         ▼         -50.0           Petition-Restore Arms         PR         1         ▲           Motion for Judgment         MJ         0         ▼         -100.0           Overweight         OC         0         ▼         -100.0           Restricted Operators License         RL         0	Civil	Warrant in Debt	WD	389	<b>A</b>	+87.0%	+181
Impoundment	CIVII	Garnishment	GA	159	<b>A</b>	+16.1%	+22
Unlawful Detainer		Other	OT	66	<b>A</b>	+15.8%	+9
Admin License       AL       29       ▲       +20.6         Preliminary Protective Order       PP       23       ▲       +9.5         Protective Order       PO       23       ▲       +43.6         Detinue       DT       11       ▲       +57.1         Show Cause       SC       3       ▼       -40.0         Bond Forfeiture       BF       1       ▲         Interrogatory       IN       1       ▼       -50.0         Petition-Restore Arms       PR       1       ▲         Motion for Judgment       MJ       0       ▼       -100.0         Overweight       OC       0       ▼       -100.0         Restricted Operators License       RL       0       ▼       -100.0         Total       Total       790       A       36.4         Commitments       EC       4       ▼       -50.0         Other       OT       0       ▼       -100.0	I	mpoundment	IM	47	<b>A</b>	+56.7%	+17
Preliminary Protective Order         PP         23         ▲         +9.5           Protective Order         PO         23         ▲         +43.8           Detinue         DT         11         ▲         +57.1           Show Cause         SC         3         ▼         -40.0           Bond Forfeiture         BF         1         ▲           Interrogatory         IN         1         ▼         -50.0           Petition-Restore Arms         PR         1         ▲           Motion For Judgment         MJ         0         ▼         -100.0           Overweight         OC         0         ▼         -100.0           Restricted Operators License         RL         0         ▼         -100.0           Total         Total         790         ▲         36.4           Civil         Temporary Detention Order         TD         26         ▲         +4.0           Commitments         Other         OT         0         ▼         -50.0	Į	Jnlawful Detainer	UD	37	▼	-43.9%	-29
Protective Order	F	Admin License	AL	29	<b>A</b>	+20.8%	+5
Detinue	F	Preliminary Protective Order	PP		<b>A</b>	+9.5%	+2
Show Cause   SC   3   ▼	F	Protective Order	PO	23	<b>A</b>	+43.8%	+7
Bond Forfeiture		Detinue	DT	11	<b>A</b>	+57.1%	+4
Interrogatory   IN   1   ▼   -50.00	9	Show Cause	SC	3	▼	-40.0%	-2
Petition-Restore Arms         PR         1         ▲           Motion for Judgment         MJ         0         ▼         -100.0           Overweight         OC         0         ▼         -100.0           Restricted Operators License         RL         0         ▼         -100.0           Total         790         ▲         36.4           Civil         Temporary Detention Order         TD         26         ▲         +4.0           Commitments         Emergency Custody Order         EC         4         ▼         -50.0           Other         OT         0         ▼         -100.0	F	Bond Forfeiture	BF	1	<b>A</b>	-	+1
Motion for Judgment	I	nterrogatory	IN	1	▼	-50.0%	-1
Overweight Restricted Operators License         OC Restricted Operators License         RL         0         ▼ -100.0           Total         790         ▲         36.4           Civil Commitments         Temporary Detention Order         TD         26         ▲         +4.0           Emergency Custody Order Other         EC         4         ▼ -50.0           Other         OT         0         ▼ -100.0			PR	1	<b>A</b>	-	+1
Restricted Operators License         RL         0         ▼         -100.0           Total         790         ▲         36.4           Civil         Temporary Detention Order         TD         26         ▲         +4.0           Commitments         Emergency Custody Order         EC         4         ▼         -50.0           Other         OT         0         ▼         -100.0	N	Motion for Judgment	MJ	0	▼	-100.0%	-4
Civil Commitments         Temporary Detention Order         TD         26         ▲         +4.0           Commitments         Emergency Custody Order Other         EC         4         ▼         -50.0           Other         OT         0         ▼         -100.0		Overweight	OC	0	▼	-100.0%	-1
Civil CommitmentsTemporary Detention Order Emergency Custody Order OtherTD26▲+4.0CommitmentsEC4▼-50.0OtherOT0▼-100.0	F	Restricted Operators License	RL	0	▼	-100.0%	-1
Commitments Emergency Custody Order EC 4 ▼ -50.0 Other OT 0 ▼ -100.0		Total		790	<b>A</b>	36.4%	+211
Commitments Emergency Custody Order EC 4 ▼ -50.0 Other OT 0 ▼ -100.0	Civil	emporary Detention Order	TD	26		+4.0%	+1
Other 01 0 -100.0	mmitments		EC	4	▼	-50.0%	-4
Petition PT 0 -1000	(		OT	0	▼	-100.0%	-1
	F	Petition	PT	0	▼	-100.0%	-1
Total 30 ▼ -14.3		Total		30	▼	-14.3%	-5
GRAND TOTAL 4,013 ▲ 12.3		GRAND TOTAL		4,013	<b>A</b>	12.3%	+440

Category	Summary	Change	% Change	<b>Absolute Change</b>
Felony	138	<b>A</b>	-3.5%	-5
Garnishment	160	▼	+15.1%	+21
General Civil	404	<b>A</b>	+82.0%	+182
Infraction/Civil Violation	2,156	<b>A</b>	+12.2%	+235
Involuntary Civil Commitments	0	▼	-100.0%	-2
Landlord /Tenant	37	▼	-43.9%	-29
Misdemeanor	821	▼	+1.1%	+9

<sup>\*</sup> Compared to same time period as previous year

<sup>\*\*</sup> Case Type Categories are defined in the 2017 Virginia Judicial Workload Assessment

CPSS - GCMS CASELOAD STATISTICS OF THE GENERAL DISTRICT COURTS
January 2024 thru December 2024 Filings (Compared to January 2023 thru December 2023)

**Buckingham**District: 10 FIPS: 029

Other	251	<b>A</b>	+8.7%	+20
Protective Orders	46		+24.3%	+9
GRAND TOTAL	4,013	<b>A</b>	12.3%	+440


<sup>\*</sup> Compared to same time period as previous year

<sup>\*\*</sup> Case Type Categories are defined in the 2017 Virginia Judicial Workload Assessment

Charlotte

January 2024 thru December 2024 Filings (Compared to January 2023 thru December 2023)

District: 10 FIPS: 037



#### Filings by Division & Code

Division	Case Type Description	Code	Summary	Change	% Change	Absolute Change
Criminal	Misdemeanor	M	191	▼	-19.7%	-47
Criminai	Felony	F	132	<b>A</b>	+21.1%	+23
	Show Cause	SC	41	<b>A</b>	+46.4%	+13
	Capias	CA	23	<b>A</b>	+27.8%	+!
	Civil Violation	CV	3	<b>A</b>	-	+3
	Total		390	▼	-0.8%	-3
Traffic	Infraction	I	2,086	▼	-52.9%	-2,341
Hairic	Misdemeanor	M	421	▼	-28.6%	-169
	Show Cause	SC	12	▼	-40.0%	3-
	Felony	F	10	<b>A</b>	+100.0%	+5
	Capias	CA	5	▼	-61.5%	-8
	Total		2,534	▼	-49.9%	-2,521
Civil	Warrant in Debt	WD	361	<b>A</b>	+22.0%	+65
CIVII	Garnishment	GA	136	<b>A</b>	+20.4%	+23
	Other	OT	44	▼	-17.0%	-9
	Unlawful Detainer	UD	22	▼	-57.7%	-30
	Bond Forfeiture	BF	13	<b>A</b>	+85.7%	+6
	Impoundment	IM	13	▼	-13.3%	-2
	Protective Order	PO	11	▼	-47.6%	-10
	Preliminary Protective Order	PP	10	▼	-47.4%	-9
	Admin License	AL	9	▼	-30.8%	-4
	Detinue	DT	5	<b>A</b>	+400.0%	+4
	Abstract	AJ	2	<b>A</b>	+100.0%	+1
	Overweight	OC	2	<b>A</b>	-	+2
	Petition-Restore Arms	PR	1	<b>A</b>	-	+1
	Interrogatory	IN	0	▼	-100.0%	-3
	Show Cause	SC	0	▼	-100.0%	-3
	Tenants Assertion	TA	0	▼	-100.0%	-1
	Total		629	<b>A</b>	5.2%	+31
Civil	Temporary Detention Order	TD	15	$\leftrightarrow$		-
ommitments	Emergency Custody Order	EC	3		+50.0%	+1
<del>om</del> muments	Total		18	<b>A</b>	5.9%	+1
	GRAND TOTAL		3,571	▼	-41.1%	-2,492

Category	Summary	Change	% Change	Absolute Change
Felony	142	<b>A</b>	+24.6%	+28
Garnishment	136	▼	+17.2%	+20
General Civil	368	<b>A</b>	+22.3%	+67
Infraction/Civil Violation	2,091	<b>A</b>	-52.8%	-2,336
Landlord /Tenant	22	▼	-58.5%	-31
Misdemeanor	612	▼	-26.1%	-216
Other	179	<b>A</b>	-2.7%	-5
Protective Orders	21	▼	-47.5%	-19
GRAND TOTAL	3,571	▼	-41.1%	-2,492

<sup>\*</sup> Compared to same time period as previous year

<sup>\*\*</sup> Case Type Categories are defined in the 2017 Virginia Judicial Workload Assessment

**Charlotte**District: 10 FIPS: 037

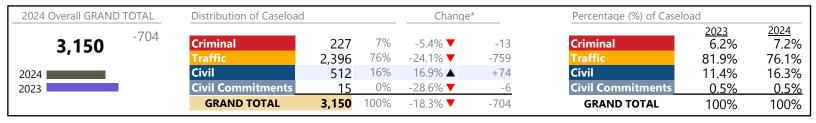
January 2024 thru December 2024 Filings (Compared to January 2023 thru December 2023)

<sup>\*</sup> Compared to same time period as previous year

Cumberland

January 2024 thru December 2024 Filings (Compared to January 2023 thru December 2023)

District: 10 FIPS: 049



#### Filings by Division & Code

Division	Case Type Description	Code	Summary	Change	% Change	Absolute Change
	Misdemeanor		-			
Criminal	Show Cause	M SC	175 22	<b>A</b>	+22.4% +144.4%	+32 +13
	Felony	F	18	-	-71.9%	+ 15 -46
	Capias	CA	10	· ·	-28.6%	-40 -4
	Civil Violation	CV	2	. · · · · · · · · · · · · · · · · · · ·	-80.0%	-8
	Total	CV	227	<u> </u>	-5.4%	-13
Tueffie	Infraction	I	2,069	▼	-23.7%	-642
Traffic	Misdemeanor	M	312	▼	-27.4%	-118
	Show Cause	SC	8	▼	-11.1%	-1
	Capias	CA	6	<b>A</b>	+50.0%	+2
	Felony	F	1	$\leftrightarrow$		-
	Total		2,396	▼	-24.1%	-759
Civil	Warrant in Debt	WD	257	<b>A</b>	+53.9%	+90
	Garnishment	GA	107	▼	-19.5%	-26
	Other	OT	44	▼	+46.7%	+14
	Unlawful Detainer	UD	34	▼	-40.4%	-23
	Preliminary Protective Order	PP	26	<b>A</b>	+30.0%	+6
	Protective Order	PO	17	<b>A</b>	+325.0%	+13
	Abstract	AJ	4	<b>A</b>	-	+4
	Admin License	AL	4	▼	-55.6%	-5
	Impoundment	IM	4	▼	-63.6%	-7
	Detinue	DT	3	<b>A</b>	+50.0%	+1
	Motion for Judgment	MJ	3	<b>A</b>	-	+3
	Interrogatory	IN	2	$\leftrightarrow$		-
	Show Cause	SC	2	$\Leftrightarrow$		-
	Bond Forfeiture	BF	1	<u> </u>	-	+1
	Capias	CA	1	<b>A</b>	-	+1
	Overweight	ОС	1	<b>↔</b>		-
	Petition to Require Blood Test	BT	1	<u> </u>	-	+1
	Restricted Operators License	RL			- 44.00/	+1
	Total	·	512		16.9%	+74
Civil	Temporary Detention Order	TD	10	<b>V</b>	-37.5%	-6
Commitments	Emergency Custody Order	EC	5	<u></u>	20.621	-
	Total		15	<b>▼</b>	-28.6%	-6
	GRAND TOTAL		3,150	▼	-18.3%	-704

Category	Summary	Change	% Change	Absolute Change
Felony	19	▼	-70.8%	-46
Garnishment	109	▼	-19.3%	-26
General Civil	263	<b>A</b>	+53.8%	+92
Infraction/Civil Violation	2,072	▼	-23.9%	-650
Landlord /Tenant	34	▼	-40.4%	-23
Misdemeanor	488	<b>A</b>	-14.8%	-85
Other	122	<b>A</b>	+14.0%	+15
Protective Orders	43	<b>A</b>	+79.2%	+19

<sup>\*</sup> Compared to same time period as previous year

<sup>\*\*</sup> Case Type Categories are defined in the 2017 Virginia Judicial Workload Assessment

**Cumberland**District: 10 FIPS: 049

January 2024 thru December 2024 Filings (Compared to January 2023 thru December 2023)

*GRAND TOTAL* 3,150 ▼ -18.3% -704

\* Compared to same time period as previous year

\*\* Case Type Categories are defined in the 2017 Virginia Judicial Workload Assessment

January 2024 thru December 2024 Filings (Compared to January 2023 thru December 2023)

Halifax
District: 10 FIPS: 083

2024 Overall GRAND TOTAL Distribution of Caseload Change\* Percentage (%) of Caseload 2024 2023 14.9% -926 16% 16.1% Criminal Criminal 1,644 -0.8% **T** -13 10,197 62.8% 63% 6,407 -15.0% **▼** -1,13467.8% Civil Civil 2,049 20% 11.3% +208 16.6% 20.1% 2024 **Civil Commitments** 1% 15.5% 🛦 2023 97 +13 **Civil Commitments** 0.8% 1.0% **GRAND TOTAL** 10,197 100% -926 -8.3% **T GRAND TOTAL** 100% 100%

#### Filings by Division & Code

Division	Case Type Description	Code	Summary	Change	% Change	<b>Absolute Change</b>
Criminal	Misdemeanor	M	934	<b>A</b>	+3.9%	+35
Criminai	Felony	F	329	▼	-23.0%	-98
	Show Cause	SC	169	<b>A</b>	+36.3%	+45
	Capias	CA	159	<b>A</b>	+20.5%	+27
	Civil Violation	CV	36	▼	-39.0%	-23
	Restricted Operators License	RL	17	<b>A</b>	+21.4%	+3
	Motion	MO	0		-100.0%	-2
	Total		1,644	▼	-0.8%	-13
Traffic	Infraction	I	4,974	▼	-18.3%	-1,115
Haine	Misdemeanor	M	1,304	▼	-0.8%	-10
	Show Cause	SC	64	<b>A</b>	+10.3%	+6
	Capias	CA	50	▼	-2.0%	-1
	Restricted Operators License	RL	8	$\leftrightarrow$		-
	Felony	F	5	▼	-76.2%	-16
	Civil Violation	CV	1	<b>A</b>	-	+1
	Motion	MO	1_		-	+1
	Total		6,407	▼	-15.0%	-1,134
Civil	Warrant in Debt	WD	949	<b>A</b>	+37.7%	+260
Civii	Garnishment	GA	546	<b>A</b>	+5.6%	+29
	Other	ОТ	148	<b>A</b>	+4.2%	+6
	Unlawful Detainer	UD	109	▼	-25.3%	-37
	Detinue	DT	75	▼	-29.9%	-32
	Admin License	AL	70	▼	-10.3%	-8
	Preliminary Protective Order	PP	62	<b>A</b>	+8.8%	+5
	Protective Order	PO	31	<b>A</b>	+55.0%	+11
	Bond Forfeiture	BF	22	▼	-12.0%	-3
	Impoundment	IM	18	▼	-50.0%	-18
	Show Cause	SC	5	<b>A</b>	+66.7%	+2
	Abstract	AJ	4	▼	-55.6%	-5
	Interrogatory	IN	4	▼	-20.0%	-1
	Petition-Restore Arms	PR	3	<b>V</b>	-25.0%	-1
	Motion for Judgment	MJ	2	<b>A</b>	+100.0%	+1
	Capias	CA	1	<b>A</b>	-	+1
	Overweight	OC	0	<u> </u>	-100.0%	-1
	Tenants Assertion	TA	0	<b>▼</b>	-100.0%	-1
	Total		2,049	<b>A</b>	11.3%	+208
Civil	Temporary Detention Order	TD	62	<b>A</b>	+8.8%	+5
Commitments	Emergency Custody Order	EC	34	<b>A</b>	+36.0%	+9
	Mental Commitment	MC	1	<b>⇔</b>		-
	Medical Emergency Temporary Detention Order	MT	0		-100.0%	-1
	Total		97	<b>A</b>	15.5%	+13
	GRAND TOTAL		10,197	▼	-8.3%	-926

<sup>\*</sup> Compared to same time period as previous year

<sup>\*\*</sup> Case Type Categories are defined in the 2017 Virginia Judicial Workload Assessment

January 2024 thru December 2024 Filings (Compared to January 2023 thru December 2023)

Halifax
District: 10 FIPS: 083

Filings by Major Case Category**				
Category	Summary	Change	% Change	Absolute Change
Felony	334	▼	-25.4%	-114
Garnishment	550	▼	+5.4%	+28
General Civil	1,042	<b>A</b>	+28.8%	+233
Infraction/Civil Violation	5,011	<b>A</b>	-18.5%	-1,138
Landlord /Tenant	109	▼	-25.9%	-38
Misdemeanor	2,263	<b>A</b>	+1.3%	+28
Other	795	<b>A</b>	+8.0%	+59
Protective Orders	93	<b>A</b>	+20.8%	+16
GRAND TOTAL	10,197	▼	-8.3%	-926

<sup>\*</sup> Compared to same time period as previous year

**Lunenburg**District: 10 FIPS: 111

January 2024 thru December 2024 Filings (Compared to January 2023 thru December 2023)

2024 Overall GRAND TOTAL	Distribution of Caseload			Change*		Percentage (%) of Caselo	Percentage (%) of Caseload		
<b>2,238</b> +305	Criminal Traffic	339 1,369	15% 61%	29.4% <b>▲</b> 15.8% <b>▲</b>	+77 +187	Criminal Traffic	<u>2023</u> 13.6% 61.1%	2024 15.1% 61.2%	
2024	Civil	504	23%	7.2% ▲	+34	Civil	24.3%	22.5%	
2023	<b>Civil Commitments</b>	26	1%	36.8% ▲	+7	<b>Civil Commitments</b>	1.0%	1.2%	
	GRAND TOTAL	2,238	100%	15.8% ▲	+305	GRAND TOTAL	100%	100%	

## Filings by Division & Code

Division	Case Type Description	Code	Summary	Change	% Change	Absolute Change
Criminal	Misdemeanor	M	190	<b>A</b>	+34.8%	+49
Criminal	Felony	F	83	<b>A</b>	+43.1%	+25
	Show Cause	SC	34	<b>A</b>	+30.8%	+8
	Capias	CA	21	▼	-4.5%	-1
	Civil Violation	CV	11	▼	-26.7%	-4
	Total		339	<b>A</b>	29.4%	+77
Traffic	Infraction	I	1,076	<b>A</b>	+17.9%	+163
Hailic	Misdemeanor	M	279	<b>A</b>	+6.1%	+16
	Show Cause	SC	8	<b>A</b>	+300.0%	+6
	Capias	CA	3	<b>A</b>	+50.0%	+1
	Felony	F	2	$\Leftrightarrow$		-
	Civil Violation	CV	1	<b>A</b>	_	+1
	Total		1,369	<b>A</b>	15.8%	+187
Civil	Warrant in Debt	WD	263	<b>A</b>	+59.4%	+98
Civii	Garnishment	GA	106	▼	-0.9%	-1
	Unlawful Detainer	UD	47	▼	-27.7%	-18
	Other	OT	35	<b>A</b>	-37.5%	-21
	Preliminary Protective Order	PP	22	▼	-33.3%	-11
	Protective Order	PO	20	▼	-41.2%	-14
	Interrogatory	IN	4	<b>A</b>	-	+4
	Detinue	DT	3	▼	-25.0%	-1
	Abstract	AJ	2	$\Leftrightarrow$		-
	Admin License	AL	1	▼	-50.0%	-1
	Show Cause	SC	1	<b>A</b>	-	+1
	Motion for Judgment	MJ	0	▼	-100.0%	-1
	Petition-Restore Arms	PR	0		-100.0%	-1
	Total		504	<b>A</b>	7.2%	+34
Civil	Temporary Detention Order	TD	14	<b>A</b>	+27.3%	+3
Commitments	Emergency Custody Order	EC	11	<b>A</b>	+37.5%	+3
-ommitments	Medical Emergency Temporary Detention Order	MT	1	<b>A</b>	-	+1
	<del>-</del>		00	<b>A</b>	36.00/	+7
	Total		26	_	36.8%	+/

Category	Summary	Change	% Change	<b>Absolute Change</b>
Felony	85	<b>A</b>	+41.7%	+25
Garnishment	110	<b>A</b>	+2.8%	+3
General Civil	267	<b>A</b>	+56.1%	+96
Infraction/Civil Violation	1,088	<b>A</b>	+17.2%	+160
Landlord /Tenant	47	▼	-27.7%	-18
Misdemeanor	469	<b>A</b>	+16.1%	+65
Other	130	<b>A</b>	-0.8%	-1
Protective Orders	42	▼	-37.3%	-25
GRAND TOTAL	2,238	<b>A</b>	15.8%	+305

<sup>\*</sup> Compared to same time period as previous year

<sup>\*\*</sup> Case Type Categories are defined in the 2017 Virginia Judicial Workload Assessment

January 2024 thru December 2024 Filings (Compared to January 2023 thru December 2023)

**Lunenburg**District: 10 FIPS: 111

<sup>\*</sup> Compared to same time period as previous year

**Mecklenburg**District: 10 FIPS: 117

January 2024 thru December 2024 Filings (Compared to January 2023 thru December 2023)

2024 Overall GRAND TOTAL	Distribution of Caseload			Change*		Percentage (%) of Caselo	Percentage (%) of Caseload		
<b>17,084</b> +2,462	Criminal	1,564	9%	4.7% ▲	+70	Criminal	2023 10.2%	2024 9.2%	
2024	Traffic Civil	12,719 2,699	74% 16%	18.1% ▲ 19.1% ▲	+1,952 +432	Traffic Civil	73.6% 15.5%	74.4% 15.8%	
2023	Civil Commitments	102	1%	8.5% ▲	+8	Civil Commitments	0.6%	0.6%	
	GRAND TOTAL	17,084	100%	16.8% ▲	+2,462	GRAND TOTAL	100%	100%	

# Filings by Division & Code

Division	Case Type Description	Code	Summary	Change	% Change	Absolute Change
Criminal	Misdemeanor	M	948	<b>A</b>	+8.5%	+74
Criminal	Felony	F	281	▼	-16.9%	-57
	Show Cause	SC	164	<b>A</b>	+5.8%	+9
	Capias	CA	134	<b>A</b>	+38.1%	+37
	Civil Violation	CV	37	<b></b>	+23.3%	+7
	Total		1,564	<b>A</b>	4.7%	+70
Traffic	Infraction	I	9,566	<b>A</b>	+16.7%	+1,367
Haine	Misdemeanor	M	3,091	<b>A</b>	+23.1%	+580
	Show Cause	SC	27	<b>A</b>	+50.0%	+9
	Felony	F	18	$\leftrightarrow$		-
	Capias	CA	15	▼	-25.0%	-5
	Civil Violation	CV	2		+100.0%	+1
	Total		12,719	<b>A</b>	18.1%	+1,952
Civil	Warrant in Debt	WD	1,560	<b>A</b>	+46.6%	+496
	Garnishment	GA	477	<b>A</b>	+11.4%	+49
	Unlawful Detainer	UD	146	▼	-36.2%	-83
	Detinue	DT	134	▼	-14.6%	-23
	Other	ОТ	111	▼	-5.9%	-7
	Protective Order	PO	58	▼	-9.4%	-6
	Preliminary Protective Order	PP	57	▼	-12.3%	-8
	Bond Forfeiture	BF	49	<b>A</b>	+16.7%	+7
	Admin License	AL	46	▼	-9.8%	-5
	Impoundment	IM	26	<b>A</b>	+13.0%	+3
	Abstract	AJ	9	▼	-18.2%	-2
	Interrogatory	IN	9	<b>A</b>	+125.0%	+5
	Motion for Judgment	MJ	9	<b>A</b>	+50.0%	+3
	Show Cause	SC	6	<b>A</b>	+50.0%	+2
	Petition-Restore Arms	PR	1	<b>A</b>	-	+1
	Tenants Assertion	TA	1	↔		-
	Total		2,699		19.1%	+432
Civil	Temporary Detention Order	TD	60	<b>A</b>	+15.4%	+8
Commitments	Emergency Custody Order	EC	39	<b>A</b>	+2.6%	+1
	Mental Commitment	MC	3_		-25.0%	-1
	Total		102	<b>A</b>	8.5%	+8
	Total		102		01070	

Category	Summary	Change	% Change	Absolute Change
Felony	299	▼	-16.0%	-57
Garnishment	486	<b>A</b>	+12.5%	+54
General Civil	1,708	<b>A</b>	+38.1%	+471
Infraction/Civil Violation	9,605	<b>A</b>	+16.7%	+1,375
Landlord /Tenant	147	▼	-36.1%	-83
Misdemeanor	4,039	<b>A</b>	+19.3%	+654
Other	685	<b>A</b>	+10.0%	+62
Protective Orders	115	▼	-10.9%	-14

<sup>\*</sup> Compared to same time period as previous year

<sup>\*\*</sup> Case Type Categories are defined in the 2017 Virginia Judicial Workload Assessment

**Mecklenburg**District: 10 FIPS: 117

January 2024 thru December 2024 Filings (Compared to January 2023 thru December 2023)

**GRAND TOTAL** 17,084 ▲ 16.8% +2,462

<sup>\*</sup> Compared to same time period as previous year

<sup>\*\*</sup> Case Type Categories are defined in the 2017 Virginia Judicial Workload Assessment

**Prince Edward**District: 10 FIPS: 147

January 2024 thru December 2024 Filings (Compared to January 2023 thru December 2023)

2024 Overall GRAND TOTAL Distribution of Cas		ad Change*			e*	Percentage (%) of Caselo		
<b>8,744</b> -873	Criminal Traffic	1,131 5,837	13% 67%	17.6% <b>▲</b> -16.9% ▼	+169 -1,190	Criminal Traffic	2023 10.0% 73.1%	2024 12.9% 66.8%
2024	Civil	1,678	19%	9.5% ▲	+145	Civil	15.9%	19.2%
2023	GRAND TOTAL	98 <b>8,744</b>	1%	3.2% ▲	+3 -873	Civil Commitments GRAND TOTAL	1.0% 100%	<u>1.1%</u> 100%

# Filings by Division & Code

Division	Case Type Description	Code	Summary	Change	% Change	<b>Absolute Change</b>
Criminal	Misdemeanor	M	709	<b>A</b>	+26.6%	+149
Criminai	Felony	F	168	<b>A</b>	+5.7%	+9
	Show Cause	SC	150	<b>A</b>	+3.4%	+5
	Capias	CA	52	▼	-25.7%	-18
	Civil Violation	CV	52	<b>A</b>	+85.7%	+24
	Total		1,131	<b>A</b>	17.6%	+169
Traffic	Infraction	I	5,117	▼	-18.4%	-1,152
Hairic	Misdemeanor	M	677	▼	-7.0%	-51
	Felony	F	19	<b>A</b>	+533.3%	+16
	Show Cause	SC	12	▼	-20.0%	-3
	Capias	CA	11	▼	-8.3%	-1
	Civil Violation	CV	11_	<b></b>	_	+1
	Total		5,837	▼	-16.9%	-1,190
Civil	Warrant in Debt	WD	673	<b>A</b>	+78.0%	+295
Civii	Garnishment	GA	417	▼	-11.1%	-52
	Unlawful Detainer	UD	179	▼	-33.2%	-89
	Detinue	DT	165	▼	-6.3%	-11
	Other	OT	92	▼	+4.5%	+4
	Admin License	AL	64	▼	-35.4%	-35
	Preliminary Protective Order	PP	36	<b>A</b>	+50.0%	+12
	Show Cause	SC	19	<b>A</b>	+280.0%	+14
	Protective Order	PO	15	<b>A</b>	+15.4%	+2
	Motion for Judgment	MJ	6	<b>A</b>	+100.0%	+3
	Interrogatory	IN	5	<b>A</b>	+25.0%	+1
	Abstract	AJ	2	<b>A</b>	-	+2
	Tenants Assertion	TA	2	<b>A</b>	-	+2
	Capias	CA	1	<b>A</b>	-	+1
	Impoundment	IM	1	▼	-50.0%	-1
	Restricted Operators License	RL	1	<b>A</b>	-	+1
	Detinue Seizure	DZ	0	▼	-100.0%	-3
	Overweight	OC	0	▼	-100.0%	-1
	Total		1,678	<b>A</b>	9.5%	+145
Civil	Temporary Detention Order	TD	61	<b>A</b>	+5.2%	+3
Commitments	Emergency Custody Order	EC	35	<b>A</b>	+2.9%	+1
Commitments	Medical Emergency Temporary Detention Order	MT	2	<b>A</b>	+100.0%	+1
	Medical Emergency Custody Order	ME	0	▼	-100.0%	-1
	Mental Commitment	MC	0	▼	-100.0%	-1
	Total		98	<b>A</b>	3.2%	+3
	GRAND TOTAL		8,744	▼	-9.1%	-873
			•			

Category	Summary	Change	% Change	<b>Absolute Change</b>
Felony	187	<b>A</b>	+15.4%	+25
Garnishment	422	<b>A</b>	-10.8%	-51
General Civil	845	<b>A</b>	+50.4%	+283
Infraction/Civil Violation	5,170	<b>A</b>	-17.9%	-1,128

<sup>\*</sup> Compared to same time period as previous year

<sup>\*\*</sup> Case Type Categories are defined in the 2017 Virginia Judicial Workload Assessment

CPSS - GCMS CASELOAD STATISTICS OF THE GENERAL DISTRICT COURTS  January 2024 thru December 2024 Filings (Compared to January 2023 thru December 2023)			Prince Edward District: 10 FIPS: 147		
Landlord /Tenant	181	<b>A</b>	-32.5%	-87	
Misdemeanor Other	1,387 501	<b>A</b>	+7.7% -5.3%	+99 -28	
Protective Orders	51	<b>A</b>	+37.8%	+14	

**GRAND TOTAL** 

-9.1%

<sup>\*</sup> Compared to same time period as previous year

<sup>\*\*</sup> Case Type Categories are defined in the 2017 Virginia Judicial Workload Assessment

January 2024 thru December 2024 Filings (Compared to January 2023 thru December 2023)

Amelia
District: 11 FIPS: 007

2024 Overall GRAND TOTAL Distribution of Caseload Change\* Percentage (%) of Caseload 2023 10.9% 2024 +816 11% 30.6% ▲ Criminal 11.3% Criminal 440 +103 3,911 72% 2,821 28.2% ▲ +620 71.1% 72.1% Civil Civil 637 16% 18.6% ▲ +10017.4% 16.3% 2024 **Civil Commitments** 0% -35.0% **▼** 2023 **Civil Commitments** 0.6% 0.3% 13 **GRAND TOTAL** 3,911 100% 26.4% ▲ +816 **GRAND TOTAL** 100% 100%

#### Filings by Division & Code

Division	Case Type Description	Code	Summary	Change	% Change	Absolute Change
Criminal	Misdemeanor	M	231	<b>A</b>	+14.4%	+29
Criminal	Felony	F	100	<b>A</b>	+33.3%	+25
	Show Cause	SC	61	<b>A</b>	+177.3%	+39
	Civil Violation	CV	25	<b>A</b>	+47.1%	+8
	Capias	CA	23	<b>A</b>	+15.0%	+3
	Restricted Operators License	RL	0	▼	-100.0%	-1
	Total		440	<b>A</b>	30.6%	+103
Traffic	Infraction	I	2,025	<b>A</b>	+20.2%	+340
Hailic	Misdemeanor	M	696	<b>A</b>	+46.2%	+220
	Show Cause	SC	78	<b>A</b>	+290.0%	+58
	Capias	CA	16	$\Leftrightarrow$		-
	Civil Violation	CV	2	<b>A</b>	-	+2
	Felony	F	2	▼	-50.0%	-2
	Restricted Operators License	RL	2			+2
	Total		2,821	<b>A</b>	28.2%	+620
Civil	Warrant in Debt	WD	368	<b>A</b>	+49.0%	+121
CIVII	Garnishment	GA	161	<b>A</b>	+19.3%	+26
	Admin License	AL	37	▼	-2.6%	-1
	Unlawful Detainer	UD	25	▼	-37.5%	-15
	Other	ОТ	13	<b>A</b>	-53.6%	-15
	Abstract	AJ	7	$\leftrightarrow$		-
	Preliminary Protective Order	PP	7	▼	-46.2%	-6
	Protective Order	PO	7	▼	-41.7%	-5
	Impoundment	IM	6	▼	-33.3%	-3
	Detinue	DT	3	<b>A</b>	+50.0%	+1
	Show Cause	SC	3	<b>A</b>	+50.0%	+1
	Counter Claim	CC	0	▼	-100.0%	-1
	Interrogatory	IN	0	▼	-100.0%	-1
	Motion for Judgment	MJ	0	▼	-100.0%	-1
	Petition-Restore Arms	PR	0		-100.0%	-1
	Total	-	637		18.6%	+100
Civil	Temporary Detention Order	TD	9	▼	-10.0%	-1
Commitments	Emergency Custody Order	EC	4		-60.0%	-6 - <b>7</b>
	Total		13	▼	-35.0%	-7
	GRAND TOTAL		3,911	<b>A</b>	26.4%	+816

Category	Summary	Change	% Change	<b>Absolute Change</b>
Felony	102	▼	+29.1%	+23
Garnishment	161	▼	+18.4%	+25
General Civil	372	<b>A</b>	+48.2%	+121
Infraction/Civil Violation	2,052	<b>A</b>	+20.6%	+350
Landlord /Tenant	25	▼	-37.5%	-15
Misdemeanor	929	<b>A</b>	+36.8%	+250
Other	256	<b>A</b>	+39.9%	+73
Protective Orders	14	▼	-44.0%	-11

<sup>\*</sup> Compared to same time period as previous year

<sup>\*\*</sup> Case Type Categories are defined in the 2017 Virginia Judicial Workload Assessment

**CPSS - GCMS CASELOAD STATISTICS OF THE GENERAL DISTRICT COURTS** January 2024 thru December 2024 Filings (Compared to January 2023 thru December 2023)

**Amelia** FIPS: 007

District: 11

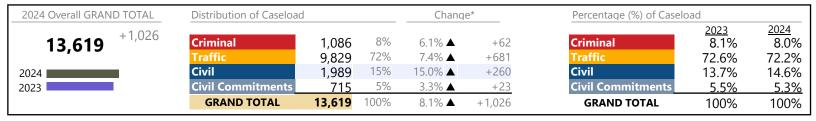
3,911 **GRAND TOTAL** 26.4% +816

<sup>\*</sup> Compared to same time period as previous year

Dinwiddie

January 2024 thru December 2024 Filings (Compared to January 2023 thru December 2023)

District: 11 FIPS: 053



## Filings by Division & Code

Division	Case Type Description	Code	Summary	Change	% Change	Absolute Change
Criminal	Misdemeanor	M	725	<b>A</b>	+10.4%	+68
Criminal	Felony	F	219	▼	-11.3%	-28
	Capias	CA	97	<b>A</b>	+36.6%	+26
	Show Cause	SC	25	<b>A</b>	+25.0%	+5
	Civil Violation	CV	20	▼	-31.0%	-9
	Total		1,086	<b>A</b>	6.1%	+62
Traffic	Infraction	I	7,190	<b>A</b>	+13.6%	+860
Hairic	Misdemeanor	M	2,523	▼	-7.1%	-193
	Capias	CA	103	<b>A</b>	+22.6%	+19
	Show Cause	SC	8	<b>A</b>	+100.0%	+4
	Felony	F	3	<b>A</b>	-	+3
	Restricted Operators License	RL	2	▼	-60.0%	-3
	Civil Violation	CV	0	▼	-100.0%	-3
	Other	0	0	▼	-100.0%	-6
	Total		9,829	<b>A</b>	7.4%	+681
Civil	Warrant in Debt	WD	865	<b>A</b>	+38.6%	+241
CIVII	Garnishment	GA	703	<b>A</b>	+25.8%	+144
	Unlawful Detainer	UD	167	▼	-34.8%	-89
	Other	ОТ	84	▼	-33.3%	-42
	Protective Order	PO	42	<b>A</b>	+27.3%	+9
	Preliminary Protective Order	PP	39	▼	-13.3%	-6
	Admin License	AL	19	▼	-44.1%	-15
	Show Cause	SC	18	$\leftrightarrow$		-
	Motion for Judgment	MJ	15	<b>A</b>	+200.0%	+10
	Abstract	AJ	12	<b>A</b>	+33.3%	+3
	Detinue	DT	9	<b>A</b>	+50.0%	+3
	Interrogatory-Not	IC	7	<b>A</b>	+600.0%	+6
	Impoundment	IM	4	$\Leftrightarrow$		-
	Petition-Restore Arms	PR	3	▼	-57.1%	-4
	Capias	CA	1	<b>A</b>	-	+1
	Mechanic's Lien	ML	1	<b>A</b>	-	+1
	Overweight	OC	0	▼	-100.0%	-1
	Tenants Assertion	TA	0	▼	-100.0%	-1
	Total		1,989	<b>A</b>	15.0%	+260
Civil	Other	OT	374	<b>A</b>	+12.7%	+42
Commitments	Mental Commitment	MC	265	▼	-4.0%	-11
Commitments	Temporary Detention Order	TD	43	<b>A</b>	+230.8%	+30
	Emergency Custody Order	EC	33	▼	-53.5%	-38
	Total		715	<b>A</b>	3.3%	+23
	GRAND TOTAL	_	13,619	<b>A</b>	8.1%	+1,026

Category	Summary	Change	% Change	<b>Absolute Change</b>
Felony	222	<b>_</b>	-10.1%	-25
Garnishment	703	<b>A</b>	+25.8%	+144
General Civil	893	<b>A</b>	+38.9%	+250

<sup>\*</sup> Compared to same time period as previous year

<sup>\*\*</sup> Case Type Categories are defined in the 2017 Virginia Judicial Workload Assessment

# CPSS - GCMS CASELOAD STATISTICS OF THE GENERAL DISTRICT COURTS January 2024 thru December 2024 Filings (Compared to January 2023 thru December 2023)

	Di	inwiddie
District:	11	FIPS: 053

Infraction/Civil Violation 7,210 +13.2% +841 **Involuntary Civil Commitments** 374 +42 +12.7% Landlord /Tenant 167 -35.0% -90 Misdemeanor 3,250 -3.8% -128 Other 719 -11 -1.5% **Protective Orders** 81 +3.8% +3 **GRAND TOTAL** 13,619 8.1% +1,026

<sup>\*</sup> Compared to same time period as previous year

<sup>\*\*</sup> Case Type Categories are defined in the 2017 Virginia Judicial Workload Assessment

**Nottoway**District: 11 FIPS: 135

January 2024 thru December 2024 Filings (Compared to January 2023 thru December 2023)

2024 Overall GRAND TOTAL	Distribution of Caseload			Change	e*	Percentage (%) of Caseload		
<b>5,503</b> +467	Criminal Traffic	708 3,278	13% 60%	9.3% ▲ 15.7% ▲	+60	Criminal Traffic	2023 12.9% 56.3%	2024 12.9% 59.6%
2024 2023	Civil Commitments	960 557	17% 10%	-1.2% ▼ -4.3% ▼	-12 -25	Civil Commitments	19.3% 11.6%	17.4% <u>10.1%</u>
	GRAND TOTAL	5,503	100%	9.3% ▲	+467	GRAND TOTAL	100%	100%

# Filings by Division & Code

	- Code					
Division	Case Type Description	Code	Summary	Change	% Change	Absolute Change
Criminal	Misdemeanor	M	439	<b>A</b>	+15.2%	+58
Criminal	Felony	F	176	<b>A</b>	+14.3%	+22
	Show Cause	SC	43	▼	-24.6%	-14
	Capias	CA	36	▼	-5.3%	-2
	Civil Violation	CV	14	▼	-22.2%	-4
	Total		708	<b>A</b>	9.3%	+60
Traffic	Infraction	I	2,551	<b>A</b>	+13.3%	+299
Паппс	Misdemeanor	M	679	<b>A</b>	+28.6%	+151
	Show Cause	SC	24	▼	-14.3%	-4
	Capias	CA	15	▼	-21.1%	-4
	Felony	F	9	<b>A</b>	+80.0%	+4
	Civil Violation	CV	0	▼	-100.0%	-1
	Other	0	0	▼	-100.0%	-1
	Total		3,278	<b>A</b>	15.7%	+444
Civil	Warrant in Debt	WD	431	<b>A</b>	+21.4%	+76
CIVII	Garnishment	GA	207	▼	-17.5%	-44
	Unlawful Detainer	UD	101	▼	-21.1%	-27
	Detinue	DT	88	▼	-4.3%	-4
	Other	ОТ	48	<b>A</b>	-9.4%	-5
	Admin License	AL	24		+33.3%	+6
	Protective Order	РО	20		-13.0%	-3
	Preliminary Protective Order	PP	18		-33.3%	-9
	Abstract	AJ	8		+700.0%	+7
	Show Cause	SC	5			-
	Impoundment	IM	4	<b>A</b>	+100.0%	+2
	Counter Claim	CC	2	<u> </u>	+100.0%	+1
	Bond Forfeiture	BF	1	<b>A</b>	-	+1
	Motion for Judgment	MJ	1	▼	-83.3%	-5
	Petition-Restore Arms	PR	1	<b>A</b>	-	+1
	Tenants Assertion	TA	1	<b>▼</b>	-66.7%	-2
	Interrogatory	IN	Ö		-100.0%	-7
	Total		960		-1.2%	-12
Civil	Mental Commitment	МС	391	▼	-25.0%	-130
Commitments	Other	OT	103	<b>A</b>	+1,044.4%	+94
Commitments	Temporary Detention Order	TD	45	<b>A</b>	+40.6%	+13
	Emergency Custody Order	EC	17	▼	-15.0%	-3
	Medical Emergency Temporary Detention Order	MT	1	<b>A</b>		+1
	Total		557	▼	-4.3%	-25
	GRAND TOTAL	1	5,503	<b>A</b> .	9.3%	+467

Category	Summary	Change	% Change	<b>Absolute Change</b>
Felony	185	<b>A</b>	+16.4%	+26
Garnishment	207	▼	-19.8%	-51
General Civil	526	<b>A</b>	+15.1%	+69
Infraction/Civil Violation	2,565	▼	+12.9%	+293

<sup>\*</sup> Compared to same time period as previous year

<sup>\*\*</sup> Case Type Categories are defined in the 2017 Virginia Judicial Workload Assessment

# CPSS - GCMS CASELOAD STATISTICS OF THE GENERAL DISTRICT COURTS January 2024 thru December 2024 Filings (Compared to January 2023 thru December 2023)

**Nottoway** District: 11 FIPS: 135

			2.5060.	
Involuntary Civil Commitments	103	<b>A</b>	+1,044.4%	+94
Landlord /Tenant	102	▼	-22.1%	-29
Misdemeanor	1,118	<b>A</b>	+23.0%	+209
Other	659	<b>A</b>	-16.7%	-132
Protective Orders	38	▼	-24.0%	-12
GRAND TOTAL	5,503	<b>A</b>	9.3%	+467

<sup>\*</sup> Compared to same time period as previous year

<sup>\*\*</sup> Case Type Categories are defined in the 2017 Virginia Judicial Workload Assessment

Petersburg
District: 11 FIPS: 730

January 2024 thru December 2024 Filings (Compared to January 2023 thru December 2023)

2024 Overall GRAND TOTAL Distribution of Caseload Change\* Percentage (%) of Caseload 2024 2023 -1,53712% 12.3% Criminal Criminal 2,843 8.8% +230 10.6% 23,060 32% 31.8% 7,338 -33.9% **T** -3,76645.1% Civil Civil 8,919 39% 11.7% ▲ +931 32.5% 38.7% 2024 **Civil Commitments** 17% 36.9% ▲ +1,068 2023 3,960 **Civil Commitments** 11.8% 17.2% **GRAND TOTAL** 23,060 100% -1,537 -6.2% **T GRAND TOTAL** 100% 100%

Division	Case Type Description	Code	Summary	Change	% Change	<b>Absolute Change</b>
Criminal	Misdemeanor	M	1,522	<b>A</b>	+1.3%	+19
Criminal	Felony	F	794	<b>A</b>	+26.2%	+165
	Capias	CA	291	<b>A</b>	+5.4%	+15
	Show Cause	SC	191	<b>A</b>	+13.7%	+23
	Civil Violation	CV	45	<b>A</b>	+21.6%	+8
	Total		2,843	<b>A</b>	8.8%	+230
Traffic	Infraction	I	4,898	▼	-39.4%	-3,191
Hailic	Misdemeanor	M	2,124	▼	-24.0%	-669
	Civil Violation	CV	101	<b>A</b>	+910.0%	+91
	Capias	CA	81	<b>A</b>	+17.4%	+12
	Felony	F	54	<b>A</b>	+3.8%	+2
	Other	0	44	▼	-6.4%	-3
	Restricted Operators License	RL	20	▼	-23.1%	-6
	Show Cause	SC	16	▼	-11.1%	-2
	Total		7,338	▼	-33.9%	-3,766
Civil	Garnishment	GA	2,949	<b>A</b>	+42.9%	+885
CIVII	Unlawful Detainer	UD	2,760	▼	-17.3%	-578
	Warrant in Debt	WD	2,281	<b>A</b>	+39.8%	+649
	Other	OT	244	▼	-21.0%	-65
	Bond Forfeiture	BF	149	<b>A</b>	+140.3%	+87
	Preliminary Protective Order	PP	130	<b>A</b>	+34.0%	+33
	Protective Order	PO	107	<b>A</b>	+40.8%	+31
	Show Cause	SC	101	▼	-5.6%	-6
	Abstract	AJ	45	$\leftrightarrow$		-
	Motion for Judgment	MJ	43	▼	-21.8%	-12
	Detinue	DT	38	▼	-73.6%	-106
	Interrogatory	IN	22	<b>A</b>	+83.3%	+10
	Tenants Assertion	TA	17	<b>A</b>	+6.3%	+1
	Admin License	AL	13	<b>A</b>	+30.0%	+3
	Petition-Restore Arms	PR	9	▼	-35.7%	-5
	Impoundment	IM	5	<b>A</b>	-	+5
	Capias	CA	3	<b>A</b>	+200.0%	+2
	Counter Claim	CC	3	▼	-40.0%	-2
	Mechanic's Lien	ML	0	▼	-100.0%	-1
	Total		8,919	<b>A</b>	11.7%	+931
Civil	Mental Commitment	MC	2,678	<b>A</b>	+32.3%	+654
Commitments	Other	OT	1,027	<b>A</b>	+49.1%	+338
Communicine	Temporary Detention Order	TD	172	<b>A</b>	+27.4%	+37
	Emergency Custody Order	EC	81	<b>A</b>	+84.1%	+37
	Medical Emergency Temporary Detention Order	MT	2	<b>A</b>	-	+2
	Total		3,960	<b>A</b>	36.9%	+1,068
	GRAND TOTAL		23,060	▼	-6.2%	-1,537
	Medical Emergency Temporary Detention Order Total	MT	3,9 <b>60</b>	<b>A</b>		

<sup>\*</sup> Compared to same time period as previous year

<sup>\*\*</sup> Case Type Categories are defined in the 2017 Virginia Judicial Workload Assessment

**Petersburg**District: 11 FIPS: 730

January 2024 thru December 2024 Filings (Compared to January 2023 thru December 2023)

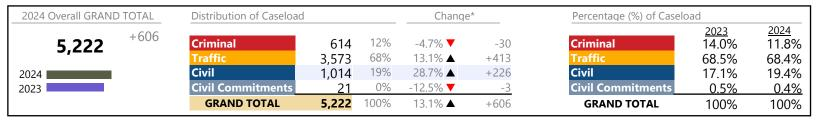
Filings by Major Case Category**				
Category	Summary	Change	% Change	Absolute Change
Felony	848	<b>A</b>	+24.5%	+167
Garnishment	2,971	<b>A</b>	+43.1%	+895
General Civil	2,395	▼	+25.0%	+479
Infraction/Civil Violation	5,088	<b>_</b>	-37.8%	-3,095
Involuntary Civil Commitments	1,027	<b>A</b>	+49.1%	+338
Landlord /Tenant	2,777	▼	-17.2%	-577
Misdemeanor	3,666	▼	-15.2%	-656
Other	4,051	<b>A</b>	+26.5%	+848
Protective Orders	237	<b>A</b>	+37.0%	+64
GRAND TOTAL	23,060	▼	-6.2%	-1,537

<sup>\*</sup> Compared to same time period as previous year

Powhatan

January 2024 thru December 2024 Filings (Compared to January 2023 thru December 2023)

District: 11 FIPS: 145



## Filings by Division & Code

Tillings by bivision						
Division	Case Type Description	Code	Summary	Change	% Change	<b>Absolute Change</b>
Criminal	Misdemeanor	M	345	<b>A</b>	+9.5%	+30
Criminai	Felony	F	164	▼	-13.2%	-25
	Show Cause	SC	48	▼	-22.6%	-14
	Civil Violation	CV	31	▼	-22.5%	-9
	Capias	CA	26	▼	-31.6%	-12
	Total		614	▼	-4.7%	-30
Traffic	Infraction	I	2,938	<b>A</b>	+12.4%	+324
Hairic	Misdemeanor	M	579	<b>A</b>	+19.4%	+94
	Show Cause	SC	25	▼	-19.4%	-6
	Capias	CA	19	▼	-20.8%	-5
	Felony	F	10	<b>A</b>	+66.7%	+4
	Civil Violation	CV	2		-	+2
	Total		3,573	<b>A</b>	13.1%	+413
Civil	Warrant in Debt	WD	581	<b>A</b>	+62.3%	+223
CIVII	Garnishment	GA	210	<b>A</b>	+9.9%	+19
	Admin License	AL	50	<b>A</b>	+16.3%	+7
	Unlawful Detainer	UD	45	▼	-33.8%	-23
	Impoundment	IM	31	<b>A</b>	+6.9%	+2
	Protective Order	PO	27	<b>A</b>	+107.7%	+14
	Preliminary Protective Order	PP	24	<b>A</b>	+84.6%	+11
	Other	OT	23	<b>A</b>	+43.8%	+7
	Detinue	DT	9	<b>A</b>	+125.0%	+5
	Show Cause	SC	5	<b>A</b>	+400.0%	+4
	Abstract	AJ	4	<b>A</b>	+33.3%	+1
	Motion for Judgment	MJ	3	▼	-50.0%	-3
	Petition-Restore Arms	PR	2	<b>A</b>	+100.0%	+1
	Interrogatory	IN	0	▼	-100.0%	-2
	Interrogatory-Not	IC	0	▼	-100.0%	-1
	Tenants Assertion	TA	0	▼	-100.0%	-2
	Zoning Violation	ZO	0	▼	-100.0%	-37
	Total		1,014	<u> </u>	28.7%	+226
Civil	Temporary Detention Order	TD	12	▼	-7.7%	-1
Commitments	Emergency Custody Order	EC	4	▼	-50.0%	-4
Committee	Other	ОТ	3	<b>A</b>	+50.0%	+1
	Mental Commitment	MC	2	<b>A</b>	+100.0%	+1
	Total		21	▼	-12.5%	-3
	GRAND TOTAL		5,222	<b>A</b>	13.1%	+606

Absolute Change
-21
+17
+228
+317
+1
-25

<sup>\*</sup> Compared to same time period as previous year

<sup>\*\*</sup> Case Type Categories are defined in the 2017 Virginia Judicial Workload Assessment

CPSS - GCMS CASELOAD STATISTICS OF THE GENERAL DISTRICT COURTS
January 2024 thru December 2024 Filings (Compared to January 2023 thru December 2023)

GRAND TOTAL

P	Powhatan				
District: 11	FIPS: 145				

13.1%

+606

Misdemeanor	924	▼	+10.4%	+87
Other	246	<b>A</b>	-8.6%	-23
Protective Orders	51	<b>A</b>	+96.2%	+25

5,222

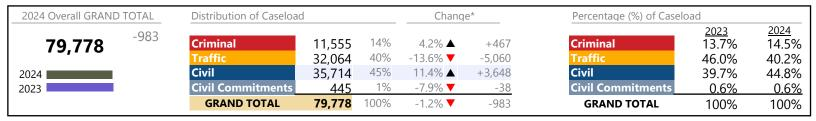
<sup>\*</sup> Compared to same time period as previous year

<sup>\*\*</sup> Case Type Categories are defined in the 2017 Virginia Judicial Workload Assessment

Chesterfield

January 2024 thru December 2024 Filings (Compared to January 2023 thru December 2023)

District: 12 FIPS: 041



Division	Case Type Description	Code	Summary	Change	% Change	Absolute Change
Criminal	Misdemeanor	M	6,155	<b>A</b>	+6.1%	+354
Cillinia	Felony	F	3,503	<b>A</b>	+3.9%	+132
	Capias	CA	1,243	▼	-8.4%	-114
	Show Cause	SC	534	<b>A</b>	+29.9%	+123
	Civil Violation	CV	101	▼	-24.6%	-33
	Motion	MO	17	<b>A</b>	+21.4%	+3
	Restricted Operators License	RL	2			+2
	Total		11,555		4.2%	+467
Traffic	Infraction	I	18,755	▼	-15.0%	-3,314
	Misdemeanor	M	11,207	▼	-10.8%	-1,357
	Capias	CA	742	<b>V</b>	-27.7%	-284
	Show Cause	SC	657		+9.0%	+54
	Felony	F	321	<u> </u>	-11.3%	-41
	Civil Violation	CV	162	▼	-22.5%	-47
	Motion	МО	161		-27.8%	-62
	Restricted Operators License	RL	57	▼	-14.9%	-10
	Other	0	2		+100.0%	+1
	Total		32,064		-13.6%	-5,060
Civil	Warrant in Debt	WD	15,573	<u> </u>	+34.8%	+4,020
	Garnishment	GA	9,594		+5.9%	+531
	Unlawful Detainer	UD	6,261	<b>.</b>	-14.2%	-1,035
	Other	ОТ	1,069	<b>.</b>	+9.0%	+88
	Preliminary Protective Order	PP	585	<u> </u>	+7.3%	+40
	Protective Order	РО	574	<u> </u>	+2.7%	+15
	Admin License	AL	524	<b>*</b>	-18.5%	-119
	Show Cause	SC MJ	502	<b>A</b>	+24.6% +22.2%	+99 +40
	Motion for Judgment	IN	220			+22
	Interrogatory Abstract	AJ	182	<b>_</b>	+13.8% -17.6%	-33
	Detinue	DT	155 135	× A	+36.4%	+36
	Impoundment	IM		<b>A</b>	+30.4%	+19
	Bond Forfeiture	BF	103 76	•	-53.9%	-89
	Interrogatory-Not	IC	58	<u> </u>	+5.5%	+3
	Tenants Assertion	TA	30	Ā	+11.1%	+3
	Counter Claim	CC	29	<b>A</b>	+3.6%	+1
	Capias	CA	24	Ā	+50.0%	+8
	Petition-Restore Arms	PR	12	<b>-</b>	-33.3%	-6
	Third Party Claim	TH	5	<u>.</u>	+150.0%	+3
	Cross Claim	CR	1	$\leftrightarrow$	1 130.070	-
	Mechanic's Lien	ML	1	<u> </u>	_	+1
	Petition to Require Blood Test	BT	1	_	_	+1
	Total		35,714		11.4%	+3,648
C:-:I	Temporary Detention Order	TD	317	$\Leftrightarrow$		
Civil	Emergency Custody Order	EC	114	<b>▼</b>	-26.9%	-42
Commitments	Medical Emergency Temporary Detention Order	MT	10	<u> </u>	+42.9%	+3
	Medical Emergency Custody Order	ME	2	$\leftrightarrow$	. 72.570	-
	Mental Commitment	MC	2	<b>A</b>	+100.0%	+1
	Total		445	▼	-7.9%	-38
			-			

<sup>\*</sup> Compared to same time period as previous year

<sup>\*\*</sup> Case Type Categories are defined in the 2017 Virginia Judicial Workload Assessment

**Chesterfield**District: 12 FIPS: 041

January 2024 thru December 2024 Filings (Compared to January 2023 thru December 2023)

Filings by Major Core Cotonomit

Filings by Major Case C	ategory**
-------------------------	-----------

Category	Summary	Change	% Change	<b>Absolute Change</b>
Felony	3,824	▼	+2.4%	+91
Garnishment	9,776	<b>A</b>	+6.0%	+553
General Civil	16,265	<b>A</b>	+34.3%	+4,153
Infraction/Civil Violation	19,020	<b>A</b>	-15.1%	-3,393
Landlord /Tenant	6,291	▼	-14.1%	-1,032
Misdemeanor	17,421	<b>A</b>	-5.5%	-1,011
Other	6,022	<b>A</b>	-6.2%	-399
Protective Orders	1,159	<b>A</b>	+5.0%	+55
GRAND TOTAL	79,778	▼	-1.2%	-983

<sup>\*</sup> Compared to same time period as previous year

**Colonial Heights** 

January 2024 thru December 2024 Filings (Compared to January 2023 thru December 2023)

District: 12 FIPS: 570



## Filings by Division & Code

Filings by Divisio	n & Code					
Division	Case Type Description	Code	Summary	Change	% Change	<b>Absolute Change</b>
Criminal	Misdemeanor	M	1,261	<b>A</b>	+11.2%	+127
Criminal	Felony	F	591		-3.6%	-22
	Capias	CA	312	<b>A</b>	+0.6%	+2
	Show Cause	SC	150	<b>A</b>	+38.9%	+42
	Civil Violation	CV	50		-7.4%	-4
	Total		2,364	. 🔺	6.5%	+145
Traffic	Infraction	I	2,599	▼	-18.1%	-576
Traine	Misdemeanor	M	1,013		-4.8%	-51
	Capias	CA	53	▼	-19.7%	-13
	Show Cause	SC	25		+13.6%	+3
	Felony	F	23		+64.3%	+9
	Civil Violation	CV	3	▼	-25.0%	-1
	Other	0	1	▼	-66.7%	-2
	Restricted Operators License	RL	0	▼	-100.0%	-2
	Total		3,717	▼	-14.6%	-633
Civil	Warrant in Debt	WD	1,032		-1.1%	-12
CIVII	Garnishment	GA	680	▼	-10.2%	-77
	Unlawful Detainer	UD	475		-12.2%	-66
	Detinue	DT	106		+39.5%	+30
	Other	ОТ	72		-31.4%	-33
	Admin License	AL	65		-9.7%	-7
	Preliminary Protective Order	PP	50		+11.1%	+5
	Protective Order	PO	47		+6.8%	+3
	Motion for Judgment	MJ	22		+15.8%	+3
	Abstract	AJ	21		-8.7%	-2
	Show Cause	SC	21		-34.4%	-11
	Bond Forfeiture	BF	13		+44.4%	+4
	Impoundment	IM	12		-14.3%	-2
	Interrogatory	IN	12		+300.0%	+9
	Tenants Assertion	TA	4			-
	Capias	CA	1	<b>A</b>	-	+1
	Interrogatory-Not	IC	1	_	_	+1
	Petition-Restore Arms	PR	1	$\leftrightarrow$		_
	Counter Claim	CC	0	<b>V</b>	-100.0%	-1
	Total		2,635		-5.6%	-155
Civil	Temporary Detention Order	TD	43		+7.5%	+3
	Faranasa as Contado Ondas	EC	22			-
Commitment	Total		65		4.8%	+3
	GRAND TOTAL		8,781	▼	-6.8%	-640
						· · · · · · · · · · · · · · · · · · ·

Summary	Change	% Change	<b>Absolute Change</b>
614	<b>A</b>	-2.1%	-13
692		-8.9%	-68
1,166	<b>A</b>	+1.7%	+20
2,653	▼	-18.0%	-583
	614 692 1,166	614 ▲ 692 ▲ 1,166 ▲	614

<sup>\*</sup> Compared to same time period as previous year

<sup>\*\*</sup> Case Type Categories are defined in the 2017 Virginia Judicial Workload Assessment

January 2024 thru December 2024 Filings (Compared to January 2023 thru December 2023)			Colonial Height District: 12 FIPS: 51			
Landlord /Tenant	479	•	-12.1%	-66		
Misdemeanor	2,274	▼	+3.4%	+74		
Other	806	<b>A</b>	-1.5%	-12		
Protective Orders	97	<b>A</b>	+9.0%	+8		
GRAND TOTAL	8.781	▼	-6.8%	-640		

<sup>\*</sup> Compared to same time period as previous year

<sup>\*\*</sup> Case Type Categories are defined in the 2017 Virginia Judicial Workload Assessment

Richmond

January 2024 thru December 2024 Filings (Compared to January 2023 thru December 2023)

District: 13 FIPS: 760

2024 Overall GRAND TOTAL	Distribution of Caseload			Chanc	ge*	Percentage (%) of Caselo	Percentage (%) of Caseload	
<b>88,897</b> +13,817	Criminal	9,240	10%	0.4% ▲	+38	Criminal	<u>2023</u> 12.3%	2024 10.4%
33,031	Traffic	33,340	38%	57.4% ▲	+12,165	Traffic	28.2%	37.5%
2024	Civil	43,401	49%	3.5% ▲	+1,449	Civil	55.9%	48.8%
2023	<b>Civil Commitments</b>	2,916	3%	6.0% ▲	+165	<b>Civil Commitments</b>	3.7%	3.3%
	GRAND TOTAL	88,897	100%	18.4% ▲	+13,817	GRAND TOTAL	100%	100%

Division	Case Type Description	Code	Summary	Change	% Change	Absolute Change
Criminal	Misdemeanor	M	5,371	<b>A</b>	+6.4%	+324
Crimina	Felony	F	2,519	▼	-4.1%	-109
	Capias	CA	971	▼	-3.8%	-38
	Show Cause	SC	267	▼	-7.6%	-22
	Civil Violation	CV	106	▼	-52.7%	-118
	Restricted Operators License	RL	6		+20.0%	+1
	Total		9,240	<b>A</b>	0.4%	+38
Traffic	Infraction	I	24,864	<b>A</b> .	+81.9%	+11,196
	Misdemeanor	M	7,457	<b>A</b>	+16.6%	+1,060
	Other	0	431	▼	-28.3%	-170
	Capias	CA	253	▼	+26.5%	+53
	Felony	F	178	<b>A</b>	+27.1%	+38
	Show Cause	SC	118	▼	+11.3%	+12
	Restricted Operators License	RL	33	▼	-45.9%	-28
	Civil Violation	CV	6_		+200.0%	+4
	Total		33,340	<b>A</b>	57.4%	+12,165
Civil	Warrant in Debt	WD	15,401	▼	+10.5%	+1,463
C.V	Garnishment	GA	12,081	<b>A</b>	+11.1%	+1,209
	Unlawful Detainer	UD	11,858	▼	-6.7%	-858
	Other	OT	1,576	▼	-12.0%	-215
	Preliminary Protective Order	PP	550	<b>A</b>	+2.2%	+12
	Motion for Judgment	MJ	510	▼	-3.8%	-20
	Show Cause	SC	390	▼	-10.3%	-45
	Detinue	DT	213	▼	-18.1%	-47
	Interrogatory	IN	157	<b>A</b>	+8.3%	+12
	Admin License	AL	153	<b>A</b>	+24.4%	+30
	Protective Order	PO	146	▼	-6.4%	-10
	Abstract	AJ	134	▼	-43.0%	-101
	Tenants Assertion	TA	121	<b>A</b>	+37.5%	+33
	Counter Claim	CC	36	▼	-40.0%	-24
	Interrogatory-Not	IC	32	▼	-5.9%	-2
	Capias	CA	24	<b>A</b>	+242.9%	+17
	Petition-Restore Arms	PR	10	▼	-23.1%	-3
	Impoundment	IM	6	<b>A</b>	+200.0%	+4
	Mechanic's Lien	ML	2	<b>A</b>	-	+2
	Cross Claim	CR	1	$\leftrightarrow$		-
	Bond Forfeiture	BF	0	▼	-100.0%	-5
	Restricted Operators License	RL	0	▼	-100.0%	-2
	Third Party Claim	TH	0	▼	-100.0%	-1
	Total		43,401	<b>A</b>	3.5%	+1,449
Civil	Mental Commitment	MC	1,543	<b>A</b>	+4.5%	+66
Commitments	Temporary Detention Order	TD	1,219	<b>A</b>	+5.6%	+65
<del>Communication</del>	Emergency Custody Order	EC	154	<b>A</b>	+29.4%	+35
	Medical Emergency Temporary Detention Order	MT	0	▼	-100.0%	-1
	Total		2,916	<b>A</b>	6.0%	+165
	GRAND TOTAL		88,897	<b>A</b>	18.4%	+13,817

<sup>\*</sup> Compared to same time period as previous year

<sup>\*\*</sup> Case Type Categories are defined in the 2017 Virginia Judicial Workload Assessment

**Richmond**District: 13 FIPS: 760

January 2024 thru December 2024 Filings (Compared to January 2023 thru December 2023)

Filings by Major Case Category**				
Category	Summary	Change	% Change	Absolute Change
Felony	2,697	<b>A</b>	-2.6%	-71
Garnishment	12,238	<b>A</b>	+11.1%	+1,221
General Civil	16,694	<b>A</b>	+7.2%	+1,125
Infraction/Civil Violation	25,407	<b>A</b>	+75.3%	+10,912
Landlord /Tenant	11,979	<b>A</b>	-6.4%	-825
Misdemeanor	12,867	▼	+11.8%	+1,355
Other	6,319	▼	+1.6%	+98
Protective Orders	696	•	+0.3%	+2
GRAND TOTAL	88,897	<b>A</b>	18.4%	+13,817

<sup>\*</sup> Compared to same time period as previous year

<sup>\*\*</sup> Case Type Categories are defined in the 2017 Virginia Judicial Workload Assessment

Henrico
District: 14 FIPS: 087

January 2024 thru December 2024 Filings (Compared to January 2023 thru December 2023)

2024 Overall GRAND TOTAL Distribution of Caseload Change\* Percentage (%) of Caseload 2024 12.7% 2023 12.9% +9,384 13% 108,466 Criminal 7.6% ▲ Criminal 13,739 +967 52% 50.5% 51.9% 56,316 12.4% ▲ +6,231 Civil Civil 37,261 34% 6.5% ▲ +2,258 35.3% 34.4% 2024 **Civil Commitments** 1% -5.9% **▼** 2023 **Civil Commitments** 1.2% 1.1% 1,150 -72 **GRAND TOTAL** 100% +9,384 108,466 9.5% ▲ **GRAND TOTAL** 100% 100%

Division	Case Type Description	Code	Summary	Change	% Change	Absolute Change
Criminal	Misdemeanor	M	7,115	<b>A</b>	+5.1%	+348
Cililina	Felony	F	4,278	<b>A</b>	+13.2%	+498
	Capias	CA	1,704	<b>A</b>	+11.0%	+169
	Show Cause	SC	484	▼	-8.5%	-45
	Civil Violation	CV	158	▼	-1.9%	-3
	Total		13,739	<b>A</b>	7.6%	+967
Traffic	Infraction	I	43,616	<b>A</b>	+11.4%	+4,464
	Misdemeanor	M	12,011	<b>A</b>	+17.2%	+1,764
	Capias	CA	360	<b>A</b>	+6.2%	+21
	Felony	F	165	▼	-13.6%	-26
	Show Cause	SC	125	<b>A</b>	+14.7%	+16
	Restricted Operators License	RL	35	▼	-18.6%	-8
	Civil Violation	CV	4	$\leftrightarrow$		-
	Total		56,316		12.4%	+6,231
Civil	Warrant in Debt	WD	14,689	<b>A</b>	+28.6%	+3,263
	Garnishment	GA	10,494	<b>A</b>	+4.1%	+414
	Unlawful Detainer	UD	9,145	▼	-13.3%	-1,403
	Admin License	AL	467	<b>A</b>	+9.9%	+42
	Preliminary Protective Order	PP	452	<b>A</b>	+9.4%	+39
	Protective Order	PO	381	<b>A</b>	+18.3%	+59
	Other	ОТ	364	<b>A</b>	-1.9%	-7
	Abstract	AJ	252	▼	-29.2%	-104
	Motion for Judgment	MJ	239	▼	-12.8%	-35
	Detinue	DT	227	▼	-8.5%	-21
	Show Cause	SC	126	▼	-1.6%	-2
	Interrogatory	IN	102	<b>A</b>	+4.1%	+4
	Impoundment	IM	73	<b>A</b>	+14.1%	+9
	Tenants Assertion	TA	68	$\Leftrightarrow$		-
	Bond Forfeiture	BF	63	▼	-11.3%	-8
	Interrogatory-Not	IC	38	<b>A</b>	+52.0%	+13
	Overweight	OC	29	<b>A</b>	+45.0%	+9
	Counter Claim	CC	25	▼	-37.5%	-15
	Petition-Restore Arms	PR	15	▼	-11.8%	-2
	Restricted Operators License	RL	5	<b>A</b>	+150.0%	+3
	Capias	CA	2	▼	-60.0%	-3
	Cross Claim	CR	2	<b>A</b>	-	+2
	Mechanic's Lien	ML	2	<b>A</b>	-	+2
	Emergency Substantial Risk Order	SR	1	<b>A</b>	-	+1
	Motor Carrier	MC	0	▼	-100.0%	-1
	Third Party Claim	TH	0	▼	-100.0%	-1
	Total		37,261	<b>A</b>	6.5%	+2,258
Civil	Temporary Detention Order	TD	666	<b>A</b>	+4.9%	+31
Commitments	Montal Commitment	MC	398	▼	-14.4%	-67
communents	Emergency Custody Order	EC	54	▼	-8.5%	-5
	Other	ОТ	15	▼	-67.4%	-31
	Medical Emergency Temporary Detention Order	MT	9	▼	-43.8%	-7
	Medical Emergency Custody Order	ME	8	<b>A</b>	+700.0%	+7
	Total		1,150	▼	-5.9%	-72
			·			

<sup>\*</sup> Compared to same time period as previous year

<sup>\*\*</sup> Case Type Categories are defined in the 2017 Virginia Judicial Workload Assessment

January 2024 thru December 2024 Filings (Compared to January 2023 thru December 2023)

Henrico
District: 14 FIPS: 087

Category	Summary	Change	% Change	Absolute Change
Felony	4,443	▼	+11.9%	+472
Garnishment	10,596	<b>A</b>	+4.1%	+418
General Civil	15,250	<b>A</b>	+26.9%	+3,228
Infraction/Civil Violation	43,807	▼	+11.4%	+4,469
Involuntary Civil Commitments	15	▼	-67.4%	-31
Landlord /Tenant	9,213	▼	-13.2%	-1,403
Misdemeanor	19,166	<b>A</b>	+12.4%	+2,107
New to Workload Study	1	<b>A</b>	-	+1
Other	5,142	<b>A</b>	+0.5%	+25
Protective Orders	833	<b>A</b>	+13.3%	+98
GRAND TOTAL	108,466	<b>A</b>	9.5%	+9,384


<sup>\*</sup> Compared to same time period as previous year

<sup>\*\*</sup> Case Type Categories are defined in the 2017 Virginia Judicial Workload Assessment

Caroline

January 2024 thru December 2024 Filings (Compared to January 2023 thru December 2023)

District: 15 FIPS: 033



## Filings by Division & Code

Division	Case Type Description	Code	Summary	Change	% Change	Absolute Change
Criminal	Misdemeanor	M	778	<b>A</b>	+6.9%	+50
Criminai	Felony	F	359	<b>A</b>	+25.5%	+73
	Capias	CA	102	<b>A</b>	+25.9%	+21
	Civil Violation	CV	24	▼	-41.5%	-17
	Show Cause	SC	10	▼	-23.1%	-3
	Total		1,273	<b>A</b>	10.8%	+124
Traffic	Infraction	I	6,072	<b>A</b>	+18.1%	+931
Hailic	Misdemeanor	M	1,345	<b>A</b>	+34.6%	+346
	Capias	CA	80	<b>A</b>	+33.3%	+20
	Felony	F	31	<b>A</b>	+82.4%	+14
	Show Cause	SC	11	<b>A</b>	+10.0%	+1
	Civil Violation	CV	3	<b>A</b>	+50.0%	+1
	Total		7,542	<b>A</b>	21.1%	+1,313
Civil	Warrant in Debt	WD	1,315	<b>A</b>	+39.3%	+371
CIVII	Garnishment	GA	468	▼	-0.8%	-4
	Unlawful Detainer	UD	144	▼	-14.8%	-25
	Other	OT	91	<b>A</b>	+13.8%	+11
	Preliminary Protective Order	PP	42	▼	-27.6%	-16
	Admin License	AL	40	▼	-7.0%	-3
	Interrogatory	IN	23	<b>A</b>	+76.9%	+10
	Protective Order	PO	22	▼	-18.5%	-5
	Show Cause	SC	20	▼	-13.0%	-3
	Abstract	AJ	15	<b>A</b>	+25.0%	+3
	Detinue	DT	9	$\leftrightarrow$		-
	Petition-Restore Arms	PR	2	<b>A</b>	-	+2
	Capias	CA	1	<b>A</b>	-	+1
	Impoundment	IM	1	▼	-80.0%	-4
	Overweight	OC	1	$\Leftrightarrow$		-
	Counter Claim	CC	0	▼	-100.0%	-3
	Total		2,194	<b>A</b>	18.0%	+335
Civil	Temporary Detention Order	TD	56	<b>A</b>	+30.2%	+13
Commitments	Emergency Custody Order	EC	11	▼	-60.7%	-17
	Total		67	▼	-5.6%	-4
	GRAND TOTAL		11,076	<b>A</b>	19.0%	+1,768

Summary	Change	% Change	Absolute Change
390	<b>A</b>	+28.7%	+87
491	<b>A</b>	+1.2%	+6
1,327	<b>A</b>	+39.2%	+374
6,100	<b>A</b>	+17.6%	+915
144	▼	-14.8%	-25
2,123	<b>A</b>	+22.9%	+396
437	<b>A</b>	+9.0%	+36
64	▼	-24.7%	-21
	390 491 1,327 6,100 144 2,123 437	390	390

<sup>\*</sup> Compared to same time period as previous year

<sup>\*\*</sup> Case Type Categories are defined in the 2017 Virginia Judicial Workload Assessment

Caroline
District: 15 FIPS: 033

January 2024 thru December 2024 Filings (Compared to January 2023 thru December 2023)

**GRAND TOTAL** 

**11,076** ▲ 19.0% +1,768

<sup>\*</sup> Compared to same time period as previous year

January 2024 thru December 2024 Filings (Compared to January 2023 thru December 2023)

District: 15 FIPS: 057

**Essex** 

of Caseload



## Filings by Division & Code

Division	Case Type Description	Code	Summary	Change	% Change	Absolute Change
Criminal	Misdemeanor	M	415	<b>A</b>	+18.9%	+66
Criminai	Felony	F	99	<b>A</b>	+5.3%	+5
	Capias	CA	25	▼	-19.4%	-6
	Civil Violation	CV	14	<b>A</b>	+27.3%	+3
	Show Cause	SC	13	<b>A</b>	+18.2%	+2
	Restricted Operators License	RL	1	<b>A</b>	-	+1
	Total		567	<b>A</b>	14.3%	+71
Traffic	Infraction	I	4,488	▼	-4.4%	-209
Hairic	Misdemeanor	M	660	▼	-3.6%	-25
	Capias	CA	11	<b>A</b>	+10.0%	+1
	Show Cause	SC	11	<b>A</b>	+1,000.0%	+10
	Felony	F	3	▼	-40.0%	-2
	Civil Violation	CV	1	▼	-50.0%	-1
	Other	0	1	<b>A</b>	-	+1
	Restricted Operators License	RL	0		-100.0%	-1
	Total		5,175	▼	-4.2%	-226
Civil	Warrant in Debt	WD	405	<b>A</b>	+57.0%	+147
Civii	Garnishment	GA	236	<b>A</b>	+2.2%	+5
	Detinue	DT	147	▼	-1.3%	-2
	Unlawful Detainer	UD	87	▼	-26.9%	-32
	Other	OT	64	<b>A</b>	+28.0%	+14
	Impoundment	IM	39	<b>A</b>	+50.0%	+13
	Admin License	AL	29	<b>A</b>	+38.1%	+8
	Protective Order	PO	20	<b>A</b>	+11.1%	+2
	Abstract	AJ	9	<b>A</b>	+125.0%	+5
	Preliminary Protective Order	PP	5	▼	-28.6%	-2
	Show Cause	SC	5	▼	-72.2%	-13
	Motion for Judgment	MJ	3	<b>A</b>	-	+3
	Counter Claim	CC	2	▼	-33.3%	-1
	Interrogatory	IN	2	<b>A</b>	-	+2
	Total		1,053	<b>A</b>	16.5%	+149
Civil	Emergency Custody Order	EC	15	<b>A</b>	+50.0%	+5
Commitments	Temporary Detention Order	TD	8	▼	-46.7%	-7
	Medical Emergency Temporary Detention Order	MT	0	▼	-100.0%	-1
	Mental Commitment	MC	0	▼	-100.0%	-1
	Total		23	▼	-14.8%	-4
			6.010	·	0.10/	

## Filings by Major Case Category\*\*

Category	Summary	Change	% Change	Absolute Change
Felony	102	▼	+3.0%	+3
Garnishment	238	<b>A</b>	+3.0%	+7
General Civil	572	<b>A</b>	+36.2%	+152
Infraction/Civil Violation	4,504	<b>A</b>	-4.4%	-206
Landlord /Tenant	87	▼	-26.9%	-32
Misdemeanor	1.076	<b>A</b>	+4.0%	+41

6,818

**GRAND TOTAL** 

-0.1%

-10

<sup>\*</sup> Compared to same time period as previous year

<sup>\*\*</sup> Case Type Categories are defined in the 2017 Virginia Judicial Workload Assessment

January 2024 thru December 2024 Filings (Compared to January 2023 thru December 2023)

District: 15 FIPS: 057

**Essex** 

Other	214	<b>A</b>	+13.2%	+25
Protective Orders	25	$\blacksquare$		0
GRAND TOTAL	6,818	▼	-0.1%	-10

<sup>\*</sup> Compared to same time period as previous year

<sup>\*\*</sup> Case Type Categories are defined in the 2017 Virginia Judicial Workload Assessment

Fredericksburg
District: 15 FIPS: 630

January 2024 thru December 2024 Filings (Compared to January 2023 thru December 2023)

2024 Overall GRAND TOTA	Distribution of Caseloa	d	Change* Percentage (%) of Caseload		Change*		oad	
<b>17,447</b> -52	Criminal Traffic	3,191 6,503	18% 37%	2.5% <b>▲</b> -11.4% ▼	+78 -839	Criminal Traffic	<u>2023</u> 17.3% 40.9%	2024 18.3% 37.3%
2024 2023	Civil Commitments	6,607 1,146	38% 7%	3.6% ▲ 0.4% ▲	+231	Civil Civil Commitments	35.5% 6.4%	37.9% 6.6%
	GRAND TOTAL	17,447	100%	-2.9% <b>▼</b>	-526	GRAND TOTAL	100%	100%

Division	Case Type Description	Code	Summary	Change	% Change	Absolute Change
Criminal	Misdemeanor	M	1,912	▼	-3.3%	-65
Cililliai	Felony	F	841	<b>A</b>	+24.4%	+165
	Capias	CA	236	▼	-11.9%	-32
	Show Cause	SC	130	<b>A</b>	+15.0%	+17
	Civil Violation	CV	71	▼	-9.0%	-7
	Restricted Operators License	RL	1	$\leftrightarrow$		-
	Total		3,191	<b>A</b>	2.5%	+78
Traffic	Infraction	I	4,981	▼	-16.5%	-982
Hanne	Misdemeanor	M	1,363	<b>A</b>	+7.5%	+95
	Capias	CA	90	<b>A</b>	+18.4%	+14
	Felony	F	42	<b>A</b>	+180.0%	+27
	Show Cause	SC	16	$\Leftrightarrow$		-
	Civil Violation	CV	6	<b>A</b>	-	+6
	Restricted Operators License	RL	5	<b>A</b>	+25.0%	+1
	Total		6,503	▼	-11.4%	-839
Civil	Warrant in Debt	WD	3,239	<b>A</b>	+7.5%	+226
CIVII	Garnishment	GA	1,584	▼	-4.4%	-73
	Unlawful Detainer	UD	918	<b>A</b>	+8.1%	+69
	Admin License	AL	170	<b>A</b>	+20.6%	+29
	Bond Forfeiture	BF	146	<b>A</b>	+46.0%	+46
	Other	OT	143	<b>A</b>	+1.4%	+2
	Show Cause	SC	103	<b>A</b>	+60.9%	+39
	Impoundment	IM	96	<b>A</b>	+12.9%	+11
	Abstract	AJ	76	▼	-9.5%	-8
	Preliminary Protective Order	PP	54	▼	-22.9%	-16
	Detinue	DT	25	▼	-77.5%	-86
	Protective Order	PO	25	▼	-21.9%	-7
	Interrogatory	IN	19	$\leftrightarrow$		-
	Capias	CA	3	<b>A</b>	+200.0%	+2
	Counter Claim	CC	3	$\leftrightarrow$		-
	Motion for Judgment	MJ	2	<b>A</b>	+100.0%	+1
	Overweight	OC	1	$\Leftrightarrow$		-
	Petition-Restore Arms	PR	0	▼	-100.0%	-2
	Tenants Assertion	TA	0	▼	-100.0%	-2
	Total		6,607	<b>A</b>	3.6%	+231
Civil Commitments	Mental Commitment	MC	654	▼	-4.5%	-31
	Other	OT	190	<b>A</b>	+29.3%	+43
	Emergency Custody Order	EC	159	<b>A</b>	+13.6%	+19
	Temporary Detention Order	TD	141	▼	-15.6%	-26
	Medical Emergency Temporary Detention Order	MT	2	$\Leftrightarrow$		-
	Petition	PT	0	▼	-100.0%	-1
	Total		1,146	<b>A</b>	0.4%	+4
	GRAND TOTAL		17,447	▼	-2.9%	-526

<sup>\*</sup> Compared to same time period as previous year

<sup>\*\*</sup> Case Type Categories are defined in the 2017 Virginia Judicial Workload Assessment

January 2024 thru December 2024 Filings (Compared to January 2023 thru December 2023)

Fredericksburg
District: 15 FIPS: 630

Filings by Major Case Category**				
Category	Summary	Change	% Change	<b>Absolute Change</b>
Felony	883	<b>A</b>	+27.8%	+192
Garnishment	1,603	▼	-4.4%	-73
General Civil	3,308	▼	+4.5%	+142
Infraction/Civil Violation	5,059	<b>_</b>	-16.3%	-983
Involuntary Civil Commitments	190	▼	+28.4%	+42
Landlord /Tenant	918	▼	+7.9%	+67
Misdemeanor	3,281	<b>A</b>	+1.0%	+31
Other	2,126	<b>A</b>	+3.9%	+79
Protective Orders	79	▼	-22.5%	-23
GRAND TOTAL	17,447	▼	-2.9%	-526

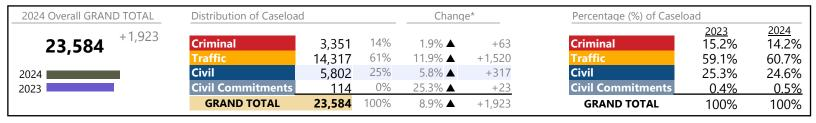
<sup>\*</sup> Compared to same time period as previous year

<sup>\*\*</sup> Case Type Categories are defined in the 2017 Virginia Judicial Workload Assessment

Hanover

January 2024 thru December 2024 Filings (Compared to January 2023 thru December 2023)

District: 15 FIPS: 085



Division	Case Type Description	Code	Summary	Change	% Change	<b>Absolute Change</b>
Criminal	Misdemeanor	M	1,791	<b>A</b>	+2.8%	+49
Criminai	Felony	F	1,056	<b>A</b>	+2.9%	+30
	Capias	CA	292	▼	-4.9%	-15
	Show Cause	SC	138	▼	-4.2%	-6
	Civil Violation	CV	74	<b>A</b>	+7.2%	+5
	Total	-	3,351	<b>A</b>	1.9%	+63
Traffic	Infraction	I	9,095	<b>A</b>	+5.6%	+484
Hailic	Misdemeanor	M	4,938	<b>A</b>	+25.4%	+1,001
	Capias	CA	168	<b>A</b>	+12.0%	+18
	Felony	F	56	<b>A</b>	+21.7%	+10
	Show Cause	SC	40	<b>A</b>	+81.8%	+18
	Restricted Operators License	RL	19	▼	-32.1%	-9
	Civil Violation	CV	1	▼	-66.7%	-2
	Total		14,317	<b>A</b>	11.9%	+1,520
Civil	Warrant in Debt	WD	2,734	<b>A</b>	+20.6%	+467
Civii	Garnishment	GA	1,670	▼	-9.0%	-166
	Unlawful Detainer	UD	415	▼	-13.9%	-67
	Other	ОТ	167	<b>A</b>	+7.7%	+12
	Preliminary Protective Order	PP	136	<b>A</b>	+10.6%	+13
	Admin License	AL	131	<b>A</b>	+19.1%	+21
	Show Cause	SC	131	_	+65.8%	+52
	Protective Order	PO	104	_	+6.1%	+6
	Bond Forfeiture	BF	96	<b>_</b>	-22.0%	-27
	Impoundment	IM	65	$\leftrightarrow$		
	Detinue	DT	38	<b>A</b>	+15.2%	+5
	Interrogatory	IN	36	_	+80.0%	+16
	Abstract	AJ	32	<b>₹</b>	-11.1%	-4
	Motion for Judgment	MJ	29	<b>▼</b>	-27.5%	-11
	Tenants Assertion	TA	7	<b>.</b>	+75.0%	+3
	Counter Claim	CC	4	$\Leftrightarrow$	175.070	-
	Capias	CA	3	<b>A</b>	+200.0%	+2
	Petition-Restore Arms	PR	2	<b>-</b>	-60.0%	-3
	Interrogatory-Not	IC		À	-00.076	+1
	Third Party Claim	TH	1	$\leftrightarrow$		TI
	Mechanic's Lien	ML	1	▼	-100.0%	-1
	Petition to Require Blood Test	BT	0	▼ ·	-100.0%	-1
		RL	0	· ·	-100.0%	- I - 1
	Restricted Operators License Total	KL	5,8 <b>02</b>	<u> </u>	5.8%	+317
		TD				
Civil	Temporary Detention Order	TD	82	_	+36.7%	+22
Commitments	Emergency Custody Order	EC	22	<b>▼</b>	-8.3%	-2
	Mental Commitment	MC	8	<b>A</b>	+100.0%	+4
	Other	OT	1	<b>↔</b>	E0.001	=
	Petition	PT	1	<u> </u>	-50.0%	-1
	Total		114	<b>A</b>	25.3%	+23
	GRAND TOTAL		23,584	<b>A</b>	8.9%	+1,923

<sup>\*</sup> Compared to same time period as previous year

<sup>\*\*</sup> Case Type Categories are defined in the 2017 Virginia Judicial Workload Assessment

Hanover
District: 15 FIPS: 085

January 2024 thru December 2024 Filings (Compared to January 2023 thru December 2023)

Filings by Major Case Category**				
Category	Summary	Change	% Change	Absolute Change
Felony	1,112	<b>A</b>	+3.7%	+40
Garnishment	1,706	<b>A</b>	-8.1%	-150
General Civil	2,828	▼	+19.1%	+454
Infraction/Civil Violation	9,170	▼	+5.6%	+487
Involuntary Civil Commitments	2	▼	-33.3%	-1
Landlord /Tenant	422	<b>A</b>	-13.2%	-64
Misdemeanor	6,748	•	+18.2%	+1,040
Other	1,356	<b>A</b>	+7.8%	+98
Protective Orders	240	<b>A</b>	+8.6%	+19
GRAND TOTAL	23,584	<b>A</b>	8.9%	+1,923

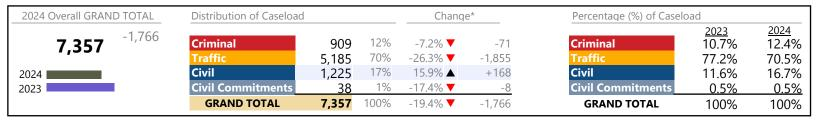
<sup>\*</sup> Compared to same time period as previous year

<sup>\*\*</sup> Case Type Categories are defined in the 2017 Virginia Judicial Workload Assessment

**King George** 

January 2024 thru December 2024 Filings (Compared to January 2023 thru December 2023)

District: 15 FIPS: 099



## Filings by Division & Code

Tillings by Division						
Division	Case Type Description	Code	Summary	Change	% Change	Absolute Change
Criminal	Misdemeanor	M	548	▼	-2.8%	-16
Cilililiai	Felony	F	181	▼	-18.8%	-42
	Capias	CA	68	▼	-2.9%	-2
	Civil Violation	CV	56	▼	-34.9%	-30
	Show Cause	SC	56	<b>A</b>	+51.4%	+19
	Total		909	▼	-7.2%	-71
Traffic	Infraction	I	4,246	▼	-28.9%	-1,724
Harric	Misdemeanor	M	876	▼	-13.2%	-133
	Felony	F	32	<b>A</b>	+10.3%	+3
	Capias	CA	22	$\leftrightarrow$		-
	Show Cause	SC	7	▼	-12.5%	-1
	Civil Violation	CV	1	▼	-50.0%	-1
	Restricted Operators License	RL	1	<b>A</b>	_	+1
	Total		5,185	▼	-26.3%	-1,855
Civil	Warrant in Debt	WD	562	<b>A</b>	+50.7%	+189
Civii	Garnishment	GA	221	<b>A</b>	+9.4%	+19
	Unlawful Detainer	UD	164	▼	-17.2%	-34
	Admin License	AL	106	<b>A</b>	+5.0%	+5
	Other	OT	44	<b>A</b>	-6.4%	-3
	Preliminary Protective Order	PP	25	$\leftrightarrow$		-
	Protective Order	PO	24	<b>A</b>	+50.0%	+8
	Show Cause	SC	19	$\leftrightarrow$		-
	Impoundment	IM	14	$\leftrightarrow$		-
	Overweight	OC	14	▼	-26.3%	-5
	Abstract	AJ	12	<b>A</b>	+200.0%	+8
	Interrogatory	IN	10	▼	-28.6%	-4
	Motion for Judgment	MJ	5	▼	-50.0%	-5
	Detinue	DT	2	▼	-77.8%	-7
	Tenants Assertion	TA	2	▼	-33.3%	-1
	Capias	CA	1	▼	-50.0%	-1
	Petition-Restore Arms	PR	0	▼	-100.0%	-1
	Total		1,225	<b>A</b>	15.9%	+168
Civil	Temporary Detention Order	TD	34	<b>A</b>	+3.0%	+1
Commitments	Emergency Custody Order	EC	3	▼	-76.9%	-10
<del>communicates</del>	Mental Commitment	MC	1		-	+1
	Total		38	▼	-17.4%	-8
	GRAND TOTAL		7,357	▼	-19.4%	-1,766

Category	Summary	Change	% Change	Absolute Change
Felony	213	▼	-15.5%	-39
Garnishment	231	▼	+6.9%	+15
General Civil	577	▼	+44.3%	+177
Infraction/Civil Violation	4,317	▼	-29.0%	-1,760
Landlord /Tenant	166	▼	-17.4%	-35
Misdemeanor	1,425	<b>A</b>	-9.4%	-148

<sup>\*</sup> Compared to same time period as previous year

<sup>\*\*</sup> Case Type Categories are defined in the 2017 Virginia Judicial Workload Assessment

January 2024 thru December 2024 Filings (Compared to January 2023 thru December 2023)

**King George**District: 15 FIPS: 099

Other	379	<b>A</b>	+4.4%	+16
Protective Orders	49	<b>A</b>	+19.5%	+8
GRAND TOTAL	7,357	▼	-19.4%	-1,766

<sup>\*</sup> Compared to same time period as previous year

<sup>\*\*</sup> Case Type Categories are defined in the 2017 Virginia Judicial Workload Assessment

Lancaster

January 2024 thru December 2024 Filings (Compared to January 2023 thru December 2023)

District: 15 FIPS: 103

2024 Overall GRAND TOTAL Distribution of Caseload Change\* Percentage (%) of Caseload 2024 19.0% 2023 16.9% -155 19% Criminal Criminal 557 6.9% ▲ +36 2,928 54% 54.3% 1,591 -16.1% **T** -306 61.5% Civil Civil 24.5% 716 24% 22.0% +129 19.0% 2024 ■ Civil Commitments 2% -17.9% **▼** 2023 -14 **Civil Commitments** 2.5% 2.2% <u>64</u> **GRAND TOTAL** 2,928 100% -155 -5.0% **▼ GRAND TOTAL** 100% 100%

# Filings by Division & Code

Division	Case Type Description	Code	Summary	Change	% Change	Absolute Change
Criminal	Misdemeanor	M	421	<b>A</b>	+11.1%	+42
Criminal	Felony	F	70	$\Leftrightarrow$		-
	Capias	CA	36	<b>A</b>	+20.0%	+6
	Show Cause	SC	17	▼	-46.9%	-15
	Civil Violation	CV	12	<b>A</b>	+20.0%	+2
	Restricted Operators License	RL	1	<b>A</b>	-	+1
	Total		557	<b>A</b>	6.9%	+36
Traffic	Infraction	I	1,303	▼	-17.6%	-278
Hanne	Misdemeanor	M	265	▼	-8.0%	-23
	Felony	F	10	<b>A</b>	+100.0%	+5
	Show Cause	SC	9	<b>A</b>	+12.5%	+1
	Capias	CA	3	▼	-75.0%	_G
	Restricted Operators License	RL	1	▼	-66.7%	-2
	Total		1,591	▼	-16.1%	-306
Civil	Warrant in Debt	WD	355	<b>A</b>	+51.1%	+120
Civii	Garnishment	GA	135	▼	-0.7%	-1
	Other	OT	59	<b>A</b>	+28.3%	+13
	Unlawful Detainer	UD	49	▼	-25.8%	-17
	Detinue	DT	34	<b>A</b>	+126.7%	+19
	Admin License	AL	31	▼	-8.8%	-3
	Preliminary Protective Order	PP	29	▼	-6.5%	-2
	Impoundment	IM	7	<b>A</b>	+133.3%	+4
	Interrogatory	IN	7	<b>A</b>	+40.0%	+2
	Abstract	AJ	4	<b>A</b>	+100.0%	+2
	Show Cause	SC	3	▼	-62.5%	-5
	Tenants Assertion	TA	2	$\leftrightarrow$		-
	Capias	CA	1	<b>A</b>	-	+1
	Overweight	OC	0	▼	-100.0%	-1
	Protective Order	РО	0		-100.0%	-3
	Total		716	<b>A</b>	22.0%	+129
Civil	Mental Commitment	MC	30	▼	-37.5%	-18
Commitments	Temporary Detention Order	TD	21	<b>A</b>	+31.3%	+5
	Emergency Custody Order	EC	9	<b>A</b>	+12.5%	+1
	Other	ОТ	4		-33.3%	-2
	Total		64	▼	-17.9%	-14
	GRAND TOTAL		2,928	▼	-5.0%	-155

Category	Summary	Change	% Change	Absolute Change
Felony	80	<b>A</b>	+6.7%	+5
Garnishment	142	<b>A</b>	+0.7%	+1
General Civil	397	<b>A</b>	+55.7%	+142
Infraction/Civil Violation	1,315	▼	-17.4%	-277
Involuntary Civil Commitments	4	▼	-33.3%	-2
Landlord /Tenant	51	▼	-25.0%	-17
Misdemeanor	688	<b>A</b>	+2 7%	+18

<sup>\*</sup> Compared to same time period as previous year

<sup>\*\*</sup> Case Type Categories are defined in the 2017 Virginia Judicial Workload Assessment

January 2024 thru December 2024 Filings (Compare	ed to January 2023 thru December 2023)		District: 15	FIPS: 103
Other	222	•	-8.3%	-20
Protective Orders	29	_ ▼	-14.7%	-5

2,928

**CPSS - GCMS CASELOAD STATISTICS OF THE GENERAL DISTRICT COURTS** 

**GRAND TOTAL** 

\* Compared to same time period as previous year

Lancaster

-5.0%

<sup>\*\*</sup> Case Type Categories are defined in the 2017 Virginia Judicial Workload Assessment

Northumberland

FIPS: 133

District: 15

January 2024 thru December 2024 Filings (Compared to January 2023 thru December 2023)

2024 Overall GRAND TOTAL Distribution of Caseload Change\* Percentage (%) of Caseload 2024 23.7% 2023 23.8% -604 24% -26.9% **T** Criminal Criminal 394 -145 1,659 49.5% 50% 822 -38.0% **T** -503 58.6% Civil Civil 428 26% 9.5% ▲ +37 17.3% 25.8% 2024 **Civil Commitments** 1% 87.5% ▲ 0.9% 2023 **Civil Commitments** 0.4% 15 +7 **GRAND TOTAL** 1,659 100% -604 -26.7% **T GRAND TOTAL** 100% 100%

# Filings by Division & Code

Division	Case Type Description	Code	Summary	Change	% Change	Absolute Change
Criminal	Misdemeanor	M	274	▼	-22.8%	-81
Cililina	Felony	F	77	▼	-44.2%	-61
	Civil Violation	CV	15	$\leftrightarrow$		-
	Show Cause	SC	14	<b>A</b>	+7.7%	+1
	Capias	CA	13	▼	-13.3%	-2
	Motion	MO	1		-66.7%	-2
	Total		394		-26.9%	-145
Traffic	Infraction	I	589	▼	-43.9%	-460
Haine	Misdemeanor	M	213	▼	-20.5%	-55
	Show Cause	SC	10	<b>A</b>	+233.3%	+7
	Felony	F	6	<b>A</b>	+100.0%	+3
	Capias	CA	4	<b>A</b>	-	+4
	Restricted Operators License	RL	0	▼	-100.0%	-2
	Total		822	▼	-38.0%	-503
Civil	Warrant in Debt	WD	215	<b>A</b>	+28.0%	+47
CIVII	Garnishment	GA	91	▼	-5.2%	-5
	Unlawful Detainer	UD	32	▼	-5.9%	-2
	Other	OT	31	▼	+10.7%	+3
	Preliminary Protective Order	PP	16	<b>A</b>	+128.6%	+9
	Protective Order	PO	16	<b>A</b>	+300.0%	+12
	Admin License	AL	10	▼	-44.4%	-8
	Detinue	DT	4	<b>A</b>	+33.3%	+1
	Abstract	AJ	3	▼	-25.0%	-1
	Impoundment	IM	3	▼	-57.1%	-4
	Interrogatory	IN	3	▼	-57.1%	-4
	Bond Forfeiture	BF	11	▼	-83.3%	-5
	Motion for Judgment	MJ	1	$\leftrightarrow$		-
	Show Cause	SC	1	▼	-85.7%	-6
	Tenants Assertion	TA	1	$\leftrightarrow$		
	Total		428		9.5%	+37
Civil	Temporary Detention Order	TD	13	<b>A</b>	+85.7%	+6
Commitments	Emergency Custody Order	EC	2	<b>A</b>	+100.0%	+1
	Total		15	<b>A</b>	87.5%	+7
	GRAND TOTAL		1,659	▼	-26.7%	-604

Category	Summary	Change	% Change	<b>Absolute Change</b>
Felony	83	<b>A</b>	-41.1%	-58
Garnishment	94	▼	-8.7%	-9
General Civil	220	▼	+25.0%	+44
Infraction/Civil Violation	604	▼	-43.2%	-460
Landlord /Tenant	33	▼	-5.7%	-2
Misdemeanor	487	▼	-22.1%	-138
Other	106	<b>_</b>	-1.9%	-2
Protective Orders	32	<b>A</b>	+190.9%	+21

<sup>\*</sup> Compared to same time period as previous year

<sup>\*\*</sup> Case Type Categories are defined in the 2017 Virginia Judicial Workload Assessment

Northumberland
District: 15 FIPS: 133

January 2024 thru December 2024 Filings (Compared to January 2023 thru December 2023)

**GRAND TOTAL** 1,659 ▼ -26.7% -604

<sup>\*</sup> Compared to same time period as previous year

<sup>\*\*</sup> Case Type Categories are defined in the 2017 Virginia Judicial Workload Assessment

# CPSS - GCMS CASELOAD STATISTICS OF THE GENERAL DISTRICT COURTS January 2024 thru December 2024 Filings (Compared to January 2023 thru December 2023)

Richmond County

District: 15 FIPS: 159

2024 Overall GRAND TOTAL Distribution of Caseload Percentage (%) of Caseload Change\* 2023 7.7% 2024 -233 12% Criminal 11.9% Criminal 373 45.1% ▲ +116 3,123 46% 45.5% 1,421 -26.0% **T** -498 57.2% Civil Civil 1,322 42% 12.9% ▲ +151 34.9% 42.3% 2024 ■ Civil Commitments 0% -22.2% **T Civil Commitments** 0.3% 0.2% 2023 **GRAND TOTAL** 3,123 100% -6.9% **T** -233 **GRAND TOTAL** 100% 100%

# Filings by Division & Code

Division	Case Type Description	Code	Summary	Change	% Change	Absolute Change
Criminal	Misdemeanor	M	226	<b>A</b>	+61.4%	+86
Criminai	Felony	F	101	<b>A</b>	+87.0%	+47
	Capias	CA	22	▼	-33.3%	-11
	Show Cause	SC	14	▼	-22.2%	-4
	Civil Violation	CV	8	▼	-33.3%	-4
	Restricted Operators License	RL	2	<b>A</b>	_	+2
	Total		373	<b>A</b>	45.1%	+116
Traffic	Infraction	I	1,217	▼	-27.0%	-449
Hailic	Misdemeanor	M	201	▼	-19.0%	-47
	Felony	F	2	$\leftrightarrow$		-
	Restricted Operators License	RL	1	<b>A</b>	-	+1
	Capias	CA	0	▼	-100.0%	-1
	Civil Violation	CV	0	▼	-100.0%	-1
	Show Cause	SC	0	▼	-100.0%	-1
	Total		1,421	▼	-26.0%	-498
Civil	Warrant in Debt	WD	1,152	<b>A</b>	+15.3%	+153
CIVII	Garnishment	GA	, 76	▼	-3.8%	-3
	Unlawful Detainer	UD	35	▼	-7.9%	-3
	Other	OT	17	▼	-15.0%	-3
	Admin License	AL	16	▼	-11.1%	-2
	Detinue	DT	6	<b>A</b>	+500.0%	+5
	Preliminary Protective Order	PP	6	$\Leftrightarrow$		-
	Counter Claim	CC	3	<b>A</b>	-	+3
	Show Cause	SC	3	<b>A</b>	+200.0%	+2
	Abstract	AJ	2	<b>A</b>	-	+2
	Interrogatory	IN	2	$\Leftrightarrow$		-
	Motion for Judgment	MJ	2	<b>A</b>	-	+2
	Detinue Seizure	DZ	1	<b>A</b>	-	+1
	Impoundment	IM	1	▼	-80.0%	-4
	Protective Order	PO	0	▼	-100.0%	-1
	Restricted Operators License	RL	0		-100.0%	
ı	Total		1,322	<b>A</b>	12.9%	+151
Civil	Temporary Detention Order	TD	7	▼	-12.5%	-1
Commitments	Emergency Custody Order	EC	0	▼	-100.0%	-1
<del>Commitme</del> nts	Total		7	▼	-22.2%	-2
	GRAND TOTAL		3,123	▼	-6.9%	-233

Category	Summary	Change	% Change	Absolute Change
Felony	103	<b>A</b>	+83.9%	+47
Garnishment	78	▼	-3.7%	-3
General Civil	1,164	<b>A</b>	+15.6%	+157
Infraction/Civil Violation	1,225	▼	-27.0%	-454
Landlord /Tenant	35	▼	-7.9%	-3
Misdemeanor	430	<b>A</b>	+10.5%	+41
Other	82	<b>A</b>	-17 2%	-17

<sup>\*</sup> Compared to same time period as previous year

<sup>\*\*</sup> Case Type Categories are defined in the 2017 Virginia Judicial Workload Assessment

# CPSS - GCMS CASELOAD STATISTICS OF THE GENERAL DISTRICT COURTS January 2024 thru December 2024 Filings (Compared to January 2023 thru December 2023)

Richmond County
District: 15 FIPS: 159

Protective Orders 6 ▼ -14.3% -

GRAND TOTAL

3,123

-6.9%

-233

<sup>\*</sup> Compared to same time period as previous year

**Spotsylvania**District: 15 FIPS: 177

January 2024 thru December 2024 Filings (Compared to January 2023 thru December 2023)

2024 Overall GRAND TOTAL	Distribution of Caseload		Change*		Percentage (%) of Caselo	Percentage (%) of Caseload		
<b>28,564</b> +4,013	Criminal Traffic	3,990 14,406	14% 50%	1.7% ▲ 26.0% ▲	+67 +2,970	Criminal Traffic	2023 16.0% 46.6%	2024 14.0% 50.4%
2024	Civil Commitments	9,801	34% 1%	12.2% ▲ -19.0% ▼	+1,062	Civil Civil Commitments	46.6% 35.6% 1.8%	34.3% 1.3%
	GRAND TOTAL	28,564	100%	16.3% ▲	+4,013	GRAND TOTAL	100%	100%

Division	Case Type Description	Code	Summary	Change	% Change	<b>Absolute Change</b>
Criminal	Misdemeanor	M	2,563	<b>A</b>	+12.8%	+291
Criminal	Felony	F	972	▼	-13.6%	-153
	Capias	CA	297	▼	-15.6%	-55
	Civil Violation	CV	100	▼	-2.9%	-3
	Show Cause	SC	58	▼	-18.3%	-13
	Total		3,990	<b>A</b>	1.7%	+67
Traffic	Infraction	I	11,085	<b>A</b>	+26.2%	+2,298
Hallic	Misdemeanor	M	3,219	<b>A</b>	+26.1%	+667
	Capias	CA	66	<b>A</b>	+40.4%	+19
	Felony	F	26	▼	-27.8%	-10
	Show Cause	SC	7	▼	-41.7%	-5
	Civil Violation	CV	3	<b>A</b>	+50.0%	+1
	Total		14,406	<b>A</b>	26.0%	+2,970
Civil	Warrant in Debt	WD	5,062	<b>A</b>	+24.4%	+993
Civii	Garnishment	GA	2,280	<b>A</b>	+6.2%	+134
	Unlawful Detainer	UD	1,131	▼	-12.3%	-158
	Other	OT	264	<b>A</b>	+68.2%	+107
	Preliminary Protective Order	PP	200	<b>A</b>	+8.7%	+16
	Admin License	AL	164	▼	-4.7%	-8
	Protective Order	PO	161	<b>A</b>	+8.1%	+12
	Show Cause	SC	127	<b>A</b>	+19.8%	+21
	Interrogatory	IN	115	<b>A</b>	+33.7%	+29
	Impoundment	IM	73	▼	-12.0%	-10
	Abstract	AJ	64	▼	-22.9%	-19
	Detinue	DT	61	▼	-40.8%	-42
	Motion for Judgment	MJ	54	▼	-22.9%	-16
	Counter Claim	CC	14	<b>A</b>	+55.6%	+5
	Bond Forfeiture	BF	11	<b>A</b>	+57.1%	+4
	Capias	CA	11	<b>A</b>	+175.0%	+7
	Petition-Restore Arms	PR	5	$\Leftrightarrow$		-
	Tenants Assertion	TA	3	▼	-70.0%	-7
	Overweight	OC	1	▼	-66.7%	-2
	Cross Claim	CR	0	▼	-100.0%	-1
	Restricted Operators License	RL	0	▼	-100.0%	-1
	Third Party Claim	TH	0	▼	-100.0%	-2
	Total		9,801	<b>A</b>	12.2%	+1,062
Civil	Temporary Detention Order	TD	227	▼	-12.4%	-32
Commitments	Emergency Custody Order	EC	86	▼	-21.8%	-24
Communicine	Mental Commitment	MC	49	▼	-32.9%	-24
	Other	ОТ	4	▼	-63.6%	-7
	Medical Emergency Custody Order	ME	1	<b>A</b>	-	+1
	Total		367	▼	-19.0%	-86
	GRAND TOTAL		28,564	<b>A</b>	16.3%	+4,013

<sup>\*</sup> Compared to same time period as previous year

<sup>\*\*</sup> Case Type Categories are defined in the 2017 Virginia Judicial Workload Assessment

**Spotsylvania**District: 15 FIPS: 177

January 2024 thru December 2024 Filings (Compared to January 2023 thru December 2023)

Filings by Major Case Category**				
Category	Summary	Change	% Change	Absolute Change
Felony	998	▼	-14.0%	-163
Garnishment	2,395	<b>A</b>	+7.3%	+163
General Civil	5,208	<b>A</b>	+22.3%	+951
Infraction/Civil Violation	11,189	<b>A</b>	+25.8%	+2,294
Involuntary Civil Commitments	4	▼	-63.6%	-7
Landlord /Tenant	1,134	▼	-12.7%	-165
Misdemeanor	5,782	▼	+19.8%	+957
Other	1,493	<b>A</b>	-2.9%	-45
Protective Orders	361	<b>A</b>	+8.4%	+28
GRAND TOTAL	28,564	<b>A</b>	16.3%	+4,013

<sup>\*</sup> Compared to same time period as previous year

<sup>\*\*</sup> Case Type Categories are defined in the 2017 Virginia Judicial Workload Assessment

Stafford

January 2024 thru December 2024 Filings (Compared to January 2023 thru December 2023)

District: 15 FIPS: 179

2024 Overall GRAND TOTAL	024 Overall GRAND TOTAL Distribution of Caseload		Change*		Percentage (%) of Caseload			
<b>30,347</b> +4,454	Criminal Traffic	5,677 14,960	19% 49%	-1.5% ▼ 21.5% ▲	-88 +2.646	Criminal Traffic	2023 22.3% 47.6%	2024 18.7% 49.3%
2024	Civil Commitments	9,470	31% 1%	24.3% <b>A</b> 22.4% <b>A</b>	+1,852	Civil Commitments	29.4%	31.2%
2023	GRAND TOTAL	30,347	100%	17.2% ▲	+4,454	GRAND TOTAL	<u>0.8%</u> 100%	<u>0.8%</u> 100%

Division	Case Type Description	Code	Summary	Change	% Change	Absolute Change
Criminal	Misdemeanor	M	3,205	<b>A</b>	+2.8%	+88
Criminai	Felony	F	1,534	▼	-15.6%	-284
	Capias	CA	643	<b>A</b>	+14.8%	+83
	Civil Violation	CV	165	<b>A</b>	+25.0%	+33
	Show Cause	SC	130	▼	-5.8%	-8
	Total		5,677	▼	-1.5%	-88
Traffic	Infraction	I	11,250	<b>A</b>	+22.6%	+2,077
Haine	Misdemeanor	M	3,449	<b>A</b>	+19.4%	+561
	Felony	F	117	▼	-3.3%	-4
	Capias	CA	100	<b>A</b>	+25.0%	+20
	Civil Violation	CV	32	▼	-22.0%	-9
	Show Cause	SC	12		+9.1%	+1
	Total		14,960	<b>A</b>	21.5%	+2,646
Civil	Warrant in Debt	WD	4,276	<b>A</b>	+41.3%	+1,250
CIVII	Garnishment	GA	2,270	<b>A</b>	+25.4%	+460
	Unlawful Detainer	UD	1,202	<b>A</b>	+3.5%	+41
	Admin License	AL	342	<b>A</b>	+3.6%	+12
	Impoundment	IM	297	<b>A</b>	+14.7%	+38
	Show Cause	SC	244	<b>A</b>	+7.0%	+16
	Other	OT	238	▼	-5.2%	-13
	Preliminary Protective Order	PP	162	<b>A</b>	+4.5%	+7
	Interrogatory	IN	109	▼	-7.6%	-9
	Abstract	AJ	76	▼	-34.5%	-40
	Bond Forfeiture	BF	70	<b>A</b>	+89.2%	+33
	Motion for Judgment	MJ	58	<b>A</b>	+5.5%	+3
	Protective Order	PO	43	<b>A</b>	+19.4%	+7
	Zoning Violation	ZO	29	<b>A</b>	+2,800.0%	+28
	Detinue	DT	19	<b>A</b>	+46.2%	+6
	Tenants Assertion	TA	16	<b>A</b>	+60.0%	+6
	Capias	CA	7	<b>A</b>	+16.7%	+1
	Counter Claim	CC	3	▼	-50.0%	-3
	Petition to Require Blood Test	BT	3	<b>A</b>	-	+3
	Overweight	OC	2	<b>A</b>	-	+2
	Restricted Operators License	RL	2	<b>A</b>	-	+2
	Attachment	AT	1	<b>A</b>	-	+1
	Petition-Restore Arms	PR	1		-	+1
	Total		9,470	<b>A</b>	24.3%	+1,852
Civil	Temporary Detention Order	TD	164	<b>A</b>	+62.4%	+63
Commitments	Emergency Custody Order	EC	75	▼	-20.2%	-19
Commitments	Mental Commitment	MC	1	<b>A</b>	-	+1
	Medical Emergency Temporary Detention Order	MT	0	▼	-100.0%	-1
	Total		240	<b>A</b>	22.4%	+44
	GRAND TOTAL		30,347	<b>A</b>	17.2%	+4,454

<sup>\*</sup> Compared to same time period as previous year

<sup>\*\*</sup> Case Type Categories are defined in the 2017 Virginia Judicial Workload Assessment

**Stafford** 

January 2024 thru December 2024 Filings (Compared to January 2023 thru December 2023) District: 15 FIPS: 179

Filings by Major Case Category**				
Category	Summary	Change	% Change	Absolute Change
Felony	1,651	▼	-14.9%	-288
Garnishment	2,379	<b>A</b>	+23.4%	+451
General Civil	4,417	<b>A</b>	+40.0%	+1,261
Infraction/Civil Violation	11,449	<b>A</b>	+22.5%	+2,103
Landlord /Tenant	1,218	<b>A</b>	+4.0%	+47
Misdemeanor	6,685	<b>A</b>	+11.3%	+679
Other	2,343	<b>A</b>	+8.7%	+187
Protective Orders	205	<b>A</b>	+7.3%	+14
GRAND TOTAL	30,347	_	17.2%	+4,454


<sup>\*</sup> Compared to same time period as previous year

<sup>\*\*</sup> Case Type Categories are defined in the 2017 Virginia Judicial Workload Assessment

Westmoreland

January 2024 thru December 2024 Filings (Compared to January 2023 thru December 2023)

District: 15 FIPS: 193



#### Filings by Division & Code

Division	Case Type Description	Code	Summary	Change	% Change	Absolute Change
Criminal	Misdemeanor	M	552	<b>A</b>	+43.0%	+166
Criminai	Felony	F	141	<b>A</b>	+17.5%	+21
	Capias	CA	26	<b>A</b>	+4.0%	+1
	Show Cause	SC	9	▼	-18.2%	-2
	Civil Violation	CV	8	▼	-46.7%	-7
	Total		736	<b>A</b>	32.1%	+179
Traffic	Infraction	I	3,110	▼	-1.3%	-40
Hallic	Misdemeanor	M	614	<b>A</b>	+24.3%	+120
	Capias	CA	31	▼	-6.1%	-2
	Show Cause	SC	15	▼	-55.9%	-19
	Felony	F	14	<b>A</b>	+7.7%	+1
	Civil Violation	CV	12		+50.0%	+4
	Total		3,796	<b>A</b>	1.7%	+64
Civil	Warrant in Debt	WD	632	<b>A</b>	+117.9%	+342
CIVII	Garnishment	GA	183	▼	-8.0%	-16
	Unlawful Detainer	UD	93	▼	-13.9%	-15
	Other	OT	59	<b>A</b>	+11.3%	+6
	Impoundment	IM	57	▼	-28.8%	-23
	Admin License	AL	46	<b>A</b>	+12.2%	+5
	Protective Order	PO	25	<b>A</b>	+66.7%	+10
	Preliminary Protective Order	PP	8	<b>A</b>	+33.3%	+2
	Interrogatory	IN	6	<b>A</b>	+50.0%	+2
	Show Cause	SC	3	<b>A</b>	+200.0%	+2
	Abstract	AJ	2	▼	-66.7%	-4
	Detinue	DT	2	▼	-66.7%	-4
	Petition-Restore Arms	PR	1	$\leftrightarrow$		-
	Tenants Assertion	TA	1	<b>A</b>	-	+1
	Counter Claim	CC	0	▼	-100.0%	-1
	Motion for Judgment	MJ	0		-100.0%	-2
	Total		1,118		37.5%	+305
Civil	Temporary Detention Order	TD	40	<b>A</b>	+11.1%	+4
Commitments	Emergency Custody Order	EC	4	$\leftrightarrow$		-
	Total		44	<b>A</b>	10.0%	+4
	GRAND TOTAL		5,694	<b>A</b>	10.7%	+552

Category	Summary	Change	% Change	Absolute Change
Felony	155	<b>A</b>	+16.5%	+22
Garnishment	189	<b>A</b>	-6.9%	-14
General Civil	647	<b>A</b>	+110.7%	+340
Infraction/Civil Violation	3,130	<b>A</b>	-1.4%	-43
Landlord /Tenant	94	<b>A</b>	-13.0%	-14
Misdemeanor	1,166	<b>A</b>	+32.5%	+286
Other	280	▼	-11.7%	-37
Protective Orders	33	<b>A</b>	+57.1%	+12

<sup>\*</sup> Compared to same time period as previous year

<sup>\*\*</sup> Case Type Categories are defined in the 2017 Virginia Judicial Workload Assessment

Westmoreland
District: 15 FIPS: 193

January 2024 thru December 2024 Filings (Compared to January 2023 thru December 2023)

 GRAND TOTAL
 5,694
 ▲
 10.7%
 +552


<sup>\*</sup> Compared to same time period as previous year

<sup>\*\*</sup> Case Type Categories are defined in the 2017 Virginia Judicial Workload Assessment

Albemarle

January 2024 thru December 2024 Filings (Compared to January 2023 thru December 2023)

District: 16 FIPS: 003



#### Filings by Division & Code

Division	Case Type Description	Code	Summary	Change	% Change	Absolute Change
Criminal	Misdemeanor	M	1,373		+3.1%	+41
Criminal	Felony	F	574	<b>A</b>	+13.9%	+70
	Capias	CA	263	<b>A</b>	+0.4%	+1
	Show Cause	SC	245	<b>A</b>	+7.9%	+18
	Civil Violation	CV	80	<b>A</b>	+100.0%	+40
	Restricted Operators License	RL	1	<b>A</b>		+1
	Total		2,536	<b>A</b>	7.2%	+171
Traffic	Infraction	I	7,349	▼	-17.0%	-1,509
Harne	Misdemeanor	M	1,762	▼	-11.9%	-239
	Capias	CA	75	▼	-15.7%	-14
	Show Cause	SC	71	<b>A</b>	+102.9%	+36
	Felony	F	32	▼	-15.8%	-6
	Civil Violation	CV	5	<b>A</b>	+400.0%	+4
	Total		9,294	▼	-15.7%	-1,728
Civil	Warrant in Debt	WD	2,436	<b>A</b>	+23.3%	+460
CIVII	Garnishment	GA	1,604	<b>A</b>	+25.3%	+324
	Unlawful Detainer	UD	1,097	▼	-17.7%	-236
	Other	OT	266	<b>A</b>	-2.9%	-8
	Detinue	DT	218	▼	-22.7%	-64
	Protective Order	PO	128		-2.3%	-3
	Preliminary Protective Order	PP	127	▼	-19.6%	-31
	Admin License	AL	78	▼	-4.9%	-4
	Interrogatory	IN	75	▼	-6.3%	-5
	Abstract	AJ	61	<b>A</b>	+90.6%	+29
	Show Cause	SC	37	▼	-45.6%	-31
	Motion for Judgment	MJ	19		+35.7%	+5
	Impoundment	IM	17	▼	-43.3%	-13
	Counter Claim	CC	13	▼	-23.5%	-4
	Tenants Assertion	TA	7		+16.7%	+1
	Overweight	OC	5	<b>A</b>	+400.0%	+4
	Zoning Violation	ZO	5	▼	-37.5%	-3
	Restricted Operators License	RL	3		-	+3
	Bond Forfeiture	BF	2	▼	-33.3%	-1
	Petition-Restore Arms	PR	2	$\leftrightarrow$		-
	Distress Seizure	DS	1		-	+1
	Petition to Require Blood Test	ВТ	1	<b>A</b>	_	+1
	Capias	CA	0	▼	-100.0%	-2
	Total		6,202	<b>A</b>	7.3%	+423
Civil	Temporary Detention Order	TD	145	▼	-15.2%	-26
Commitments	Emergency Custody Order	EC	85		+13.3%	+10
	Medical Emergency Temporary Detention Order	MT	1	<b>A</b>	-	+1
	Mental Commitment	MC	1	<b>A</b>	_	+1
	Total		232	<b>V</b>	-5.7%	-14
	GRAND TOTAL		18,264	▼	-5.9%	-1,148
		$\rightarrow$				

<sup>\*</sup> Compared to same time period as previous year

<sup>\*\*</sup> Case Type Categories are defined in the 2017 Virginia Judicial Workload Assessment

**Albemarle**District: 16 FIPS: 003

January 2024 thru December 2024 Filings (Compared to January 2023 thru December 2023)

Filings by Major Case Category**				
Category	Summary	Change	% Change	Absolute Change
Felony	606	▼	+11.8%	+64
Garnishment	1,679	<b>A</b>	+23.5%	+319
General Civil	2,770	<b>A</b>	+17.5%	+413
Infraction/Civil Violation	7,439	<b>A</b>	-16.4%	-1,461
Landlord /Tenant	1,104	▼	-17.6%	-235
Misdemeanor	3,144	<b>A</b>	-5.9%	-197
Other	1,267	<b>_</b>	-1.3%	-17
Protective Orders	255	▼	-11.8%	-34
GRAND TOTAL	18,264	▼	-5.9%	-1,148

<sup>\*</sup> Compared to same time period as previous year

<sup>\*\*</sup> Case Type Categories are defined in the 2017 Virginia Judicial Workload Assessment

Charlottesville

FIPS: 540

District: 16

January 2024 thru December 2024 Filings (Compared to January 2023 thru December 2023)

2024 Overall GRAND TOTAL Distribution of Caseload Change\* Percentage (%) of Caseload 2024 21.1% 2023 20.9% -390 21% Criminal Criminal 1,614 -4.0% **T** -68 7,644 36% -17.7% **▼** 2,740 -591 41.5% 35.8% Civil Civil 2,452 32% 9.9% ▲ +221 27.8% 32.1% 2024 **Civil Commitments** 11% 2023 838 6.1% ▲ +48 **Civil Commitments** 9.8% 11.0% **GRAND TOTAL** 100% 7,644 -4.9% **T** -390 **GRAND TOTAL** 100% 100%

## Filings by Division & Code

Division	Case Type Description	Code	Summary	Change	% Change	<b>Absolute Change</b>
Criminal	Misdemeanor	M	972	▼	-1.5%	-15
Criminal	Felony	F	279	▼	-20.1%	-70
	Capias	CA	187	<b>A</b>	+6.9%	+12
	Show Cause	SC	146	<b>A</b>	+13.2%	+17
	Civil Violation	CV	30	▼	-28.6%	-12
	Total		1,614	▼	-4.0%	-68
Traffic	Infraction	I	2,210	▼	-20.7%	-577
Hanne	Misdemeanor	M	470	▼	-7.5%	-38
	Show Cause	SC	30	<b>A</b>	+66.7%	+12
	Capias	CA	25	<b>A</b>	+66.7%	+10
	Felony	F	5	<b>A</b>	+400.0%	+4
	Civil Violation	CV	0	▼	-100.0%	-1
	Other	0	0	▼	-100.0%	-1
	Total		2,740	▼	-17.7%	-591
Civil	Warrant in Debt	WD	1,080	<b>A</b>	+32.2%	+263
CIVII	Garnishment	GA	493	<b>A</b>	+0.8%	+4
	Unlawful Detainer	UD	339	<b>A</b>	+6.3%	+20
	Other	ОТ	236	▼	+2.6%	+6
	Preliminary Protective Order	PP	84	▼	-24.3%	-27
	Protective Order	PO	81	▼	-23.6%	-25
	Admin License	AL	43	▼	-32.8%	-21
	Interrogatory	IN	23	<b>A</b>	+21.1%	+4
	Abstract	AJ	20	<b>A</b>	+900.0%	+18
	Show Cause	SC	14	▼	-36.4%	-8
	Impoundment	IM	11	▼	-15.4%	-2
	Motion for Judgment	MJ	11	▼	-26.7%	-4
	Tenants Assertion	TA	8	<b>A</b>	+300.0%	+6
	Detinue	DT	7	▼	-58.8%	-10
	Counter Claim	CC	2	$\leftrightarrow$		-
	Bond Forfeiture	BF	0	▼	-100.0%	-1
	Petition-Restore Arms	PR	0	▼	-100.0%	-1
	Zoning Violation	ZO	Ö	▼	-100.0%	-1
	Total		2,452	<b>A</b>	9.9%	+221
Civil	Mental Commitment	MC	349	<b>A</b>	+44.8%	+108
Commitments	Temporary Detention Order	TD	210	▼	-16.3%	-41
commitments	Emergency Custody Order	EC	167	▼	-13.5%	-26
	Other	OT	108	<b>A</b>	+8.0%	+8
	Medical Emergency Temporary Detention Order	MT	4	<b>A</b>	+33.3%	+1
	Medical Emergency Custody Order	ME	0	▼	-100.0%	-2
	Total		838	<b>A</b>	6.1%	+48
				<del> </del>		

#### Filings by Major Case Category\*\*

Category	Summary	Change	% Change	Absolute Change
Felony	284	<b>A</b>	-18.9%	-66
Garnishment	516	<b>A</b>	+1.6%	+8
General Civil	1,154	▼	+26.0%	+238

7,644

**GRAND TOTAL** 

-390

-4.9%

<sup>\*</sup> Compared to same time period as previous year

<sup>\*\*</sup> Case Type Categories are defined in the 2017 Virginia Judicial Workload Assessment

CPSS - GCMS CASELOAD STATISTICS OF THE GENERAL DISTRICT COURTS
January 2024 thru December 2024 Filings (Compared to January 2023 thru December 2023)

Charlottesville
District: 16 FIPS: 540

GRAND TOTAL	7,644	▼	-4.9%	-390
Protective Orders	165	▼	-24.0%	-52
Other	1,388	<b>A</b>	+7.2%	+93
Misdemeanor	1,442	▼	-3.6%	-54
Landlord /Tenant	347	<b>A</b>	+8.1%	+26
Involuntary Civil Commitments	108	<b>A</b>	+8.0%	+8
Infraction/Civil Violation	2,240	▼	-20.9%	-591
Infraction/Civil Violation	2,240	<b>*</b>	-20.9%	

<sup>\*</sup> Compared to same time period as previous year

<sup>\*\*</sup> Case Type Categories are defined in the 2017 Virginia Judicial Workload Assessment

Culpeper FIPS: 047

January 2024 thru December 2024 Filings (Compared to January 2023 thru December 2023) District: 16

2024 Overall GRAND TOTAL Distribution of Caseload Change\* Percentage (%) of Caseload 2023 17.1% 2024 +1,34013% -18.0% **T** Criminal 12.6% Criminal 1,589 -348 12,660 62% 7,862 14.4% ▲ +987 60.7% 62.1% Civil Civil 3,145 25% 30.8% ▲ +740 21.2% 24.8% 2024 **Civil Commitments** 1% -37.9% **▼** 0.5% 2023 64 -39 **Civil Commitments** 0.9% **GRAND TOTAL** 12,660 100% +1,340 11.8% **GRAND TOTAL** 100% 100%

#### Filings by Division & Code

Division	Case Type Description	Code	Summary	Change	% Change	Absolute Change
Criminal	Misdemeanor	M	871	▼	-10.9%	-107
Criminal	Felony	F	410	▼	-26.0%	-144
	Capias	CA	140	▼	-16.7%	-28
	Show Cause	SC	133	▼	-29.6%	-56
	Civil Violation	CV	35	▼	-27.1%	-13
	Total		1,589	▼	-18.0%	-348
Traffic	Infraction	I	5,145	<b>A</b>	+15.6%	+696
Hailic	Misdemeanor	M	2,204	<b>A</b>	+12.0%	+236
	Show Cause	SC	223	<b>A</b>	+0.9%	+2
	Capias	CA	199	<b>A</b>	+19.2%	+32
	Felony	F	57	<b>A</b>	+32.6%	+14
	Civil Violation	CV	31	<b>A</b>	+47.6%	+10
	Restricted Operators License	RL	3	▼	-50.0%	-3
	Total		7,862	<b>A</b>	14.4%	+987
Civil	Warrant in Debt	WD	1,490	<b>A</b>	+66.1%	+593
CIVII	Garnishment	GA	837	<b>A</b>	+12.0%	+90
	Unlawful Detainer	UD	297	▼	-2.9%	-9
	Other	OT	103	<b>A</b>	+58.5%	+38
	Admin License	AL	74	<b>A</b>	+5.7%	+4
	Impoundment	IM	62	<b>A</b>	+1.6%	+1
	Preliminary Protective Order	PP	59	<b>A</b>	+37.2%	+16
	Protective Order	PO	51	<b>A</b>	+59.4%	+19
	Detinue	DT	44	▼	-31.3%	-20
	Show Cause	SC	35	<b>A</b>	+6.1%	+2
	Interrogatory	IN	28	<b>A</b>	+3.7%	+1
	Abstract	AJ	25	▼	-7.4%	-2
	Bond Forfeiture	BF	24	<b>A</b>	+50.0%	+8
	Overweight	OC	7	<b>A</b>	+600.0%	+6
	Motion for Judgment	MJ	3	▼	-62.5%	-5
	Capias	CA	2	▼	-33.3%	-1
	Petition-Restore Arms	PR	2	<b>A</b>	+100.0%	+1
	Restricted Operators License	RL	1	<b>A</b>	-	+1
	Zoning Violation	ZO	1	<b>A</b>	-	+1
	Counter Claim	CC	0	▼	-100.0%	-3
	Petition to Require Blood Test	BT	0		-100.0%	-1
	Total		3,145	<b>A</b>	30.8%	+740
Civil	Temporary Detention Order	TD	49	▼	-37.2%	-29
Commitments	Emergency Custody Order	EC	15	▼	-34.8%	-8
Commitments	Medical Emergency Temporary Detention Order	MT	0	▼	-100.0%	-1
	Mental Commitment	MC	0	▼	-100.0%	-1
	Total		64	▼	-37.9%	-39
	GRAND TOTAL		12,660	<b>A</b>	11.8%	+1,340

<sup>\*</sup> Compared to same time period as previous year

<sup>\*\*</sup> Case Type Categories are defined in the 2017 Virginia Judicial Workload Assessment

January 2024 thru December 2024 Filings (Compared to January 2023 thru December 2023)

**Culpeper**District: 16 FIPS: 047

Filings by Major Case Category**				
Category	Summary	Change	% Change	Absolute Change
Felony	467	<b>A</b>	-21.8%	-130
Garnishment	865	<b>A</b>	+11.8%	+91
General Civil	1,562	<b>A</b>	+58.3%	+575
Infraction/Civil Violation	5,218	<b>A</b>	+15.5%	+699
Landlord /Tenant	297	▼	-2.9%	-9
Misdemeanor	3,080	<b>A</b>	+4.3%	+128
Other	1,061	▼	-4.4%	-49
Protective Orders	110	<b>A</b>	+46.7%	+35
GRAND TOTAL	12,660	<b>A</b>	11.8%	+1,340


<sup>\*</sup> Compared to same time period as previous year

<sup>\*\*</sup> Case Type Categories are defined in the 2017 Virginia Judicial Workload Assessment

Fluvanna

District: 16 FIPS: 065

January 2024 thru December 2024 Filings (Compared to January 2023 thru December 2023)



#### Filings by Division & Code

Division	Case Type Description	Code	Summary	Change	% Change	Absolute Change
Criminal	Misdemeanor	M	255	<b>A</b>	+9.4%	+22
Criminal	Felony	F	93	▼	-11.4%	-12
	Show Cause	SC	63	<b>A</b>	+1.6%	+1
	Capias	CA	35	<b>A</b>	+6.1%	+2
	Civil Violation	CV	24	<b>A</b>	+9.1%	+2
	Total		470	<b>A</b>	3.3%	+15
Traffic	Infraction	I	1,918	▼	-38.0%	-1,175
Haine	Misdemeanor	M	438	▼	-9.1%	-44
	Show Cause	SC	102	<b>A</b>	+25.9%	+21
	Capias	CA	33	▼	-2.9%	-1
	Felony	F	3	▼	-25.0%	-1
	Civil Violation	CV	0	▼	-100.0%	-1
	Total		2,494	▼	-32.5%	-1,201
Civil	Warrant in Debt	WD	625	<b>A</b>	+75.1%	+268
Civii	Garnishment	GA	230	<b>A</b>	+11.7%	+24
	Impoundment	IM	62	▼	-34.7%	-33
	Other	OT	38	▼	+2.7%	+1
	Preliminary Protective Order	PP	31	<b>A</b>	+82.4%	+14
	Unlawful Detainer	UD	22	▼	-47.6%	-20
	Admin License	AL	14	▼	-22.2%	-4
	Interrogatory	IN	12	▼	-20.0%	-3
	Protective Order	PO	12	<b>A</b>	+9.1%	+1
	Show Cause	SC	7	▼	-30.0%	-3
	Detinue	DT	5	▼	-16.7%	-1
	Abstract	AJ	1	<b>A</b>	-	+1
	Motion for Judgment	MJ	1	$\leftrightarrow$		-
	Petition-Restore Arms	PR	1	<b>A</b>	-	+1
	Overweight	OC	0	▼	-100.0%	-1
	Tenants Assertion	TA	0	▼	-100.0%	-1
	Total		1,061	<b>A</b>	29.9%	+244
Civil	Temporary Detention Order	TD	26	▼	-31.6%	-12
Commitments	Mental Commitment	MC	23	<b>A</b>	+43.8%	+7
Committeerts	Emergency Custody Order	EC	10	▼	-23.1%	-3
	Medical Emergency Custody Order	ME	11		-	+1
	Total		60	▼	-10.4%	-7
	GRAND TOTAL		4,085	▼	-18.9%	-949

Category	Summary	Change	% Change	<b>Absolute Change</b>
Felony	96	▼	-11.9%	-13
Garnishment	242	▼	+9.5%	+21
General Civil	640	<b>A</b>	+70.7%	+265
Infraction/Civil Violation	1,942	▼	-37.7%	-1,175
Landlord /Tenant	22	▼	-48.8%	-21
Misdemeanor	693	<b>A</b>	-3.1%	-22
Other	407	<b>_</b>	-4.5%	-19

<sup>\*</sup> Compared to same time period as previous year

<sup>\*\*</sup> Case Type Categories are defined in the 2017 Virginia Judicial Workload Assessment

Fluvanna

January 2024 thru December 2024 Filings (Compared to January 2023 thru December 2023)

District: 16 FIPS: 065

 Protective Orders
 43
 ▲ +53.6%
 +15

 GRAND TOTAL
 4,085
 ▼ -18.9%
 -949

<sup>\*</sup> Compared to same time period as previous year

<sup>\*\*</sup> Case Type Categories are defined in the 2017 Virginia Judicial Workload Assessment

Goochland District: 16 FIPS: 075

January 2024 thru December 2024 Filings (Compared to January 2023 thru December 2023)

2024 Overall GRAND TOTAL	Distribution of Caseload	oad Change* Percentage (%) of Caseload		Change		e* Percentage (%) of Case		
+625							2023	<u>2024</u>
7,510	Criminal	535	7%	8.7% ▲	+43	Criminal	7.1%	7.1%
1,515	Traffic	6,084	81%	5.2% ▲	+303	Traffic	84.0%	81.0%
2024	Civil	881	12%	44.4% ▲	+271	Civil	8.9%	11.7%
2023	<b>Civil Commitments</b>	10	0%	400.0% ▲	+8	<b>Civil Commitments</b>	0.0%	0.1%
	GRAND TOTAL	7,510	100%	9.1% ▲	+625	GRAND TOTAL	100%	100%

## Filings by Division & Code

Division	Case Type Description	Code	Summary	Change	% Change	Absolute Change
	Misdemeanor	М	351	A	+2.0%	+7
Criminal	Felony	F	100		+75.4%	+43
	Civil Violation	CV	34	<b>-</b>	-19.0%	3-
	Show Cause	SC	32	À	+52.4%	+11
	Capias	CA	18	<u>-</u>	-35.7%	-10
	Total		535	<b>A</b>	8.7%	+43
Traffic	Infraction	I	4,836	<b>A</b>	+6.0%	+272
Hairic	Misdemeanor	M	1,231	<b>A</b>	+2.8%	+34
	Felony	F	6	<b>A</b>	+20.0%	+1
	Capias	CA	4	▼	-66.7%	-{
	Show Cause	SC	4	<b>A</b>	+33.3%	+1
	Civil Violation	CV	2	<b>A</b>	-	+2
	Other	0	1	<b>A</b>	-	+1
	Total		6,084	<b>A</b>	5.2%	+303
Civil	Warrant in Debt	WD	473	<b>A</b>	+93.9%	+229
CIVII	Garnishment	GA	151	<b>A</b>	+2.7%	+4
	Admin License	AL	78	<b>A</b>	+14.7%	+10
	Unlawful Detainer	UD	62	<b>A</b>	+21.6%	+11
	Other	OT	37	<b>A</b>	+5.7%	+2
	Impoundment	IM	20	<b>A</b>	+100.0%	+10
	Preliminary Protective Order	PP	15	▼	-11.8%	-2
	Overweight	OC	9	<b>A</b>	+50.0%	+3
	Detinue	DT	8	<b>A</b>	+166.7%	+!
	Motion for Judgment	MJ	8	<b>A</b>	+33.3%	+2
	Protective Order	PO	7	<b>A</b>	+16.7%	+
	Show Cause	SC	6	$\leftrightarrow$		
	Interrogatory	IN	5	▼	-16.7%	
	Abstract	AJ	1	<b>A</b>	-	+ '
	Tenants Assertion	TA	1	$\leftrightarrow$		
	Counter Claim	CC	0	▼	-100.0%	-3
	Third Party Claim	TH	0		-100.0%	-1
	Total		881	<b>A</b>	44.4%	+271
Civil	Emergency Custody Order	EC	6	<b>A</b>	+200.0%	+4
Commitments	Temporary Detention Order	TD	3	<b>A</b>	-	+3
	Mental Commitment	MC	1		-	+1
	Total	_	10	<b>A</b>	400.0%	3+
	GRAND TOTAL		7,510	<b>A</b>	9.1%	+625

Category	Summary	Change	% Change	Absolute Change
Felony	106	<b>A</b>	+71.0%	+44
Garnishment	156	▼	+2.0%	+3
General Civil	502	<b>A</b>	+92.3%	+241
Infraction/Civil Violation	4,882	<b>A</b>	+5.9%	+270
Landlord /Tenant	63	<b>A</b>	+21.2%	+11
Misdemeanor	1,582	<b>A</b>	+2.7%	+41

<sup>\*</sup> Compared to same time period as previous year

<sup>\*\*</sup> Case Type Categories are defined in the 2017 Virginia Judicial Workload Assessment

**Goochland**District: 16 FIPS: 075

January 2024 thru December 2024 Filings (Compared to January 2023 thru December 2023)

GRAND TOTAL	7 510	<b>A</b>	9.1%	+625
Protective Orders	22	<b>A</b>	-4.3%	-1
Other	197	<b>A</b>	+8.8%	+16

<sup>\*</sup> Compared to same time period as previous year

January 2024 thru December 2024 Filings (Compared to January 2023 thru December 2023)

Greene

District: 16 FIPS: 079

2024 Overall GRAND TOTAL	Distribution of Caseload		Change*		Percentage (%) of Caseload			
<b>6,552</b> +1,592	Criminal Traffic	642 4.914	10% 75%	24.7% ▲ 34.0% ▲	+127 +1,247	Criminal Traffic	2023 10.4% 73.9%	2024 9.8% 75.0%
2024	Civil	949	14%	28.8% ▲	+212	Civil	14.9%	14.5%
2023	GRAND TOTAL	6,552	1%	14.6% ▲ 32.1% ▲	+6+1,592	Civil Commitments GRAND TOTAL	<u>0.8%</u> 100%	<u>0.7%</u> 100%

## Filings by Division & Code

Criminal Felony         M         431         ▲ +45.1%           Felony         F         83         ✓ -10.8%           Copias         CA         40         ✓ -2.4%           Show Cause         SC         30         ✓ -11.8%           Restricted Operators License         RL         1         ✓ -75.0%           Total         642         ▲ 24.7%           Infraction         I         4,304         ▲ +35.0%           Misdemeanor         M         588         ▲ +28.1%           Capias         CA         8         ▲ +100.0%           Felony         F         8         ▲ +14.3%           Show Cause         SC         4         ✓ -20.0%           Civil Violation         CV         1         ✓ -75.0%           Restricted Operators License         RL         1         ✓           Restricted Operators         LICENTAL AND					
Felony	Change % Change Absolute Change	Summary	Code	Case Type Description	Division
Felony	<b>▲</b> +45.1% +134	431	M	Misdemeanor	Criminal
Civil Violation	<b>▼</b> -10.8% -10		F	Felony	Criminai
Capias	+23.9% +11		CV	Civil Violation	
Show Cause   Rt			CA	Capias	
Restricted Operators License	<b>▼</b> -11.8% -4		SC		
Traffic         Infraction         I         4,304         ▲         +35.0%           Misdemeanor         M         588         Å         +28.1%           Capias         CA         8         Å         +100.0%           Felony         F         8         Å         +14.3%           Show Cause         SC         4         ¥         -20.0%           Civil Violation         CV         1         ▼         -75.0%           Restricted Operators License         RL         1         *           Total         4,914         Å         34.0%           Warrant in Debt         WD         389         Å         +62.1%           Garnishment         GA         236         Å         +5.4%           Unlawful Detainer         UD         73         ▼         -19.8%           Admin License         AL         50         ▼         -9.1%           Other         OT         49         Å         +81.5%           Preliminary Protective Order         PP         44         Å         +100.0%           Protective Order         PP         44         Å         +100.0%           Interrogatory         I	<b>▼</b> -75.0% -3	1	RL	Restricted Operators License	
Misdemeanor	<b>▲</b> 24.7% +127	642		Total	
Misclemeanor	+35.0% +1,117	4,304	I	Infraction	Traffic
Capias	+28.1% +129		M	Misdemeanor	Trainic
Felony	+100.0% +4		CA	Capias	
Civil Violation   CV	<b>▲</b> +14.3% +1		F		
Restricted Operators License   RL	<b>▼</b> -20.0% -1	4	SC	Show Cause	
Restricted Operators License   RL	<b>▼</b> -75.0% -3	1	CV	Civil Violation	
Total		1	RL	Restricted Operators License	
Garnishment   GA   236	<b>▲</b> 34.0% +1,247	4,914			
Garnishment   GA   236	<b>▲</b> +62.1% +149	389	WD	Warrant in Debt	Civil
Unlawful Detainer			GA	Garnishment	Civii
Admin License Other Oth	<b>▼</b> -19.8% -18		UD	Unlawful Detainer	
Other         OT         49         ▲         +81.5%           Preliminary Protective Order         PP         44         ▲         +100.0%           Protective Order         PO         41         ▲         +127.8%           Impoundment         IM         17         ▲         +70.0%           Interrogatory         IN         15         ▲         +114.3%           Show Cause         SC         12         ▼         -29.4%           Abstract         AJ         11         ⊕           Motion for Judgment         MJ         5         ▼         -28.6%           Tenants Assertion         TA         5         ▲         +150.0%           Detinue         DT         1         ▲         -           Zoning Violation         ZO         1         ⊕           Counter Claim         CC         0         ▼         -100.0%           Overweight         OC         0         ▼         -100.0%           Petition-Restore Arms         PR         0         ▼         -100.0%           Total         949         ▲         28.8%           Civil         Emergency Custody Order         EC			AL	Admin License	
Protective Order			OT		
Impoundment		44	PP	Preliminary Protective Order	
Interrogatory	<b>▲</b> +127.8% +23	41	PO	Protective Order	
Show Cause			IM		
Abstract	<b>4</b> +114.3% +8				
Motion for Judgment	▼ -29.4% -5	12	SC	Show Cause	
Tenants Assertion         TA         5         ▲         +150.0%           Detinue         DT         1         ▲         -           Zoning Violation         ZO         1         ↔           Counter Claim         CC         0         ▼         -100.0%           Overweight         OC         0         ▼         -100.0%           Petition-Restore Arms         PR         0         ▼         -100.0%           Total         949         ▲         28.8%           Civil         Temporary Detention Order         TD         32         ▼         -3.0%           Emergency Custody Order         EC         15         ▲         +87.5%	↔ -	11	AJ	Abstract	
Detinue         DT         1         ▲         -           Zoning Violation         ZO         1         ↔           Counter Claim         CC         0         ▼         -100.0%           Overweight         OC         0         ▼         -100.0%           Petition-Restore Arms         PR         0         ▼         -100.0%           Total         949         ▲         28.8%           Civil         Temporary Detention Order         TD         32         ▼         -3.0%           Emergency Custody Order         EC         15         ▲         +87.5%		5	MJ	Motion for Judgment	
Zoning Violation	+150.0% +3	5	TA	Tenants Assertion	
Counter Claim         CC         0         ▼         -100.0%           Overweight         OC         0         ▼         -100.0%           Petition-Restore Arms         PR         0         ▼         -100.0%           Total         949         ▲         28.8%           Civil         Temporary Detention Order         TD         32         ▼         -3.0%           Emergency Custody Order         EC         15         ▲         +87.5%	<b>▲</b> - +1	1	DT	Detinue	
Overweight Petition-Restore Arms         OC PR         O PR	↔ -	1	ZO	Zoning Violation	
Petition-Restore Arms         PR         0         ▼         -100.0%           Total         949         ▲         28.8%           Civil         Temporary Detention Order         TD         32         ▼         -3.0%           Emergency Custody Order         EC         15         ▲         +87.5%		0	CC	Counter Claim	
Total         949         ▲         28.8%           Civil         Temporary Detention Order         TD         32         ▼         -3.0%           Emergency Custody Order         EC         15         ▲         +87.5%		0	OC	Overweight	
Civil Temporary Detention Order TD 32 -3.0% Emergency Custody Order EC 15 +87.5%	<b>▼</b> -100.0% -2	0	PR	Petition-Restore Arms	
Commitments Emergency Custody Order EC 15 \( \Delta \) +87.5%	▲ 28.8% +212	949		Total	
Commitments Emergency Custody Order EC 15 +87.5%		32	TD	Temporary Detention Order	Civil
	▲ +87.5% +7	15	EC	Emergency Custody Order	
Total 47 ▲ 14.6%	▲ 14.6% +6	47		Total	Commitments
<b>GRAND TOTAL 6,552</b> ▲ 32.1%	<b>▲</b> 32.1% +1,592	6,552		GRAND TOTAL	

Category	Summary	Change	% Change	<b>Absolute Change</b>
Felony	91	<b>A</b>	-9.0%	-9
Garnishment	251	<b>A</b>	+8.7%	+20
General Civil	407	<b>A</b>	+61.5%	+155
Infraction/Civil Violation	4,362	▼	+34.7%	+1,124
Landlord /Tenant	78	<b>A</b>	-16.1%	-15

<sup>\*</sup> Compared to same time period as previous year

<sup>\*\*</sup> Case Type Categories are defined in the 2017 Virginia Judicial Workload Assessment

January 2024 thru December 2024 Filings (Compared to January 2023 thru December 2023)		District: 16	FIPS: 079	
Misdemeanor	1.022	▼	+34.1%	+260
Other	256	<b>A</b>	+4.9%	+12
Protective Orders	85	<b>A</b>	+112.5%	+45
GRAND TOTAL	6.552		32.1%	+1.592

Greene

<sup>\*</sup> Compared to same time period as previous year

<sup>\*\*</sup> Case Type Categories are defined in the 2017 Virginia Judicial Workload Assessment

January 2024 thru December 2024 Filings (Compared to January 2023 thru December 2023)

Louisa

District: 16 FIPS: 109

2024 Overall GRAND TOTAL	Distribution of Caseload	on of Caseload Change*		Percentage (%) of Caseload				
<b>7,439</b> +527	Criminal	1,190	16%	-1.7% <b>▼</b>	-20	Criminal	<u>2023</u> 17.5%	2024 16.0%
',	Traffic	4,036	54%	2.3% ▲	+91	Traffic	57.1%	54.3%
2024	Civil	2,121	29%	25.8% ▲	+435	Civil	24.4%	28.5%
2023	<b>Civil Commitments</b>	92	1%	29.6% ▲	+21	<b>Civil Commitments</b>	1.0%	1.2%
	GRAND TOTAL	7,439	100%	7.6% ▲	+527	GRAND TOTAL	100%	100%

## Filings by Division & Code

Division	Case Type Description	Code	Summary	Change	% Change	Absolute Change
Criminal	Misdemeanor	M	723	<b>A</b>	+14.0%	+89
Criminai	Felony	F	255	▼	-29.4%	-106
	Capias	CA	87	▼	-1.1%	-1
	Show Cause	SC	66	▼	-12.0%	-9
	Civil Violation	CV	59	<b>A</b>	+13.5%	+7
	Total		1,190	▼	-1.7%	-20
Traffic	Infraction	I	3,254	<b>A</b>	+2.0%	+63
Hanne	Misdemeanor	M	753	<b>A</b>	+4.3%	+31
	Capias	CA	10	$\leftrightarrow$		-
	Show Cause	SC	9	<b>A</b>	+50.0%	+3
	Felony	F	8	▼	-46.7%	-7
	Civil Violation	CV	2	<b>A</b>	+100.0%	+1
	Total		4,036	<b>A</b>	2.3%	+91
Civil	Warrant in Debt	WD	1,101	<b>A</b>	+59.1%	+409
Civii	Garnishment	GA	423	<b>A</b>	+6.5%	+26
	Impoundment	IM	178	<b>A</b>	+5.3%	+9
	Unlawful Detainer	UD	131	▼	-23.8%	-41
	Other	OT	101	<b>A</b>	+23.2%	+19
	Admin License	AL	61	▼	-4.7%	-3
	Preliminary Protective Order	PP	38	<b>A</b>	+22.6%	+ 7
	Protective Order	PO	18	<b>A</b>	+12.5%	+2
	Show Cause	SC	17	<b>A</b>	+54.5%	+6
	Detinue	DT	14	<b>A</b>	+40.0%	+4
	Motion for Judgment	MJ	14	<b>A</b>	+55.6%	+5
	Abstract	AJ	9	▼	-47.1%	-8
	Interrogatory	IN	9	<b>A</b>	+12.5%	+1
	Counter Claim	CC	3	▼	-25.0%	-1
	Tenants Assertion	TA	2	▼	-33.3%	-1
	Capias	CA	1	<b>A</b>	-	+1
	Restricted Operators License	RL	1	<b>A</b>	-	+1
	Overweight	OC	0	▼	-100.0%	-1
	Total		2,121	<b>A</b>	25.8%	+435
Civil	Temporary Detention Order	TD	77	<b>A</b>	+37.5%	+21
Commitments	Emergency Custody Order	EC	15	$\leftrightarrow$		
	Total		92	<b>A</b>	29.6%	+21
	GRAND TOTAL		7,439	<b>A</b>	7.6%	+527

Category	Summary	Change	% Change	<b>Absolute Change</b>
Felony	263	▼	-30.1%	-113
Garnishment	432	<b>A</b>	+6.7%	+27
General Civil	1,148	<b>A</b>	+57.0%	+417
Infraction/Civil Violation	3,315	<b>A</b>	+2.2%	+70
Landlord /Tenant	133	▼	-24.0%	-42
Misdemeanor	1,477	<b>A</b>	+8.9%	+121
Other	615	<b>A</b>	+6.6%	+38

<sup>\*</sup> Compared to same time period as previous year

<sup>\*\*</sup> Case Type Categories are defined in the 2017 Virginia Judicial Workload Assessment

January 2024 thru December 2024 Filings (Compared to January 2023 thru D	ecember 2023)		District: 16	FIPS: 109
Protective Orders	56	<b>A</b>	+19.1%	+9

Protective Orders	56	<b>A</b>	+19.1%	+9
GRAND TOTAL	7,439	<b>A</b>	7.6%	+527

Louisa

<sup>\*</sup> Compared to same time period as previous year

<sup>\*\*</sup> Case Type Categories are defined in the 2017 Virginia Judicial Workload Assessment

Madison

January 2024 thru December 2024 Filings (Compared to January 2023 thru December 2023)

District: 16 FIPS: 113

2024 Overall GRAND TOTAL Distribution of Caseload Change\* Percentage (%) of Caseload 2023 4.5% 2024 -100 6% 5.9% Criminal Criminal 270 28.0% ▲ +59 4,564 86% 85.9% 3,920 -3.7% **▼** -151 87.3% Civil Civil 368 8% 1.1% ▲ +4 7.8% 8.1% 2024 ■ **Civil Commitments** 0% -66.7% **T** 2023 -12 **Civil Commitments** 0.4% 0.1% 6 **GRAND TOTAL** 4,564 100% -100 -2.1% **▼ GRAND TOTAL** 100% 100%

## Filings by Division & Code

Division	Case Type Description	Code	Summary	Change	% Change	<b>Absolute Change</b>
Criminal	Misdemeanor	M	146	<b>A</b>	+24.8%	+29
Cililliai	Felony	F	65	<b>A</b>	+51.2%	+22
	Civil Violation	CV	25	<b>A</b>	+177.8%	+16
	Show Cause	SC	21	▼	-4.5%	-1
	Capias	CA	13	▼	-31.6%	-6
	Restricted Operators License	RL	0	▼	-100.0%	-1
	Total		270	<b>A</b>	28.0%	+59
Traffic	Infraction	I	3,288	▼	-7.5%	-268
Hallic	Misdemeanor	M	579	<b>A</b>	+27.0%	+123
	Capias	CA	24	<b>A</b>	+20.0%	+4
	Show Cause	SC	17	▼	-54.1%	-20
	Felony	F	7	<b>A</b>	+600.0%	+6
	Restricted Operators License	RL	4	<b>A</b>	+300.0%	+3
	Civil Violation	CV	1	<b>A</b>	-	+1
	Total		3,920	▼	-3.7%	-151
Civil	Warrant in Debt	WD	212	<b>A</b>	+24.7%	+42
CIVII	Garnishment	GA	69	▼	-14.8%	-12
	Admin License	AL	15	▼	-28.6%	-6
	Unlawful Detainer	UD	14	▼	-41.7%	-10
	Other	OT	12	▼	-42.9%	-6
	Preliminary Protective Order	PP	11	▼	-8.3%	-1
	Protective Order	PO	11	<b>A</b>	+57.1%	+4
	Show Cause	SC	6	<b>A</b>	+50.0%	+2
	Detinue	DT	5	<b>A</b>	+150.0%	+3
	Impoundment	IM	5	▼	-54.5%	-6
	Counter Claim	CC	3	<b>A</b>	-	+3
	Interrogatory	IN	3	▼	-40.0%	-2
	Overweight	OC	2		-	+2
	Abstract	AJ	0	▼	-100.0%	-2
	Capias	CA	0	▼	-100.0%	-3
	Tenants Assertion	TA	0	▼	-100.0%	-1
	Total		368	<b>A</b>	1.1%	+4
Civil	Temporary Detention Order	TD	3	▼	-72.7%	-8
Commitments	Emergency Custody Order	EC	2	▼	-71.4%	-5
-ommunents	Mental Commitment	MC	1	<b>A</b>	-	+1
	Total		6	▼	-66.7%	-12
	GRAND TOTAL		4,564	▼	-2.1%	-100

Category	Summary	Change	% Change	Absolute Change
Felony	72	<b>A</b>	+63.6%	+28
Garnishment	72	▼	-16.3%	-14
General Civil	223	<b>A</b>	+26.0%	+46
Infraction/Civil Violation	3,316	<b>A</b>	-7.0%	-249
Landlord /Tenant	14	▼	-44.0%	-11
Misdemeanor	729	<b>A</b>	+26.8%	+154

<sup>\*</sup> Compared to same time period as previous year

<sup>\*\*</sup> Case Type Categories are defined in the 2017 Virginia Judicial Workload Assessment

# CPSS - GCMS CASELOAD STATISTICS OF THE GENERAL DISTRICT COURTS January 2024 thru December 2024 Filings (Compared to January 2023 thru December 2023)

Madison

District: 16 FIPS: 113

Other	116	<b>A</b>	-32.9%	-57
Protective Orders	22	<b>A</b>	+15.8%	+3
GRAND TOTAL	4,564	▼	-2.1%	-100

<sup>\*</sup> Compared to same time period as previous year

<sup>\*\*</sup> Case Type Categories are defined in the 2017 Virginia Judicial Workload Assessment

**Orange** District: 16 FIPS: 137

January 2024 thru December 2024 Filings (Compared to January 2023 thru December 2023)

2024 Overall GRAND TOTAL	Distribution of Caseload	of Caseload Change* Percentage (%) of Caseload						
<b>10,789</b> +1,400	Criminal Traffic	960 7,161	9% 66%	-26.0% ▼ 20.6% ▲	-338 +1,222	Criminal Traffic	2023 13.8% 63.3%	2024 8.9% 66.4%
2024	Civil Civil Commitments	2,590	24% 1%	24.2% ▲ 16.4% ▲	+505	Civil Commitments	22.2% 0.7%	24.0% 0.7%
2023	GRAND TOTAL	10,789	100%	14.9% ▲	+1,400	GRAND TOTAL	100%	100%

## Filings by Division & Code

Fillings by Division						
Division	Case Type Description	Code	Summary	Change	% Change	<b>Absolute Change</b>
Criminal	Misdemeanor	M	504	▼	-37.4%	-301
Cilililiai	Felony	F	271	<b>A</b>	+5.0%	+13
	Show Cause	SC	83		-1.2%	-1
	Capias	CA	66		-15.4%	-12
	Civil Violation	CV	36		-50.7%	-37
	Total		960		-26.0%	-338
Traffic	Infraction	I	5,601	<b>A</b>	+21.7%	+999
Hairic	Misdemeanor	M	1,193	<b>A</b>	+10.6%	+114
	Other	0	332	<b>A</b>	+57.3%	+121
	Felony	F	16	▼	-15.8%	-3
	Show Cause	SC	11	<b>A</b>	+22.2%	+2
	Capias	CA	6	▼	-64.7%	-11
	Civil Violation	CV	2	$\leftrightarrow$		
	Total		7,161	<b>A</b>	20.6%	+1,222
Civil	Warrant in Debt	WD	1,439	<b>A</b>	+49.9%	+479
CIVII	Garnishment	GA	526		+10.5%	+50
	Unlawful Detainer	UD	203		+2.0%	+4
	Other	ОТ	76		-9.5%	-8
	Admin License	AL	73	<b>A</b>	+2.8%	+2
	Detinue	DT	72	<b>A</b>	+22.0%	+13
	Preliminary Protective Order	PP	54		-1.8%	-1
	Impoundment	IM	47		-19.0%	-11
	Protective Order	PO	40		+33.3%	+10
	Show Cause	SC	21	▼	-8.7%	-2
	Interrogatory	IN	14	▼	-41.7%	-10
	Abstract	AJ	9		-50.0%	-9
	Motion for Judgment	MJ	8		-11.1%	-1
	Counter Claim	CC	4		-20.0%	-1
	Capias	CA	1	<b>A</b>	_	+1
	Detinue Seizure	DZ	1		-	+1
	Petition-Restore Arms	PR	1	$\leftrightarrow$		-
	Tenants Assertion	TA	1	$\Leftrightarrow$		_
	Third Party Claim	TH	Ö	<b>V</b>	-100.0%	-1
	Zoning Violation	ZO	0		-100.0%	-11
	Total		2,590		24.2%	+505
Civil	Temporary Detention Order	TD	62		+24.0%	+12
	For a manager Constant of Constant	EC	16		-5.9%	-1
Commitments	Total		78		16.4%	+11
	GRAND TOTAL		10,789	<b>A</b>	14.9%	+1,400
			10/100			

Category	Summary	Change	% Change	Absolute Change
Felony	287	▼	+3.6%	+10
Garnishment	540	▼	+8.0%	+40
General Civil	1,525	<b>A</b>	+46.9%	+487
Infraction/Civil Violation	5,971	<b>A</b>	+22.2%	+1,083

<sup>\*</sup> Compared to same time period as previous year

<sup>\*\*</sup> Case Type Categories are defined in the 2017 Virginia Judicial Workload Assessment

CPSS - GCMS CASELOAD STATISTICS OF THI January 2024 thru December 2024 Filings (Compa			District: 16	Orange FIPS: 137
Landlord /Tenant	204	<b>A</b>	+2.0%	+4
Misdemeanor	1,697	▼	-10.4%	-198
Other	471	<u> </u>	-6.9%	-35

94

10,789

+10.6%

14.9%

Compared	to	same	time	period	as	previous ve	ear

**Protective Orders** 

**GRAND TOTAL** 

**Arlington**District: 17 FIPS: 013

January 2024 thru December 2024 Filings (Compared to January 2023 thru December 2023)

2024 Overall GRAND TOTAL Distribution of Caseload Change\* Percentage (%) of Caseload 2024 20.0% 2023 17.4% -2,782 20% Criminal Criminal 8,063 7.1% ▲ +534 40,384 58% 58.1% 23,465 -12.5% **T** -3,359 62.1% Civil Civil 8,182 20% 0.8% +65 18.8% 20.3% 2024 **Civil Commitments** 2% -3.2% **▼** 2023 674 -22 **Civil Commitments** 1.6% 1.7% **GRAND TOTAL** 40,384 100% -2,782 -6.4% **T GRAND TOTAL** 100% 100%

## Filings by Division & Code

Division	Case Type Description	Code	Summary	Change	% Change	Absolute Change
Criminal	Misdemeanor	M	4,339	<b>A</b>	+4.3%	+177
Criminal	Felony	F	1,967	▼	-5.2%	-107
	Civil Violation	CV	812	<b>A</b>	+99.0%	+404
	Capias	CA	753	<b>A</b>	+4.9%	+35
	Show Cause	SC	192	<b>A</b>	+15.0%	+25
	Total		8,063	<b>A</b>	7.1%	+534
Traffic	Infraction	I	18,528	▼	-14.5%	-3,133
Hallic	Misdemeanor	M	3,787	▼	-8.4%	-347
	Other	0	689	<b>A</b>	+19.8%	+114
	Capias	CA	140	▼	-10.8%	-17
	Felony	F	121	<b>A</b>	+36.0%	+32
	Show Cause	SC	111	<b>A</b>	+13.3%	+13
	Civil Violation	CV	89	▼	-19.1%	-21
	Total	-	23,465	▼	-12.5%	-3,359
Civil	Unlawful Detainer	UD	2,875	▼	-0.6%	-16
CIVII	Warrant in Debt	WD	2,628	<b>A</b>	+30.9%	+620
	Garnishment	GA	1,079	<b>A</b>	+0.4%	+4
	Motion for Judgment	MJ	657	▼	-43.0%	-496
	Admin License	AL	314	<b>A</b>	+4.0%	+12
	Preliminary Protective Order	PP	175	▼	-12.9%	-26
	Protective Order	РО	129	▼	-12.2%	-18
	Other	ОТ	99	▼	-20.2%	-25
	Show Cause	SC	66	<b>A</b>	+1.5%	+1
	Interrogatory	IN	54	<b>A</b>	+28.6%	+12
	Impoundment	IM	33	<u></u>	-10.8%	-4
	Tenants Assertion	TA	23	<b>▼</b>	-11.5%	-3
	Counter Claim	CC	20	<b>A</b>	+81.8%	+9
	Bond Forfeiture	BF	10	_	-23.1%	-3
	Petition-Restore Arms	PR	6	<b>A</b>	+200.0%	+4
	Third Party Claim	TH	5	$\Leftrightarrow$	1 200.070	
	Detinue	DT	4	<b>V</b>	-50.0%	-4
	Capias	CA	2	. ·	-66.7%	-4
	Overweight	OC	1	$\leftrightarrow$	00.770	
	Petition to Require Blood Test	BT	1	<b>A</b>	_	+1
	Restricted Operators License	RL	1	<b>-</b>	_	+1
	Total	IXE.	8,182		0.8%	+65
Civil	Mental Commitment	MC	403	<b>A</b>	+11.3%	+41
	T D : : 0	TD	92	<u>−</u>	-22.0%	-26
Commitments	Other	ОТ	78	<b>~</b>	-27.1%	-29
	Emergency Custody Order	EC	64	·	-20.0%	-16
	Petition	PT	28	<u> </u>	+47.4%	+9
	Medical Emergency Temporary Detention Order	MT	8	<del>-</del>	-11.1%	-1
	Medical Emergency Custody Order	ME	1	$\Leftrightarrow$	11.170	-
	Total	-	674	▼	-3.2%	-22
	GRAND TOTAL		40,384	▼	-6.4%	-2,782

<sup>\*</sup> Compared to same time period as previous year

<sup>\*\*</sup> Case Type Categories are defined in the 2017 Virginia Judicial Workload Assessment

**Arlington**District: 17 FIPS: 013

January 2024 thru December 2024 Filings (Compared to January 2023 thru December 2023)

Filings by Major Case Category**				
Category	Summary	Change	% Change	Absolute Change
Felony	2,088	<b>A</b>	-3.5%	-75
Garnishment	1,133	<b>A</b>	+1.4%	+16
General Civil	3,317	<b>A</b>	+3.8%	+120
Infraction/Civil Violation	20,119	<b>A</b>	-11.6%	-2,636
Involuntary Civil Commitments	106	<b>A</b>	-15.9%	-20
Landlord /Tenant	2,898	▼	-0.7%	-19
Misdemeanor	8,127	<b>A</b>	-2.0%	-169
Other	2,292	<b>A</b>	+2.0%	+45
Protective Orders	304	▼	-12.6%	-44
GRAND TOTAL	40,384	▼	-6.4%	-2,782


<sup>\*</sup> Compared to same time period as previous year

<sup>\*\*</sup> Case Type Categories are defined in the 2017 Virginia Judicial Workload Assessment

Falls Church

January 2024 thru December 2024 Filings (Compared to January 2023 thru December 2023)

District: 17 FIPS: 610



## Filings by Division & Code

90 27 2111011						
Division	Case Type Description	Code	Summary	Change	% Change	Absolute Change
Criminal	Misdemeanor	M	205	<b>A</b>	+25.8%	+42
Criminal	Capias	CA	51	<b>A</b>	+24.4%	+10
	Felony	F	39	▼	-27.8%	-15
	Show Cause	SC	6	$\Leftrightarrow$		-
	Civil Violation	CV	1	▼	-50.0%	-1
	Total		302	<b>A</b>	13.5%	+36
Traffic	Infraction	I	1,898	▼	-3.5%	-69
Haine	Misdemeanor	M	288	<b>A</b>	+37.1%	+78
	Other	0	62	▼	-8.8%	-6
	Show Cause	SC	7	<b>A</b>	+16.7%	+1
	Capias	CA	6	<b>A</b>	+20.0%	+1
	Civil Violation	CV	6	<b>A</b>	+20.0%	+1
	Felony	F	4	<b>A</b>	+33.3%	+1
	Total		2,271	<b>A</b>	0.3%	+7
Civil	Unlawful Detainer	UD	107	▼	-4.5%	-5
Civii	Warrant in Debt	WD	88	<b>A</b>	+8.6%	+7
	Garnishment	GA	47	▼	-23.0%	-14
	Admin License	AL	23	$\leftrightarrow$		-
	Preliminary Protective Order	PP	4	<b>A</b>	+33.3%	+1
	Show Cause	SC	3	<b>A</b>	-	+3
	Impoundment	IM	2	<b>A</b>	+100.0%	+1
	Other	OT	2	▼	-50.0%	-2
	Tenants Assertion	TA	2	<b>A</b>	+100.0%	+1
	Counter Claim	CC	1	<b>A</b>	-	+1
	Interrogatory-Not	IC	1	<b>A</b>	-	+1
	Protective Order	PO	1	▼	-80.0%	-4
	Bond Forfeiture	BF	0	▼	-100.0%	-2
	Interrogatory	IN	0	▼	-100.0%	-2
	Petition-Restore Arms	PR	0	▼	-100.0%	-1
	Total		281	▼	-5.1%	-15

Category	Summary	Change	% Change	Absolute Change
Felony	43	<b>A</b>	-24.6%	-14
Garnishment	47	▼	-25.4%	-16
General Civil	88	▼	+7.3%	+6
Infraction/Civil Violation	1,967	▼	-3.7%	-75
Landlord /Tenant	109	<b>A</b>	-3.5%	-4
Misdemeanor	493	<b>A</b>	+32.2%	+120
Other	102	<b>A</b>	+15.9%	+14
Protective Orders	5	▼	-37.5%	-3
GRAND TOTAL	2,854	<b>A</b>	1.0%	+28

<sup>\*</sup> Compared to same time period as previous year

<sup>\*\*</sup> Case Type Categories are defined in the 2017 Virginia Judicial Workload Assessment

Alexandria

January 2024 thru December 2024 Filings (Compared to January 2023 thru December 2023)

District: 18 FIPS: 510

(%) of Caseload

2023 2024
17.204



## Filings by Division & Code

Division	Case Type Description	Code	Summary	Change	% Change	<b>Absolute Change</b>
Criminal	Misdemeanor	M	2,552	▼	-2.6%	-68
Criminal	Felony	F	990	▼	-6.0%	-63
	Capias	CA	272	<b>A</b>	+11.0%	+27
	Show Cause	SC	140	▼	-11.4%	-18
	Civil Violation	CV	67	▼	-59.4%	-98
	Total		4,021	▼	-5.2%	-220
Traffic	Infraction	I	7,185	<b>A</b>	+16.3%	+1,006
Trairie	Misdemeanor	M	1,556	▼	-3.7%	-60
	Other	0	770	▼	-34.3%	-402
	Felony	F	59	▼	-11.9%	-8
	Show Cause	SC	50	▼	-28.6%	-20
	Civil Violation	CV	40	<b>A</b>	+11.1%	+4
	Capias	CA	19	<b>A</b>	+35.7%	+5
	Total		9,679	<b>A</b>	5.7%	+525
Civil	Unlawful Detainer	UD	4,011	▼	-6.4%	-275
CIVII	Warrant in Debt	WD	2,721	<b>A</b>	+24.9%	+542
	Garnishment	GA	1,209	$\leftrightarrow$		
	Other	ОТ	291	<b>A</b>	+19.3%	+47
	Protective Order	PO	233	<b>A</b>	+12.6%	+26
	Preliminary Protective Order	PP	178	▼	-3.8%	-7
	Bond Forfeiture	BF	100	▼	-10.7%	-12
	Interrogatory	IN	40	▼	-20.0%	-10
	Admin License	AL	32	<b>A</b>	+33.3%	+8
	Tenants Assertion	TA	21	▼	-27.6%	-8
	Abstract	AJ	19	▼	-44.1%	-15
	Counter Claim	CC	17	<b>A</b>	+6.3%	+1
	Motion for Judgment	MJ	17	<b>A</b>	+13.3%	+2
	Detinue	DT	7	<b>A</b>	+40.0%	+2
	Overweight	OC	3	<b>A</b>	_	+3
	Petition-Restore Arms	PR	2	<b>A</b>	-	+2
	Cross Claim	CR	1	<b>A</b>	-	+1
	Restricted Operators License	RL	0	▼	-100.0%	-1
	Total		8,902	<b>A</b>	3.6%	+306
Civil	Temporary Detention Order	TD	354	<b>A</b>	+1.1%	+4
Commitments	Mental Commitment	MC	278	<b>A</b>	+8.6%	+22
Communents	Emergency Custody Order	EC	133	<b>A</b>	+12.7%	+15
	Petition	PT	34	<b>A</b>	+78.9%	+15
	Other	ОТ	28	<b>A</b>	+366.7%	+22
	Total		827	<b>A</b>	10.4%	+78
	GRAND TOTAL		23,429	<b>A</b>	3.0%	+689
			-			

Category	Summary	Change	% Change	Absolute Change
Felony	1,049	▼	-6.3%	-71
Garnishment	1,249	▼	-0.8%	-10
General Civil	2,759	<b>A</b>	+24.6%	+545

<sup>\*</sup> Compared to same time period as previous year

<sup>\*\*</sup> Case Type Categories are defined in the 2017 Virginia Judicial Workload Assessment

# CPSS - GCMS CASELOAD STATISTICS OF THE GENERAL DISTRICT COURTS January 2024 thru December 2024 Filings (Compared to January 2023 thru December 2023)

Ale	xandria
District: 18	FIPS: 510

GRAND TOTAL	23 429	<b>A</b>	3.0%	+689
Protective Orders	411	<b>A</b>	+4.8%	+19
Other	1,694	<b>A</b>	+4.2%	+68
Misdemeanor	4,108	▼	-3.0%	-129
Landlord /Tenant	4,032	▼	-6.6%	-283
Involuntary Civil Commitments	62	<b>A</b>	+148.0%	+37
Infraction/Civil Violation	8,065	<b>A</b>	+6.8%	+513

<sup>\*</sup> Compared to same time period as previous year

<sup>\*\*</sup> Case Type Categories are defined in the 2017 Virginia Judicial Workload Assessment

January 2024 thru December 2024 Filings (Compared to January 2023 thru December 2023)

**Fairfax**District: 19 FIPS: 059

2024 Overall GRAND TOTAL Distribution of Caseload Change\* Percentage (%) of Caseload 2023 12.7% 2024 +26,604 236,605 12.8% 13% 13.8% ▲ Criminal 30,301 +3,663 Criminal 70% 70.2% 166,198 11.2% ▲ +16,773 71.2% Civil Civil 35,651 15% 18.4% ▲ +5,532 14.3% 15.1% **Civil Commitments** 2% 4,455 16.7% ▲ +636 **Civil Commitments** 1.8% 1.9% 2023 **GRAND TOTAL** 100% 236,605 12.7% ▲ +26,604 **GRAND TOTAL** 100% 100%

#### Filings by Division & Code

Felony	Felony	Division	Case Type Description	Code	Summary	Change	% Change	Absolute Change
Capias	Pelony	Criminal	Misdemeanor	M	16,154	<b>A</b>	+15.6%	+2,179
Show Cause   SC   741	Show Cause   SC   741	Cililina	Felony	F	10,327	<b>A</b>		+400
Civil Violation	Civil Wiolation		Capias	CA		<b>A</b>		+892
Motion	Motion		Show Cause	SC	741	<b>A</b>	+15.1%	+97
Traffic	Traffic		Civil Violation	CV	362	<b>A</b>	+38.2%	+100
Infraction	Traffic         Infraction         I         145,395         A         +13,0%         +16, Misdemeanor         M         18,283         A         +13,0%         +16, Misdemeanor         M         18,283         A         +10,5%         -10,4% <td></td> <td>Motion</td> <td>МО</td> <td>9</td> <td>▼</td> <td>-35.7%</td> <td>-5</td>		Motion	МО	9	▼	-35.7%	-5
Misdemeanor	Misdemeanor		Total		30,301	<b>A</b>	13.8%	+3,663
Misberheland   Misb	Misberheam   Mis	Traffic	Infraction	I	145,395	<b>A</b>		+16,776
Show Cause   SC   577	Show Cause   SC   577	Hairie	Misdemeanor	M	18,283	<b>A</b>		+96
Felony	Felony			CA	840	▼		-98
Civil Violation	Civil Violation		Show Cause	SC	577	<b>A</b>		+1
Motion   Restricted Operators License   RL   21	Motion   Restricted Operators License   RL   21		Felony	F	516	<b>A</b>	+22.9%	+96
Restricted Operators License	Restricted Operators License		Civil Violation	CV	352	▼	-6.4%	-24
Restricted Operators License	Restricted Operators License		Motion	MO	210	▼	-27.3%	-79
Total   166,198	Total   166,198		Restricted Operators License	RL		<b>A</b>	+40.0%	+6
Civil         Warrant in Debt Unlawful Detainer         WD         16,553         ▲         +41.3%         +4,83 Unlawful Detainer           Unlawful Detainer         UD         8,058         Å         +1.8%         +14           Garnishment         GA         6,148         Å         +8.7%         +44           Admin License         AL         1,441         Å         +2.3%         +3           Other         OT         532         Å         +20.1%         +8           Preliminary Protective Order         PP         523         Y         -1.5%        5           Protective Order         PO         442         Å         +18.2%         +6           Show Cause         SC         371         Å         +10.7%         +3           Interrogatory         IN         331         Å         +17.4%         +4           A borderiutre         BF         207         Y         -24.5%         -6           Motion for Judgment         MJ         159         Å         +12.8%         +1           Impoundment         IM         149         Y         -22.4%         -4           Abstract         AJ         113         Y         -35	Civil   Warrant in Debt   WD   16,553		Other	0		▼	-20.0%	-1
Unlawful Detainer	Unlawful Detainer		Total		166,198	<b>A</b>	11.2%	+16,773
Unlawful Detainer	Unlawful Detainer	Civil	Warrant in Debt	WD	16,553	<b>A</b>	+41.3%	+4,836
Garnishment   GA   6,148   A   +8.7%   +45     Admin License   AL   1,441   A   +2.3%   +35     Other   OT   532   A   +20.1%   +8     Preliminary Protective Order   PP   523   ▼   -1.5%   -1.5%   -1.5%     Protective Order   PO   442   A   +18.2%   +6     Show Cause   SC   371   A   +10.7%   +3     Interrogatory   IN   331   A   +17.4%   +4     Zoning Violation   ZO   217   A   +21.2%   +3     Bond Forfeiture   BF   207   ▼   -24.5%   -6     Motion for Judgment   MJ   159   A   +12.8%   +1     Impoundment   IM   149   ▼   -22.4%   4     Abstract   AJ   113   ▼   -35.8%   -6     Counter Claim   CC   109   ▼   -13.5%   -1     Overweight   OC   106   ▼   -40.4%   -7     Detinue   DT   76   A   +15.2%   +1     Tenants Assertion   TA   73   ▼   -8.8%   -1     Capias   CA   24   ▼   -17.2%   -1     Petition-Restore Arms   PR   12   A   +100.0%   +     Third Party Claim   TH   3   ▼   -50.0%   -1     Third Party Claim   TH   3   ▼   -50.0%   -1     Temporary Detention Order   TD   1,971   A   +10.7%   +19     Mental Commitment   MC   1,957   A   +23.0%   +36     Civil   Temporary Detention Order   EC   309   ▼   -6.4%   -2     Other   Medical Emergency Temporary Detention Order   MT   47   A   +9.3%   +1     Petition   Total   Total   4,455   A   16.7%   +63      Total   4,455   A   16.7%   +63     Total   4	Garnishment   GA   6,148   A   +8.7%   + Admin License   AL   1,441   A   +2.3%	CIVII	Unlawful Detainer	UD	8,058	<b>A</b>	+1.8%	+142
Admin License Other Othe	Admin License Other Oth		Garnishment	GA		<b>A</b>	+8.7%	+494
Other Preliminary Protective Order         OT PP         532 Preliminary Protective Order         + 80 PP           Protective Order         PP         523 PP         -1.5%         -1.5%           Protective Order         PO         442 A +18.2%         +6           Show Cause         SC         371 A +10.7%         +3           Interrogatory         IN         331 A +17.4%         +4           Zoning Violation         ZO         217 A +21.2%         +3           Bond Forfeiture         BF         207 PP -24.5%         -6           Motion for Judgment         MJ         159 A +12.8%         +1           Impoundment         IM         149 PP -22.4%         -4           Abstract         AJ         113 PP -22.4%         -4           Abstract         AJ         113 PP -22.4%         -4           Abstract         AJ         113 PP -22.4%         -4           Counter Claim         CC         109 PP -13.5%         -6           Overweight         OC         106 PP -24.4%         -7           Overweight         OC         106 PP -24.4%         -7           Tenants Assertion         TA         73 PP -8.8%         -1           Copias         CA	Other         OT         532         A         +20.1%           Preliminary Protective Order         PP         523         Y         -1.5%           Protective Order         PO         442         A         +18.2%           Show Cause         SC         371         A         +10.7%           Interrogatory         IN         331         A         +17.4%           Zoning Violation         ZO         217         A         +21.2%           Bond Forfeiture         BF         207         Y         -24.5%           Motion for Judgment         MJ         159         A         +12.8%           Impoundment         IM         149         Y         -22.4%           Abstract         AJ         113         Y         -35.8%           Counter Claim         CC         109         Y         -13.5%           Overweight         OC         106         Y         -40.4%           Detinue         DT         76         A         +15.2%           Tenants Assertion         TA         73         Y         -8.8%           Capias         CA         24         Y         -17.2%           Petition-Restore Ar		Admin License	AL		<b>A</b>	+2.3%	+33
Preliminary Protective Order	Preliminary Protective Order		Other	ОТ		<b>A</b>	+20.1%	+89
Protective Order	Protective Order		Preliminary Protective Order	PP		▼	-1.5%	-8
Show Cause   SC   371	Show Cause   SC   371		Protective Order	PO		<b>A</b>	+18.2%	+68
Interrogatory	Interrogatory		Show Cause	SC		<b>A</b>	+10.7%	+36
Zoning Violation	Zoning Violation   ZO   217		Interrogatory	IN		<b>A</b>	+17.4%	+49
Bond Forfeiture	Bond Forfeiture			ZO		<b>A</b>	+21.2%	+38
Motion for Judgment   Im   159	Motion for Judgment   MJ   159			BF		▼	-24.5%	-67
Impoundment	Impoundment		Motion for Judgment	MJ		<b>A</b>		+18
Abstract	Abstract AJ 113					<b>V</b>		-43
Counter Claim	Counter Claim			AJ		▼		-63
Overweight Detinue         OC Detinue         106 Total         ✓ -40.4%         -70 Total         ✓ -40.4%         -70 Total         ✓ -40.4%         -70 Total         ✓ -40.4%         -70 Total         ✓ -70 To	Overweight Detinue         OC Detinue         106 DT T6 A +15.2%           Detinue Tenants Assertion         TA 73 Tenants Assertion         TA 73 Tenants Assertion           Capias Capias Capias Petition-Restore Arms PR Detition-Restore Arms Cross Claim Cross Claim Cross Claim Th Th The Cross Claim The Cross Claim The Cross Claim The Total The Cross Claim Total Temporary Detention Order The Cross Claim Total Temporary Detention Order The Cross Claim Total Temporary Detention Order The Cross Claim The Cross C					▼		-17
Detinue	Detinue					<b>V</b>		-72
Tenants Assertion  Capias  Capias  Capias  CA  24  V  -17.2%  Petition-Restore Arms  PR  12  A  +100.0%  +  Cross Claim  Third Party Claim  TH  3  V  -33.3%  -  Total  T	Tenants Assertion Capias Capias Capias Petition-Restore Arms PR 12 A +100.0% Cross Claim Cross Claim Third Party Claim Third Party Claim Total  Temporary Detention Order Mental Commitment Emergency Custody Order Other Other Medical Emergency Temporary Detention Order MT Petition  Total  TA 73 V -8.8%  -17.2%  -17.2%  -18.4  +100.0%  -33.3%  Third Party Claim Th 3 V -50.0%  -50.0							+10
Capias         CA         24         ▼         -17.2%        17.2%           Petition-Restore Arms         PR         12         ▲         +100.0%         +           Cross Claim         CR         4         ▼         -33.3%         -           Third Party Claim         TH         3         ▼         -50.0%         -           Total         35,651         ▲         18.4%         +5,53           Civil         Temporary Detention Order         TD         1,971         ▲         +10.7%         +19           Mental Commitment         MC         1,957         ▲         +23.0%         +36           Emergency Custody Order         EC         309         ▼         -6.4%         -2           Other         OT         153         ▲         +109.6%         +8           Medical Emergency Temporary Detention Order         MT         47         ▲         +9.3%         +           Petition         PT         18         ▲         +800.0%         +1           Total         4,455         ▲         16.7%         +63	Capias       CA       24       ▼ -17.2%         Petition-Restore Arms       PR       12       ▲ +100.0%         Cross Claim       CR       4       ▼ -33.3%         Third Party Claim       TH       3       ▼ -50.0%         Total       35,651       ▲ 18.4%       +5,         Civil Commitment       MC       1,971       ▲ +10.7%       +         Mental Commitment       MC       1,957       ▲ +23.0%       +         Emergency Custody Order       EC       309       ▼ -6.4%       -         Other       OT       153       ▲ +109.6%       -         Medical Emergency Temporary Detention Order Petition       MT       47       ▲ +800.0%       -         Total       4,455       ▲ 16.7%       +							-7
Petition-Restore Arms	Petition-Restore Arms					<b>▼</b>		-5
Cross Claim         CR         4         ▼         -33.3%         -350.0%           Third Party Claim         TH         3         ▼         -50.0%         -50.0%           Total         35,651         ▲         18.4%         +5,53           Civil           Commitments         MC         1,971         ▲         +10.7%         +19           Mental Commitment         MC         1,957         ▲         +23.0%         +36           Emergency Custody Order         EC         309         ▼         -6.4%         -2           Other         OT         153         ▲         +109.6%         +8           Medical Emergency Temporary Detention Order         MT         47         ▲         +9.3%         +           Petition         PT         18         ▲         +800.0%         +1           Total         4,455         ▲         16.7%         +63	Cross Claim         CR         4         ▼         -33.3%           Third Party Claim         TH         3         ▼         -50.0%           Total         35,651         ▲         18.4%         +5,4           Civil           Temporary Detention Order         TD         1,971         ▲         +10.7%         +           Mental Commitment Emergency Custody Order         MC         1,957         ▲         +23.0%         +           Coher         OT         153         ▲         +109.6%           Medical Emergency Temporary Detention Order Petition         MT         47         A         +9.3%           Petition         PT         18         A         +800.0%           Total         4,455         A         16.7%         +							+6
Third Party Claim	Third Party Claim							-2
Civil Commitments         Temporary Detention Order         TD         1,971         ▲         +10.7%         +19           Mental Commitment Emergency Custody Order Other         MC         1,957         ▲         +23.0%         +36           Other Other Medical Emergency Temporary Detention Order Petition         MT         47         ▲         +9.3%         +           Petition         PT         18         ▲         +800.0%         +1           Total         4,455         ▲         16.7%         +63	Civil Commitments         Temporary Detention Order         TD         1,971         ▲         +10.7%         + 23.0%<					<b>▼</b>		-3
Civil Commitments         Temporary Detention Order         TD         1,971         ▲         +10.7%         +19           Mental Commitment Emergency Custody Order Other Other Petition         MC         1,957         ▲         +23.0%         +36           Other Medical Emergency Temporary Detention Order Petition         MT         47         ▲         +9.3%         +           Petition         PT         18         ▲         +800.0%         +1           Total         4,455         ▲         16.7%         +63	Civil Commitments         Temporary Detention Order         TD         1,971         ▲         +10.7%         + 23.0%<					<u> </u>		+5,532
Mental Commitments         MC         1,957         ▲         +23.0%         +36           Emergency Custody Order         EC         309         ▼         -6.4%         -2           Other         OT         153         ▲         +109.6%         +8           Medical Emergency Temporary Detention Order Petition         MT         47         ▲         +9.3%         +           Petition         PT         18         ▲         +800.0%         +1           Total         4,455         ▲         16.7%         +63	Mental Commitments         MC         1,957         ▲         +23.0%         +           Emergency Custody Order         EC         309         ▼         -6.4%           Other         OT         153         ▲         +109.6%           Medical Emergency Temporary Detention Order Petition         MT         47         ▲         +9.3%           Petition         PT         18         ▲         +800.0%           Total         4,455         ▲         16.7%         +6	Civil		TD		<b>A</b>		+191
Emergency Custody Order EC 309 ▼ -6.4% -2 Other OT 153 ▲ +109.6% +8 Medical Emergency Temporary Detention Order MT 47 ▲ +9.3% + Petition PT 18 ▲ +800.0% +1  Total 4,455 ▲ 16.7% +63	Emergency Custody Order		14 1 1 6 11 11			_		+366
Other         OT         153         ▲         +109.6%         +8           Medical Emergency Temporary Detention Order         MT         47         ▲         +9.3%         +           Petition         PT         18         ▲         +800.0%         +1           Total         4,455         ▲         16.7%         +63	Other         OT         153         ▲ +109.6%           Medical Emergency Temporary Detention Order         MT         47         ▲ +9.3%           Petition         PT         18         ▲ +800.0%           Total         4,455         ▲ 16.7%         +	Commitments				<b>-</b>		-21
Medical Emergency Temporary Detention Order         MT Petition         47 PT         47 PT         4800.0%         +1 PT           Total         4,455         ▲ 16.7%         +63	Medical Emergency Temporary Detention Order         MT Petition         47 PT         47 PT         48 PT         4800.0%           Total         4,455         ▲ 16.7%         + 16.7% <t< td=""><td></td><td></td><td></td><td></td><td>, A</td><td></td><td>+80</td></t<>					, A		+80
Petition         PT         18         ▲         +800.0%         +1           Total         4,455         ▲         16.7%         +63	Petition         PT         18         ▲         +800.0%           Total         4,455         ▲         16.7%         +							+4
Total 4,455 ▲ 16.7% +63	Total <b>4,455 ▲</b> 16.7% +		3 , , ,			_		+16
								+636
	<b>GRAND IOIAL</b> 236,605 ▲ 12.7% +26,6				,			

<sup>\*</sup> Compared to same time period as previous year

<sup>\*\*</sup> Case Type Categories are defined in the 2017 Virginia Judicial Workload Assessment

January 2024 thru December 2024 Filings (Compared to January 2023 thru December 2023)

**Fairfax**District: 19 FIPS: 059

Filings by Major Case Category**				
Category	Summary	Change	% Change	<b>Absolute Change</b>
Felony	10,843	<b>A</b>	+4.8%	+496
Garnishment	6,479	<b>A</b>	+9.1%	+543
General Civil	16,839	<b>A</b>	+40.6%	+4,864
Infraction/Civil Violation	146,219	▼	+13.0%	+16,779
Involuntary Civil Commitments	171	<b>A</b>	+128.0%	+96
Landlord /Tenant	8,131	▼	+1.7%	+135
Misdemeanor	34,675	<b>A</b>	+7.2%	+2,319
Other	12,283	▼	+12.0%	+1,312
Protective Orders	965	<b>A</b>	+6.6%	+60
GRAND TOTAL	236,605	<b>A</b>	12.7%	+26,604

<sup>\*</sup> Compared to same time period as previous year

**Fairfax City**District: 19 FIPS: 600

January 2024 thru December 2024 Filings (Compared to January 2023 thru December 2023)

2024 Overall GRAND TOTAL	Distribution of Caselo	Distribution of Caseload		Change*		Percentage (%) of Case	Percentage (%) of Caseload	
<b>5,279</b> +122	Criminal Traffic	798 4.421	15% 84%	43.5% <b>▲</b> -3.0% <b>▼</b>	+242 -139	Criminal Traffic	2023 10.8% 88.4%	2024 15.1% 83.7%
2024	Civil	60	1%	46.3% ▲	+19	Civil	0.8%	1.1%
2023	GRAND TOTAL	5,279	100%	2.4% ▲	+122	GRAND TOTAL	100%	100%

## Filings by Division & Code

Division	Case Type Description	Code	Summary	Change	% Change	Absolute Change
Criminal	Misdemeanor	M	691	<b>A</b>	+40.2%	+198
Criminai	Capias	CA	87	<b>A</b>	+77.6%	+38
	Show Cause	SC	18	<b>A</b>	+100.0%	+9
	Civil Violation	CV	2	▼	-50.0%	-2
	Felony	F	0	▼	-100.0%	-1
	Total		798	<b>A</b>	43.5%	+242
Traffic	Infraction	I	3,792	▼	-3.5%	-138
Haine	Misdemeanor	M	509	<b>A</b>	+8.5%	+40
	Civil Violation	CV	71	▼	-37.7%	-43
	Capias	CA	32	<b>A</b>	+45.5%	+10
	Show Cause	SC	17	▼	-32.0%	-8
	Total		4,421	▼	-3.0%	-139
Civil	Admin License	AL	46	<b>A</b>	+31.4%	+11
CIVII	Zoning Violation	ZO	6	<b>A</b>	+20.0%	+1
	Impoundment	IM	4	<b>A</b>	+300.0%	+3
	Bond Forfeiture	BF	2	<b>A</b>	-	+2
	Protective Order	PO	2	<b>A</b>	-	+2
	Total		60	<b>A</b>	46.3%	+19
	GRAND TOTAL		5,279	<b>A</b>	2.4%	+122

Category	Summary	Change	% Change	<b>Absolute Change</b>
Felony	0	▼	-100.0%	-1
Infraction/Civil Violation	3,865	▼	-4.5%	-183
Misdemeanor	1,206	<b>A</b>	+24.7%	+239
Other	206	<b>A</b>	+46.1%	+65
Protective Orders	2	<b>A</b>	-	+2
GRAND TOTAL	5,279	<b>A</b>	2.4%	+122

<sup>\*</sup> Compared to same time period as previous year

<sup>\*\*</sup> Case Type Categories are defined in the 2017 Virginia Judicial Workload Assessment

**Fauquier** District: 20 FIPS: 061

January 2024 thru December 2024 Filings (Compared to January 2023 thru December 2023)

2024 Overall GRAND TOTAL	Distribution of Caseloa	d		Change*		Percentage (%) of Caselo	oad	
<b>24,045</b> +698	Criminal Traffic	2,054	9% 80%	3.6% <b>▲</b> 0.6% <b>▲</b>	+72 +123	Criminal Traffic	2023 8.5%	2024 8.5% 79.6%
2024	Civil Commitments	19,133 2,766 92	12%	22.6% ▲ -6.1% ▼	+509	Civil Civil Commitments	81.4% 9.7% 0.4%	79.6% 11.5% <u>0.4%</u>
2023	GRAND TOTAL	24,045	100%	3.0% ▲	+698	GRAND TOTAL	100%	100%

## Filings by Division & Code

Division	Case Type Description	Code	Summary	Change	% Change	Absolute Change
Criminal	Misdemeanor	M	1,129	<b>A</b>	+0.8%	+9
Criminai	Felony	F	395	▼	-12.2%	-55
	Civil Violation	CV	202	<b>A</b>	+35.6%	+53
	Show Cause	SC	175	<b>A</b>	+41.1%	+51
	Capias	CA	145	<b>A</b>	+4.3%	+6
	Restricted Operators License	RL	8	<b>A</b>	-	+8
	Total		2,054	<b>A</b>	3.6%	+72
Traffic	Infraction	I	16,511	<b>A</b>	+0.8%	+124
Harric	Misdemeanor	M	2,454	▼	-3.1%	-79
	Civil Violation	CV	79	<b>A</b>	+1,028.6%	+72
	Felony	F	39	<b>A</b>	+8.3%	+3
	Capias	CA	30	$\leftrightarrow$		-
	Show Cause	SC	19	<b>A</b>	+26.7%	+4
	Other	0	1	$\leftrightarrow$		-
	Restricted Operators License	RL	0		-100.0%	-1
	Total		19,133		0.6%	+123
Civil	Warrant in Debt	WD	1,362	<b>A</b>	+49.5%	+451
Civii	Garnishment	GA	585	<b>A</b>	+7.7%	+42
	Unlawful Detainer	UD	227	<b>A</b>	+12.4%	+25
	Admin License	AL	191	<b>A</b>	+12.4%	+21
	Other	ОТ	68	▼	-32.0%	-32
	Preliminary Protective Order	PP	60	▼	-25.9%	-21
	Protective Order	PO	57	▼	-12.3%	-8
	Show Cause	SC	54	<b>A</b>	+68.8%	+22
	Interrogatory	IN	50	<b>A</b>	+72.4%	+21
	Abstract	AJ	29	<b>A</b>	+7.4%	+2
	Impoundment	IM	26	▼	-35.0%	-14
	Detinue	DT	13	▼	-7.1%	-1
	Zoning Violation	ZO	12	<b>A</b>	+9.1%	+1
	Overweight	OC	9	$\leftrightarrow$		-
	Counter Claim	CC	7	<b>A</b>	+75.0%	+3
	Motion for Judgment	MJ	6		+50.0%	+2
	Tenants Assertion	TA	5	<b>▼</b>	-37.5%	-3
	Capias	CA	4	<b>A</b>	+300.0%	+3
	Bond Forfeiture	BF	1	↔	400.00	-
	Petition-Restore Arms	PR	0		-100.0%	-3
	Restricted Operators License	RL	0	•	-100.0%	-2
	Total		2,766	<b>A</b>	22.6%	+509
Civil	Temporary Detention Order	TD	64	▼	-4.5%	-3
Commitments	Emergency Custody Order	EC	28		-9.7%	-3
	Total		92	▼	-6.1%	-6
	GRAND TOTAL		24,045	<b>A</b>	3.0%	+698

<sup>\*</sup> Compared to same time period as previous year

<sup>\*\*</sup> Case Type Categories are defined in the 2017 Virginia Judicial Workload Assessment

January 2024 thru December 2024 Filings (Compared to January 2023 thru December 2023)

**Fauquier** District: 20 FIPS: 061

Filings by Major Case Category**				
Category	Summary	Change	% Change	Absolute Change
Felony	434	▼	-10.7%	-52
Garnishment	635	<b>A</b>	+11.0%	+63
General Civil	1,395	▼	+46.1%	+440
Infraction/Civil Violation	16,802	<b>A</b>	+1.5%	+249
Landlord /Tenant	232	▼	+10.5%	+22
Misdemeanor	3,603	<b>A</b>	-1.7%	-64
Other	827	<b>A</b>	+9.1%	+69
Protective Orders	117	▼	-19.9%	-29
GRAND TOTAL	24,045	<b>A</b>	3.0%	+698

<sup>\*</sup> Compared to same time period as previous year

<sup>\*\*</sup> Case Type Categories are defined in the 2017 Virginia Judicial Workload Assessment

Loudoun

FIPS: 107

January 2024 thru December 2024 Filings (Compared to January 2023 thru December 2023)

District: 20

2024 Overall GRAND TOTAL Distribution of Caseload Change\* Percentage (%) of Caseload 2024 2023 10.1% -268 11% Criminal 12.0% 🔺 Criminal 11.4% 6,973 +747 61,110 61% 1.0% ▲ 60.6% 37,063 +363 59.8% Civil Civil 16,212 27% -7.5% **▼** -1,31928.6% 26.5% 2024 **Civil Commitments** 1% -6.4% **T** 2023 -59 **Civil Commitments** 1.5% 1.4% 862 **GRAND TOTAL** 61,110 100% -268 -0.4% **T GRAND TOTAL** 100% 100%

#### Filings by Division & Code

Division	Case Type Description	Code	Summary	Change	% Change	Absolute Change
Criminal	Misdemeanor	M	3,851	<b>A</b>	+14.7%	+493
Criminal	Felony	F	1,863	<b>A</b>	+10.0%	+169
	Capias	CA	558	<b>A</b>	+9.4%	+48
	Show Cause	SC	369	<b>A</b>	+13.2%	+43
	Civil Violation	CV	332	▼	-1.8%	-6
	Total		6,973	<b>A</b>	12.0%	+747
Traffic	Infraction	I	32,137	<b>A</b>	+0.2%	+56
Harrie	Misdemeanor	M	4,671	<b>A</b>	+5.9%	+262
	Capias	CA	134	<b>A</b>	+41.1%	+39
	Felony	F	69	▼	-10.4%	-8
	Show Cause	SC	37	<b>A</b>	+15.6%	+5
	Civil Violation	CV	10	<b>A</b>	-	+10
	Restricted Operators License	RL	3	▼	-50.0%	-3
	Other	0	2	<u> </u>		+2
	Total		37,063		1.0%	+363
Civil	Warrant in Debt	WD	10,052	<b>A</b>	+1.5%	+144
CIVII	Garnishment	GA	2,808	▼	-38.0%	-1,719
	Unlawful Detainer	UD	1,561	<b>A</b>	+5.3%	+78
	Admin License	AL	453	<b>A</b>	+26.5%	+95
	Interrogatory	IN	292	<b>A</b>	+10.2%	+27
	Show Cause	SC	281	<b>A</b>	+12.9%	+32
	Preliminary Protective Order	PP	215	<b>A</b>	+8.0%	+16
	Protective Order	PO	187	▼	-0.5%	-1
	Other	ОТ	133	<b>A</b>	-2.9%	-4
	Impoundment	IM	56	<b>A</b>	+40.0%	+16
	Abstract	AJ	38	<b>V</b>	-30.9%	-17
	Capias	CA	27	<b>A</b>	+28.6%	+6
	Counter Claim	CC	25	<b>A</b>	+8.7%	+2
	Bond Forfeiture	BF	24	$\leftrightarrow$	60.004	-
	Tenants Assertion	TA	22	<b>A</b>	+69.2%	+9
	Detinue	DT	14	↔	400.00/	-
	Motion for Judgment	MJ	10		+100.0%	+5
	Overweight	OC	7	▼	-22.2%	-2
	Mechanic's Lien	ML	3	↔	200.00/	-
	Petition-Restore Arms	PR	3	<u> </u>	+200.0%	+2
	Cross Claim	CR	1	<b>↔</b>	100.00/	-
	Interrogatory-Not	IC	0		-100.0%	-1
	Restricted Operators License	RL	0	<u> </u>	-100.0%	-1
	Third Party Claim	TH	10.040	<u>▼</u>	-100.0%	<u>-6</u>
	Total		16,212	·	-7.5%	-1,319
Civil	Temporary Detention Order	TD	387	<b>▼</b>	-3.3%	-13
Commitments	Mental Commitment	MC	356	_	+1.4%	+5
	Emergency Custody Order	EC	93		-32.1%	-44
	Other	OT	18	<b>V</b>	-28.0%	-7
	Medical Emergency Temporary Detention Order	MT	5	↔	, 50,007	4
	Petition Medical Emergency Custody Order	PT	3	<u> </u>	+50.0%	+1
	Medical Emergency Custody Order  Total	ME	0 <b>862</b>	<u> </u>	-100.0% - <b>6.4%</b>	-1 - <b>59</b>
					-	
	GRAND TOTAL		61,110	▼	-0.4%	-268

 $<sup>\</sup>ensuremath{^{*}}$  Compared to same time period as previous year

<sup>\*\*</sup> Case Type Categories are defined in the 2017 Virginia Judicial Workload Assessment

Loudoun
District: 20 FIPS: 107

January 2024 thru December 2024 Filings (Compared to January 2023 thru December 2023)

Category	Summary	Change	% Change	Absolute Change
Felony	1,932	▼	+9.1%	+161
Garnishment	3,100	▼	-35.3%	-1,692
General Civil	10,118	<b>A</b>	+1.6%	+159
Infraction/Civil Violation	32,488	<b>A</b>	+0.2%	+60
Involuntary Civil Commitments	21	<b>A</b>	-22.2%	-6
Landlord /Tenant	1,583	<b>A</b>	+5.8%	+87
Misdemeanor	8,525	▼	+9.7%	+751
Other	2,941	▼	+7.2%	+197
Protective Orders	402	<b>A</b>	+3.9%	+15
GRAND TOTAL	61,110	▼	-0.4%	-268

<sup>\*</sup> Compared to same time period as previous year

<sup>\*\*</sup> Case Type Categories are defined in the 2017 Virginia Judicial Workload Assessment

Rappahannock

January 2024 thru December 2024 Filings (Compared to January 2023 thru December 2023)

District: 20 FIPS: 157

2024 Overall GRAND TOTAL	Distribution of Caseload			Change	5*	Percentage (%) of Caseload		
<b>4,721</b> +120	Criminal Traffic	356 4,130	8% 87%	28.1% ▲ 0.6% ▲	+78 +26	Criminal Traffic	2023 6.0% 89.2%	2024 7.5% 87.5%
2024	Civil	231	5%	9.0% ▲	+19	Civil	4.6%	4.9%
2023	<b>Civil Commitments</b>	4	0%	-42.9% <b>▼</b>	-3	<b>Civil Commitments</b>	0.2%	0.1%
	GRAND TOTAL	4,721	100%	2.6% ▲	+120	GRAND TOTAL	100%	100%

# Filings by Division & Code

Division	Case Type Description	Code	Summary	Change	% Change	Absolute Change
Criminal	Misdemeanor	M	207	<b>A</b>	+68.3%	+84
Criminal	Felony	F	96	<b>A</b>	+20.0%	+16
	Capias	CA	26	<b>A</b>	+18.2%	+4
	Show Cause	SC	18	▼	-50.0%	-18
	Civil Violation	CV	9	▼	-47.1%	-8
	Total		356	<b>A</b>	28.1%	+78
Traffic	Infraction	I	3,490	▼	-0.5%	-16
Hallic	Misdemeanor	M	622	<b>A</b>	+8.6%	+49
	Felony	F	9	$\Leftrightarrow$		-
	Capias	CA	5	▼	-44.4%	-4
	Show Cause	SC	3	▼	-25.0%	-1
	Restricted Operators License	RL	1	▼	-50.0%	-1
	Other	0	0	▼	-100.0%	-1
	Total		4,130	<b>A</b>	0.6%	+26
Civil	Warrant in Debt	WD	105	<b>A</b>	+78.0%	+46
Civii	Admin License	AL	45	<b>A</b>	+7.1%	+3
	Garnishment	GA	34	<b>A</b>	+6.3%	+2
	Impoundment	IM	20	▼	-42.9%	-15
	Unlawful Detainer	UD	10	▼	-16.7%	-2
	Preliminary Protective Order	PP	4	▼	-55.6%	-5
	Detinue	DT	3	<b>A</b>	-	+3
	Protective Order	PO	3	▼	-70.0%	-7
	Abstract	AJ	2	<b>A</b>	-	+2
	Interrogatory	IN	2	<b>A</b>	+100.0%	+1
	Other	ОТ	2	▼	-80.0%	-8
	Counter Claim	CC	1_		-50.0%	-1
	Total		231	<b>A</b>	9.0%	+19
Civil	Temporary Detention Order	TD	4	$\Leftrightarrow$		-
Commitments	Emergency Custody Order	EC	0	▼	-100.0%	-2
	Mental Commitment	MC	0	▼	-100.0%	-1
	Total		4	▼	-42.9%	-3
	GRAND TOTAL		4,721	<b>A</b>	2.6%	+120

Category	Summary	Change	% Change	<b>Absolute Change</b>
Felony	105	<b>A</b>	+18.0%	+16
Garnishment	36	<b>A</b>	+9.1%	+3
General Civil	108	<b>A</b>	+77.0%	+47
Infraction/Civil Violation	3,499	▼	-0.7%	-25
Landlord /Tenant	10	▼	-16.7%	-2
Misdemeanor	830	<b>A</b>	+18.9%	+132
Other	126	<b>A</b>	-23.6%	-39
Protective Orders	7	▼	-63.2%	-12
GRAND TOTAL	4,721	<b>A</b>	2.6%	+120

<sup>\*</sup> Compared to same time period as previous year

<sup>\*\*</sup> Case Type Categories are defined in the 2017 Virginia Judicial Workload Assessment

Rappahannock
District: 20 FIPS: 157

January 2024 thru December 2024 Filings (Compared to January 2023 thru December 2023)

<sup>\*</sup> Compared to same time period as previous year

January 2024 thru December 2024 Filings (Compared to January 2023 thru December 2023)

Henry District: 21 FIPS: 089

2024 Overall GRAND TOTAL Distribution of Caseload Change\* Percentage (%) of Caseload 2024 2023 +1,78814% Criminal 14.2% Criminal 1,748 3.9% ▲ +66 16.0% 12,325 56% 56.4% 6,953 22.7% 🛦 +1,28753.8% Civil Civil 3,358 27% 15.3% ▲ +445 27.6% 27.2% 2024 **Civil Commitments** 2% -10 2023 -3.6% **▼ Civil Commitments** 2.6% 2.2% <u> 266</u> **GRAND TOTAL** 12,325 100% +1,788 17.0% 🔺 **GRAND TOTAL** 100% 100%

## Filings by Division & Code

Division	Case Type Description	Code	Summary	Change	% Change	<b>Absolute Change</b>
Criminal	Misdemeanor	M	960	▼	-0.4%	-4
Criminal	Felony	F	522	<u> </u>	+8.3%	+40
	Civil Violation	CV	125	<u> </u>	+38.9%	+35
	Capias	CA	93	<b>A</b>	+5.7%	+5
	Show Cause	SC	48	▼	-17.2%	-10
	Total		1,748	<b>A</b>	3.9%	+66
Traffic	Infraction	I	5,068	<b>A</b>	+26.1%	+1,049
Trainic	Misdemeanor	M	1,774	<b>A</b>	+16.6%	+252
	Show Cause	SC	44	▼	-17.0%	-9
	Felony	F	34	<b>A</b>	+9.7%	+3
	Capias	CA	24	▼	-20.0%	-6
	Civil Violation	CV	9	▼	-18.2%	-2
	Total		6,953	<b>A</b>	22.7%	+1,287
Civil	Warrant in Debt	WD	1,575	<b>A</b>	+58.3%	+580
CIVII	Garnishment	GA	767	▼	-7.1%	-59
	Unlawful Detainer	UD	460	▼	-4.8%	-23
	Detinue	DT	150	<b>A</b>	+32.7%	+37
	Other	ОТ	119	▼	-18.5%	-27
	Protective Order	PO	82	▼	-17.2%	-17
	Preliminary Protective Order	PP	75	▼	-22.7%	-22
	Bond Forfeiture	BF	48	▼	-5.9%	-3
	Admin License	AL	42	▼	-26.3%	-15
	Tenants Assertion	TA	9	<b>A</b>	+125.0%	+5
	Overweight	OC	8	<b>A</b>	+166.7%	+5
	Abstract	AJ	7	▼	-22.2%	-2
	Impoundment	IM	7	▼	-36.4%	-4
	Interrogatory	IN	5	▼	-50.0%	-5
	Show Cause	SC	3	<b>A</b>	+200.0%	+2
	Restricted Operators License	RL	1	<b>A</b>	-	+1
	Counter Claim	CC	0	▼	-100.0%	-1
	Distress Seizure	DS	0	▼	-100.0%	-1
	Petition to Require Blood Test	ВТ	0	▼	-100.0%	-1
	Petition-Restore Arms	PR	0	▼	-100.0%	-4
	Third Party Claim	TH	0	▼	-100.0%	-1
	Total		3,358	<b>A</b>	15.3%	+445
Civil	Temporary Detention Order	TD	141	$\leftrightarrow$		-
Commitments	Emergency Custody Order	EC	85	▼	-4.5%	-4
	Mental Commitment	MC	40	▼	-13.0%	-6
	Total		266	▼	-3.6%	-10
	GRAND TOTAL		12,325	<b>A</b>	17.0%	+1,788

#### Filings by Major Case Category\*\*

Category	Summary	Change	% Change	Absolute Change
Felony	556	<b>A</b>	+8.4%	+43
Garnishment	772	▼	-7.7%	-64
General Civil	1,731	▼	+54.7%	+612

<sup>\*</sup> Compared to same time period as previous year

<sup>\*\*</sup> Case Type Categories are defined in the 2017 Virginia Judicial Workload Assessment

January 2024 thru December 2024 Filings (Compared to January 2023 thru December 2023)			District: 21	FIPS: 089
Infraction/Civil Violation	5,210	<b>A</b>	+26.4%	+1,087
Landlord /Tenant	469	<b>A</b>	-3.7%	-18
Misdemeanor	2,735	<b>A</b>	+10.0%	+249
Other	695	▼	-10.6%	-82
Protective Orders	157	▼	-19.9%	-39
GRAND TOTAL	12,325	<b>A</b>	17.0%	+1,788

Henry

<sup>\*</sup> Compared to same time period as previous year

<sup>\*\*</sup> Case Type Categories are defined in the 2017 Virginia Judicial Workload Assessment

Martinsville

January 2024 thru December 2024 Filings (Compared to January 2023 thru December 2023)

District: 21 FIPS: 690



## Filings by Division & Code

Division	Case Type Description	Code	Summary	Change	% Change	Absolute Change
Criminal	Misdemeanor	M	427	▼	-20.0%	-107
Criminai	Felony	F	279	▼	-18.9%	-65
	Show Cause	SC	58	<b>A</b>	+41.5%	+17
	Capias	CA	44	▼	-13.7%	-7
	Civil Violation	CV	11	<b>A</b>	+22.2%	+2
	Total		819	▼	-16.3%	-160
Traffic	Infraction	I	1,793	▼	-24.5%	-582
Hailic	Misdemeanor	M	647	▼	-14.8%	-112
	Show Cause	SC	31	▼	-36.7%	-18
	Capias	CA	16	▼	-33.3%	-8
	Felony	F	14	▼	-6.7%	-1
	Civil Violation	CV	6	▼	-50.0%	-6
	Total		2,507	▼	-22.5%	-727
Civil	Warrant in Debt	WD	570	<b>A</b>	+129.8%	+322
CIVII	Unlawful Detainer	UD	345	▼	-14.0%	-56
	Garnishment	GA	314	▼	-23.4%	-96
	Other	OT	53	<b>A</b>	+32.5%	+13
	Admin License	AL	49	<b>A</b>	+58.1%	+18
	Bond Forfeiture	BF	17	▼	-34.6%	-9
	Preliminary Protective Order	PP	16	$\leftrightarrow$		-
	Protective Order	PO	15	▼	-6.3%	-1
	Impoundment	IM	12	<b>A</b>	+9.1%	+1
	Abstract	AJ	4	$\leftrightarrow$		-
	Detinue	DT	4	▼	-20.0%	-1
	Interrogatory	IN	3	▼	-57.1%	-4
	Show Cause	SC	2	▼	-50.0%	-2
	Tenants Assertion	TA	1_	▼	-50.0%	-1
	Total		1,405	<b>A</b>	15.1%	+184
Civil	Emergency Custody Order	EC	89	▼	-29.4%	-37
Commitments	Temporary Detention Order	TD	79	<b>A</b>	+2.6%	+2
	Mental Commitment	MC	71	<b>A</b>	+24.6%	+14
	Other	ОТ	1	<b>A</b>	-	+1
	Total		240	▼	-7.7%	-20
	GRAND TOTAL		4,971	▼	-12.7%	-723

Category	Summary	Change	% Change	Absolute Change
autogory	Jannary	enange	70 enange	Abbolate ellalige
Felony	293	▼	-18.4%	-66
Garnishment	317	▼	-24.0%	-100
General Civil	577	<b>A</b>	+125.4%	+321
Infraction/Civil Violation	1,810	▼	-24.5%	-586
Involuntary Civil Commitments	1	<b>A</b>	-	+1
Landlord /Tenant	346	▼	-14.1%	-57
Misdemeanor	1,074	▼	-16.9%	-219
Other	522	▼	-3.0%	-16

<sup>\*</sup> Compared to same time period as previous year

<sup>\*\*</sup> Case Type Categories are defined in the 2017 Virginia Judicial Workload Assessment

**Protective Orders** 

Martinsville

-3.1%

January 2024 thru December 2024 Filings (Compared to January 2023 thru December 2023)

District: 21 FIPS: 690

**GRAND TOTAL 4,971** ▼ -12.7% -723

31

<sup>\*</sup> Compared to same time period as previous year

<sup>\*\*</sup> Case Type Categories are defined in the 2017 Virginia Judicial Workload Assessment

**Patrick** 

January 2024 thru December 2024 Filings (Compared to January 2023 thru December 2023)

District: 21 FIPS: 141

2024 Overall GRAND TOTAL	RAND TOTAL Distribution of Caseload		Change*		Percentage (%) of Caseload			
<b>3,420</b> +487	Criminal Traffic	556 2,300	16% 67%	23.3% ▲ 16.4% ▲	+105 +324	Criminal Traffic	<u>2023</u> 15.4% 67.4%	2024 16.3% 67.3%
2024	Civil	543	16%	18.6% ▲	+85	Civil	15.6%	15.9%
2023	<b>Civil Commitments</b>	21	1%	-56.3% ▼	-27	<b>Civil Commitments</b>	1.6%	0.6%
	GRAND TOTAL	3,420	100%	16.6% ▲	+487	GRAND TOTAL	100%	100%

# Filings by Division & Code

Division	Case Type Description	Code	Summary	Change	% Change	Absolute Change
Criminal	Misdemeanor	M	360	<b>A</b>	+41.7%	+106
Criminal	Felony	F	133	<b>A</b>	+11.8%	+14
	Capias	CA	33	$\Leftrightarrow$		-
	Show Cause	SC	19	▼	-36.7%	-11
	Civil Violation	CV	11	▼	-26.7%	-4
	Total		556	<b>A</b>	23.3%	+105
Traffic	Infraction	I	1,781	<b>A</b>	+17.8%	+269
Hailic	Misdemeanor	M	507	<b>A</b>	+12.7%	+57
	Felony	F	7	$\Leftrightarrow$		-
	Capias	CA	3	▼	-40.0%	-2
	Show Cause	SC	2	$\Leftrightarrow$		-
	Total		2,300	<b>A</b>	16.4%	+324
Civil	Warrant in Debt	WD	284	<b>A</b>	+49.5%	+94
CIVII	Garnishment	GA	104	▼	-6.3%	-7
	Other	OT	38	<b>A</b>	+72.7%	+16
	Preliminary Protective Order	PP	29	<b>A</b>	+45.0%	+9
	Unlawful Detainer	UD	29	▼	-48.2%	-27
	Protective Order	PO	19	<b>A</b>	+26.7%	+4
	Admin License	AL	13	<b>A</b>	+85.7%	+6
	Bond Forfeiture	BF	8	▼	-50.0%	-8
	Detinue	DT	8	<b>A</b>	+300.0%	+6
	Abstract	AJ	4	<b>A</b>	-	+4
	Impoundment	IM	3	<b>A</b>	-	+3
	Counter Claim	CC	2	<b>A</b>	-	+2
	Overweight	OC	1	▼	-93.8%	-15
	Petition-Restore Arms	PR	1	<b>A</b>	-	+1
	Capias	CA	0	▼	-100.0%	-1
	Interrogatory	IN	0	▼	-100.0%	-1
	Motion for Judgment	MJ	0		-100.0%	-1
	Total		543	<b>A</b>	18.6%	+85
Civil	Temporary Detention Order	TD	19	▼	-45.7%	-16
Commitments	Emergency Custody Order	EC	2	▼	-84.6%	-11
	Total		21	▼	-56.3%	-27
	GRAND TOTAL		3,420	<b>A</b>	16.6%	+487

Category	Summary	Change	% Change	<b>Absolute Change</b>
Felony	140	<b>A</b>	+11.1%	+14
Garnishment	104	▼	-7.1%	-8
General Civil	295	<b>A</b>	+52.8%	+102
Infraction/Civil Violation	1,793	▼	+16.2%	+250
Landlord /Tenant	29	▼	-48.2%	-27
Misdemeanor	867	<b>A</b>	+23.2%	+163
Other	144	<b>_</b>	-12.2%	-20
Protective Orders	48	<b>A</b>	+37.1%	+13

<sup>\*</sup> Compared to same time period as previous year

<sup>\*\*</sup> Case Type Categories are defined in the 2017 Virginia Judicial Workload Assessment

Patrick rict: 21 FIPS: 141

January 2024 thru December 2024 Filings (Compared to January 2023 thru December 2023)

District: 21 FIPS:

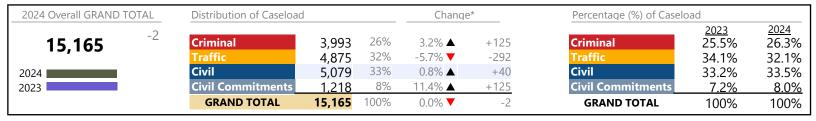
**GRAND TOTAL** 3,420 ▲ 16.6% +487

<sup>\*</sup> Compared to same time period as previous year

Danville

January 2024 thru December 2024 Filings (Compared to January 2023 thru December 2023)

District: 22 FIPS: 590



Division	Case Type Description	Code	Summary	Change	% Change	Absolute Change
Criminal	Misdemeanor	M	2,453	<b>A</b>	+1.6%	+38
Criminai	Felony	F	985	<b>A</b>	+14.0%	+121
	Capias	CA	369	▼	-6.1%	-24
	Show Cause	SC	109	<b>A</b>	+2.8%	+3
	Civil Violation	CV	71	▼	-5.3%	-4
	Restricted Operators License	RL	4	▼	-71.4%	-10
	Motion	MO	2	<b>A</b>	+100.0%	+1
	Total		3,993	<b>A</b>	3.2%	+125
Traffic	Infraction	I	3,473	▼	-5.8%	-214
Hairic	Misdemeanor	M	1,308	▼	-4.4%	-60
	Capias	CA	58	▼	-15.9%	-11
	Felony	F	28	▼	-3.4%	-1
	Civil Violation	CV	2	<b>A</b>	-	+2
	Other	0	2	<b>A</b>	-	+2
	Restricted Operators License	RL	2	▼	-77.8%	-7
	Show Cause	SC	2	▼	-60.0%	-3
	Total		4,875	▼	-5.7%	-292
Civil	Warrant in Debt	WD	2,009	<b>A</b>	+50.8%	+677
CIVII	Unlawful Detainer	UD	1,054	▼	-20.2%	-266
	Garnishment	GA	986	▼	-7.2%	-76
	Detinue	DT	389	▼	-39.1%	-250
	Other	ОТ	327	_		-
	Preliminary Protective Order	PP	109	<b>A</b>	+13.5%	+13
	Protective Order	PO	93	▼	-12.3%	-13
	Admin License	AL	54	<b>A</b>	+3.8%	+2
	Bond Forfeiture	BF	31	▼	-29.5%	-13
	Impoundment	IM	8	▼	-20.0%	-2
	Abstract	AJ	7	▼	-53.3%	-8
	Tenants Assertion	TA	6	▼	-50.0%	-6
	Motion for Judgment	MJ	3	▼	-25.0%	-1
	Interrogatory	IN	2	▼	-71.4%	-5
	Counter Claim	CC	- 1	▼	-50.0%	-1
	Mechanic's Lien	ML	0	▼	-100.0%	-1
	Petition-Restore Arms	PR	0	▼	-100.0%	-6
	Show Cause	SC	Ö	▼	-100.0%	-4
	Total	-	5,079	<b>A</b>	0.8%	+40
Civil	Mental Commitment	MC	567	<b>A</b>	+11.0%	+56
Commitments	Temporary Detention Order	TD	282	<b>A</b>	+22.1%	+51
commitments	Other	ОТ	241	<b>A</b>	+24.2%	+47
	Emergency Custody Order	EC	114	▼	-20.3%	-29
	Petition	PT	11	<b>A</b>	+22.2%	+2
	Medical Emergency Temporary Detention Order	MT	3	▼	-25.0%	-1
	Medical Emergency Custody Order	ME	0	▼	-100.0%	-1
	Total		1,218	<b>A</b>	11.4%	+125
	GRAND TOTAL		15,165	▼	0.0%	-2

<sup>\*</sup> Compared to same time period as previous year

<sup>\*\*</sup> Case Type Categories are defined in the 2017 Virginia Judicial Workload Assessment

**Danville** District: 22 FIPS: 590

January 2024 thru December 2024 Filings (Compared to January 2023 thru December 2023)

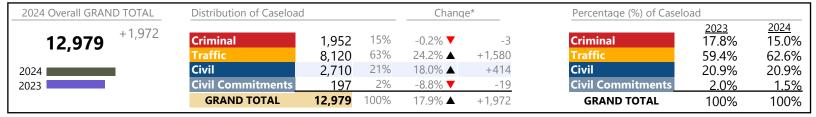
Filings by Major Case Category**				
Category	Summary	Change	% Change	<b>Absolute Change</b>
Felony	1,013	<b>A</b>	+13.4%	+120
Garnishment	988	▼	-7.6%	-81
General Civil	2,407	▼	+20.0%	+402
Infraction/Civil Violation	3,548	<b>A</b>	-5.7%	-214
Involuntary Civil Commitments	252	<b>A</b>	+24.1%	+49
Landlord /Tenant	1,060	▼	-20.4%	-272
Misdemeanor	3,767	▼	-1.0%	-39
Other	1,928	▼	+1.7%	+33
Protective Orders	202	<b>A</b>		0
GRAND TOTAL	15,165	▼	0.0%	-2

<sup>\*</sup> Compared to same time period as previous year

<sup>\*\*</sup> Case Type Categories are defined in the 2017 Virginia Judicial Workload Assessment

January 2024 thru December 2024 Filings (Compared to January 2023 thru December 2023)

Franklin County
District: 22 FIPS: 067



	Control Burdiston	C. 1	_		0	
Division	Case Type Description	Code	Summary	Change	% Change	Absolute Change
Criminal	Misdemeanor	M	1,289	<b>A</b>	+6.5%	+79
Gillian	Felony	F	414	▼	-13.0%	-62
	Capias	CA	122	▼	-12.2%	-17
	Civil Violation	CV	79	<b>A</b>	+38.6%	+22
	Show Cause	SC	48	<u> </u>	-34.2%	-25
	Total		1,952	▼	-0.2%	-3
Traffic	Infraction	I	6,825	<b>A</b>	+23.6%	+1,304
Harrie	Misdemeanor	M	1,238	<b>A</b>	+30.3%	+288
	Capias	CA	39	<b>A</b>	+25.8%	+8
	Felony	F	13	▼	-58.1%	-18
	Civil Violation	CV	4	▼	-42.9%	-3
	Show Cause	SC	1		-	+1
	Total		8,120	<u> </u>	24.2%	+1,580
Civil	Warrant in Debt	WD	1,336	<b>A</b>	+47.8%	+432
CIVII	Garnishment	GA	664	▼	-3.1%	-21
	Unlawful Detainer	UD	198	▼	-31.7%	-92
	Other	ОТ	136	▼	+20.4%	+23
	Detinue	DT	69	<b>A</b>	+7.8%	+5
	Admin License	AL	62	▼	-4.6%	-3
	Interrogatory	IN	62	<b>A</b>	+34.8%	+16
	Preliminary Protective Order	PP	62	<b>A</b>	+47.6%	+20
	Bond Forfeiture	BF	25	<b>A</b>	+13.6%	+3
	Show Cause	SC	25	<b>A</b>	+92.3%	+12
	Impoundment	IM	22	<b>A</b>	+22.2%	+4
	Abstract	AJ	16	<b>A</b>	+220.0%	+11
	Protective Order	РО	13	$\leftrightarrow$	=0.00/	-
	Counter Claim	CC	6	<b>A</b>	+50.0%	+2
	Overweight	OC	6	<b>A</b>	+500.0%	+5
	Petition-Restore Arms	PR	5	<b>A</b>	+150.0%	+3
	Capias	CA	1	<b>A</b>	-	+1
	Motion for Judgment	MJ	1	<u></u>	- 07.50/	+1
	Tenants Assertion	TA	1		-87.5%	-7
	Third Party Claim	TH	0.740	<u> </u>	-100.0%	-1
	Total		2,710		18.0%	+414
Civil	Temporary Detention Order	TD	113	<u> </u>	+3.7%	+4
<b>Commitments</b>	Emergency Custody Order	EC	77	▼	-16.3%	-15
	Mental Commitment	MC	5	<b>V</b>	-64.3%	-9
	Medical Emergency Temporary Detention Order	MT	1	<b>A</b>	-	+1
	Other	OT	1	<u> </u>	400.007	+1
	Petition	PT	0		-100.0%	<u>-1</u>
	Total		197	▼	-8.8%	-19
	GRAND TOTAL		12,979	<b>A</b>	17.9%	+1,972

<sup>\*</sup> Compared to same time period as previous year

<sup>\*\*</sup> Case Type Categories are defined in the 2017 Virginia Judicial Workload Assessment

January 2024 thru December 2024 Filings (Compared to January 2023 thru December 2023)

Franklin County
District: 22 FIPS: 067

Filings by Major Case Category**				
Category	Summary	Change	% Change	Absolute Change
Felony	427	▼	-15.8%	-80
Garnishment	726	<b>A</b>	-0.7%	-5
General Civil	1,414	<b>A</b>	+44.9%	+438
Infraction/Civil Violation	6,914	<b>A</b>	+23.8%	+1,328
Involuntary Civil Commitments	1	<b>A</b>		0
Landlord /Tenant	199	▼	-33.2%	-99
Misdemeanor	2,527	<b>A</b>	+17.0%	+367
Other	696	<b>A</b>	+0.4%	+3
Protective Orders	75	<b>A</b>	+36.4%	+20
GRAND TOTAL	12,979	<b>A</b>	17.9%	+1,972

<sup>\*</sup> Compared to same time period as previous year

<sup>\*\*</sup> Case Type Categories are defined in the 2017 Virginia Judicial Workload Assessment

**Pittsylvania**District: 22 FIPS: 143

January 2024 thru December 2024 Filings (Compared to January 2023 thru December 2023)

2024 Overall GRAND TOTAL	Distribution of Caseload	Distribution of Caseload Change* P				Percentage (%) of Caselo	Percentage (%) of Caseload		
<b>11,801</b> +1,445	Criminal Traffic	1,000 7,674	8% 65%	10.5% ▲ 15.8% ▲	+95 +1,046	Criminal Traffic	2023 8.7% 64.0%	2024 8.5% 65.0%	
2024	Civil Commitments	2,944 183	25% 2%	11.3% <b>A</b>	+298	Civil Civil Commitments	25.6% 1.7%	24.9% 1.6%	
	GRAND TOTAL	11,801	100%	14.0% ▲	+1,445	GRAND TOTAL	100%	100%	

Division	Case Type Description	Code	Summary	Change	% Change	Absolute Change
Criminal	Misdemeanor	M	614		+2.5%	+15
Criminal	Felony	F	261		+46.6%	+83
	Capias	CA	69		+11.3%	+7
	Show Cause	SC	36		+38.5%	+10
	Civil Violation	CV	20		-50.0%	-20
	Total		1,000		10.5%	+95
Traffic	Infraction	I	6,309		+11.5%	+650
- ITallic	Misdemeanor	M	1,308		+40.3%	+376
	Capias	CA	32		+39.1%	+9
	Felony	F	15		+36.4%	+4
	Show Cause	SC	9		+200.0%	+6
	Civil Violation	CV	1			+1
	Total		7,674		15.8%	+1,046
Civil	Warrant in Debt	WD	1,637	<b>A</b>	+27.5%	+353
Civii	Garnishment	GA	764		+1.3%	+10
	Unlawful Detainer	UD	245		-24.6%	-80
	Other	OT	122		+14.0%	+15
	Preliminary Protective Order	PP	45		+45.2%	+14
	Abstract	AJ	26	<b>V</b>	-25.7%	-9
	Detinue	DT	17		+21.4%	+3
	Protective Order	PO	15			-
	Admin License	AL	14		-41.7%	-10
	Impoundment	IM	13		+225.0%	+9
	Bond Forfeiture	BF	11	<b>A</b>	+10.0%	+1
	Show Cause	SC	10		+100.0%	+5
	Interrogatory	IN	9		-55.0%	-11
	Overweight	OC	4		+100.0%	+2
	Tenants Assertion	TA	4			-
	Counter Claim	CC	3			-
	Petition-Restore Arms	PR	3	▼	-50.0%	-3
	Petition to Require Blood Test	BT	1	<b>A</b>	-	+1
	Third Party Claim	TH	1		_	+1
	Motion for Judgment	MJ	0		-100.0%	-3
	Total		2,944		11.3%	+298
Civil	Temporary Detention Order	TD	116		+20.8%	+20
Commitments	Emergency Custody Order	EC	63	<b>V</b>	-18.2%	-14
Communents	Mental Commitment	MC	2			-
	Other	OT	1	$\leftrightarrow$		-
	Petition	PT	1	<b>A</b>	-	+1
	Medical Emergency Temporary Detention Order	MT	0	▼	-100.0%	-1
	Total		183	<b>A</b>	3.4%	+6
	GRAND TOTAL		11,801	<b>A</b>	14.0%	+1,445

<sup>\*</sup> Compared to same time period as previous year

<sup>\*\*</sup> Case Type Categories are defined in the 2017 Virginia Judicial Workload Assessment

**Pittsylvania**District: 22 FIPS: 143

January 2024 thru December 2024 Filings (Compared to January 2023 thru December 2023)

Filings by Major Case Category**				
Category	Summary	Change	% Change	Absolute Change
Felony	276	<b>A</b>	+46.0%	+87
Garnishment	773	▼	-0.1%	-1
General Civil	1,666	▼	+27.0%	+354
Infraction/Civil Violation	6,334	<b>A</b>	+11.1%	+633
Involuntary Civil Commitments	2	<b>A</b>	+100.0%	+1
Landlord /Tenant	249	▼	-24.3%	-80
Misdemeanor	1,922	<b>A</b>	+25.5%	+391
Other	519	<b>A</b>	+9.7%	+46
Protective Orders	60	<b>A</b>	+30.4%	+14
GRAND TOTAL	11,801	<b>A</b>	14.0%	+1,445

<sup>\*</sup> Compared to same time period as previous year

<sup>\*\*</sup> Case Type Categories are defined in the 2017 Virginia Judicial Workload Assessment

Roanoke t: 23 FIPS: 770

January 2024 thru December 2024 Filings (Compared to January 2023 thru December 2023)

District: 23

2024 Overall GRAND TOTAL Distribution of Caseload Change\* Percentage (%) of Caseload 2023 15.0% 2024 +885 15% 15.0% 2.6% Criminal Criminal 4,865 +121 32,512 48% 48.0% 15,595 2.6% +401 48.0% Civil Civil 10,718 33% 4.6% ▲ +471 32.4% 33.0% 2024 -7.5% **T Civil Commitments** 2023 1,334 4% -108 **Civil Commitments** 4.6% 4.1% **GRAND TOTAL** 32,512 100% 2.8% +885 **GRAND TOTAL** 100% 100%

Division	Case Type Description	Code	Summary	Change	% Change	<b>Absolute Change</b>
Criminal	Misdemeanor	M	3,432	<b>A</b>	+5.9%	+191
Criminai	Felony	F	1,178	▼	-5.2%	-65
	Capias	CA	121	<b>A</b>	+14.2%	+15
	Show Cause	SC	113	<b>A</b>	+6.6%	+7
	Civil Violation	CV	18	▼	-55.0%	-22
	Motion	MO	2	▼	-71.4%	-5
	Restricted Operators License	RL	1	$\leftrightarrow$		
	Total		4,865	<u> </u>	2.6%	+121
Traffic	Infraction	I	11,658	<b>A</b>	+2.2%	+246
Harric	Misdemeanor	M	3,658	<b>A</b>	+5.0%	+173
	Felony	F	119	▼	-4.8%	-6
	Show Cause	SC	66	▼	-13.2%	-10
	Civil Violation	CV	46	<b>A</b>	+21.1%	+8
	Capias	CA	19	<b>A</b>	+18.8%	+3
	Motion	MO	16		+33.3%	+4
	Restricted Operators License	RL	12	▼	-57.1%	-16
	Other	0	1	<u> </u>	-50.0%	-1
	Total		15,595		2.6%	+401
Civil	Warrant in Debt	WD	3,770	<b>A</b>	+26.5%	+789
<b>G. U.</b> .	Unlawful Detainer	UD	2,450	▼	-1.6%	-40
	Garnishment	GA	2,358	▼	-6.7%	-170
	Other	ОТ	485		-15.9%	-92
	Detinue	DT	384	▼	-24.4%	-124
	Protective Order	РО	304	<u> </u>	+26.7%	+64
	Preliminary Protective Order	PP	287	<b>▼</b>	-9.7%	-31
	Interrogatory	IN	226	<b>A</b>	+59.2%	+84
	Show Cause	SC	147	<u> </u>	+12.2%	+16
	Bond Forfeiture	BF	79	▼.	-18.6% -2.5%	-18
	Admin License	AL	77	<b>V</b>		-2
	Tenants Assertion	TA	51	<u> </u>	+15.9%	+7
	Abstract	AJ CC	41	Ĭ.	-26.8% +109.1%	-15 +12
	Counter Claim Impoundment	IM	23	<b>A</b>	-28.6%	+ 12 -6
	Motion for Judgment	MJ	15	•	+100.0%	-0 +4
	Petition-Restore Arms	PR	8 7	•	+250.0%	+4
	Capias	CA	6	<b>—</b>	-66.7%	-12
	Total	CA	10,718	•	4.6%	+471
C1 11	Temporary Detention Order	TD		_	+9.8%	+63
Civil	Mental Commitment	MC	705	•	-25.4%	
Commitments	Emergency Custody Order	EC	273	<b>*</b>	-25.4% -25.8%	-93 -58
	Medical Emergency Temporary Detention Order	MT	167 141	<b>▼</b>	-25.8% -10.2%	-58 -16
	Other	OT	48	<b>▼</b>	-7.7%	-16
		01		<u>▼</u>	-7.7% - <b>7.5%</b>	-108
	Total		1,334			
	GRAND TOTAL		32,512	<b>A</b>	2.8%	+885

<sup>\*</sup> Compared to same time period as previous year

<sup>\*\*</sup> Case Type Categories are defined in the 2017 Virginia Judicial Workload Assessment

**Roanoke** District: 23 FIPS: 770

January 2024 thru December 2024 Filings (Compared to January 2023 thru December 2023)


Filings by Major Case Category**				
Category	Summary	Change	% Change	Absolute Change
Felony	1,297	▼	-5.2%	-71
Garnishment	2,584	<b>A</b>	-3.2%	-86
General Civil	4,214	<b>A</b>	+19.4%	+685
Infraction/Civil Violation	11,723	▼	+2.0%	+231
Involuntary Civil Commitments	48	▼	-7.7%	-4
Landlord /Tenant	2,501	<b>A</b>	-1.3%	-33
Misdemeanor	7,103	▼	+5.2%	+348
Other	2,451	▼	-8.2%	-218
Protective Orders	591	<b>A</b>	+5.9%	+33
GRAND TOTAL	32,512	<b>A</b>	2.8%	+885

<sup>\*</sup> Compared to same time period as previous year

<sup>\*\*</sup> Case Type Categories are defined in the 2017 Virginia Judicial Workload Assessment

January 2024 thru December 2024 Filings (Compared to January 2023 thru December 2023)

Roanoke County
District: 23 FIPS: 161



Division	Case Type Description	Code	Summary	Change	% Change	Absolute Change
Criminal	Misdemeanor	M	1,796	<b>A</b>	+5.8%	+99
Criminal	Felony	F	618	<b>A</b>	+0.8%	+5
	Capias	CA	146	▼	-4.6%	-7
	Show Cause	SC	86	<b>A</b>	+16.2%	+12
	Civil Violation	CV	26	▼	-13.3%	-4
	Total	-	2,672	<b>A</b>	4.1%	+105
Traffic	Infraction	I	13,420	<b>A</b>	+18.3%	+2,079
Hailic	Misdemeanor	M	3,934	<b>A</b>	+23.3%	+743
	Show Cause	SC	98	▼	-17.6%	-21
	Capias	CA	95	▼	-2.1%	-2
	Felony	F	44	<b>A</b>	+4.8%	+2
	Civil Violation	CV	41	▼	-6.8%	-3
	Restricted Operators License	RL	9	▼	-30.8%	-4
	Other	0	1	<b>A</b>	-	+1
	Total		17,642		18.8%	+2,795
C: 1	Warrant in Debt	WD	2,056	<b>A</b>	+40.7%	+595
Civil	Garnishment	GA	943	_	+12.4%	+104
	Unlawful Detainer	UD	650	_	-9.0%	-64
	Other	OT	153	À	+14.2%	+19
	Preliminary Protective Order	PP	121	<u></u>	+70.4%	+50
	Admin License	AL	112	-	-18.2%	-25
	Interrogatory	IN	103	Ă	+49.3%	+34
	Protective Order	PO	97	<b>-</b>	+51.6%	+33
	Bond Forfeiture	BF	66	<b>-</b>	-16.5%	-13
	Show Cause	SC		Ă	+17.0%	+9
			62	<b>A</b>		+9
	Abstract	AJ	36	<b>*</b>	+24.1%	+ / -22
	Impoundment	IM	25		-46.8%	
	Detinue	DT	11	•	-26.7%	-4
	Counter Claim	CC	8	<b>A</b>	+166.7%	+5
	Third Party Claim	TH	6	<b>A</b>	-	+6
	Petition-Restore Arms	PR	5	<u> </u>	+150.0%	+3
	Tenants Assertion	TA	5	•	-70.6%	-12
	Capias	CA	2	$\leftrightarrow$		-
	Motion for Judgment	MJ	2	<b>V</b>	-33.3%	-1
	Cross Claim	CR	11	<b>A</b>	-	+1
	Distress Seizure	DS	1	<b>A</b>	-	+1
	Overweight	ОС	0		-100.0%	-2
	Total		4,465		19.4%	+724
Civil	Mental Commitment	MC	641	<b>A</b>	+3.7%	+23
Commitments	Temporary Detention Order	TD	245	<b>A</b>	+38.4%	+68
	Other	OT	149	<b>A</b>	+17.3%	+22
	Emergency Custody Order	EC	85	<b>A</b>	+9.0%	+7
	Medical Emergency Temporary Detention Order	MT	1		_	+1
	Total		1,121	<b>A</b>	12.1%	+121
	GRAND TOTAL		25,900	<b>A</b>	16.9%	+3,745

<sup>\*</sup> Compared to same time period as previous year

<sup>\*\*</sup> Case Type Categories are defined in the 2017 Virginia Judicial Workload Assessment

January 2024 thru December 2024 Filings (Compared to January 2023 thru December 2023)

Roanoke County
District: 23 FIPS: 161

Filings by Major Case Category**				
Category	Summary	Change	% Change	Absolute Change
Felony	662	<b>A</b>	+1.1%	+7
Garnishment	1,046	<b>A</b>	+15.2%	+138
General Civil	2,097	<b>A</b>	+39.7%	+596
Infraction/Civil Violation	13,488	<b>A</b>	+18.1%	+2,071
Involuntary Civil Commitments	149	<b>A</b>	+17.3%	+22
Landlord /Tenant	655	▼	-10.4%	-76
Misdemeanor	5,739	▼	+17.1%	+838
Other	1,846	<b>A</b>	+3.7%	+66
Protective Orders	218	<b>A</b>	+61.5%	+83
GRAND TOTAL	25,900	<b>A</b>	16.9%	+3,745

<sup>\*</sup> Compared to same time period as previous year

<sup>\*\*</sup> Case Type Categories are defined in the 2017 Virginia Judicial Workload Assessment

Salem

January 2024 thru December 2024 Filings (Compared to January 2023 thru December 2023)

District: 23 FIPS: 775

2024 Overall GRAND TOTAL	Distribution of Caseload	d		Change*		Percentage (%) of Caseload		
<b>8,571</b> +658	Criminal Traffic	1,529 4,377	18% 51%	14.4% <b>▲</b> 6.8% <b>▲</b>	+193 +280	Criminal Traffic	<u>2023</u> 16.9% 51.8%	2024 17.8% 51.1%
2024	Civil	1,915	22%	14.3% ▲	+239	Civil	21.2%	22.3%
2023	Civil Commitments  GRAND TOTAL	750 <b>8,571</b>	9%	-6.7% ▼ 8.3% ▲	<u>-54</u> +658	Civil Commitments GRAND TOTAL	<u>10.2%</u> 100%	8.8% 100%

## Filings by Division & Code

Division	Case Type Description	Code	Summary	Change	% Change	<b>Absolute Change</b>
Criminal	Misdemeanor	M	1,048	<b>A</b>	+22.4%	+192
Criminai	Felony	F	310	<b>A</b>	+0.6%	+2
	Capias	CA	71	▼	-4.1%	-3
	Show Cause	SC	69	<b>A</b>	+3.0%	+2
	Civil Violation	CV	31	$\leftrightarrow$		-
	Total		1,529	<b>A</b>	14.4%	+193
Traffic	Infraction	I	3,455	<b>A</b>	+4.4%	+147
Hairic	Misdemeanor	M	854	<b>A</b>	+20.3%	+144
	Show Cause	SC	40	▼	-14.9%	-7
	Capias	CA	14	<b>A</b>	+16.7%	+2
	Felony	F	14	▼	-17.6%	-3
	Restricted Operators License	RL	0	▼	-100.0%	-3
	Total		4,377	<b>A</b>	6.8%	+280
Civil	Warrant in Debt	WD	806	<b>A</b>	+62.2%	+309
0.011	Garnishment	GA	343	<b>A</b>	+3.9%	+13
	Unlawful Detainer	UD	324	▼	-31.4%	-148
	Other	ОТ	95	<b>A</b>	+9.2%	+8
	Detinue	DT	81	▼	-8.0%	-7
	Admin License	AL	75	<b>A</b>	+10.3%	+7
	Interrogatory	IN	42	<b>A</b>	+90.9%	+20
	Preliminary Protective Order	PP	39	<b>A</b>	+44.4%	+12
	Protective Order	РО	31	<u> </u>	+24.0%	+6
	Show Cause	SC	30	<b>A</b>	+130.8%	+17
	Impoundment	IM	17	<u> </u>	+30.8%	+4
	Abstract	AJ	11	<b>V</b>	-45.0%	-9
	Bond Forfeiture	BF	9	<b>A</b>	+50.0%	+3
	Tenants Assertion	TA	5	$\leftrightarrow$		-
	Motion for Judgment	MJ	2	<b>A</b>	-	+2
	Petition-Restore Arms	PR	2	↔		-
	Capias	CA	1	$\leftrightarrow$		-
	Petition to Require Blood Test	BT RL	 	<b>A</b>	-	+1
	Restricted Operators License Total	KL	1,915		14.3%	+1 +239
	Mental Commitment	BAC.			-3.7%	-18
Civil	Temporary Detention Order	MC TD	470 182	× ·	-3.7% -15.0%	-32
Commitments	Emergency Custody Order	EC	45	▼ ·	-11.8%	-52 -6
	Other	OT	38		+40.7%	+11
	Medical Emergency Temporary Detention Order	MT	14	•	-39.1%	-9
	Medical Emergency Custody Order	ME	14	↔	-33.170	-9
	Total	IVIE	750	▼	-6.7%	-54
	GRAND TOTAL		8,571	<b>A</b>	8.3%	+658

Category	Summary	Change	% Change	Absolute Change
Felony	324	▼	-0.3%	-1
Garnishment	385	<b>A</b>	+9.4%	+33
General Civil	899	<b>A</b>	+51.1%	+304

<sup>\*</sup> Compared to same time period as previous year

<sup>\*\*</sup> Case Type Categories are defined in the 2017 Virginia Judicial Workload Assessment

CPSS - GCMS	CASELOAD	STATISTICS (	OF THE GENERAL	DISTRICT COURTS

January 2024 thru December 2024 Filings (Compared to January 2023 thru December 2023)

Salem
District: 23 FIPS: 775

GRAND TOTAL	8,571	<b>A</b>	8.3%	+658
Protective Orders	70	<b>A</b>	+34.6%	+18
Other	1,137	<b>_</b>	-3.4%	-40
Misdemeanor	1,903	<b>A</b>	+21.3%	+334
Landlord /Tenant	329	▼	-31.0%	-148
Involuntary Civil Commitments	38	<b>A</b>	+40.7%	+11
Infraction/Civil Violation	3,486	<b>A</b>	+4.4%	+147

<sup>\*</sup> Compared to same time period as previous year

Amherst tt: 24 FIPS: 009

January 2024 thru December 2024 Filings (Compared to January 2023 thru December 2023)

District: 24

2024 Overall GRAND TOTAL Distribution of Caseload Change\* Percentage (%) of Caseload 2024 2023 15.0% +3,673 10% Criminal 10.3% Criminal 1,162 1.4% ▲ +16 11,288 73% 73.2% 8,261 78.5% ▲ +3,633 60.8% Civil Civil 15.5% 1,751 16% 1.4% ▲ +25 22.7% 2024 Civil Commitments 1% -0.9% **T** 2023 **Civil Commitments** 1.5% 1.0% 114 -1 **GRAND TOTAL** 11,288 100% 48.2% ▲ +3,673 **GRAND TOTAL** 100% 100%

Division	Case Type Description	Code	Summary	Change	% Change	Absolute Change
Criminal	Misdemeanor	M	626	<b>A</b>	+5.2%	+31
Criminai	Felony	F	310	<b>A</b>	+0.6%	+2
	Show Cause	SC	123	<b>A</b>	+4.2%	+5
	Capias	CA	90	▼	-12.6%	-13
	Motion	MO	6	▼	-53.8%	-7
	Civil Violation	CV	5	▼	-44.4%	-4
	Restricted Operators License	RL	2	<b>A</b>	-	+2
	Total		1,162	<b>A</b>	1.4%	+16
Traffic	Infraction	I	6,675	<b>A</b>	+71.9%	+2,793
Hailic	Misdemeanor	M	1,481	<b>A</b>	+130.7%	+839
	Show Cause	SC	39	▼	-17.0%	-8
	Capias	CA	33	<b>A</b>	+32.0%	+8
	Felony	F	16	<b>A</b>	+77.8%	+7
	Civil Violation	CV	11	▼	-21.4%	-3
	Motion	MO	5	▼	-37.5%	-3
	Restricted Operators License	RL	1	$\leftrightarrow$		-
	Total		8,261	<b>A</b>	78.5%	+3,633
Civil	Warrant in Debt	WD	807	<b>A</b>	+49.7%	+268
CIVII	Garnishment	GA	422	▼	-12.3%	-59
	Unlawful Detainer	UD	168	▼	-45.1%	-138
	Other	OT	82	<b>A</b>	-8.9%	-8
	Preliminary Protective Order	PP	55	▼	-6.8%	-4
	Protective Order	PO	44	$\leftrightarrow$		-
	Admin License	AL	42	▼	-14.3%	-7
	Detinue	DT	41	▼	-10.9%	-5
	Interrogatory	IN	34	▼	-19.0%	-8
	Show Cause	SC	20	▼	-9.1%	-2
	Bond Forfeiture	BF	14	▼	-33.3%	-7
	Abstract	AJ	7	▼	-56.3%	-9
	Motion for Judgment	MJ	5	<b>A</b>	+400.0%	+4
	Impoundment	IM	4	▼	-33.3%	-2
	Capias	CA	3	<b>A</b>	+50.0%	+1
	Petition-Restore Arms	PR	2	<b>A</b>	+100.0%	+1
	Tenants Assertion	TA	1	$\leftrightarrow$		-
	Total		1,751	<b>A</b>	1.4%	+25
Civil	Temporary Detention Order	TD	88	▼	-9.3%	-9
Commitments	Emergency Custody Order	EC	25	<b>A</b>	+66.7%	+10
Committeents	Mental Commitment	MC	1	$\leftrightarrow$		-
	Medical Emergency Temporary Detention Order	MT	0	▼	-100.0%	-1
	Petition	PT	0		-100.0%	-1
	Total		114	▼	-0.9%	-1
	GRAND TOTAL		11,288	<b>A</b>	48.2%	+3,673

<sup>\*</sup> Compared to same time period as previous year

<sup>\*\*</sup> Case Type Categories are defined in the 2017 Virginia Judicial Workload Assessment

Amherst
District: 24 FIPS: 009

January 2024 thru December 2024 Filings (Compared to January 2023 thru December 2023)

Filings by Major Case Category**				
Category	Summary	Change	% Change	Absolute Change
Felony	326	<b>A</b>	+2.8%	+9
Garnishment	456	▼	-12.8%	-67
General Civil	871	<b>A</b>	+44.9%	+270
Infraction/Civil Violation	6,691	<b>A</b>	+71.3%	+2,786
Involuntary Civil Commitments	0	▼	-100.0%	-1
Landlord /Tenant	169	▼	-45.0%	-138
Misdemeanor	2,110	<b>A</b>	+70.4%	+872
Other	566	▼	-8.7%	-54
Protective Orders	99	▼	-3.9%	-4
GRAND TOTAL	11,288	<b>A</b>	48.2%	+3,673

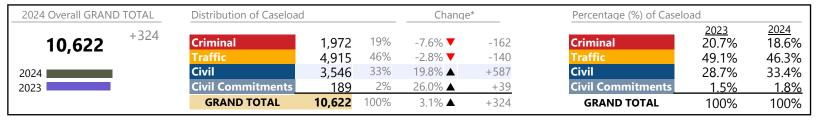
<sup>\*</sup> Compared to same time period as previous year

<sup>\*\*</sup> Case Type Categories are defined in the 2017 Virginia Judicial Workload Assessment

Bedford

January 2024 thru December 2024 Filings (Compared to January 2023 thru December 2023)

District: 24 FIPS: 019



## Filings by Division & Code

Division	Case Type Description	Code	Summary	Change	% Change	Absolute Change
Criminal	Misdemeanor	M	1,102	▼	-3.2%	-36
Criminal	Felony	F	540	<b>A</b>	+1.3%	+7
	Capias	CA	160	<b>A</b>	+0.6%	+1
	Show Cause	SC	136		-36.4%	-78
	Civil Violation	CV	34		-62.2%	-56
	Total		1,972	▼	-7.6%	-162
Traffic	Infraction	I	3,624	▼	-3.4%	-129
Hairic	Misdemeanor	M	952	<b>A</b>	+1.0%	+9
	Show Cause	SC	195	<b>A</b>	+8.3%	+15
	Capias	CA	111	▼	-25.5%	-38
	Felony	F	27	$\leftrightarrow$		-
	Civil Violation	CV	5	<b>A</b>	+150.0%	+3
	Restricted Operators License	RL	1	$\leftrightarrow$		-
	Total		4,915	▼	-2.8%	-140
Civil	Warrant in Debt	WD	1,834	<b>A</b>	+39.6%	+520
CIVII	Garnishment	GA	821	<b>A</b>	+22.5%	+151
	Unlawful Detainer	UD	230		-15.8%	-43
	Other	OT	136	▼	-24.9%	-45
	Preliminary Protective Order	PP	124	<b>A</b>	+7.8%	+9
	Protective Order	PO	98		+18.1%	+15
	Interrogatory	IN	83	<b>A</b>	+33.9%	+21
	Impoundment	IM	69	<b>A</b>	+30.2%	+16
	Detinue	DT	48		-25.0%	-16
	Show Cause	SC	35	▼	-14.6%	-6
	Admin License	AL	30		-31.8%	-14
	Abstract	AJ	16		-38.5%	-10
	Bond Forfeiture	BF	16		+1,500.0%	+15
	Capias	CA	3	▼	-62.5%	-5
	Tenants Assertion	TA	2	▼	-66.7%	-4
	Counter Claim	CC	1	▼	-90.0%	-9
	Overweight	OC	0		-100.0%	-1
	Petition-Restore Arms	PR	0		-100.0%	-4
	Restricted Operators License	RL	0		-100.0%	-2
	Third Party Claim	TH	0		-100.0%	-1
	Total		3,546		19.8%	+587
Civil	Temporary Detention Order	TD	111	<b>A</b>	+35.4%	+29
Commitments	Emergency Custody Order	EC	78		+16.4%	+11
	Medical Emergency Temporary Detention Order	MT	0	▼	-100.0%	-1
	Total		189	<b>A</b>	26.0%	+39
	GRAND TOTAL		10,622	<b>A</b>	3.1%	+324

Category	Summary	Change	% Change	<b>Absolute Change</b>
Felony	567	<b>A</b>	+1.3%	+7
Garnishment	904	<b>A</b>	+23.5%	+172
General Civil	1,894	▼	+34.6%	+487

<sup>\*</sup> Compared to same time period as previous year

<sup>\*\*</sup> Case Type Categories are defined in the 2017 Virginia Judicial Workload Assessment

CPSS - GCMS CASELOAD STATISTICS OF THE GENERAL DISTRICT COURTS
January 2024 thru December 2024 Filings (Compared to January 2023 thru December 2023)

**Bedford**District: 24 FIPS: 019

222	<b>A</b>	+12.1%	+24
1,003	_	-9.0%	-107
1,085	<b>A</b>	0.00/	-107
2,055	▼	-1.4%	-29
232	▼	-16.8%	-47
3,663	▼	-4.8%	-183
	232 2,055	232 ▼ 2,055 ▼	232 ▼ -16.8% 2,055 ▼ -1.4%

<sup>\*</sup> Compared to same time period as previous year

<sup>\*\*</sup> Case Type Categories are defined in the 2017 Virginia Judicial Workload Assessment

**Campbell** District: 24 FIPS: 031

January 2024 thru December 2024 Filings (Compared to January 2023 thru December 2023)

2024 Overall GRAND TOTAL	Distribution of Caseload	d		Chang	e*	Percentage (%) of Caselo	oad	
<b>11,095</b> +1,074	Criminal Traffic	1,431 5,972	13% 54%	2.0% ▲ 27.0% ▲	+28 +1,271	Criminal Traffic	2023 14.0% 46.9%	2024 12.9% 53.8%
2024	Civil	3,567	32%	-6.6% <b>▼</b>	-254	Civil	38.1%	32.1%
2023	<b>Civil Commitments</b>	125	1%	30.2% ▲	+29	<b>Civil Commitments</b>	1.0%	1.1%
	GRAND TOTAL	11,095	100%	10.7% ▲	+1,074	GRAND TOTAL	100%	100%

Division	Case Type Description	Code	Summary	Change	% Change	Absolute Change
Criminal	Misdemeanor	M	763	▼	-11.8%	-102
Criminal	Felony	F	396	<b>A</b>	+29.4%	+90
	Show Cause	SC	129	<b>A</b>	+11.2%	+13
	Capias	CA	91	<b>A</b>	+28.2%	+20
	Civil Violation	CV	33	<b>A</b>	+65.0%	+13
	Restricted Operators License	RL	19	▼	-20.8%	-5
	Motion	MO	0	▼	-100.0%	-1
	Total		1,431	<b>A</b>	2.0%	+28
Traffic	Infraction	I	4,885	<b>A</b>	+27.3%	+1,049
Haine	Misdemeanor	M	940	<b>A</b>	+26.2%	+195
	Show Cause	SC	66	<b>A</b>	+32.0%	+16
	Capias	CA	40	<b>A</b>	+11.1%	+4
	Felony	F	23	<b>A</b>	+9.5%	+2
	Civil Violation	CV	9	<b>A</b>	+50.0%	+3
	Restricted Operators License	RL	8	<b>A</b>	+33.3%	+2
	Motion	MO	1	$\leftrightarrow$		-
	Total		5,972	<b>A</b>	27.0%	+1,271
Civil	Warrant in Debt	WD	1,869	▼	-6.1%	-121
CIVII	Garnishment	GA	611	<b>A</b>	+10.9%	+60
	Unlawful Detainer	UD	538	▼	-22.0%	-152
	Other	ОТ	135	<b>A</b>	-13.5%	-21
	Preliminary Protective Order	PP	92	▼	-19.3%	-22
	Interrogatory	IN	56	<b>A</b>	+16.7%	+8
	Admin License	AL	51	_	+21.4%	+9
	Impoundment	IM	45	_	+50.0%	+15
	Protective Order	PO	41	<b>_</b>	-39.7%	-27
	Detinue	DT	40	<u> </u>	-11.1%	-5
	Show Cause	SC	30	À	+42.9%	+9
	Bond Forfeiture	BF	23	$\leftrightarrow$	142.570	-
	Abstract	AJ	17	<b>▼</b>	-29.2%	-7
	Counter Claim	CC		Ă	+150.0%	+3
	Petition-Restore Arms	PR	5	$\Leftrightarrow$	+150.0%	+3
		CA	5		+50.0%	+1
	Capias Tenants Assertion		3	<u> </u>		
		TA	3	<b>V</b>	-50.0%	-3
	Cross Claim	CR	1		- -	+1
	Motion for Judgment	MJ	1	▼	-50.0%	-1
	Third Party Claim	TH	1		400.00/	-
	Overweight	ОС	0		-100.0%	-1
	Total		3,567		-6.6%	-254
Civil	Temporary Detention Order	TD	76		+58.3%	+28
Commitment	Emergency Custody Order	EC	47	<b>▼</b>	-2.1%	-1
	Medical Emergency Temporary Detention Order	MT	1	<b>A</b>	-	+1
	Mental Commitment	MC	1		- 20.001	+1
	Total		125		30.2%	+29
	GRAND TOTAL		11,095	<b>A</b>	10.7%	+1,074

<sup>\*</sup> Compared to same time period as previous year

<sup>\*\*</sup> Case Type Categories are defined in the 2017 Virginia Judicial Workload Assessment

January 2024 thru December 2024 Filings (Compared to January 2023 thru December 2023)

**Campbell**District: 24 FIPS: 031

Filings by Major Case Category**				
Category	Summary	Change	% Change	Absolute Change
Felony	419	<b>A</b>	+28.1%	+92
Garnishment	667	<b>A</b>	+11.4%	+68
General Civil	1,932	▼	-5.9%	-122
Infraction/Civil Violation	4,927	<b>A</b>	+27.5%	+1,064
Landlord /Tenant	541	▼	-22.3%	-155
Misdemeanor	1,730	<b>A</b>	+5.5%	+90
Other	746	<b>A</b>	+13.0%	+86
Protective Orders	133	▼	-26.9%	-49
GRAND TOTAL	11,095	<b>A</b>	10.7%	+1,074

<sup>\*</sup> Compared to same time period as previous year

<sup>\*\*</sup> Case Type Categories are defined in the 2017 Virginia Judicial Workload Assessment

**Lynchburg** District: 24 FIPS: 680

January 2024 thru December 2024 Filings (Compared to January 2023 thru December 2023)

2024 Overall GRAND TOTAL Distribution of Caseload Percentage (%) of Caseload Change\* 2024 23.0% 2023 23.3% -1,20423% Criminal Criminal 4,868 -6.6% **T** -343 21,142 32% 31.8% 6,727 -20.4% **T** -1,72237.8% Civil Civil 8,523 40% 11.8% +897 34.1% 40.3% 2024 **Civil Commitments** 5% -3.4% **T** -36 2023 1,024 **Civil Commitments** 4.7% 4.8% **GRAND TOTAL** 100% -1,204 21,142 -5.4% **▼ GRAND TOTAL** 100% 100%

Division	Case Type Description	Code	Summary	Change	% Change	Absolute Change
Criminal	Misdemeanor	M	2,735	▼	-2.9%	-82
Criminai	Felony	F	1,302	▼	-6.0%	-83
	Capias	CA	390	▼	-17.7%	-84
	Show Cause	SC	357	▼	-20.3%	-91
	Civil Violation	CV	45	▼	-2.2%	-1
	Motion	MO	39		-4.9%	-2
	Total		4,868	▼	-6.6%	-343
Traffic	Infraction	I	4,636	▼	-24.6%	-1,514
Harrie	Misdemeanor	M	1,846	▼	-8.7%	-176
	Show Cause	SC	111	▼	-9.0%	-11
	Capias	CA	84	▼	-4.5%	-4
	Felony	F	39	▼	-4.9%	-2
	Civil Violation	CV	4	▼	-33.3%	-2
	Restricted Operators License	RL	4	▼	-71.4%	-10
	Motion	MO	2	<u> </u>	-33.3%	-1
	Other	0	1_	<u> </u>	-66.7%	-2
	Total		6,727	▼	-20.4%	-1,722
Civil	Warrant in Debt	WD	3,432	<b>A</b>	+31.7%	+827
Civii	Unlawful Detainer	UD	1,565	▼	-5.0%	-83
	Garnishment	GA	1,504	<b>A</b>	+15.3%	+200
	Detinue	DT	468	▼	-6.4%	-32
	Other	OT	425	▼	-5.6%	-25
	Preliminary Protective Order	PP	257	<b>A</b>	+4.5%	+11
	Protective Order	PO	172	▼	-2.8%	-5
	Interrogatory	IN	159	▼	-10.2%	-18
	Bond Forfeiture	BF	122		+15.1%	+16
	Impoundment	IM	113	▼	-18.7%	-26
	Show Cause	SC	90	<u> </u>	+21.6%	+16
	Admin License	AL	77	<u> </u>	-20.6%	-20
	Abstract	AJ	76	<b>A</b>	+68.9%	+31
	Capias	CA	20	<u> </u>	+33.3%	+5
	Tenants Assertion	TA	16	<u> </u>	+6.7%	+1
	Counter Claim	CC	8	<u> </u>	-33.3%	-4 -5
	Motion for Judgment	MJ	/	· ·	-41.7%	
	Petition-Restore Arms Third Party Claim	PR TH	7		+75.0%	+3 +3
	Cross Claim	CR	3		-	+3
	Distress Seizure	DS	I 1	<b>A</b>	_	+1
	Total		8,523		11.8%	+897
6: 1	Mental Commitment	MC	436		+16.0%	+60
Civil		TD	337	•	-12.7%	-49
Commitments	Emergency Custody Order	EC	240	· ·	-16.4%	-49
	Medical Emergency Temporary Detention Order	MT	_	¥	-28.6%	-2
	Petition	PT	5	<b>*</b>	+400.0%	+4
	Medical Emergency Custody Order	ME	1	<b>~</b>	-66.7%	-2
	Total	IAIL	1,024	▼	-3.4%	-36

 $<sup>\</sup>ensuremath{^{*}}$  Compared to same time period as previous year

<sup>\*\*</sup> Case Type Categories are defined in the 2017 Virginia Judicial Workload Assessment

January 2024 thru December 2024 Filings (Compared to January 2023 thru December 2023)

**Lynchburg**District: 24 FIPS: 680

Filings by Major Case Category**				
Category	Summary	Change	% Change	Absolute Change
Felony	1,341	▼	-6.0%	-85
Garnishment	1,663	<b>A</b>	+12.3%	+182
General Civil	3,948	<b>A</b>	+24.2%	+770
Infraction/Civil Violation	4,686	▼	-24.5%	-1,519
Involuntary Civil Commitments	5	<b>A</b>	+400.0%	+4
Landlord /Tenant	1,581	<b>A</b>	-4.9%	-82
Misdemeanor	4,585	▼	-5.5%	-268
Other	2,904	<b>A</b>	-6.8%	-212
Protective Orders	429	<b>A</b>	+1.4%	+6
GRAND TOTAL	21,142	▼	-5.4%	-1,204

<sup>\*</sup> Compared to same time period as previous year

<sup>\*\*</sup> Case Type Categories are defined in the 2017 Virginia Judicial Workload Assessment

January 2024 thru December 2024 Filings (Compared to January 2023 thru December 2023)

Nelson

District: 24 FIPS: 125

2024 Overall GRAND TOTAL	Distribution of Caseload			Chang	le*	Percentage (%) of Caselo	oad	
<b>5,851</b> +1,082	Criminal	622	11%	4.4% ▲	+26	Criminal	<u>2023</u> 12.5%	2024 10.6%
3,001	Traffic	4,584	78%	29.1% ▲	+1,033	Traffic	74.5%	78.3%
2024	Civil	565	10%	2.0% ▲	+11	Civil	11.6%	9.7%
2023	<b>Civil Commitments</b>	80	1%	17.6% ▲	+12	<b>Civil Commitments</b>	1.4%	1.4%
	GRAND TOTAL	5,851	100%	22.7% ▲	+1,082	GRAND TOTAL	100%	100%

# Filings by Division & Code

Division	Case Type Description	Code	Summary	Change	% Change	Absolute Change
Criminal	Misdemeanor	M	423	<b>A</b>	+13.4%	+50
Criminal	Felony	F	118	▼	-30.6%	-52
	Show Cause	SC	42	<b>A</b>	+40.0%	+12
	Capias	CA	29	<b>A</b>	+107.1%	+15
	Civil Violation	CV	10	<b>A</b>	+11.1%	+1
	Total		622	<b>A</b>	4.4%	+26
Traffic	Infraction	I	3,915	<b>A</b>	+36.6%	+1,049
Trairie	Misdemeanor	M	638	▼	-2.3%	-15
	Capias	CA	12	$\leftrightarrow$		-
	Show Cause	SC	10	▼	-16.7%	-2
	Felony	F	5	$\Leftrightarrow$		-
	Civil Violation	CV	3	<b>A</b>	+200.0%	+2
	Restricted Operators License	RL	1	▼	-50.0%	-1
	Total		4,584	<b>A</b>	29.1%	+1,033
Civil	Warrant in Debt	WD	293	<b>A</b>	+37.6%	+80
CIVII	Garnishment	GA	123	▼	-12.1%	-17
	Unlawful Detainer	UD	32	▼	-11.1%	-4
	Other	OT	31	▼	-26.2%	-11
	Preliminary Protective Order	PP	24	▼	-29.4%	-10
	Protective Order	PO	23	<b>A</b>	+4.5%	+1
	Admin License	AL	15	▼	-63.4%	-26
	Abstract	AJ	6	▼	-33.3%	-3
	Detinue	DT	6	<b>A</b>	+200.0%	+4
	Impoundment	IM	4	<b>A</b>	+300.0%	+3
	Bond Forfeiture	BF	3	<b>A</b>	+200.0%	+2
	Interrogatory	IN	2	$\Leftrightarrow$		-
	Overweight	OC	2	<b>A</b>	+100.0%	+1
	Motion for Judgment	MJ	1	▼	-80.0%	-4
	Counter Claim -	CC	0	▼	-100.0%	-1
	Petition-Restore Arms	PR	0	▼	-100.0%	-1
	Restricted Operators License	RL	0	▼	-100.0%	-1
	Show Cause	SC	0	▼	-100.0%	-2
	Total		565	<b>A</b>	2.0%	+11
Civil	Temporary Detention Order	TD	49	<b>A</b>	+16.7%	+7
ommitments	Emergency Custody Order	EC	31	<b>A</b>	+19.2%	+5
ommitments	Total		80	<b>A</b>	17.6%	+12
	GRAND TOTAL		5,851	<b>A</b>	22.7%	+1,082

Category	Summary	Change	% Change	<b>Absolute Change</b>
Felony	123	▼	-29.7%	-52
Garnishment	125	▼	-12.0%	-17
General Civil	301	<b>A</b>	+35.6%	+79
Infraction/Civil Violation	3,930	<b>A</b>	+36.6%	+1,053
Landlord /Tenant	32	▼	-11.1%	-4
Misdemeanor	1,062	▼	+3.2%	+33

<sup>\*</sup> Compared to same time period as previous year

<sup>\*\*</sup> Case Type Categories are defined in the 2017 Virginia Judicial Workload Assessment

<b>CPSS - GCMS (</b>	CASELOAD	STATISTICS O	F THE GENERAL	<b>DISTRICT COURTS</b>
----------------------	----------	--------------	---------------	------------------------

January 2024 thru December 2024 Filings (Compared to January 2023 thru December 2023)

Nelson

District: 24 FIPS: 125

Other	231	<b>A</b>	-0.4%	-1
Protective Orders	47		-16.1%	-9
GRAND TOTAL	5,851	<b>A</b>	22.7%	+1,082

<sup>\*</sup> Compared to same time period as previous year

<sup>\*\*</sup> Case Type Categories are defined in the 2017 Virginia Judicial Workload Assessment

**Alleghany**District: 25 FIPS: 005

January 2024 thru December 2024 Filings (Compared to January 2023 thru December 2023)

2024 Overall GRAND TOTAL Distribution of Caseload		Change*		Percentage (%) of Caselo	Percentage (%) of Caseload			
<b>9,879</b> +82	Criminal Traffic	1,133 6,993	11% 71%	-8.0% ▼ 10.8% ▲	-99 +681	Criminal Traffic	<u>2023</u> 13.6% 69.7%	2024 11.5% 70.8%
2024	Civil Civil Commitments	1,355 398	14% 4%	16.6% ▲ 15.4% ▲	+193 +53	Civil Commitments	12.8% 3.8%	13.7% 4.0%
	GRAND TOTAL	9,879	100%	9.1% ▲	+828	GRAND TOTAL	100%	100%

## Filings by Division & Code

Division	Case Type Description	Code	Summary	Change	% Change	Absolute Change
Criminal	Misdemeanor	M	609	▼	-12.9%	-90
Criminal	Felony	F	416	▼	-1.4%	-6
	Capias	CA	62	▼	-6.1%	-4
	Show Cause	SC	26	<b>A</b>	+4.0%	+1
	Civil Violation	CV	20	<b>A</b>	+5.3%	+1
	Restricted Operators License	RL	0	▼	-100.0%	-1
	Total		1,133	▼	-8.0%	-99
Traffic	Infraction	I	5,773	<b>A</b>	+12.6%	+645
Hailic	Misdemeanor	M	1,104	<b>A</b>	+1.6%	+17
	Capias	CA	88	<b>A</b>	+8.6%	+7
	Show Cause	SC	19	<b>A</b>	+171.4%	+12
	Civil Violation	CV	5	<b>A</b>	+66.7%	+2
	Felony	F	4	▼	-33.3%	-2
	Total		6,993	<b>A</b>	10.8%	+681
Civil	Warrant in Debt	WD	596	<b>A</b>	+49.4%	+197
CIVII	Garnishment	GA	290	<b>A</b>	+3.6%	+10
	Unlawful Detainer	UD	150	▼	-20.6%	-39
	Other	OT	98	▼	+4.3%	+4
	Preliminary Protective Order	PP	51	<b>A</b>	+30.8%	+12
	Detinue	DT	48	▼	-30.4%	-21
	Protective Order	PO	41	<b>A</b>	+17.1%	+6
	Admin License	AL	36	<b>A</b>	+9.1%	+3
	Interrogatory	IN	10	<b>A</b>	+150.0%	+6
	Show Cause	SC	10	<b>A</b>	+233.3%	+7
	Overweight	OC	9	<b>A</b>	-	+9
	Impoundment	IM	5	▼	-16.7%	-1
	Abstract	AJ	3	▼	-25.0%	-1
	Counter Claim	CC	3	<b>A</b>	+200.0%	+2
	Bond Forfeiture	BF	2	<b>A</b>	-	+2
	Petition-Restore Arms	PR	2	$\leftrightarrow$		-
	Tenants Assertion	TA	1	▼	-50.0%	-1
	Capias	CA	0		-100.0%	-2
	Total		1,355	<b>A</b>	16.6%	+193
Civil	Mental Commitment	MC	125	▼	-1.6%	-2
Commitments	Other	OT	110	<b>A</b>	+52.8%	+38
Commitments	Temporary Detention Order	TD	93	<b>A</b>	+9.4%	+8
	Emergency Custody Order	EC	65	<b>A</b>	+10.2%	+6
	Medical Emergency Temporary Detention Order	MT	5	<b>A</b>	+150.0%	+3
	Total		398	<b>A</b>	15.4%	+53
	GRAND TOTAL		9,879	<b>A</b>	9.1%	+828

Category	Summary	Change	% Change	<b>Absolute Change</b>
Felony	420	▼	-1.9%	-8
Garnishment	300	<b>A</b>	+5.6%	+16
General Civil	649	▼	+36.9%	+175

<sup>\*</sup> Compared to same time period as previous year

<sup>\*\*</sup> Case Type Categories are defined in the 2017 Virginia Judicial Workload Assessment

# CPSS - GCMS CASELOAD STATISTICS OF THE GENERAL DISTRICT COURTS January 2024 thru December 2024 Filings (Compared to January 2023 thru December 2023)

**GRAND TOTAL** 

**Protective Orders** 

**Alleghany**District: 25 FIPS: 005

+18 +828

+24.3%

9.1%

Infraction/Civil Violation 5,807 +12.8% +657 **Involuntary Civil Commitments** 110 +38 +52.8% Landlord /Tenant 151 -20.9% -40 Misdemeanor 1,713 -4.1% -74 Other 637 +46 +7.8%

92

9,879

<sup>\*</sup> Compared to same time period as previous year

Augusta
District: 25 FIPS: 015

January 2024 thru December 2024 Filings (Compared to January 2023 thru December 2023)

2024 Overall GRAND TOTAL Distribution of Caseload		Change*		Percentage (%) of Caseload				
<b>20,986</b> +4,180	Criminal Traffic	2,403 15,134	11% 72%	7.3% ▲ 32.5% ▲	+164 +3,708	Criminal Traffic	<u>2023</u> 13.3% 68.0%	2024 11.5% 72.1%
2024	Civil	2,662	13%	13.7% ▲	+321	Civil	13.9%	12.7%
2023	Civil Commitments GRAND TOTAL	787 <b>20,986</b>	4% 100%	-1.6% ▼ 24.9% ▲	-13 +4,180	Civil Commitments GRAND TOTAL	<u>4.8%</u> 100%	3.8% 100%

Case Type Description	Code	Summary	Change	% Change	Absolute Change
Misdemeanor	M	1,242	<b>A</b>	+17.3%	+183
Felony	F	639	▼	-2.7%	-18
Capias	CA	272	<b>A</b>	+1.1%	+3
Show Cause	SC	168	▼	-8.7%	-16
Civil Violation	CV	81	<b>A</b>	+15.7%	+11
Restricted Operators License	RL	1	<b>A</b>		+1
Total					+164
Infraction	I	12,737	<b>A</b>	+36.5%	+3,404
Misdemeanor	M	2,227	<b>A</b>	+16.1%	+309
Capias	CA	81	▼	-8.0%	-7
Show Cause	SC	41	<b>V</b>		-6
	F		<b>V</b>		-2
			<b>A</b>	+1,000.0%	+10
	CV		$\leftrightarrow$		
		· · · · · · · · · · · · · · · · · · ·			+3,708
Warrant in Debt	WD	1,217	<b>A</b>	+26.5%	+255
Garnishment	GA	568	<b>A</b>	+4.6%	+25
	UD	367	<b>V</b>		-4
	OT		▼		+14
Admin License	AL		<b>A</b>		+47
	PP		▼		-7
Detinue	DT	41	<u> </u>		+8
Protective Order	PO		▼	-3.6%	-1
	ZO		<u> </u>	-	+19
Abstract			▼		-9
	IN		<b>V</b>		-16
			<u> </u>		+5
			<b>V</b>		-16
			<b>A</b>		+1
					-1
		4	<b>A</b>	+100.0%	+2
	TA		$\leftrightarrow$		-
		1		-	+1
		1	<b>A</b>	-	+1
		1		400.007	-
					-2 1
·	KL				-1
					+321
	MC		▼		-28
			<b>A</b>		+17
Emergency Custody Order			<b>A</b>		+12
			<u> </u>		-17
			<b>▼</b>		-5 -7
9 , , ,					+7
	IVIE				+1
lotal		787		-1.6%	-13
GRAND TOTAL		20,986	<b>A</b>	24.9%	+4,180
	Misdemeanor Felony Capias Show Cause Civil Violation Restricted Operators License Total  Infraction Misdemeanor Capias Show Cause Felony Other Civil Violation  Total  Warrant in Debt Garnishment Unlawful Detainer Other Admin License Preliminary Protective Order Detinue Protective Order Zoning Violation Abstract Interrogatory Show Cause Impoundment Motion for Judgment Petition-Restore Arms Counter Claim Tenants Assertion Bond Forfeiture Detinue Seizure Overweight Capias Restricted Operators License Total  Mental Commitment Temporary Detention Order Emergency Custody Order Other Petition Medical Emergency Temporary Detention Order Medical Emergency Custody Order Total	Misdemeanor Felony Capias CA Show Cause Civil Violation Restricted Operators License Total  Infraction Misdemeanor Capias CA Show Cause Total  Infraction Misdemeanor M Capias CA Show Cause Felony Fother Corivil Violation CV  Total  Warrant in Debt Garnishment GA Garnishment GA Unlawful Detainer Other Other Admin License AL Preliminary Protective Order Detinue Protective Order Pp Detinue Protective Order Detinue Protective Order Pp Detinue Protective Order Pp Detinue DT Protective Order Pp Detinue Br Counter Claim Coc Tenants Assertion Bond Forfeiture Br Detinue Seizure Overweight Oc Capias Restricted Operators License RL Total  Mental Commitment Temporary Detention Order Medical Emergency Temporary Detention Order Medical Emergency Custody Order	Misdemeanor	Misdemeanor	Misdemeanor

<sup>\*</sup> Compared to same time period as previous year

<sup>\*\*</sup> Case Type Categories are defined in the 2017 Virginia Judicial Workload Assessment

Augusta
District: 25 FIPS: 015

January 2024 thru December 2024 Filings (Compared to January 2023 thru December 2023)

Filings by Major Case Category**				
Category	Summary	Change	% Change	Absolute Change
Felony	671	▼	-2.9%	-20
Garnishment	586	▼	+1.6%	+9
General Civil	1,281	<b>A</b>	+24.7%	+254
Infraction/Civil Violation	12,835	<b>A</b>	+36.4%	+3,425
Involuntary Civil Commitments	57	▼	-27.8%	-22
Landlord /Tenant	369	▼	-1.1%	-4
Misdemeanor	3,489	<b>A</b>	+17.2%	+511
Other	1,597	<b>A</b>	+2.2%	+35
Protective Orders	101	▼	-7.3%	-8
GRAND TOTAL	20,986	<b>A</b>	24.9%	+4,180

<sup>\*</sup> Compared to same time period as previous year

<sup>\*\*</sup> Case Type Categories are defined in the 2017 Virginia Judicial Workload Assessment

January 2024 thru December 2024 Filings (Compared to January 2023 thru December 2023)

District: 25 FIPS: 017

2024 Overall GRAND TOTAL	Distribution of Caseload Change*		*	Percentage (%) of Caselo				
<b>3,021</b> +67	Criminal Traffic	246 2,609	8% 86%	10.3% ▲ 0.0% ▼	+23 -1	Criminal Traffic	2023 7.5% 88.4%	2024 8.1% 86.4%
2024	Civil Commitments	158	5% 0%	62.9% ▲ -66.7% ▼	+61 -16	Civil Commitments	3.3% 0.8%	5.2% 0.3%
	GRAND TOTAL	3,021	100%	2.3% ▲	+67	GRAND TOTAL	100%	100%

# Filings by Division & Code

Division	Case Type Description	Code	Summary	Change	% Change	Absolute Change
Criminal	Misdemeanor	M	216	<b>A</b>	+22.0%	+39
	Felony	F	14	▼	-22.2%	
	Civil Violation	CV	8	▼	-20.0%	-7
	Capias	CA	5	▼	-44.4%	
	Show Cause	SC	3	▼	-66.7%	-(
	Total		246	<b>A</b>	10.3%	+2
Traffic	Infraction	I	2,388	▼	-0.3%	
Traine	Misdemeanor	M	211	$\leftrightarrow$		
	Show Cause	SC	5	<b>A</b>	+400.0%	+
	Capias	CA	3	<b>A</b>	+200.0%	+
	Civil Violation	CV	1	<b>A</b>	-	+
	Other	0	1	<b>A</b>	_	+
	Felony	F	0	▼	-100.0%	-
	Total		2,609	▼	0.0%	-
Civil	Warrant in Debt	WD	80	<b>A</b>	+135.3%	+4
	Garnishment	GA	25	<b>A</b>	+13.6%	+
	Other	OT	12	▼	-7.7%	-
	Impoundment	IM	8	<b>A</b>	+166.7%	+
	Unlawful Detainer	UD	6	▼	-14.3%	-
	Admin License	AL	5	▼	-16.7%	
	Protective Order	PO	5	<b>A</b>	+400.0%	+
	Preliminary Protective Order	PP	4	▼	-20.0%	
	Detinue	DT	3	<b>A</b>	+200.0%	+
	Overweight	OC	3	<b>A</b>	+200.0%	+
	Interrogatory	IN	2	$\Leftrightarrow$		
	Show Cause	SC	2	<b>A</b>	+100.0%	+
	Capias	CA	1	<b>A</b>	-	+
	Counter Claim	CC	1	<b>A</b>	-	+
	Petition-Restore Arms	PR	1	$\Leftrightarrow$		
	Total		158	<b>A</b>	62.9%	+6
Civil	Emergency Custody Order	EC	5	▼	-54.5%	-
	Temporary Detention Order	TD	3	▼	-76.9%	-1
Jiiiiiiiiiiiiiiiiiiiiiiiiiiiiiiiiiiiiii	Total		8	▼	-66.7%	-1

Category	Summary	Change	% Change	<b>Absolute Change</b>
Felony	14	▼	-26.3%	-5
Garnishment	27	<b>A</b>	+12.5%	+3
General Civil	89	<b>A</b>	+117.1%	+48
Infraction/Civil Violation	2,401	<b>A</b>	-0.2%	-6
Landlord /Tenant	6	▼	-14.3%	-1
Misdemeanor	427	<b>A</b>	+10.1%	+39
Other	48	<b>_</b>	-22.6%	-14
Protective Orders	9	<b>A</b>	+50.0%	+3

<sup>\*</sup> Compared to same time period as previous year

<sup>\*\*</sup> Case Type Categories are defined in the 2017 Virginia Judicial Workload Assessment

CPSS - GCMS CASELOAD STATISTICS OF THE GENERAL DISTRICT COURTS
January 2024 thru December 2024 Filings (Compared to January 2023 thru December 2023)

Bath

District: 25 FIPS: 017

GRAND TOTAL

3,021

2.3%

+67

<sup>\*</sup> Compared to same time period as previous year

**Botetourt** 

January 2024 thru December 2024 Filings (Compared to January 2023 thru December 2023)

District: 25 FIPS: 023

2024 Overall GRAND TOTA	L Distribution of Caseloa	ad		Change*		Percentage (%) of Caselo	Percentage (%) of Caseload	
13,805 <sup>-84</sup>	Criminal	1,095	8%	2.5% ▲	+27	Criminal	2023 7.3%	2024 7.9%
1	Traffic	11,345	82%	-8.7% <b>▼</b>	-1,077	Traffic	84.8%	82.2%
2024	Civil	1,304	9%	17.4% ▲	+193	Civil	7.6%	9.4%
2023	<b>Civil Commitments</b>	61	0%	22.0% ▲	+11	<b>Civil Commitments</b>	0.3%	0.4%
	GRAND TOTAL	13,805	100%	-5.8% <b>▼</b>	-846	GRAND TOTAL	100%	100%

# Filings by Division & Code

Division	Case Type Description	Code	Summary	Change	% Change	Absolute Change
Criminal	Misdemeanor	M	756	<b>A</b>	+8.2%	+57
Criminal	Felony	F	179	▼	-18.6%	-41
	Show Cause	SC	59	<b>A</b>	+34.1%	+15
	Capias	CA	52	▼	-13.3%	-8
	Civil Violation	CV	47	<b>A</b>	+6.8%	+3
	Motion	MO	1	<b>A</b>	-	+1
	Restricted Operators License	RL	1	$\leftrightarrow$		_
	Total		1,095	<b>A</b>	2.5%	+27
Traffic	Infraction	I	9,480	▼	-9.7%	-1,017
Hailic	Misdemeanor	M	1,759	▼	-4.9%	-91
	Show Cause	SC	49	<b>A</b>	+6.5%	+3
	Capias	CA	47	<b>A</b>	+261.5%	+34
	Felony	F	9	▼	-25.0%	-3
	Civil Violation	CV	1	▼	-50.0%	-1
	Restricted Operators License	RL	0		-100.0%	-2
	Total		11,345	▼	-8.7%	-1,077
Civil	Warrant in Debt	WD	689	<b>A</b>	+37.8%	+189
CIVII	Garnishment	GA	237	<b>A</b>	+0.4%	+1
	Unlawful Detainer	UD	88	▼	-11.1%	-11
	Admin License	AL	65	<b>A</b>	+18.2%	+10
	Other	ОТ	55	<b>A</b>	+22.2%	+10
	Overweight	OC	36	▼	-34.5%	-19
	Protective Order	PO	28	<b>A</b>	+12.0%	+3
	Preliminary Protective Order	PP	27	<b>A</b>	+12.5%	+3
	Interrogatory	IN	20	<b>A</b>	+11.1%	+2
	Impoundment	IM	18	<b>A</b>	+20.0%	+3
	Show Cause	SC	16	<b>A</b>	-	+16
	Bond Forfeiture	BF	8	<b>A</b>	+300.0%	+6
	Detinue	DT	5	▼	-50.0%	-5
	Motor Carrier	MC	5	▼	-54.5%	-6
	Abstract	AJ	2	<b>V</b>	-81.8%	-9
	Counter Claim	СС	2		-	+2
	Tenants Assertion	TA	2	▼	-33.3%	-1
	Petition to Require Blood Test	ВТ	1	<u> </u>	-	+1
	Petition-Restore Arms	PR	0	<u> </u>	-100.0%	-2
	Total		1,304		17.4%	+193
Civil	Temporary Detention Order	TD	39	<b>A</b>	+69.6%	+16
Commitments	Emergency Custody Order	EC	21	$\leftrightarrow$		-
	Mental Commitment	MC	1_		-83.3%	<u>-5</u>
	Total		61	<b>A</b> .	22.0%	+11
	GRAND TOTAL		13,805	▼	-5.8%	-846

Category	Summary	Change	% Change	Absolute Change
Felony	188	▼	-19.0%	-44
Garnishment	257	<b>A</b>	+1.2%	+3
General Civil	703	▼	+35.2%	+183

<sup>\*</sup> Compared to same time period as previous year

<sup>\*\*</sup> Case Type Categories are defined in the 2017 Virginia Judicial Workload Assessment

# CPSS - GCMS CASELOAD STATISTICS OF THE GENERAL DISTRICT COURTS January 2024 thru December 2024 Filings (Compared to January 2023 thru December 2023)

**Botetourt**District: 25 FIPS: 023

Infraction/Civil Violation	9,569	▼	-9.8%	-1,040
Landlord /Tenant	90	▼	-11.8%	-12
Misdemeanor	2,516	▼	-1.4%	-36
Other	427	<b>A</b>	+28.2%	+94
Protective Orders	55	<b>A</b>	+12.2%	+6
GRAND TOTAL	13,805	▼	-5.8%	-846

<sup>\*</sup> Compared to same time period as previous year

<sup>\*\*</sup> Case Type Categories are defined in the 2017 Virginia Judicial Workload Assessment

**Buena Vista** 

January 2024 thru December 2024 Filings (Compared to January 2023 thru December 2023)

District: 25 FIPS: 530



# Filings by Division & Code

Division	Case Type Description	Code	Summary	Change	% Change	Absolute Change
Criminal	Misdemeanor	M	162	▼	-11.0%	-20
Criminal	Felony	F	37	▼	-64.8%	-68
	Show Cause	SC	18	<b>A</b>	+63.6%	+
	Capias	CA	12	▼	-52.0%	-1
	Civil Violation	CV	6	▼	-33.3%	-(
	Total		235	▼	-29.2%	-9
Traffic	Infraction	I	501	▼	-56.7%	-65
	Misdemeanor	M	142	▼	-45.4%	-11
	Capias	CA	33	▼	-38.9%	-2
	Show Cause	SC	9	<b>A</b>	+350.0%	+
	Felony	F	5	$\leftrightarrow$		
	Civil Violation	CV	0		-100.0%	_
	Total		690	▼	-53.4%	-79
GIVII Ga Ur Ot Ac Pr Pr At Im	Warrant in Debt	WD	134	<b>A</b>	+86.1%	+6
	Garnishment	GA	78	▼	-17.9%	-1
	Unlawful Detainer	UD	56	▼	-31.7%	-2
	Other	OT	22	▼	-12.0%	-
	Admin License	AL	14	<b>A</b>	+7.7%	+
	Preliminary Protective Order	PP	8	<b>A</b>	+14.3%	+
	Protective Order	PO	6	<b>A</b>	+100.0%	+
	Abstract	AJ	2	<b>A</b>	-	+;
	Impoundment	IM	2	<b>A</b>	-	+ 2
	Show Cause	SC	2	$\leftrightarrow$		
	Bond Forfeiture	BF	1	$\leftrightarrow$		
	Capias	CA	1	<b>A</b>	-	+ ^
	Detinue	DT	1	<b>A</b>	-	+
Interrogatory Tenants Assertion Total	Interrogatory	IN	1	<b>A</b>	-	+ '
		TA	1	$\leftrightarrow$		
	Total		329	<b>A</b>	9.3%	+28
Civil	Temporary Detention Order	TD	13	▼	-31.6%	-6
ommitments	Emergency Custody Order	EC	3		-50.0%	-3
	Total		16	▼	-36.0%	-9
GRAND TOTAL						-868

Category	Summary	Change	% Change	Absolute Change
Felony	42	▼	-61.8%	-68
Garnishment	79	<b>A</b>	-16.8%	-16
General Civil	135	<b>A</b>	+87.5%	+63
Infraction/Civil Violation	507	▼	-56.6%	-661
Landlord /Tenant	57	▼	-31.3%	-26
Misdemeanor	304	▼	-31.2%	-138
Other	132	<b>_</b>	-16.5%	-26
Protective Orders	14	<b>A</b>	+40.0%	+4
GRAND TOTAL	1,270	▼	-40.6%	-868

<sup>\*</sup> Compared to same time period as previous year

<sup>\*\*</sup> Case Type Categories are defined in the 2017 Virginia Judicial Workload Assessment

**Buena Vista**District: 25 FIPS: 530

January 2024 thru December 2024 Filings (Compared to January 2023 thru December 2023)

<sup>\*</sup> Compared to same time period as previous year

<sup>\*\*</sup> Case Type Categories are defined in the 2017 Virginia Judicial Workload Assessment

January 2024 thru December 2024 Filings (Compared to January 2023 thru December 2023)

Craig
District: 25 FIPS: 045



#### Filings by Division & Code

Division	Case Type Description	Code	Summary	Change	% Change	Absolute Change
Criminal	Misdemeanor	M	85	▼	-20.6%	-22
Criminai	Felony	F	34	<b>A</b>	+54.5%	+12
	Show Cause	SC	9	▼	-10.0%	-1
	Civil Violation	CV	2	$\Leftrightarrow$		-
	Capias	CA	1	▼	-87.5%	-7
	Total		131	▼	-12.1%	-18
Traffic	Infraction	I	643	<b>A</b>	+25.3%	+130
Hailic	Misdemeanor	M	81	▼	-6.9%	-6
	Show Cause	SC	6	<b>A</b>	+500.0%	+5
	Capias	CA	3	▼	-40.0%	-2
	Restricted Operators License	RL	0	▼	-100.0%	-3
	Total		733	<b>A</b>	20.4%	+124
Civil	Warrant in Debt	WD	101	<b>A</b>	+50.7%	+34
CIVII	Garnishment	GA	30	<b>A</b>	+30.4%	+7
	Unlawful Detainer	UD	20	<b>A</b>	+5.3%	+1
	Admin License	AL	8	▼	-11.1%	-1
	Other	OT	6	▼	-40.0%	-4
	Interrogatory	IN	5	<b>A</b>	-	+5
	Detinue	DT	3	<b>A</b>	-	+3
	Preliminary Protective Order	PP	3	<b>A</b>	+50.0%	+1
	Protective Order	PO	3	<b>A</b>	+50.0%	+1
	Impoundment	IM	2	▼	-50.0%	-2
	Tenants Assertion	TA	1	▼	-85.7%	-6
	Total		182	<b>A</b>	27.3%	+39
Civil	Emergency Custody Order	EC	2	$\leftrightarrow$		-
Commitments	Temporary Detention Order	TD	2	▼	-33.3%	-1
Commitments	Total		4	▼	-20.0%	-1
	GRAND TOTAL		1,050	<b>A</b>	15.9%	+144

Category	Summary	Change	% Change	Absolute Change
Felony	34	<b>A</b>	+54.5%	+12
Garnishment	35	<b>A</b>	+52.2%	+12
General Civil	105	<b>A</b>	+54.4%	+37
Infraction/Civil Violation	645	<b>A</b>	+25.2%	+130
Landlord /Tenant	21	▼	-19.2%	-5
Misdemeanor	166	▼	-15.7%	-31
Other	38	<b>A</b>	-25.5%	-13
Protective Orders	6	<b>A</b>	+50.0%	+2
GRAND TOTAL	1.050		15.9%	+144

<sup>\*</sup> Compared to same time period as previous year

<sup>\*\*</sup> Case Type Categories are defined in the 2017 Virginia Judicial Workload Assessment

**Highland**District: 25 FIPS: 091

January 2024 thru December 2024 Filings (Compared to January 2023 thru December 2023)

2024 Overall GRAND TOTAL Distribution of Caseload Change\* Percentage (%) of Caseload 2023 7.2% 2024 -11 7% Criminal Criminal 6.8% 56 -6.7% **▼** -4 826 85% 84.6% 699 -3.1% **▼** -22 86.1% Civil Civil 70 8% 34.6% ▲ +18 6.2% 8.5% 2024 ■ **Civil Commitments** 0% -75.0% **▼** 2023 -3 **Civil Commitments** 0.5% 0.1% **GRAND TOTAL** 100% -11 826 -1.3% **▼ GRAND TOTAL** 100% 100%

#### Filings by Division & Code

Division	Case Type Description	Code	Summary	Change	% Change	Absolute Change
Criminal	Misdemeanor	M	44	<b>A</b>	+41.9%	+13
Criminal	Felony	F	5	▼	-78.3%	-18
	Capias	CA	3	<b>A</b>	-	+3
	Show Cause	SC	3	▼	-25.0%	-1
	Civil Violation	CV	1	▼	-50.0%	-1
	Total		56	▼	-6.7%	-4
Traffic	Infraction	I	626	▼	-5.2%	-34
Haine	Misdemeanor	M	70	<b>A</b>	+20.7%	+12
	Capias	CA	3	<b>A</b>	+200.0%	+2
	Felony	F	0	▼	-100.0%	-1
	Restricted Operators License	RL	0	▼	-100.0%	-1
	Total		699	▼	-3.1%	-22
Civil	Warrant in Debt	WD	42	<b>A</b>	+35.5%	+11
CIVII	Garnishment	GA	9	▼	-35.7%	-5
	Unlawful Detainer	UD	8	<b>A</b>	+300.0%	+6
	Other	OT	3	<b>A</b>	+200.0%	+2
	Admin License	AL	2	<b>A</b>	-	+2
	Preliminary Protective Order	PP	2	<b>A</b>	+100.0%	+1
	Protective Order	PO	2	<b>A</b>	+100.0%	+1
	Abstract	AJ	1	<b>A</b>	-	+1
	Show Cause	SC	1	<b>A</b>	-	+1
	Counter Claim	CC	0	▼	-100.0%	-1
	Detinue	DT	0	▼	-100.0%	-1
	Total		70	<b>A</b>	34.6%	+18
Civil	Temporary Detention Order	TD	1	▼	-66.7%	-2
ommitments	Emergency Custody Order	EC	0	▼	-100.0%	-1
omminuments	Total		1	▼	-75.0%	-3
	GRAND TOTAL		826	▼	-1.3%	-11

Category	Summary	Change	% Change	Absolute Change
Felony	5	▼	-79.2%	-19
Garnishment	9	▼	-35.7%	-5
General Civil	42	▼	+31.3%	+10
Infraction/Civil Violation	627	▼	-5.3%	-35
Landlord /Tenant	8	<b>A</b>	+300.0%	+6
Misdemeanor	114	▼	+26.7%	+24
Other	17	<b>A</b>	+54.5%	+6
Protective Orders	4	<b>A</b>	+100.0%	+2
GRAND TOTAL	826	▼	-13%	-11

<sup>\*</sup> Compared to same time period as previous year

<sup>\*\*</sup> Case Type Categories are defined in the 2017 Virginia Judicial Workload Assessment

**Rockbridge**District: 25 FIPS: 163

January 2024 thru December 2024 Filings (Compared to January 2023 thru December 2023)

2024 Overall GRAND TOTAL	Distribution of Caseload	1		Change* Percentage (%) of Caseload		Percentage (%) of Caseload		
9,809 -116	Criminal Traffic	1,363 7,066	14% 72%	5.5% <b>▲</b> -4.1% ▼	+71 -302	Criminal Traffic	2023 13.0% 74.2%	2024 13.9% 72.0%
2024 2023	Civil Commitments	1,276 104	13%	10.6% ▲ -6.3% ▼	+122	Civil Commitments	11.6% 1.1%	13.0% 1.1%
2023	GRAND TOTAL	9,809	100%	-1.2% ▼	-116	GRAND TOTAL	100%	100%

# Filings by Division & Code

Division	Case Type Description	Code	Summary	Change	% Change	Absolute Change
Cuincinal	Misdemeanor	M	852	<b>A</b>	+16.1%	+118
Criminal	Felony	F	316	<b>V</b>	-14.4%	-53
	Capias	CA	135	<b>A</b>	+16.4%	+19
	Show Cause	SC	39	$\leftrightarrow$		-
	Civil Violation	CV	21	▼	-34.4%	-11
	Motion	MO	0	▼	-100.0%	-2
	Total		1,363	<b>A</b>	5.5%	+71
Traffic	Infraction	I	5,423	<b>A</b>	+3.8%	+199
Hairic	Misdemeanor	M	1,569	▼	-22.5%	-456
	Capias	CA	43	▼	-29.5%	-18
	Felony	F	18	▼	-21.7%	-5
	Show Cause	SC	10	▼	-70.6%	-24
	Civil Violation	CV	3	<b>A</b>	-	+3
	Other	0	0	▼	-100.0%	-1
	Total		7,066	▼	-4.1%	-302
Civil	Warrant in Debt	WD	568	<b>A</b>	+33.3%	+142
CIVII	Garnishment	GA	292	▼	-6.1%	-19
	Unlawful Detainer	UD	108	▼	-19.4%	-26
	Other	OT	88	▼	+31.3%	+21
	Detinue	DT	63	▼	-32.3%	-30
	Preliminary Protective Order	PP	43	<b>A</b>	+48.3%	+14
	Admin License	AL	35	<b>A</b>	+45.8%	+11
	Protective Order	PO	24	<b>A</b>	+26.3%	+5
	Show Cause	SC	16	<b>A</b>	+23.1%	+3
	Abstract	AJ	9	<b>A</b>	+50.0%	+3
	Impoundment	IM	7	<b>A</b>	+75.0%	+3
	Interrogatory	IN	4	▼	-60.0%	-6
	Bond Forfeiture	BF	3	▼	-57.1%	-4
	Counter Claim	CC	3	<b>A</b>	-	+3
	Overweight	OC	3	▼	-25.0%	-1
	Petition-Restore Arms	PR	3	<b>A</b>	-	+3
	Tenants Assertion	TA	3	<b>A</b>	+50.0%	+1
	Zoning Violation	ZO	3	$\leftrightarrow$		-
	Capias	CA	1	<b>A</b>	-	+1
	Motion for Judgment	MJ	0	▼	-100.0%	-2
	Total		1,276		10.6%	+122
Civil	Temporary Detention Order	TD	63	▼	-10.0%	-7
Commitments	Emergency Custody Order	EC	40	▼	-2.4%	-1
	Medical Emergency Temporary Detention Order	MT	1_		-	+1
	Total		104	▼	-6.3%	-7
	GRAND TOTAL		9,809	▼	-1.2%	-116

Category	Summary	Change	% Change	Absolute Change
Felony	334	▼	-14.8%	-58
Garnishment	296	▼	-7.8%	-25
General Civil	635	<b>A</b>	+21.2%	+111

<sup>\*</sup> Compared to same time period as previous year

<sup>\*\*</sup> Case Type Categories are defined in the 2017 Virginia Judicial Workload Assessment

January 2024 thru December 2024 Filings (Compared to January 2023 thru December 2023)

Roc	kbridge
District: 25	FIPS: 163

Protective Orders  GRAND TOTAL	9,809	<b>A</b>	+39.6%	+19
Other	492	<b>A</b>	+2.3%	+11
Misdemeanor	2,424	▼	-12.2%	-338
Landlord /Tenant	111	<b>A</b>	-18.4%	-25
Infraction/Civil Violation	5,450	<b>A</b>	+3.6%	+189

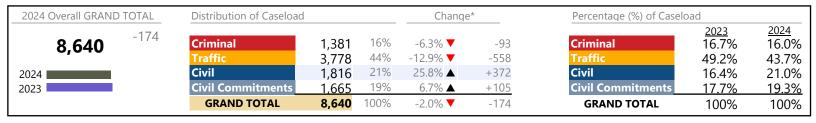
<sup>\*</sup> Compared to same time period as previous year

<sup>\*\*</sup> Case Type Categories are defined in the 2017 Virginia Judicial Workload Assessment

Staunton

January 2024 thru December 2024 Filings (Compared to January 2023 thru December 2023)

District: 25 FIPS: 790



#### Filings by Division & Code

Division	Case Type Description	Code	Summary	Change	% Change	Absolute Change
Criminal	Misdemeanor	M	751	<b>A</b>	+4.5%	+32
Criminal	Felony	F	335	▼	-29.9%	-143
	Capias	CA	166	<b>A</b>	+2.5%	+4
	Show Cause	SC	69	<b>A</b>	+9.5%	+(
	Civil Violation	CV	56	<b>A</b>	+43.6%	+17
	Motion	MO	2	▼	-83.3%	-1(
	Restricted Operators License	RL	2	<b>A</b>	+100.0%	+ ´
	Total		1,381	▼	-6.3%	-93
Traffic	Infraction	I	3,067	▼	-10.7%	-368
Hairic	Misdemeanor	M	523	▼	-18.7%	-120
	Capias	CA	119	▼	-27.4%	-45
	Other	0	30	▼	-46.4%	-26
	Show Cause	SC	24	<b>A</b>	+14.3%	+3
	Felony	F	12	<b>A</b>	+9.1%	+1
	Restricted Operators License	RL	2	<b>A</b>	+100.0%	+ 1
	Motion	MO	1	▼	-50.0%	-1
	Civil Violation	CV	0	▼	-100.0%	-3
	Total		3,778	▼	-12.9%	-558
Civil	Warrant in Debt	WD	750	<b>A</b>	+73.2%	+317
CIVII	Garnishment	GA	475	<b>A</b>	+8.7%	+38
	Unlawful Detainer	UD	229	▼	-7.3%	-18
	Other	OT	76	<b>A</b>	+38.2%	+21
	Preliminary Protective Order	PP	57	<b>A</b>	+67.6%	+23
	Protective Order	PO	45	<b>A</b>	+60.7%	+17
	Detinue	DT	41	<b>A</b>	+7.9%	+3
	Interrogatory	IN	38	▼	-30.9%	-17
	Abstract	AJ	29	<b>A</b>	+26.1%	+6
	Show Cause	SC	27	▼	-38.6%	-17
	Admin License	AL	26	$\Leftrightarrow$		-
	Impoundment	IM	7	$\Leftrightarrow$		-
	Motion for Judgment	MJ	5	▼	-16.7%	-1
	Counter Claim	CC	4	<b>A</b>	+300.0%	+3
	Petition-Restore Arms	PR	3	<b>A</b>	+200.0%	+2
	Tenants Assertion	TA	3	<b>A</b>	-	+3
	Capias	CA	1	▼	-85.7%	-6
	Bond Forfeiture	BF	0	▼	-100.0%	-1
	Cross Claim	CR	Õ	▼	-100.0%	-1
	Total		1,816	<b>A</b> .	25.8%	+372
Civil	Mental Commitment	MC	1,087	<b>A</b>	+15.6%	+147
	Other	ОТ	346	▼	-3.4%	-12
ommitments	Temporary Detention Order	TD	131	▼	-16.0%	-25
	Emergency Custody Order	EC	62	▼	-16.2%	-12
	Petition	PT	39	<b>A</b>	+21.9%	+ 7
	Total		1,665	<b>A</b>	6.7%	+105

<sup>\*</sup> Compared to same time period as previous year

<sup>\*\*</sup> Case Type Categories are defined in the 2017 Virginia Judicial Workload Assessment

**Staunton**District: 25 FIPS: 790

January 2024 thru December 2024 Filings (Compared to January 2023 thru December 2023)

Filings by Major Case Category**				
Category	Summary	Change	% Change	Absolute Change
Felony	347	▼	-29.0%	-142
Garnishment	513	▼	+4.3%	+21
General Civil	803	<b>A</b>	+67.3%	+323
Infraction/Civil Violation	3,153	▼	-10.8%	-380
Involuntary Civil Commitments	385	<b>A</b>	-1.3%	-5
Landlord /Tenant	232	<b>A</b>	-6.1%	-15
Misdemeanor	1,278	<b>A</b>	-6.3%	-86
Other	1,827	▼	+4.0%	+70
Protective Orders	102	<b>A</b>	+64.5%	+40
GRAND TOTAL	8,640	▼	-2.0%	-174

<sup>\*</sup> Compared to same time period as previous year

<sup>\*\*</sup> Case Type Categories are defined in the 2017 Virginia Judicial Workload Assessment

**Waynesboro**District: 25 FIPS: 820

January 2024 thru December 2024 Filings (Compared to January 2023 thru December 2023)

2024 Overall GRAND TOTAL	Distribution of Caseload			Change*		Percentage (%) of Caseload		
<b>6,172</b> +498	Criminal Traffic	1,103 1,480	18% 24%	7.1% ▲ 17.6% ▲	+73 +222	Criminal Traffic	2023 18.2% 22.2%	2024 17.9% 24.0%
2024	Civil	3,434	56%	6.0% ▲	+193	Civil	57.1%	55.6%
2023	<b>Civil Commitments</b>	155	3%	6.9% ▲	+10	<b>Civil Commitments</b>	2.6%	2.5%
	GRAND TOTAL	6,172	100%	8.8% ▲	+498	GRAND TOTAL	100%	100%

# Filings by Division & Code

Division	Case Type Description	Code	Summary	Change	% Change	<b>Absolute Change</b>
Criminal	Misdemeanor	M	640	<b>A</b>	+29.0%	+144
Cililina	Felony	F	284	▼	-12.1%	-39
	Capias	CA	120	▼	-25.9%	-42
	Show Cause	SC	48	<b>A</b>	+17.1%	+7
	Civil Violation	CV	11	<b></b>	+37.5%	+3
	Total		1,103	<b>A</b>	7.1%	+73
Traffic	Infraction	I	925	<b>A</b>	+20.8%	+159
Hanne	Misdemeanor	M	407	<b>A</b>	+15.0%	+53
	Capias	CA	98	<b>A</b>	+53.1%	+34
	Show Cause	SC	27	▼	-32.5%	-13
	Felony	F	11	▼	-8.3%	-1
	Civil Violation	CV	9	▼	-10.0%	-1
	Restricted Operators License	RL	3	▼	-75.0%	-9
	Total		1,480	<b>A</b>	17.6%	+222
Civil	Warrant in Debt	WD	1,982	<b>A</b>	+7.0%	+130
CIVII	Garnishment	GA	644	<b>A</b>	+29.1%	+145
	Unlawful Detainer	UD	319	▼	-22.2%	-91
	Detinue	DT	169	▼	-3.4%	-6
	Other	ОТ	97	<b>A</b>	+3.2%	+3
	Preliminary Protective Order	PP	64	<b>A</b>	+1.6%	+1
	Interrogatory	IN	33	▼	-2.9%	-1
	Admin License	AL	32	<b>A</b>	+18.5%	+5
	Show Cause	SC	30	$\leftrightarrow$		-
	Protective Order	PO	22	<b>A</b>	+22.2%	+4
	Abstract	AJ	20	<b>A</b>	+42.9%	+6
	Motion for Judgment	MJ	6	▼	-14.3%	-1
	Impoundment	IM	5	▼	-50.0%	-5
	Capias	CA	4	<b>A</b>	+100.0%	+2
	Detinue Seizure	DZ	4	<b>A</b>	-	+4
	Counter Claim	CC	2	$\leftrightarrow$		-
	Tenants Assertion	TA	1	▼	-50.0%	-1
	Bond Forfeiture	BF	0	▼	-100.0%	-1
	Petition-Restore Arms	PR	0	▼	-100.0%	-1
	Total		3,434	<u> </u>	6.0%	+193
Civil	Temporary Detention Order	TD	109	<b>A</b>	+0.9%	+1
Commitments	Emergency Custody Order	EC	46		+24.3%	+9
	Total		155	<b>A</b>	6.9%	+10
	GRAND TOTAL		6,172	<b>A</b>	8.8%	+498

Category	Summary	Change	% Change	<b>Absolute Change</b>
Felony	295	▼	-11.9%	-40
Garnishment	677	<b>A</b>	+27.0%	+144
General Civil	2,164	<b>A</b>	+6.2%	+126
Infraction/Civil Violation	945	<b>A</b>	+20.5%	+161
Landlord /Tenant	320	▼	-22.3%	-92

<sup>\*</sup> Compared to same time period as previous year

<sup>\*\*</sup> Case Type Categories are defined in the 2017 Virginia Judicial Workload Assessment

# CPSS - GCMS CASELOAD STATISTICS OF THE GENERAL DISTRICT COURTS January 2024 thru December 2024 Filings (Compared to January 2023 thru December 2023)

**Waynesboro**District: 25 FIPS: 820

Misdemeanor	1,050	▼	+21.8%	+188
Other	635	<b>A</b>	+1.0%	+6
Protective Orders	86	<b>A</b>	+6.2%	+5
GRAND TOTAL	6,172	<b>A</b>	8.8%	+498

<sup>\*</sup> Compared to same time period as previous year

<sup>\*\*</sup> Case Type Categories are defined in the 2017 Virginia Judicial Workload Assessment

January 2024 thru December 2024 Filings (Compared to January 2023 thru December 2023)

Clarke
District: 26 FIPS: 043

2024 Overall GRAND TOTAL Distribution of Caseload Change\* Percentage (%) of Caseload 2024 2023 +877 8% 7.8% -10.0% **T** Criminal Criminal 370 -41 10.6% 4,752 3,915 82% 25.5% ▲ +796 80.5% 82.4% Civil Civil 454 10% 35.9% ▲ +1208.6% 9.6% 2024 ■ **Civil Commitments** 0% 18.2% ▲ 2023 **Civil Commitments** 0.3% 0.3% 13 +2 +877 **GRAND TOTAL** 4,752 100% 22.6% ▲ **GRAND TOTAL** 100% 100%

#### Filings by Division & Code

Division	Case Type Description	Code	Summary	Change	% Change	Absolute Change
Ciminal	Misdemeanor	M	239	▼	-16.4%	-47
Criminal	Felony	F	55	A	+22.2%	+10
	Show Cause	SC	33	▼	-10.8%	-4
	Civil Violation	CV	16	▼	-20.0%	-4
	Capias	CA	15	<b>A</b>	+7.1%	+1
	Motion	MO	6	<b>A</b>	+50.0%	+2
	Restricted Operators License	RL	6	<b>A</b>	+20.0%	+1
	Total		370	▼	-10.0%	-41
Traffic	Infraction	I	3,294	<b>A</b>	+28.1%	+722
Hairic	Misdemeanor	M	595	<b>A</b>	+11.0%	+59
	Show Cause	SC	10	<b>A</b>	+233.3%	+7
	Capias	CA	7	<b>A</b>	+133.3%	+4
	Felony	F	7	<b>A</b>	+40.0%	+2
	Civil Violation	CV	1	<b>A</b>	-	+1
	Motion	MO	1		_	+1
	Total		3,915	<b>A</b>	25.5%	+796
Civil	Warrant in Debt	WD	242	<b>A</b>	+57.1%	+88
CIVII	Garnishment	GA	78	▼	-6.0%	-5
	Admin License	AL	70	<b>A</b>	+79.5%	+31
	Unlawful Detainer	UD	26	▼	-21.2%	-7
	Other	ОТ	10	▼	-9.1%	-1
	Impoundment	IM	7	<b>A</b>	+75.0%	+3
	Preliminary Protective Order	PP	5	<b>A</b>	+150.0%	+3
	Bond Forfeiture	BF	4	<b>A</b>	+100.0%	+2
	Protective Order	PO	4	<b>A</b>	+100.0%	+2
	Detinue	DT	3	<b>A</b>	+200.0%	+2
	Restricted Operators License	RL	2	<b>A</b>	-	+2
	Abstract	AJ	1	<b>A</b>	-	+1
	Motion for Judgment	MJ	1	<b>A</b>	-	+1
	Tenants Assertion	TA	1	<b>A</b>	-	+1
	Interrogatory	IN	0	▼	-100.0%	-2
	Show Cause	SC	0		-100.0%	-1
	Total		454	<b>A</b>	35.9%	+120
Civil	Temporary Detention Order	TD	9	▼	-10.0%	-1
Commitments	Emergency Custody Order	EC	4	<b>A</b>	+300.0%	+3
	Total		13	<b>A</b> .	18.2%	+2
	GRAND TOTAL		4,752	<b>A</b>	22.6%	+877

Category	Summary	Change	% Change	Absolute Change
Felony	62	<b>A</b>	+24.0%	+12
Garnishment	78	▼	-8.2%	-7
General Civil	249	<b>A</b>	+56.6%	+90
Infraction/Civil Violation	3,311	<b>A</b>	+27.7%	+719
Landlord /Tenant	27	<b>A</b>	-18.2%	-6
Misdemeanor	842	<b>A</b>	+1.8%	+15

<sup>\*</sup> Compared to same time period as previous year

<sup>\*\*</sup> Case Type Categories are defined in the 2017 Virginia Judicial Workload Assessment

CPSS - GCMS CASELOAD STATISTICS OF THE GENERAL DISTRICT COURTS
January 2024 thru December 2024 Filings (Compared to January 2023 thru December 2023)

Clarke
District: 26 FIPS: 043

GRAND TOTAL	4,752	<b>A</b>	22.6%	+877
Protective Orders	9	<b>A</b>	+125.0%	+5
Other	174	<b>A</b>	+39.2%	+49

<sup>\*</sup> Compared to same time period as previous year

<sup>\*\*</sup> Case Type Categories are defined in the 2017 Virginia Judicial Workload Assessment

Frederick

January 2024 thru December 2024 Filings (Compared to January 2023 thru December 2023)

District: 26 FIPS: 069

2024 Overall GRAND TOTAL Distribution of Caseload Change\* Percentage (%) of Caseload 2023 17.6% 2024 +2,399 15% 15.2% Criminal Criminal 2,913 -1.0% **▼** -30 19,122 65% 64.7% 12,366 19.1% ▲ +1,98562.1% Civil Civil 3,714 19% 12.8% +422 19.7% 19.4% 2024 **Civil Commitments** 1% 20.6% 🛦 2023 129 +22 **Civil Commitments** 0.6% 0.7% **GRAND TOTAL** 19,122 100% +2,399 14.3% **GRAND TOTAL** 100% 100%

#### Filings by Division & Code

Division	Case Type Description	Code	Summary	Change	% Change	Absolute Change
Crimainal	Misdemeanor	M	1,645	<b>A</b>	+12.8%	+187
Criminal	Felony	F	616	▼	-28.7%	-248
	Show Cause	SC	290	<b>A</b>	+17.4%	+43
	Capias	CA	282	▼	-1.7%	-5
	Civil Violation	CV	80	▼	-8.0%	-7
	Total		2,913	▼	-1.0%	-30
Traffic	Infraction	I	9,676	<b>A</b>	+21.2%	+1,690
Harric	Misdemeanor	M	2,458	<b>A</b>	+12.0%	+264
	Capias	CA	107	▼	-2.7%	-3
	Show Cause	SC	67	<b>A</b>	+59.5%	+25
	Felony	F	53	<b>A</b>	+20.5%	+9
	Civil Violation	CV	4	<b>A</b>	+33.3%	+1
	Other	0	1	▼	-50.0%	-1
	Total		12,366	<b>A</b>	19.1%	+1,985
Civil	Warrant in Debt	WD	1,759	<b>A</b>	+33.6%	+442
Civii	Garnishment	GA	1,030	<b>A</b>	+9.8%	+92
	Unlawful Detainer	UD	236	▼	-10.3%	-27
	Admin License	AL	170	▼	-20.6%	-44
	Other	OT	96	<b>A</b>	+41.2%	+28
	Overweight	OC	75	▼	-30.6%	-33
	Motor Carrier	MC	71	▼	-25.3%	-24
	Protective Order	PO	64	<b>A</b>	+20.8%	+11
	Preliminary Protective Order	PP	60	<b>A</b>	+25.0%	+12
	Show Cause	SC	44	<b>A</b>	+10.0%	+4
	Abstract	AJ	26	▼	-38.1%	-16
	Interrogatory	IN	24	<b>A</b>	+71.4%	+10
	Bond Forfeiture	BF	22	$\leftrightarrow$		-
	Impoundment	IM	21	▼	-58.0%	-29
	Detinue	DT	8	▼	-20.0%	-2
	Petition-Restore Arms	PR	6	<b>A</b>	+500.0%	+5
	Capias	CA	1	$\leftrightarrow$		-
	Tenants Assertion	TA	1	▼	-50.0%	-1
	Counter Claim	СС	0	▼	-100.0%	-1
	Motion for Judgment	MJ	0	▼	-100.0%	-1
	Restricted Operators License	RL	0	<u> </u>	-100.0%	-4
	Total		3,714		12.8%	+422
Civil	Temporary Detention Order	TD	85	<b>A</b>	+18.1%	+13
Commitments	Emergency Custody Order	EC	43	<b>A</b>	+22.9%	+8
	Medical Emergency Custody Order	ME	1_		-	+1
	Total		129	<b>A</b>	20.6%	+22
	GRAND TOTAL		19,122	<b>A</b>	14.3%	+2,399

Category	Summary	Change	% Change	Absolute Change
Felony	669	▼	-26.3%	-239
Garnishment	1,054	<b>A</b>	+10.7%	+102
General Civil	1,781	<b>A</b>	+32.6%	+438

<sup>\*</sup> Compared to same time period as previous year

<sup>\*\*</sup> Case Type Categories are defined in the 2017 Virginia Judicial Workload Assessment

January 2024 thru December 2024 Filings (Compared to January 2023 thru December 2023)

**Frederick**District: 26 FIPS: 069

GRAND TOTAL	19,122	<b>A</b>	14.3%	+2,399
Protective Orders	124	<b>A</b>	+22.8%	+23
Other	1,247	<b>A</b>	+2.5%	+30
Misdemeanor	4,103	▼	+12.2%	+447
Landlord /Tenant	237	▼	-10.6%	-28
Infraction/Civil Violation	9,907	▼	+19.6%	+1,626

<sup>\*</sup> Compared to same time period as previous year

<sup>\*\*</sup> Case Type Categories are defined in the 2017 Virginia Judicial Workload Assessment

January 2024 thru December 2024 Filings (Compared to January 2023 thru December 2023)

**Page** 

FIPS: 139 District: 26

_ 2024 Overall GRAND TOTAL_	Distribution of Caseload			Chang	e*	Percentage (%) of Caseload		
<b>6,647</b> +689	Criminal Traffic	807 4.506	12% 68%	-27.4% <b>▼</b> 28.5% <b>▲</b>	-304 +1,000	Criminal Traffic	<u>2023</u> 18.6% 58.8%	2024 12.1% 67.8%
2024	Civil	1,256	19%	-2.3% <b>▼</b>	-30	Civil	21.6%	18.9%
2023	<b>Civil Commitments</b>	78	1%	41.8% ▲	+23	<b>Civil Commitments</b>	0.9%	1.2%
	GRAND TOTAL	6,647	100%	11.6% ▲	+689	GRAND TOTAL	100%	100%

# Filings by Division & Code

Division	Case Type Description	Code	Summary	Change	% Change	<b>Absolute Change</b>
Criminal	Misdemeanor	M	380	▼	-30.3%	-165
Criminai	Felony	F	285	▼	-28.4%	-113
	Show Cause	SC	74	<b>A</b>	+2.8%	+2
	Capias	CA	45	▼	-26.2%	-16
	Civil Violation	CV	22	▼	-31.3%	-10
	Motion	MO	1	$\Leftrightarrow$		-
	Restricted Operators License	RL	0	▼	-100.0%	-2
	Total		807	▼	-27.4%	-304
Traffic	Infraction	I	3,656	<b>A</b>	+36.9%	+986
Hailic	Misdemeanor	M	812	<b>A</b>	+5.0%	+39
	Show Cause	SC	23	▼	-14.8%	-4
	Capias	CA	9	▼	-52.6%	-10
	Felony	F	6	▼	-60.0%	-9
	Restricted Operators License	RL	0	▼	-100.0%	-2
	Total		4,506	<b>A</b>	28.5%	+1,000
Civil	Warrant in Debt	WD	569	<b>A</b>	+21.3%	+100
CIVII	Garnishment	GA	376	▼	-2.3%	-9
	Unlawful Detainer	UD	94	▼	-12.1%	-13
	Other	OT	57	<b>_</b>	-18.6%	-13
	Preliminary Protective Order	PP	35	<b>A</b>	+59.1%	+13
	Detinue	DT	27	<b>A</b>	+3.8%	+1
	Protective Order	PO	26	<b>A</b>	+18.2%	+4
	Admin License	AL	24	▼	-20.0%	-6
	Abstract	AJ	14	<b>A</b>	+27.3%	+3
	Impoundment	IM	9	<b>A</b>	+350.0%	+7
	Interrogatory	IN	8	▼	-90.7%	-78
	Show Cause	SC	7	▼	-84.8%	-39
	Overweight	OC	4	<b>A</b>	-	+4
	Counter Claim	CC	3	<b>A</b>	+50.0%	+1
	Motion for Judgment	MJ	2	<b>A</b>	+100.0%	+1
	Petition-Restore Arms	PR	1	▼	-66.7%	-2
	Capias	CA	0	▼	-100.0%	-1
	Restricted Operators License	RL	0	▼	-100.0%	-1
	Tenants Assertion	TA	0	▼	-100.0%	-1
	Third Party Claim	TH	0	▼	-100.0%	-1
	Total		1,256	▼	-2.3%	-30
Civil	Temporary Detention Order	TD	49	<b>A</b>	+69.0%	+20
Commitments	Emergency Custody Order	EC	29	<b>A</b>	+20.8%	+5
	Medical Emergency Temporary Detention Order	MT	0	▼	-100.0%	-1
	Mental Commitment	MC	0		-100.0%	-1
	Total		78	<b>A</b>	41.8%	+23
	GRAND TOTAL		6,647	<b>A</b>	11.6%	+689

<sup>\*</sup> Compared to same time period as previous year

<sup>\*\*</sup> Case Type Categories are defined in the 2017 Virginia Judicial Workload Assessment

January 2024 thru December 2024 Filings (Compared to January 2023 thru December 2023)

Page
District: 26 FIPS: 139

Filings by Major Case Category**				
Category	Summary	Change	% Change	Absolute Change
Felony	291	▼	-29.5%	-122
Garnishment	384	▼	-18.5%	-87
General Civil	603	<b>A</b>	+20.6%	+103
Infraction/Civil Violation	3,682	<b>A</b>	+36.3%	+980
Landlord /Tenant	94	▼	-13.0%	-14
Misdemeanor	1,192	▼	-9.9%	-131
Other	340	▼	-14.4%	-57
Protective Orders	61	<b>A</b>	+38.6%	+17
GRAND TOTAL	6,647	<b>A</b>	11.6%	+689

<sup>\*</sup> Compared to same time period as previous year

<sup>\*\*</sup> Case Type Categories are defined in the 2017 Virginia Judicial Workload Assessment

**Rockingham**District: 26 FIPS: 165

January 2024 thru December 2024 Filings (Compared to January 2023 thru December 2023)

2024 Overall GRAND TOTAL Distribution of Caseload Change\* Percentage (%) of Caseload 2023 16.6% 2024 -847 16% Criminal 16.1% 36,568 Criminal 5,892 -5.3% **▼** -331 55% 54.9% 20,094 -3.3% **T** -689 55.5% Civil Civil 27.2% 9,949 27% 2.4% ▲ +234 26.0% 2024 **Civil Commitments** 2% -8.8% **T** 2023 633 -61 **Civil Commitments** 1.9% <u>1.7%</u> **GRAND TOTAL** 36,568 100% -847 -2.3% **T GRAND TOTAL** 100% 100%

#### Filings by Division & Code

Division	Case Type Description	Code	Summary	Change	% Change	Absolute Change
Criminal	Misdemeanor	M	3,408	<b>A</b>	+4.7%	+153
Criminai	Felony	F	1,456	▼	-23.9%	-458
	Capias	CA	489	▼	-6.5%	-34
	Show Cause	SC	376	▼	-5.3%	-21
	Civil Violation	CV	163	<b>A</b>	+22.6%	+30
	Restricted Operators License	RL	0	▼	-100.0%	-1
	Total		5,892	▼	-5.3%	-331
Traffic	Infraction	I	14,925	▼	-5.7%	-898
Haine	Misdemeanor	M	4,625	▼	-2.1%	-98
	Civil Violation	CV	311	<b>A</b>	+547.9%	+263
	Capias	CA	81	<b>A</b>	+58.8%	+30
	Felony	F	75	<b>A</b>	+11.9%	+8
	Show Cause	SC	69	<b>A</b>	+15.0%	+9
	Restricted Operators License	RL	8	▼	-20.0%	-2
	Other	0	0		-100.0%	-1
	Total		20,094	▼	-3.3%	-689
Civil	Warrant in Debt	WD	5,771	<b>A</b>	+13.4%	+682
C.V.	Garnishment	GA	1,355	▼	-5.9%	-85
	Unlawful Detainer	UD	921	▼	-28.9%	-374
	Admin License	AL	320	<b>A</b>	+22.6%	+59
	Other	OT	252	<b>A</b>	+10.5%	+24
	Impoundment	IM	240	<b>A</b>	+41.2%	+70
	Detinue	DT	217	<b>A</b>	+11.9%	+23
	Interrogatory	IN	176		0.004	-
	Preliminary Protective Order	PP	176		-9.3%	-18
	Bond Forfeiture	BF	155		-1.9%	-3
	Protective Order	PO	145	<u> </u>	-19.9%	-36
	Show Cause	SC	119		-33.1%	-59
	Abstract	AJ	60		-37.5%	-36 -9
	Motion for Judgment	MJ	17	<u> </u>	-34.6%	
	Capias	CA OC	8		-11.1% +500.0%	-1 +5
	Overweight Counter Claim	CC	6	<b>A</b>	-42.9%	-3
	Petition-Restore Arms	PR	4	× A	+33.3%	-5 +1
	Tenants Assertion	TA	4 3	<b>~</b>	-57.1%	-4
	Cross Claim	CR	0	· ·	-100.0%	-1
	Restricted Operators License	RL	0	· ·	-100.0%	-1
	Total		9,949	<u> </u>	2.4%	+234
C: 'I	Temporary Detention Order	TD	256		-6.9%	-19
Civil	Mental Commitment	MC	165	· ·	-10.3%	-19
Commitments	Emergency Custody Order	EC	131	· ·	-10.9%	-16
	Petition	PT	52	Ť	-24.6%	-17
	Other	ОТ	23	•	+27.8%	+5
	Medical Emergency Temporary Detention Order	MT	5	_	+400.0%	+4
	Medical Emergency Custody Order	ME	1	_	- 100,070	+1
	Total		633	<u></u>	-8.8%	-61
	GRAND TOTAL		36,568	▼	-2.3%	-847

 $<sup>\</sup>ensuremath{^{*}}$  Compared to same time period as previous year

<sup>\*\*</sup> Case Type Categories are defined in the 2017 Virginia Judicial Workload Assessment

January 2024 thru December 2024 Filings (Compared to January 2023 thru December 2023)

**Rockingham**District: 26 FIPS: 165

Filings by Major Case Category**				
Category	Summary	Change	% Change	Absolute Change
Felony	1,531	▼	-22.7%	-450
Garnishment	1,531	▼	-5.3%	-85
General Civil	6,053	<b>A</b>	+13.0%	+698
Infraction/Civil Violation	15,405	<b>A</b>	-3.8%	-601
Involuntary Civil Commitments	75	<b>A</b>	-13.8%	-12
Landlord /Tenant	924	▼	-29.0%	-378
Misdemeanor	8,041	▼	+0.6%	+51
Other	2,687	<b>A</b>	-0.6%	-16
Protective Orders	321	▼	-14.4%	-54
GRAND TOTAL	36,568	▼	-2.3%	-847

<sup>\*</sup> Compared to same time period as previous year

<sup>\*\*</sup> Case Type Categories are defined in the 2017 Virginia Judicial Workload Assessment

Shenandoah

FIPS: 171

District: 26

January 2024 thru December 2024 Filings (Compared to January 2023 thru December 2023)

2024 Overall GRAND TOTAL Distribution of Caseload Change\* Percentage (%) of Caseload 2023 12.0% 2024 +1,47611% 11.3% 5.4% ▲ Criminal Criminal 1,548 +79 13,696 73% 73.5% 10,062 15.5% ▲ +1,34771.3% Civil Civil 2,017 15% 2.6% +52 16.1% 14.7% 2024 -2.8% **T Civil Commitments** 1% 2023 **Civil Commitments** 0.6% 0.5% 69 **GRAND TOTAL** 13,696 100% 12.1% 🔺 +1,476**GRAND TOTAL** 100% 100%

#### Filings by Division & Code

Division	Case Type Description	Code	Summary	Change	% Change	Absolute Change
Criminal	Misdemeanor	M	853	<b>A</b>	+10.2%	+79
Criminal	Felony	F	383	<b>A</b>	+1.6%	+6
	Capias	CA	121	▼	-9.0%	-12
	Show Cause	SC	118	<b>A</b>	+9.3%	+10
	Civil Violation	CV	60	▼	-10.4%	-7
	Motion	MO	13	<b>A</b>	+30.0%	+3
	Total		1,548	<b>A</b>	5.4%	+79
Traffic	Infraction	I	7,963	<b>A</b>	+22.0%	+1,436
Hallic	Misdemeanor	M	1,976	▼	-4.2%	-86
	Capias	CA	51	▼	-22.7%	-15
	Show Cause	SC	34	▼	-15.0%	-6
	Felony	F	32	<b>A</b>	+68.4%	+13
	Civil Violation	CV	4	<b>A</b>	+300.0%	+3
	Motion	MO	1	<b>A</b>	-	+1
	Other	0	1_	<b>A</b>	-	+1
	Total		10,062	<b>A</b>	15.5%	+1,347
Civil	Warrant in Debt	WD	989	<b>A</b>	+21.3%	+174
CIVII	Garnishment	GA	555	▼	-5.8%	-34
	Unlawful Detainer	UD	179	▼	-5.8%	-11
	Admin License	AL	67	▼	-2.9%	-2
	Other	ОТ	63	<b>A</b>	-17.1%	-13
	Show Cause	SC	29	▼	-6.5%	-2
	Bond Forfeiture	BF	26	▼	-3.7%	-1
	Preliminary Protective Order	PP	26	▼	-33.3%	-13
	Abstract	AJ	20	▼	-60.0%	-30
	Protective Order	PO	17	▼	-15.0%	-3
	Impoundment	IM	13	<b>A</b>	+44.4%	+4
	Interrogatory	IN	12	▼	-53.8%	-14
	Detinue	DT	9	▼	-35.7%	-5
	Overweight	OC	6	<b>A</b>	+200.0%	+4
	Tenants Assertion	TA	2	<b>A</b>	+100.0%	+1
	Capias	CA	1	↔		-
	Motion for Judgment	MJ	1	▼	-50.0%	-1
	Petition-Restore Arms	PR	1	<b>A</b>	-	+1
	Zoning Violation	ZO	1		-	+1
	Counter Claim	CC	0		-100.0%	-3
	Restricted Operators License	RL	0	<b>▼</b>	-100.0%	-1
	Total		2,017		2.6%	+52
Civil	Temporary Detention Order	TD	38	▼	-17.4%	-8
Commitments	Emergency Custody Order	EC	31		+24.0%	+6
	Total		69	▼	-2.8%	-2
	GRAND TOTAL		13,696	<b>A</b>	12.1%	+1,476

<sup>\*</sup> Compared to same time period as previous year

<sup>\*\*</sup> Case Type Categories are defined in the 2017 Virginia Judicial Workload Assessment

**Shenandoah**District: 26 FIPS: 171

January 2024 thru December 2024 Filings (Compared to January 2023 thru December 2023)

Filings by Major Case Category**				
Category	Summary	Change	% Change	Absolute Change
Felony	415	<b>A</b>	+4.8%	+19
Garnishment	567	▼	-7.8%	-48
General Civil	1,010	<b>A</b>	+21.0%	+175
Infraction/Civil Violation	8,034	<b>A</b>	+21.8%	+1,437
Landlord /Tenant	181	<b>A</b>	-5.2%	-10
Misdemeanor	2,830	<b>A</b>	-0.2%	-7
Other	616	<b>A</b>	-10.7%	-74
Protective Orders	43	▼	-27.1%	-16
GRAND TOTAL	13,696	<b>A</b>	12.1%	+1,476


<sup>\*</sup> Compared to same time period as previous year

<sup>\*\*</sup> Case Type Categories are defined in the 2017 Virginia Judicial Workload Assessment

Warren

January 2024 thru December 2024 Filings (Compared to January 2023 thru December 2023)

District: 26 FIPS: 187



#### Filings by Division & Code

Division	Case Type Description	Code	Summary	Change	% Change	<b>Absolute Change</b>
Criminal	Misdemeanor	M	1,271	<b>A</b>	+15.9%	+174
Criminal	Felony	F	541	<b>A</b>	+2.7%	+14
	Show Cause	SC	152	▼	-9.5%	-16
	Capias	CA	145	▼	-8.2%	-13
	Civil Violation	CV	62	▼	-19.5%	-15
	Restricted Operators License	RL	0		-100.0%	-1
	Total		2,171	<b>A</b>	7.1%	+143
Traffic	Infraction	I	4,065	▼	-4.7%	-201
Hanne	Misdemeanor	M	1,278	<b>A</b>	+4.9%	+60
	Civil Violation	CV	86	<b>A</b>	+4,200.0%	+84
	Show Cause	SC	35	▼	-16.7%	-7
	Capias	CA	34	▼	-34.6%	-18
	Felony	F	18	$\leftrightarrow$		-
	Other	0	1		-	+1
	Total		5,517	▼	-1.4%	-81
Civil	Warrant in Debt	WD	1,161	<b>A</b>	+39.9%	+331
C.V	Garnishment	GA	702	<b>A</b>	+10.4%	+66
	Unlawful Detainer	UD	199	▼	-15.7%	-37
	Impoundment	IM	139	<b>A</b>	+13.9%	+17
	Admin License	AL	108	<b>A</b>	+18.7%	+17
	Other	OT	69	<b>A</b>	+7.8%	+5
	Detinue	DT	53	<b>A</b>	+3.9%	+2
	Show Cause	SC	40	<b>A</b>	+66.7%	+16
	Preliminary Protective Order	PP	37	<b>A</b>	+8.8%	+3
	Interrogatory	IN	29	<b>A</b>	+52.6%	+10
	Protective Order	PO	26	▼	-13.3%	-4
	Abstract	AJ	19	▼	-64.2%	-34
	Bond Forfeiture	BF	10	<b>A</b>	+66.7%	+4
	Overweight	OC	5	<b>A</b>	+150.0%	+3
	Tenants Assertion	TA	4	<b>A</b>	+100.0%	+2
	Counter Claim	CC	2	<b>V</b>	-60.0%	-3
	Petition-Restore Arms	PR	1	<u> </u>	-50.0%	-1
	Capias	CA	0	▼	-100.0%	-3
	Motion for Judgment	MJ	0	▼	-100.0%	-2
	Restricted Operators License	RL	0		-100.0%	-1
	Third Party Claim	TH	0	<u> </u>	-100.0%	-2
	Total		2,604	<u> </u>	17.6%	+389
Civil	Temporary Detention Order	TD	80	▼	-17.5%	-17
Commitments	Emergency Custody Order	EC	47		+27.0%	+10
	Total		127	▼	-5.2%	-7
	GRAND TOTAL		10,419	<b>A</b>	4.5%	+444

Category	Summary	Change	% Change	Absolute Change
Felony	559	<b>A</b>	+2.6%	+14
Garnishment	731	<b>A</b>	+11.6%	+76
General Civil	1,229	▼	+36.9%	+331

<sup>\*</sup> Compared to same time period as previous year

<sup>\*\*</sup> Case Type Categories are defined in the 2017 Virginia Judicial Workload Assessment

CPSS - GCMS CASELOAD STATISTICS OF THE GENERAL DISTRICT COURTS
January 2024 thru December 2024 Filings (Compared to January 2023 thru December 2023)

Warren
District: 26 FIPS: 187

Infraction/Civil Violation	4,219	<b>A</b>	-2.9%	-128
Landlord /Tenant	203	<b>A</b>	-14.7%	-35
Misdemeanor	2,549	▼	+10.0%	+232
Other	866	▼	-4.9%	-45
Protective Orders	63	▼	-1.6%	-1
GRAND TOTAL	10,419	<b>A</b>	4.5%	+444

<sup>\*</sup> Compared to same time period as previous year

<sup>\*\*</sup> Case Type Categories are defined in the 2017 Virginia Judicial Workload Assessment

Winchester District: 26 FIPS: 840

January 2024 thru December 2024 Filings (Compared to January 2023 thru December 2023)

2024 Overall GRAND TOTAL	Distribution of Caseload	d		Chang	e*	Percentage (%) of Caselo		
<b>11,861</b> +1,232	Criminal Traffic	2,783 4.727	23% 40%	20.1% <b>▲</b> 7.6% <b>▲</b>	+466 +333	Criminal Traffic	2023 21.8% 41.3%	2024 23.5% 39.9%
2024	Civil Commitments	3,900	33% 4%	8.8% 🛦	+314	Civil	33.7%	32.9%
2023	GRAND TOTAL	451 11,861	100%	35.8% ▲ 11.6% ▲	+119	Civil Commitments GRAND TOTAL	3.1% 100%	3.8% 100%

# Filings by Division & Code

Division	Case Type Description	Code	Summary	Change	% Change	Absolute Change
Criminal	Misdemeanor	M	1,742	<b>_</b>	+26.0%	+359
Criminal	Felony	F	516		+14.4%	+65
	Capias	CA	260		+0.8%	+2
	Show Cause	SC	228		+28.8%	+51
	Civil Violation	CV	37		-22.9%	-11
	Total		2,783	<b>A</b>	20.1%	+466
Traffic	Infraction	I	3,453		+11.6%	+359
Hallic	Misdemeanor	M	975		-3.2%	-32
	Other	0	216		+10.8%	+21
	Capias	CA	32		-40.7%	-22
	Show Cause	SC	28		+12.0%	+3
	Felony	F	23		+27.8%	+5
	Civil Violation	CV	0		-100.0%	-1
	Total		4,727	_	7.6%	+333
Civil	Warrant in Debt	WD	1,649	<b>A</b>	+24.4%	+323
CIVII	Garnishment	GA	1,327		+3.1%	+40
	Unlawful Detainer	UD	312		-15.9%	-59
	Admin License	AL	169	<b>A</b>	+43.2%	+51
	Abstract	AJ	110	<b>A</b>	+50.7%	+37
	Other	OT	72		-14.3%	-12
	Detinue	DT	63	▼		-51
	Protective Order	PO	54		-1.8%	-1
	Preliminary Protective Order	PP	41		+32.3%	+10
	Impoundment	IM	24		+50.0%	+8
	Interrogatory	IN	24		+60.0%	+9
	Bond Forfeiture	BF	21		-22.2%	-6
	Show Cause	SC	20	▼	-47.4%	-18
	Zoning Violation	ZO	9		011170	-12
	Motion for Judgment	MJ	2	<b>_</b>	+100.0%	+1
	Counter Claim	CC	1	<b>A</b>	-	+1
	Petition-Restore Arms	PR	1	$\leftrightarrow$		-
	Tenants Assertion	TA	1	▼		-5
	Capias	CA	0		-100.0%	-1
	Third Party Claim	TH	0		-100.0%	-1
	Total		3,900	<b>A</b>	8.8%	+314
Civil	Mental Commitment	MC	255		+25.0%	+51
Commitments	Temporary Detention Order	TD	96		+57.4%	+35
Communicine	Emergency Custody Order	EC	72		+46.9%	+23
	Other	ОТ	25	<b>A</b>	+66.7%	+10
	Medical Emergency Temporary Detention Order	MT	3	$\leftrightarrow$		_
	Total		451	<b>A</b>	35.8%	+119
	GRAND TOTAL		11,861	<b>A</b>	11.6%	+1,232

<sup>\*</sup> Compared to same time period as previous year

<sup>\*\*</sup> Case Type Categories are defined in the 2017 Virginia Judicial Workload Assessment

Winchester
District: 26 FIPS: 840

January 2024 thru December 2024 Filings (Compared to January 2023 thru December 2023)

Filings by Major Case Category**				
Category	Summary	Change	% Change	Absolute Change
Felony	539	<b>A</b>	+14.9%	+70
Garnishment	1,351	<b>A</b>	+3.8%	+49
General Civil	1,721	<b>A</b>	+18.6%	+270
Infraction/Civil Violation	3,706	▼	+11.0%	+368
Involuntary Civil Commitments	25	<b>A</b>	+66.7%	+10
Landlord /Tenant	313	▼	-17.0%	-64
Misdemeanor	2,726	•	+13.1%	+315
Other	1,385	<b>A</b>	+17.4%	+205
Protective Orders	95	<b>A</b>	+10.5%	+9
GRAND TOTAL	11,861	<b>A</b>	11.6%	+1,232

<sup>\*</sup> Compared to same time period as previous year

<sup>\*\*</sup> Case Type Categories are defined in the 2017 Virginia Judicial Workload Assessment

**Bland** January 2024 thru December 2024 Filings (Compared to January 2023 thru December 2023) District: 27 FIPS: 021

2024 Overall GRAND TOTAL	Distribution of Caseload			Chang	e*	Percentage (%) of Caselo	oad	
<b>6,940</b> -1,933	Criminal Traffic	439 6.164	6% 89%	4.0% <b>▲</b> -24.8% ▼	+17 -2,037	Criminal Traffic	2023 4.8% 92.4%	2024 6.3% 88.8%
2024	Civil	326	5%	38.1% ▲	+90	Civil	2.7%	4.7%
2023	Civil Commitments GRAND TOTAL	6, <b>940</b>	0% 100%	-21.4% ▼ -21.8% ▼	-3 -1,933	Civil Commitments GRAND TOTAL	<u>0.2%</u> 100%	<u>0.2%</u> 100%

# Filings by Division & Code

Division	Case Type Description	Code	Summary	Change	% Change	Absolute Change
Criminal	Misdemeanor	M	251	<b>A</b>	+23.6%	+48
Criminal	Felony	F	146	▼	-18.0%	-32
	Show Cause	SC	25	<b>A</b>	+4.2%	+1
	Capias	CA	11	<b>A</b>	+10.0%	+1
	Civil Violation	CV	6	▼	-14.3%	-1
	Total		439	<b>A</b>	4.0%	+17
Traffic	Infraction	I	5,088	▼	-23.3%	-1,545
Traine	Misdemeanor	M	1,061	▼	-31.4%	-485
	Civil Violation	CV	9	▼	-35.7%	-5
	Felony	F	4	<b>A</b>	+300.0%	+3
	Capias	CA	1	$\leftrightarrow$		-
	Show Cause	SC	11_	▼	-83.3%	-5
	Total		6,164	▼	-24.8%	-2,037
Civil	Warrant in Debt	WD	161	<b>A</b>	+126.8%	+90
CIVII	Garnishment	GA	39	<b>A</b>	+14.7%	+5
	Overweight	OC	30	<b>A</b>	+76.5%	+13
	Motor Carrier	MC	28	<b>A</b>	+3.7%	+1
	Bond Forfeiture	BF	17	▼	-10.5%	-2
	Admin License	AL	14	▼	-63.2%	-24
	Other	ОТ	13	<b>A</b>	+18.2%	+2
	Unlawful Detainer	UD	10	<b>A</b>	+66.7%	+4
	Preliminary Protective Order	PP	7	<b>A</b>	+75.0%	+3
	Detinue	DT	3	<b>A</b>	+50.0%	+1
	Protective Order	PO	2	<b>A</b>	-	+2
	Abstract	AJ	1	▼	-66.7%	-2
	Petition-Restore Arms	PR	1	<b>A</b>	_	+1
	Counter Claim	CC	0	▼	-100.0%	-1
	Impoundment	IM	0	▼	-100.0%	-1
	Show Cause	SC	0	▼	-100.0%	-1
	Tenants Assertion	TA	0	▼	-100.0%	-1
	Total		326	<b>A</b>	38.1%	+90
Civil	Temporary Detention Order	TD	7	<b>A</b>	+16.7%	+1
Commitments	Emergency Custody Order	EC	3	▼	-50.0%	-3
Cililinitinents	Petition	PT	1	<b>A</b>	-	+1
	Other	ОТ	0	▼	-100.0%	-2
	Total		11	▼	-21.4%	-3
	GRAND TOTAL	-	6,940	▼	-21.8%	-1,933

Category	Summary	Change	% Change	Absolute Change
Felony	150	<b>A</b>	-16.2%	-29
Garnishment	39	<b>A</b>	+14.7%	+5
General Civil	165	<b>A</b>	+126.0%	+92
Infraction/Civil Violation	5,161	<b>A</b>	-22.9%	-1,537
Involuntary Civil Commitments	1	<b>A</b>	-50.0%	-1
Landlord /Tenant	10	▼	+42.9%	+3

<sup>\*</sup> Compared to same time period as previous year

<sup>\*\*</sup> Case Type Categories are defined in the 2017 Virginia Judicial Workload Assessment

January 2024 thru December 2024 Filings (Compared to January 2	2023 thru December 2023)		District: 27	FIPS: 021
Misdemeanor	1,312	▼	-25.0%	-437
Other	93	▼	-26.8%	-34
Protective Orders	9	<b>A</b>	+125.0%	+5
GRAND TOTAL	6,940	▼	-21.8%	-1,933

**Bland** 

<sup>\*</sup> Compared to same time period as previous year

January 2024 thru December 2024 Filings (Compared to January 2023 thru December 2023)

Carroll
District: 27 FIPS: 035

2024 Overall GRAND TOTAL Distribution of Caseload Percentage (%) of Caseload Change\* 2024 2023 -542 4% -20.0% **T** Criminal 3.8% Criminal 777 -194 4.6% 20,378 89% -592 18,200 -3.2% **▼** 89.8% 89.3% Civil Civil 1,324 22.8% +246 5.2% 6.5% 2024 **Civil Commitments** 0% -2.5% **T** 2023 **Civil Commitments** 0.4% 0.4% 77 **GRAND TOTAL** 20,378 100% -2.6% **T** -542 **GRAND TOTAL** 100% 100%

#### Filings by Division & Code

Division	Case Type Description	Code	Summary	Change	% Change	Absolute Change
Criminal	Misdemeanor	M	465	▼	-21.1%	-124
Criminal	Felony	F	228	▼	-20.8%	-60
	Capias	CA	42	<b>A</b>	+2.4%	+1
	Show Cause	SC	28	<b>A</b>	+21.7%	+5
	Civil Violation	CV	14	▼	-53.3%	-16
	Total		777	▼	-20.0%	-194
Traffic	Infraction	I	15,842	▼	-4.3%	-720
Haine	Misdemeanor	M	2,318	<b>A</b>	+6.1%	+134
	Felony	F	16	▼	-38.5%	-10
	Show Cause	SC	16	<b>A</b>	+23.1%	+3
	Capias	CA	8		+14.3%	+1
	Total		18,200	▼	-3.2%	-592
Civil	Warrant in Debt	WD	690	<b>A</b>	+72.5%	+290
CIVII	Garnishment	GA	308	<b>A</b>	+7.3%	+21
	Unlawful Detainer	UD	70	▼	-43.1%	-53
	Other	OT	60	<b>A</b>	+15.4%	+8
	Impoundment	IM	52	▼	-18.8%	-12
	Preliminary Protective Order	PP	33	<b>A</b>	+10.0%	+3
	Protective Order	PO	30	<b>A</b>	+36.4%	+8
	Bond Forfeiture	BF	26	▼	-7.1%	-2
	Admin License	AL	25	<b>A</b>	+19.0%	+4
	Detinue	DT	10	▼	-16.7%	-2
	Overweight	OC	10	▼	-47.4%	-9
	Abstract	AJ	5	▼	-44.4%	-4
	Show Cause	SC	2	▼	-60.0%	-3
	Counter Claim	CC	1	<b>A</b>	-	+1
	Motion for Judgment	MJ	1	<b>A</b>	-	+1
	Petition-Restore Arms	PR	1	▼	-66.7%	-2
	Interrogatory	IN	0	▼	-100.0%	-2
	Tenants Assertion	TA	0	▼	-100.0%	-1
	Total		1,324	<b>A</b>	22.8%	+246
Civil	Temporary Detention Order	TD	45	$\leftrightarrow$		-
Commitments	Emergency Custody Order	EC	32		-5.9%	-2
	Total		77	▼	-2.5%	-2
	GRAND TOTAL		20,378	▼	-2.6%	-542

Category	Summary	Change	% Change	Absolute Change
Felony	244	▼	-22.3%	-70
Garnishment	308	▼	+6.6%	+19
General Civil	703	<b>A</b>	+69.0%	+287
Infraction/Civil Violation	15,866	▼	-4.5%	-745
Landlord /Tenant	70	▼	-43.5%	-54
Misdemeanor	2,783	▼	+0.4%	+10
Other	341	<b>A</b>		0
Protective Orders	63	<b>A</b>	+21.2%	+11

<sup>\*</sup> Compared to same time period as previous year

<sup>\*\*</sup> Case Type Categories are defined in the 2017 Virginia Judicial Workload Assessment

January 2024 thru December 2024 Filings (Compared to January 2023 thru December 2023)

Carroll
District: 27 FIPS: 035

**GRAND TOTAL 20,378** ▼ -2.6% -542

<sup>\*</sup> Compared to same time period as previous year

January 2024 thru December 2024 Filings (Compared to January 2023 thru December 2023)

Floyd
District: 27 FIPS: 063

2024 Overall GRAND TOTAL Distribution of Caseload Change\* Percentage (%) of Caseload 2024 2023 11.5% -197 13% Criminal 5.1% ▲ Criminal 13.0% 331 +16 2,542 67% -10.8% **T** -205 66.7% 1,695 69.4% Civil Civil 488 19% 3.0% ▲ +14 17.3% 19.2% 2024 **Civil Commitments** 1% -44.0% **▼** 2023 -22 **Civil Commitments** 1.8% 1.1% 28 **GRAND TOTAL** 2,542 100% -197 -7.2% **▼ GRAND TOTAL** 100% 100%

#### Filings by Division & Code

Case Type Description	Code	Summary	Change	% Change	Absolute Change
Misdemeanor	M	218	<b>A</b>	+9.5%	+19
Felony	F	62	<b>A</b>	+3.3%	+2
Civil Violation	CV	19	▼	-50.0%	-19
Show Cause	SC	19	<b>A</b>	+90.0%	+9
Capias	CA	13	<b>A</b>	+62.5%	+5
Total		331	<b>A</b>	5.1%	+16
Infraction	I	1,475	▼	-9.3%	-151
Misdemeanor	M		▼	-12.4%	-29
Capias	CA	7	$\Leftrightarrow$		-
Show Cause	SC	6	▼	-68.4%	-13
Felony	F	2	▼	-85.7%	-12
Total		1,695	▼	-10.8%	-205
Warrant in Debt	WD	266	<b>A</b>	+13.7%	+32
Garnishment	GA	84	▼	-5.6%	-5
Unlawful Detainer	UD	27	▼	-35.7%	-15
Admin License	AL	24	▼	-25.0%	-8
Other	OT	21	▼	-4.5%	-1
Preliminary Protective Order	PP	19	<b>A</b>	+35.7%	+5
Protective Order	PO	13	<b>A</b>	+30.0%	+3
Show Cause	SC	9	▼	-18.2%	-2
	IN	8	<b>A</b>	+33.3%	+2
Impoundment	IM	7	<b>A</b>	+40.0%	+2
	DT	6	<b>A</b>		+1
		1	▼	-50.0%	-1
	CA	1	<b>A</b>	-	+1
,	PR	1	<b>A</b>	-	+1
		1	<b>A</b>	-	+1
	СС	0	▼	-100.0%	-2
Total		488	<b>A</b>	3.0%	+14
Temporary Detention Order	TD	18	▼	-40.0%	-12
Emergency Custody Order	EC	10	▼	-50.0%	-10
Total		28	▼	-44.0%	-22
GRAND TOTAL		2,542	▼	-7.2%	-197
	Misdemeanor Felony Civil Violation Show Cause Capias  Total  Infraction Misdemeanor Capias Show Cause Felony  Total  Warrant in Debt Garnishment Unlawful Detainer Admin License Other Preliminary Protective Order Protective Order Show Cause Interrogatory Impoundment Detinue Abstract Capias Petition-Restore Arms Restricted Operators License Counter Claim  Total  Temporary Detention Order Emergency Custody Order Total	Misdemeanor Felony Felony Civil Violation CV Show Cause Capias  Total  Infraction I Misdemeanor Capias CA Show Cause Felony F  Total  Warrant in Debt Garnishment GA Unlawful Detainer Admin License Other Preliminary Protective Order Protective Order Protective Order Protective Order Show Cause Interrogatory IN Impoundment Detinue Abstract Capias CA Petition-Restore Arms Restricted Operators License Counter Claim  Total  Temporary Detention Order Emergency Custody Order Ence Total	Misdemeanor         M         218           Felony         F         62           Civil Violation         CV         19           Show Cause         SC         19           Capias         CA         13           Total         331         1           Infraction         I         1,475           Misdemeanor         M         205           Capias         CA         7           Show Cause         SC         6           Felony         F         2           Total         1,695           Warrant in Debt         WD         266           Garnishment         GA         84           Unlawful Detainer         UD         27           Admin License         AL         24           Other         OT         21           Preliminary Protective Order         PP         19           Protective Order         PP         19           Protective Order         PO         13           Show Cause         SC         9           Interrogatory         IN         8           Impoundment         IM         7           Detition-Restore A	Misdemeanor         M         218         ▲           Felony         F         62         ▲           Civil Violation         CV         19         Y           Show Cause         SC         19         ▲           Capias         CA         13         ▲           Infraction         I         1,475         ▼           Misdemeanor         M         205         ▼           Capias         CA         7         □           Show Cause         SC         6         ▼           Felony         F         2         ▼           Felony         F         2         ▼           Total         1,695         ▼           Warrant in Debt         WD         266         ▲           Garnishment         GA         84         ▼           Unlawful Detainer         UD         27         ▼           Admin License         AL         24         ▼           Admin License         AL         24         ▼           Other         OT         21         ▼           Pretictive Order         PP         19         A           Show Cause <td< td=""><td>Misdemeanor         M         218         ▲         +9.5%           Felony         F         62         ▲         +3.3%           Civil Violation         CV         19         ▼         -50.0%           Show Cause         SC         19         ▲         +90.0%           Capias         CA         13         ▲         +62.5%           Total         331         ▲         5.1%           Infraction         I         1,475         ▼         -9.3%           Misdemeanor         M         205         ▼         -12.4%           Capias         CA         7         →         -68.4%         -68.4%         -68.4%         -7.56%           Warrant in Debt         WD         266         ▲         +13.7%         -68.4%         -41.37%         -7.56%         Unlawful Detainer         AL         24         ▼         -25.0%         Other         -7.56%         Unlawful Detainer         AL         24         ▼</td></td<>	Misdemeanor         M         218         ▲         +9.5%           Felony         F         62         ▲         +3.3%           Civil Violation         CV         19         ▼         -50.0%           Show Cause         SC         19         ▲         +90.0%           Capias         CA         13         ▲         +62.5%           Total         331         ▲         5.1%           Infraction         I         1,475         ▼         -9.3%           Misdemeanor         M         205         ▼         -12.4%           Capias         CA         7         →         -68.4%         -68.4%         -68.4%         -7.56%           Warrant in Debt         WD         266         ▲         +13.7%         -68.4%         -41.37%         -7.56%         Unlawful Detainer         AL         24         ▼         -25.0%         Other         -7.56%         Unlawful Detainer         AL         24         ▼

Category	Summary	Change	% Change	<b>Absolute Change</b>
Felony	64	▼	-13.5%	-10
Garnishment	92	<b>A</b>	-3.2%	-3
General Civil	275	<b>A</b>	+12.7%	+31
Infraction/Civil Violation	1,494	▼	-10.2%	-170
Landlord /Tenant	27	▼	-35.7%	-15
Misdemeanor	424	<b>A</b>	-2.1%	-9
Other	134	<b>A</b>	-17.8%	-29
Protective Orders	32	<b>A</b>	+33.3%	+8
GRAND TOTAL	2,542	▼	-7.2%	-197

 $<sup>\</sup>ensuremath{^{*}}$  Compared to same time period as previous year

<sup>\*\*</sup> Case Type Categories are defined in the 2017 Virginia Judicial Workload Assessment

January 2024 thru December 2024 Filings (Compared to January 2023 thru December 2023)

Floyd
District: 27 FIPS: 063

January 2024 thru December 2024 Filings (Compared to January 2023 thru December 2023)

**Galax** 

District: 27 FIPS: 640

2024 Overall GRAND TOTAL	Distribution of Caseload			Change*		Percentage (%) of Caseload		
<b>4,048</b> +117	Criminal Traffic	1,036 1,859	26% 46%	14.7% ▲ -5.2% ▼	+133 -103	Criminal Traffic	2023 23.0% 49.9%	2024 25.6% 45.9%
2024	Civil Civil Commitments	983	24% 4%	30.4% ▲ -45.5% ▼	+229	Civil Commitments	19.2% 7.9%	24.3% 4.2%
2023	GRAND TOTAL	4,048	100%	3.0% ▲	+117	GRAND TOTAL	100%	100%

# Filings by Division & Code

Division	Case Type Description	Code	Summary	Change	% Change	Absolute Change
Criminal	Misdemeanor	M	638	<b>A</b>	+19.9%	+106
Criminai	Felony	F	219	<b>A</b>	+5.3%	+11
	Capias	CA	86	▼	-7.5%	-7
	Show Cause	SC	78	<b>A</b>	+39.3%	+22
	Civil Violation	CV	15	<b>A</b>	+7.1%	+1
	Total		1,036	<b>A</b>	14.7%	+133
Traffic	Infraction	I	1,545	<b>A</b>	+2.2%	+33
Haine	Misdemeanor	M	308	▼	-27.4%	-116
	Felony	F	3	▼	-66.7%	-6
	Show Cause	SC	2	▼	-75.0%	-6
	Capias	CA	1	▼	-85.7%	-6
	Civil Violation	CV	0	▼	-100.0%	-2
	Total		1,859	▼	-5.2%	-103
Civil	Warrant in Debt	WD	395	<b>A</b>	+36.7%	+106
CIVII	Garnishment	GA	248	<b>A</b>	+30.5%	+58
	Impoundment	IM	88	<b>A</b>	+54.4%	+31
	Detinue	DT	72	<b>A</b>	+38.5%	+20
	Other	OT	62	<b>A</b>	+34.8%	+16
	Unlawful Detainer	UD	40	▼	-13.0%	-6
	Admin License	AL	25	<b>A</b>	+38.9%	+7
	Preliminary Protective Order	PP	17	▼	-15.0%	-3
	Protective Order	PO	16	$\Leftrightarrow$		-
	Show Cause	SC	7	<b>A</b>	+250.0%	+5
	Bond Forfeiture	BF	6	▼	-53.8%	-7
	Interrogatory	IN	3	<b>A</b>	+50.0%	+1
	Abstract	AJ	2	<b>A</b>	-	+2
	Capias	CA	1	<b>A</b>	-	+1
	Petition-Restore Arms	PR	1	▼	-50.0%	-1
	Tenants Assertion	TA	0	▼	-100.0%	-1
	Total		983	<b>A</b>	30.4%	+229
Civil	Mental Commitment	MC	99	▼	-57.0%	-131
Commitments	Temporary Detention Order	TD	32	▼	-38.5%	-20
	Emergency Custody Order	EC	31	<b>A</b>	+29.2%	+7
	Medical Emergency Temporary Detention Order	MT	4	▼	-33.3%	-2
	Other	ОТ	4	<b>A</b>	-	+4
	Total		170	▼	-45.5%	-142
				· · · · · · · · · · · · · · · · · · ·		

Category	Summary	Change	% Change	Absolute Change
Felony	222	▼	+2.3%	+5
Garnishment	251	<b>A</b>	+30.7%	+59
General Civil	482	<b>A</b>	+37.3%	+131
Infraction/Civil Violation	1,560	▼	+2.1%	+32
Involuntary Civil Commitments	4	<b>A</b>	-	+4
Landlord /Tenant	40	▼	-14.9%	-7

<sup>\*</sup> Compared to same time period as previous year

<sup>\*\*</sup> Case Type Categories are defined in the 2017 Virginia Judicial Workload Assessment

January 2024 thru December 2024 Filings (Compared to January 2	2023 thru December 2023)		District: 27	FIPS: 640
Misdemeanor	946	▼	-1.0%	-10
Other	510	<b>A</b>	-15.6%	-94
Protective Orders	33	▼	-8.3%	-3
GRAND TOTAL	4,048	<b>A</b>	3.0%	+117

Galax

<sup>\*</sup> Compared to same time period as previous year

<sup>\*\*</sup> Case Type Categories are defined in the 2017 Virginia Judicial Workload Assessment

January 2024 thru December 2024 Filings (Compared to January 2023 thru December 2023)

District: 27 FIPS: 071

Giles

2024 Overall GRAND TOTAL Distribution of Caseload Change\* Percentage (%) of Caseload 2023 7.3% 2024 -329 9% Criminal 8.6% Criminal 12.1% 🔺 +58 6,226 536 77% 76.9% 4,785 -10.2% **T** -541 81.3% Civil Civil 841 14% 17.6% ▲ +126 10.9% 13.5% 2024 **Civil Commitments** 1% 2023 77.8% 🛦 +28 **Civil Commitments** 0.5% 1.0% 64 **GRAND TOTAL** 100% 6,226 -5.0% **▼** -329 **GRAND TOTAL** 100% 100%

#### Filings by Division & Code

Division	Case Type Description	Code	Summary	Change	% Change	Absolute Change
Criminal	Misdemeanor	M	317	<b>A</b>	+9.3%	+27
Criminai	Felony	F	127	<b>A</b>	+33.7%	+32
	Show Cause	SC	35	▼	-25.5%	-12
	Civil Violation	CV	31	<b>A</b>	+29.2%	+7
	Capias	CA	26	<b>A</b>	+18.2%	+4
	Total		536	<b>A</b>	12.1%	+58
Traffic	Infraction	I	4,286	▼	-11.0%	-529
Hailic	Misdemeanor	M	483	▼	-3.2%	-16
	Show Cause	SC	9	<b>A</b>	+125.0%	+5
	Capias	CA	3	<b>A</b>	+50.0%	+1
	Felony	F	3	▼	-40.0%	-2
	Restricted Operators License	RL	11	$\leftrightarrow$		_
	Total		4,785	▼	-10.2%	-541
Civil	Warrant in Debt	WD	447	<b>A</b>	+52.0%	+153
CIVII	Garnishment	GA	192	<b>A</b>	+8.5%	+15
	Unlawful Detainer	UD	93	▼	-23.1%	-28
	Preliminary Protective Order	PP	26	▼	-29.7%	-11
	Other	ОТ	24	<b>A</b>	-4.0%	-1
	Admin License	AL	17	▼	-5.6%	-1
	Protective Order	PO	13	▼	-38.1%	-8
	Bond Forfeiture	BF	11	<b>A</b>	+83.3%	+5
	Abstract	AJ	7	$\leftrightarrow$		-
	Overweight	OC	5	<b>A</b>	+400.0%	+4
	Detinue	DT	3	▼	-25.0%	-1
	Impoundment	IM	3	<b>A</b>	+50.0%	+1
	Interrogatory	IN	0	▼	-100.0%	-1
	Petition-Restore Arms	PR	0	▼	-100.0%	-1
	Total		841	<b>A</b>	17.6%	+126
Civil	Temporary Detention Order	TD	42	<b>A</b>	+50.0%	+14
Commitments	Emergency Custody Order	EC	12	<b>A</b>	+50.0%	+4
<del>Communication</del>	Other	ОТ	10			+10
	Total		64	<b>A</b>	77.8%	+28
	GRAND TOTAL			▼	-5.0%	-329

#### Filings by Major Case Category\*\*

Category	Summary	Change	% Change	Absolute Change
Felony	130	▼	+30.0%	+30
Garnishment	192	▼	+7.9%	+14
General Civil	452	<b>A</b>	+51.2%	+153
Infraction/Civil Violation	4,322	<b>A</b>	-10.7%	-518
Involuntary Civil Commitments	10	<b>A</b>	-	+10
Landlord /Tenant	93	▼	-23.1%	-28
Misdemeanor	801	<b>A</b>	+1.4%	+11
Other	187	<b>A</b>	+10.7%	+18
Protective Orders	39	▼	-32.8%	-19

<sup>\*</sup> Compared to same time period as previous year

<sup>\*\*</sup> Case Type Categories are defined in the 2017 Virginia Judicial Workload Assessment

CPSS - GCMS CASELOAD STATISTICS OF THE GENERAL DISTRICT COURTS
January 2024 thru December 2024 Filings (Compared to January 2023 thru December 2023)

**Giles**District: 27 FIPS: 071

*GRAND TOTAL* 6,226 ▼ -5.0% -329

<sup>\*</sup> Compared to same time period as previous year

January 2024 thru December 2024 Filings (Compared to January 2023 thru December 2023)

**Grayson**District: 27 FIPS: 077

2024 Overall GRAND TOTAL Distribution of Caseload Change\* Percentage (%) of Caseload 2024 25.3% 2023 28.5% -82 25% Criminal -15.4% **▼** -79 Criminal 434 1,715 37% 6.0% ▲ 37.3% 640 +36 33.6% Civil Civil 613 36% -3.2% ▼ -20 35.2% 35.7% 2024 ■ **Civil Commitments** 2% -40.4% **T** 2023 -19 **Civil Commitments** 2.6% 1.6% 28 **GRAND TOTAL** 1,715 100% -82 -4.6% **T GRAND TOTAL** 100% 100%

#### Filings by Division & Code

Division	Case Type Description	Code	Summary	Change	% Change	Absolute Change
Crimainal	Misdemeanor	M	254	▼	-10.6%	-30
Criminal	Felony	F	143	▼	-16.9%	-29
	Capias	CA	18	▼	-45.5%	-15
	Show Cause	SC	16	▼	-23.8%	-5
	Civil Violation	CV	3	$\leftrightarrow$		-
	Total		434	▼	-15.4%	-79
Traffic	Infraction	I	452	<b>A</b>	+5.4%	+23
Hallic	Misdemeanor	M	180	<b>A</b>	+7.8%	+13
	Felony	F	8	<b>A</b>	+100.0%	+4
	Capias	CA	0	▼	-100.0%	-2
	Show Cause	SC	0	▼	-100.0%	-2
	Total		640	<b>A</b>	6.0%	+36
Civil	Warrant in Debt	WD	366	▼	-12.6%	-53
CIVII	Garnishment	GA	95	▼	-2.1%	-2
	Unlawful Detainer	UD	33	▼	-8.3%	-3
	Preliminary Protective Order	PP	30	<b>A</b>	+275.0%	+22
	Protective Order	PO	27	<b>A</b>	+575.0%	+23
	Other	OT	22	<b>A</b>	+100.0%	+11
	Impoundment	IM	17	<b>A</b>	+21.4%	+3
	Bond Forfeiture	BF	8	▼	-27.3%	-3
	Detinue	DT	7	▼	-22.2%	-2
	Abstract	AJ	3	▼	-66.7%	-6
	Admin License	AL	3	▼	-66.7%	-6
	Restricted Operators License	RL	1	<b>A</b>	-	+1
	Show Cause	SC	1	$\leftrightarrow$		-
	Petition-Restore Arms	PR	0	▼	-100.0%	-4
	Tenants Assertion	TA	0	▼	-100.0%	-1
	Total		613	▼	-3.2%	-20
Civil	Temporary Detention Order	TD	15	▼	-42.3%	-11
Commitments	Emergency Custody Order	EC	8	▼	-46.7%	-7
<del></del>	Mental Commitment	МС	5		-16.7%	-1
	Total		28	▼	-40.4%	-19

Category	Summary	Change	% Change	Absolute Change
Felony	151	<b>^</b>	-14.2%	-25
Garnishment	95	▼	-2.1%	-2
General Civil	377	<b>A</b>	-12.7%	-55
Infraction/Civil Violation	455	<b>A</b>	+5.3%	+23
Landlord /Tenant	33	▼	-10.8%	-4
Misdemeanor	435	<b>A</b>	-3.5%	-16
Other	112	▼	-30.0%	-48
Protective Orders	57	<b>A</b>	+375.0%	+45
GRAND TOTAL	1,715	▼	-4.6%	-82

 $<sup>\</sup>ensuremath{^{*}}$  Compared to same time period as previous year

<sup>\*\*</sup> Case Type Categories are defined in the 2017 Virginia Judicial Workload Assessment

**Grayson**District: 27 FIPS: 077

January 2024 thru December 2024 Filings (Compared to January 2023 thru December 2023)

<sup>\*</sup> Compared to same time period as previous year

**Montgomery**District: 27 FIPS: 121

January 2024 thru December 2024 Filings (Compared to January 2023 thru December 2023)

2024 Overall GRAND TOTAL Distribution of Caseload Change\* Percentage (%) of Caseload 2023 18.3% 2024 +830 21,969 19% 10.6% 🔺 Criminal 19.5% Criminal 4,278 +410 55% 55.0% 12,089 0.0% +1 57.2% Civil Civil 4,844 22% 10.9% +478 20.7% 22.0% 2024 **Civil Commitments** 3% 2023 758 -7.2% **▼** -59 **Civil Commitments** 3.9% 3.5% **GRAND TOTAL** 21,969 100% 3.9% ▲ +830 **GRAND TOTAL** 100% 100%

#### Filings by Division & Code

Division	Case Type Description	Code	Summary	Change	% Change	Absolute Change
Criminal	Misdemeanor	M	2,751	<b>A</b>	+13.7%	+331
Criminal	Felony	F	1,029	<b>A</b>	+13.1%	+119
	Capias	CA	255	<b>A</b>	+14.3%	+32
	Show Cause	SC	145	▼	-22.9%	-43
	Civil Violation	CV	98	▼	-22.8%	-29
	Total		4,278	<b>A</b>	10.6%	+410
Traffic	Infraction	I	10,119	▼	-0.4%	-37
manne	Misdemeanor	M	1,859	<b>A</b>	+2.7%	+49
	Felony	F	37	▼	-14.0%	-6
	Capias	CA	29	<b>A</b>	+61.1%	+11
	Show Cause	SC	17	▼	-10.5%	-2
	Other	0	15	<b>A</b>	+15.4%	+2
	Civil Violation	CV	7	▼	-12.5%	-1
	Restricted Operators License	RL	6	▼	-71.4%	-15
	Total		12,089	<b>A</b>	0.0%	+1
Civil	Warrant in Debt	WD	1,747	<b>A</b>	+23.6%	+334
CIVII	Garnishment	GA	1,416	<b>A</b>	+14.8%	+183
	Unlawful Detainer	UD	680	▼	-22.3%	-195
	Admin License	AL	291	<b>A</b>	+32.3%	+71
	Other	ОТ	179	<b>A</b>	+1.7%	+3
	Bond Forfeiture	BF	92	<b>A</b>	+50.8%	+31
·	Preliminary Protective Order	PP	92	<b>A</b>	+3.4%	+3
	Abstract	AJ	90	<b>A</b>	+69.8%	+37
	Protective Order	PO	72	▼	-8.9%	-7
	Interrogatory	IN	52	<b>A</b>	+48.6%	+17
	Impoundment	IM	47	<b>A</b>	+104.3%	+24
	Detinue	DT	40	▼	-42.0%	-29
	Show Cause	SC	34	<b>A</b>	+61.9%	+13
	Tenants Assertion	TA	5	$\Leftrightarrow$		_
	Counter Claim	CC	4	<b>A</b>	+100.0%	+2
	Capias	CA	2	<u> </u>	+100.0%	+1
	Motion for Judgment	MJ	1	<del>-</del>	-75.0%	-3
	Overweight	OC	Ó	<b>▼</b>	-100.0%	-1
	Petition-Restore Arms	PR	Ŏ	<b>V</b>	-100.0%	-4
	Restricted Operators License	RL	Ö	<b>▼</b>	-100.0%	-1
	Third Party Claim	TH	Ô	<b>▼</b>	-100.0%	-1
	Total		4,844	<b>A</b>	10.9%	+478
Civil	Mental Commitment	MC	360	<b>A</b>	+5.0%	+17
Civil Commitments	Temporary Detention Order	TD	217	_	-17.5%	-46
	Emergency Custody Order	EC	91	<b>▼</b>	-20.2%	-23
	Other	OT	67	<b>▼</b>	-17.3%	-14
	Medical Emergency Temporary Detention Order	MT	23	<b>A</b>	+53.3%	+8
	Medical Emergency Custody Order	ME	0	<del>-</del>	-100.0%	-1
	Total		758	<u> </u>	-7.2%	-59
	IOlai		100	•	-1.2/0	-33

<sup>\*</sup> Compared to same time period as previous year

<sup>\*\*</sup> Case Type Categories are defined in the 2017 Virginia Judicial Workload Assessment

January 2024 thru December 2024 Filings (Compared to January 2023 thru December 2023)

**Montgomery**District: 27 FIPS: 121

Filings by Major Case Category**				
Category	Summary	Change	% Change	Absolute Change
Felony	1,066	▼	+11.9%	+113
Garnishment	1,468	<b>A</b>	+15.8%	+200
General Civil	1,806	▼	+20.1%	+302
Infraction/Civil Violation	10,239	▼	-0.6%	-66
Involuntary Civil Commitments	67	▼	-17.3%	-14
Landlord /Tenant	685	▼	-22.2%	-195
Misdemeanor	4,616	▼	+8.6%	+364
Other	1,858	<b>A</b>	+7.5%	+130
Protective Orders	164	▼	-2.4%	-4
GRAND TOTAL	21,969	<b>A</b>	3.9%	+830

<sup>\*</sup> Compared to same time period as previous year

<sup>\*\*</sup> Case Type Categories are defined in the 2017 Virginia Judicial Workload Assessment

January 2024 thru December 2024 Filings (Compared to January 2023 thru December 2023)

Pulaski District: 27 FIPS: 155

2024 Overall GRAND TOT.	AL Distribution of Caselo	of Caseload Change* Percentage (%) of Caseload			oad			
1.6	26	_					2023	<u>2024</u>
15,987	Criminal	2,414	15%	-4.9% <b>V</b>	-124	Criminal	16.5%	15.1%
10,001	Traffic	10,802	68%	4.9% ▲	+500	Traffic	67.1%	67.6%
2024	Civil	2,408	15%	12.4% ▲	+265	Civil	14.0%	15.1%
2023	<b>Civil Commitments</b>	363	2%	-4.0% <b>▼</b>	-15	<b>Civil Commitments</b>	2.5%	2.3%
	GRAND TOTAL	15,987	100%	4.1% ▲	+626	GRAND TOTAL	100%	100%

## Filings by Division & Code

Division	Case Type Description	Code	Summary	Change	% Change	Absolute Change
Criminal	Misdemeanor	M	1,566	<b>A</b>	+0.2%	+3
Criminal	Felony	F	479	▼	-0.4%	-2
	Show Cause	SC	180	▼	-25.0%	-60
	Capias	CA	163	▼	-23.8%	-51
	Civil Violation	CV	26	▼	-33.3%	-13
	Motion	MO	0	▼	-100.0%	-1
	Total		2,414	▼	-4.9%	-124
Traffic	Infraction	I	9,295	<b>A</b>	+5.1%	+455
Haine	Misdemeanor	M	1,474	<b>A</b>	+3.1%	+45
	Felony	F	17	<b>A</b>	+21.4%	+3
	Show Cause	SC	7	<b>A</b>	+40.0%	+2
	Capias	CA	4	▼	-42.9%	-3
	Other	0	2	<b>A</b>	-	+2
	Civil Violation	CV	_ 1	<b>A</b>	-	+1
	Motion	MO	1	<b>A</b>	-	+1
	Restricted Operators License	RL	1	<u>_</u>	-85.7%	-6
	Total		10,802	<b>A</b>	4.9%	+500
Civil	Warrant in Debt	WD	1,104	<b>A</b>	+36.6%	+296
Civil	Garnishment	GA	442	<b>A</b>	+12.8%	+50
	Unlawful Detainer	UD	390	▼	-1.5%	-6
	Other	OT	141	<b>A</b>	-18.0%	-31
	Preliminary Protective Order	PP	82	<u>▼</u>	-11.8%	-11
	Detinue	DT	81	<u>.</u>	+39.7%	+23
	Protective Order	PO	63	<u>_</u>	-19.2%	-15
	Bond Forfeiture	BF	34	. ·	-35.8%	-19
	Admin License	AL	29	, A	+7.4%	+2
	Interrogatory	IN	15	<b>—</b>	-6.3%	-1
	Impoundment	IM		× ×	+200.0%	+6
	Abstract	AJ	9	_	+66.7%	+2
		MJ	5		+00.770	+2
	Motion for Judgment Show Cause		5	<b>A</b>	0.000	
		SC	4	•	-86.2%	-25
	Petition-Restore Arms	PR	3	▼	-50.0%	-3
	Overweight	OC	1	<b>↔</b>	400.00/	-
	Capias	CA	0	▼	-100.0%	-3
	Restricted Operators License	RL	0	<u> </u>	-100.0%	-1
	Tenants Assertion	TA	0	<u>▼</u>	-100.0%	-4
	Total		2,408		12.4%	+265
Civil	Temporary Detention Order	TD	156	<b>A</b>	+22.8%	+29
	Emergency Custody Order	EC	101	▼	-8.2%	-9
	Mental Commitment	MC	91	▼	-26.6%	-33
	Other	ОТ	10	▼	-28.6%	-4
	Medical Emergency Temporary Detention Order	MT	5	<b>A</b>	+150.0%	+3
	Medical Emergency Custody Order	ME	00	▼	-100.0%	-1
	Total		363	▼	-4.0%	-15
	GRAND TOTAL		15,987	<b>A</b>	4.1%	+626

<sup>\*</sup> Compared to same time period as previous year

<sup>\*\*</sup> Case Type Categories are defined in the 2017 Virginia Judicial Workload Assessment

January 2024 thru December 2024 Filings (Compared to January 2023 thru December 2023)

Pulaski
District: 27 FIPS: 155

Filings by Major Case Category**				
Category	Summary	Change	% Change	Absolute Change
Felony	496	<b>A</b>	+0.2%	+1
Garnishment	457	<b>A</b>	+12.0%	+49
General Civil	1,204	<b>A</b>	+36.8%	+324
Infraction/Civil Violation	9,325	<b>A</b>	+5.0%	+445
Involuntary Civil Commitments	10	▼	-28.6%	-4
Landlord /Tenant	390	▼	-2.5%	-10
Misdemeanor	3,041	▼	+1.4%	+41
Other	919	<b>A</b>	-17.4%	-194
Protective Orders	145		-15.2%	-26
GRAND TOTAL	15,987	<b>A</b>	4.1%	+626


<sup>\*</sup> Compared to same time period as previous year

<sup>\*\*</sup> Case Type Categories are defined in the 2017 Virginia Judicial Workload Assessment

Radford

January 2024 thru December 2024 Filings (Compared to January 2023 thru December 2023)

District: 27 FIPS: 750



#### Filings by Division & Code

Tillings by Division						
Division	Case Type Description	Code	Summary	Change	% Change	<b>Absolute Change</b>
Criminal	Misdemeanor	M	707	<b>A</b>	+40.0%	+202
Criminai	Felony	F	80	▼	-7.0%	-6
	Show Cause	SC	52	▼	-27.8%	-20
	Civil Violation	CV	36	<b>A</b>	+33.3%	+9
	Capias	CA	26	<b>A</b>	+116.7%	+14
	Restricted Operators License	RL	0	▼	-100.0%	-1
	Total		901	<b>A</b>	28.2%	+198
Traffic	Infraction	I	1,591	<b>A</b>	+20.8%	+274
Traffic	Misdemeanor	M	327	▼	-3.5%	-12
	Show Cause	SC	14	<b>A</b>	+600.0%	+12
	Other	0	9	<b>A</b>	-	+9
	Capias	CA	2	▼	-33.3%	-1
	Civil Violation	CV	0	▼	-100.0%	-4
	Felony	F	0	▼	-100.0%	-4
	Restricted Operators License	RL	0	▼	-100.0%	-9
	Total		1,943	<b>A</b>	15.8%	+265
Civil	Warrant in Debt	WD	398	<b>A</b>	+31.8%	+96
	Unlawful Detainer	UD	237	▼	-18.3%	-53
	Garnishment	GA	146	▼	-8.2%	-13
	Admin License	AL	66	<b>A</b>	+8.2%	+5
	Other	ОТ	58		-4.9%	-3
	Preliminary Protective Order	PP	50	<b>A</b>	+8.7%	+4
	Protective Order	PO	47	<b>_</b>	+23.7%	+9
	Bond Forfeiture	BF	6	<b>A</b>	+200.0%	+4
	Capias	CA	3	<b>A</b>	-	+3
	Detinue	DT	2		-	+2
	Abstract	AJ	0	▼	-100.0%	-1
	Interrogatory	IN	0	▼	-100.0%	-7
	Show Cause	SC	0	▼	-100.0%	-11
	Tenants Assertion	TA	0	▼	-100.0%	-2
	Total		1,013	<b>A</b>	3.4%	+33
Civil	Temporary Detention Order	TD	106	<b>A</b>	+60.6%	+40
Commitments	Mental Commitment	MC	63	<b>A</b>	+2,000.0%	+60
Commitments	Emergency Custody Order	EC	61	<b>A</b>	+134.6%	+35
	Other	ОТ	0	▼	-100.0%	-1
	Total		230	<b>A</b>	139.6%	+134
	GRAND TOTAL		4,087	<b>A</b>	18.2%	+630

Category	Summary	Change	% Change	Absolute Change
Felony	80	▼	-11.1%	-10
Garnishment	146	▼	-12.0%	-20
General Civil	402	<b>A</b>	+32.7%	+99
Infraction/Civil Violation	1,636	<b>A</b>	+21.4%	+288
Involuntary Civil Commitments	0	▼	-100.0%	-1
Landlord /Tenant	237	▼	-18.8%	-55

<sup>\*</sup> Compared to same time period as previous year

<sup>\*\*</sup> Case Type Categories are defined in the 2017 Virginia Judicial Workload Assessment

CPSS - GCMS CA	ASELOAD S	STATISTICS	OF THE	GENERAL	DISTRICT	COURTS
----------------	-----------	------------	--------	---------	----------	--------

January 2024 thru December 2024 Filings (Compared to January 2023 thru December 2023)

**Radford**District: 27 FIPS: 750

Misdemeanor	1,034	▼	+21.1%	+180
Other	455	<b>A</b>	+42.6%	+136
Protective Orders	97	<b>A</b>	+15.5%	+13
GRAND TOTAL	4,087	<b>A</b>	18.2%	+630

<sup>\*</sup> Compared to same time period as previous year

<sup>\*\*</sup> Case Type Categories are defined in the 2017 Virginia Judicial Workload Assessment

January 2024 thru December 2024 Filings (Compared to January 2023 thru December 2023)

**Wythe** FIPS: 197 District: 27

2024 Overall GRAND TOTAL	Distribution of Caseload			Change*		Percentage (%) of Caselo	Percentage (%) of Caseload	
<b>16,785</b> -311	Criminal Traffic	2,161 12,274	13% 73%	23.8% ▲ -8.1% ▼	+416 -1,082	Criminal Traffic	2023 10.2% 78.1%	2024 12.9% 73.1%
2024	Civil	2,095	12%	17.4% ▲	+310	Civil	10.4%	12.5%
2023	<b>Civil Commitments</b>	255	2%	21.4% ▲	+45	<b>Civil Commitments</b>	1.2%	1.5%
	GRAND TOTAL	16,785	100%	-1.8% <b>▼</b>	-311	GRAND TOTAL	100%	100%

## Filings by Division & Code

Division	Case Type Description	Code	Summary	Change	% Change	<b>Absolute Change</b>
Criminal	Misdemeanor	M	1,430	<b>A</b>	+27.2%	+306
Criminal	Felony	F	463	<b>A</b>	+27.9%	+101
	Capias	CA	152	<b>A</b>	+3.4%	+5
	Show Cause	SC	71	<b>A</b>	+1.4%	+1
	Civil Violation	CV	44	<b>A</b>	+10.0%	+4
	Restricted Operators License	RL	1		-50.0%	-1
	Total		2,161	<b>A</b>	23.8%	+416
Traffic	Infraction	I	9,954	▼	-12.8%	-1,456
Hanne	Misdemeanor	M	2,201	<b>A</b>	+17.9%	+334
	Capias	CA	43	<b>A</b>	+72.0%	+18
	Felony	F	32	<b>A</b>	+146.2%	+19
	Civil Violation	CV	24	<b>A</b>	+50.0%	+8
	Show Cause	SC	18	▼	-25.0%	-6
	Restricted Operators License	RL	2		+100.0%	+1
	Total		12,274	▼	-8.1%	-1,082
Civil	Warrant in Debt	WD	1,099	<b>A</b>	+56.1%	+395
Civii	Garnishment	GA	506	<b>A</b>	+5.0%	+24
	Unlawful Detainer	UD	119	▼	-35.3%	-65
	Other	OT	116	▼	-12.8%	-17
	Preliminary Protective Order	PP	57	▼	-12.3%	-8
	Protective Order	РО	54	▼	-16.9%	-11
	Admin License	AL	39	<b>A</b>	+2.6%	+1
	Detinue	DT	36	▼	-21.7%	-10
	Bond Forfeiture	BF	27	▼	-18.2%	-6
	Abstract	AJ	15	<b>A</b>	+200.0%	+10
	Show Cause	SC	8	$\Leftrightarrow$		-
	Motion for Judgment	MJ	5	<b>A</b>	+25.0%	+1
	Petition-Restore Arms	PR	5	<b>A</b>	+25.0%	+1
	Tenants Assertion	TA	5	<b>A</b>	+66.7%	+2
	Interrogatory	IN	2	▼	-60.0%	-3
	Cross Claim	CR	1	<b>A</b>	-	+1
	Impoundment	IM	1	▼	-80.0%	-4
	Counter Claim	CC	0	▼	-100.0%	-1
	Total		2,095		17.4%	+310
Civil	Temporary Detention Order	TD	128	<b>A</b>	+7.6%	+9
Commitments	Emergency Custody Order	EC	127		+39.6%	+36
	Total		255	<b>A</b>	21.4%	+45
	GRAND TOTAL		16,785	▼	-1.8%	-311

Category	Summary	Change	% Change	<b>Absolute Change</b>
Felony	495	<b>A</b>	+32.0%	+120
Garnishment	508	▼	+4.3%	+21
General Civil	1,147	<b>A</b>	+50.3%	+384
Infraction/Civil Violation	10,022	<b>A</b>	-12.6%	-1,444
Landlord /Tenant	124	<b>A</b>	-33.7%	-63

<sup>\*</sup> Compared to same time period as previous year

<sup>\*\*</sup> Case Type Categories are defined in the 2017 Virginia Judicial Workload Assessment

	PSS - GCMS CASELOAD STATISTICS OF THE GENERAL DISTRICT COURTS					
January 2024 thru December 2024 Filings (Compared to January	District: 27	FIPS: 197				
Misdemeanor	3,634	<b>A</b>	+21.4%	+640		
Other	744	<b>A</b>	+7.2%	+50		
Protective Orders	111	▼	-14.6%	-19		
GRAND TOTAL	16.785	▼	-1.8%	-311		

<sup>\*</sup> Compared to same time period as previous year

<sup>\*\*</sup> Case Type Categories are defined in the 2017 Virginia Judicial Workload Assessment

January 2024 thru December 2024 Filings (Compared to January 2023 thru December 2023)

Bristol
District: 28 FIPS: 520

2024 Overall GRAND TOTAL Distribution of Caseload Change\* Percentage (%) of Caseload 2023 20.4% 2024 +329 20% 20.3% 2.5% 🔺 Criminal Criminal 2,279 +55 11,227 62% 6,971 5.1% ▲ +339 60.9% 62.1% Civil Civil 1,535 14% 1.5% ▲ +22 13.9% 13.7% 2024 **Civil Commitments** 4% 2023 442 -16.4% **T** -87 **Civil Commitments** 4.9% 3.9% **GRAND TOTAL** 11,227 100% +329 3.0% ▲ **GRAND TOTAL** 100% 100%

#### Filings by Division & Code

Division	Case Type Description	Code	Summary	Change	% Change	Absolute Change
Crimainal	Misdemeanor	M	1,307	<b>A</b>	+10.8%	+127
Criminal	Felony	F	622	▼	-8.3%	-56
	Capias	CA	294	<b>A</b>	+3.9%	+11
	Civil Violation	CV	34	▼	-22.7%	-10
	Show Cause	SC	22	▼	-43.6%	-17
	Total		2,279	<b>A</b>	2.5%	+55
Traffic	Infraction	I	5,427	▼	-1.6%	-87
Hallic	Misdemeanor	M	1,435	<b>A</b>	+35.2%	+374
	Capias	CA	38	<b>A</b>	+15.2%	+5
	Civil Violation	CV	36	<b>A</b>	+620.0%	+31
	Felony	F	27	<b>A</b>	+92.9%	+13
	Show Cause	SC	8	<b>A</b>	+60.0%	+3
	Total		6,971	<b>A</b>	5.1%	+339
Civil	Warrant in Debt	WD	600	<b>A</b>	+37.6%	+164
CIVII	Garnishment	GA	285	<b>A</b>	+16.8%	+41
	Unlawful Detainer	UD	258	▼	-34.4%	-135
	Other	OT	96	▼	-20.0%	-24
	Preliminary Protective Order	PP	83	<b>A</b>	+9.2%	+7
	Protective Order	PO	72	<b>A</b>	+4.3%	+3
	Admin License	AL	43	<b>A</b>	+10.3%	+4
	Bond Forfeiture	BF	41	▼	-45.3%	-34
	Show Cause	SC	21	<b>A</b>	+162.5%	+13
	Detinue	DT	19	▼	-9.5%	-2
	Abstract	AJ	6	<b>A</b>	+20.0%	+1
	Impoundment	IM	5	▼	-73.7%	-14
	Tenants Assertion	TA	3	<b>A</b>	-	+3
	Interrogatory	IN	1	$\leftrightarrow$		-
	Overweight	OC	1	▼	-75.0%	-3
	Petition-Restore Arms	PR	1	<b>A</b>	-	+1
	Counter Claim	CC	0	▼	-100.0%	-1
	Restricted Operators License	RL	0	▼	-100.0%	-2
	Total		1,535	<b>A</b>	1.5%	+22
Civil	Mental Commitment	MC	390	▼	-8.2%	-35
Commitments	Temporary Detention Order	TD	28	▼	-61.1%	-44
Commitments	Emergency Custody Order	EC	23	▼	-14.8%	-4
	Other	ОТ	1		-80.0%	-4
	Total		442	▼	-16.4%	-87
	GRAND TOTAL		11,227	<b>A</b>	3.0%	+329

Category	Summary	Change	% Change	<b>Absolute Change</b>
Felony	649	<b>A</b>	-6.2%	-43
Garnishment	286	<b>A</b>	+16.7%	+41
General Civil	623	<b>A</b>	+35.4%	+163
Infraction/Civil Violation	5,498	<b>A</b>	-1.2%	-69
Involuntary Civil Commitments	1	▼	-80.0%	-4

<sup>\*</sup> Compared to same time period as previous year

<sup>\*\*</sup> Case Type Categories are defined in the 2017 Virginia Judicial Workload Assessment

	CMS CASELOAD STATISTICS OF THE GENERAL DISTRICT COURTS				
January 2024 thru December 2024 Filings (Compared to January 2	2024 thru December 2024 Filings (Compared to January 2023 thru December 2023)		District: 28	FIPS: 520	
	261		22.604	122	
Landlord /Tenant	261	_	-33.6%	-132	
Misdemeanor	2,742	▼	+22.2%	+499	
Other	1,012	▼	-11.8%	-136	
Protective Orders	155	<b>A</b>	+6.9%	+10	
GRAND TOTAL	11.227	<b>A</b>	3.0%	+329	

<sup>\*</sup> Compared to same time period as previous year

<sup>\*\*</sup> Case Type Categories are defined in the 2017 Virginia Judicial Workload Assessment

January 2024 thru December 2024 Filings (Compared to January 2023 thru December 2023)

Smyth
District: 28 FIPS: 173

2024 Overall GRAND TOTAL Distribution of Caseload Change\* Percentage (%) of Caseload 2024 2023 8.3% +2,7888% 7.9% 7.5% 🔺 Criminal Criminal 1,812 +127 23,056 78% 18,061 14.8% ▲ +2,326 77.6% 78.3% Civil Civil 9% 1,993 22.6% +367 8.0% 8.6% 2024 **Civil Commitments** 5% -3<u>2</u> 2023 1,190 -2.6% **T Civil Commitments** 6.0% 5.2% **GRAND TOTAL** 23,056 100% +2,788 13.8% **GRAND TOTAL** 100% 100%

#### Filings by Division & Code

Division	Case Type Description	Code	Summary	Change	% Change	<b>Absolute Change</b>
Criminal	Misdemeanor	M	1,106	<b>A</b>	+2.2%	+24
Criminal	Felony	F	414	<b>A</b>	+18.3%	+64
	Capias	CA	188	▼	-2.1%	-4
	Show Cause	SC	66	<b>A</b>	+94.1%	+32
	Civil Violation	CV	38	<b>A</b>	+40.7%	+11
	Total		1,812	<b>A</b>	7.5%	+127
Traffic	Infraction	I	12,700		+3.6%	+444
Hairic	Misdemeanor	M	5,126		+55.7%	+1,833
	Capias	CA	136		+6.3%	+8
	Show Cause	SC	70		+55.6%	+25
	Felony	F	19		+90.0%	+9
	Civil Violation	CV	10	<b>A</b>	+233.3%	+7
	Total		18,061	<b>A</b>	14.8%	+2,326
Civil	Warrant in Debt	WD	856	<b>A</b>	+58.8%	+317
CIVII	Garnishment	GA	557	<b>A</b>	+3.3%	+18
	Other	OT	186	<b>A</b>	+34.8%	+48
	Unlawful Detainer	UD	146	▼	-30.1%	-63
	Preliminary Protective Order	PP	78		+36.8%	+21
	Protective Order	PO	72	<b>A</b>	+46.9%	+23
	Admin License	AL	45		+40.6%	+13
	Detinue	DT	20	▼	-9.1%	-2
	Bond Forfeiture	BF	7	<b>A</b>	-	+7
	Abstract	AJ	6		-40.0%	-4
	Show Cause	SC	6		+20.0%	+1
	Impoundment	IM	5		-61.5%	-8
	Overweight	OC	3			-
	Restricted Operators License	RL	2	<b>A</b>	+100.0%	+1
	Tenants Assertion	TA	2	<b>A</b>	+100.0%	+1
	Interrogatory	IN	1	▼	-50.0%	-1
	Petition-Restore Arms	PR	1	▼	-83.3%	-5
	Total		1,993		22.6%	+367
Civil	Mental Commitment	MC	953		+1.1%	+10
Commitments	Emergency Custody Order	EC	82		+24.2%	+16
	Temporary Detention Order	TD	81	▼	-31.4%	-37
	Other	OT	72		-22.6%	-21
	Medical Emergency Temporary Detention Order	MT	2		+100.0%	+1
	Petition	PT	0		-100.0%	-1
	Total		1,190	▼	-2.6%	-32
	GRAND TOTAL		23,056	<b>A</b>	13.8%	+2,788

Category	Summary	Change	% Change	Absolute Change
Felony	433	<b>A</b>	+20.3%	+73
Garnishment	558	▼	+3.1%	+17
General Civil	883	<b>A</b>	+54.6%	+312
Infraction/Civil Violation	12,751	<b>A</b>	+3.8%	+462

<sup>\*</sup> Compared to same time period as previous year

<sup>\*\*</sup> Case Type Categories are defined in the 2017 Virginia Judicial Workload Assessment

January 2024 thru December 2024 Filings (Compared to January 2023 thru December 2023)		District: 28	Smyth FIPS: 173
72	_	22 40/	-22
. =	•		
148	<b>A</b>	-29.5%	-62
6,234	<b>A</b>	+42.5%	+1,858
1,827	<b>A</b>	+6.2%	+106
150	<b>A</b>	+41.5%	+44
23,056	<b>A</b>	13.8%	+2,788
	72 148 6,234 1,827 150	72	72

<sup>\*</sup> Compared to same time period as previous year

<sup>\*\*</sup> Case Type Categories are defined in the 2017 Virginia Judicial Workload Assessment

**Washington**District: 28 FIPS: 191

January 2024 thru December 2024 Filings (Compared to January 2023 thru December 2023)

2024 Overall GRAND TOTAL	Distribution of Caseload	d		Chang	e*	Percentage (%) of Caselo	oad	
<b>19,702</b> -2,561	Criminal Traffic	2,596 14,233	13% 72%	3.6% ▲	+90 -2,887	Criminal Traffic	<u>2023</u> 11.3% 76.9%	2024 13.2% 72.2%
2024	Civil	2,566	13%	14.3% ▲	+322	Civil	10.1%	13.0%
2023	<b>Civil Commitments</b>	307	2%	-21.9% <b>▼</b>	-86	<b>Civil Commitments</b>	1.8%	1.6%
	GRAND TOTAL	19,702	100%	-11.5% <b>▼</b>	-2,561	GRAND TOTAL	100%	100%

## Filings by Division & Code

Code M F CA SC	1,410 802 239	Change	% Change +11.6%	Absolute Change + 147
F CA	802		+11.6%	+147
CA	802	_		1 1 7 /
	220	<b>▼</b>	-1.0%	-8
SC	239	▼	-10.2%	-27
	118	▼	-13.9%	-19
CV	27	▼	-10.0%	-3
al	2,596	<b>A</b>	3.6%	+90
I	12,459	▼	-17.1%	-2,562
M		▼		-353
		<b>A</b>		+21
				+16
	25	▼		-5
	1	▼		-3
RL				-1
al	14,233	▼		-2,887
WD	1,209	<b>A</b>	+55.4%	+431
		▼		-18
ОТ		<b>A</b>		-12
		▼		-81
PP		▼		-4
PO		<b>A</b>		+4
= :		<b>A</b>		+22
		<b>A</b>		+5
		<b>A</b>		+10
		▼	-67.6%	-25
BF		$\Leftrightarrow$		-
PR		<b>A</b>		+1
		▼		-2
	2	▼	-33.3%	-1
	1	$\leftrightarrow$		-
IN	1	▼		-3
	1	▼		-1
TA	1	▼		-3
MJ	0	▼	-100.0%	-1
al	2,566	<u> </u>	14.3%	+322
TD				-36
		▼		-47
ary Detention Order MT	0	▼		-3
al	307	▼	-21.9%	-86
	19,702	▼	-11.5%	-2,561
	I M CA SC F CV RL TAL IM AJ BF PR SC CA IN RL TA MJ	Table   Tabl	Table   Tabl	Table   Tab

Category	Summary	Change	% Change	<b>Absolute Change</b>
Felony	827	▼	-1.5%	-13
Garnishment	684	▼	-3.0%	-21
General Civil	1,261	<b>A</b>	+56.6%	+456
Infraction/Civil Violation	12,489	▼	-17.1%	-2,569

<sup>\*</sup> Compared to same time period as previous year

<sup>\*\*</sup> Case Type Categories are defined in the 2017 Virginia Judicial Workload Assessment

CPSS - GCMS CASELOAD STATISTICS OF THE GENERAL DISTRICT COURTS  anuary 2024 thru December 2024 Filings (Compared to January 2023 thru December 2023)  District: 28		hington FIPS: 191		
Landlord /Tenant	172	<b>\</b>	-32.8%	-84
Misdemeanor	3,095	▼	-6.3%	-208
Other	990	<b>A</b>	-11.0%	-122
Protective Orders	184	<b>A</b>		0
GRAND TOTAL	19,702	▼	-11.5%	-2,561

<sup>\*</sup> Compared to same time period as previous year

<sup>\*\*</sup> Case Type Categories are defined in the 2017 Virginia Judicial Workload Assessment

Buchanan

January 2024 thru December 2024 Filings (Compared to January 2023 thru December 2023)

District: 29 FIPS: 027

2024 Overall GRAND TOTAL	Distribution of Caseload	d		Change*		Percentage (%) of Caselo	Percentage (%) of Caseload	
<b>5,484</b> +523	Criminal Traffic	962 3,176	18% 58%	-2.7% ▼ 21.0% ▲	-27 +552	Criminal Traffic	<u>2023</u> 19.9% 52.9%	<u>2024</u> 17.5% 57.9%
2024	Civil Civil Commitments	1,315	24% 1%	1.9% ▲ -45.6% ▼	+24 -26	Civil Commitments	26.0% 1.1%	24.0% 0.6%
	GRAND TOTAL	5,484	100%	10.5% ▲	+523	GRAND TOTAL	100%	100%

## Filings by Division & Code

Division	Case Type Description	Code	Summary	Change	% Change	Absolute Change
Criminal	Misdemeanor	M	533	<b>A</b>	+0.4%	+2
Criminai	Show Cause	SC	187	<b>A</b>	+152.7%	+113
	Felony	F	130	▼	-45.8%	-110
	Capias	CA	99	▼	-10.0%	-11
	Civil Violation	CV	13	▼	-61.8%	-21
	Total		962	▼	-2.7%	-27
Traffic	Infraction	I	2,057	<b>A</b>	+2.0%	+40
Hailic	Show Cause	SC	575	<b>A</b>	+299.3%	+431
	Misdemeanor	M	436	<b>A</b>	+8.5%	+34
	Capias	CA	103	<b>A</b>	+94.3%	+50
	Felony	F	4	▼	-42.9%	-3
	Civil Violation	CV	1	<b>A</b>	-	+1
	Restricted Operators License	RL	0	▼	-100.0%	-1
	Total		3,176	<b>A</b>	21.0%	+552
Civil	Warrant in Debt	WD	834	<b>A</b>	+19.3%	+135
CIVII	Garnishment	GA	231	▼	-24.0%	-73
	Other	OT	85	<b>A</b>	-1.2%	-1
	Preliminary Protective Order	PP	43	<b>A</b>	+2.4%	+1
	Protective Order	PO	28	▼	-33.3%	-14
	Unlawful Detainer	UD	18	▼	-41.9%	-13
	Bond Forfeiture	BF	17	▼	-50.0%	-17
	Impoundment	IM	15	<b>A</b>	+50.0%	+5
	Detinue	DT	13	<b>A</b>	+85.7%	+6
	Abstract	AJ	8	▼	-11.1%	-1
	Admin License	AL	7	▼	-46.2%	-6
	Overweight	OC	7	<b>A</b>	+75.0%	+3
	Motion for Judgment	MJ	4	<b>A</b>	-	+4
	Show Cause	SC	3	▼	-70.0%	-7
	Tenants Assertion	TA	2		-	+2
	Total		1,315	<u> </u>	1.9%	+24
Civil	Temporary Detention Order	TD	19	▼	-45.7%	-16
Commitments	Emergency Custody Order	EC	12	▼	-45.5%	-10
	Total		31	▼	-45.6%	-26
	GRAND TOTAL		5,484	<b>A</b>	10.5%	+523

Category	Summary	Change	% Change	Absolute Change
Felony	134	▼	-45.7%	-113
Garnishment	231	▼	-24.0%	-73
General Civil	859	<b>A</b>	+21.0%	+149
Infraction/Civil Violation	2,078	<b>A</b>	+1.1%	+23
Landlord /Tenant	20	<b>A</b>	-35.5%	-11
Misdemeanor	969	▼	+3.7%	+35
Other	1,122	<b>A</b>	+88.3%	+526
Protective Orders	71	▼	-15.5%	-13

<sup>\*</sup> Compared to same time period as previous year

<sup>\*\*</sup> Case Type Categories are defined in the 2017 Virginia Judicial Workload Assessment

**Buchanan** District: 29 FIPS: 027

January 2024 thru December 2024 Filings (Compared to January 2023 thru December 2023)

+523

**GRAND TOTAL** 

5,484

10.5%

<sup>\*</sup> Compared to same time period as previous year

Dickenson

January 2024 thru December 2024 Filings (Compared to January 2023 thru December 2023)

District: 29 FIPS: 051

2024 Overall GRAND TOTAL	Distribution of Caseload			Change*		Percentage (%) of Caseload		
<b>2,293</b> -377	Criminal Traffic	721 717	31% 31%	9.9% ▲ -42.3% ▼	+65 -526	Criminal Traffic	2023 24.6% 46.6%	2024 31.4% 31.3%
2024	Civil Commitments	687 168	30% 7%	15.3% ▲ -4.0% ▼	+91 -7	Civil Commitments	22.3% 6.6%	30.0% 7.3%
	GRAND TOTAL	2,293	100%	-14.1% ▼	-377	GRAND TOTAL	100%	100%

## Filings by Division & Code

Division	Case Type Description	Code	Summary	Change	% Change	Absolute Change
Criminal	Misdemeanor	M	402	<b>A</b>	+10.4%	+38
Criminai	Felony	F	229	<b>A</b>	+16.8%	+33
	Capias	CA	73	<b>A</b>	+10.6%	+7
	Show Cause	SC	10	▼	-41.2%	-7
	Civil Violation	CV	5	▼	-58.3%	-7
	Restricted Operators License	RL	2	<b>A</b>	+100.0%	+1
	Total		721	<b>A</b>	9.9%	+65
Traffic	Infraction	I	552	▼	-45.1%	-453
Haine	Misdemeanor	M	149	▼	-29.7%	-63
	Capias	CA	14	▼	-36.4%	-8
	Felony	F	1	▼	-50.0%	-1
	Show Cause	SC	1_		-50.0%	-1
	Total		717	▼	-42.3%	-526
Civil	Warrant in Debt	WD	317	<b>A</b>	+31.0%	+75
CIVII	Garnishment	GA	148	<b>A</b>	+16.5%	+21
	Show Cause	SC	83	<b>A</b>	+937.5%	+75
	Other	ОТ	46	▼	-30.3%	-20
	Unlawful Detainer	UD	26	▼	-33.3%	-13
	Protective Order	PO	24	▼	-22.6%	-7
	Preliminary Protective Order	PP	17	▼	-15.0%	-3
	Impoundment	IM	14	▼	-62.2%	-23
	Detinue	DT	5	▼	-64.3%	-9
	Admin License	AL	3	▼	-72.7%	-8
	Interrogatory	IN	1	$\leftrightarrow$		-
	Overweight	OC	1	<b>A</b>	-	+1
	Petition-Restore Arms	PR	1	<b>A</b>	-	+1
	Restricted Operators License	RL	1_	<b>A</b>	-	+1
	Total		687		15.3%	+91
Civil	Mental Commitment	MC	105	<b>A</b>	+29.6%	+24
Commitments	Temporary Detention Order	TD	42	▼	-27.6%	-16
	Emergency Custody Order	EC	17	▼	-45.2%	-14
	Other	OT	4	▼	-20.0%	-1
	Total		168	▼	-4.0%	-7
	GRAND TOTAL		2,293	▼	-14.1%	-377

Category	Summary	Change	% Change	<b>Absolute Change</b>
Felony	230	▼	+16.2%	+32
Garnishment	149	<b>A</b>	+16.4%	+21
General Civil	329	<b>A</b>	+21.4%	+58
Infraction/Civil Violation	558	<b>_</b>	-45.1%	-459
Involuntary Civil Commitments	4	▼	-20.0%	-1
Landlord /Tenant	26	▼	-33.3%	-13
Misdemeanor	554	<b>_</b>	-4.0%	-23
Other	402	<b>A</b>	+4.7%	+18

<sup>\*</sup> Compared to same time period as previous year

<sup>\*\*</sup> Case Type Categories are defined in the 2017 Virginia Judicial Workload Assessment

# CPSS - GCMS CASELOAD STATISTICS OF THE GENERAL DISTRICT COURTS January 2024 thru December 2024 Filings (Compared to January 2023 thru December 2023)

**Dickenson**District: 29 FIPS: 051

 Protective Orders
 41
 ▼
 -19.6%
 -1

 GRAND TOTAL
 2,293
 ▼
 -14.1%
 -37

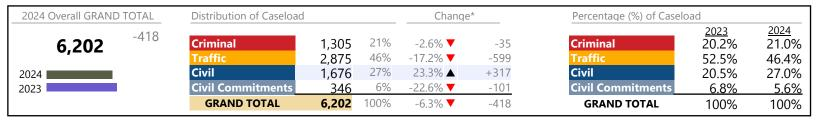
<sup>\*</sup> Compared to same time period as previous year

<sup>\*\*</sup> Case Type Categories are defined in the 2017 Virginia Judicial Workload Assessment

January 2024 thru December 2024 Filings (Compared to January 2023 thru December 2023)

Russell

District: 29 FIPS: 167



## Filings by Division & Code

Division	Case Type Description	Code	Summary	Change	% Change	Absolute Change
Criminal	Misdemeanor	M	620	<b>A</b>	+11.5%	+64
Criminal	Felony	F	282	▼	-25.4%	-96
	Show Cause	SC	269	▼	-1.8%	-5
	Capias	CA	109	▼	-8.4%	-10
	Civil Violation	CV	25	<b>A</b>	+92.3%	+12
	Total		1,305	▼	-2.6%	-35
Traffic	Infraction	I	1,478	▼	-25.4%	-502
Hairic	Show Cause	SC	799	▼	-13.3%	-123
	Misdemeanor	M	466	▼	-0.2%	-1
	Capias	CA	91	<b>A</b>	+12.3%	+10
	Felony	F	27	<b>A</b>	+80.0%	+12
	Civil Violation	CV	9	<b>A</b>	+50.0%	+3
	Restricted Operators License	RL	4	<b>A</b>	+33.3%	+1
	Motion	MO	1	<b></b>	-	+1
	Total		2,875	▼	-17.2%	-599
Civil	Warrant in Debt	WD	949	<b>A</b>	+43.4%	+287
CIVII	Garnishment	GA	326	<b>A</b>	+1.2%	+4
	Other	ОТ	122	<b>A</b>	+15.1%	+16
	Preliminary Protective Order	PP	71	<b>A</b>	+34.0%	+18
	Unlawful Detainer	UD	59	▼	-22.4%	-17
	Bond Forfeiture	BF	52	▼	-11.9%	-7
	Protective Order	PO	31	<b>A</b>	+72.2%	+13
	Detinue	DT	15	<b>A</b>	+25.0%	+3
	Admin License	AL	14	<b>A</b>	+40.0%	+4
	Overweight	OC	13	▼	-13.3%	-2
	Impoundment	IM	10	<b>A</b>	+42.9%	+3
	Abstract	AJ	5	▼	-54.5%	-6
	Interrogatory	IN	4	<b>A</b>	+100.0%	+2
	Petition-Restore Arms	PR	3	<b>A</b>	+200.0%	+2
	Show Cause	SC	1	▼	-66.7%	-2
	Tenants Assertion	TA	1	<u> </u>	-	+1
	Counter Claim	CC	0	<u> </u>	-100.0%	-1
	Motion for Judgment	MJ	0	<u>▼</u>	-100.0%	-1
	Total		1,676		23.3%	+317
Civil	Mental Commitment	MC	252	▼	-28.4%	-100
Commitments	Temporary Detention Order	TD	47	▼	-16.1%	-9
	Emergency Custody Order	EC	35	<b>A</b>	+9.4%	+3
	Other	ОТ	12		+71.4%	+5
	Total		346	▼	-22.6%	-101
	GRAND TOTAL		6,202	▼	-6.3%	-418

Category	Summary	Change	% Change	Absolute Change
Felony	309	<b>A</b>	-21.4%	-84
Garnishment	330	<b>A</b>	+1.9%	+6
General Civil	980	<b>A</b>	+44.3%	+301

<sup>\*</sup> Compared to same time period as previous year

<sup>\*\*</sup> Case Type Categories are defined in the 2017 Virginia Judicial Workload Assessment

January 2024 thru December 2024 Filings (Compared to January 2023 thru December 2023)			District: 2	29 FIPS: 167
Infraction/Civil Violation	1,525	<b>A</b>	-24.3%	-489
Involuntary Civil Commitments	12	<b>A</b>	+71.4%	+5
Landlord /Tenant	60	<b>A</b>	-21.1%	-16
Misdemeanor	1,090	<b>A</b>	+6.2%	+64
Other	1,794	<b>A</b>	-11.6%	-236
Protective Orders	102	<b>A</b>	+43.7%	+31

6,202

**CPSS - GCMS CASELOAD STATISTICS OF THE GENERAL DISTRICT COURTS** 

**GRAND TOTAL** 

Russell

-418

-6.3%


<sup>\*</sup> Compared to same time period as previous year

<sup>\*\*</sup> Case Type Categories are defined in the 2017 Virginia Judicial Workload Assessment

Tazewell

January 2024 thru December 2024 Filings (Compared to January 2023 thru December 2023)

District: 29 FIPS: 185



## Filings by Division & Code

Division	Case Type Description	Code	Summary	Change	% Change	<b>Absolute Change</b>
Criminal	Misdemeanor	M	1,598	▼	-4.7%	-79
Criminal	Felony	F	517	▼	-11.6%	-68
	Capias	CA	247	▼	-3.1%	-8
	Civil Violation	CV	95	▼	-18.8%	-22
	Show Cause	SC	53	<b>A</b>	+3.9%	+2
	Restricted Operators License	RL	2		_	+2
	Total		2,512	▼	-6.4%	-173
Traffic	Infraction	I	3,958	<b>A</b>	+3.0%	+116
Hanne	Misdemeanor	M	905	<b>A</b>	+2.3%	+20
	Capias	CA	65	<b>A</b>	+22.6%	+12
	Felony	F	14	▼	-48.1%	-13
	Show Cause	SC	10	<b>A</b>	+100.0%	+5
	Civil Violation	CV	4	<b>A</b>	+300.0%	+3
	Restricted Operators License	RL	2	$\Leftrightarrow$		
	Total		4,958	<b>A</b>	3.0%	+143
Civil	Warrant in Debt	WD	985	<b>A</b>	+30.3%	+229
<u> </u>	Garnishment	GA	537	▼	-3.8%	-21
	Unlawful Detainer	UD	221	▼	-9.8%	-24
	Other	OT	211	▼	-0.9%	-2
	Bond Forfeiture	BF	87	▼	-17.1%	-18
	Preliminary Protective Order	PP	81	<b>A</b>	+20.9%	+14
	Detinue	DT	78	<b>V</b>	-31.6%	-36
	Protective Order	PO	42		+75.0%	+18
	Impoundment	IM	34	<u></u>	-35.8%	-19
	Admin License	AL	26	▼	-35.0%	-14
	Abstract	AJ	12		42.00/	-
	Interrogatory	IN	8	▼	-42.9%	-6
	Show Cause	SC	6	▼	-25.0%	-2
	Petition-Restore Arms	PR	3		77.00/	-
	Motion for Judgment	MJ	2	<u> </u>	-77.8%	-7
	Counter Claim	CC	1	<b>V</b>	-50.0%	-1
	Petition to Require Blood Test Tenants Assertion	BT TA	 	<b>A</b>	-75.0%	+1
		OC	0	· ·	-100.0%	-5 -1
	Overweight Total	UC	2,336	<u> </u>	-100.0% <b>4.8%</b>	+108
Civil	Temporary Detention Order	TD	83	<b>V</b>	-7.8%	-7
Commitments	Emergency Custody Order	EC	53	<b>A</b>	+23.3%	+10
	Medical Emergency Temporary Detention Order	MT	1	<b>↔</b>	CC 701	-
	Mental Commitment	MC	400	<u> </u>	-66.7% <b>0.7%</b>	-2
	Total		138		0.7%	+1
	GRAND TOTAL		9,944	<b>A</b>	0.8%	+79

Category	Summary	Change	% Change	Absolute Change
Felony	531	▼	-13.2%	-81
Garnishment	545	▼	-4.7%	-27
General Civil	1,077	▼	+20.1%	+180

<sup>\*</sup> Compared to same time period as previous year

<sup>\*\*</sup> Case Type Categories are defined in the 2017 Virginia Judicial Workload Assessment

# CPSS - GCMS CASELOAD STATISTICS OF THE GENERAL DISTRICT COURTS January 2024 thru December 2024 Filings (Compared to January 2023 thru December 2023)

**Tazewell**District: 29 FIPS: 185

GRAND TOTAL	9,944	<b>A</b>	0.8%	+79
Protective Orders	123	<b>A</b>	+35.2%	+32
Other	882	<b>A</b>	-4.0%	-37
Misdemeanor	2,507	<b>A</b>	-2.2%	-57
Landlord /Tenant	222	▼	-10.8%	-27
Infraction/Civil Violation	4,057	<b>A</b>	+2.4%	+96

<sup>\*</sup> Compared to same time period as previous year

<sup>\*\*</sup> Case Type Categories are defined in the 2017 Virginia Judicial Workload Assessment

January 2024 thru December 2024 Filings (Compared to January 2023 thru December 2023)

District: 30 FIPS: 105

Lee

2024 Overall GRAND TOTAL Distribution of Caseload Percentage (%) of Caseload Change\* 2024 19.0% 2023 21.8% -158 19% Criminal Criminal 984 -15.3% **▼** -178 5,181 60% 60.4% 3,131 -4.2% **T** -136 61.2% Civil Civil 1,007 19% 19.5% +164 15.8% 19.4% 2024 **Civil Commitments** 1% -11.9% **▼** 2023 59 **Civil Commitments** 1.3% 1.1% -8 **GRAND TOTAL** 5,181 100% -3.0% **▼** -158 **GRAND TOTAL** 100% 100%

#### Filings by Division & Code

Division	Case Type Description	Code	Summary	Change	% Change	Absolute Change
Criminal	Misdemeanor	M	607	▼	-11.8%	-81
Criminal	Felony	F	248	▼	-13.6%	-39
	Capias	CA	70	▼	-26.3%	-25
	Show Cause	SC	42	▼	-33.3%	-21
	Civil Violation	CV	16	▼	-42.9%	-12
	Restricted Operators License	RL	1	$\Leftrightarrow$		-
	Total		984	▼	-15.3%	-178
Traffic	Infraction	I	2,532	▼	-5.7%	-154
Haine	Misdemeanor	M	533	<b>A</b>	+4.7%	+24
	Capias	CA	30	▼	-11.8%	-4
	Show Cause	SC	25	<b>A</b>	+4.2%	+1
	Felony	F	8	▼	-27.3%	-3
	Restricted Operators License	RL	2	$\leftrightarrow$		-
	Civil Violation	CV	1	$\Leftrightarrow$		_
	Total		3,131	▼	-4.2%	-136
Civil	Warrant in Debt	WD	447	<b>A</b>	+63.1%	+173
CIVII	Garnishment	GA	197	▼	-5.3%	-11
	Other	ОТ	123	<b>A</b>	+23.0%	+23
	Unlawful Detainer	UD	75	▼	-13.8%	-12
	Preliminary Protective Order	PP	71	<b>A</b>	+31.5%	+17
	Protective Order	PO	54	<b>A</b>	+8.0%	+4
	Detinue	DT	10	▼	-23.1%	-3
	Admin License	AL	5	<b>A</b>	+66.7%	+2
	Impoundment	IM	5	▼	-16.7%	-1
	Show Cause	SC	5	▼	-61.5%	-8
	Capias	CA	4	<b>A</b>	+300.0%	+3
	Interrogatory	IN	4	<b>A</b>	+300.0%	+3
	Overweight	oc	3	▼	-85.0%	-17
	Restricted Operators License	RL	2	<b>A</b>	-	+2
	Motion for Judgment	MJ	1	▼	-66.7%	-2
	Tenants Assertion	TA	1	$\Leftrightarrow$		-
	Abstract	AJ	0	▼	-100.0%	-5
	Petition-Restore Arms	PR	0	▼	-100.0%	-4
	Total		1,007	<b>A</b>	19.5%	+164
Civil	Emergency Custody Order	EC	38	▼	-2.6%	-1
Commitments	Temporary Detention Order	TD	21	▼	-22.2%	-6
Commitments	Medical Emergency Custody Order	ME	0	▼	-100.0%	-1
	Total		59	▼	-11.9%	-8
	GRAND TOTAL		5,181	▼	-3.0%	-158

## Filings by Major Case Category\*\*

Category	Summary	Change	% Change	Absolute Change
Felony	256	▼	-14.1%	-42
Garnishment	201	<b>A</b>	-3.8%	-8
General Civil	464	▼	+54.7%	+164
Infraction/Civil Violation	2,552	▼	-6.7%	-183

<sup>\*</sup> Compared to same time period as previous year

<sup>\*\*</sup> Case Type Categories are defined in the 2017 Virginia Judicial Workload Assessment

CPSS - GCMS CASELOAD STATISTICS OF THE GENERAL January 2024 thru December 2024 Filings (Compared to January 2			District: 30	<b>Lee</b> FIPS: 105
Landlord /Tenant	76	▼	-13.6%	-12
Misdemeanor	1,145	<b>A</b>	-4.6%	-55
Other	362	<b>_</b>	-10.6%	-43
Protective Orders	125	<b>A</b>	+20.2%	+21
GRAND TOTAL	5,181	▼	-3.0%	-158

<sup>\*</sup> Compared to same time period as previous year

<sup>\*\*</sup> Case Type Categories are defined in the 2017 Virginia Judicial Workload Assessment

Scott District: 30 FIPS: 169

January 2024 thru December 2024 Filings (Compared to January 2023 thru December 2023)

2024 Overall GRAN	ND TOTAL	Distribution of Caseload	d		Change	e*	Percentage (%) of Caselo	oad	
	+784							2023	<u>2024</u>
7,689	7704	Criminal	1,267	16%	0.5% ▲	+6	Criminal	18.3%	16.5%
1,000		Traffic	5,591	73%	13.6% ▲	+670	Traffic	71.3%	72.7%
2024		Civil	791	10%	13.0% ▲	+91	Civil	10.1%	10.3%
2023		<b>Civil Commitments</b>	40	1%	73.9% ▲	+17	<b>Civil Commitments</b>	0.3%	0.5%
		GRAND TOTAL	7,689	100%	11.4% ▲	+784	GRAND TOTAL	100%	100%

# Filings by Division & Code

Division	Case Type Description	Code	Summary	Change	% Change	Absolute Change
Criminal	Misdemeanor	M	740	<b>A</b>	+2.4%	+17
Criminai	Felony	F	390	<b>A</b>	+4.6%	+17
	Capias	CA	71	▼	-18.4%	-16
	Civil Violation	CV	33	<b>A</b>	+13.8%	+4
	Show Cause	SC	33	▼	-28.3%	-13
	Restricted Operators License	RL	0	▼	-100.0%	-3
	Total		1,267	<b>A</b>	0.5%	+6
Traffic	Infraction	I	4,624	<b>A</b>	+18.2%	+711
Hairic	Misdemeanor	M	918	▼	-0.5%	-5
	Capias	CA	18	▼	-40.0%	-12
	Show Cause	SC	17	▼	-34.6%	-9
	Felony	F	9	▼	-59.1%	-13
	Civil Violation	CV	5	▼	-28.6%	-2
	Total		5,591	<b>A</b>	13.6%	+670
Civil	Warrant in Debt	WD	376	<b>A</b>	+44.6%	+116
Civii	Garnishment	GA	241	<b>A</b>	+24.2%	+47
	Other	ОТ	53	▼	-35.4%	-29
	Unlawful Detainer	UD	38	▼	-36.7%	-22
	Preliminary Protective Order	PP	31	▼	-26.2%	-11
	Admin License	AL	13	<b>A</b>	+44.4%	+4
	Detinue	DT	12	<b>A</b>	+140.0%	+7
	Protective Order	PO	11	▼	-31.3%	-5
	Impoundment	IM	5	▼	-54.5%	-6
	Restricted Operators License	RL	5	▼	-37.5%	-3
	Abstract	AJ	3	<b>A</b>	+200.0%	+2
	Overweight	OC	2	▼	-33.3%	-1
	Petition-Restore Arms	PR	1	<b>A</b>	-	+1
	Emergency Substantial Risk Order	SR	0	▼	-100.0%	-1
	Interrogatory	IN	0	▼	-100.0%	-5
	Show Cause	SC	0	▼	-100.0%	-3
	Total		791		13.0%	+91
Civil	Emergency Custody Order	EC	21	<b>A</b>	+50.0%	+7
ommitments	Temporary Detention Order	TD	18	<b>A</b>	+100.0%	+9
	Mental Commitment	MC	1		-	+1
	Total		40	<b>A</b>	73.9%	+17
	GRAND TOTAL		7,689		11.4%	+784

Category	Summary	Change	% Change	Absolute Change
Felony	399	▼	+1.0%	+4
Garnishment	241	▼	+21.1%	+42
General Civil	393	<b>A</b>	+42.9%	+118
Infraction/Civil Violation	4,664	▼	+18.0%	+712
Landlord /Tenant	38	▼	-36.7%	-22
Misdemeanor	1,663	▼	+0.4%	+6
New to Workload Study	0	▼	-100.0%	-1

<sup>\*</sup> Compared to same time period as previous year

<sup>\*\*</sup> Case Type Categories are defined in the 2017 Virginia Judicial Workload Assessment

January 2024 thru December 2024 Filings (Compared to January 2	District: 30	FIPS: 169		
Other	249	<b>A</b>	-19.2%	-59
Protective Orders	42	▼	-27.6%	-16
GRAND TOTAL	7 689	<b>A</b>	11.4%	+784

Scott

<sup>\*</sup> Compared to same time period as previous year

<sup>\*\*</sup> Case Type Categories are defined in the 2017 Virginia Judicial Workload Assessment

January 2024 thru December 2024 Filings (Compared to January 2023 thru December 2023)

Wise

District: 30 FIPS: 195

2024 Overall GRAND TO	OTAL	Distribution of Caseload	l		Change	e*	Percentage (%) of Casel	oad	
11,285	+205	Criminal Traffic	2,758 5,735	24% 51%	-9.6% ▼ 2.9% ▲	-292 +159	Criminal Traffic	2023 27.5% 50.3%	2024 24.4% 50.8%
2024 2023		Civil Commitments	2,697 95	24%	15.2% ▲	+356	Civil Civil Commitments	21.1% 1.0%	23.9% 0.8%
		GRAND TOTAL	11,285	100%	1.9% ▲	+205	GRAND TOTAL	100%	100%

## Filings by Division & Code

Division	Case Type Description	Code	Summary	Change	% Change	<b>Absolute Change</b>
Criminal	Misdemeanor	M	1,791	▼	-2.8%	-52
Criminal	Felony	F	410	▼	-27.4%	-155
	Capias	CA	336	▼	-12.7%	-49
	Show Cause	SC	196	▼	-13.3%	-30
	Civil Violation	CV	25	▼	-19.4%	-6
	Total		2,758	▼	-9.6%	-292
Traffic	Infraction	I	4,219	<b>A</b>	+5.1%	+205
Hallic	Misdemeanor	M	1,377	▼	-1.3%	-18
	Show Cause	SC	67	▼	-17.3%	-14
	Capias	CA	56	▼	-17.6%	-12
	Felony	F	15	▼	-11.8%	-2
	Civil Violation	CV	1	$\leftrightarrow$		-
	Total		5,735	<b>A</b>	2.9%	+159
Civil	Warrant in Debt	WD	1,089	<b>A</b>	+51.0%	+368
CIVII	Garnishment	GA	720	<b>A</b>	+5.1%	+35
	Other	ОТ	291	▼	-8.8%	-28
	Unlawful Detainer	UD	257	▼	-4.8%	-13
	Preliminary Protective Order	PP	104	<b>A</b>	+10.6%	+10
	Protective Order	PO	100	<b>A</b>	+47.1%	+32
	Admin License	AL	31	<b>A</b>	+29.2%	+7
	Detinue	DT	23	▼	-41.0%	-16
	Show Cause	SC	23	▼	-11.5%	-3
	Impoundment	IM	18	▼	-55.0%	-22
	Bond Forfeiture	BF	7	▼	-65.0%	-13
	Interrogatory	IN	7	<b>A</b>	-	+7
	Motion for Judgment	MJ	7	<b>A</b>	+40.0%	+2
	Abstract	AJ	6	<b>A</b>	-	+6
	Tenants Assertion	TA	6	<u> </u>	+200.0%	+4
	Overweight	OC	3		-72.7%	-8
	Restricted Operators License	RL	3	<b>▼</b>	-25.0%	-1
	Counter Claim	CC	1	<b>A</b>	- - -	+1
	Petition-Restore Arms	PR	1	· ·	-50.0% -100.0%	-1
	Capias	CA	0 007	<b>*</b>		-11
	Total		2,697		15.2%	+356
Civil	Emergency Custody Order	EC	54		-5.3%	-3
<b>Commitments</b>	Temporary Detention Order	TD	36	<b>V</b>	-2.7%	-1
	Medical Emergency Temporary Detention Order	MT	2	<b>A</b>	-	+2
	Medical Emergency Custody Order	ME	1	<u> </u>	- 0.4.40/	+1
	Mental Commitment	MC	1	•	-94.4%	-17
	Other	OT	1		100.00/	+1
	Petition	PT	0	<u> </u>	-100.0%	<u>-1</u>
	Total		95		-15.9%	-18
	GRAND TOTAL		11,285	<b>A</b>	1.9%	+205

<sup>\*</sup> Compared to same time period as previous year

<sup>\*\*</sup> Case Type Categories are defined in the 2017 Virginia Judicial Workload Assessment

January 2024 thru December 2024 Filings (Compared to January 2023 thru December 2023)

Wise District: 30 FIPS: 195

Filings by Major Case Category**				
Category	Summary	Change	% Change	Absolute Change
Felony	425	▼	-27.0%	-157
Garnishment	727	<b>A</b>	+6.1%	+42
General Civil	1,148	▼	+39.8%	+327
Infraction/Civil Violation	4,248	▼	+4.7%	+191
Involuntary Civil Commitments	1	<b>A</b>		0
Landlord /Tenant	263	<b>A</b>	-3.3%	-9
Misdemeanor	3,171	▼	-2.2%	-71
Other	1,098	<b>A</b>	-12.7%	-160
Protective Orders	204	<b>A</b>	+25.9%	+42
GRAND TOTAL	11,285	<b>A</b>	1.9%	+205


<sup>\*</sup> Compared to same time period as previous year

<sup>\*\*</sup> Case Type Categories are defined in the 2017 Virginia Judicial Workload Assessment

**Prince William** 

January 2024 thru December 2024 Filings (Compared to January 2023 thru December 2023)

District: 31 FIPS: 153



#### Filings by Division & Code

Division	Case Type Description	Code	Summary	Change	% Change	Absolute Chang
Criminal	Misdemeanor	M	9,622	<b>A</b>	+2.0%	+18
Cililina	Felony	F	4,280	▼	-7.6%	-35
	Capias	CA	3,226	<b>A</b>	+18.2%	+49
	Show Cause	SC	875	<b>A</b>	+11.9%	+9
	Civil Violation	CV	521	▼	-2.6%	-1
	Restricted Operators License	RL	1	<b>A</b>	-	+
	Total	-	18,525	<b>A</b>	2.3%	+41
Traffic	Infraction	I	57,468	<b>A</b>	+11.0%	+5,69
Hailic	Misdemeanor	M	11,985	<b>A</b>	+4.3%	+49
	Civil Violation	CV	219	<b>A</b>	+59.9%	+8
	Felony	F	218	<b>A</b>	+17.8%	+3
	Capias	CA	186	<b>A</b>	+11.4%	+1
	Other	0	118	<b>A</b>	+100.0%	+5
	Show Cause	SC	53	<u></u>	-14.5%	-
	Restricted Operators License	RL	21	· · · · · · · · · · · · · · · · · · ·	-16.0%	
	Total	112	70,268		10.0%	+6,37
C: 'I	Warrant in Debt	WD	13,286	<b>A</b>	+35.2%	+3,45
Civil	Garnishment	GA	7,758	_	+7.8%	+56
	Unlawful Detainer	UD	4,609	<del>-</del>	-2.5%	-11
	Admin License	AL	917	. ·	-6.0%	-5
	Other	OT	572	<b>→</b>	-4.5%	-2
	Zoning Violation	ZO		¥	-10.8%	-6
	3	SC	523	<u> </u>	-4.4%	-2
	Show Cause		496	<u> </u>		
	Preliminary Protective Order	PP	458	<u> </u>	+2.2%	+1
	Protective Order	PO	388	<u> </u>	+11.2%	+3
	Interrogatory	IN	373		+5.4%	+1
	Abstract	AJ	251	<b>A</b>	+19.5%	+4
	Impoundment	IM	160	<b>A</b>	+8.1%	+1
	Overweight	OC	57	▼	-18.6%	-1
	Detinue	DT	46	▼	-22.0%	-1
	Tenants Assertion	TA	31	▼	-6.1%	-
	Counter Claim	CC	30	▼	-38.8%	-1
	Motion for Judgment	MJ	14	▼	-50.0%	-1-
	Capias	CA	13	▼	-38.1%	-
	Motor Carrier	MC	10	▼	-23.1%	-
	Petition-Restore Arms	PR	7	▼	-12.5%	-
	Bond Forfeiture	BF	5	$\leftrightarrow$		
	Petition to Require Blood Test	ВТ	2	<b>A</b>	-	+
	Third Party Claim	TH	2	<b>A</b>	+100.0%	+
	Restricted Operators License	RL	1	_	-75.0%	-
	Mechanic's Lien	ML	Ó	<u>.</u>	-100.0%	_
	Total	1412	30,009		14.4%	+3,778
Ciil	Temporary Detention Order	TD	545		+8.1%	+4
Civil	14 116 11	MC	457		+23.2%	+8
ommitments	Emergency Custody Order	EC			-22.4%	-3:
	Petition	PT	121	× ×	+220.0%	-3 +1
			16			
	Medical Emergency Custody Order Medical Emergency Temporary Detention Order	ME	2	<u> </u>	-66.7%	-
	■ iviegical Emergency Temporary Detention Order	MT	2	▼	-71.4%	-
	Other	ОТ	0	▼	-100.0%	-7

<sup>\*</sup> Compared to same time period as previous year

<sup>\*\*</sup> Case Type Categories are defined in the 2017 Virginia Judicial Workload Assessment

**Prince William**District: 31 FIPS: 153

+6.1%

9.7%

▲

+49

+10,650

January 2024 thru December 2024 Filings (Compared to January 2023 thru December 2023)

**GRAND TOTAL** 

Summary Change % Change **Absolute Change GRAND TOTAL** 119,945  $\blacktriangle$ 9.7% +10,650 Filings by Major Case Category\*\* Category Summary Change % Change **Absolute Change** 4,498 Felony -6.6% -320 Garnishment 8,131 +7.7% +580 13,700 General Civil +33.6% +3,448 Infraction/Civil Violation 58,393 +11.0% +5,807 **Involuntary Civil Commitments** 16 +128.6% +9 Landlord /Tenant 4,640 -118 -2.5% Misdemeanor 22,153 +2.8% +611 Other 7,568 +584 +8.4%

846

119,945

**Protective Orders** 

 $<sup>\</sup>ensuremath{^{*}}$  Compared to same time period as previous year

<sup>\*\*</sup> Case Type Categories are defined in the 2017 Virginia Judicial Workload Assessment

Accomack

January 2024 thru December 2024 Filings (Compared to January 2023 thru December 2023)

District: 32 FIPS: 001

2024 Overall GRAND TOTAL	Distribution of Caseload	ad Change*		Percentage (%) of Caselo	Percentage (%) of Caseload			
<b>15,031</b> +1,548	Criminal Traffic	1,210 10,781	8% 72%	9.8% <b>▲</b> 17.0% <b>▲</b>	+108 +1,570	Criminal Traffic	2023 8.2% 68.3%	2024 8.1% 71.7%
2024	Civil Commitments	2,953	20%	-4.3% ▼ 4.8% ▲	-134 +4	Civil Civil Commitments	22.9% 0.6%	19.6% 0.6%
2023	GRAND TOTAL	15,031	100%	11.5% ▲	+1,548	GRAND TOTAL	100%	100%

## Filings by Division & Code

Division	Case Type Description	Code	Summary	/ Change	% Change	<b>Absolute Change</b>
Criminal	Misdemeanor	M	827	<b>7</b> ▲	+19.5%	+135
Criminal	Felony	F	237	7 ▼	3.370	-8
	Show Cause	SC	67		-10.7%	-8
	Capias	CA	56		-18.8%	-13
	Civil Violation	CV	23	<b>A</b>	+9.5%	+2
	Total		1,210			+108
Traffic	Infraction	I	7,932			+780
Traffic	Misdemeanor	M	2,750	<b>(</b>	+39.6%	+780
	Capias	CA	55	<b>T</b>	-1.8%	-1
	Felony	F	21	<b>A</b>	+23.5%	+4
	Show Cause	SC	21	<b>A</b>	+40.0%	+6
	Civil Violation	CV	2		+100.0%	+1
	Total		10,781	<b>_</b>	17.0%	+1,570
Civil	Warrant in Debt	WD	1,239	<b>v</b>	_,,,,,,,,,,,,,,,,,,,,,,,,,,,,,,,,,,,,,,	-26
CIVII	Garnishment	GA	1,136	<b>A</b>	+0.7%	+8
	Unlawful Detainer	UD	170	▼	-21.3%	-46
	Other	ОТ	132	<u> </u>	+1.5%	+2
	Detinue	DT	97		+10.2%	+9
	Preliminary Protective Order	PP	48		-14.3%	-8
	Protective Order	PO	40		-32.2%	-19
	Admin License	AL	29		-3.3%	-1
	Abstract	AJ	25		-24.2%	-8
	Impoundment	IM	15		+7.1%	+1
	Overweight	OC	9	<b>V</b>		-42
	Counter Claim	CC	3	₹	-57.1%	-4
	Capias	CA	2	<u>.</u>	_	+2
	Interrogatory	IN	2	<u> </u>	-33.3%	-1
	Motion for Judgment	MJ	2		-	+2
	Tenants Assertion	TA	2			-
	Restricted Operators License	RL	1		-50.0%	-1
	Show Cause	SC	1	$\leftrightarrow$		-
	Third Party Claim	TH	0	· )	-100.0%	-2
	Total		2,953	₹		-134
Civil	Temporary Detention Order	TD	60	) 🔻	-1.6%	-1
Commitments	Francisco de Cueta de Oudan	EC	26		+23.8%	+5
Commitments	Medical Emergency Temporary Detention Order	MT			-	+1
	Mental Commitment	MC	Ċ	· )	-100.0%	-1
	Total		87	<b>7 A</b>		+4
	GRAND TOTAL		15,031	<b>A</b>	11.5%	+1,548
			,	4		r -

Category	Summary	Change	% Change	Absolute Change
Felony	258		-1.5%	-4
Garnishment	1,138	•	+0.6%	+7
General Civil	1,347	<b>A</b>	-1.0%	-14
Infraction/Civil Violation	7,966	<b>A</b>	+10.3%	+741

<sup>\*</sup> Compared to same time period as previous year

<sup>\*\*</sup> Case Type Categories are defined in the 2017 Virginia Judicial Workload Assessment

January 2024 thru December 2024 Filings (Compared to January 2023 thru December 2023)

	Acc	omack
District: 3	32	FIPS: 001

Protective Orders  GRAND TOTAL	15,031	<b>*</b>	-23.5% 11.5%	-27 +1,548
Other	484	<b>A</b>	-4.5%	-23
Misdemeanor	3,578	<b>A</b>	+34.3%	+914
Landlord /Tenant	172	<b>~</b>	-21.1%	-46

<sup>\*</sup> Compared to same time period as previous year

Northampton District: 32 FIPS: 131

January 2024 thru December 2024 Filings (Compared to January 2023 thru December 2023)

2024 Overall GRAND TOTAL Distribution of Cas		Distribution of Caseloa	oad Change*		Percentage (%) of Casel	Percentage (%) of Caseload			
	<b>20 204</b> +92	Criminal	680	2%	-6.2% ▼	-45	Criminal	2023 2.5%	2024 2.2%
	30,294 <sup>+92</sup>	Traffic	28,769	95%	3.9% ▲	+1,081	Traffic	94.3%	95.0%
	2024	Civil	826	3%	-9.3% <b>▼</b>	-85	Civil	3.1%	2.7%
	2023	<b>Civil Commitments</b>	19	0%	-60.4% <b>T</b>	-29	<b>Civil Commitments</b>	0.2%	0.1%
		GRAND TOTAL	30,294	100%	3.1% ▲	+922	GRAND TOTAL	100%	100%

# Filings by Division & Code

Division	Case Type Description	Code	Summary	Change	% Change	Absolute Change
Criminal	Misdemeanor	M	430	▼	-8.9%	-42
Criminai	Felony	F	159	<b>A</b>	+1.9%	+3
	Show Cause	SC	35	▼	-18.6%	-8
	Civil Violation	CV	29	<b>A</b>	+190.0%	+19
	Capias	CA	27	▼	-38.6%	-17
	Total		680	▼	-6.2%	-45
Traffic	Infraction	I	23,969	<b>A</b>	+3.7%	+858
Hailic	Misdemeanor	M	4,681	<b>A</b>	+5.3%	+237
	Capias	CA	83	▼	-17.0%	-17
	Show Cause	SC	26	<b>A</b>	+36.8%	+7
	Felony	F	10	▼	-28.6%	-4
	Total	-	28,769	<b>A</b>	3.9%	+1,081
Civil	Warrant in Debt	WD	352	▼	-1.7%	-6
CIVII	Garnishment	GA	280	▼	-10.3%	-32
	Unlawful Detainer	UD	67	<b>V</b>	-9.5%	-7
	Other	ОТ	52	▼	-35.0%	-28
	Admin License	AL	20	▼	-9.1%	-2
	Preliminary Protective Order	PP	20	<b>A</b>	+81.8%	+9
	Protective Order	PO	17	<b>A</b>	+41.7%	+5
	Detinue	DT	6	$\Leftrightarrow$		-
	Abstract	AJ	5	▼	-72.2%	-13
	Impoundment	IM	5	▼	-54.5%	-6
	Interrogatory	IN	2	▼	-50.0%	-2
	Bond Forfeiture	BF	0	▼	-100.0%	-1
	Overweight	OC	0	▼	-100.0%	-1
	Show Cause	SC	0	▼	-100.0%	-1
	Total		826	▼	-9.3%	-85
Civil	Temporary Detention Order	TD	13	▼	-62.9%	-22
Commitments	Emergency Custody Order	EC	6	▼	-45.5%	-5
zommuments 	Mental Commitment	MC	0	▼	-100.0%	-1
	Other	ОТ	0	▼	-100.0%	-1
	Total		19	▼	-60.4%	-29
	GRAND TOTAL					

Category	Summary	Change	% Change	Absolute Change
Felony	169	▼	-0.6%	-1
Garnishment	282	▼	-10.8%	-34
General Civil	361	▼	-2.2%	-8
Infraction/Civil Violation	23,998	<b>A</b>	+3.8%	+876
Involuntary Civil Commitments	0	▼	-100.0%	-1
Landlord /Tenant	67	▼	-9.5%	-7
Misdemeanor	5,111	▼	+4.0%	+195
Other	269	▼	-29.4%	-112
Protective Orders	37	<b>A</b>	+60.9%	+14

<sup>\*</sup> Compared to same time period as previous year

<sup>\*\*</sup> Case Type Categories are defined in the 2017 Virginia Judicial Workload Assessment

**Northampton**District: 32 FIPS: 131

January 2024 thru December 2024 Filings (Compared to January 2023 thru December 2023)

**GRAND TOTAL** 30,294 ▲ 3.1% +922

<sup>\*</sup> Compared to same time period as previous year

<sup>\*\*</sup> Case Type Categories are defined in the 2017 Virginia Judicial Workload Assessment