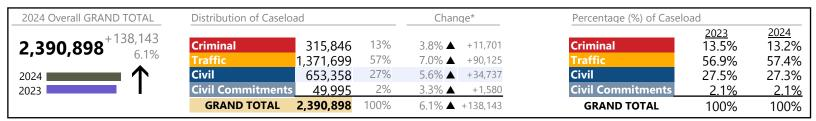
Virginia

January 2024 thru December 2024 Dispositions (Compared to January 2023 thru December 2023)



Absolute Change	% Change	Change	Summary	Code	Case Type Description	Division
+10,533	+6.2%	A	181,527	M	Misdemeanor	Criminal
-951	-1.1%	▼	82,418	F	Felony	
+1,240	+4.4%	A	29,595	CA	Capias	
+328	+2.4%	A	14,141	SC	Show Cause	
+573	+7.8%	A	7,918	CV	Civil Violation	
-34	-20.6%	▼	131	MO	Motion	
+12	+11.5%		116	RL	Restricted Operators License	
+11,701	3.8%		315,846		Total	
+75,498	+7.5%	A	1,082,217	I	Infraction	raffic
+14,353	+5.9%	A	257,702	M	Misdemeanor	
-45	-0.4%	▼	11,110	CA	Capias	
+342	+4.9%	A	7,289	SC	Show Cause	
+699	+17.5%	A	4,688	CV	Civil Violation	
-426	-9.6%	▼	4,003	0	Other	
+24	+0.6%	A	3,898	F	Felony	
-138	-25.5%	▼	403	MO	Motion	
-182	-31.9%	▼	389	RL	Restricted Operators License	
+90,125	7.0%	A	1,371,699		Total	
+55,617	+26.7%	A	263,692	WD	Warrant in Debt	Civil
-53	0.0%	▼	173,297	GA	Garnishment	
-18,005	-13.1%	▼	118,919	UD	Unlawful Detainer	
+106	+0.5%	▼	20,130	OT	Other	
+261	+2.2%	A	12,328	PP	Preliminary Protective Order	
-77	-0.6%	▼	12,198	AL	Admin License	
+543	+6.0%	A	9,598	PO	Protective Order	
-512	-6.7%	▼	7,115	SC	Show Cause	
-1,206	-15.3%	▼	6,657	DT	Detinue	
-672	-9.6%	▼	6,364	MJ	Motion for Judgment	
+75	+1.3%	A	5,711	IN	Interrogatory	
-517	-9.0%	▼	5,245	AJ	Abstract	
+32	+0.9%	A	3,617	IM	Impoundment	
-136	-3.6%	_	3,613	BF	Bond Forfeiture	
-461	-24.6%	▼	1,416	ZO	Zoning Violation	
+49	+4.8%	<u> </u>	1,080	TA	Tenants Assertion	
-148	-16.5%	_	750	oc	Overweight	
-95	-12.8%	<u> </u>	648	CC	Counter Claim	
-42	-13.3%	· ·	274	CA	Capias	
-44	-15.7%	÷	237	PR	Petition-Restore Arms	
-13	-6.4%	· ·	189	MC	Motor Carrier	
+17	+15.9%	*	124	IC	Interrogatory-Not	
+ 7	+13.7%	-	58	TH	Third Party Claim	
-13	-23.6%			RL		
		•	42		Restricted Operators License	
+12 +7	+120.0%	_	22	CR	Cross Claim Petition to Require Blood Test	
+ /	+116.7%	_	13	BT		
	. 50.00/	\leftrightarrow	9	ML D7	Mechanic's Lien	
+2	+50.0%	A	6	DZ	Detinue Seizure	
+1	+50.0%	A	3	SR	Emergency Substantial Risk Order	
+1	+100.0%	A	2	DS	Distress Seizure	
+34,737	- E 60/	A	CEO 050	AT	Attachment	
	5.6%	A	653,358		Total	

 $[\]ensuremath{^{*}}$ Compared to same time period as previous year

^{**} Case Type Categories are defined in the 2017 Virginia Judicial Workload Assessment

The data reported reflect the case management system. The case types reported may not necessitate judicial involvement.

Virginia

+1.0%

+3.8%

6.1%

+1,560

+138,143

+804

January 2024 thru December 2024 Dispositions (Compared to January 2023 thru December 2023)

			Summary	Change	% Change	Absolute Change
Civil	Temporary Detention Order	TD	15,983	A	+1.1%	+175
Commitments	Emergency Custody Order	EC	7,338	▼	-0.1%	-9
Commitments	Other	OT	4,276	A	+17.6%	+639
	Medical Emergency Temporary Detention Order	MT	387	▼	-7.4%	-31
	Petition	PT	289	A	+5.5%	+15
	Medical Emergency Custody Order	ME	27		-12.9%	-4
	Total		49,995	A	3.3%	+1,580
	GRAND TOTAL		2,390,898	A	6.1%	+138,143
Dispositions by Ma	aior Case Category**					
Dispositions by Ma	ajor Case Category**		Summary	Change	% Change	Absolute Change
	ajor Case Category**		Summary 86,316	C hange ▼	% Change	Absolute Change
Category	ajor Case Category**		-	3	3	J
Category Felony	ajor Case Category**		86,316	3	-1.1%	-927
Category Felony Garnishment			86,316 179,008	3	-1.1% +0.0%	-927 +22
Category Felony Garnishment General Civil	<i>'</i> iolation		86,316 179,008 280,009	Y	-1.1% +0.0% +23.7%	-927 +22 +53,560
Category Felony Garnishment General Civil Infraction/Civil V	iolation Commitments		86,316 179,008 280,009 1,099,765	Y	-1.1% +0.0% +23.7% +7.4%	-927 +22 +53,560 +76,183
Category Felony Garnishment General Civil Infraction/Civil V Involuntary Civil	iolation Commitments		86,316 179,008 280,009 1,099,765 4,565	Y	-1.1% +0.0% +23.7% +7.4% +16.7%	-927 +22 +53,560 +76,183 +654

158,115

21,926

2,390,898

* Compared to same time period as previous year

** Case Type Categories are defined in the 2017 Virginia Judicial Workload Assessment

The data reported reflect the case management system. The case types reported may not necessitate judicial involvement.

Other

Protective Orders

GRAND TOTAL

Chesapeake
District: 1 FIPS: 550

January 2024 thru December 2024 Dispositions (Compared to January 2023 thru December 2023)

2024 Overall GRAN	ID TOTAL	Distribution of Caseload	d		Chanc	ge*	Percentage (%) of Caselo	oad	
53,383	+3,211 6.4%	Criminal Traffic	6,524 18.925	12% 35%	0.0% ▲ 18.7% ▲	+3	Criminal Traffic	2023 13.0% 31.8%	2024 12.2% 35.5%
2024	· ↑	Civil Civil Commitments	26,791 1.143	50%	0.8% A	+210	Civil Civil Commitments	53.0% 2.2%	50.2% 2.1%
		GRAND TOTAL	53,383	100%	6.4% ▲	+3,211	GRAND TOTAL	100%	100%

Division	Case Type Description	Code	Summary	Change	% Change	Absolute Chang
Criminal	Misdemeanor	M	3,203	A	+0.3%	+
Criminai	Felony	F	2,438	▼	-4.8%	-12
Capias Show Cause Civil Violation		CA	678	A	+25.1%	+13
		SC	165	▼	-4.6%	_
	CV	39	V	-25.0%	-1:	
	Restricted Operators License	RL	1	A	-	+
	Total		6,524	A	0.0%	+3
Traffic	Infraction	I	12,587	A	+38.1%	+3,470
Traine	Misdemeanor	M	4,638	A	+6.9%	+30
	Civil Violation	CV	861	▼	-48.6%	-81
	Capias	CA	451	A	+16.8%	+6
	Felony	F	181	▼	-14.2%	-3(
	Show Cause	SC	114	▼	-21.9%	-32
	Other	0	91	A	+24.7%	+18
	Restricted Operators License	RL	2	\leftrightarrow		
	Total		18,925	A	18.7%	+2,979
Civil	Warrant in Debt	WD	11,024	A	+20.8%	+1,895
C. V	Garnishment	GA	8,901	▼	-3.7%	-341
	Unlawful Detainer	UD	3,572	▼	-19.0%	-840
	Other	ОТ	540	▼	-1.1%	-(
	Zoning Violation	ZO	471	▼	-40.2%	-317
Preliminary Protective Order	Preliminary Protective Order	PP	412	A	+3.0%	+12
	Show Cause	SC	390	▼	-14.1%	-64
Protective Order	Protective Order	PO	360	A	+1.4%	+ [
	Admin License	AL	306	A	+10.9%	+30
	Abstract	AJ	162	▼	-34.7%	-86
	Interrogatory	IN	137	A	+14.2%	+17
	Detinue	DT	130	▼	-7.8%	-11
	Motion for Judgment	MJ	119	▼	-23.2%	-36
	Bond Forfeiture	BF	112	▼	-27.7%	-43
	Impoundment	IM	52	▼	-30.7%	-23
	Overweight	OC	40	A	+53.8%	+14
	Tenants Assertion	TA	32	A	+39.1%	+9
	Counter Claim	CC	10	▼	-41.2%	-7
	Petition-Restore Arms	PR	9	A	+28.6%	+2
	Capias	CA	4	▼	-55.6%	_[_
	Third Party Claim	TH	4	A	+100.0%	+2
	Cross Claim	CR	2	A	_	+2
	Interrogatory-Not	IC	1	A	_	+
	Restricted Operators License	RL	1	A	-	+ ′
	Mechanic's Lien	ML	0	▼	-100.0%	
	Total	-	26,791	A	0.8%	+210
Civil	Temporary Detention Order	TD	417	A	+9.4%	+36
ommitment	Emergency Custody Order	EC	374	▼	-2.3%	-0
miniment.	Mental Commitment	MC	311	▼	-5.5%	-18
	Other	ОТ	26	A	+160.0%	+16
	Medical Emergency Temporary Detention Order	MT	14	▼	-26.3%	-[
	Petition	PT	1	A	-	+ ′
	Medical Emergency Custody Order	ME	Ö	▼	-100.0%	-2
	Total		1,143	A	1.7%	+19

^{*} Compared to same time period as previous year

^{**} Case Type Categories are defined in the 2017 Virginia Judicial Workload Assessment

The data reported reflect the case management system. The case types reported may not necessitate judicial involvement.

Chesapeake District: 1 FIPS: 550

January 2024 thru December 2024 Dispositions (Compared to January 2023 thru December 2023)

	Summary	Change	% Change	Absolute Change
GRAND TOTAL	53,383	A	6.4%	+3,211
Dispositions by Major Case Category**				
Category	Summary	Change	% Change	Absolute Change
Felony	2,619	▼	-5.5%	-152
Garnishment	9,038	A	-3.5%	-324
General Civil	11,310	▼	+19.5%	+1,847
Infraction/Civil Violation	13,618	A	+24.5%	+2,676
Involuntary Civil Commitments	27	A	+170.0%	+17
Landlord /Tenant	3,604	A	-18.7%	-831
Misdemeanor	8,316	A	-0.1%	-5
Other	4,079	A	-0.8%	-34
Protective Orders	772	A	+2.3%	+17
GRAND TOTAL	53,383	A	6.4%	+3,211

^{*} Compared to same time period as previous year

^{**} Case Type Categories are defined in the 2017 Virginia Judicial Workload Assessment

January 2024 thru December 2024 Dispositions (Compared to January 2023 thru December 2023)

Virginia Beach
District: 2 FIPS: 810

2024 Overall GRAND TOTAL Distribution of Caseload Change* Percentage (%) of Caseload 2023 11.8% 2024 12% 11.7% -213 Criminal 126,464 Criminal 14,765 -1.4% **▼** -0.1% 41% 52,135 -1.7% **▼** -889 41.9% 41.2% Civil Civil 46% 2.2% 🔺 +1,245 44.7% 45.7% 57,774 **Civil Commitments** 1% -12.3% **T** 2023 1,790 -252 **Civil Commitments** 1.6% 1.4% **GRAND TOTAL** 100% 126,464 -0.1% **▼** -109 **GRAND TOTAL** 100% 100%

Division Case Type Description (Code	Summary	Change	% Change	Absolute Change
	M	8,987	A	+0.4%	+38
Criminal Misdemeanor Felony	F	3,875	—	-13.4%	-599
· · · · · · · · · · · · · · · · · · ·	CA	1,031	À	+32.2%	+251
	CV	652	_	+18.8%	+103
	SC	220		-2.7%	-6
Total		14,765	▼	-1.4%	-213
Traffic Infraction	I	36,790	▼	-1.0%	-385
ivilsdemeanor	M	13,246	▼	-2.6%	-348
	CA	1,176	A	+8.3%	+90
	SC	468	A	+15.8%	+64
Other	0	345	▼	-15.4%	-63
	CV	106	▼	-69.3%	-239
	RL	4	▼	-66.7%	-8
Total		52,135		-1.7%	-889
CIVII	GA	22,277	A	+11.1%	+2,234
warrant in Debt	WD	17,365	A	+17.9%	+2,640
	UD	8,649	▼	-27.3%	-3,250
	MJ	2,122	▼	-8.2%	-190
	AJ	1,358	_	+24.8%	+270
Admin License	AL	1,162		-16.6%	-231
	OT	942		-4.0%	-39
	SC	826		-4.8%	-42
Preliminary Protective Order	PP	705	•	-0.8%	-6 · 25
	РО	621	A	+4.2%	+25
Interrogatory Bond Forfeiture	IN BF	520	A	+5.1% -3.2%	+25 -16
	DT	481 409	¥	-3.2% -22.5%	-119
	IM	108	Ť	-25.5%	-37
	TA	97	Å	+11.5%	+10
	CC	51	—	-16.4%	-10
	OC	43	<u> </u>	-4.4%	-2
	CA	14	▼	-41.7%	-10
Petition-Restore Arms	PR	12	· ▼	-33.3%	-6
	TH	5	▼	-28.6%	-2
	CR	3	A	+50.0%	+1
	ML	2	A	-	+2
Restricted Operators License	RL	2	\leftrightarrow		_
Petition to Require Blood Test	BT	0	▼	-100.0%	-2
Total		57,774	A	2.2%	+1,245
GIVII	MC	1,110	▼	-5.4%	-63
Commitments Temporary Detention Order	TD	473	▼	-25.2%	-159
Other	OT	118	A	+1.7%	+2
	EC	77	▼	-35.8%	-43
	PT	11	A	-	+11
	MT	1	\Leftrightarrow		-
			_		
Total		1,790	▼	-12.3%	-252

^{*} Compared to same time period as previous year

^{**} Case Type Categories are defined in the 2017 Virginia Judicial Workload Assessment

January 2024 thru December 2024 Dispositions (Compared to January 2023 thru December 2023)

Virginia Beach
District: 2 FIPS: 810

Dispositions by Major Case Category**				
Category	Summary	Change	% Change	Absolute Change
Felony	3,875	▼	-13.4%	-599
Garnishment	22,797	A	+11.0%	+2,259
General Civil	19,960	A	+13.2%	+2,322
Infraction/Civil Violation	37,936	▼	-1.5%	-586
Involuntary Civil Commitments	129	A	+11.2%	+13
Landlord /Tenant	8,746	▼	-27.0%	-3,240
Misdemeanor	22,239	▼	-1.4%	-318
Other	9,456	▼	+0.2%	+21
Protective Orders	1,326	A	+1.5%	+19
GRAND TOTAL	126,464	▼	-0.1%	-109

^{*} Compared to same time period as previous year

Portsmouth

January 2024 thru December 2024 Dispositions (Compared to January 2023 thru December 2023)

District: 3 FIPS: 740



Dispositions by Division & Code

Division	Case Type Description	Code	Summary	Change	% Change	Absolute Change
Criminal	Misdemeanor	M	2,244	▼	-12.1%	-308
Criminal	Felony	F	1,237	▼	-18.3%	-278
	Capias	CA	419	▼	-4.3%	-19
	Show Cause	SC	101	A	+68.3%	+41
	Civil Violation	CV	45	▼	-40.0%	-30
	Total		4,046	▼	-12.8%	-594
Traffic	Infraction	I	12,510	A	+20.1%	+2,096
ac	Misdemeanor	M	1,625	A	+16.3%	+228
	Capias	CA	226	A	+24.2%	+44
	Civil Violation	CV	199	A	+19,800.0%	+198
	Show Cause	SC	166	▼	-18.2%	-37
	Restricted Operators License	RL	14	▼	-22.2%	-4
	Felony	F	1	\leftrightarrow		-
	Other	0	1			+1
	Total		14,742	A	20.7%	+2,526
Civil	Warrant in Debt	WD	3,982	_	+37.1%	+1,078
	Unlawful Detainer	UD	3,725		-13.7%	-590
	Garnishment	GA	2,695	▼	-21.3%	-728
	Motion for Judgment	MJ	439	V	-7.2%	-34
	Other	ОТ	365		+194.4%	+241
	Preliminary Protective Order	PP	280	▼	-20.5%	-72
	Protective Order	РО	216	▼	-14.3%	-36
	Abstract	AJ	107		-18.9%	-25
	Show Cause	SC	97	▼	-21.8%	-27
	Interrogatory	IN	80	▼	-15.8%	-15
	Dotinuo					
	Detinue	DT	54	A	+63.6%	+21
	Admin License	AL	26	▼	-13.3%	-4
	Admin License Counter Claim	AL CC	26 18	V	-13.3% -30.8%	-4 -8
	Admin License Counter Claim Tenants Assertion	AL CC TA	26 18 14	Y Y Y	-13.3% -30.8% -22.2%	-4 -8 -4
	Admin License Counter Claim Tenants Assertion Bond Forfeiture	AL CC TA BF	26 18 14 12	¥ ¥ A	-13.3% -30.8% -22.2% +9.1%	-4 -8 -4 +1
	Admin License Counter Claim Tenants Assertion Bond Forfeiture Capias	AL CC TA BF CA	26 18 14 12 6	¥ ¥ •	-13.3% -30.8% -22.2%	-4 -8 -4 +1
	Admin License Counter Claim Tenants Assertion Bond Forfeiture Capias Petition-Restore Arms	AL CC TA BF CA PR	26 18 14 12	▼ ▼ ▼ ↔	-13.3% -30.8% -22.2% +9.1%	-4 -8 -4 +1 -5
	Admin License Counter Claim Tenants Assertion Bond Forfeiture Capias Petition-Restore Arms Overweight	AL CC TA BF CA PR OC	26 18 14 12 6	▼ ▼ • •	-13.3% -30.8% -22.2% +9.1%	-4 -8 -4 +1 -5
	Admin License Counter Claim Tenants Assertion Bond Forfeiture Capias Petition-Restore Arms Overweight Third Party Claim	AL CC TA BF CA PR OC	26 18 14 12 6 3 1	▼ ▼ • • •	-13.3% -30.8% -22.2% +9.1% -45.5%	-4 -8 -4 +1 -5 - +1
	Admin License Counter Claim Tenants Assertion Bond Forfeiture Capias Petition-Restore Arms Overweight Third Party Claim Impoundment	AL CC TA BF CA PR OC	26 18 14 12 6 3 1 1	 ▼ ▼ ♦ ♦ ♦ 	-13.3% -30.8% -22.2% +9.1% -45.5%	-4 -8 -4 +1 -5 - +1 -
	Admin License Counter Claim Tenants Assertion Bond Forfeiture Capias Petition-Restore Arms Overweight Third Party Claim Impoundment Total	AL CC TA BF CA PR OC TH	26 18 14 12 6 3 1 1 0	 ▼ ▼ ♦ ♦ ▼ ▼ 	-13.3% -30.8% -22.2% +9.1% -45.5% - -100.0% -1.7%	-4 -8 -4 +1 -5 - +1 - -2
Civil	Admin License Counter Claim Tenants Assertion Bond Forfeiture Capias Petition-Restore Arms Overweight Third Party Claim Impoundment Total Emergency Custody Order	AL CC TA BF CA PR OC TH IM	26 18 14 12 6 3 1 1 0 12,121	▼ ▼ ★ ★ ▼ ▼ ▼	-13.3% -30.8% -22.2% +9.1% -45.5% -100.0% -1.7%	-4 -8 -4 +1 -5 - +1 -2 -208
	Admin License Counter Claim Tenants Assertion Bond Forfeiture Capias Petition-Restore Arms Overweight Third Party Claim Impoundment Total Emergency Custody Order Mental Commitment	AL CC TA BF CA PR OC TH IM	26 18 14 12 6 3 1 1 0 12,121 335 232	 ▼ ▼ ♦ ↓ ▼ ▼ ▼ 	-13.3% -30.8% -22.2% +9.1% -45.5% -100.0% -1.7% -4.6% +28.2%	-4 -8 -4 +1 -5 - +1 -2 -208 -16 +51
	Admin License Counter Claim Tenants Assertion Bond Forfeiture Capias Petition-Restore Arms Overweight Third Party Claim Impoundment Total Emergency Custody Order Mental Commitment Other	AL CC TA BF CA PR OC TH IM	26 18 14 12 6 3 1 1 0 12,121 335 232 30	 ▼ ▼ ♦ ↓ ▼ ▼ ▼ ▼ 	-13.3% -30.8% -22.2% +9.1% -45.5% -100.0% -1.7% -4.6% +28.2% -21.1%	-4 -8 -4 +1 -5 - +1 -2 -28 -16 +51
	Admin License Counter Claim Tenants Assertion Bond Forfeiture Capias Petition-Restore Arms Overweight Third Party Claim Impoundment Total Emergency Custody Order Mental Commitment Other Temporary Detention Order	AL CC TA BF CA PR OC TH IM	26 18 14 12 6 3 1 1 0 12,121 335 232 30 0	 ▼ ↓ ↔ ↓ ▼ ▼ ▼ ▼ ▼ 	-13.3% -30.8% -22.2% +9.1% -45.5% -100.0% -1.7% -4.6% +28.2% -21.1% -100.0%	-4 -8 -4 +1 -5 - +1 2 -208 -16 +51 -8 -2
Civil ommitments	Admin License Counter Claim Tenants Assertion Bond Forfeiture Capias Petition-Restore Arms Overweight Third Party Claim Impoundment Total Emergency Custody Order Mental Commitment Other	AL CC TA BF CA PR OC TH IM	26 18 14 12 6 3 1 1 0 12,121 335 232 30	 ▼ ▼ ♦ ↓ ▼ ▼ ▼ ▼ 	-13.3% -30.8% -22.2% +9.1% -45.5% -100.0% -1.7% -4.6% +28.2% -21.1%	-4 -8 -4 +1 -5 - +1 -2 -208 -16 +51

Dispositions by Major Case Category**

Category	Summary	Change	% Change	Absolute Change
Felony	1,238	▼	-18.3%	-278
Garnishment	2,775	▼	-21.1%	-743

 $[\]ensuremath{^{*}}$ Compared to same time period as previous year

^{**} Case Type Categories are defined in the 2017 Virginia Judicial Workload Assessment

The data reported reflect the case management system. The case types reported may not necessitate judicial involvement.

CPSS - GCMS CASELOAD STATISTICS OF THE GENERAL DISTRICT	CT COURTS
---	-----------

January 2024 thru December 2024 Dispositions (Compared to January 2023 thru December 2023)

Port	smouth
District: 3	FIPS: 740

General Civil	4,485	A	+31.1%	+1,063
Infraction/Civil Violation	12,756	A	+21.6%	+2,266
Involuntary Civil Commitments	30	▼	-21.1%	-8
Landlord /Tenant	3,739	▼	-13.7%	-594
Misdemeanor	3,883	▼	-2.1%	-84
Other	2,104	▼	+12.6%	+235
Protective Orders	496	▼	-17.9%	-108
GRAND TOTAL	31,506	A	5.9%	+1,749


^{*} Compared to same time period as previous year

^{**} Case Type Categories are defined in the 2017 Virginia Judicial Workload Assessment

Norfolk

January 2024 thru December 2024 Dispositions (Compared to January 2023 thru December 2023)

District: 4 FIPS: 710



Division	Case Type Description	Code	Summary	Change	% Change	Absolute Change
Criminal	Misdemeanor	M	6,819	A	+5.0%	+323
Crimina	Felony	F	2,713	▼	+1.5%	+4
	Show Cause	SC	405	A	+17.1%	+59
	Capias	CA	217	A	-7.7%	-18
	Civil Violation	CV	108	▼	-14.3%	-18
	Total		10,262	A	3.9%	+387
Traffic	Infraction	I	35,748	A	+56.0%	+12,833
Harric	Misdemeanor	M	4,454	A	+16.4%	+629
	Show Cause	SC	236	A	+63.9%	+92
	Other	0	227	▼	-9.2%	-23
	Felony	F	109	A	+11.2%	+1
	Restricted Operators License	RL	28	▼	-42.9%	-2
	Capias	CA	21	▼	-8.7%	-2
	Civil Violation	CV	1	\leftrightarrow		
	Total		40,824	A	49.5%	+13,519
Civil	Garnishment	GA	13,097	▼	-28.5%	-5,211
Civii	Warrant in Debt	WD	11,091	▼	+15.6%	+1,495
	Unlawful Detainer	UD	8,071	▼	-19.0%	-1,895
	Other	OT	1,841	▼	+0.3%	+5
	Preliminary Protective Order	PP	951	▼	-0.6%	-6
	Protective Order	PO	828	A	+10.4%	+78
	Abstract	AJ	652	▼	-14.5%	-111
	Show Cause	SC	515	▼	-31.4%	-236
	Bond Forfeiture	BF	295	▼	-14.7%	-51
	Admin License	AL	241	A	+18.1%	+37
	Interrogatory	IN	216	▼	+23.4%	+41
	Motion for Judgment	MJ	198	▼	-18.5%	-45
	Detinue	DT	176	▼	-21.8%	-49
	Tenants Assertion	TA	122	A	+17.3%	+18
	Counter Claim	CC	38	A	+15.2%	+5
	Impoundment	IM	14	A	+40.0%	+4
	Third Party Claim	TH	9	A	+50.0%	+3
	Capias	CA	3	▼	-50.0%	-3
	Petition-Restore Arms	PR	2	▼	-50.0%	-2
	Overweight	OC	1	▼	-50.0%	-1
	Detinue Seizure	DZ	0	▼	-100.0%	-1
	Interrogatory-Not	IC	0	▼	-100.0%	-1
	Restricted Operators License	RL	0	▼	-100.0%	-2
	Total		38,361	▼	-13.4%	-5,928
Civil	Emergency Custody Order	EC	264	A	+22.8%	+49
	Mantal Camanitus ant	MC	252	▼	-17.9%	-55
ommitments	Temporary Detention Order	TD	98	A	+75.0%	+42
	Petition	PT	43	▼	-41.9%	-31
	Other	ОТ	34	▼	-47.7%	-31
	Medical Emergency Custody Order	ME	1	A	-	+1
	Medical Emergency Temporary Detention Order	MT	0	▼	-100.0%	_g
	Total		692	▼	-4.7%	-34

^{*} Compared to same time period as previous year

^{**} Case Type Categories are defined in the 2017 Virginia Judicial Workload Assessment

Norfolk
District: 4 FIPS: 710

January 2024 thru December 2024 Dispositions (Compared to January 2023 thru December 2023)

Dispositions by Major Case Category**				
Category	Summary	Change	% Change	Absolute Change
Felony	2,822	▼	+1.9%	+52
Garnishment	13,313	▼	-28.0%	-5,170
General Civil	11,626	▼	+13.1%	+1,343
Infraction/Civil Violation	36,085	▼	+54.9%	+12,791
Involuntary Civil Commitments	77	▼	-44.6%	-62
Landlord /Tenant	8,193	▼	-18.6%	-1,877
Misdemeanor	11,301	A	+9.0%	+929
Other	4,943	A	-2.6%	-134
Protective Orders	1,779	A	+4.2%	+72
GRAND TOTAL	90,139	A	9.7%	+7,944

The data reported reflect the case management system. The case types reported may not necessitate judicial involvement.

Franklin City
District: 5 FIPS: 620

January 2024 thru December 2024 Dispositions (Compared to January 2023 thru December 2023)

2024 Overall GRAN	D TOTAL	Distribution of Caseload			Chang	e*	Percentage (%) of Caselo	oad	
4,023	+784 24.2%	Criminal Traffic	1,002 1,995	25% 50%	31.8% ▲ 32.9% ▲	+242	Criminal Traffic	2023 23.5% 46.3%	2024 24.9% 49.6%
2024	\uparrow	Civil Civil Commitments	958 68	24%	2.9% ▲ 44.7% ▲	+27	Civil Civil Commitments	28.7% 1.5%	23.8% 1.7%
2023	•	GRAND TOTAL	4,023	100%	24.2% ▲	+784	GRAND TOTAL	100%	100%

Dispositions by Division & Code

Division	Case Type Description	Code	Summary	Change	% Change	Absolute Change
Criminal	Misdemeanor	M	531	A	+25.2%	+107
Criminai	Felony	F	273	A	+88.3%	+128
	Capias	CA	142	A	+9.2%	+12
	Show Cause	SC	30	▼	-41.2%	-21
	Civil Violation	CV	26	A	+160.0%	+16
	Total		1,002	A	31.8%	+242
Traffic	Infraction	I	1,507	A	+37.8%	+413
Hailic	Misdemeanor	M	471	A	+17.2%	+69
	Capias	CA	12	A	+300.0%	+9
	Civil Violation	CV	5	A	-	+5
	Felony	F	0	▼	-100.0%	-1
	Show Cause	SC	0		-100.0%	-1
	Total		1,995	A	32.9%	+494
Civil	Warrant in Debt	WD	279	A	+43.1%	+84
CIVII	Garnishment	GA	272	▼	-10.5%	-32
	Unlawful Detainer	UD	198	▼	-1.5%	-3
	Other	ОТ	79	A	-22.5%	-23
	Detinue	DT	38	▼	-24.0%	-12
	Preliminary Protective Order	PP	27	A	+12.5%	+3
	Motion for Judgment	MJ	20	A	-	+20
	Protective Order	PO	13	\leftrightarrow		-
	Admin License	AL	12	▼	-20.0%	-3
	Abstract	AJ	6	▼	-25.0%	-2
	Show Cause	SC	6	▼	-25.0%	-2
	Bond Forfeiture	BF	3	▼	-57.1%	-4
	Impoundment	IM	2		+100.0%	+1
	Third Party Claim	TH	2	A	-	+2
	Interrogatory	IN	1	▼	-50.0%	-1
	Tenants Assertion	TA	0		-100.0%	-1
	Total		958		2.9%	+27
Civil	Emergency Custody Order	EC	34	A	+47.8%	+11
	Temporary Detention Order	TD	34	A	+88.9%	+16
Commitments	Mantal Cananaitra ant	MC	0	▼	-100.0%	-6
Commitments	Mental Commitment	1110				
Commitments	Total	1710	68	A	44.7%	+21

Dispositions by Major Case Category**

Category	Summary	Change	% Change	Absolute Change
Felony	273	▼	+87.0%	+127
Garnishment	273	▼	-10.8%	-33
General Civil	339	A	+37.8%	+93
Infraction/Civil Violation	1,538	A	+39.3%	+434
Landlord /Tenant	198	▼	-2.0%	-4
Misdemeanor	1,002	A	+21.3%	+176
Other	360	_	-3.2%	-12
Protective Orders	40	A	+8.1%	+3

 $[\]ensuremath{^{*}}$ Compared to same time period as previous year

^{**} Case Type Categories are defined in the 2017 Virginia Judicial Workload Assessment

The data reported reflect the case management system. The case types reported may not necessitate judicial involvement.

Franklin City
District: 5 FIPS: 620

January 2024 thru December 2024 Dispositions (Compared to January 2023 thru December 2023)

4,023 24.2% +784 **GRAND TOTAL**

* Compared to same time period as previous year ** Case Type Categories are defined in the 2017 Virginia Judicial Workload Assessment

The data reported reflect the case management system. The case types reported may not necessitate judicial involvement.

Isle of WightDistrict: 5 FIPS: 093

January 2024 thru December 2024 Dispositions (Compared to January 2023 thru December 2023)

2024 Overall GRAND TOTAL Distribution of Caseload			Change*		Percentage (%) of Caselo	Percentage (%) of Caseload		
10,992 +1,294 13.3%	Criminal Traffic	1,040 7,606	9% 69%	25.2% ▲ 12.2% ▲	+209	Criminal Traffic	2023 8.6% 69.9%	2024 9.5% 69.2%
2024	Civil	2,276	21%	11.6%	+237	Civil	21.0%	20.7%
2023	GRAND TOTAL	10,992	1%	40.0% ▲ 13.3% ▲	+20	Civil Commitments GRAND TOTAL	<u>0.5%</u> 100%	<u>0.6%</u> 100%

Dispositions by Division & Code

Division	Case Type Description	Code	Summary	Change	% Change	Absolute Change
Criminal	Misdemeanor	M	607	A	+15.2%	+80
Criminai	Felony	F	297	A	+47.8%	+96
	Capias	CA	73	A	+58.7%	+27
	Show Cause	SC	34	A	+6.3%	+2
	Civil Violation	CV	29	A	+16.0%	+4
	Total		1,040	A	25.2%	+209
Traffic	Infraction	I	5,568	A	+9.6%	+489
Haine	Misdemeanor	M	1,757	A	+26.3%	+366
	Capias	CA	233	▼	-9.7%	-25
	Show Cause	SC	32	▼	-17.9%	-7
	Felony	F	13	A	+333.3%	+10
	Civil Violation	CV	2	▼	-75.0%	-6
	Other	0	1	A	-	+1
	Total		7,606	A	12.2%	+828
Civil	Warrant in Debt	WD	940	A	+43.1%	+283
CIVII	Garnishment	GA	584	A	+7.9%	+43
	Unlawful Detainer	UD	445	▼	-27.4%	-168
	Admin License	AL	72	A	+4.3%	+3
	Other	OT	57	A	+39.0%	+16
	Protective Order	PO	39	A	+105.3%	+20
	Preliminary Protective Order	PP	37	A	+146.7%	+22
	Abstract	AJ	18	A	+38.5%	+5
	Show Cause	SC	17	A	+142.9%	+10
	Detinue	DT	15	▼	-31.8%	-7
	Impoundment	IM	15	▼	-6.3%	-1
	Bond Forfeiture	BF	10	A	+233.3%	+7
	Interrogatory	IN	10	▼	-33.3%	-5
	Motion for Judgment	MJ	9	A	+350.0%	+7
	Capias	CA	3	A	+50.0%	+1
	Emergency Substantial Risk Order	SR	1	A	-	+1
	Interrogatory-Not	IC	1	A	-	+1
	Overweight	OC	1	\leftrightarrow		-
	Petition-Restore Arms	PR	1	A	-	+1
	Tenants Assertion	TA	1	▼	-50.0%	-1
	Counter Claim	СС	0		-100.0%	-1
	Total		2,276		11.6%	+237
Civil	Temporary Detention Order	TD	52	A	+23.8%	+10
Commitments	Emergency Custody Order	EC	18	A	+125.0%	+10
	Total		70	A	40.0%	+20
	GRAND TOTAL		10,992	A	13.3%	+1,294

Dispositions by Major Case Category**

Category	Summary	Change	% Change	Absolute Change
Felony	310	A	+52.0%	+106
Garnishment	594	▼	+6.8%	+38
General Civil	974	A	+41.8%	+287
Infraction/Civil Violation	5,601	A	+9.5%	+488

 $[\]ensuremath{^{*}}$ Compared to same time period as previous year

The data reported reflect the case management system. The case types reported may not necessitate judicial involvement.

^{**} Case Type Categories are defined in the 2017 Virginia Judicial Workload Assessment

January 2024 thru December 2024 Dispositions (Compared to January 2023 thru December 2023)

Isle of WightDistrict: 5 FIPS: 093

Landlord /Tenant	446	V	-27.5%	-169
Misdemeanor	2,364	A	+23.3%	+446
New to Workload Study	1	A	-	+1
Other	626	A	+9.6%	+55
Protective Orders	76	A	+123.5%	+42
GRAND TOTAL	10,992	•	13.3%	+1,294

SouthamptonDistrict: 5 FIPS: 175

January 2024 thru December 2024 Dispositions (Compared to January 2023 thru December 2023)

2024 Overall GRAND TOTAL Distribution of Caseload Change* Percentage (%) of Caseload 2023 4.5% 2024 -400 4% -70 Criminal 12,155 Criminal 493 -12.4% **T** 4.1% -3.2% 87% 10,590 -4.1% **▼** -458 88.0% 87.1% Civil Civil 1,025 8% 13.6% ▲ +123 7.2% 8.4% Civil Commitments 0% 2023 11.9% +5 **Civil Commitments** 0.3% 0.4% 47 **GRAND TOTAL** 12,155 100% -3.2% **T** -400 **GRAND TOTAL** 100% 100%

Dispositions by Division & Code

Division	Case Type Description	Code	Summary	Change	% Change	Absolute Change
Criminal	Misdemeanor	M	321	▼	-5.9%	-20
Criminal	Felony	F	117	▼	-9.3%	-12
	Capias	CA	25	▼	-44.4%	-20
	Show Cause	SC	16	▼	-56.8%	-21
	Civil Violation	CV	14	A	+27.3%	+3
	Total		493	▼	-12.4%	-70
Traffic	Infraction	I	9,043	▼	-4.9%	-466
Hairic	Misdemeanor	M	1,267	A	+1.0%	+13
	Capias	CA	235	A	+5.9%	+13
	Show Cause	SC	40	▼	-16.7%	-8
	Felony	F	4	\Leftrightarrow		-
	Civil Violation	CV	1	▼	-88.9%	-8
	Restricted Operators License	RL	0	▼	-100.0%	-2
	Total		10,590	▼	-4.1%	-458
Civil	Warrant in Debt	WD	405	A	+37.8%	+111
CIVII	Garnishment	GA	298	A	+7.6%	+21
	Unlawful Detainer	UD	138	▼	-11.0%	-17
	Other	OT	77	A	+6.9%	+5
	Preliminary Protective Order	PP	29	▼	-9.4%	-3
	Protective Order	PO	25	\Leftrightarrow		-
	Admin License	AL	20	A	+122.2%	+11
	Impoundment	IM	8	A	+300.0%	+6
	Interrogatory	IN	5	▼	-37.5%	-3
	Show Cause	SC	5	A	+66.7%	+2
	Detinue	DT	4	▼	-55.6%	-5
	Abstract	AJ	3	▼	-70.0%	-7
	Bond Forfeiture	BF	2	\Leftrightarrow		-
	Overweight	OC	2	A	-	+2
	Tenants Assertion	TA	2	A	-	+2
	Motion for Judgment	MJ	1	▼	-66.7%	-2
	Petition-Restore Arms	PR	1	\leftrightarrow		_
	Total		1,025	A	13.6%	+123
Civil	Temporary Detention Order	TD	29	A	+11.5%	+3
Commitments	Emergency Custody Order	EC	18		+12.5%	+2
Committee	Total		47	A	11.9%	+5

Dispositions by Major Case Category**

Category	Summary	Change	% Change	Absolute Change
Felony	121	▼	-9.0%	-12
Garnishment	303	▼	+6.3%	+18
General Civil	418	A	+34.8%	+108
Infraction/Civil Violation	9,060	A	-4.9%	-469
Landlord /Tenant	140	A	-9.7%	-15
Misdemeanor	1,588	▼	-0.6%	-9
Other	471	A	-3.7%	-18

^{*} Compared to same time period as previous year

 $^{^{\}star\star}$ Case Type Categories are defined in the 2017 Virginia Judicial Workload Assessment

The data reported reflect the case management system. The case types reported may not necessitate judicial involvement.

Southampton District: 5 FIPS: 175

January 2024 thru December 2024 Dispositions (Compared to January 2023 thru December 2023)

Protective Orders 54 -5.3% 12,155 **GRAND TOTAL** -3.2%

^{*} Compared to same time period as previous year

January 2024 thru December 2024 Dispositions (Compared to January 2023 thru December 2023)

Suffolk
District: 5 FIPS: 800

2024 Overall GRAND TOTAL Distribution of Caseload Change* Percentage (%) of Caseload 2023 18.0% 2024 +1,18615% -359 15.4% Criminal 3,337 -9.7% **▼** Criminal 21,739 5.8% 37% 37.0% 8,041 9.3% ▲ +685 35.8% Civil Civil 9,795 45% 9.5% ▲ +851 43.5% 45.1% **Civil Commitments** 3% 2023 1.6% ▲ +9 **Civil Commitments** 2.7% 2.6% 566 +1,186 **GRAND TOTAL** 21,739 100% 5.8% ▲ 100% **GRAND TOTAL** 100%

Division	Case Type Description	Code	Summary	Change	% Change	Absolute Change
Criminal	Misdemeanor	M	2,054	▼	-6.5%	-142
Criminai	Felony	F	892	▼	-15.5%	-163
	Capias	CA	225	▼	-8.5%	-21
	Show Cause	SC	102	▼	-18.4%	-23
	Civil Violation	CV	64	▼	-13.5%	-10
	Total		3,337	▼	-9.7%	-359
Traffic	Infraction	I	4,465	A	+1.2%	+54
Hailic	Misdemeanor	M	2,089	▼	-1.8%	-39
	Civil Violation	CV	1,164	A	+173.2%	+738
	Capias	CA	230	▼	-17.6%	-49
	Show Cause	SC	79	▼	-22.5%	-23
	Felony	F	14		+40.0%	+4
	Total		8,041		9.3%	+685
Civil	Warrant in Debt	WD	4,024	A	+27.7%	+872
CIVII	Garnishment	GA	2,822	A	+5.9%	+156
	Unlawful Detainer	UD	1,427	▼	-3.9%	-58
	Other	OT	412	A	+20.8%	+71
	Preliminary Protective Order	PP	181	▼	-0.5%	-1
	Zoning Violation	ZO	132	▼	-15.4%	-24
	Protective Order	PO	127	A	+2.4%	+3
	Overweight	OC	114	A	+34.1%	+29
	Detinue	DT	108	▼	-50.7%	-111
	Show Cause	SC	100	▼	-15.3%	-18
	Abstract	AJ	94	▼	-36.9%	-55
	Admin License	AL	87	▼	-1.1%	-1
	Motor Carrier	MC	60	A	+33.3%	+15
	Motion for Judgment	MJ	41	▼	-16.3%	-8
	Interrogatory	IN	40	V	-21.6%	-11
	Tenants Assertion	TA	16		+166.7%	+10
	Counter Claim	CC	5	<u>▼</u>	-50.0%	-5
	Capias	CA	4	V	-20.0%	-1
	Impoundment	IM	1		400.004	+1
	Bond Forfeiture	BF	0		-100.0%	-10
	Petition-Restore Arms	PR	0	_	-100.0%	-2
	Third Party Claim	TH	0 705		-100.0%	-1
	Total	-	9,795		9.5%	+851
Civil	Temporary Detention Order	TD	229	▼	-14.9%	-40
Commitments	Emergency Custody Order	EC	180	A	+24.1%	+35
	Mental Commitment	MC	147	A	+7.3%	+10
	Medical Emergency Temporary Detention Order	MT	7	A	+133.3%	+4
	Medical Emergency Custody Order	ME	3	↔	4	-
	Total		566		1.6%	+9
	GRAND TOTAL		21,739	A	5.8%	+1,186

^{*} Compared to same time period as previous year

^{**} Case Type Categories are defined in the 2017 Virginia Judicial Workload Assessment

January 2024 thru December 2024 Dispositions (Compared to January 2023 thru December 2023)

District: 5 FIPS: 800

Dispositions by Major Case Category**				
Category	Summary	Change	% Change	Absolute Change
Felony	906	A	-14.9%	-159
Garnishment	2,862	▼	+5.3%	+145
General Civil	4,260	▼	+22.9%	+794
Infraction/Civil Violation	5,867	A	+16.4%	+826
Landlord /Tenant	1,443	A	-3.2%	-48
Misdemeanor	4,275	▼	-4.6%	-205
Other	1,818	A	-8.5%	-169
Protective Orders	308	A	+0.7%	+2
GRAND TOTAL	21.739	A	5.8%	+1.186

Brunswick

0.1%

100%

0.2%

100%

January 2024 thru December 2024 Dispositions (Compared to January 2023 thru December 2023)

Percentage (%) of Caseload

Criminal 1.9% 2.0%

Traffic 95.0% 94.6%

Civil 2.9% 3.3%

Civil Commitments

GRAND TOTAL

2024 Overall GRAN	ID TOTAL	Distribution of Caseload	d	
28,699	+2,985 11.6%	Criminal	569	2%
	11.6%	Traffic	27,148	95%
2024	■	Civil	951	3%
2023	ı	Civil Commitments	31	0%
		GRAND TOTAL	28,699	100%

Dispositions by	Division	& Code
-----------------	----------	--------

Division	Case Type Description	Code	Summary	Change	% Change	Absolute Change
Criminal	Misdemeanor	M	363	A	+5.8%	+20
Criminal	Felony	F	138	A	+36.6%	+37
	Capias	CA	30	A	+30.4%	+7
	Show Cause	SC	24	A	+14.3%	+3
	Civil Violation	CV	14	A	+27.3%	+3
	Total		569	A	14.0%	+70
Traffic	Infraction	I	21,623	A	+12.3%	+2,364
Haine	Misdemeanor	M	5,477	A	+6.9%	+353
	Felony	F	22	A	+266.7%	+16
	Capias	CA	17	▼	-34.6%	-9
	Civil Violation	CV	5	\Leftrightarrow		-
	Restricted Operators License	RL	3	A	-	+3
	Show Cause	SC	1	▼	-66.7%	-2
	Total		27,148	A	11.2%	+2,725
Civil	Warrant in Debt	WD	417	A	+50.0%	+139
CIVII	Garnishment	GA	288	A	+12.5%	+32
	Unlawful Detainer	UD	105	A	+29.6%	+24
	Admin License	AL	30	A	+36.4%	+8
	Other	OT	25	\leftrightarrow	-28.6%	-10
	Overweight	OC	19	▼	-20.8%	-5
	Preliminary Protective Order	PP	16	A	+6.7%	+1
	Motor Carrier	MC	14	A	+75.0%	+6
	Impoundment	IM	10	A	+400.0%	8+
	Bond Forfeiture	BF	6	▼	-45.5%	-5
	Motion for Judgment	MJ	6	A	+100.0%	+3
	Detinue	DT	5	\Leftrightarrow		-
	Protective Order	PO	4	▼	-42.9%	-3
	Interrogatory	IN	3	A	+50.0%	+1
	Show Cause	SC	2	A	_	+2
	Tenants Assertion	TA	1	\leftrightarrow		-
	Abstract	AJ	0	▼	-100.0%	-2
	Petition-Restore Arms	PR	0	▼	-100.0%	-1
	Total		951	A	26.3%	+198
Civil	Temporary Detention Order	TD	23	▼	-14.8%	-4
Commitments	Emergency Custody Order	EC	7	▼	-30.0%	-3
.ommuments	Mental Commitment	MC	1	▼	-50.0%	-1
	Total		31	▼	-20.5%	-8
			20.620		11.00/	2.00=

Change*

+70

+2,725

+2,985

+198

14.0% 🔺

11.2% ▲

26.3% ▲

-20.5% **T**

11.6% ▲

Dispositions by Major Case Category**

GRAND TOTAL

Category	Summary	Change	% Change	Absolute Change
Felony	160	A	+49.5%	+53
Garnishment	291	A	+12.8%	+33
General Civil	435	A	+49.0%	+143
Infraction/Civil Violation	21,675	A	+12.3%	+2,368
Landlord /Tenant	106	A	+29.3%	+24
Misdemeanor	5,843	A	+6.9%	+376

28,699

11.6%

+2,985

 $[\]ensuremath{^{*}}$ Compared to same time period as previous year

^{**} Case Type Categories are defined in the 2017 Virginia Judicial Workload Assessment

The data reported reflect the case management system. The case types reported may not necessitate judicial involvement.

January 2024 thru December 2024 Dispositions (Compared to January 2023 thru December 2023)

BrunswickDistrict: 6 FIPS: 025

Other	169	A	-5.6%	-10
Protective Orders	20	▼	-9.1%	-2
GRAND TOTAL	28,699	A	11.6%	+2,985

Emporia District: 6 FIPS: 595

January 2024 thru December 2024 Dispositions (Compared to January 2023 thru December 2023)

2024 Overall GRAND	TOTAL	Distribution of Caseload	d		Chang	ıe*	Percentage (%) of Caselo	oad	
8,707	+83	Criminal Traffic	604	7% 79%	11.2% ▲ -1.3% ▼	+61 -91	Criminal Traffic	2023 6.3%	2024 6.9%
2024	lack	Civil	6,871 1,207	14%	10.6% ▲	+116	Civil	80.7% 12.7%	78.9% 13.9%
2023		Civil Commitments	25	0%	-10.7% ▼	-3	Civil Commitments	0.3%	0.3%
		GRAND TOTAL	8,707	100%	1.0% ▲	+83	GRAND TOTAL	100%	100%

Dispositions by Division & Code

Division	Case Type Description	Code	Summary	Change	% Change	Absolute Change
Criminal	Misdemeanor	M	327	A	+19.3%	+53
Criminal	Felony	F	135	A	+7.1%	+9
	Capias	CA	83	▼	-20.2%	-21
	Show Cause	SC	43	A	+79.2%	+19
	Civil Violation	CV	16	A	+6.7%	+1
	Total		604	A	11.2%	+61
Traffic	Infraction	I	5,784	A	+3.7%	+207
Hailic	Misdemeanor	M	1,056	▼	-22.1%	-299
	Capias	CA	18	A	+28.6%	+4
	Show Cause	SC	5	▼	-16.7%	-1
	Felony	F	4	▼	-50.0%	-4
	Other	0	4	A	+100.0%	+2
	Total		6,871	▼	-1.3%	-91
Civil	Interrogatory	IN	343	▼	-0.3%	-1
CIVII	Warrant in Debt	WD	332	A	+32.3%	+81
	Garnishment	GA	248	A	+9.7%	+22
	Detinue	DT	169	A	+49.6%	+56
	Unlawful Detainer	UD	65	▼	-38.7%	-41
	Other	OT	17	▼	-10.5%	-2
	Preliminary Protective Order	PP	12	A	+200.0%	+8
	Protective Order	PO	7	A	-	+7
	Show Cause	SC	5	▼	-54.5%	-6
	Bond Forfeiture	BF	3	▼	-50.0%	-3
	Admin License	AL	2	▼	-66.7%	-4
	Capias	CA	1	▼	-50.0%	-1
	Impoundment	IM	1	▼	-50.0%	-1
	Motion for Judgment	MJ	1	\leftrightarrow		-
	Tenants Assertion	TA	1	A	_	+1
	Total		1,207	A	10.6%	+116
Civil	Temporary Detention Order	TD	19	▼	-5.0%	-1
Commitments	Emergency Custody Order	EC	6	▼	-14.3%	-1
. 	Mental Commitment	MC	0	▼	-100.0%	-1
	Total		25	▼	-10.7%	-3

Dispositions by Major Case Category**

Catagony	Summary	Change	% Change	Absolute Change
Category	Summary	Change	76 Change	Absolute Change
Felony	139	▼	+3.7%	+5
Garnishment	591	A	+3.7%	+21
General Civil	505	A	+37.2%	+137
Infraction/Civil Violation	5,804	A	+3.8%	+210
Landlord /Tenant	66	A	-37.7%	-40
Misdemeanor	1,383	▼	-15.1%	-246
Other	200	▼	-8.7%	-19
Protective Orders	19	A	+375.0%	+15

^{*} Compared to same time period as previous year

^{**} Case Type Categories are defined in the 2017 Virginia Judicial Workload Assessment

The data reported reflect the case management system. The case types reported may not necessitate judicial involvement.

January 2024 thru December 2024 Dispositions (Compared to January 2023 thru December 2023)

Emporia District: 6 FIPS: 595

8,707 **GRAND TOTAL** 1.0% +83

* Compared to same time period as previous year

** Case Type Categories are defined in the 2017 Virginia Judicial Workload Assessment

Greensville District: 6 FIPS: 081

January 2024 thru December 2024 Dispositions (Compared to January 2023 thru December 2023)

2024 Overall GRAND	TOTAL	Distribution of Caseload	d		Change	e*	Percentage (%) of Caselo	oad	
16,278	-623 -3.7%	Criminal Traffic	325 14,696	2% 90%	-19.0% ▼ -3.8% ▼	-76 -584	Criminal Traffic	2023 2.4% 90.4%	2024 2.0% 90.3%
2024		Civil	1,173	7%	2.1% ▲	+24	Civil	6.8%	7.2%
2023	•	GRAND TOTAL	84 16,278	1%	18.3% ▲	+13 -623	Civil Commitments GRAND TOTAL	<u>0.4%</u> 100%	<u>0.5%</u> 100%

Dispositions by Division & Code

Division	Case Type Description	Code	Summary	Change	% Change	Absolute Change
Criminal	Misdemeanor	M	150	▼	-10.2%	-17
Criminai	Felony	F	107	▼	-27.2%	-40
	Capias	CA	39	▼	-22.0%	-11
	Show Cause	SC	20	▼	-16.7%	-4
	Civil Violation	CV	9	▼	-30.8%	-4
	Total		325	▼	-19.0%	-76
Traffic	Infraction	I	9,925	▼	-3.7%	-386
Haine	Misdemeanor	M	4,690	▼	-4.6%	-224
	Capias	CA	61	A	+41.9%	+18
	Show Cause	SC	9	A	+350.0%	+7
	Felony	F	6	▼	-25.0%	-2
	Other	0	5	A	-	+5
	Civil Violation	CV	0	▼	-100.0%	-2
	Total		14,696	▼	-3.8%	-584
Civil	Interrogatory	IN	563	▼	-2.9%	-17
CIVII	Warrant in Debt	WD	295	A	+27.2%	+63
	Garnishment	GA	180	▼	-5.3%	-10
	Unlawful Detainer	UD	65	▼	-20.7%	-17
	Other	OT	23	A	-11.5%	-3
	Preliminary Protective Order	PP	13	A	+30.0%	+3
	Show Cause	SC	10	▼	-9.1%	-1
	Bond Forfeiture	BF	6	A	+100.0%	+3
	Detinue	DT	4	A	+300.0%	+3
	Protective Order	PO	4	\Leftrightarrow		-
	Admin License	AL	3	\Leftrightarrow		-
	Tenants Assertion	TA	3	A	-	+3
	Overweight	OC	2	▼	-33.3%	-1
	Impoundment	IM	1	\Leftrightarrow		-
	Motion for Judgment	MJ	1	▼	-50.0%	-1
	Capias	CA	0	▼	-100.0%	-1
	Total		1,173	A	2.1%	+24
Civil	Temporary Detention Order	TD	33	A	+32.0%	+8
Commitments	Mental Commitment	MC	27	▼	-10.0%	-3
	Emergency Custody Order	EC	24		+50.0%	+8
	Total		84	A	18.3%	+13

Dispositions by Major Case Category**

Category	Summary	Change	% Change	Absolute Change
Felony	113	▼	-27.1%	-42
Garnishment	743	▼	-3.5%	-27
General Civil	303	A	+28.4%	+67
Infraction/Civil Violation	9,941	A	-3.8%	-388
Landlord /Tenant	68	A	-17.1%	-14
Misdemeanor	4,840	▼	-4.7%	-241
Other	253	A	+8.1%	+19

^{*} Compared to same time period as previous year

^{**} Case Type Categories are defined in the 2017 Virginia Judicial Workload Assessment

The data reported reflect the case management system. The case types reported may not necessitate judicial involvement.

January 2024 thru December 2024 Dispositions (Compared to January 2023 thru December 2023)

GreensvilleDistrict: 6 FIPS: 081


 Protective Orders
 17
 ▲
 +21.4%
 +3

 GRAND TOTAL
 16,278
 ▼
 -3.7%
 -623

Hopewell

January 2024 thru December 2024 Dispositions (Compared to January 2023 thru December 2023)

District: 6 FIPS: 670



Division	Case Type Description	Code	Summary	Change	% Change	Absolute Change
Criminal	Misdemeanor	M	741	A	+19.9%	+123
Criminal	Felony	F	467	▼	-1.1%	-5
	Capias	CA	162	▼	-6.4%	-11
	Show Cause	SC	58	A	+13.7%	+7
	Civil Violation	CV	8	<u>-</u>	-57.9%	-11
	Motion	MO	1	A	-	+1
	Total		1,437		7.8%	+104
Traffic	Infraction	I	8,768	▼	-12.1%	-1,206
Haine	Misdemeanor	M	1,945	▼	-15.6%	-360
	Capias	CA	104	V	-26.8%	-38
	Show Cause	SC	29	▼	-45.3%	-24
	Felony	F	17	▼	-5.6%	-1
	Civil Violation	CV	0	▼	-100.0%	-1
	Total		10,863	▼	-13.0%	-1,630
C: 'I	Warrant in Debt	WD	1,288	<u> </u>	+59.2%	+479
Civil	Garnishment	GA	1,005	-	-0.7%	-7
	Unlawful Detainer	UD	866	, A	+0.3%	+3
	Preliminary Protective Order	PP	88	<u> </u>	+20.5%	+15
	Other	OT	83	<u> </u>	+69.4%	+34
	Protective Order	PO	46	A	+69.4%	+34
	Show Cause	SC	46 42	-	+31.4%	+11
	Motion for Judgment	MJ	23	× A	-4.5% +9.5%	-2 +2
	Abstract	AJ		A	+9.5% +66.7%	+2 +8
	Detinue	DT	20 17	A	+66.7%	+8 -18
	Admin License	AL		· ·	-51.4% -40.9%	
			13	▼		-9
	Interrogatory	IN TA	11	A	+83.3%	+5
	Tenants Assertion		7	A	+75.0%	+3
	Bond Forfeiture	BF	5	A	+25.0%	+1
	Impoundment	IM	4	A	-	+4
	Petition-Restore Arms	PR	4	↔	=0.00/	-
	Capias	CA	1	▼	-50.0%	-1
	Counter Claim	CC	1	\leftrightarrow		-
	Cross Claim	CR	1	<u> </u>		+1
	Interrogatory-Not	IC	1	V	-66.7%	-2
	Restricted Operators License	RL	0		-100.0%	-1
	Total		3,526	A	17.5%	+526
Civil	Mental Commitment	MC	334	▼	-4.8%	-17
Commitments	Emergency Custody Order	EC	136	A	+61.9%	+52
Communication	Temporary Detention Order	TD	85	▼	-2.3%	-2
	Other	ОТ	47	A	+6.8%	+3
	Medical Emergency Temporary Detention Order	MT	3	▼	-40.0%	-2
	Medical Emergency Custody Order	ME	0	▼	-100.0%	-1
	Total		605	A	5.8%	+33
	GRAND TOTAL		16,431	▼	-5.6%	-967

^{*} Compared to same time period as previous year

^{**} Case Type Categories are defined in the 2017 Virginia Judicial Workload Assessment


Hopewell District: 6 FIPS: 670

January 2024 thru December 2024 Dispositions (Compared to January 2023 thru December 2023)

Dispositions by Major Case Category**				
Category	Summary	Change	% Change	Absolute Change
Felony	484	▼	-1.2%	-6
Garnishment	1,016	A	-0.2%	-2
General Civil	1,338	A	+53.8%	+468
Infraction/Civil Violation	8,776	▼	-12.2%	-1,218
Involuntary Civil Commitments	47	A	+6.8%	+3
Landlord /Tenant	873	A	+0.7%	+6
Misdemeanor	2,686	▼	-8.1%	-238
Other	1,077	A	-0.6%	-6
Protective Orders	134	A	+24.1%	+26
GRAND TOTAL	16,431	▼	-5.6%	-967

January 2024 thru December 2024 Dispositions (Compared to January 2023 thru December 2023)

Prince George
District: 6 FIPS: 149



Division	Case Type Description	Code	Summary	Change	% Change	Absolute Change
Criminal	Misdemeanor	M	895	A	+37.9%	+246
Criminai	Felony	F	384	▼	-13.5%	-60
	Capias	CA	138	▼	-21.1%	-37
	Show Cause	SC	59	A	+15.7%	+8
	Civil Violation	CV	47	A	+161.1%	+29
	Restricted Operators License	RL	4	A	+300.0%	+3
	Total	_	1,527	A	14.1%	+189
Traffic	Infraction	I	8,836	A	+29.2%	+1,999
Traffic	Misdemeanor	M	1,884	A	+21.6%	+335
	Capias	CA	155	A	+9.2%	+13
	Felony	F	22	A	+144.4%	+13
	Show Cause	SC	20	▼	-41.2%	-14
	Restricted Operators License	RL	9	A	+200.0%	+6
	Civil Violation	CV	4	A	+300.0%	+3
	Other	0	1	A	-	+1
	Motion	MO	0	▼	-100.0%	-3
	Total		10,931	A	27.4%	+2,353
Civil	Warrant in Debt	WD	1,090	A	+11.7%	+114
CIVII	Garnishment	GA	900	▼	-1.4%	-13
	Unlawful Detainer	UD	439	▼	-25.8%	-153
	Other	ОТ	61	▼	-30.7%	-27
	Preliminary Protective Order	PP	49	▼	-5.8%	-3
	Protective Order	PO	44	A	+33.3%	+11
	Show Cause	SC	21	▼	-51.2%	-22
	Admin License	AL	19	▼	-9.5%	-2
	Impoundment	IM	15	▼	-11.8%	-2
	Motion for Judgment	MJ	11	<u> </u>	+10.0%	+1
	Abstract	AJ	9	▼	-35.7%	-5
	Detinue	DT	6	A	+200.0%	+4
	Interrogatory	IN	5	▼	-61.5%	-8
	Overweight	OC	5	▼	-44.4%	-4
	Tenants Assertion	TA	4	<u>.</u>	+33.3%	+1
	Motor Carrier	MC	3	<u> </u>	+200.0%	+2
	Interrogatory-Not	IC	2	A	-	+2
	Petition-Restore Arms	PR	1	\Leftrightarrow		_
	Restricted Operators License	RL	1	V	-80.0%	-4
	Capias	CA	Ö	▼	-100.0%	-1
	Emergency Substantial Risk Order	SR	Õ	▼	-100.0%	-1
	Total		2,685	▼	-3.9%	-110
Civil	Emergency Custody Order	EC	20	A	_	+20
	Temporary Detention Order	TD	20	_	+100.0%	+10
Commitments	Mental Commitment	MC	1	_	-	+1
	Total		41	<u> </u>	310.0%	+31
	GRAND TOTAL		15,184		19.4%	+2,463
			13,104		13.470	· 2,-103

 $[\]ensuremath{^{*}}$ Compared to same time period as previous year

^{**} Case Type Categories are defined in the 2017 Virginia Judicial Workload Assessment

January 2024 thru December 2024 Dispositions (Compared to January 2023 thru December 2023)

Prince GeorgeDistrict: 6 FIPS: 149

Dispositions by Major Case Category**				
Category	Summary	Change	% Change	Absolute Change
Felony	406	^	-10.4%	-47
Garnishment	905	▼	-2.3%	-21
General Civil	1,118	A	+11.8%	+118
Infraction/Civil Violation	8,896	A	+29.6%	+2,030
Landlord /Tenant	443	A	-25.5%	-152
Misdemeanor	2,793	A	+26.6%	+586
New to Workload Study	0	▼	-100.0%	-1
Other	530	A	-9.9%	-58
Protective Orders	93	A	+9.4%	+8
GRAND TOTAL	15,184	A	19.4%	+2,463

^{*} Compared to same time period as previous year

^{**} Case Type Categories are defined in the 2017 Virginia Judicial Workload Assessment

January 2024 thru December 2024 Dispositions (Compared to January 2023 thru December 2023)

Surry
District: 6 FIPS: 181

2024 Overall GRAND TOTAL Distribution of Caseload Change* Percentage (%) of Caseload 2023 13.4% 2024 +1877% 7.1% -66 Criminal Criminal 102 -39.3% **T** 1,445 14.9% 73% 1,050 24.9% +209 66.9% 72.7% Civil Civil 286 20% 18.2% ▲ +44 19.2% 19.8% 2024 I **Civil Commitments** 0% 0.0% 2023 0 **Civil Commitments** 0.6% 0.5% **GRAND TOTAL** 1,445 100% 14.9% 🔺 +187 **GRAND TOTAL** 100% 100%

Dispositions by Division & Code

Division	Case Type Description	Code	Summary	Change	% Change	Absolute Change
Criminal	Misdemeanor	M	63	▼	-40.0%	-42
Crimmai	Felony	F	12	▼	-74.5%	-3!
	Civil Violation	CV	10	A	+66.7%	+4
	Show Cause	SC	10	A	+66.7%	+4
	Capias	CA	7	A	+75.0%	+3
	Total		102	▼	-39.3%	-60
Traffic	Infraction	I	886	A	+26.9%	+188
Haine	Misdemeanor	M	157	A	+18.9%	+2!
	Show Cause	SC	3	\leftrightarrow		
	Capias	CA	2	A	+100.0%	+
	Felony	F	2	A	-	+ 2
	Restricted Operators License	RL	0		-100.0%	
	Total		1,050	A	24.9%	+209
Civil	Warrant in Debt	WD	150	A	+48.5%	+49
CIVII	Garnishment	GA	88	\leftrightarrow		
	Unlawful Detainer	UD	28	A	+75.0%	+1
	Other	OT	7	▼	-53.3%	-
	Admin License	AL	4	A	+33.3%	+
	Motion for Judgment	MJ	2	A	+100.0%	+
	Preliminary Protective Order	PP	2	▼	-75.0%	-
	Detinue	DT	1	A	-	+
	Interrogatory	IN	1	A	-	+
	Protective Order	PO	1	▼	-85.7%	-
	Show Cause	SC	1	\leftrightarrow		
	Tenants Assertion	TA	1	\leftrightarrow		
Ov	Overweight	OC	0		-100.0%	-
	Total		286	A	18.2%	+44
Civil	Temporary Detention Order	TD	5	A	+25.0%	+ '
ommitments	Emergency Custody Order	EC	2	▼	-33.3%	
	Total		7		0.0%	(
	GRAND TOTAL		1,445		14.9%	+187

Dispositions by Major Case Category**

Category	Summary	Change	% Change	Absolute Change
Felony	14	A	-70.2%	-33
Garnishment	89	A	+1.1%	+1
General Civil	153	A	+50.0%	+51
Infraction/Civil Violation	896	▼	+27.1%	+191
Landlord /Tenant	29	A	+70.6%	+12
Misdemeanor	220	▼	-9.8%	-24
Other	41	A	+2.5%	+1
Protective Orders	3	▼	-80.0%	-12
GRAND TOTAL	1,445	A	14.9%	+187

^{*} Compared to same time period as previous year

The data reported reflect the case management system. The case types reported may not necessitate judicial involvement.

^{**} Case Type Categories are defined in the 2017 Virginia Judicial Workload Assessment

January 2024 thru December 2024 Dispositions (Compared to January 2023 thru December 2023)

Sussex District: 6 FIPS: 183

2024 Overall GRAND TOTAL	Distribution of Caseloa	d		Change*		Percentage (%) of Casel	Percentage (%) of Caseload	
19,167 +4,647	Criminal	383	2%	1.3% ▲	+5	Criminal	2023 2.6%	2024 2.0%
32.076	Traffic	18,088	94%	34.3% ▲	+4,617	Traffic	92.8%	94.4%
2024	Civil	668	3%	3.7% ▲	+24	Civil	4.4%	3.5%
2023	Civil Commitments	28	0%	3.7% ▲	+1	Civil Commitments	0.2%	0.1%
	GRAND TOTAL	19,167	100%	32.0% ▲	+4,647	GRAND TOTAL	100%	100%

Dispositions by Division & Code

	GRAND TOTAL		19,167		32.0%	+4,647
	Total	IAIC	28		3.7%	+1
	Medical Emergency Custody Order Mental Commitment	ME MC] 1	↔	_	- +1
Commitments	Emergency Custody Order	EC	6	\leftrightarrow		-
Civil	Temporary Detention Order	TD	20	\leftrightarrow		-
	Total		668		3.7%	+24
	Mechanic's Lien	ML	0	<u> </u>	-100.0%	-1
	Capias	CA	0	▼	-100.0%	-1
	Show Cause	SC	1	\leftrightarrow		-
	Interrogatory	IN	1	A	-	+1
	Bond Forfeiture	BF	1	▼	-75.0%	-3
	Protective Order	PO	2	▼	-75.0%	-6
	Tenants Assertion	TA	3	A	-	+3
	Overweight	ОС	3	▼	-25.0%	-1
	Motion for Judgment	MJ	3	A	+200.0%	+2
	Detinue	DT	3	\leftrightarrow		-
	Abstract	AJ	4	À	50.770	+4
	Impoundment	IM	7	· ·	-36.4%	-4
	Preliminary Protective Order	PP	9	¥	-18.2%	-2
	Admin License	AL	14	▼	+7.7% -44.4%	-8
	Other	OT	53 14	*	-5.4% +7.7%	-3 +1
	Unlawful Detainer	GA UD	226	*	-3.8% -5.4%	-9 -3
Civil	Warrant in Debt Garnishment	WD	328	<u></u>	+18.4%	+51
	Total		18,088			+4,617
	Other	0	2	<u> </u>	34.3%	+2
	Felony	F	13	A	+62.5%	+5
	Show Cause	SC -	31	•	-34.0%	-16
	Capias	CA	89	<u> </u>	+17.1%	+13
	Civil Violation	CV	105	A	+2,000.0%	+100
Trairie	Misdemeanor	M	3,717	A	+0.2%	+7
Traffic	Infraction	I	14,131	A	+46.8%	+4,506
	Total		383	A	1.3%	+5
	Show Cause	SC	14	A	+7.7%	+1
	Capias	CA	21	▼	-4.5%	-1
	Civil Violation	CV	27	A	+28.6%	+6
Criminal	Felony	F	113	▼	-16.3%	-22
Criminal	Misdemeanor	M	208	A	+11.2%	+21
Division	Case Type Description	Code	Summary	Change	% Change	Absolute Change

Dispositions by Major Case Category**

Category	Summary	Change	% Change	Absolute Change
Felony	126	A	-11.9%	-17
Garnishment	227	A	-3.4%	-8
General Civil	336	A	+17.9%	+51
Infraction/Civil Violation	14,268	A	+47.8%	+4,613
Landlord /Tenant	56	A		0

^{*} Compared to same time period as previous year

The data reported reflect the case management system. The case types reported may not necessitate judicial involvement.

^{**} Case Type Categories are defined in the 2017 Virginia Judicial Workload Assessment

	PSS - GCMS CASELOAD STATISTICS OF THE GENERAL DISTRICT COURTS						
January 2024 thru December 2024 Dispositions (District: 6	FIPS: 183					
Misdemeanor	3,925	A	+0.7%	+28			
Other	218	_	-5.2%	-12			
Protective Orders	11	▼	-42.1%	-8			

19,167

32.0%

GRAND TOTAL

3/5/2025 1:00:34PM

Newport News-Civil

January 2024 thru December 2024 Dispositions (Compared to January 2023 thru December 2023)

District: 7 FIPS: 703



Dispositions by Division & Code

Division	Control Burdiston	Colo			07.01	
Division	Case Type Description	Code	Summary	Change	% Change	Absolute Change
Criminal	Show Cause	SC	1	\leftrightarrow		-
Cililina	Capias	CA	0	▼	-100.0%	-1
	Misdemeanor	M	0		-100.0%	-1
	Total		1	▼	-66.7%	-2
Civil	Garnishment	GA	9,960	▼	-11.9%	-1,339
Civii	Unlawful Detainer	UD	9,261	▼	-8.5%	-855
	Warrant in Debt	WD	8,189	A	+28.0%	+1,792
	Other	OT	853	A	-0.1%	-1
	Motion for Judgment	MJ	686	▼	-0.7%	-5
	Preliminary Protective Order	PP	481	A	+11.1%	+48
	Show Cause	SC	378	▼	-49.3%	-367
	Protective Order	PO	340	A	+10.7%	+33
	Interrogatory	IN	187	▼	-30.2%	-81
	Abstract	AJ	158	▼	-28.2%	-62
	Detinue	DT	70	▼	-64.3%	-126
	Tenants Assertion	TA	44	A	+37.5%	+12
	Counter Claim	CC	7	▼	-41.7%	-5
	Petition-Restore Arms	PR	2	▼	-33.3%	-1
	Bond Forfeiture	BF	1	A	-	+1
	Emergency Substantial Risk Order	SR	1	A	-	+1
	Third Party Claim	TH	1	▼	-50.0%	-1
	Petition to Require Blood Test	ВТ	0	▼	-100.0%	-1
	Total		30,619	▼	-3.0%	-957
Civil	Temporary Detention Order	TD	430	▼	-31.1%	-194
Commitments	Emergency Custody Order	EC	274	▼	-10.2%	-31
committeents	Medical Emergency Temporary Detention Order	MT	1	A	-	+1
	Mental Commitment	MC	1	A	-	+1
	Total		706	▼	-24.0%	-223
	GRAND TOTAL		31,326	▼	-3.6%	-1,182

Dispositions by Major Case Category**

Category	Summary	Change	% Change	Absolute Change
Garnishment	10,147	▼	-12.3%	-1,420
General Civil	8,965	▼	+22.8%	+1,666
Landlord /Tenant	9,305	A	-8.3%	-843
Misdemeanor	0	▼	-100.0%	-1
New to Workload Study	1	A	-	+1
Other	2,087	A	-24.2%	-666
Protective Orders	821	A	+10.9%	+81
GRAND TOTAL	31,326	▼	-3.6%	-1,182

The data reported reflect the case management system. The case types reported may not necessitate judicial involvement.


^{*} Compared to same time period as previous year

^{**} Case Type Categories are defined in the 2017 Virginia Judicial Workload Assessment

Newport News-Criminal

January 2024 thru December 2024 Dispositions (Compared to January 2023 thru December 2023)

District: 7 FIPS: 701



Dispositions by Division & Code

Division	Case Type Description	Code	Summary	Change	% Change	Absolute Change
Criminal	Misdemeanor	M	6,495	A	+7.4%	+448
Criminal	Felony	F	2,851	▼	-2.1%	-62
	Show Cause	SC	193	A	+19.9%	+32
	Capias	CA	177	\Leftrightarrow		-
	Civil Violation	CV	141	A	+2.2%	+3
	Restricted Operators License	RL	0		-100.0%	-8
	Total		9,857	A	4.4%	+413
Traffic	Infraction	I	298	A	+44.0%	+91
Hailic	Misdemeanor	M	136	A	+3.0%	+4
	Felony	F	23	A	+27.8%	+5
	Capias	CA	2	A	-	+2
	Civil Violation	CV	1_		-	+1
	Total		460	A	28.9%	+103
Civil	Bond Forfeiture	BF	5	▼	-66.7%	-10
	Other	OT	2	A	-	+2
	Impoundment	IM	1_		_	+1
	Total		8	▼	-46.7%	-7
GRAND TOTAL			10,325	A	5.2%	+509

Dispositions by Major Case Category**


Category	Summary	Change	% Change	Absolute Change
Felony	2,874	A	-1.9%	-57
General Civil	2	A	-	+2
Infraction/Civil Violation	440	A	+27.5%	+95
Misdemeanor	6,631	▼	+7.2%	+444
Other	378	A	+7.1%	+25
GRAND TOTAL	10,325	A	5.2%	+509

^{*} Compared to same time period as previous year

Newport News-Traffic

January 2024 thru December 2024 Dispositions (Compared to January 2023 thru December 2023)

District: 7 FIPS: 702



Dispositions by Division & Code

Division	Case Type Description	Code	Summary	Change	% Change	Absolute Change
Criminal	Misdemeanor	M	1,433	A	+4.1%	+57
Criminal	Civil Violation	CV	252	A	+21.2%	+44
	Felony	F	156	A	+10.6%	+15
	Show Cause	SC	105	A	+19.3%	+17
	Capias	CA	32	▼	-22.0%	-9
	Restricted Operators License	RL	26	A	+116.7%	+14
	Motion	MO	4	A	+300.0%	+3
	Total		2,008	A	7.6%	+141
Traffic	Infraction	I	13,790	A	+21.7%	+2,456
Hailic	Misdemeanor	M	5,130	A	+18.9%	+815
	Other	0	562	▼	-12.3%	-79
	Civil Violation	CV	154	A	+220.8%	+106
	Felony	F	101	A	+40.3%	+29
	Capias	CA	15	\leftrightarrow		-
	Show Cause	SC	12	▼	-20.0%	-3
	Restricted Operators License	RL	2	\leftrightarrow		-
	Total		19,766	A	20.2%	+3,324
Civil	Admin License	AL	389	▼	-32.3%	-186
CIVII	Impoundment	IM	54	▼	-10.0%	-6
	Bond Forfeiture	BF	21	A	+5.0%	+1
	Other	ОТ	20	A	+11.1%	+2
	Total		484	▼	-28.1%	-189
	GRAND TOTAL			A	17.3%	+3,276

Dispositions by Major Case Category**

Category	Summary	Change	% Change	Absolute Change
Felony	257	A	+20.7%	+44
General Civil	20	A	+11.1%	+2
Infraction/Civil Violation	14,758	A	+20.7%	+2,527
Misdemeanor	6,591	A	+15.5%	+886
Other	632	A	-22.5%	-183
GRAND TOTAL	22,258	A	17.3%	+3,276


^{*} Compared to same time period as previous year

^{**} Case Type Categories are defined in the 2017 Virginia Judicial Workload Assessment

Hampton

January 2024 thru December 2024 Dispositions (Compared to January 2023 thru December 2023)

District: 8 FIPS: 650



Division	Case Type Description	Code	Summary	Change	% Change	Absolute Change
Criminal	Misdemeanor	M	4,242	A	+18.0%	+648
Criminal	Felony	F	1,667	A	+25.2%	+335
	Show Cause	SC	355	▼	-10.8%	-43
	Capias	CA	322	A	+33.1%	+80
	Civil Violation	CV	139	▼	-13.1%	-21
	Total		6,725	A	17.4%	+999
Traffic	Infraction	I	11,339	A	+23.3%	+2,146
Hairic	Misdemeanor	M	4,629	A	+25.2%	+932
	Felony	F	101	A	+57.8%	+37
	Capias	CA	70	A	+180.0%	+45
	Show Cause	SC	62	A	+59.0%	+23
	Restricted Operators License	RL	12	▼	-40.0%	-8
	Other	0	1	A	-	+1
	Civil Violation	CV	0	▼	-100.0%	-2
	Total		16,214	A	24.3%	+3,174
Civil	Warrant in Debt	WD	9,580	A	+22.1%	+1,735
CIVII	Garnishment	GA	5,687	A	+18.1%	+870
	Unlawful Detainer	UD	5,492	▼	-18.9%	-1,279
	Other	OT	589	A	+0.5%	+3
	Preliminary Protective Order	PP	476	▼	-14.5%	-81
	Protective Order	PO	346	▼	-7.5%	-28
	Bond Forfeiture	BF	318	A	+52.2%	+109
	Show Cause	SC	281	A	+13.8%	+34
	Motion for Judgment	MJ	234	A	+21.2%	+41
	Admin License	AL	232	▼	-3.3%	-8
	Abstract	AJ	164	▼	-13.7%	-26
	Interrogatory	IN	134	▼	-20.7%	-35
	Detinue	DT	100	▼	-44.4%	-80
	Tenants Assertion	TA	66	A	+26.9%	+14
	Counter Claim	CC	39	A	+14.7%	+5
	Impoundment	IM	6	▼	-14.3%	-1
	Capias	CA	4	▼	-42.9%	-3
	Restricted Operators License	RL	3	<u> </u>	-	+3
	Petition-Restore Arms	PR	1	▼	-83.3%	-5
	Third Party Claim	TH	1	<u> </u>	-50.0%	-1
	Total		23,753		5.6%	+1,267
Civil	Mental Commitment	MC	1,206	▼	-13.6%	-190
Commitments	Temporary Detention Order	TD	922	A	+19.4%	+150
	Emergency Custody Order	EC	449	≜	+140.1%	+262
	Other	ОТ	124		+17.0%	+18
	Medical Emergency Temporary Detention Order	MT	35		-16.7%	-7
	Medical Emergency Custody Order	ME	0	<u> </u>	-100.0%	
	Total		2,736	A	9.3%	+232
	GRAND TOTAL		49,428	A	13.0%	+5,672

 $[\]ensuremath{^{*}}$ Compared to same time period as previous year

^{**} Case Type Categories are defined in the 2017 Virginia Judicial Workload Assessment

January 2024 thru December 2024 Dispositions (Compared to January 2023 thru December 2023)

Hampton District: 8 FIPS: 650

Dispositions by Major Case Category**						
Category	Summary	Change	% Change	Absolute Change		
Felony	1,768	A	+26.6%	+372		
Garnishment	5,821	▼	+16.7%	+835		
General Civil	10,079	▼	+21.0%	+1,750		
Infraction/Civil Violation	11,479	A	+22.7%	+2,124		
Involuntary Civil Commitments	124	A	+17.0%	+18		
Landlord /Tenant	5,558	A	-18.5%	-1,265		
Misdemeanor	8,886	A	+21.5%	+1,575		
Other	4,891	A	+8.2%	+372		
Protective Orders	822	▼	-11.7%	-109		
GRAND TOTAL	49,428	A	13.0%	+5,672		

^{*} Compared to same time period as previous year

Charles City
District: 9 FIPS: 036

January 2024 thru December 2024 Dispositions (Compared to January 2023 thru December 2023)

2024 Overall GRAND TOTAL Distribution of Caseload Change* Percentage (%) of Caseload 2023 17.9% 2024 +54712% Criminal 11.9% Criminal 184 3.4% ▲ +6 1,541 55.0% 65% 64.8% 998 91.9% 🔺 +478 52.3% Civil Civil 353 23% 19.7% ▲ +58 29.7% 22.9% 2024 ▮ **Civil Commitments** 0% 500.0% ▲ +5 **Civil Commitments** 0.1% 0.4% 2023 **GRAND TOTAL** 1,541 100% 55.0% ▲ +547 **GRAND TOTAL** 100% 100%

Dispositions by Division & Code

Division	Case Type Description	Code	Cimamani	Change	% Change	Absolute Change
			Summary	Change	% Change	
Criminal	Misdemeanor Capias	M CA	126 20	Ă	-4.5% +33.3%	-6 +5
	Felony	F	18	-	-14.3%	-3
	Civil Violation	CV	15	•	+150.0%	+9
	Show Cause	SC	4	\leftrightarrow	+130.076	+ 3
	Restricted Operators License	RL	1	A	_	+1
	Total	IXIa	184		3.4%	+6
Traffic	Infraction	I	823	A	+108.9%	+429
Hailic	Misdemeanor	M	157	A	+45.4%	+49
	Show Cause	SC	10	A	+42.9%	+3
	Capias	CA	5	▼	-28.6%	-2
	Restricted Operators License	RL	2	\leftrightarrow		-
	Felony	F	1	▼	-50.0%	-1
	Total		998	A	91.9%	+478
Civil	Warrant in Debt	WD	187	A	+54.5%	+66
CIVII	Garnishment	GA	95	▼	-3.1%	-3
	Unlawful Detainer	UD	19	▼	-13.6%	-3
	Other	ОТ	16	▼	+6.7%	+1
	Preliminary Protective Order	PP	10	▼	-23.1%	-3
	Protective Order	PO	10	▼	-23.1%	-3
	Abstract	AJ	4	A	+300.0%	+3
	Interrogatory	IN	4	A	+300.0%	+3
	Detinue	DT	3	A	+50.0%	+1
	Admin License	AL	1	\leftrightarrow		-
	Bond Forfeiture	BF	1	▼	-50.0%	-1
	Counter Claim	CC	11	▼	-66.7%	-2
	Motion for Judgment	MJ	1	A	-	+1
	Show Cause	SC	1	\leftrightarrow		_
	Tenants Assertion	TA	0		-100.0%	-2
	Total		353		19.7%	+58
Civil	Emergency Custody Order	EC	3	A	-	+3
Commitments	Temporary Detention Order	TD	3	A	+200.0%	+2
	Total		6	A	500.0%	+5
	GRAND TOTAL		1,541	A	55.0%	+547

Category	Summary	Change	% Change	Absolute Change
Felony	19	▼	-17.4%	-4
Garnishment	99			0
General Civil	191	A	+54.0%	+67
Infraction/Civil Violation	838	A	+109.5%	+438
Landlord /Tenant	19	▼	-20.8%	-5
Misdemeanor	286	A	+18.2%	+44
Other	69	A	+23.2%	+13
Protective Orders	20	▼	-23.1%	-6

 $[\]ensuremath{^{*}}$ Compared to same time period as previous year

^{**} Case Type Categories are defined in the 2017 Virginia Judicial Workload Assessment

The data reported reflect the case management system. The case types reported may not necessitate judicial involvement.

January 2024 thru December 2024 Dispositions (Compared to January 2023 thru December 2023)

Charles CityDistrict: 9 FIPS: 036

1,541 +547 **GRAND TOTAL** 55.0%

Distribution of Caseload

Gloucester

0.7%

100%

0.8%

100%

January 2024 thru December 2024 Dispositions (Compared to January 2023 thru December 2023)

 Change*
 Percentage (%) of Caseload

 % ▲ +83
 Criminal
 14.0%
 15.7%

 % ▼ -804
 Traffic
 66.2%
 63.4%

 % ▼ -6
 Civil
 19.0%
 20.2%

Civil Commitments

GRAND TOTAL

2024	Overall GRAND	TOTAL
	11,070	-740 -6.3%
2024 2023		1

Criminal	1,735	16%	5.0% ▲	+83
Traffic	7,016	63%	-10.3% ▼	-804
Civil	2,238	20%	-0.3% ▼	-6
Civil Commitments	81	1%	-13.8% ▼	-13
GRAND TOTAL	11,070	100%	-6.3% ▼	-740

Dispositions by Division & Code

Criminal Felony M 1,122 ▲ +12.1% Felony Felony F 311 ▼ -17.3% Capias CA 150 ▼ -4.5% Show Cause SC 88 ▲ +37.5% Fow Cavidition CV 64 ▲ +18.5% Total 1,735 ▲ 5.0% Infraction I 6,080 ▼ -12.4% Misdemeanor M 867 ▲ +7.3% Misdemeanor M 867 ▲ 7.3% Misdemeanor M 867 ▲ -7.3% Civil Violation CV 30 ▲ -7.3% Show Cause SC 17 ▼ -43.3% Felony F 13 ▼ -65.0% Restricted Operators License RL 2 ▼ -60.0% Restricted Operators License </th <th></th> <th></th> <th></th> <th></th> <th></th> <th></th> <th>2.5605:00.00</th>							2.5605:00.00
Felony	bsolute Change	% Change	Change	Summary	Code	Case Type Description	Division
Petony	+121		A		M		Criminal
Show Cause SC 88	-65		▼		F		Crimina
Traffic	-7		▼			Capias	
Traffic	+24		A		SC		
Infraction	+10		A		CV		
Misdemeanor Civil Violation CV 30 A -7.3% Civil Violation CV 30 A -7.43,3% Felony Felony F 13 V -23,5% Capias CA 7 V -65,0% Restricted Operators License RL 2 V -60,0% Total To	+83		A				
Misdement Misdement Misdement Misdement Misdement	-860		▼		=		Traffic
Show Cause	+59	+7.3%	A		M	Misdemeanor	ranic
Felony	+30	-	A				
Capias	-13		▼				
Restricted Operators License RL 2 V -60.0% Total T,016 V -10.3% Civil Garnishment GA 490 A +8.4% Unlawful Detainer UD 234 V -20.9% Other OT 135 V -6.9% Admin License AL 121 V -9.0% Preliminary Protective Order PP 92 V -2.1% Impoundment IM 90 A +11.1% Protective Order PO 43 V -6.5% Bond Forfeiture BF 19 A +26.7% Interrogatory IN 15 V -37.5% Abstract AJ 10 V -28.6% Detinue DT 10 V -66.7% Show Cause SC 10 A +11.1% Motion for Judgment MJ 9 V -47.1% Tenants Assertion TA 4 4 Counter Claim CC 2 V -66.7% Petition-Restore Arms PR 2 A +100.0% Capias CA 1 A 66.7% Overweight OC 1 V -66.7% Total 2,238 V -0.3% Civil Commitments MC 5 A +400.0% Medical Emergency Custody Order EC 27 V -27.0% Mental Commitment MC 5 A +400.0% Medical Emergency Temporary Detention Order MT 0 V -100.0%	-4		•	13			
Total	-13		▼	7	CA		
Civil Warrant in Debt	-3				RL	Restricted Operators License	
Garnishment GA 490 A +8.4%	-804		▼	7,016		Total	
Commitment Carrisment Ca	+76		A		WD		Civil
Other OT 135 ▼ -6.9% Admin License AL 121 ▼ -9.0% Preliminary Protective Order PP 92 ▼ -2.1% Impoundment IM 90 ▲ +11.1% Protective Order PO 43 ▼ -6.5% Bond Forfeiture BF 19 ▲ +26.7% Interrogatory IN 15 ▼ -37.5% Abstract AJ 10 ▼ -28.6% Detinue DT 10 ▼ -66.7% Show Cause SC 10 ▲ +11.1% Motion for Judgment MJ 9 ▼ -47.1% Tenants Assertion TA 4 Φ Counter Claim CC 2 ▼ -66.7% Petition-Restore Arms PR 2 A +100.0% Capias CA 1 A66.7% Petition-Restore Arms PR 2 A +100.0% Coverweight OC 1 ▼ -66.7% Temporary Detention Order TD	+38		A		GA		Civii
Admin License Preliminary Protective Order Preliminary Protective Order Preliminary Protective Order Preliminary Protective Order Protective O	-62		▼				
Preliminary Protective Order PP 92 ▼ -2.1% Impoundment IM 90 ▲ +11.1% Protective Order PO 43 ▼ -6.5% Bond Forfeiture BF 19 ▲ +26.7% Interrogatory IN 15 ▼ -37.5% Abstract AJ 10 ▼ -28.6% Detinue DT 10 ▼ -66.7% Show Cause SC 10 ▲ +11.1% Motion for Judgment MJ 9 ▼ -47.1% Tenants Assertion TA 4 ♥ Counter Claim CC 2 ▼ -66.7% Petition-Restore Arms PR 2 ▲ +100.0% Capias CA 1 ▲ -66.7% Petition-Restore Arms PR 2 ▲ +100.0% Capias CA 1 ▼ -66.7% Total 2,238 ▼ -0.3% Temporary Detention Order TD 49 ▼ -10.9% Emergency Custody Order EC 2	-10						
Impoundment	-12		•				
Protective Order	-2						
Bond Forfeiture	+9						
Interrogatory	-3		▼				
Abstract Detinue DT Detinue DT DETINUE DETINU	+4		_				
Detinue	-9		,				
Show Cause	-4		•				
Motion for Judgment	-20						
Tenants Assertion Counter Claim Counter Claim Petition-Restore Arms PR 2 4 +100.0% Capias Capias Coverweight Coverweight Civil Commitments Total Temporary Detention Order Emergency Custody Order Medical Emergency Temporary Detention Order MC Total Temporary Detention Order MC Total Total Temporary Detention Order TD TD Temporary Detention Order TD Total Temporary Detention Order Total Temporary Detention Order Total Temporary Detention Order Total Temporary Detention Order Total	+1						
Counter Claim	-8	-47.1%	•	-			
Petition-Restore Arms PR 2 ▲ +100.0% Capias CA 1 ▲ - Overweight OC 1 ▼ -66.7% Civil Temporary Detention Order TD 49 ▼ -10.9% Emergency Custody Order EC 27 ▼ -27.0% Mental Commitment MC 5 ▲ +400.0% Medical Emergency Temporary Detention Order MT 0 ▼ -100.0%	-			·			
Capias Overweight CA OC 1 ▲	-4						
Overweight OC 1 ▼ -66.7% Total 2,238 ▼ -0.3% Civil Commitments Temporary Detention Order TD 49 ▼ -10.9% Emergency Custody Order Emergency Custody Order Mental Commitment MC Medical Emergency Temporary Detention Order MT 5 ▲ +400.0% Medical Emergency Temporary Detention Order MT 0 ▼ -100.0%	+1	+100.0%		2			
Total 2,238 V -0.3% Civil Temporary Detention Order TD 49 V -10.9% Emergency Custody Order EC 27 V -27.0% Mental Commitment MC 5 A +400.0% Medical Emergency Temporary Detention Order MT 0 V -100.0%	+1	-		1			
Civil Temporary Detention Order TD 49 V -10.9% Emergency Custody Order EC 27 V -27.0% Mental Commitment MC 5 A +400.0% Medical Emergency Temporary Detention Order MT 0 V -100.0%	-2			1	OC		
Emergency Custody Order EC 27 -27.0% Mental Commitment MC 5 +400.0% Medical Emergency Temporary Detention Order MT 0 -100.0%	-6						
Mental Commitment MC 5 +400.0% Medical Emergency Temporary Detention Order MT 0 ▼ -100.0%	-6						Civil
Medical Emergency Temporary Detention Order MT 0 +400.0%	-10		•				Commitments
	+4						
	-1				ention Order MT	Medical Emergency Temporary Detention	
Total 81 ▼ -13.8%	-13	-13.8%	▼	81		Total	
GRAND TOTAL 11,070 ▼ -6.3%	-740	-6.3%	▼	11,070		GRAND TOTAL	

Category	Summary	Change	% Change	Absolute Change
Felony	324	▼	-17.6%	-69
Garnishment	505	▼	+6.1%	+29
General Civil	982	▼	+5.3%	+49
Infraction/Civil Violation	6,175	_	-11.7%	-822

 $[\]ensuremath{^{*}}$ Compared to same time period as previous year

^{**} Case Type Categories are defined in the 2017 Virginia Judicial Workload Assessment

The data reported reflect the case management system. The case types reported may not necessitate judicial involvement.

CPSS - GCMS CASELOAD STATISTICS OF THE GENERAL DISTRICT COUR	CPSS -	- GCMS CASELO	AD STATISTICS	OF THE GENERAL	. DISTRICT COURTS
--	--------	---------------	---------------	----------------	-------------------

January 2024 thru December 2024 Dispositions (Compared to January 2023 thru December 2023)

Glo	ucester
District: 9	FIPS: 073

Landlord /Tenant	238	▼	-20.7%	-62
Misdemeanor	1,991	▼	+9.8%	+177
Other	720	A	-4.9%	-37
Protective Orders	135	▼	-3.6%	-5
GRAND TOTAL	11,070	▼	-6.3%	-740

January 2024 thru December 2024 Dispositions (Compared to January 2023 thru December 2023)

King & Queen
District: 9 FIPS: 097



Dispositions by Division & Code

Division	Case Type Description	Code	Summary	Change	% Change	Absolute Change
Criminal	Misdemeanor	M	237	A	+14.5%	+30
Criminal	Felony	F	42	▼	-2.3%	-1
	Capias	CA	22	▼	-29.0%	-9
	Civil Violation	CV	8	A	+14.3%	+1
	Show Cause	SC	6	▼	-76.0%	-19
	Restricted Operators License	RL	1	A	-	+1
	Total		316	A	1.0%	+3
Traffic	Infraction	I	3,396	▼	-1.8%	-63
Hailic	Misdemeanor	M	493	A	+8.4%	+38
	Capias	CA	6	\leftrightarrow		-
	Show Cause	SC	4	▼	-20.0%	-1
	Restricted Operators License	RL	2	▼	-33.3%	-1
	Civil Violation	CV	0	▼	-100.0%	-1
	Total		3,901	▼	-0.7%	-28
Civil	Warrant in Debt	WD	186	A	+44.2%	+57
	Garnishment	GA	86	A	+7.5%	+6
	Other	OT	29	▼	+3.6%	+1
	Admin License	AL	17	A	+88.9%	+8
	Preliminary Protective Order	PP	15	A	+36.4%	+4
	Unlawful Detainer	UD	14	▼	-36.4%	-8
	Protective Order	PO	11	▼	-8.3%	-1
	Detinue	DT	6	A	+500.0%	+5
	Abstract	AJ	2	\leftrightarrow		-
	Impoundment	IM	2	▼	-66.7%	-4
	Counter Claim	CC	1	A	-	+1
	Interrogatory	IN	0	▼	-100.0%	-1
	Petition-Restore Arms	PR	0	▼	-100.0%	-2
	Total		369	A	21.8%	+66
Civil	Temporary Detention Order	TD	5	▼	-54.5%	-6
Commitments	Emergency Custody Order	EC	0		-100.0%	-1
	Total		5	▼	-58.3%	-7
	GRAND TOTAL		4,591	A	0.7%	+34
			-			

Dispositions by Major Case Category**


Category	Summary	Change	% Change	Absolute Change
Felony	42	▼	-2.3%	-1
Garnishment	86	▼	+6.2%	+5
General Civil	195	A	+43.4%	+59
Infraction/Civil Violation	3,404	▼	-1.8%	-63
Landlord /Tenant	14	▼	-36.4%	-8
Misdemeanor	733	A	+10.2%	+68
Other	91	A	-24.2%	-29
Protective Orders	26	A	+13.0%	+3
GRAND TOTAL	4,591	A	0.7%	+34

^{*} Compared to same time period as previous year

^{**} Case Type Categories are defined in the 2017 Virginia Judicial Workload Assessment

January 2024 thru December 2024 Dispositions (Compared to January 2023 thru December 2023)

King William
District: 9 FIPS: 101



Dispositions by Division & Code

Division	Case Type Description	Code	Summary	Change	% Change	Absolute Change
Criminal	Misdemeanor	M	304	A	+10.1%	+28
Criminai	Felony	F	80	A	+11.1%	+8
	Capias	CA	25	▼	-24.2%	-8
	Show Cause	SC	14	▼	-46.2%	-12
	Civil Violation	CV	9	▼	-43.8%	-7
	Restricted Operators License	RL	3	A	+200.0%	+2
	Total		435	A	2.6%	+11
Traffic	Infraction	I	3,456	A	+8.0%	+257
Hallic	Misdemeanor	M	483	▼	-1.8%	-9
	Capias	CA	9	▼	-43.8%	-7
	Civil Violation	CV	6	\leftrightarrow		-
	Show Cause	SC	5	▼	-28.6%	-2
	Felony	F	3	A	+50.0%	+1
	Restricted Operators License	RL	0	▼	-100.0%	-1
	Total		3,962	A	6.4%	+239
Civil	Warrant in Debt	WD	474	A	+55.4%	+169
CIVII	Garnishment	GA	225	A	+19.7%	+37
	Other	OT	68	A	+25.9%	+14
	Unlawful Detainer	UD	67	▼	-33.7%	-34
	Preliminary Protective Order	PP	25	A	+4.2%	+1
	Protective Order	PO	17	\leftrightarrow		-
	Admin License	AL	13	▼	-31.6%	-6
	Impoundment	IM	5	▼	-54.5%	-6
	Abstract	AJ	3	\leftrightarrow		-
	Counter Claim	CC	3		+200.0%	+2
	Detinue	DT	3	▼	-25.0%	-1
	Interrogatory	IN	2	▼	-33.3%	-1
	Motion for Judgment	MJ	1	A	-	+1
	Petition-Restore Arms	PR	1	A	-	+1
	Show Cause	SC	1	A	-	+1
	Bond Forfeiture	BF	0		-100.0%	-1
	Total		908	A	24.2%	+177
Civil	Temporary Detention Order	TD	8	A	+14.3%	+1
Commitments	Emergency Custody Order	EC	4		-50.0%	-4
Commitments	Total		12	▼	-20.0%	-3
	GRAND TOTAL		5,317	A	8.7%	+424

Category	Summary	Change	% Change	Absolute Change
Felony	83	A	+12.2%	+9
Garnishment	227	▼	+18.8%	+36
General Civil	486	A	+52.8%	+168
Infraction/Civil Violation	3,471	▼	+7.8%	+250
Landlord /Tenant	67	▼	-33.7%	-34
Misdemeanor	790	A	+2.6%	+20
Other	151	A	-14.7%	-26

 $[\]ensuremath{^{*}}$ Compared to same time period as previous year

 $^{^{\}star\star}$ Case Type Categories are defined in the 2017 Virginia Judicial Workload Assessment

The data reported reflect the case management system. The case types reported may not necessitate judicial involvement.

January 2024 thru December 2024 Dispositions (Compared to January 2023 thru December 2023)


King William District: 9 FIPS: 101

Protective Orders 42 +2.4% 5,317 **GRAND TOTAL** 8.7%

Mathews

January 2024 thru December 2024 Dispositions (Compared to January 2023 thru December 2023)

District: 9 FIPS: 115



Dispositions by Division & Code

Division	Case Type Description	Code	Summary	Change	% Change	Absolute Change
Criminal	Misdemeanor	M	169	▼	-4.0%	-7
Criminai	Felony	F	34	▼	-2.9%	-1
	Capias	CA	12	A	+71.4%	+5
	Show Cause	SC	10	A	+11.1%	+1
	Civil Violation	CV	9	\leftrightarrow		-
	Total		234	▼	-0.8%	-2
Traffic	Infraction	I	1,087	▼	-1.4%	-15
Hailic	Misdemeanor	M	228	▼	-3.0%	-7
	Show Cause	SC	3	▼	-40.0%	-2
	Capias	CA	2	▼	-66.7%	-4
	Civil Violation	CV	0	▼	-100.0%	-1
	Felony	F	0	▼	-100.0%	-3
	Restricted Operators License	RL	0	▼	-100.0%	-2
	Total		1,320	▼	-2.5%	-34
Civil	Warrant in Debt	WD	155	A	+55.0%	+55
CIVII	Garnishment	GA	66	A	+10.0%	+6
	Unlawful Detainer	UD	31	▼	-20.5%	3-
	Other	ОТ	28	A	+100.0%	+14
	Admin License	AL	24	A	+140.0%	+14
	Preliminary Protective Order	PP	14	A	+180.0%	+9
	Protective Order	PO	9	A	+125.0%	+5
	Detinue	DT	6	A	+100.0%	+3
	Abstract	AJ	3	\Leftrightarrow		-
	Impoundment	IM	3	▼	-25.0%	-1
	Interrogatory	IN	2	▼	-66.7%	-4
	Motion for Judgment	MJ	2	A	-	+2
	Counter Claim	CC	0	▼	-100.0%	-1
	Show Cause	SC	0	▼	-100.0%	-4
	Tenants Assertion	TA	0	▼	-100.0%	-1
	Total		343	A	35.0%	+89
Civil	Temporary Detention Order	TD	8	▼	-11.1%	-1
ommitment	Emergency Custody Order	EC	4	▼	-50.0%	-4
ominitine it.	Total		12	▼	-29.4%	-5
	GRAND TOTAL		1,909	A	2.6%	+48

Category	Summary	Change	% Change	Absolute Change
Felony	34	▼	-10.5%	-4
Garnishment	68	▼	+3.0%	+2
General Civil	166	A	+58.1%	+61
Infraction/Civil Violation	1,096	▼	-1.4%	-16
Landlord /Tenant	31	▼	-22.5%	-9
Misdemeanor	397	▼	-3.9%	-16
Other	94	▼	+20.5%	+16
Protective Orders	23	A	+155.6%	+14

^{*} Compared to same time period as previous year

^{**} Case Type Categories are defined in the 2017 Virginia Judicial Workload Assessment

The data reported reflect the case management system. The case types reported may not necessitate judicial involvement.

Mathews District: 9 FIPS: 115

January 2024 thru December 2024 Dispositions (Compared to January 2023 thru December 2023)

1,909 **GRAND TOTAL** 2.6% +48


* Compared to same time period as previous year

** Case Type Categories are defined in the 2017 Virginia Judicial Workload Assessment

Middlesex

January 2024 thru December 2024 Dispositions (Compared to January 2023 thru December 2023)

District: 9 FIPS: 119



Dispositions by Division & Code

Division	Case Type Description	Code	Summary	Change	% Change	Absolute Change
Criminal	Misdemeanor	M	327	A	+64.3%	+128
Criminai	Felony	F	49	A	+44.1%	+15
	Civil Violation	CV	20	A	+81.8%	+ 9
	Capias	CA	15	▼	-28.6%	-(
	Show Cause	SC	10	▼	-60.0%	-1!
	Total		421	A	45.2%	+13
Traffic	Infraction	I	1,090	A	+16.0%	+150
Hairie	Misdemeanor	M	227	A	+11.3%	+2
	Felony	F	3	▼	-25.0%	-
	Show Cause	SC	3	▼	-25.0%	-
	Capias	CA	1	▼	-50.0%	-
	Civil Violation	CV	1	A	-	+
	Restricted Operators License	RL	0	▼	-100.0%	-
	Total		1,325	A	14.7%	+17
Civil	Warrant in Debt	WD	191	A	+32.6%	+4
Civii	Garnishment	GA	76	A	+52.0%	+2
	Other	OT	37	▼	-9.8%	
	Unlawful Detainer	UD	26	▼	-45.8%	-2
	Admin License	AL	19	A	+5.6%	+
	Preliminary Protective Order	PP	17	▼	-19.0%	
	Protective Order	PO	10	▼	-9.1%	-
	Detinue	DT	7	A	+16.7%	+
	Impoundment	IM	6	\leftrightarrow		
	Abstract	AJ	3	A	+50.0%	+
	Bond Forfeiture	BF	2	A	-	+
	Interrogatory	IN	2	A	+100.0%	+
	Motion for Judgment	MJ	2	A	-	+
	Petition-Restore Arms	PR	2	A	-	+
	Show Cause	SC	1	▼	-50.0%	-
	Tenants Assertion	TA	1		-	+ '
	Total		402		14.9%	+52
Civil	Temporary Detention Order	TD	16	▼	-23.8%	-!
Commitments	Emergency Custody Order	EC	8		+60.0%	+3
	Total		24	▼	-7.7%	-2
	GRAND TOTAL		2,172	A	19.3%	+351

Category	Summary	Change	% Change	Absolute Change
Felony	52	A	+36.8%	+14
Garnishment	78	A	+52.9%	+27
General Civil	206	A	+33.8%	+52
Infraction/Civil Violation	1,111	A	+16.8%	+160
Landlord /Tenant	27	A	-43.8%	-21
Misdemeanor	554	▼	+37.1%	+150
Other	117	_	-18.2%	-26
Protective Orders	27	▼	-15.6%	-5

 $[\]ensuremath{^{*}}$ Compared to same time period as previous year

^{**} Case Type Categories are defined in the 2017 Virginia Judicial Workload Assessment

The data reported reflect the case management system. The case types reported may not necessitate judicial involvement.

January 2024 thru December 2024 Dispositions (Compared to January 2023 thru December 2023)

Middlesex

District: 9 FIPS: 119

GRAND TOTAL 2,172 ▲ 19.3% +351

* Compared to same time period as previous year

** Case Type Categories are defined in the 2017 Virginia Judicial Workload Assessment

New Kent

January 2024 thru December 2024 Dispositions (Compared to January 2023 thru December 2023)

District: 9 FIPS: 127



Dispositions by Division & Code

Division	Case Type Description	Code	Summary	Change	% Change	Absolute Change
Criminal	Misdemeanor	M	716	A	+20.3%	+121
Criminal	Felony	F	337	A	+18.7%	+53
	Capias	CA	125	A	+52.4%	+43
	Show Cause	SC	52	A	+92.6%	+25
	Civil Violation	CV	50	A	+51.5%	+17
	Total		1,280	A	25.4%	+259
Traffic	Infraction	I	5,349	▼	-23.9%	-1,677
Hairic	Misdemeanor	M	2,874	▼	-3.4%	-102
	Capias	CA	143	▼	-10.6%	-17
	Show Cause	SC	80	A	+5.3%	+4
	Civil Violation	CV	23	A	+1,050.0%	+21
	Felony	F	18	▼	-37.9%	-11
	Total		8,487	▼	-17.4%	-1,782
Civil	Warrant in Debt	WD	649	A	+52.0%	+222
Civii	Garnishment	GA	288	A	+32.7%	+71
	Admin License	AL	94	A	+22.1%	+17
	Other	OT	53	A	+6.0%	+3
	Unlawful Detainer	UD	34	▼	-12.8%	-5
	Preliminary Protective Order	PP	33	A	+73.7%	+14
	Bond Forfeiture	BF	20	A	+300.0%	+15
	Impoundment	IM	18	▼	-35.7%	-10
	Abstract	AJ	12	A	+71.4%	+5
	Protective Order	PO	12	\leftrightarrow		-
	Interrogatory	IN	10	A	+100.0%	+5
	Detinue	DT	6	A	+500.0%	+5
	Show Cause	SC	6	▼	-14.3%	-1
	Motion for Judgment	MJ	5	\Leftrightarrow		-
	Counter Claim	CC	0	▼	-100.0%	-3
	Tenants Assertion	TA	0	▼	-100.0%	-2
	Total		1,240	A	37.2%	+336
Civil	Emergency Custody Order	EC	8	A	+14.3%	+1
Commitments	Temporary Detention Order	TD	5	▼	-16.7%	-1
commitments	Mental Commitment	MC	0	▼	-100.0%	-1
	Petition	PT	0	▼	-100.0%	-2
	Total		13	▼	-18.8%	-3
	GRAND TOTAL		11,020	▼	-9.7%	-1,190

Category	Summary	Change	% Change	Absolute Change
Felony	355	▼	+13.4%	+42
Garnishment	298	A	+34.2%	+76
General Civil	675	A	+48.4%	+220
Infraction/Civil Violation	5,422	A	-23.2%	-1,639
Involuntary Civil Commitments	0	▼	-100.0%	-2
Landlord /Tenant	34	▼	-17.1%	-7
Misdemeanor	3,590	A	+0.5%	+19

 $[\]ensuremath{^{*}}$ Compared to same time period as previous year

^{**} Case Type Categories are defined in the 2017 Virginia Judicial Workload Assessment

The data reported reflect the case management system. The case types reported may not necessitate judicial involvement.

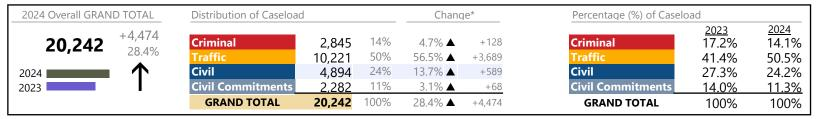
CDCC -	CCMC	CASELOAD	CTATICTICS	OF THE GENERAL	. DISTRICT COURTS
CF 33 -	CIVIS	CAJLLUAD	DIVITOIT	OI THE GENERAL	. DISTRICT COOKIS

January 2024 thru December 2024 Dispositions (Compared to January 2023 thru December 2023)

New KentDistrict: 9 FIPS: 127

Williamsburg
District: 9 FIPS: 830

January 2024 thru December 2024 Dispositions (Compared to January 2023 thru December 2023)



Dispositions by Division & Code

Division	Case Type Description	Code	Summary	Change	% Change	Absolute Change
Criminal	Misdemeanor	M	1,613	A	+1.1%	+17
Criminal	Felony	F	596	A	+20.4%	+101
	Capias	CA	366	A	+9.9%	+33
	Show Cause	SC	179	▼	-6.3%	-12
	Civil Violation	CV	59	▼	-6.3%	-4
	Motion	MO	32	▼	-17.9%	-7
	Total		2,845	A	4.7%	+128
Traffic	Infraction	I	7,836	A	+63.2%	+3,034
Harric	Misdemeanor	M	2,147	A	+41.3%	+627
	Capias	CA	81	A	+14.1%	+10
	Show Cause	SC	69	▼	-21.6%	-19
	Civil Violation	CV	46	A	+187.5%	+30
	Felony	F	37	A	+12.1%	+4
	Other	0	2	A	-	+2
	Restricted Operators License	RL	2	\Leftrightarrow		-
	Motion	MO	1	A	-	+1
	Total		10,221		56.5%	+3,689
Civil	Warrant in Debt	WD	2,050	A	+53.9%	+718
G.V	Garnishment	GA	1,056	A	+12.1%	+114
	Unlawful Detainer	UD	992	▼	-16.0%	-189
	Other	OT	188	A	-21.7%	-52
	Preliminary Protective Order	PP	118	▼	-7.1%	-9
	Protective Order	PO	107	▼	-2.7%	-3
	Admin License	AL	105	▼	-13.2%	-16
	Interrogatory	IN	74	A	+42.3%	+22
	Show Cause	SC	46	A	+58.6%	+17
	Impoundment	IM	42	A	+121.1%	+23
	Motion for Judgment	MJ	26	▼	-55.2%	-32
	Bond Forfeiture	BF	22	A	+2,100.0%	+21
	Detinue	DT	19	A	+90.0%	+9
	Abstract	AJ	17	▼	-64.6%	-31
	Tenants Assertion	TA	17	▼	-19.0%	-4
	Counter Claim	CC	7	\leftrightarrow		-
	Capias	CA	4	A	-	+4
	Petition-Restore Arms	PR	3	A	+200.0%	+2
	Overweight	OC	1	▼	-83.3%	-5
	Total		4,894	A	13.7%	+589
Civil	Mental Commitment	MC	1,426	A	+3.3%	+46
Commitments	Other	OT	598	A	+3.1%	+18
	Temporary Detention Order	TD	187	▼	-7.4%	-15
	Emergency Custody Order	EC	71	A	+36.5%	+19
	Total		2,282	A	3.1%	+68
	GRAND TOTAL		20,242	A	28.4%	+4,474

^{*} Compared to same time period as previous year

^{**} Case Type Categories are defined in the 2017 Virginia Judicial Workload Assessment

January 2024 thru December 2024 Dispositions (Compared to January 2023 thru December 2023)

Williamsburg
District: 9 FIPS: 830


Dispositions by Major Case Category**				
Category	Summary	Change	% Change	Absolute Change
Felony	633	A	+19.9%	+105
Garnishment	1,130	A	+13.7%	+136
General Civil	2,129	A	+50.7%	+716
Infraction/Civil Violation	7,944	A	+62.6%	+3,057
Involuntary Civil Commitments	598	A	+3.1%	+18
Landlord /Tenant	1,009	▼	-16.1%	-193
Misdemeanor	3,762	A	+20.7%	+644
Other	2,812	A	+0.1%	+3
Protective Orders	225	▼	-5.1%	-12
GRAND TOTAL	20,242	A .	28.4%	+4,474

^{*} Compared to same time period as previous year

York

January 2024 thru December 2024 Dispositions (Compared to January 2023 thru December 2023)

District: 9 FIPS: 199



Dispositions by Division & Code

Division	Case Type Description	Code	Summary	Change	% Change	Absolute Change
Criminal	Misdemeanor	M	1,447	A	+0.8%	+11
Criminai	Felony	F	634	A	+17.0%	+92
·	Capias	CA	238	A	+12.3%	+26
	Show Cause	SC	111	A	+3.7%	+4
	Civil Violation	CV	61	A	+56.4%	+22
	Total		2,491	A	6.6%	+155
Traffic	Infraction	I	11,696	A	+21.7%	+2,086
Trairie	Misdemeanor	M	3,213	A	+21.1%	+559
	Capias	CA	53	▼	-5.4%	-3
	Felony	F	30	A	+3.4%	+1
	Show Cause	SC	13	▼	-43.5%	-10
	Restricted Operators License	RL	1	▼	-66.7%	-2
,	Civil Violation	CV	0	▼	-100.0%	-1
	Total		15,006	A	21.3%	+2,630
Civil	Warrant in Debt	WD	1,784	A	+37.1%	+483
Civii	Garnishment	GA	972	▼	-6.7%	-70
	Unlawful Detainer	UD	628	▼	-17.0%	-129
	Other	OT	216	A	+35.0%	+56
	Admin License	AL	118	A	+66.2%	+47
	Impoundment	IM	100	A	+112.8%	+53
	Preliminary Protective Order	PP	84	A	+12.0%	+9
	Protective Order	PO	63	▼	-23.2%	-19
	Abstract	AJ	60	A	+53.8%	+21
	Motion for Judgment	MJ	35	▼	-25.5%	-12
	Interrogatory	IN	28	A	+16.7%	+4
	Zoning Violation	ZO	23	▼	-34.3%	-12
	Show Cause	SC	14	A	+7.7%	+1
	Detinue	DT	11	A	+266.7%	+8
	Tenants Assertion	TA	8	A	+14.3%	+1
	Counter Claim	CC	3	\Leftrightarrow		-
	Petition-Restore Arms	PR	2	\leftrightarrow		-
	Capias	CA	1	▼	-50.0%	-1
	Overweight	OC	1	▼	-66.7%	-2
	Restricted Operators License	RL	0	▼	-100.0%	-1
,	Third Party Claim	TH	0		-100.0%	-1
	Total		4,151	A	11.7%	+436
Civil	Temporary Detention Order	TD	83	A	+59.6%	+31
Commitments	Emergency Custody Order	EC	38	A	+65.2%	+15
	Medical Emergency Temporary Detention Order	MT	4	▼	-50.0%	-4
	Total		125	A	50.6%	+42
	GRAND TOTAL		21,773	A	17.6%	+3,263

Category	Summary	Change	% Change	Absolute Change
Felony	664	A	+16.3%	+93
Garnishment	1,000	A	-6.2%	-66
General Civil	1,856	A	+36.0%	+491

^{*} Compared to same time period as previous year

^{**} Case Type Categories are defined in the 2017 Virginia Judicial Workload Assessment

The data reported reflect the case management system. The case types reported may not necessitate judicial involvement.

CDCC	CCNACA	c λ c c c d d d d	CTATICTICC	AE THE CENIEDAI	. DISTRICT COURTS
CP33 -	GCIVIS 1	LASELUAD	21411211C2	OF THE GENERAL	. DISTRICT COURTS

January 2024 thru December 2024 Dispositions (Compared to January 2023 thru December 2023)

District: 9	FIPS: 199
21.8%	+2 105

York

Infraction/Civil Violation	11,758	▼	+21.8%	+2,105
Landlord /Tenant	636	▼	-16.8%	-128
Misdemeanor	4,684	▼	+13.4%	+555
Other	1,028	A	+27.7%	+223
Protective Orders	147	▼	-6.4%	-10
GRAND TOTAL	21,773	A	17.6%	+3,263

AppomattoxDistrict: 10 FIPS: 011

January 2024 thru December 2024 Dispositions (Compared to January 2023 thru December 2023)

2024 Overall GRAND TOTAL Distribution of Caseload Change* Percentage (%) of Caseload 2023 16.0% 2024 +536 10% 9.9% Criminal -215 Criminal 486 -30.7% **T** 4,910 12.3% 67% 67.3% 3,304 16.8% ▲ +476 64.7% Civil Civil 1,094 22% 33.3% ▲ +273 18.8% 22.3% 2024 I **Civil Commitments** 1% 2023 8.3% +2 **Civil Commitments** 0.5% 0.5% 26 **GRAND TOTAL** 4,910 100% 12.3% +536 **GRAND TOTAL** 100% 100%

Dispositions by Division & Code

Division Criminal	Case Type Description Misdemeanor Felony Capias	Code M F	Summary 259	C hange ▼	% Change -40.7%	Absolute Change
Criminal	Felony Capias			▼	40.70/	
Criminal	Capias	F		•	-40.7%	-178
			112	▼	-4.3%	-5
		CA	58	A	+3.6%	+2
	Show Cause	SC	34	▼	-37.0%	-20
	Civil Violation	CV	23	▼	-37.8%	-14
	Total		486	▼	-30.7%	-215
Traffic	Infraction	I	2,834	A	+22.4%	+519
Haine	Misdemeanor	M	435	▼	-6.3%	-29
	Show Cause	SC	14	▼	-26.3%	-5
	Capias	CA	11	▼	-26.7%	-4
	Felony	F	10	▼	-33.3%	-5
	Total		3,304	A	16.8%	+476
Civil	Warrant in Debt	WD	544	A	+75.5%	+234
CIVII	Garnishment	GA	248	▼	-1.6%	-4
	Detinue	DT	72	A	+63.6%	+28
	Unlawful Detainer	UD	48	▼	-26.2%	-17
	Other	OT	45	A	+4.7%	+2
	Preliminary Protective Order	PP	38	A	+35.7%	+10
	Protective Order	PO	36	A	+38.5%	+10
	Show Cause	SC	19	A	+137.5%	+11
	Admin License	AL	18	▼	-37.9%	-11
	Impoundment	IM	6	\leftrightarrow		-
	Bond Forfeiture	BF	5	A	+66.7%	+2
	Abstract	AJ	4	▼	-33.3%	-2
	Interrogatory	IN	4	A	-	+4
	Zoning Violation	ZO	4	A	-	+4
	Capias	CA	1	A	-	+1
	Motion for Judgment	MJ	1	A	-	+1
	Restricted Operators License	RL	1	A	-	+1
	Petition-Restore Arms	PR	0	▼	-100.0%	-1
	Total		1,094	A	33.3%	+273
Civil	Emergency Custody Order	EC	16	A	+60.0%	+6
Commitments	Tamananan Datantian Ondan	TD	9	▼	-25.0%	-3
com munents	Mental Commitment	MC	1	▼	-50.0%	-1
	Total		26	A	8.3%	+2
	GRAND TOTAL		4,910	A	12.3%	+536

Category	Summary	Change	% Change	Absolute Change
Felony	122	▼	-7.6%	-10
Garnishment	252	A		0
General Civil	621	A	+74.4%	+265
Infraction/Civil Violation	2,857	▼	+21.5%	+505
Landlord /Tenant	48	▼	-26.2%	-17
Misdemeanor	699	A	-22.4%	-202
Other	237	_	-9.5%	-25

 $[\]ensuremath{^{*}}$ Compared to same time period as previous year

^{**} Case Type Categories are defined in the 2017 Virginia Judicial Workload Assessment

The data reported reflect the case management system. The case types reported may not necessitate judicial involvement.

January 2024 thru December 2024 Dispositions (Compared to January 2023 thru December 2023)

AppomattoxDistrict: 10 FIPS: 011

 Protective Orders
 74
 ▲
 +37.0%
 +20

 GRAND TOTAL
 4,910
 ▲
 12.3%
 +536

Buckingham District: 10 FIPS: 029

January 2024 thru December 2024 Dispositions (Compared to January 2023 thru December 2023)

2024 Overall GRAND	O TOTAL	Distribution of Caseload		Change* Percentage (%) of Caseload		oad			
	+692							2023	2024
4,126		Criminal	606	15%	10.8% ▲	+59	Criminal	15.9%	14.7%
.,	20.2%	Traffic	2,715	66%	20.3% ▲	+458	Traffic	65.7%	65.8%
2024	1	Civil	775	19%	30.0% ▲	+179	Civil	17.4%	18.8%
2023		Civil Commitments	30	1%	-11.8% ▼	-4	Civil Commitments	1.0%	0.7%
		GRAND TOTAL	4,126	100%	20.2% ▲	+692	GRAND TOTAL	100%	100%

Dispositions by Division & Code

Division	Case Type Description	Code	Summary	Change	% Change	Absolute Change
	Misdemeanor	M	354	A	+9.3%	+30
Criminal	Felony	F	151		+4.1%	+50
	Show Cause	SC	53		+23.3%	+10
	Capias	CA	35	_	+45.8%	+11
	Civil Violation	CV	13	A	+18.2%	+2
	Total	CV	606		10.8%	+59
Traffic	Infraction	I	2,151	A	+15.9%	+295
Irailic	Misdemeanor	M	547	A	+39.9%	+156
	Show Cause	SC	8	\Leftrightarrow		_
	Civil Violation	CV	4	A	-	+4
	Capias	CA	3	A	+200.0%	+2
	Felony	F	2	A	+100.0%	+1
	Total	-	2,715	A	20.3%	+458
Civil	Warrant in Debt	WD	373	A	+75.9%	+161
CIVII	Garnishment	GA	148	A	+6.5%	+9
	Other	OT	66	A	+15.8%	+9
	Impoundment	IM	47	A	+56.7%	+17
	Unlawful Detainer	UD	37	▼	-43.1%	-28
	Preliminary Protective Order	PP	31	▼	-6.1%	-2
	Admin License	AL	29	A	+20.8%	+5
	Protective Order	PO	24	A	+41.2%	+7
	Detinue	DT	11	A	+37.5%	+3
	Show Cause	SC	3	▼	-40.0%	-2
	Interrogatory	IN	2	A	+100.0%	+1
	Motion for Judgment	MJ	2	▼	-33.3%	-1
	Bond Forfeiture	BF	1	A	_	+1
	Petition-Restore Arms	PR	1	A	-	+1
	Overweight	OC	0	▼	-100.0%	-1
	Restricted Operators License	RL	0	▼	-100.0%	-1
	Total		775	A	30.0%	+179
Civil	Temporary Detention Order	TD	25	\leftrightarrow		-
Commitments	Emergency Custody Order	EC	4	▼	-42.9%	-3
Commitments	Mental Commitment	MC	1	A	-	+1
	Other	OT	0	▼	-100.0%	-1
	Petition	PT	0	▼	-100.0%	-1
	Total		30	▼	-11.8%	-4
	GRAND TOTAL		4,126	A	20.2%	+692

Felony 153 ▲ +4.8% +7 Garnishment 150 ▲ +7.1% +10 General Civil 390 ▲ +72.6% +164 Infraction/Civil Violation 2,168 ▲ +16.1% +300 Involuntary Civil Commitments 0 ▼ -100.0% -2					
Garnishment 150 ▲ +7.1% +10 General Civil 390 ▲ +72.6% +164 Infraction/Civil Violation 2,168 ▲ +16.1% +300 Involuntary Civil Commitments 0 ▼ -100.0% -2	Category	Summary	Change	% Change	Absolute Change
General Civil 390 ▲ +72.6% +164 Infraction/Civil Violation 2,168 ▲ +16.1% +300 Involuntary Civil Commitments 0 ▼ -100.0% -2	Felony	153	A	+4.8%	+7
Infraction/Civil Violation2,168 \blacktriangle +16.1%+300Involuntary Civil Commitments0 \blacktriangledown -100.0%-2	Garnishment	150	A	+7.1%	+10
Involuntary Civil Commitments 0 ▼ -100.0% -2	General Civil	390	A	+72.6%	+164
·	Infraction/Civil Violation	2,168	A	+16.1%	+300
Landlord /Tenant 37 ▼ -43.1% -28	Involuntary Civil Commitments	0	▼	-100.0%	-2
	Landlord /Tenant	37	▼	-43.1%	-28

^{*} Compared to same time period as previous year

^{**} Case Type Categories are defined in the 2017 Virginia Judicial Workload Assessment

The data reported reflect the case management system. The case types reported may not necessitate judicial involvement.

CPSS - GCMS CASELOAD STATISTICS OF THE GENERAL DISTRICT	CT COURTS
---	-----------

January 2024 thru December 2024 Dispositions (Compared to January 2023 thru December 2023)

BuckinghamDistrict: 10 FIPS: 029

GRAND TOTAL	4,126	A	20.2%	+692
Protective Orders	55	A	+10.0%	+5
Other	272	A	+23.1%	+51
Misdemeanor	901	▼	+25.8%	+185

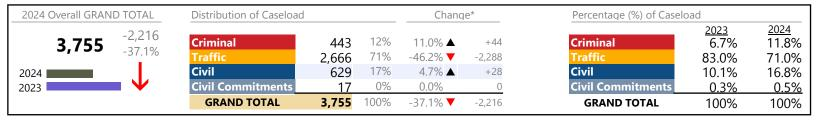
^{*} Compared to same time period as previous year

^{**} Case Type Categories are defined in the 2017 Virginia Judicial Workload Assessment

Charlotte

January 2024 thru December 2024 Dispositions (Compared to January 2023 thru December 2023)

District: 10 FIPS: 037



Dispositions by Division & Code

Division	Case Type Description	Code	Summary	Change	% Change	Absolute Change
Criminal	Misdemeanor	M	249	A	+14.2%	+31
Criminai	Felony	F	124	A	+22.8%	+23
	Show Cause	SC	42	A	+31.3%	+10
	Capias	CA	25	▼	-45.7%	-21
	Civil Violation	CV	3	A	+50.0%	+1
	Total		443	A	11.0%	+44
Traffic	Infraction	I	2,172	▼	-49.3%	-2,114
Hailic	Misdemeanor	M	460	▼	-21.4%	-125
	Show Cause	SC	16	▼	-44.8%	-13
	Capias	CA	10	▼	-78.3%	-36
	Felony	F	8	\leftrightarrow		-
	Total		2,666	▼	-46.2%	-2,288
Civil	Warrant in Debt	WD	359	A	+21.7%	+64
CIVII	Garnishment	GA	138	A	+16.9%	+20
	Other	ОТ	43	▼	-18.9%	-10
	Unlawful Detainer	UD	23	▼	-55.8%	-29
	Bond Forfeiture	BF	13	A	+85.7%	+6
	Impoundment	IM	13	▼	-13.3%	-2
	Preliminary Protective Order	PP	10	▼	-47.4%	-9
	Protective Order	PO	10	▼	-50.0%	-10
	Admin License	AL	9	▼	-25.0%	-3
	Detinue	DT	5	A	+400.0%	+4
	Abstract	AJ	2	A	+100.0%	+1
	Overweight	OC	2	A	-	+2
	Petition-Restore Arms	PR	1	A	-	+1
	Tenants Assertion	TA	1	A	-	+1
	Interrogatory	IN	0	▼	-100.0%	-3
	Show Cause	SC	0	▼	-100.0%	-5
	Total		629	A	4.7%	+28
Civil	Temporary Detention Order	TD	14	▼	-6.7%	-1
Commitments	Emergency Custody Order	EC	3	A	+50.0%	+1
Commitments	Total		17		0.0%	0
	GRAND TOTAL		3,755	▼	-37.1%	-2,216

Category	Summary	Change	% Change	Absolute Change
Felony	132	A	+21.1%	+23
Garnishment	138	▼	+14.0%	+17
General Civil	366	A	+22.0%	+66
Infraction/Civil Violation	2,177	A	-49.2%	-2,111
Landlord /Tenant	24	_	-53.8%	-28
Misdemeanor	709	▼	-11.7%	-94
Other	189	▼	-27.0%	-70
Protective Orders	20	▼	-48.7%	-19
GRAND TOTAL	3,755	▼	-37.1%	-2,216

 $[\]ensuremath{^{*}}$ Compared to same time period as previous year

^{**} Case Type Categories are defined in the 2017 Virginia Judicial Workload Assessment

The data reported reflect the case management system. The case types reported may not necessitate judicial involvement.

CharlotteDistrict: 10 FIPS: 037

January 2024 thru December 2024 Dispositions (Compared to January 2023 thru December 2023)

Cumberland

January 2024 thru December 2024 Dispositions (Compared to January 2023 thru December 2023)

District: 10 FIPS: 049



Dispositions by Division & Code

Division	Case Type Description	Code	Summary	Change	% Change	Absolute Change
Criminal	Misdemeanor	M	182	A	+14.5%	+23
Criminai	Felony	F	31	▼	-34.0%	-16
	Show Cause	SC	14	\Leftrightarrow		-
	Capias	CA	13	A	+30.0%	+3
	Civil Violation	CV	2	▼	-81.8%	-9
	Total		242	A	0.4%	+1
Traffic	Infraction	I	2,154	▼	-17.1%	-444
Hailic	Misdemeanor	M	359	▼	-10.0%	-40
	Capias	CA	6	\Leftrightarrow		-
	Show Cause	SC	6	▼	-53.8%	-7
	Felony	F	1	\leftrightarrow		-
	Total		2,526	▼	-16.3%	-491
Civil	Warrant in Debt	WD	260	A	+69.9%	+107
CIVII	Garnishment	GA	104	▼	-23.5%	-32
	Other	OT	44	▼	+46.7%	+14
	Unlawful Detainer	UD	32	▼	-46.7%	-28
	Preliminary Protective Order	PP	27	A	+35.0%	+7
	Protective Order	PO	18	A	+500.0%	+15
	Abstract	AJ	4	A	-	+4
	Admin License	AL	4	▼	-55.6%	-5
	Impoundment	IM	4	▼	-63.6%	-7
	Detinue	DT	3	\Leftrightarrow		-
	Interrogatory	IN	2	\Leftrightarrow		-
	Show Cause	SC	2	\leftrightarrow		-
	Capias	CA	1	A	-	+1
	Overweight	OC	1	\Leftrightarrow		-
	Petition to Require Blood Test	BT	1	A	-	+1
	Restricted Operators License	RL	1	A	-	+1
	Motion for Judgment	MJ	0		-100.0%	-1
	Total		508	A	17.9%	+77
Civil	Temporary Detention Order	TD	10	▼	-37.5%	-6
Commitments	Emergency Custody Order	EC	5	\leftrightarrow		-
	Total		15	▼	-28.6%	-6

Dispositions by Major Case Category**

Category	Summary	Change	% Change	Absolute Change
Felony	32	▼	-33.3%	-16
Garnishment	106	▼	-23.2%	-32
General Civil	263	▼	+65.4%	+104
Infraction/Civil Violation	2,157	▼	-17.4%	-453
Landlord /Tenant	32	▼	-46.7%	-28
Misdemeanor	542	A	-2.9%	-16
Other	114	A		0
Protective Orders	45	A	+95.7%	+22

 $[\]ensuremath{^{*}}$ Compared to same time period as previous year

^{**} Case Type Categories are defined in the 2017 Virginia Judicial Workload Assessment

Cumberland District: 10 FIPS: 049

January 2024 thru December 2024 Dispositions (Compared to January 2023 thru December 2023)

3,291 **GRAND TOTAL**

-11.3%

-419

^{*} Compared to same time period as previous year

GRAND TOTAL

January 2024 thru December 2024 Dispositions (Compared to January 2023 thru December 2023)

10,364

100%

Halifax
District: 10 FIPS: 083

100%

100%

2024 Overall GRAND TOTAL Distribution of Caseload Change* Percentage (%) of Caseload 2023 2024 16% 16.1% Criminal 1,664 4.1% ▲ +66 Criminal 14.6% 10,364 -5.0% 63% 6,549 -11.1% **▼** -820 67.5% 63.2% Civil Civil 2,054 20% 10.4% +193 17.1% 19.8% **Civil Commitments** 1% 0.9% 97 15.5% +13 **Civil Commitments** 0.8% 2023

-5.0% **▼**

-548

GRAND TOTAL

Dispositions by Division & Code

Division	Case Type Description	Code	Summary	Change	% Change	Absolute Change
Criminal	Misdemeanor	M	921	A	+6.1%	+53
Criminal	Felony	F	352	▼	-4.9%	-18
	Capias	CA	175	A	+10.8%	+17
	Show Cause	SC	163	A	+26.4%	+34
	Civil Violation	CV	36	▼	-36.8%	-21
	Restricted Operators License	RL	17	A	+21.4%	+3
	Motion	MO	0	▼	-100.0%	-2
	Total		1,664	A	4.1%	+66
Traffic	Infraction	I	5,065	▼	-15.0%	-896
Hailic	Misdemeanor	M	1,339	A	+6.1%	+77
	Show Cause	SC	65	A	+6.6%	+4
	Capias	CA	64	A	+10.3%	+6
	Restricted Operators License	RL	8	\leftrightarrow		-
	Felony	F	6	▼	-68.4%	-13
	Civil Violation	CV	1	A	-	+1
	Motion	MO	1	A	-	+1
	Total		6,549	▼	-11.1%	-820
Civil	Warrant in Debt	WD	943	A	+32.3%	+230
CIVII	Garnishment	GA	551	A	+5.6%	+29
	Other	OT	147	A	+8.1%	+11
	Unlawful Detainer	UD	105	▼	-29.5%	-44
	Detinue	DT	76	▼	-30.9%	-34
	Admin License	AL	70	▼	-6.7%	-5
	Preliminary Protective Order	PP	64	A	+3.2%	+2
	Protective Order	PO	33	A	+57.1%	+12
	Bond Forfeiture	BF	22	▼	-12.0%	-3
	Impoundment	IM	18	▼	-37.9%	-11
	Interrogatory	IN	8	A	+700.0%	+7
	Show Cause	SC	6	A	+200.0%	+4
	Abstract	AJ	4	▼	-55.6%	-5
	Petition-Restore Arms	PR	4	A	+33.3%	+1
	Motion for Judgment	MJ	2	\leftrightarrow		-
	Capias	CA	1	A	-	+1
	Overweight	OC	0	▼	-100.0%	-1
	Tenants Assertion	TA	0		-100.0%	-1
	Total		2,054		10.4%	+193
Civil	Temporary Detention Order	TD	62	A	+8.8%	+5
Commitments	Emergency Custody Order	EC	34	A	+36.0%	+9
	Mental Commitment	MC	1	\leftrightarrow		-
	Medical Emergency Temporary Detention Order	MT	0		-100.0%	-1
	Total		97	A	15.5%	+13
	GRAND TOTAL			▼	-5.0%	-548

Dispositions by Major Case Category**

Category	Summary	Change	% Change	Absolute Change
Felony	358	▼	-8.0%	-31
Garnishment	559	A	+6.9%	+36

 $[\]ensuremath{^{*}}$ Compared to same time period as previous year

^{**} Case Type Categories are defined in the 2017 Virginia Judicial Workload Assessment

CPSS - GCMS CASELOAD STATISTICS OF THE GENERAL DISTRICT COUR	CPSS -	- GCMS CASELO	AD STATISTICS	OF THE GENERAL	. DISTRICT COURTS
--	--------	---------------	---------------	----------------	-------------------

GRAND TOTAL

January 2024 thru December 2024 Dispositions (Compared to January 2023 thru December 2023) District: 10 FIPS: 083 General Civil 1,037 +24.0% +201 Infraction/Civil Violation 5,102 -15.2% -917 Landlord /Tenant 105 -30.0% -45 Misdemeanor 2,285 +6.2% +133 Other 821 +8.0% +61 **Protective Orders** 97 +16.9% +14

10,364

3/5/2025 1:00:34PM

Halifax

-548

-5.0%

^{*} Compared to same time period as previous year The data reported reflect the case management system. The case types reported may not necessitate judicial involvement.

^{**} Case Type Categories are defined in the 2017 Virginia Judicial Workload Assessment

LunenburgDistrict: 10 FIPS: 111

January 2024 thru December 2024 Dispositions (Compared to January 2023 thru December 2023)

2024 Overall GRAND	TOTAL	Distribution of Caseload			Chang	e*	Percentage (%) of Caselo	oad	
2,204 2024 2023	+125 6.0%	Criminal Traffic Civil Civil Commitments	347 1,323 508 26	16% 60% 23%	12.3% ▲ 2.5% ▲ 10.4% ▲ 36.8% ▲	+38 +32 +48 +7	Criminal Traffic Civil Civil Commitments	2023 14.9% 62.1% 22.1% 0.9%	2024 15.7% 60.0% 23.0% 1.2%
2023	-	GRAND TOTAL	2,204	100%	6.0% ▲	+125	GRAND TOTAL	100%	100%

Dispositions by Division & Code

Division	Case Type Description	Code	Summary	Change	% Change	Absolute Change
Criminal	Misdemeanor	M	201	A	+29.7%	+46
Criminal	Felony	F	79	A	+31.7%	+19
	Show Cause	SC	36	▼	-14.3%	-6
	Capias	CA	19	▼	-48.6%	-18
	Civil Violation	CV	12	▼	-20.0%	-3
	Total		347	A	12.3%	+38
Traffic	Infraction	I	1,055	A	+14.9%	+137
Hailic	Misdemeanor	M	257	▼	-16.6%	-51
	Show Cause	SC	6	▼	-77.8%	-21
	Capias	CA	3	▼	-91.4%	-32
	Civil Violation	CV	1	A	-	+1
	Felony	F	1_	▼	-66.7%	-2
	Total		1,323	A	2.5%	+32
Civil	Warrant in Debt	WD	266	A	+81.0%	+119
CIVII	Garnishment	GA	105	▼	-3.7%	-4
	Unlawful Detainer	UD	50	▼	-23.1%	-15
	Other	OT	35	A	-37.5%	-21
	Preliminary Protective Order	PP	22	▼	-33.3%	-11
	Protective Order	PO	21	▼	-43.2%	-16
	Abstract	AJ	2	\leftrightarrow		-
	Detinue	DT	2	▼	-50.0%	-2
	Interrogatory	IN	2	A	_	+2
	Admin License	AL	1	<u> </u>	-50.0%	-1
	Motion for Judgment	MJ	1	▼	-66.7%	-2
	Show Cause	SC	1		100.00/	-
	Petition-Restore Arms	PR	0	•	-100.0%	-1
	Total		508		10.4%	+48
Civil	Temporary Detention Order	TD	14	A	+27.3%	+3
Commitments	Emergency Custody Order	EC	11	A	+37.5%	+3
	Medical Emergency Temporary Detention Order	MT	1_		_	+1
	Total		26	A	36.8%	+7
	GRAND TOTAL		2,204	A	6.0%	+125

Category	Summary	Change	% Change	Absolute Change
Felony	80	▼	+27.0%	+17
Garnishment	107	A	-1.8%	-2
General Civil	270	A	+74.2%	+115
Infraction/Civil Violation	1,068	A	+14.5%	+135
Landlord /Tenant	50	▼	-23.1%	-15
Misdemeanor	458	A	-1.1%	-5
Other	128	_	-42.1%	-93
Protective Orders	43	▼	-38.6%	-27
GRAND TOTAL	2,204	A	6.0%	+125

^{*} Compared to same time period as previous year

 $^{^{\}star\star}$ Case Type Categories are defined in the 2017 Virginia Judicial Workload Assessment

The data reported reflect the case management system. The case types reported may not necessitate judicial involvement.

Mecklenburg

January 2024 thru December 2024 Dispositions (Compared to January 2023 thru December 2023)

District: 10 FIPS: 117

2024 Overall GRAN	ND TOTAL	Distribution of Caseload	d		Chanc	je*	Percentage (%) of Caselo	oad	
17,079	+2,602	Criminal Traffic	1,695	10% 74%	14.9% ▲ 17.7% ▲	+220 +1.894	Criminal Traffic	2023 10.2%	2024 9.9%
2024	- 1	Civil	12,584 2,697	16%	21.6% ▲	+479	Civil	73.8% 15.3%	73.7% 15.8%
2023	•	Civil Commitments GRAND TOTAL	103 17,079	1%	9.6% ▲ 18.0% ▲	+9	Civil Commitments GRAND TOTAL	<u>0.6%</u> 100%	<u>0.6%</u> 100%

Dispositions by Division & Code

Division	Case Type Description	Code	Summary	Change	% Change	Absolute Change
Criminal	Misdemeanor	M	1,013	A	+24.9%	+202
Criminai	Felony	F	308	▼	-7.5%	-25
	Show Cause	SC	191	A	+15.8%	+26
	Capias	CA	144	A	+9.1%	+12
	Civil Violation	CV	39	A	+14.7%	+5
	Total		1,695	A	14.9%	+220
Traffic	Infraction	I	9,436	A	+16.1%	+1,307
Hailic	Misdemeanor	M	3,079	A	+24.0%	+596
	Capias	CA	25	▼	-35.9%	-14
	Show Cause	SC	25	A	+38.9%	+7
	Felony	F	17	▼	-15.0%	-3
	Civil Violation	CV	2		+100.0%	+1
	Total		12,584	A	17.7%	+1,894
Civil	Warrant in Debt	WD	1,547	A	+46.9%	+494
CIVII	Garnishment	GA	479	A	+12.2%	+52
	Unlawful Detainer	UD	149	▼	-33.5%	-75
	Detinue	DT	141	▼	-6.6%	-10
	Other	ОТ	106	▼	-6.2%	-7
	Protective Order	PO	65	A	+35.4%	+17
	Preliminary Protective Order	PP	56	▼	-12.5%	-8
	Bond Forfeiture	BF	48	A	+23.1%	+9
	Admin License	AL	44	▼	-13.7%	-7
	Impoundment	IM	25	A	+8.7%	+2
	Interrogatory	IN	10	A	+100.0%	+5
	Motion for Judgment	MJ	10	A	+150.0%	+6
	Abstract	AJ	9	▼	-18.2%	-2
	Show Cause	SC	6	A	+50.0%	+2
	Petition-Restore Arms	PR	1	A	-	+1
	Tenants Assertion	TA	1_	\leftrightarrow		
	Total		2,697	<u> </u>	21.6%	+479
Civil	Temporary Detention Order	TD	61	A	+17.3%	+9
Commitments	Emergency Custody Order	EC	39	A	+2.6%	+1
Commitments	Mental Commitment	MC	3		-25.0%	-1
	Total		103	A	9.6%	+9
	TOTAL		103	_	3.070	13

Category	Summary	Change	% Change	Absolute Change
Felony	325	▼	-7.9%	-28
Garnishment	489	A	+13.2%	+57
General Civil	1,703	A	+39.8%	+485
Infraction/Civil Violation	9,477	A	+16.1%	+1,313
Landlord /Tenant	150	▼	-33.3%	-75
Misdemeanor	4,092	A	+24.2%	+798
Other	722	A	+6.3%	+43
Protective Orders	121	A	+8.0%	+9

^{*} Compared to same time period as previous year

^{**} Case Type Categories are defined in the 2017 Virginia Judicial Workload Assessment

The data reported reflect the case management system. The case types reported may not necessitate judicial involvement.

Mecklenburg District: 10 FIPS: 117

January 2024 thru December 2024 Dispositions (Compared to January 2023 thru December 2023)

17,079 **GRAND TOTAL** 18.0% +2,602


* Compared to same time period as previous year

** Case Type Categories are defined in the 2017 Virginia Judicial Workload Assessment

Prince Edward

January 2024 thru December 2024 Dispositions (Compared to January 2023 thru December 2023)

District: 10 FIPS: 147



Dispositions by Division & Code

Division	Case Type Description	Code	Summary	Change	% Change	Absolute Change
Criminal	Misdemeanor	M	721	A	+19.8%	+119
Criminal	Felony	F	163	▼	-7.9%	-14
	Show Cause	SC	157	A	+6.1%	+9
	Capias	CA	71	▼	-14.5%	-12
	Civil Violation	CV	51	A	+64.5%	+20
	Total		1,163	A	11.7%	+122
Traffic	Infraction	I	5,242	▼	-16.8%	-1,060
Hailic	Misdemeanor	M	729	A	+3.8%	+27
	Capias	CA	20	A	+122.2%	+11
	Felony	F	16	A	+128.6%	+9
	Show Cause	SC	14	\leftrightarrow		-
	Civil Violation	CV	1_		-	+1
	Total		6,022	▼	-14.4%	-1,012
Civil	Warrant in Debt	WD	649	A	+76.4%	+281
Civii	Garnishment	GA	430	▼	-6.7%	-31
	Unlawful Detainer	UD	188	▼	-29.6%	-79
	Detinue	DT	170	▼	-2.3%	-4
	Other	OT	92	▼	+4.5%	+4
	Admin License	AL	65	▼	-35.0%	-35
	Preliminary Protective Order	PP	32	A	+28.0%	+7
	Show Cause	SC	19	A	+280.0%	+14
	Protective Order	PO	16	A	+6.7%	+1
	Interrogatory	IN	7	A	+250.0%	+5
	Motion for Judgment	MJ	4	A	+100.0%	+2
	Abstract	AJ	2	A	-	+2
	Tenants Assertion	TA	2		-	+2
	Capias	CA	1	_	-	+1
	Impoundment	IM	1	V	-50.0%	-1
	Restricted Operators License	RL	1		100.00/	+1
	Detinue Seizure	DZ	0		-100.0%	-3
	Overweight Third Parts Claims	OC	0	*	-100.0%	-1
	Third Party Claim	TH	0		-100.0%	-1
	Total		1,679		10.9%	+165
Civil	Temporary Detention Order	TD	61	A	+5.2%	+3
Commitments	Emergency Custody Order	EC	35	A	+2.9%	+1
	Medical Emergency Temporary Detention Order	MT	2	<u> </u>	+100.0%	+1
	Medical Emergency Custody Order	ME	0		-100.0%	-1
	Mental Commitment	MC	0		-100.0%	-1
	Total		98	A	3.2%	+3
	GRAND TOTAL		8,962	▼	-7.5%	-722

Category	Summary	Change	% Change	Absolute Change
Felony	179	A	-2.7%	-5
Garnishment	437	A	-5.6%	-26
General Civil	824	A	+50.1%	+275
Infraction/Civil Violation	5,294	A	-16.4%	-1,040

^{*} Compared to same time period as previous year

^{**} Case Type Categories are defined in the 2017 Virginia Judicial Workload Assessment

The data reported reflect the case management system. The case types reported may not necessitate judicial involvement.

CPSS - GCMS CASELOAD STATISTICS OF THE GENERAL DISTRICT COURTS
January 2024 thru December 2024 Dispositions (Compared to January 2023 thru December 2023)

Prince	Edward
District: 10	FIDC: 1/17

GRAND TOTAL	8,962	▼	-7.5%	-722
Protective Orders	48	A	+20.0%	+8
Other	539	_	-0.7%	-4
Misdemeanor	1,451	A	+11.3%	+147
Landlord /Tenant	190	A	-28.8%	-77

 $\ensuremath{^{**}}$ Case Type Categories are defined in the 2017 Virginia Judicial Workload Assessment * Compared to same time period as previous year

Amelia

January 2024 thru December 2024 Dispositions (Compared to January 2023 thru December 2023)

District: 11 FIPS: 007

2024 Overall GRANI	D TOTAL	Distribution of Caseload			Chang	e*	Percentage (%) of Caselo	oad	
3,719	+674 22.1%	Criminal Traffic	379 2,690	10% 72%	22.7% ▲ 22.9% ▲	+70 +502	Criminal Traffic	<u>2023</u> 10.1% 71.9%	2024 10.2% 72.3%
2024	· ↑	Civil Civil Commitments	637	17% 0%	20.6% ▲ -35.0% ▼	+109	Civil Civil Commitments	17.3% 0.7%	17.1% 0.3%
	-	GRAND TOTAL	3,719	100%	22.1% ▲	+674	GRAND TOTAL	100%	100%

Dispositions by Division & Code

Division	Case Type Description	Code	Summary	Change	% Change	Absolute Change
Criminal	Misdemeanor	M	213	A	+19.7%	+35
Cililliai	Felony	F	87	A	+17.6%	+13
	Show Cause	SC	38	A	+90.0%	+18
	Capias	CA	23	A	+21.1%	+4
	Civil Violation	CV	18	A	+5.9%	+1
	Restricted Operators License	RL	0	▼	-100.0%	-1
	Total		379	A	22.7%	+70
Traffic	Infraction	I	1,989	A	+19.2%	+321
Traine	Misdemeanor	M	629	A	+31.0%	+149
	Show Cause	SC	51	A	+142.9%	+30
	Capias	CA	14	▼	-6.7%	-1
	Felony	F	4	\leftrightarrow		-
	Restricted Operators License	RL	2	A	-	+2
	Civil Violation	CV	1			+1
	Total		2,690		22.9%	+502
Civil	Warrant in Debt	WD	366	A	+56.4%	+132
C.V	Garnishment	GA	161	A	+19.3%	+26
	Admin License	AL	35	▼	-7.9%	-3
	Unlawful Detainer	UD	25	▼	-41.9%	-18
	Other	OT	14	A	-50.0%	-14
	Protective Order	PO	9	▼	-25.0%	-3
	Abstract	AJ	7	\Leftrightarrow		-
	Impoundment	IM	6	▼	-33.3%	-3
	Preliminary Protective Order	PP	6	▼	-53.8%	- 7
	Detinue	DT	4	A	+300.0%	+3
	Show Cause	SC	3	\leftrightarrow		
	Petition-Restore Arms	PR	1	<u> </u>	-	+1
	Counter Claim	CC	0	▼	-100.0%	-1
	Interrogatory	IN	0		-100.0%	-2
	Motion for Judgment	MJ	0	<u> </u>	-100.0%	-2
	Total		637	<u> </u>	20.6%	+109
Civil	Temporary Detention Order	TD	9		-10.0%	-1
mmitments	Emergency Custody Order	EC	4	<u> </u>	-60.0%	-6 - 7
	Total		13	▼	-35.0%	-7
	GRAND TOTAL		3,719		22.1%	+674

Category	Summary	Change	% Change	Absolute Change
Felony	91	A	+16.7%	+13
Garnishment	161	▼	+17.5%	+24
General Civil	372	A	+57.0%	+135
Infraction/Civil Violation	2,008	A	+19.2%	+323
Landlord /Tenant	25	▼	-41.9%	-18
Misdemeanor	844	A	+28.1%	+185
Other	203	▼	+12.2%	+22
Protective Orders	15	▼	-40.0%	-10

^{*} Compared to same time period as previous year

^{**} Case Type Categories are defined in the 2017 Virginia Judicial Workload Assessment

The data reported reflect the case management system. The case types reported may not necessitate judicial involvement.

January 2024 thru December 2024 Dispositions (Compared to January 2023 thru December 2023)

Amelia

District: 11 FIPS: 007

3,719 **GRAND TOTAL**


22.1%

+674

Dinwiddie

January 2024 thru December 2024 Dispositions (Compared to January 2023 thru December 2023)

District: 11 FIPS: 053



Dispositions by Division & Code

Division	Case Type Description	Code	Summary	Change	% Change	Absolute Change
Criminal	Misdemeanor	M	746	A	+33.0%	+185
Criminal	Felony	F	232	A	+1.3%	+3
	Capias	CA	97	A	+32.9%	+24
	Show Cause	SC	24	A	+9.1%	+2
	Civil Violation	CV	22	▼	-18.5%	-5
	Total		1,121	A	22.9%	+209
Traffic	Infraction	I	7,170	A	+14.3%	+895
Haine	Misdemeanor	M	2,609	▼	-0.6%	-17
	Capias	CA	112	A	+2.8%	+3
	Show Cause	SC	9	A	+28.6%	+2
	Restricted Operators License	RL	2	▼	-60.0%	-3
	Felony	F	1	A	-	+1
	Civil Violation	CV	0	▼	-100.0%	-3
	Other	0	0	▼	-100.0%	-6
	Total		9,903	A	9.7%	+872
Civil	Warrant in Debt	WD	853	A	+34.1%	+217
Civii	Garnishment	GA	698	A	+26.7%	+147
	Unlawful Detainer	UD	164	▼	-35.4%	-90
	Other	OT	84	▼	-33.3%	-42
	Protective Order	PO	43	A	+30.3%	+10
	Preliminary Protective Order	PP	39	▼	-13.3%	-6
	Admin License	AL	19	▼	-44.1%	-15
	Show Cause	SC	18	\leftrightarrow		-
	Abstract	AJ	12	A	+33.3%	+3
	Motion for Judgment	MJ	9	A	+12.5%	+1
	Detinue	DT	7	▼	-12.5%	-1
	Interrogatory-Not	IC	7	A	+600.0%	+6
	Impoundment	IM	4	\Leftrightarrow		-
	Petition-Restore Arms	PR	3	▼	-57.1%	-4
	Capias	CA	1	A	-	+1
	Mechanic's Lien	ML	1	A	-	+1
	Overweight	OC	0	▼	-100.0%	-1
	Tenants Assertion	TA	0	▼	-100.0%	-1
	Total		1,962	A	13.0%	+226
Civil	Other	ОТ	374	A	+12.3%	+41
Commitment	Mental Commitment	MC	267	▼	-3.6%	-10
	Temporary Detention Order	TD	42	A	+223.1%	+29
	Emergency Custody Order	EC	33	▼	-53.5%	-38
	Total		716	A	3.2%	+22
	GRAND TOTAL		13,702	A	10.7%	+1,329

Category	Summary	Change	% Change	Absolute Change
Felony	233	A	+1.7%	+4
Garnishment	698	A	+26.7%	+147
General Civil	873	A	+32.3%	+213
Infraction/Civil Violation	7,192	▼	+13.9%	+880

 $[\]ensuremath{^{*}}$ Compared to same time period as previous year

^{**} Case Type Categories are defined in the 2017 Virginia Judicial Workload Assessment

The data reported reflect the case management system. The case types reported may not necessitate judicial involvement.

January 2024 thru December 2024 Dispositions (Compared to January 2023 thru December 2023)

	Di	nwiddie
District:	11	FIPS: 053

Other 729 • -4.5% -3/	Misdemeanor Other	3,357 729	▼	+5.2%	+165
Other 729 ▲ -4.5% -34 Protective Orders 82 ▲ +5.1% +4	Other	729	A	-4.5%	-34

^{*} Compared to same time period as previous year

^{**} Case Type Categories are defined in the 2017 Virginia Judicial Workload Assessment

Nottoway District: 11 FIPS: 135

January 2024 thru December 2024 Dispositions (Compared to January 2023 thru December 2023)

2024 Overall GRAND TOTAL	Distribution of Caseload	l		Chang	e*	Percentage (%) of Caselo	oad	
5,453 +389 7.7%	Criminal Traffic Civil	631 3,312 953	12% 61% 17%	-8.9% ▼ 17.6% ▲ -2.0% ▼	-62 +495 -19	Criminal Traffic Civil	2023 13.7% 55.6% 19.2%	2024 11.6% 60.7% 17.5%
2023	Civil Commitments	557	10%	-4.3% V	-25	Civil Commitments	11.5%	<u> 10.2%</u>
	GRAND TOTAL	5,453	100%	7.7% ▲	+389	GRAND TOTAL	100%	100%

Dispositions by Division & Code

Division	Case Type Description	Code	Summary	Change	% Change	Absolute Change
Criminal	Misdemeanor	M	390	A	+3.4%	+13
Cililliai	Felony	F	137	▼	-29.0%	-56
	Show Cause	SC	46	▼	-16.4%	-9
	Capias	CA	41	▼	-14.6%	-7
	Civil Violation	CV	17	▼	-15.0%	-3
	Total		631	▼	-8.9%	-62
Traffic	Infraction	I	2,568	A	+13.8%	+311
Trairie	Misdemeanor	M	685		+36.2%	+182
	Show Cause	SC	29		+7.4%	+2
	Capias	CA	22		-12.0%	-3
	Felony	F	8	A	+166.7%	+5
	Civil Violation	CV	0	▼	-100.0%	-1
	Other	0	0		-100.0%	-1
	Total		3,312	A	17.6%	+495
Civil	Warrant in Debt	WD	412		+13.5%	+49
CIVII	Garnishment	GA	209	▼	-15.7%	-39
	Unlawful Detainer	UD	101	▼	-25.2%	-34
	Detinue	DT	98		+22.5%	+18
	Other	OT	47		-11.3%	-6
	Admin License	AL	23		+21.1%	+4
	Preliminary Protective Order	PP	18		-28.0%	-7
	Protective Order	PO	18		-25.0%	-6
	Abstract	AJ	8		+700.0%	+7
	Show Cause	SC	5	\leftrightarrow		-
	Impoundment	IM	4	A	+100.0%	+2
	Motion for Judgment	MJ	4	▼	-20.0%	-1
	Counter Claim	CC	2	A	+100.0%	+1
	Bond Forfeiture	BF	1	A	-	+1
	Interrogatory	IN	1	▼	-87.5%	-7
	Petition-Restore Arms	PR	1	A	-	+1
	Tenants Assertion	TA	1		-66.7%	-2
	Total		953		-2.0%	-19
Civil	Mental Commitment	MC	391	▼	-25.0%	-130
Commitments	Other	OT	103		+1,044.4%	+94
	Temporary Detention Order	TD	45		+40.6%	+13
	Emergency Custody Order	EC	17	▼	-15.0%	-3
	Medical Emergency Temporary Detention Order	MT	1		-	+1
	Total		557	▼	-4.3%	-25
	GRAND TOTAL		5,453	A	7.7%	+389

Dispositions by Major Case Category**

Category	Summary	Change	% Change	Absolute Change
Felony	145	A	-26.0%	-51
Garnishment	210	▼	-18.0%	-46
General Civil	520	A	+15.0%	+68
Infraction/Civil Violation	2,585	▼	+13.4%	+306
Involuntary Civil Commitments	103	A	+1,044.4%	+94

^{*} Compared to same time period as previous year

^{**} Case Type Categories are defined in the 2017 Virginia Judicial Workload Assessment

The data reported reflect the case management system. The case types reported may not necessitate judicial involvement.

CPSS - GCMS CASELOAD STATISTICS OF THE GENERAL DISTRICT COUR	CPSS - GCM	IS CASELOAD	STATISTICS OF	F THE GENERAL	DISTRICT COURTS
--	------------	-------------	---------------	---------------	-----------------

January 2024 thru December 2024 Dispositions (Compared to January 2023 thru December 2023)

	Ν	ottoway
ctrict.	11	EIDC: 12

Landlord /Tenant	102	▼	-26.1%	-36
Misdemeanor	1,075	A	+22.2%	+195
Other	677	A	-15.9%	-128
Protective Orders	36	▼	-26.5%	-13
GRAND TOTAL	5,453	A	7.7%	+389

The data reported reflect the case management system. The case types reported may not necessitate judicial involvement.

3/5/2025 1:00:34PM Source: SCV-SQL-Information

PetersburgDistrict: 11 FIPS: 730

January 2024 thru December 2024 Dispositions (Compared to January 2023 thru December 2023)

2024 Overall GRAND	O TOTAL	Distribution of Caseload			Chanc	qe*	Percentage (%) of Caselo	oad	
23,615	-611 -2.5%	Criminal Traffic	3,125 7,677	13% 33%	29.3% ▲ -29.8% ▼	+709 -3.254	Criminal Traffic	2023 10.0% 45.1%	2024 13.2% 32.5%
2024	\downarrow	Civil Commitments	8,855 3,958	37% 17%	10.9% ▲ 36.8% ▲	+869 +1,065	Civil Civil Commitments	33.0% 11.9%	37.5% 16.8%
		GRAND TOTAL	23,615	100%	-2.5% ▼	-611	GRAND TOTAL	100%	100%

Dispositions by Division & Code

Division	Case Type Description	Code	Summary	Change	% Change	Absolute Change
Criminal	Misdemeanor	M	1,659	A	+25.5%	+337
Criminai	Felony	F	785	A	+38.0%	+216
	Capias	CA	405	A	+23.9%	+78
	Show Cause	SC	242	A	+53.2%	+84
	Civil Violation	CV	34	▼	-15.0%	-6
	Total		3,125	A	29.3%	+709
Traffic	Infraction	I	5,072	▼	-36.3%	-2,894
Harrie	Misdemeanor	M	2,259	▼	-17.0%	-464
	Capias	CA	111	A	+19.4%	+18
	Civil Violation	CV	93	A	+830.0%	+83
	Felony	F	52	A	+6.1%	+3
	Other	0	44	▼	-6.4%	-3
	Show Cause	SC	26	A	+52.9%	+9
	Restricted Operators License	RL	20	▼	-23.1%	-6
	Total		7,677	▼	-29.8%	-3,254
Civil	Garnishment	GA	2,905	A	+41.6%	+853
G. V.II	Unlawful Detainer	UD	2,750	▼	-17.5%	-584
	Warrant in Debt	WD	2,256	A	+37.0%	+609
	Other	ОТ	245	▼	-20.5%	-63
	Bond Forfeiture	BF	152	A	+162.1%	+94
	Preliminary Protective Order	PP	131	A	+35.1%	+34
	Protective Order	PO	111	A	+46.1%	+35
	Show Cause	SC	98	▼	-7.5%	-8
	Motion for Judgment	MJ	52	▼	-3.7%	-2
	Abstract	AJ	46	A	+2.2%	+1
	Detinue	DT	36	▼	-76.2%	-115
	Interrogatory	IN	20	A	+33.3%	+5
	Tenants Assertion	TA	20	A	+66.7%	+8
	Admin License	AL	13	A	+30.0%	+3
	Petition-Restore Arms	PR	9	▼	-40.0%	-6
	Impoundment	IM	5	A	-	+5
	Capias	CA	3	A	+200.0%	+2
	Counter Claim	CC	3	▼	-25.0%	-1
	Mechanic's Lien	ML	0		-100.0%	-1
	Total		8,855	A	10.9%	+869
Civil	Mental Commitment	MC	2,676	A	+32.3%	+653
Commitment	Other	ОТ	1,027	A	+49.1%	+338
	Temporary Detention Order	TD	172	A	+26.5%	+36
	Emergency Custody Order	EC	81	A	+80.0%	+36
	Medical Emergency Temporary Detention Order	MT	2		_	+2
	Total		3,958	A	36.8%	+1,065

Dispositions by Major Case Category**

Category	Summary	Change	% Change	Absolute Change
Felony	837	A	+35.4%	+219
Garnishment	2,925	A	+41.5%	+858

23,615

The data reported reflect the case management system. The case types reported may not necessitate judicial involvement.

GRAND TOTAL

-611

-2.5%

 $[\]ensuremath{^{*}}$ Compared to same time period as previous year

^{**} Case Type Categories are defined in the 2017 Virginia Judicial Workload Assessment

January 2024 thru December 2024 Dispositions (Compared to January 2023 thru December 2023)

Pet	ersburg
District: 11	FIPS: 730

General Civil	2,378	▼	+22.8%	+441
Infraction/Civil Violation	5,243	A	-35.0%	-2,820
Involuntary Civil Commitments	1,027	A	+49.1%	+338
Landlord /Tenant	2,770	A	-17.2%	-576
Misdemeanor	3,938	▼	-3.3%	-133
Other	4,255	A	+30.4%	+993
Protective Orders	242	A	+39.9%	+69
GRAND TOTAL	23,615	▼	-2.5%	-611

^{*} Compared to same time period as previous year

^{**} Case Type Categories are defined in the 2017 Virginia Judicial Workload Assessment

Powhatan

January 2024 thru December 2024 Dispositions (Compared to January 2023 thru December 2023)

District: 11 FIPS: 145

2024 Overall GRAND	TOTAL	Distribution of Caseload			Chang	e*	Percentage (%) of Caselo	oad	
	+592							2023	<u>2024</u>
5,154	13.0%	Criminal	531	10%	-26.3% V	-189	Criminal	15.8%	10.3%
3,131	13.0%	Traffic	3,622	70%	18.9% ▲	+576	Traffic	66.8%	70.3%
2024	个	Civil	980	19%	26.9% ▲	+208	Civil	16.9%	19.0%
2023		Civil Commitments	21	0%	-12.5% ▼	-3	Civil Commitments	0.5%	0.4%
		GRAND TOTAL	5,154	100%	13.0% ▲	+592	GRAND TOTAL	100%	100%

Dispositions by Division & Code

Division	Case Type Description	Code	Summary	Change	% Change	Absolute Change
Criminal	Misdemeanor	M	294	▼	-24.4%	-95
Criminai	Felony	F	136	▼	-19.0%	-32
	Show Cause	SC	50	▼	-35.1%	-27
	Capias	CA	26	▼	-46.9%	-23
	Civil Violation	CV	25	▼	-32.4%	-12
	Total		531	▼	-26.3%	-189
Traffic	Infraction	I	2,956	A	+16.4%	+417
Harric	Misdemeanor	M	601	A	+31.8%	+145
	Show Cause	SC	27	▼	-3.6%	-1
	Capias	CA	26	A	+30.0%	+6
	Felony	F	10	A	+233.3%	+7
	Civil Violation	CV	2		-	+2
	Total		3,622	A	18.9%	+576
Civil	Warrant in Debt	WD	552	A	+56.4%	+199
CIVII	Garnishment	GA	213	A	+12.7%	+24
	Unlawful Detainer	UD	48	▼	-27.3%	-18
	Admin License	AL	40	\leftrightarrow		-
	Impoundment	IM	29	A	+16.0%	+4
	Protective Order	PO	29	A	+141.7%	+17
	Preliminary Protective Order	PP	24	A	+84.6%	+11
	Other	ОТ	20	A	+33.3%	+5
	Detinue	DT	9	A	+125.0%	+5
	Show Cause	SC	5	A	+400.0%	+4
	Abstract	AJ	4	A	+33.3%	+1
	Motion for Judgment	MJ	4	▼	-42.9%	-3
	Petition-Restore Arms	PR	2	▼	-33.3%	-1
	Tenants Assertion	TA	1	\leftrightarrow		-
	Interrogatory	IN	0	▼	-100.0%	-2
	Zoning Violation	ZO	0	▼	-100.0%	-38
	Total		980	A .	26.9%	+208
Civil	Temporary Detention Order	TD	12	▼	-7.7%	-1
Commitments	Emergency Custody Order	EC	4	▼	-50.0%	-4
Committee	Other	ОТ	3	A	+50.0%	+1
	Mental Commitment	MC	2		+100.0%	+1
			0.4	V	-12.5%	-3
	Total		21	•	-12.5%	-3

Category	Summary	Change	% Change	Absolute Change
Felony	146	A	-14.6%	-25
Garnishment	213	▼	+11.5%	+22
General Civil	569	A	+54.6%	+201
Infraction/Civil Violation	2,983	A	+15.8%	+407
Involuntary Civil Commitments	3	A	+50.0%	+1
Landlord /Tenant	49	▼	-26.9%	-18
Misdemeanor	895	▼	+1.4%	+12

^{*} Compared to same time period as previous year

^{**} Case Type Categories are defined in the 2017 Virginia Judicial Workload Assessment

The data reported reflect the case management system. The case types reported may not necessitate judicial involvement.

CPSS - GCMS CA	ASELOAD S	STATISTICS	OF THE	GENERAL	DISTRICT	COURTS
----------------	-----------	------------	--------	---------	----------	--------

Po	whatan
District: 11	FIPS: 145

January 2024 thru December 2024 Dispositions (Compared to January 2023 thru December 2023)

Other	243	A	-12.9%	-36
Protective Orders	53		+112.0%	+28
GRAND TOTAL	5,154	A	13.0%	+592

Chesterfield

January 2024 thru December 2024 Dispositions (Compared to January 2023 thru December 2023)

District: 12 FIPS: 041

2024 Overall GRANI	D TOTAL	Distribution of Caseload	1		Chanc	ge*	Percentage (%) of Caselo	oad	
80,045	-3,285 -3.9%	Criminal Traffic	11,829 32,241	15% 40%	-2.1% ▼ -17.2% ▼	-258 -6.692	Criminal Traffic	2023 14.5% 46.7%	2024 14.8% 40.3%
2024	1	Civil Commitments	35,527	44% 1%	11.6% ▲ -7.2% ▼	+3,700	Civil Civil Commitments	38.2%	44.4%
2023	•	GRAND TOTAL	80,045	100%	-3.9% V	-3,285	GRAND TOTAL	<u>0.6%</u> 100%	<u>0.6%</u> 100%

Dispositions by Division & Code

Division	Case Type Description	Code	Summary	Change	% Change	Absolute Change
Criminal	Misdemeanor	M	6,183	A	+3.4%	+201
Criminal	Felony	F	3,439	▼	-7.8%	-289
	Capias	CA	1,527	▼	-12.8%	-224
	Show Cause	SC	560	A	+21.5%	+99
	Civil Violation	CV	101	▼	-33.1%	-50
	Motion	MO	17	A	+21.4%	+3
	Restricted Operators License	RL	2		_	+2
	Total		11,829	▼	-2.1%	-258
Traffic	Infraction	I	18,591	▼	-18.0%	-4,070
Hairie	Misdemeanor	M	11,242	▼	-15.4%	-2,045
	Capias	CA	1,020	▼	-29.0%	-416
	Show Cause	SC	684	A	+4.9%	+32
	Felony	F	325	▼	-12.9%	-48
	Motion	MO	161	▼	-27.8%	-62
	Civil Violation	CV	159	▼	-31.8%	-74
	Restricted Operators License	RL	57	▼	-14.9%	-10
	Other	0	2		+100.0%	+1
	Total		32,241	▼	-17.2%	-6,692
Civil	Warrant in Debt	WD	15,487	A	+35.9%	+4,095
G.V	Garnishment	GA	9,517	A	+5.3%	+479
	Unlawful Detainer	UD	6,250	▼	-14.2%	-1,036
	Other	OT	1,068	A	+9.1%	+89
	Preliminary Protective Order	PP	585	A	+5.2%	+29
	Protective Order	PO	562	▼	-0.9%	-5
	Admin License	AL	524	▼	-18.5%	-119
	Show Cause	SC	514	A	+37.8%	+141
	Motion for Judgment	MJ	217	A	+29.2%	+49
	Interrogatory	IN	187	A	+32.6%	+46
	Abstract	AJ	155	▼	-17.6%	-33
	Detinue	DT	127	A	+27.0%	+27
	Impoundment	IM	103	A	+22.6%	+19
	Bond Forfeiture	BF	75	▼	-55.1%	-92
	Interrogatory-Not	IC	58	A	+5.5%	+3
	Counter Claim	CC	31	A	+29.2%	+7
	Tenants Assertion	TA	29	A	+3.6%	+1
	Capias	CA	21	A	+5.0%	+1
	Petition-Restore Arms	PR	10	▼	-44.4%	-8
	Third Party Claim	TH	3	A	-	+3
	Cross Claim	CR	2	A	-	+2
	Mechanic's Lien	ML	1	A	-	+1
	Petition to Require Blood Test	BT	1		_	+1
	Total		35,527	A	11.6%	+3,700
Civil	Temporary Detention Order	TD	318	A	+0.3%	+1
Commitments	Emergency Custody Order	EC	116	▼	-25.6%	-40
	Medical Emergency Temporary Detention Order	MT	10	A	+42.9%	+3
	Medical Emergency Custody Order	ME	2	\leftrightarrow		-
	Mental Commitment	MC	2	A	+100.0%	+1
	Total		448	▼	-7.2%	-35
	GRAND TOTAL		80,045	▼	-3.9%	-3,285

^{*} Compared to same time period as previous year

^{**} Case Type Categories are defined in the 2017 Virginia Judicial Workload Assessment

The data reported reflect the case management system. The case types reported may not necessitate judicial involvement.

Chesterfield District: 12 FIPS: 041

January 2024 thru December 2024 Dispositions (Compared to January 2023 thru December 2023)

Category	Summary	Change	% Change	Absolute Change
Felony	3,764	▼	-8.2%	-337
Garnishment	9,704	A	+5.7%	+525
General Civil	16,165	A	+35.4%	+4,227
Infraction/Civil Violation	18,853	A	-18.2%	-4,193
Landlord /Tenant	6,279	▼	-14.2%	-1,035
Misdemeanor	17,484	A	-9.6%	-1,852
Other	6,649	_	-8.8%	-644
Protective Orders	1,147	A	+2.1%	+24
GRAND TOTAL	80,045	▼	-3.9%	-3,285

January 2024 thru December 2024 Dispositions (Compared to January 2023 thru December 2023)

Colonial Heights
District: 12 FIPS: 570

2024 Overall GRAND TOTAL Distribution of Caseload Change* Percentage (%) of Caseload 2023 23.8% 2024 25.8% 26% +37 Criminal Criminal 2,274 1.7% ▲ 8,827 -6.1% 44% 43.8% 3,865 -10.2% **T** -441 45.8% Civil Civil 2,623 30% -6.3% **▼** -176 29.8% 29.7% 2024 ■ **Civil Commitments** 1% 2023 4.8% ▲ **Civil Commitments** 0.7% 0.7% 65 +3 **GRAND TOTAL** 100% -577 8,827 -6.1% **T GRAND TOTAL** 100% 100%

Dispositions by Division & Code

Criminal Misdemeanor M 1,142 ✓ -3.1% Felony F 577 △ +4.7% Capias CA 356 ✓ -2.2% Show Cause SC 135 △ +26.2% Civil Violation CV 64 △ +77.8% Total 2,274 △ 1.7% Traffic Infraction I 2,669 ✓ -16.4% Misdemeanor M 1,076 △ +6.2% Capias CA 71 △ +14.5% Show Cause SC 29 △ +61.1% Felony F 17 △ +70.0% Civil Violation CV 2 ✓ -60.0% Other 0 1 ✓ -66.7%	-37 +26 -8 +28 +28 +37 -524 +63 +9 +11 +7 -3
Felony F 577 ▲ +4.7% Capias CA 356 ▼ -2.2% Show Cause SC 135 ▲ +26.2% Civil Violation CV 64 ▲ +77.8% Traffic Infraction I 2,669 ▼ -16.4% Misdemeanor M 1,076 ▲ +6.2% Capias CA 71 ▲ +14.5% Show Cause SC 29 ▲ +61.1% Felony F 17 ▲ +70.0% Civil Violation CV 2 ▼ -60.0%	+26 -8 +28 +28 +37 -524 +63 +9 +11 +7 -3
Felony	-8 +28 +28 +37 -524 +63 +9 +11 +7
Show Cause SC 135 ▲ +26.2% Civil Violation CV 64 ▲ +77.8% Total 2,274 ▲ 1.7% Traffic Infraction I 2,669 ▼ -16.4% Misdemeanor M 1,076 ▲ +6.2% Capias CA 71 ▲ +14.5% Show Cause SC 29 ▲ +61.1% Felony F 17 ▲ +70.0% Civil Violation CV 2 ▼ -60.0%	+28 +28 +37 -524 +63 +9 +11 +7
Civil Violation CV 64 ▲ +77.8% Traffic Infraction I 2,669 ▼ -16.4% Misdemeanor M 1,076 ▲ +6.2% Capias CA 71 ▲ +14.5% Show Cause SC 29 ▲ +61.1% Felony F 17 ▲ +70.0% Civil Violation CV 2 ▼ -60.0%	+28 +37 -524 +63 +9 +11 +7 -3
Total 2,274 ▲ 1.7% Traffic Infraction I 2,669 ▼ -16.4% Misdemeanor M 1,076 ▲ +6.2% Capias CA 71 ▲ +14.5% Show Cause SC 29 ▲ +61.1% Felony F 17 ▲ +70.0% Civil Violation CV 2 ▼ -60.0%	+37 -524 +63 +9 +11 +7 -3
Traffic Infraction I 2,669 ▼ -16.4% Misdemeanor M 1,076 ▲ +6.2% Capias CA 71 ▲ +14.5% Show Cause SC 29 ▲ +61.1% Felony F 17 ▲ +70.0% Civil Violation CV 2 ▼ -60.0%	-524 +63 +9 +11 +7 -3
Misdemeanor M 1,076 ▲ +6.2% Capias CA 71 ▲ +14.5% Show Cause SC 29 ▲ +61.1% Felony F 17 ▲ +70.0% Civil Violation CV 2 ▼ -60.0%	+63 +9 +11 +7 -3
Capias CA 71 A +14.5%	+9 +11 +7 -3
Show Cause SC 29 ▲ +61.1% Felony F 17 ▲ +70.0% Civil Violation CV 2 ▼ -60.0%	+11 +7 -3
Felony F 17 ▲ +70.0% Civil Violation CV 2 ▼ -60.0%	+7 -3
Civil Violation CV 2 ▼ -60.0%	-3
Other 0 1 ▼ -66.7%	_2
Restricted Operators License RL 0 ▼ -100.0%	-2
Total 3,865 ▼ -10.2%	-441
Civil Warrant in Debt WD 1,033	-11
Garnishment GA 688 -9.0%	-73
Unlawful Detainer UD 474 ▼ -15.1%	-84
Detinue DT 100 ▲ +22.0%	+18
Other OT 71 ▼ -26.0%	-25
Admin License AL 64 ▼ -5.9%	-4
Preliminary Protective Order PP 49 🔺 +11.4%	+5
Protective Order PO 39 ▼ -13.3%	-6
Show Cause	-8
Abstract AJ 21 ▼ -8.7%	-2
Motion for Judgment MJ 16 ▼ -11.1%	-2
Bond Forfeiture BF 13 \blacktriangle +44.4%	+4
Impoundment IM 12 ▼ -14.3%	-2
Interrogatory IN 12 \blacktriangle +500.0%	+10
Tenants Assertion TA 4 → +33.3%	+1
Capias CA 1	+1
Counter Claim CC 1	+1
Interrogatory-Not IC 1	+1
Petition-Restore Arms PR 1 ↔	-
Total 2,623 ▼ -6.3%	-176
Civil Temporary Detention Order TD 43 ▲ +7.5%	+3
Commitments Emergency Custody Order EC 22 ↔	
Total 65 4.8%	+3
<i>GRAND TOTAL</i> 8,827 ▼ -6.1%	-577

Category	Summary	Change	% Change	Absolute Change
Felony	594	A	+5.9%	+33
Garnishment	700	A	-8.3%	-63
General Civil	1,155	A	+0.5%	+6
Infraction/Civil Violation	2,736	▼	-15.5%	-501
Landlord /Tenant	478	A	-14.8%	-83

 $[\]ensuremath{^{*}}$ Compared to same time period as previous year

^{**} Case Type Categories are defined in the 2017 Virginia Judicial Workload Assessment

The data reported reflect the case management system. The case types reported may not necessitate judicial involvement.

CPSS - GCMS CASELOAD STATISTICS OF	THE GENERAL DISTRICT COURTS
------------------------------------	-----------------------------

January 2024 thru December 2024 Dispositions (Compared to January 2023 thru December 2023)

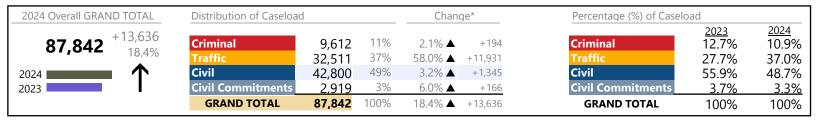
Colonial	Heights
District: 12	FIPS: 570

Misdemeanor	2,218	▼	+1.1%	+24
Other	858	A	+0.9%	+8
Protective Orders	88	▼	-1.1%	-1
GRAND TOTAL	8,827	▼	-6.1%	-577

Richmond

January 2024 thru December 2024 Dispositions (Compared to January 2023 thru December 2023)

District: 13 FIPS: 760



Dispositions by Division & Code

Division	Case Type Description	Code	Summary	Change	% Change	Absolute Change
Criminal	Misdemeanor	M	5,546	▼	+8.0%	+411
Criminal	Felony	F	2,523	▼	-4.1%	-108
	Capias	CA	1,147	A	+4.4%	+48
	Show Cause	SC	280	▼	-16.9%	-57
	Civil Violation	CV	112	▼	-47.2%	-100
	Restricted Operators License	RL	4	\Leftrightarrow		-
	Total		9,612	A	2.1%	+194
Traffic	Infraction	I	24,320	A	+83.6%	+11,073
Harric	Misdemeanor	M	7,150	▼	+15.8%	+976
	Other	0	415	▼	-34.2%	-216
	Capias	CA	282	▼	+14.2%	+35
	Felony	F	184	A	+39.4%	+52
	Show Cause	SC	123	▼	+13.9%	+15
	Restricted Operators License	RL	33	▼	-15.4%	-6
	Civil Violation	CV	4		+100.0%	+2
	Total		32,511	A	58.0%	+11,931
Civil	Warrant in Debt	WD	15,265	▼	+12.1%	+1,653
CIVII	Garnishment	GA	11,969	A	+10.0%	+1,084
	Unlawful Detainer	UD	11,752	▼	-8.3%	-1,067
	Other	OT	1,396	▼	-15.2%	-251
	Preliminary Protective Order	PP	563	A	+4.3%	+23
	Motion for Judgment	MJ	537	▼	-0.7%	-4
	Show Cause	SC	396	A	-5.3%	-22
	Detinue	DT	225	▼	-7.4%	-18
	Interrogatory	IN	153	A	+9.3%	+13
	Protective Order	PO	143	▼	+12.6%	+16
	Abstract	AJ	133	▼	-42.9%	-100
	Tenants Assertion	TA	116	A	+24.7%	+23
	Admin License	AL	49	▼	-7.5%	-4
	Counter Claim	CC	39	A	-33.9%	-20
	Capias	CA	28	A	+460.0%	+23
	Interrogatory-Not	IC	14	A	-30.0%	-6
	Petition-Restore Arms	PR	12	\Leftrightarrow		-
	Impoundment	IM	5	A	+150.0%	+3
	Cross Claim	CR	2	A	-	+2
	Mechanic's Lien	ML	2	A	-	+2
	Third Party Claim	TH	1	A	-	+1
	Bond Forfeiture	BF	0	▼	-100.0%	-4
	Restricted Operators License	RL	0	▼	-100.0%	-2
	Total		42,800	A	3.2%	+1,345
Civil	Mental Commitment	MC	1,543	A	+4.5%	+66
Commitments	Temporary Detention Order	TD	1,222	A	+5.7%	+66
	Emergency Custody Order	EC	154	A	+29.4%	+35
	Medical Emergency Temporary Detention Order	MT	0	▼	-100.0%	-1
	Total		2,919	A	6.0%	+166
	GRAND TOTAL		87,842	A	18.4%	+13,636

^{*} Compared to same time period as previous year

^{**} Case Type Categories are defined in the 2017 Virginia Judicial Workload Assessment

The data reported reflect the case management system. The case types reported may not necessitate judicial involvement.

Richmond District: 13 FIPS: 760

January 2024 thru December 2024 Dispositions (Compared to January 2023 thru December 2023)

Dispositions by Major Case Category**				
Category	Summary	Change	% Change	Absolute Change
Felony	2,707	^	-2.0%	-56
Garnishment	12,122	A	+10.0%	+1,097
General Civil	16,572	A	+9.1%	+1,378
Infraction/Civil Violation	24,851	A	+76.3%	+10,759
Landlord /Tenant	11,868	A	-8.1%	-1,044
Misdemeanor	12,733	▼	+12.1%	+1,379
Other	6,283	A	+1.4%	+84
Protective Orders	706	▼	+5.8%	+39
GRAND TOTAL	87,842		18.4%	+13,636

^{*} Compared to same time period as previous year

Henrico
District: 14 FIPS: 087

January 2024 thru December 2024 Dispositions (Compared to January 2023 thru December 2023)

2024 Overall GRAND TOTAL Distribution of Caseload Change* Percentage (%) of Caseload 2024 2023 13.4% +8,424 12% 12.3% 108,190 Criminal 13,353 -0.1% **▼** -13 Criminal 8.4% 52% 52.0% 56,245 12.0% +6,012 50.4% Civil Civil 37,442 35% 7.1% ▲ +2,497 35.0% 34.6% Civil Commitments 1% -5.9% **T** 1,150 -72 **Civil Commitments** 1.2% 1.1% 2023 **GRAND TOTAL** 108,190 100% +8,424 8.4% ▲ **GRAND TOTAL** 100% 100%

Dispositions by Division & Code

Division	Case Type Description	Code	Summary	Change	% Change	Absolute Change
Criminal	Misdemeanor	M	6,843	A	+0.3%	+18
Cililina	Felony	F	3,906	▼	-1.8%	-72
	Capias	CA	1,910	A	+5.1%	+92
	Show Cause	SC	529	▼	-9.4%	-5!
	Civil Violation	CV	165	A	+2.5%	+4
	Total		13,353	▼	-0.1%	-13
Traffic	Infraction	I	43,501	A	+11.2%	+4,384
i i di i i c	Misdemeanor	M	11,992	A	+15.9%	+1,649
	Capias	CA	417	▼	-2.6%	-11
	Felony	F	162	▼	-13.4%	-25
	Show Cause	SC	134	A	+20.7%	+23
	Restricted Operators License	RL	35	▼	-18.6%	3-
	Civil Violation	CV	4	\leftrightarrow		-
	Total		56,245		12.0%	+6,012
Civil	Warrant in Debt	WD	14,765	A	+31.3%	+3,524
Civii	Garnishment	GA	10,551	A	+4.0%	+407
	Unlawful Detainer	UD	9,176	▼	-13.6%	-1,443
	Admin License	AL	467	A	+9.4%	+40
	Preliminary Protective Order	PP	453	A	+10.0%	+41
	Protective Order	PO	369	A	+13.9%	+45
	Other	OT	361	A	+0.3%	+1
	Motion for Judgment	MJ	270	A	+1.9%	+5
	Abstract	AJ	251	▼	-29.7%	-106
	Detinue	DT	229	▼	-6.9%	-17
	Show Cause	SC	125	▼	-3.1%	-4
	Interrogatory	IN	113	A	+16.5%	+16
	Impoundment	IM	72	A	+24.1%	+14
	Bond Forfeiture	BF	62	▼	-16.2%	-12
	Tenants Assertion	TA	62	▼	-15.1%	-11
	Interrogatory-Not	IC	38	A	+46.2%	+12
	Overweight	OC	31	A	+55.0%	+11
	Counter Claim	CC	26	▼	-40.9%	-18
	Petition-Restore Arms	PR	12	▼	-33.3%	-6
	Restricted Operators License	RL	5	A	+150.0%	+3
	Capias	CA	2	▼	-66.7%	-4
	Cross Claim	CR	1	A	-	+1
	Emergency Substantial Risk Order	SR	1	<u> </u>	-	+1
	Motor Carrier	MC	0		-100.0%	-1
	Third Party Claim	TH	0	<u> </u>	-100.0%	-2
	Total		37,442	A	7.1%	+2,497
Civil	Temporary Detention Order	TD	667	<u> </u>	+5.0%	+32
ommitments	Mental Commitment	MC	398	<u> </u>	-14.4%	-67
	Emergency Custody Order	EC	54	<u> </u>	-8.5%	-5
	Other	ОТ	15	<u> </u>	-67.4%	-31
	Medical Emergency Temporary Detention Order	MT	9	▼	-43.8%	-7
	Medical Emergency Custody Order	ME	7		+600.0%	+6
	Total		1,150	*	-5.9%	-72
	GRAND TOTAL		108,190	A	8.4%	+8,424

^{*} Compared to same time period as previous year

^{**} Case Type Categories are defined in the 2017 Virginia Judicial Workload Assessment

January 2024 thru December 2024 Dispositions (Compared to January 2023 thru December 2023)

Henrico
District: 14 FIPS: 087

Dispositions by Major Case Category**				
Category	Summary	Change	% Change	Absolute Change
Felony	4,068	▼	-2.3%	-97
Garnishment	10,664	A	+4.1%	+423
General Civil	15,351	A	+29.8%	+3,525
Infraction/Civil Violation	43,701	▼	+11.2%	+4,398
Involuntary Civil Commitments	15	▼	-67.4%	-31
Landlord /Tenant	9,238	▼	-13.6%	-1,454
Misdemeanor	18,875	A	+9.7%	+1,662
New to Workload Study	1	A	-	+1
Other	5,455	A	-1.6%	-89
Protective Orders	822	A	+11.7%	+86
GRAND TOTAL	108,190	A	8.4%	+8,424

Caroline

January 2024 thru December 2024 Dispositions (Compared to January 2023 thru December 2023)

District: 15 FIPS: 033

. 1 022				Change*		Percentage (%) of Caseload		
11,054 +1,833 _{19.9%}	Criminal Traffic	1,267 7,552	11% 68%	19.9% ▲ 20.6% ▲	+210 +1,291	Criminal Traffic	<u>2023</u> 11.5% 67.9%	2024 11.5% 68.3%
2024	Civil	2,168	20%	18.2% ▲	+334	Civil	19.9%	19.6%
2023					<u>-2</u> +1.833			<u>0.6%</u> 100%
2024 1					, -			19. 0.

Dispositions by Division & Code

Division	Case Type Description	Code	Summary	Change	% Change	Absolute Change
Criminal	Misdemeanor	M	810	A	+20.9%	+140
Criminal	Felony	F	261	▼	-6.8%	-19
	Capias	CA	147	A	+145.0%	+87
	Civil Violation	CV	31	▼	-11.4%	-4
	Show Cause	SC	18	A	+50.0%	+6
	Total		1,267	A	19.9%	+210
Traffic	Infraction	I	6,034	A	+16.8%	+867
Hallic	Misdemeanor	M	1,347	A	+33.2%	+336
	Capias	CA	127	A	+130.9%	+72
	Felony	F	28	A	+100.0%	+14
	Show Cause	SC	13	A	+8.3%	+1
	Civil Violation	CV	3	A	+50.0%	+1
	Total		7,552	A	20.6%	+1,291
Civil	Warrant in Debt	WD	1,295	A	+38.4%	+359
CIVII	Garnishment	GA	469	▼	-1.1%	-5
	Unlawful Detainer	UD	136	▼	-18.6%	-31
	Other	OT	91	A	+13.8%	+11
	Preliminary Protective Order	PP	42	▼	-20.8%	-11
	Admin License	AL	40	▼	-7.0%	-3
	Interrogatory	IN	23	A	+187.5%	+15
	Show Cause	SC	23	A	+27.8%	+5
	Protective Order	PO	22	▼	-15.4%	-4
	Abstract	AJ	15	A	+25.0%	+3
	Detinue	DT	8	A	+14.3%	+1
	Capias	CA	1	A	-	+1
	Impoundment	IM	1	▼	-80.0%	-4
	Overweight	OC	1	▼	-50.0%	-1
	Petition-Restore Arms	PR	1	A	-	+1
	Counter Claim	CC	0	▼	-100.0%	-3
	Total		2,168	A	18.2%	+334
Civil	Temporary Detention Order	TD	56	A	+30.2%	+13
Commitments	Emergency Custody Order	EC	11	▼	-57.7%	-15
Commitments	Total		67	▼	-2.9%	-2
	GRAND TOTAL		11,054	A	19.9%	+1,833

Category	Summary	Change	% Change	Absolute Change
Felony	289	A	-1.7%	-5
Garnishment	492	A	+2.1%	+10
General Civil	1,305	A	+38.4%	+362
Infraction/Civil Violation	6,069	A	+16.6%	+863
Landlord /Tenant	136	▼	-18.6%	-31
Misdemeanor	2,157	A	+28.3%	+476
Other	542	A	+46.9%	+173
Protective Orders	64	▼	-19.0%	-15

 $[\]ensuremath{^{*}}$ Compared to same time period as previous year

^{**} Case Type Categories are defined in the 2017 Virginia Judicial Workload Assessment

The data reported reflect the case management system. The case types reported may not necessitate judicial involvement.

Caroline

January 2024 thru December 2024 Dispositions (Compared to January 2023 thru December 2023) District: 15 FIPS: 033

> 11,054 19.9% **GRAND TOTAL** +1,833

* Compared to same time period as previous year ** Case Type Categories are defined in the 2017 Virginia Judicial Workload Assessment

January 2024 thru December 2024 Dispositions (Compared to January 2023 thru December 2023)

Essex District: 15 FIPS: 057

2024 Overall GRAIN	JIOIAL	Distribution of Caseload	1		Chang	e	Percentage (%) of Caseio	Percentage (%) of Caseload		
	-255						<u></u>	2023	2024	
6,640		Criminal	504	8%	-7.4% T	-40	Criminal	7.9%	7.6%	
0,010	-3.7%	Traffic	5,098	77%	-6.0% ▼	-326	Traffic	78.7%	76.8%	
2024		Civil	1,015	15%	12.9% ▲	+116	Civil	13.0%	15.3%	
2023	V	Civil Commitments	23	0%	-17.9% ▼	-5	Civil Commitments	0.4%	0.3%	
		GRAND TOTAL	6,640	100%	-3.7% ▼	-255	GRAND TOTAL	100%	100%	

Dispositions by Division & Code

Division	Case Type Description	Code	Summary	Change	% Change	Absolute Change
Criminal	Misdemeanor	M	359	▼	-4.3%	-16
Criminal	Felony	F	88	▼	-23.5%	-27
	Capias	CA	28	▼	-15.2%	-5
	Civil Violation	CV	14	A	+27.3%	+3
	Show Cause	SC	14	A	+40.0%	+4
	Restricted Operators License	RL	1	A	-	+1
	Total		504	▼	-7.4%	-40
Troffic	Infraction	I	4,459	▼	-5.1%	-239
Traffic	Misdemeanor	M	618	▼	-11.6%	-81
	Capias	CA	8	▼	-20.0%	-2
	Show Cause	SC	8	A	+300.0%	+6
	Felony	F	3	▼	-75.0%	-9
	Civil Violation	CV	1	▼	-50.0%	-1
	Other	0	1	A	-	+1
	Restricted Operators License	RL	0		-100.0%	-1
	Total		5,098	▼	-6.0%	-326
Civil	Warrant in Debt	WD	398	A	+53.1%	+138
CIVII	Garnishment	GA	238	A	+3.5%	+8
	Detinue	DT	145	▼	-2.0%	-3
	Unlawful Detainer	UD	91	▼	-21.6%	-25
	Other	OT	50	▼	-19.4%	-12
	Impoundment	IM	32	A	+33.3%	+8
	Admin License	AL	23	A	+91.7%	+11
	Protective Order	PO	17	A	+6.3%	+1
	Abstract	AJ	9	A	+125.0%	+5
	Preliminary Protective Order	PP	4	▼	-42.9%	-3
	Show Cause	SC	4	▼	-77.8%	-14
	Counter Claim	CC	2	\Leftrightarrow		-
	Interrogatory	IN	1	A	-	+1
	Motion for Judgment	MJ	1	A	-	+1
	Total		1,015		12.9%	+116
Civil	Emergency Custody Order	EC	15	A	+50.0%	+5
Commitments	Temporary Detention Order	TD	8	▼	-50.0%	-8
Commitments	Medical Emergency Temporary Detention Order	MT	0	▼	-100.0%	-1
	Mental Commitment	MC	0	▼	-100.0%	-1
	Total		23	▼	-17.9%	-5
	GRAND TOTAL		6,640	▼	-3.7%	-255

Category	Summary	Change	% Change	Absolute Change
Felony	91	▼	-28.3%	-36
Garnishment	239	A	+3.9%	+9
General Civil	559	A	+27.6%	+121
Infraction/Civil Violation	4,475	A	-5.0%	-236
Landlord /Tenant	91	▼	-21.6%	-25
Misdemeanor	978	A	-9.0%	-97

^{*} Compared to same time period as previous year

^{**} Case Type Categories are defined in the 2017 Virginia Judicial Workload Assessment

The data reported reflect the case management system. The case types reported may not necessitate judicial involvement.


January 2024 thru December 2024 Dispositions (Compared to January 2023 thru December 2023)

Essex District: 15 FIPS: 057

Other	186	A	+6.3%	+11
Protective Orders	21	▼	-8.7%	-2
GRAND TOTAL	6,640	▼	-3.7%	-255

Fredericksburg
District: 15 FIPS: 630

January 2024 thru December 2024 Dispositions (Compared to January 2023 thru December 2023)



Dispositions by Division & Code

Division	Case Type Description	Code	Summary	Change	% Change	Absolute Change
Criminal	Misdemeanor	M	2,041	A	+12.2%	+222
Criminai	Felony	F	820	A	+22.0%	+148
	Capias	CA	250	A	+1.6%	+4
	Show Cause	SC	126	A	+1.6%	+2
	Civil Violation	CV	77	A	+10.0%	+7
	Restricted Operators License	RL	1	\leftrightarrow		-
	Total		3,315	A	13.1%	+383
Traffic	Infraction	I	4,960	▼	-16.1%	-950
Harric	Misdemeanor	M	1,369	A	+11.0%	+136
	Capias	CA	80	A	+23.1%	+15
	Felony	F	36	A	+227.3%	+25
	Show Cause	SC	16	▼	-11.1%	-2
	Restricted Operators License	RL	5	A	+25.0%	+1
	Civil Violation	CV	4	A	-	+4
	Total		6,470	▼	-10.6%	-771
Civil	Warrant in Debt	WD	3,282	A	+12.8%	+372
Civii	Garnishment	GA	1,593	▼	-3.0%	-49
	Unlawful Detainer	UD	919	A	+5.3%	+46
	Admin License	AL	160	A	+21.2%	+28
	Other	OT	142	A	+6.0%	+8
	Bond Forfeiture	BF	138	A	+39.4%	+39
	Show Cause	SC	102	A	+56.9%	+37
	Impoundment	IM	91	A	+15.2%	+12
	Abstract	AJ	76	▼	-9.5%	-8
	Preliminary Protective Order	PP	56	▼	-18.8%	-13
	Detinue	DT	28	▼	-74.5%	-82
	Protective Order	PO	25	▼	-21.9%	-7
	Interrogatory	IN	20	A	+33.3%	+5
	Capias	CA	3	A	+200.0%	+2
	Counter Claim	CC	3	\leftrightarrow		-
	Overweight	OC	1	\leftrightarrow		-
	Motion for Judgment	MJ	0	▼	-100.0%	-2
	Petition-Restore Arms	PR	0	▼	-100.0%	-2
	Tenants Assertion	TA	0	▼	-100.0%	-2
	Total	-	6,639	A	6.1%	+384
Civil	Mental Commitment	MC	653	▼	-4.4%	-30
ommitments	Other	OT	190	A	+29.3%	+43
	Emergency Custody Order	EC	160	A	+13.5%	+19
	Temporary Detention Order	TD	141	▼	-15.6%	-26
	Medical Emergency Temporary Detention Order	MT	2	\leftrightarrow		-
	Medical Emergency Custody Order	ME	1	A	-	+1
	Petition	PT	0	▼	-100.0%	-1
	Total		1,147	A	0.5%	+6
	GRAND TOTAL		17,571	A	0.0%	+2

^{*} Compared to same time period as previous year

^{**} Case Type Categories are defined in the 2017 Virginia Judicial Workload Assessment

January 2024 thru December 2024 Dispositions (Compared to January 2023 thru December 2023)

Fredericksburg District: 15 FIPS: 630

Dispositions by Major Case Category**				
Category	Summary	Change	% Change	Absolute Change
Felony	856	A	+25.3%	+173
Garnishment	1,613	A	-2.7%	-44
General Civil	3,351	▼	+9.7%	+295
Infraction/Civil Violation	5,042	A	-15.7%	-939
Involuntary Civil Commitments	190	▼	+28.4%	+42
Landlord /Tenant	919	▼	+5.0%	+44
Misdemeanor	3,416	A	+11.7%	+359
Other	2,103	A	+4.6%	+92
Protective Orders	81	▼	-19.8%	-20
GRAND TOTAL	17,571	A	0.0%	+2

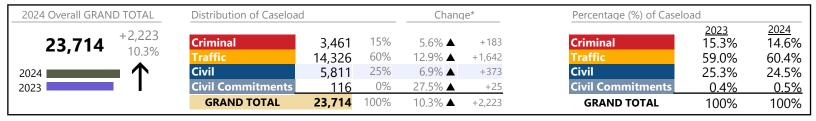
^{*} Compared to same time period as previous year

^{**} Case Type Categories are defined in the 2017 Virginia Judicial Workload Assessment

Hanover

January 2024 thru December 2024 Dispositions (Compared to January 2023 thru December 2023)

District: 15 FIPS: 085



Dispositions by Division & Code

Division	Case Type Description	Code	Summary	Change	% Change	Absolute Change
Criminal	Misdemeanor	M	1,893	A	+11.4%	+194
Criminai	Felony	F	1,030	▼	-0.7%	-7
	Capias	CA	321	▼	-8.0%	-28
	Show Cause	SC	133	▼	-3.6%	-5
	Civil Violation	CV	84	A	+52.7%	+29
	Total		3,461	A .	5.6%	+183
Traffic	Infraction	I	9,079	A	+6.6%	+564
Haine	Misdemeanor	M	4,931	A	+27.4%	+1,059
	Capias	CA	202	A	+6.3%	+12
	Felony	F	58	A	+16.0%	+8
	Show Cause	SC	38	A	+58.3%	+14
	Restricted Operators License	RL	18	▼	-35.7%	-10
	Civil Violation	CV	0	▼	-100.0%	-5
	Total		14,326	A	12.9%	+1,642
Civil	Warrant in Debt	WD	2,733	A	+23.0%	+511
CIVII	Garnishment	GA	1,679	▼	-8.6%	-158
	Unlawful Detainer	UD	417	▼	-13.8%	-67
	Other	OT	167	A	+9.9%	+15
	Preliminary Protective Order	PP	136	A	+10.6%	+13
	Show Cause	SC	132	A	+63.0%	+51
	Admin License	AL	131	A	+19.1%	+21
	Protective Order	PO	103	A	+7.3%	+7
	Bond Forfeiture	BF	94	▼	-23.6%	-29
	Impoundment	IM	64	▼	-1.5%	-1
	Detinue	DT	38	A	+11.8%	+4
	Interrogatory	IN	34	A	+70.0%	+14
	Motion for Judgment	MJ	33	▼	-15.4%	-6
	Abstract	AJ	32	▼	-11.1%	-4
	Tenants Assertion	TA	6	A	+50.0%	+2
	Counter Claim	CC	5	A	+66.7%	+2
	Capias	CA	3	A	+200.0%	+2
	Petition-Restore Arms	PR	2	▼	-50.0%	-2
	Interrogatory-Not	IC	1	A	-	+1
	Third Party Claim	TH	1	\leftrightarrow		-
	Mechanic's Lien	ML	0	▼	-100.0%	-1
	Petition to Require Blood Test	ВТ	0	▼	-100.0%	-1
	Restricted Operators License	RL	0	▼	-100.0%	-1
	Total		5,811	A	6.9%	+373
Civil	Temporary Detention Order	TD	82	A	+36.7%	+22
	For any and Constantin Contant	EC	22	▼	-8.3%	-2
Commitments	Mental Commitment	MC	10	A	+150.0%	+6
	Other	ОТ	1	\leftrightarrow		-
	Petition	PT	1	▼	-50.0%	-1
	Total		116	A	27.5%	+25
	GRAND TOTAL		23,714	A	10.3%	+2,223

^{*} Compared to same time period as previous year

^{**} Case Type Categories are defined in the 2017 Virginia Judicial Workload Assessment

Hanover
District: 15 FIPS: 085

January 2024 thru December 2024 Dispositions (Compared to January 2023 thru December 2023)

Dispositions by Major Case Category**				
Category	Summary	Change	% Change	Absolute Change
Felony	1,088	A	+0.1%	+1
Garnishment	1,713	A	-7.8%	-144
General Civil	2,831	▼	+21.7%	+505
Infraction/Civil Violation	9,163	▼	+6.9%	+588
Involuntary Civil Commitments	2	▼	-33.3%	-1
Landlord /Tenant	423	A	-13.3%	-65
Misdemeanor	6,842	▼	+22.2%	+1,242
Other	1,413	A	+5.8%	+77
Protective Orders	239	A	+9.1%	+20
GRAND TOTAL	23,714	A	10.3%	+2,223

^{*} Compared to same time period as previous year

King GeorgeDistrict: 15 FIPS: 099

January 2024 thru December 2024 Dispositions (Compared to January 2023 thru December 2023)

2024 Overall GRAND TOTAL Distribution of Caseload Percentage (%) of Caseload Change* 2023 10.0% 2024 -1,598 13% Criminal 10.7% 🔺 +97 Criminal 13.4% 1,001 -17.6% 70% -1,877 5,210 -26.5% **T** 78.0% 69.6% Civil Civil 1,238 17% 18.1% ▲ +190 11.5% 16.5% 2024 ■ **Civil Commitments** 1% 2023 -17.4% **T Civil Commitments** 0.5% 0.5% 38 -8 **GRAND TOTAL** 7,487 100% -17.6% **▼** -1,598 **GRAND TOTAL** 100% 100%

Dispositions by Division & Code

Division	Case Type Description	Code	Summary	Change	% Change	Absolute Change
Criminal	Misdemeanor	M	570	A	+8.8%	+46
Criminal	Felony	F	215		+9.7%	+19
		CA	87		+19.2%	+14
		CV	69		-12.7%	-10
	Show Cause	SC	60		+87.5%	+28
	Total		1,001	A	10.7%	+97
Traffic	Infraction	I	4,229	▼	-29.7%	-1,783
Hailic	Misdemeanor	M	903	▼	-11.0%	-112
		CA	36		+38.5%	+10
	Felony	F	33	A	+37.5%	+9
	Show Cause	SC	7	▼	-12.5%	-1
		CV	1	▼	-50.0%	-1
	Restricted Operators License	RL	1	A	-	+1
	Total		5,210		-26.5%	-1,877
Civil		WD	546		+41.5%	+160
CIVII		GA	222		+4.7%	+10
	Unlawful Detainer	UD	172		-9.0%	-17
	Admin License	AL	106		+7.1%	+7
		OT	44		-6.4%	-3
		PP	25			-
		PO	24		+60.0%	+9
	Show Cause	SC	23		+35.3%	+6
	, -	OC	16		-5.9%	-1
	Interrogatory	IN	15		+87.5%	+7
		IM	14			-
		AJ	12		+200.0%	+8
		MJ	9		+50.0%	+3
	=	DT	5	▼	-16.7%	-1
		CA	2		-	+2
	Tenants Assertion	TA	2	▼	-33.3%	-1
	Petition-Restore Arms	PR	1		-	+1
	Total		1,238	A	18.1%	+190
Civil	-	TD	34	A	+3.0%	+1
Commitments	, , ,	EC	3	▼	-76.9%	-10
		MC	1	A	-	+1
	Total		38	▼	-17.4%	-8
	GRAND TOTAL		7,487	▼	-17.6%	-1,598

Summary	Change	% Change	Absolute Change
248	A	+12.7%	+28
237	A	+7.7%	+17
569	A	+40.5%	+164
4,315	▼	-29.4%	-1,795
174	▼	-9.4%	-18
1,474	A	-4.2%	-65
	248 237 569 4,315 174	248	248

 $[\]ensuremath{^{*}}$ Compared to same time period as previous year

^{**} Case Type Categories are defined in the 2017 Virginia Judicial Workload Assessment

The data reported reflect the case management system. The case types reported may not necessitate judicial involvement.

January 2024 thru December 2024 Dispositions (Compared to January 2023 thru December 2023)

King GeorgeDistrict: 15 FIPS: 099

GRAND TOTAL	7,487		-17.6%	-1,598
Protective Orders	49	A	+22.5%	+9
Other	421	A	+17.3%	+62
046	401		. 17 20/	

Lancaster

January 2024 thru December 2024 Dispositions (Compared to January 2023 thru December 2023)

District: 15 FIPS: 103 2023 18.2% 2024 20.0% 60.4%



Dispositions by Division & Code

Division	Case Type Description	Code	Summary	Change	% Change	Absolute Change
Criminal	Misdemeanor	M	423	A	+1.0%	+4
Criminal	Felony	F	74	▼	-8.6%	-7
	Capias	CA	36	A	+24.1%	+7
	Show Cause	SC	20	▼	-28.6%	-8
	Civil Violation	CV	13	A	+85.7%	+6
	Restricted Operators License	RL	1	A	-	+1
	Total		567	A	0.5%	+3
Traffic	Infraction	I	1,268	▼	-19.4%	-305
Traffic	Misdemeanor	M	219	▼	-19.2%	-52
	Capias	CA	10	A	+42.9%	+3
	Show Cause	SC	9	A	+50.0%	+3
	Felony	F	8	A	+33.3%	+2
	Restricted Operators License	RL	1	▼	-66.7%	-2
	Civil Violation	CV		▼	-100.0%	-2
	Total		1,515	▼	-18.9%	-353
Civil	Warrant in Debt	WD	337	A	+42.8%	+101
CIVII	Garnishment	GA	134	▼	-1.5%	-2
	Other	ОТ	59	A	+28.3%	+13
	Unlawful Detainer	UD	52	▼	-17.5%	-11
	Admin License	AL	31	▼	-6.1%	-2
	Detinue	DT	29	A	+123.1%	+16
	Preliminary Protective Order	PP	29	▼	-3.3%	-1
	Impoundment	IM	7	A	+133.3%	+4
	Interrogatory	IN	7	A	+16.7%	+1
	Abstract	AJ	3	A	+50.0%	+1
	Show Cause	SC	3	▼	-62.5%	-5
	Tenants Assertion	TA	2	\Leftrightarrow		-
	Capias	CA	1	A	-	+1
	Overweight	ОС	0	▼	-100.0%	-1
	Protective Order	PO	0	▼	-100.0%	-3
	Total		694	A	19.2%	+112
Civil	Mental Commitment	MC	30	▼	-37.5%	-18
	Tamamanan Datamtian Ondan	TD	21	A	+31.3%	+5
Commitments	Emergency Custody Order	EC	9	A	+12.5%	+1
	Other	ОТ	4	▼	-33.3%	-2
	Total		64	▼	-17.9%	-14
	GRAND TOTAL		2,840	▼	-8.2%	-252

Category	Summary	Change	% Change	Absolute Change
Felony	82	A	-5.7%	-5
Garnishment	141	A	-0.7%	-1
General Civil	374	A	+47.2%	+120
Infraction/Civil Violation	1,281	▼	-19.1%	-302
Involuntary Civil Commitments	4	▼	-33.3%	-2
Landlord /Tenant	54	▼	-16.9%	-11

^{*} Compared to same time period as previous year

^{**} Case Type Categories are defined in the 2017 Virginia Judicial Workload Assessment

The data reported reflect the case management system. The case types reported may not necessitate judicial involvement.

January 2024 thru December 2024 Dispositions (Compared to January 2023 thru December 2023)

LancasterDistrict: 15 FIPS: 103

GRAND TOTAL	2,840	▼	-8.2%	-252
Protective Orders	29	▼	-12.1%	-4
Other	231	A	+0.9%	+2
Misdemeanor	644	_	-7.1%	-49

 $[\]ensuremath{^{*}}$ Compared to same time period as previous year

^{**} Case Type Categories are defined in the 2017 Virginia Judicial Workload Assessment

Northumberland
District: 15 FIPS: 133

January 2024 thru December 2024 Dispositions (Compared to January 2023 thru December 2023)

2024 Overall GRAND TOTAL Distribution of Caseload Percentage (%) of Caseload Change* 2024 22.7% 2023 23.7% 23% -154 Criminal Criminal 379 -28.9% **T** -25.6% 51% -476 51.0% 852 -35.8% **T** 59.2% Civil Civil 425 25% 13.0% 🔺 +49 16.7% 25.4% 2024 ■ 87.5% ▲ **Civil Commitments** 1% 0.9% 2023 +7 **Civil Commitments** 0.4% 15 **GRAND TOTAL** 1,671 100% -574 -25.6% **T GRAND TOTAL** 100% 100%

Dispositions by Division & Code

Division	Case Type Description	Code	Summary	Change	% Change	Absolute Change
Criminal	Misdemeanor	M	267	▼	-19.8%	-66
Criminal	Felony	F	66	▼	-58.8%	-94
	Show Cause	SC	19	A	+111.1%	+10
	Capias	CA	13	▼	-7.1%	-1
	Civil Violation	CV	13	▼	-7.1%	-1
	Motion	MO	1	▼	-66.7%	-2
	Total		379	▼	-28.9%	-154
Traffic	Infraction	I	602	▼	-43.2%	-457
Hailic	Misdemeanor	M	234	▼	-9.3%	-24
	Show Cause	SC	10	A	+150.0%	+6
	Capias	CA	3	A	-	+3
	Felony	F	3	▼	-40.0%	-2
	Restricted Operators License	RL	0	▼	-100.0%	-2
	Total		852	▼	-35.8%	-476
Civil	Warrant in Debt	WD	212	A	+39.5%	+60
Civii	Garnishment	GA	92	▼	-2.1%	-2
	Other	OT	31	▼	+10.7%	+3
	Unlawful Detainer	UD	28	▼	-22.2%	-8
	Protective Order	PO	17	A	+240.0%	+12
	Preliminary Protective Order	PP	16	A	+128.6%	+9
	Admin License	AL	10	▼	-44.4%	-8
	Detinue	DT	4	A	+33.3%	+1
	Abstract	AJ	3	▼	-25.0%	-1
	Bond Forfeiture	BF	3	▼	-50.0%	-3
	Impoundment	IM	3	▼	-57.1%	-4
	Interrogatory	IN	3	▼	-57.1%	-4
	Motion for Judgment	MJ	1	\leftrightarrow		-
	Show Cause	SC	1	▼	-85.7%	-6
	Tenants Assertion	TA	1	\Leftrightarrow		
	Total		425	A	13.0%	+49
Civil	Temporary Detention Order	TD	13	A	+85.7%	+6
Commitments	Emergency Custody Order	EC	2	A	+100.0%	+1
	Total		15	A	87.5%	+7
	GRAND TOTAL		1,671	▼	-25.6%	-574

Category	Summary	Change	% Change	Absolute Change
Felony	69	▼	-58.2%	-96
Garnishment	95	▼	-5.9%	-6
General Civil	217	▼	+35.6%	+57
Infraction/Civil Violation	615	▼	-42.7%	-458
Landlord /Tenant	29	▼	-21.6%	-8
Misdemeanor	501	▼	-15.5%	-92
Other	112	A	+7.7%	+8
Protective Orders	33	A	+175.0%	+21

 $[\]ensuremath{^{*}}$ Compared to same time period as previous year

^{**} Case Type Categories are defined in the 2017 Virginia Judicial Workload Assessment

The data reported reflect the case management system. The case types reported may not necessitate judicial involvement.

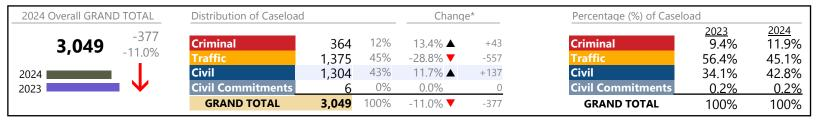
Northumberland
District: 15 FIPS: 133

January 2024 thru December 2024 Dispositions (Compared to January 2023 thru December 2023)

GRAND TOTAL 1,671 ▼ -25.6% -574

Richmond County
District: 15 FIPS: 159

January 2024 thru December 2024 Dispositions (Compared to January 2023 thru December 2023)



Dispositions by Division & Code

Division	Cons Towns Description	Codo			07.61	
Division	Case Type Description	Code	Summary	Change	% Change	Absolute Change
Criminal	Misdemeanor	M	212	A	+19.8%	+35
	Felony	F	104	A	+48.6%	+34
	Capias	CA	28	▼	-28.2%	-11
	Show Cause	SC	13	▼	-40.9%	-(
	Civil Violation	CV	5	▼	-61.5%	-8
	Restricted Operators License	RL	2		_	+2
	Total		364		13.4%	+43
Traffic	Infraction	I	1,187	▼	-28.8%	-479
Traine	Misdemeanor	M	183	▼	-28.8%	-74
	Felony	F	2	▼	-33.3%	-
	Capias	CA	1	▼	-66.7%	-2
	Restricted Operators License	RL	1	A	-	+
	Show Cause	SC	1	▼	-50.0%	
	Civil Violation	CV	0		-100.0%	-
	Total		1,375	▼	-28.8%	-557
Civil	Warrant in Debt	WD	1,136	A	+14.2%	+14
	Garnishment	GA	78	▼	-2.5%	-,
	Unlawful Detainer	UD	33	▼	-10.8%	
	Other	ОТ	17	▼	-15.0%	-
	Admin License	AL	16	▼	-11.1%	-
	Detinue	DT	6	A	-	+
	Preliminary Protective Order	PP	6	\leftrightarrow		
	Counter Claim	CC	3	A	-	+
	Interrogatory	IN	3	A	+50.0%	+
	Abstract	AJ	2	A	-	+
	Show Cause	SC	2	\leftrightarrow		
	Impoundment	IM	1	▼	-80.0%	
	Motion for Judgment	MJ	1	A	-	+
	Protective Order	PO	0	▼	-100.0%	-
	Restricted Operators License	RL	0	▼	-100.0%	-
	Total		1,304		11.7%	+137
Civil	Temporary Detention Order	TD	6	A	+20.0%	+
ommitments	Emergency Custody Order	EC	0		-100.0%	-
	Total		6		0.0%	
			3,049			

Category	Summary	Change	% Change	Absolute Change
Felony	106	A	+45.2%	+33
Garnishment	81	A	-1.2%	-1
General Civil	1,146	A	+14.4%	+144
Infraction/Civil Violation	1,192	▼	-29.0%	-488
Landlord /Tenant	33	▼	-10.8%	-4
Misdemeanor	398	A	-8.5%	-37
Other	87	_	-20.9%	-23
Protective Orders	6	▼	-14.3%	-1

^{*} Compared to same time period as previous year

^{**} Case Type Categories are defined in the 2017 Virginia Judicial Workload Assessment

The data reported reflect the case management system. The case types reported may not necessitate judicial involvement.

January 2024 thru December 2024 Dispositions (Compared to January 2023 thru December 2023)

Richmond County
District: 15 FIPS: 159

GRAND TOTAL 3,049 ▼ -11.0% -377

SpotsylvaniaDistrict: 15 FIPS: 177

January 2024 thru December 2024 Dispositions (Compared to January 2023 thru December 2023)

2024 Overall GRAND TOTAL Distribution of Caseload Change* Percentage (%) of Caseload 2024 2023 16.1% +3,50714% -137 Criminal 3,823 -3.5% **▼** Criminal 13.6% 28,069 14.3% 50% 14,148 22.8% +2,630 46.9% 50.4% Civil Civil 9,731 35% 12.7% ▲ +1,100 35.1% 34.7% **Civil Commitments** 1% -19.0% **▼** 2023 -86 **Civil Commitments** 1.8% 1.3% 367 **GRAND TOTAL** 100% 28,069 14.3% 🔺 +3,507 100% **GRAND TOTAL** 100%

Dispositions by Division & Code

Division	Case Type Description	Code	Summary	Change	% Change	Absolute Change
Criminal	Misdemeanor	M	2,379	A	+2.1%	+49
Criminai	Felony	F	984	▼	-11.1%	-123
	Capias	CA	302	▼	-14.9%	-53
	Civil Violation	CV	97	A	+4.3%	+4
	Show Cause	SC	61	▼	-18.7%	-14
	Total		3,823	▼	-3.5%	-137
Traffic	Infraction	I	10,925	A	+23.5%	+2,082
Harric	Misdemeanor	M	3,121	A	+21.0%	+541
	Capias	CA	62	A	+29.2%	+14
	Felony	F	32	▼	-3.0%	-1
	Show Cause	SC	6	▼	-50.0%	-6
	Civil Violation	CV	2	\leftrightarrow		-
	Total		14,148	A	22.8%	+2,630
Civil	Warrant in Debt	WD	5,007	A	+24.4%	+983
CIVII	Garnishment	GA	2,255	A	+5.7%	+121
	Unlawful Detainer	UD	1,154	▼	-10.3%	-133
	Other	OT	264	A	+68.2%	+107
	Preliminary Protective Order	PP	200	\leftrightarrow		-
	Admin License	AL	163	▼	-3.6%	-6
	Protective Order	PO	152	A	+10.9%	+15
	Show Cause	SC	127	A	+24.5%	+25
	Interrogatory	IN	104	A	+73.3%	+44
	Impoundment	IM	71	▼	-14.5%	-12
	Detinue	DT	67	▼	-33.0%	-33
	Abstract	AJ	64	▼	-23.8%	-20
	Motion for Judgment	MJ	63	A	+14.5%	+8
	Bond Forfeiture	BF	12	A	+100.0%	+6
	Capias	CA	9	A	+200.0%	+6
	Counter Claim	CC	9	\Leftrightarrow		-
	Tenants Assertion	TA	5	▼	-44.4%	-4
	Petition-Restore Arms	PR	4	▼	-20.0%	-1
	Overweight	OC	1	▼	-66.7%	-2
	Cross Claim	CR	0	▼	-100.0%	-1
	Restricted Operators License	RL	0	▼	-100.0%	-1
	Third Party Claim	TH	0		-100.0%	-2
	Total		9,731	A	12.7%	+1,100
Civil	Temporary Detention Order	TD	227	▼	-12.4%	-32
Commitments	Emergency Custody Order	EC	86	▼	-21.8%	-24
	Mental Commitment	MC	49	▼	-32.9%	-24
	Other	ОТ	4	▼	-63.6%	-7
	Medical Emergency Custody Order	ME	1		-	+1
	Total		367	▼	-19.0%	-86
	GRAND TOTAL		28,069	A	14.3%	+3,507

 $[\]ensuremath{^{*}}$ Compared to same time period as previous year

^{**} Case Type Categories are defined in the 2017 Virginia Judicial Workload Assessment

SpotsylvaniaDistrict: 15 FIPS: 177

January 2024 thru December 2024 Dispositions (Compared to January 2023 thru December 2023)

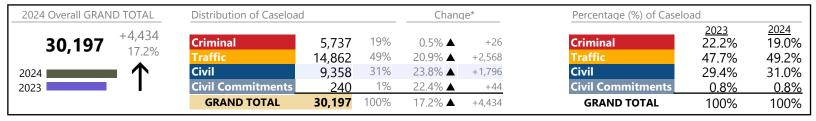
Dispositions by Major Case Category**				
Category	Summary	Change	% Change	Absolute Change
Felony	1,016	▼	-10.9%	-124
Garnishment	2,359	A	+7.5%	+165
General Civil	5,167	A	+23.2%	+973
Infraction/Civil Violation	11,025	▼	+23.3%	+2,084
Involuntary Civil Commitments	4	▼	-63.6%	-7
Landlord /Tenant	1,159	▼	-10.6%	-137
Misdemeanor	5,500	▼	+12.0%	+589
Other	1,487	A	-3.3%	-51
Protective Orders	352	A	+4.5%	+15
GRAND TOTAL	28,069	A	14.3%	+3,507

^{*} Compared to same time period as previous year

Stafford

January 2024 thru December 2024 Dispositions (Compared to January 2023 thru December 2023)

District: 15 FIPS: 179



Dispositions by Division & Code

Division	Case Type Description	Code	Summary	Change	% Change	Absolute Change
Criminal	Misdemeanor	M	3,139	A	+4.9%	+148
Criminal	Felony	F	1,562	▼	-14.7%	-270
	Capias	CA	737	A	+18.7%	+116
	Show Cause	SC	155	A	+14.8%	+20
	Civil Violation	CV	144	A	+9.1%	+12
	Total	-	5,737	A	0.5%	+26
Traffic	Infraction	I	11,182	A	+22.1%	+2,021
Hailic	Misdemeanor	M	3,418	A	+19.3%	+554
	Capias	CA	109	A	+12.4%	+12
	Felony	F	108	▼	-10.0%	-12
	Civil Violation	CV	33	▼	-17.5%	-7
	Show Cause	SC	12	\Leftrightarrow		-
	Total		14,862	A	20.9%	+2,568
Civil	Warrant in Debt	WD	4,185	A	+40.7%	+1,211
CIVII	Garnishment	GA	2,256	A	+24.2%	+440
	Unlawful Detainer	UD	1,225	A	+5.1%	+59
	Admin License	AL	342	A	+3.6%	+12
	Impoundment	IM	297	A	+14.7%	+38
	Show Cause	SC	240	A	+3.4%	+8
	Other	ОТ	236	▼	-6.0%	-15
	Preliminary Protective Order	PP	166	A	+16.9%	+24
	Interrogatory	IN	94	▼	-24.8%	-31
	Abstract	AJ	77	▼	-33.6%	-39
	Bond Forfeiture	BF	75	A	+87.5%	+35
	Motion for Judgment	MJ	64	A	+73.0%	+27
	Protective Order	PO	46	A	+21.1%	+8
	Detinue	DT	16	<u> </u>	+6.7%	+1
	Tenants Assertion	TA	15	_	+50.0%	+5
	Capias	CA	5	_ ▼	-28.6%	-2
	Counter Claim	CC	5	<u> </u>	+25.0%	+1
	Zoning Violation	ZO	5	_		+5
	Petition to Require Blood Test	BT	3		_	+3
	Overweight	OC	2	_	_	+2
	Restricted Operators License	RL	2	_	_	+2
	Attachment	AT	1	_	_	+1
	Petition-Restore Arms	PR	1			+1
	Total	110	9,358	<u> </u>	23.8%	+1,796
Civil	Temporary Detention Order	TD	164	A	+62.4%	+63
	Emergency Custody Order	EC	75	_	-20.2%	-19
Commitments	Mental Commitment	MC	1	Å	20.270	+1
	Medical Emergency Temporary Detention Order	MT	0		-100.0%	-1
	Total		240	A	22.4%	+44
	I .	_	30,197		17.2%	+4,434

^{*} Compared to same time period as previous year

^{**} Case Type Categories are defined in the 2017 Virginia Judicial Workload Assessment

Stafford

January 2024 thru December 2024 Dispositions (Compared to January 2023 thru December 2023) District: 15 FIPS: 179

Dispositions by Major Case Category**				
Category	Summary	Change	% Change	Absolute Change
Felony	1,670	▼	-14.4%	-282
Garnishment	2,350	▼	+21.1%	+409
General Civil	4,327	A	+40.1%	+1,239
Infraction/Civil Violation	11,361	A	+21.7%	+2,028
Landlord /Tenant	1,240	A	+5.4%	+64
Misdemeanor	6,564	A	+12.1%	+709
Other	2,473	A	+10.5%	+235
Protective Orders	212	A	+17.8%	+32
GRAND TOTAL	30,197		17.2%	+4,434

^{*} Compared to same time period as previous year

Westmoreland

January 2024 thru December 2024 Dispositions (Compared to January 2023 thru December 2023)

District: 15 FIPS: 193

2024 Overall GRAND TOTAL		Distribution of Caseload		Change*		le*	Percentage (%) of Caseload		
5,476	+351 6.8%	Criminal Traffic Civil	633 3,720 1,079	12% 68% 20%	5.3% ▲ -0.1% ▼ 41.8% ▲	+32 -4 +318	Criminal Traffic Civil	2023 11.7% 72.7% 14.8%	2024 11.6% 67.9% 19.7%
2023	ı	Civil Commitments GRAND TOTAL	5, 476	1% 100%	12.8% ▲ 6.8% ▲	+5 +351	Civil Commitments GRAND TOTAL	0.8% 100%	0.8% 100%

Dispositions by Division & Code

Division	Case Type Description	Code	Summary	Change	% Change	Absolute Change
Criminal	Misdemeanor	M	484	A	+14.2%	+60
Criminal	Felony	F	110	▼	-16.0%	-21
	Capias	CA	25	A	+8.7%	+2
	Show Cause	SC	8	▼	-20.0%	-2
	Civil Violation	CV	6	▼	-53.8%	-7
	Total		633	A	5.3%	+32
Traffic	Infraction	I	3,072	▼	-2.4%	-76
Hailic	Misdemeanor	M	580	A	+16.0%	+80
	Capias	CA	30	▼	-14.3%	-5
	Show Cause	SC	18	▼	-25.0%	-6
	Felony	F	14	A	+55.6%	+5
	Civil Violation	CV	6	▼	-25.0%	-2
	Total		3,720	▼	-0.1%	-4
Civil	Warrant in Debt	WD	588	A	+109.3%	+307
Civii	Garnishment	GA	183	▼	-8.5%	-17
	Unlawful Detainer	UD	100	A	+3.1%	+3
	Other	OT	60	A	+42.9%	+18
	Impoundment	IM	53	▼	-22.1%	-15
	Admin License	AL	46	A	+35.3%	+12
	Protective Order	PO	25	A	+66.7%	+10
	Preliminary Protective Order	PP	8	A	+33.3%	+2
	Interrogatory	IN	6	A	+100.0%	+3
	Show Cause	SC	3	A	+200.0%	+2
	Abstract	AJ	2	▼	-66.7%	-4
	Detinue	DT	2	▼	-60.0%	-3
	Motion for Judgment	MJ	11	▼	-50.0%	-1
	Petition-Restore Arms	PR	1	\leftrightarrow		-
	Tenants Assertion	TA	1		-	+1
	Total		1,079	A	41.8%	+318
Civil	Temporary Detention Order	TD	40	A	+11.1%	+4
Commitments	Emergency Custody Order	EC	4		+33.3%	+1
commitments	Total		44	A	12.8%	+5

Category	Summary	Change	% Change	Absolute Change
Felony	124	A	-11.4%	-16
Garnishment	189	A	-6.9%	-14
General Civil	605	A	+105.1%	+310
Infraction/Civil Violation	3,084	▼	-2.7%	-85
Landlord /Tenant	101	A	+4.1%	+4
Misdemeanor	1,064	A	+15.2%	+140
Other	276	A		0
Protective Orders	33	A	+57.1%	+12
GRAND TOTAL	5,476	A	6.8%	+351

 $[\]ensuremath{^{*}}$ Compared to same time period as previous year

^{**} Case Type Categories are defined in the 2017 Virginia Judicial Workload Assessment

The data reported reflect the case management system. The case types reported may not necessitate judicial involvement.

Westmoreland
District: 15 FIPS: 193

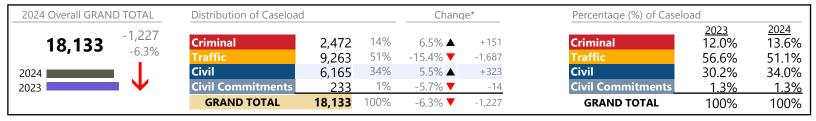
January 2024 thru December 2024 Dispositions (Compared to January 2023 thru December 2023)

3/5/2025 1:00:34PM

Albemarle

January 2024 thru December 2024 Dispositions (Compared to January 2023 thru December 2023)

District: 16 FIPS: 003



Dispositions by Division & Code

Division	Case Type Description	Code	Summary	Change	% Change	Absolute Change
Criminal	Misdemeanor	M	1,354	A	+3.7%	+48
Criminal	Felony	F	512	▼	-1.3%	-7
	Capias	CA	262	A	+4.4%	+11
	Show Cause	SC	243	A	+17.4%	+36
	Civil Violation	CV	101	A	+165.8%	+63
	Total		2,472	A	6.5%	+151
Traffic	Infraction	I	7,358	▼	-16.8%	-1,485
Hallic	Misdemeanor	M	1,724	▼	-12.5%	-246
	Capias	CA	82	A	+13.9%	+10
	Show Cause	SC	64	A	+77.8%	+28
	Felony	F	30	A	+7.1%	+2
	Civil Violation	CV	5		+400.0%	+4
	Total		9,263	▼	-15.4%	-1,687
Civil	Warrant in Debt	WD	2,400	A	+23.2%	+452
Civii	Garnishment	GA	1,606	A	+25.3%	+324
	Unlawful Detainer	UD	1,105	▼	-19.2%	-262
	Other	OT	263	▼	-5.4%	-15
	Detinue	DT	218	▼	-23.2%	-66
	Protective Order	PO	130		-0.8%	-1
	Preliminary Protective Order	PP	126	▼	-21.7%	-35
	Interrogatory	IN	75	▼	-35.9%	-42
	Admin License	AL	69	▼	-14.8%	-12
	Abstract	AJ	61	A	+90.6%	+29
	Show Cause	SC	47	▼	-39.0%	-30
	Impoundment	IM	17	▼	-43.3%	-13
	Motion for Judgment	MJ	14	▼	-12.5%	-2
	Counter Claim	CC	9		-50.0%	-9
	Zoning Violation	ZO	8		+60.0%	+3
	Overweight	oc	5		+400.0%	+4
	Tenants Assertion	TA	5	▼	-37.5%	-3
	Bond Forfeiture	BF	2	<u> </u>	+100.0%	+1
	Restricted Operators License	RL	2	A	-	+2
	Distress Seizure	DS	1	A	-	+1
	Petition to Require Blood Test	BT	1	_	-	+1
	Petition-Restore Arms	PR	1		-66.7%	-2
	Capias	CA	0		-100.0%	-2
	Total		6,165		5.5%	+323
Civil	Temporary Detention Order	TD	145	▼	-15.2%	-26
Commitments	Emergency Custody Order	EC	85	A	+13.3%	+10
	Mental Commitment	MC	2	A	-	+2
	Medical Emergency Temporary Detention Order	MT	1	A	400.000	+1
	Petition	PT	0		-100.0%	
	Total		233	▼	-5.7%	-14
	GRAND TOTAL		18,133	▼	-6.3%	-1,227

^{*} Compared to same time period as previous year

^{**} Case Type Categories are defined in the 2017 Virginia Judicial Workload Assessment

AlbemarleDistrict: 16 FIPS: 003

January 2024 thru December 2024 Dispositions (Compared to January 2023 thru December 2023)

Dispositions by Major Case Category**				
Category	Summary	Change	% Change	Absolute Change
Felony	542	A	-0.9%	-5
Garnishment	1,681	▼	+20.2%	+282
General Civil	2,728	A	+16.7%	+390
Infraction/Civil Violation	7,469	A	-15.9%	-1,414
Involuntary Civil Commitments	0	▼	-100.0%	-1
Landlord /Tenant	1,110	▼	-19.3%	-265
Misdemeanor	3,088	A	-5.9%	-193
Other	1,259	A	+1.2%	+15
Protective Orders	256		-12.3%	-36
GRAND TOTAL	18,133	▼	-6.3%	-1,227

^{*} Compared to same time period as previous year

^{**} Case Type Categories are defined in the 2017 Virginia Judicial Workload Assessment

Charlottesville

January 2024 thru December 2024 Dispositions (Compared to January 2023 thru December 2023)

District: 16 FIPS: 540



Dispositions by Division & Code

Division	Case Type Description	Code	Summary	Change	% Change	Absolute Change
Criminal	Misdemeanor	M	1,019	A	+2.1%	+21
Criminai	Felony	F	287	▼	-24.9%	-95
	Capias	CA	217	▼	-1.8%	-4
	Show Cause	SC	158	A	+17.9%	+24
	Civil Violation	CV	31	▼	-20.5%	-8
	Total		1,712	▼	-3.5%	-62
Traffic	Infraction	I	2,195	▼	-22.5%	-636
Hanne	Misdemeanor	M	454	▼	-18.5%	-103
	Show Cause	SC	30	A	+30.4%	+7
	Capias	CA	27	▼	-12.9%	-4
	Felony	F	3	A	-	+3
	Civil Violation	CV	0	▼	-100.0%	-1
	Other	0	0	<u> </u>	-100.0%	-1
	Total		2,709	▼	-21.3%	-735
Civil	Warrant in Debt	WD	1,082	A	+32.3%	+264
	Garnishment	GA	493	▼	-1.4%	-7
	Unlawful Detainer	UD	327	▼	-1.5%	-5
	Other	ОТ	240	<u> </u>	+5.7%	+13
	Protective Order	РО	93	▼	-11.4%	-12
	Preliminary Protective Order	PP	85	<u> </u>	-23.4%	-26
	Admin License	AL IN	44	<u> </u>	-32.3% -11.5%	-21
	Interrogatory		23	•		-3 +19
	Abstract Motion for Judgment	MJ	21 15	A	+950.0% -25.0%	+ 19
	Show Cause	SC	12	*	-50.0%	-5 -12
	Impoundment	IM		*	-15.4%	-12 -2
	Detinue	DT	11 7	¥	-63.2%	-2 -12
	Tenants Assertion	TA	7	▼	-22.2%	-12
	Counter Claim	CC	2	¥	-33.3%	-2 -1
	Bond Forfeiture	BF	0	▼	-100.0%	-1
	Petition-Restore Arms	PR	0	¥	-100.0%	-1
	Zoning Violation	ZO	0	. · · · · · · · · · · · · · · · · · · ·	-100.0%	-1
	Total		2,462	A	8.1%	+185
Civil	Mental Commitment	МС	349	A	+44.8%	+108
Commitments	Temporary Detention Order	TD	209	▼	-16.7%	-42
Commitments	Emergency Custody Order		167	▼	-13.5%	-26
	Other	ОТ	108	A	+8.0%	+8
	Medical Emergency Temporary Detention Order	MT	4	A	+33.3%	+1
	Medical Emergency Custody Order	ME	0	▼	-100.0%	-2
	Total		837	A	5.9%	+47
	GRAND TOTAL		7,720	▼	-6.8%	-565

Category	Summary	Change	% Change	Absolute Change
Felony	290	A	-24.1%	-92
Garnishment	516	▼	-1.9%	-10
General Civil	1,164	▼	+26.4%	+243

^{*} Compared to same time period as previous year

^{**} Case Type Categories are defined in the 2017 Virginia Judicial Workload Assessment

The data reported reflect the case management system. The case types reported may not necessitate judicial involvement.

January 2024 thru December 2024 Dispositions (Compared to January 2023 thru December 2023)

Charlo	ttesville
District: 16	FIPS: 540

+8.0% -2.1% -5.3% +4.4% -17.6%	-7 -83
-2.1% -5.3%	+8 -7 -83 +60
-2.1%	-7
+8.0%	+8
. 0 00/	
-22.5%	-646
	-22.5%

3/5/2025 1:00:34PM

^{*} Compared to same time period as previous year The data reported reflect the case management system. The case types reported may not necessitate judicial involvement.

^{**} Case Type Categories are defined in the 2017 Virginia Judicial Workload Assessment

Culpeper

January 2024 thru December 2024 Dispositions (Compared to January 2023 thru December 2023)

District: 16 FIPS: 047



Dispositions by Division & Code

· · · · · · · · · · · · · · · · · · ·	GRAND TOTAL		12,800	A	11.2%	+1,288
	Total	-	64	▼	-38.5%	-40
	Mental Commitment	MC	0	<u> </u>	-100.0%	-1 -1
Commitments	Emergency Custody Order Medical Emergency Temporary Detention Order	EC MT	15 0	▼	-34.8% -100.0%	-8 -1
Civil	Temporary Detention Order	TD	49	▼	-38.0%	-30
	Total		3,101	A	29.4%	+705
	Petition to Require Blood Test	ВТ	0		-100.0%	-1
	Counter Claim	CC	0	▼	-100.0%	-3
	Zoning Violation	ZO	1	A	-	+1
	Restricted Operators License	RL	1	A	-	+1
	Capias	CA	1	-	-66.7%	-2
	Petition-Restore Arms	PR	2	<u> </u>	+100.0%	+1
	Motion for Judgment	MJ	5	-	-44.4%	-4
	Overweight	OC	7	A	+600.0%	+ /
	Bond Forfeiture	BF	25 24	× ×	-7.4% +41.2%	-2 +7
	Interrogatory Abstract	IN AJ	26 25	*	-29.7% -7.4%	-11 -2
	Show Cause	SC	35	A	+2.9%	+1
	Detinue	DT	45	▼	-34.8%	-24
	Protective Order	PO	49	<u> </u>	+44.1%	+15
	Preliminary Protective Order	PP	58	A	+34.9%	+15
	Impoundment	IM	60	▼	-3.2%	-2
	Admin License	AL	73	A	+4.3%	+3
	Other	OT	102	A	+56.9%	+37
	Unlawful Detainer	UD	293	▼	-4.2%	-13
CIVII	Garnishment	GA	831	A	+12.8%	+94
Civil	Warrant in Debt	WD	1,463	A	+66.8%	+586
	Total		7,954	A	12.1%	+859
	Restricted Operators License	RL	3	▼	-50.0%	-3
	Civil Violation	CV	33	_	+32.0%	+8
	Felony	F	60	_	+27.7%	+13
	Show Cause Capias	CA	280 225	A	+20.3%	+38
	Misdemeanor	M SC	2,215	A	+7.0% +18.6%	+145
Traffic	Infraction	I	5,138	A	+13.6%	+614
	Total		1,681	·	-12.3%	-236
	Civil Violation	CV	32	*	-38.5%	-20
	Capias	CA	158		-14.6%	-27
	Show Cause	SC	159	▼	-14.5%	-27
Crimina	Felony	F	435	▼	-24.0%	-137
Criminal	Misdemeanor	M	897	▼	-2.7%	-25
					% Change	Absolute Change

Category	Summary	Change	% Change	Absolute Change
Felony	495	A	-20.0%	-124
Garnishment	857	▼	+10.7%	+83

 $[\]ensuremath{^{*}}$ Compared to same time period as previous year

^{**} Case Type Categories are defined in the 2017 Virginia Judicial Workload Assessment

The data reported reflect the case management system. The case types reported may not necessitate judicial involvement.

January 2024 thru December 2024 Dispositions (Compared to January 2023 thru December 2023)

CulpeperDistrict: 16 FIPS: 047

General Civil	1,538	A	+58.1%	+565
Infraction/Civil Violation	5,210	A	+13.2%	+608
Landlord /Tenant	293	▼	-4.2%	-13
Misdemeanor	3,117	A	+4.0%	+119
Other	1,183	▼	+1.7%	+20
Protective Orders	107	A	+39.0%	+30
GRAND TOTAL	12,800	A	11.2%	+1,288

Fluvanna

January 2024 thru December 2024 Dispositions (Compared to January 2023 thru December 2023)

District: 16 FIPS: 065

2024 Overall GRAND TOTAL		Distribution of Caseload	load		Change*		Percentage (%) of Caseload		
4,200 -8	315	Criminal Traffic	503 2,638	12% 63%	4.6% ▲ -27.7% ▼	+22	Criminal Traffic	2023 9.6% 72.8%	2024 12.0% 62.8%
2024		Civil Civil Commitments	1,005	24% 1%	22.9% ▲ -19.4% ▼	+187	Civil Commitments	16.3% 1.3%	23.9% 1.3%
		GRAND TOTAL	4,200	100%	-16.3% ▼	-815	GRAND TOTAL	100%	100%

Dispositions by Division & Code

Criminal Misdemeanor Felony F 97 Show Cause SC 61 Capias CA 43 Civil Violation CV 25 Total 503 Traffic Infraction I 1,963 Misdemeanor M 498 Show Cause SC 103 Capias CA 69 Felony F 4 Civil Violation CV 1 Total 2,638 Warrant in Debt WD 593 Garnishment GA 221 Impoundment IIM 48 Other OT 33 Preliminary Protective Order PP 30 Unlawful Detainer UD 23 Admir License AL 12 Interrogatory IN 12 Protective Order PO 12 Show Cause SC		
Felony	ange % Change	Absolute Change
Show Cause	+20.4%	+47
Capias	-7.6%	-8
Capias	▼ -15.3%	-11
Traffic Total Total Total Total Traffic Tr	-6.5%	-3
Traffic Infraction I 1,963 Misdemeanor M 498 5how Cause SC 103 Capias CA 69 Felony F 4 4 Civil Violation CV 1 Total 2,638 Civil Warrant in Debt WD 593 Garnishment GA 221 Impoundment IM 48 Other OT 33 Preliminary Protective Order PP 30 Unlawful Detainer UD 23 Admin License AL 12 Interrogatory IN 12 Protective Order PO 12 Show Cause SC 12 Detinue DT 5 Motion for Judgment MJ 2 Abstract AJ 1 Petition-Restore Arms PR 1 Overweight Tenants Assertion TA O Total Total Temporary Detention Order TD 21 Emergency Custody Order EC 9	▼ -10.7%	-3
Misdemeanor	4.6 %	+22
Misdeffeation	-36.2%	-1,115
Capias Felony F	+8.5%	+39
Felony	+27.2%	+22
Civil Violation	+165.4%	+43
Total 2,638	\Leftrightarrow	-
Civil Warrant in Debt Garnishment GA 221 Impoundment IIM 48 Other OT 33 Preliminary Protective Order PP 30 Unlawful Detainer UD 23 Admin License AL 12 Interrogatory IN 12 Protective Order PO 12 Show Cause SC 12 Detinue DT 5 Motion for Judgment MJ 2 Abstract AJ 1 Petition-Restore Arms Overweight OC 0 Tenants Assertion TA 0 Civil Mental Commitment MC 23 Commitments WD 593 GA 221 IM 48 OT 33 Preliminary Protective Order PP 30 UD 23 AL 12 PP 30 PP 31 PP 5 PP 30 PP 41 PP 5 PP 41 PP 5 PP 41 PP 5 PP 41 PP 61 PP 61 PP 61 PP 62 PP 64 P	\Leftrightarrow	
Garnishment Impoundment Impoundment Other Other OT 33 Preliminary Protective Order PP 30 Unlawful Detainer Admin License AL Interrogatory IN 12 Protective Order PP 13 Show Cause SC 12 Detinue Motion for Judgment Motion for Judgment Petition-Restore Arms Overweight Tenants Assertion Total Civil Commitments GA 221 IM 48 221 IM 48 221 IM 48 221 IM 48 23 23 24 24 24 25 26 27 28 29 20 21 21 21 21 22 21 22 23 24 24 24 25 26 27 27 28 29 20 21 21 21 21 21 21 21 21 21 21 21 21 21	-27.7%	-1,011
Impoundment IM 48 Other OT 33 Preliminary Protective Order PP 30 Unlawful Detainer UD 23 Admin License AL 12 Interrogatory IN 12 Protective Order PO 12 Show Cause SC 12 Detinue DT 5 Motion for Judgment MJ 2 Abstract AJ 1 Petition-Restore Arms PR 1 Overweight OC 0 Tenants Assertion TA 0 Civil Commitments GA 221 IM 48 C21 IM 48 OT 33 Admin License IM 48 OT 23 Temporary Detention Order ID 21 Emergency Custody Order ID 21 Impoundment IM 48 Abs 48	+65.6%	+235
Other OT 33 Preliminary Protective Order PP 30 Unlawful Detainer UD 23 Admin License AL 12 Interrogatory IN 12 Protective Order PO 12 Show Cause SC 12 Detinue DT 5 Motion for Judgment MJ 2 Abstract AJ 1 Petition-Restore Arms PR 1 Overweight OC 0 Tenants Assertion TA 0 Total 1,005 Civil Mental Commitment MC 23 Temporary Detention Order TD 21 Emergency Custody Order EC 9	+4.2%	+9
Preliminary Protective Order PP 30 Unlawful Detainer UD 23 Admin License AL 12 Interrogatory IN 12 Protective Order PO 12 Show Cause SC 12 Detinue DT 5 Motion for Judgment MJ 2 Abstract AJ 1 Petition-Restore Arms PR 1 Overweight OC 0 Tenants Assertion TA 0 Total 1,005 Civil Commitments MC 23 Temporary Detention Order TD 21 Emergency Custody Order EC 9	▼ -49.5%	-47
Unlawful Detainer	▼ -10.8%	-4
Admin License AL 12 Interrogatory IN 12 Protective Order PO 12 Show Cause SC 12 Detinue DT 5 Motion for Judgment MJ 2 Abstract AJ 1 Petition-Restore Arms PR 1 Overweight OC 0 Tenants Assertion TA 0 Total 1,005 Civil Mental Commitment MC 23 Temporary Detention Order TD 21 Emergency Custody Order EC 9	+87.5%	+14
Interrogatory	▼ -45.2%	-19
Protective Order	▼ -33.3%	-6
Show Cause	▼ -14.3%	-2
Detinue	+9.1%	+1
Motion for Judgment MJ 2 Abstract AJ 1 Petition-Restore Arms PR 1 Overweight OC 0 Tenants Assertion TA 0 Total 1,005 Civil Mental Commitment MC 23 Temporary Detention Order TD 21 Emergency Custody Order EC 9	+100.0%	+6
Abstract	-28.6%	-2
Petition-Restore Arms	_	+2
Overweight Tenants Assertion OC TAIN OC	_	+1
Tenants Assertion	_	+1
Total 1,005 Civil Mental Commitment MC 23 Temporary Detention Order TD 21 Emergency Custody Order EC 9	▼ -100.0%	-1
Civil Mental Commitment MC 23 Commitments Temporary Detention Order TD 21 Emergency Custody Order EC 9	▼ -100.0%	-1
Commitments Temporary Detention Order TD 21 Emergency Custody Order EC 9	▲ 22.9%	+187
Emergency Custody Order EC 9	▲ +43.8%	+7
Emergency Custody Order EC 9	▼ -44.7%	-17
	-30.8%	-4
Medical Emergency Custody Order ME 1	_	+1
Total 54	-19.4%	-13
GRAND TOTAL 4,200	▼ -16.3%	-815

Category	Summary	Change	% Change	Absolute Change
Felony	101	▼	-7.3%	-8
Garnishment	233	▼	+3.1%	+7
General Civil	608	A	+61.7%	+232
Infraction/Civil Violation	1,989	▼	-36.0%	-1,119
Landlord /Tenant	23	▼	-46.5%	-20
Misdemeanor	775	A	+12.5%	+86
Other	429	A	-1.8%	-8

 $[\]ensuremath{^{*}}$ Compared to same time period as previous year

^{**} Case Type Categories are defined in the 2017 Virginia Judicial Workload Assessment

The data reported reflect the case management system. The case types reported may not necessitate judicial involvement.

Fluvanna District: 16 FIPS: 065


January 2024 thru December 2024 Dispositions (Compared to January 2023 thru December 2023)

Protective Orders 42 +55.6% **GRAND TOTAL** 4,200 -16.3%

Goochland

January 2024 thru December 2024 Dispositions (Compared to January 2023 thru December 2023)

District: 16 FIPS: 075



Dispositions by Division & Code

Division	Case Type Description	Code	Summary	Change	% Change	Absolute Change
Criminal	Misdemeanor	M	364	A	+8.0%	+27
Crimina	Felony	F	94	A	+42.4%	+28
	Civil Violation	CV	41	A	+17.1%	+6
	Show Cause	SC	24	A	+20.0%	+4
	Capias	CA	15	▼	-51.6%	-16
	Total		538	A	10.0%	+49
Traffic	Infraction	I	4,833	A	+6.5%	+295
Harrie	Misdemeanor	M	1,225	A	+2.4%	+29
	Capias	CA	6	▼	-25.0%	-2
	Show Cause	SC	5	▼	-54.5%	-6
	Felony	F	4	▼	-33.3%	-2
	Civil Violation	CV	2	A	+100.0%	+1
	Other	0	1		-	+1
	Total		6,076	A	5.5%	+316
Civil	Warrant in Debt	WD	439	A	+83.7%	+200
Civii	Garnishment	GA	157	A	+9.0%	+13
	Admin License	AL	78	A	+16.4%	+11
	Unlawful Detainer	UD	61	A	+19.6%	+10
	Other	OT	36	A	+2.9%	+1
	Impoundment	IM	20	A	+100.0%	+10
	Preliminary Protective Order	PP	15	▼	-11.8%	-2
	Motion for Judgment	MJ	11	A	+57.1%	+4
	Overweight	OC	10	A	+100.0%	+5
	Detinue	DT	8	A	+100.0%	+4
	Protective Order	PO	7	A	+16.7%	+1
	Show Cause	SC	6	▼	-14.3%	-1
	Interrogatory	IN	4	▼	-20.0%	-1
	Abstract	AJ	1	A	-	+1
	Tenants Assertion	TA	1	\Leftrightarrow		-
	Counter Claim	CC	0	▼	-100.0%	-3
	Third Party Claim	TH	0	▼	-100.0%	-1
	Total		854	A	41.9%	+252
Civil	Emergency Custody Order	EC	6	A	+200.0%	+4
Commitments	Temporary Detention Order	TD	3	A	-	+3
eominitine its	Mental Commitment	MC	1	A	-	+1
	Total		10	A	400.0%	+8
	GRAND TOTAL		7,478	A	9.1%	+625

Category	Summary	Change	% Change	Absolute Change
Felony	98	A	+36.1%	+26
Garnishment	161	▼	+8.1%	+12
General Civil	470	A	+82.2%	+212
Infraction/Civil Violation	4,887	A	+6.7%	+308
Landlord /Tenant	62	A	+19.2%	+10
Misdemeanor	1,589	A	+3.7%	+56

 $[\]ensuremath{^{*}}$ Compared to same time period as previous year

^{**} Case Type Categories are defined in the 2017 Virginia Judicial Workload Assessment

The data reported reflect the case management system. The case types reported may not necessitate judicial involvement.

January 2024 thru December 2024 Dispositions (Compared to January 2023 thru December 2023)

GoochlandDistrict: 16 FIPS: 075

 Other
 189
 ▲
 +1.1%
 +2

 Protective Orders
 22
 ▲
 -4.3%
 -1

 GRAND TOTAL
 7,478
 ▲
 9.1%
 +625

^{*} Compared to same time period as previous year

January 2024 thru December 2024 Dispositions (Compared to January 2023 thru December 2023)

Greene District: 16 FIPS: 079

2023 11.5% 2024 9.1%



Dispositions by Division & Code

Division	Case Type Description	Code	Summary	Change	% Change	Absolute Change
Criminal	Misdemeanor	M	374	A	+11.6%	+39
Criminai	Felony	F	94	▼	-10.5%	-11
	Civil Violation	CV	50	A	+6.4%	+3
	Capias	CA	40	▼	-11.1%	-5
	Show Cause	SC	30	▼	-6.3%	-2
	Restricted Operators License	RL	2	▼	-33.3%	-1
	Total		590	A	4.1%	+23
Traffic	Infraction	I	4,295	A	+37.0%	+1,160
Hailic	Misdemeanor	M	570	A	+26.9%	+121
	Capias	CA	6	▼	-40.0%	-4
	Felony	F	6	\leftrightarrow		-
	Show Cause	SC	3	▼	-57.1%	-4
	Civil Violation	CV	1	▼	-75.0%	-3
	Restricted Operators License	RL	1	\leftrightarrow		-
	Total		4,882	A	35.2%	+1,270
Civil	Warrant in Debt	WD	385	A	+63.8%	+150
CIVII	Garnishment	GA	243	A	+11.0%	+24
	Unlawful Detainer	UD	77	▼	-15.4%	-14
	Admin License	AL	50	▼	-7.4%	-4
	Other	OT	49	A	+81.5%	+22
	Preliminary Protective Order	PP	44	A	+100.0%	+22
	Protective Order	PO	40	A	+100.0%	+20
	Impoundment	IM	21	A	+90.9%	+10
	Interrogatory	IN	16	A	+128.6%	+9
	Show Cause	SC	15	\Leftrightarrow		-
	Abstract	AJ	11	\leftrightarrow		-
	Motion for Judgment	MJ	5	▼	-28.6%	-2
	Tenants Assertion	TA	5	A	+150.0%	+3
	Detinue	DT	1	A	-	+1
	Zoning Violation	ZO	1	▼	-50.0%	-1
	Counter Claim	CC	0	▼	-100.0%	-2
	Overweight	OC	0	▼	-100.0%	-1
	Petition-Restore Arms	PR	0	▼	-100.0%	-2
	Total		963	A	32.3%	+235
Civil	Temporary Detention Order	TD	32	▼	-3.0%	-1
ommitmen	Emergency Custody Order	EC	15		+87.5%	+7
- Chilling the Chil	Total		47	A	14.6%	+6
	GRAND TOTAL		6,482	A	31.0%	+1,534

Category	Summary	Change	% Change	Absolute Change
Felony	100	▼	-9.9%	-11
Garnishment	259	A	+14.6%	+33
General Civil	403	A	+63.2%	+156
Infraction/Civil Violation	4,346	▼	+36.4%	+1,159
Landlord /Tenant	82	A	-11.8%	-11
Misdemeanor	948	▼	+20.0%	+158

^{*} Compared to same time period as previous year

^{**} Case Type Categories are defined in the 2017 Virginia Judicial Workload Assessment

The data reported reflect the case management system. The case types reported may not necessitate judicial involvement.

January 2024 thru December 2024 Dispositions (Compared to January 2023 thru December 2023)

Greene

District: 16 FIPS: 079

Other	260	A	+3.2%	+8
Protective Orders	84	A	+100.0%	+42
GRAND TOTAL	6,482	A	31.0%	+1,534

January 2024 thru December 2024 Dispositions (Compared to January 2023 thru December 2023)

Louisa

District: 16 FIPS: 109

2024 Overall GRANI	O TOTAL	Distribution of Caseload Change* Pe		Percentage (%) of Caselo	Percentage (%) of Caseload				
7,599	+879 13.1%	Criminal Traffic	1,301 4,085	17% 54%	20.0% ▲ 4.6% ▲	+217 +181	Criminal Traffic	<u>2023</u> 16.1% 58.1%	<u>2024</u> 17.1% 53.8%
2024	· ↑	Civil Civil Commitments	2,121 92	28% 1%	27.7% ▲ 29.6% ▲	+460	Civil Commitments	24.7% 1.1%	27.9%
2023	•	GRAND TOTAL	7,599	100%	13.1% ▲	+879	GRAND TOTAL	100%	<u>1.2%</u> 100%

Dispositions by Division & Code

Division	Case Type Description	Code	Summary	Change	% Change	Absolute Change
Criminal	Misdemeanor	M	777	A	+39.2%	+219
Criminal	Felony	F	277	▼	-15.0%	-49
	Capias	CA	102	A	+17.2%	+15
	Show Cause	SC	79	A	+14.5%	+10
	Civil Violation	CV	66	A	+50.0%	+22
	Total		1,301	A	20.0%	+217
Traffic	Infraction	I	3,287	A	+4.0%	+127
Harric	Misdemeanor	M	772	A	+9.5%	+67
	Capias	CA	10	▼	-23.1%	-3
	Felony	F	10	▼	-37.5%	-6
	Show Cause	SC	6	▼	-33.3%	-3
	Civil Violation	CV	0		-100.0%	-1
	Total		4,085	A	4.6%	+181
Civil	Warrant in Debt	WD	1,098	A	+63.4%	+426
G.V	Garnishment	GA	427	A	+9.5%	+37
	Impoundment	IM	178	A	+5.3%	+9
	Unlawful Detainer	UD	129	▼	-25.9%	-45
	Other	OT	101	A	+23.2%	+19
	Admin License	AL	61	▼	-4.7%	-3
	Preliminary Protective Order	PP	38	A	+22.6%	+7
	Protective Order	PO	18	A	+20.0%	+3
	Show Cause	SC	17	A	+54.5%	+6
	Detinue	DT	14	A	+27.3%	+3
	Motion for Judgment	MJ	12	A	+9.1%	+1
	Abstract	AJ	9	▼	-47.1%	-8
	Interrogatory	IN	9	A	+12.5%	+1
	Counter Claim	CC	6	A	+200.0%	+4
	Tenants Assertion	TA	2	▼	-33.3%	-1
	Capias	CA	1	A	-	+1
	Restricted Operators License	RL	1	A	-	+1
	Overweight	ОС	0		-100.0%	-1
	Total		2,121	A	27.7%	+460
Civil	Temporary Detention Order	TD	77	A	+37.5%	+21
Commitments	Emergency Custody Order	EC	15_	\leftrightarrow		
	Total		92	A	29.6%	+21
	GRAND TOTAL		7,599	A	13.1%	+879

Category	Summary	Change	% Change	Absolute Change
Felony	287	▼	-16.1%	-55
Garnishment	436	A	+9.5%	+38
General Civil	1,143	A	+60.1%	+429
Infraction/Civil Violation	3,353	▼	+4.6%	+147
Landlord /Tenant	131	▼	-26.0%	-46
Misdemeanor	1,550	A	+22.7%	+287
Other	643	A	+12.0%	+69

^{*} Compared to same time period as previous year

^{**} Case Type Categories are defined in the 2017 Virginia Judicial Workload Assessment

The data reported reflect the case management system. The case types reported may not necessitate judicial involvement.

CPSS -	GCMS	CASELOAD	STATISTICS	OF THE	GENERAL	DISTRICT COURTS	
C I 3 3	CIVIS	CASLLOAD	217121162	O: :::E	OFIATIOAL	DISTINICT COOKIS	

January 2024 thru December 2024 Dispositions (Compared to January 2023 thru December 2023)

Louisa District: 16 FIPS: 109

Protective Orders 56 +21.7% 7,599 **GRAND TOTAL** 13.1%

Madison

January 2024 thru December 2024 Dispositions (Compared to January 2023 thru December 2023)

District: 16 FIPS: 113

2024 Overall GRAND	TOTAL	Distribution of Caseload			Chang	e*	Percentage (%) of Caseload		
4,658	+153	Criminal Traffic	253 4,031	5% 87%	29.1% ▲ 1.9% ▲	+57 +76	Criminal Traffic	2023 4.4% 87.8%	2024 5.4% 86.5%
2024	\uparrow	Civil Commitments	369	8% 0%	9.8% ▲	+33	Civil Civil Commitments	7.5% 0.4%	7.9% 0.1%
		GRAND TOTAL	4,658	100%	3.4% ▲	+153	GRAND TOTAL	100%	100%

Dispositions by Division & Code

Division	Case Type Description	Code	Summary	Change	% Change	Absolute Change
Criminal	Misdemeanor	M	141	A	+36.9%	+38
Criminai	Felony	F	52	A	+20.9%	+9
	Civil Violation	CV	25	A	+108.3%	+13
	Show Cause	SC	18	▼	-10.0%	-2
	Capias	CA	16	▼	-11.1%	-2
	Restricted Operators License	RL	1	A	-	+1
	Total		253	A	29.1%	+57
Traffic	Infraction	I	3,334	▼	-4.6%	-159
Hallic	Misdemeanor	M	623	A	+53.8%	+218
	Capias	CA	40	A	+73.9%	+17
	Show Cause	SC	25	▼	-19.4%	-6
	Felony	F	4	A	+100.0%	+2
	Restricted Operators License	RL	4	A	+300.0%	+3
	Civil Violation	CV	1	A	-	+1
	Total		4,031	A	1.9%	+76
Civil	Warrant in Debt	WD	225	A	+50.0%	+75
Civii	Garnishment	GA	70	▼	-13.6%	-11
	Unlawful Detainer	UD	16	▼	-23.8%	-5
	Admin License	AL	10	▼	-44.4%	-8
	Other	OT	10	▼	-52.4%	-11
	Preliminary Protective Order	PP	10	A	+11.1%	+1
	Protective Order	PO	9	A	+50.0%	+3
	Show Cause	SC	5	A	+25.0%	+1
	Impoundment	IM	4	▼	-60.0%	-6
	Counter Claim	CC	3	A	-	+3
	Detinue	DT	3	A	+50.0%	+1
	Interrogatory	IN	2	▼	-71.4%	-5
	Overweight	OC	2	A	-	+2
	Abstract	AJ	0	▼	-100.0%	-2
	Capias	CA	0	▼	-100.0%	-4
	Tenants Assertion	TA	0		-100.0%	
	Total		369		9.8%	+33
Civil	Emergency Custody Order	EC	2	▼	-71.4%	-5
Commitments	Temporary Detention Order	TD	2	▼	-81.8%	-9
	Mental Commitment	MC	1	A	-	+1
	Total		5	▼	-72.2%	-13
	GRAND TOTAL		4,658	A	3.4%	+153

Summary	Change	% Change	Absolute Change
56	A	+24.4%	+11
72	▼	-18.2%	-16
234	A	+49.0%	+77
3,362	A	-4.1%	-143
16	▼	-27.3%	-6
769	A	+51.1%	+260
	56 72 234 3,362 16	56 72 234 3,362 16 ▼	56

 $[\]ensuremath{^{*}}$ Compared to same time period as previous year

^{**} Case Type Categories are defined in the 2017 Virginia Judicial Workload Assessment

The data reported reflect the case management system. The case types reported may not necessitate judicial involvement.

MadisonDistrict: 16 FIPS: 113

January 2024 thru December 2024 Dispositions (Compared to January 2023 thru December 2023)

GRAND TOTAL	4,658	A	3.4%	+153
Protective Orders	19	A	+26.7%	+4
Other	130	_	-20.7%	-34

3/5/2025 1:00:34PM

^{**} Case Type Categories are defined in the 2017 Virginia Judicial Workload Assessment

Orange District: 16 FIPS: 137

January 2024 thru December 2024 Dispositions (Compared to January 2023 thru December 2023)

2024 Overall GRAND TOTAL	Distribution of Caseloa	d		Change*		Percentage (%) of Caseload		
10,903 +1,751 19.1%	Criminal Traffic	1,134 7,153	10% 66%	-1.5% ▼ 21.5% ▲	-17 +1,267	Criminal Traffic	<u>2023</u> 12.6% 64.3%	2024 10.4% 65.6%
2024	Civil	2,538	23%	23.9% ▲	+490	Civil	22.4%	23.3%
2023	Civil Commitments	<u>78</u>	1%_	16.4% ▲	+11	Civil Commitments	0.7%	0.7%
	GRAND TOTAL	10,903	100%	19.1% ▲	+1,751	GRAND TOTAL	100%	100%

Dispositions by Division & Code

Division	Case Type Description	Code	Summary	Change	% Change	Absolute Change
Criminal	Misdemeanor	M	655	▼	-3.4%	-23
Cilililiai	Felony	F	292	A	+23.7%	+56
	Show Cause	SC	91	A	+24.7%	+18
	Capias	CA	57	▼	-36.7%	-33
	Civil Violation	CV	39	▼	-47.3%	-35
	Total		1,134	▼	-1.5%	-17
Traffic	Infraction	I	5,578	A	+21.7%	+995
Harric	Misdemeanor	M	1,191	A	+12.7%	+134
	Other	0	344	A	+72.0%	+144
	Felony	F	17	▼	-10.5%	-2
	Show Cause	SC	13	A	+8.3%	+1
	Capias	CA	8	▼	-38.5%	-5
	Civil Violation	CV	2	\leftrightarrow		-
	Total	_	7,153	A	21.5%	+1,267
Civil	Warrant in Debt	WD	1,412	A	+46.3%	+447
Civii	Garnishment	GA	521	A	+9.5%	+45
	Unlawful Detainer	UD	205		+3.0%	+6
	Detinue	DT	73		+25.9%	+15
	Other	ОТ	64		-16.9%	-13
	Admin License	AL	59		-6.3%	-4
	Preliminary Protective Order	PP	52		+6.1%	+3
	Impoundment	IM	45			-
	Protective Order	PO	39	A	+30.0%	+9
	Show Cause	SC	22	\leftrightarrow		-
	Interrogatory	IN	21	A	+5.0%	+1
	Abstract	AJ	9		-50.0%	-9
	Motion for Judgment	MJ	9	A	+12.5%	+1
	Counter Claim	CC	4	A	+33.3%	+1
	Capias	CA	1	\leftrightarrow		-
	Detinue Seizure	DZ	1	A	-	+1
	Tenants Assertion	TA	1	\leftrightarrow		-
	Petition-Restore Arms	PR	0		-100.0%	-1
	Third Party Claim	TH	0		-100.0%	-1
	Zoning Violation	ZO	0		-100.0%	-11
	Total	_	2,538		23.9%	+490
Civil	Temporary Detention Order	TD	62		+21.6%	+11
Commitments	Emergency Custody Order	EC	16			_
	Total		78	A	16.4%	+11
	GRAND TOTAL		10,903	A	19.1%	+1,751

Category	Summary	Change	% Change	Absolute Change
Felony	309	A	+21.2%	+54
Garnishment	542	A	+9.3%	+46
General Civil	1,499	A	+44.0%	+458
Infraction/Civil Violation	5,963	A	+22.7%	+1,104
Landlord /Tenant	206	A	+3.0%	+6

^{*} Compared to same time period as previous year

^{**} Case Type Categories are defined in the 2017 Virginia Judicial Workload Assessment

The data reported reflect the case management system. The case types reported may not necessitate judicial involvement.

CDCC	CCNAC	CACELOAD	CTATICTICC	VE THE CENIED VI	DISTRICT COURTS
LP33 -	GCIVIS	CASELUAD	21411211C2	OF THE GENERAL	. DISTRICT COURTS

January 2024 thru December 2024 Dispositions (Compared to January 2023 thru December 2023)

Orange
District: 16 FIPS: 137

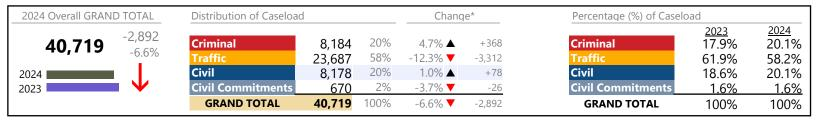
Misdemeanor	1,846	▼	+5.7%	+100
Other	447	▼	-6.1%	-29
Protective Orders	91	A	+15.2%	+12
GRAND TOTAL	10,903	A	19.1%	+1,751

The data reported reflect the case management system. The case types reported may not necessitate judicial involvement.

Arlington

January 2024 thru December 2024 Dispositions (Compared to January 2023 thru December 2023)

District: 17 FIPS: 013



Dispositions by Division & Code

Division	Case Type Description	Code	Summary	Change	% Change	Absolute Change
Criminal	Misdemeanor	M	4,163	▼	-1.2%	-51
Criminal	Felony	F	2,162	A	+0.7%	+15
	Capias	CA	876	A	+0.2%	+2
	Civil Violation	CV	817	A	+108.4%	+425
	Show Cause	SC	166	▼	-12.2%	-23
	Total	-	8,184	A	4.7%	+368
Traffic	Infraction	I	18,615	▼	-13.9%	-2,999
Hairic	Misdemeanor	M	3,900	▼	-8.9%	-380
	Other	0	683	A	+22.0%	+123
	Capias	CA	192	▼	-10.7%	-23
	Civil Violation	CV	101	▼	-17.2%	-21
	Felony	F	99	▼	-2.9%	-3
	Show Cause	SC	97	▼	-8.5%	-9
	Total		23,687	▼	-12.3%	-3,312
Civil	Unlawful Detainer	UD	2,871	▼	-0.6%	-16
CIVII	Warrant in Debt	WD	2,600	A	+29.9%	+598
	Garnishment	GA	1,101	▼	-0.5%	-5
	Motion for Judgment	MJ	665	▼	-41.3%	-467
	Admin License	AL	312	A	+4.0%	+12
	Preliminary Protective Order	PP	174	▼	-13.9%	-28
	Protective Order	PO	135	▼	-6.9%	-10
	Other	OT	98	▼	-18.3%	-22
	Show Cause	SC	65	▼	-1.5%	-1
	Interrogatory	IN	41	A	+10.8%	+4
	Impoundment	IM	33	▼	-2.9%	-1
	Tenants Assertion	TA	26	A	+4.0%	+1
	Counter Claim	CC	19	A	+58.3%	+7
	Bond Forfeiture	BF	15	A	+15.4%	+2
	Petition-Restore Arms	PR	6	A	+200.0%	+4
	Third Party Claim	TH	6	A	+50.0%	+2
	Detinue	DT	5	▼	-28.6%	-2
	Capias	CA	3	▼	-40.0%	-2
	Overweight	OC	1	\leftrightarrow		-
	Petition to Require Blood Test	BT	1	A	-	+1
	Restricted Operators License	RL	1	A	-	+1
	Total		8,178	A	1.0%	+78
Civil	Mental Commitment	MC	400	A	+10.5%	+38
Commitments	Temporary Detention Order	TD	92	▼	-22.0%	-26
	Other	OT	77	▼	-28.0%	-30
	Emergency Custody Order	EC	64	▼	-20.0%	-16
	Petition	PT	28	A	+47.4%	+9
	Medical Emergency Temporary Detention Order	MT	8	▼	-11.1%	-1
	Medical Emergency Custody Order	ME	1	\leftrightarrow		
	Total		670	▼	-3.7%	-26
	GRAND TOTAL		40,719	▼	-6.6%	-2,892

The data reported reflect the case management system. The case types reported may not necessitate judicial involvement.

^{*} Compared to same time period as previous year

^{**} Case Type Categories are defined in the 2017 Virginia Judicial Workload Assessment

ArlingtonDistrict: 17 FIPS: 013

January 2024 thru December 2024 Dispositions (Compared to January 2023 thru December 2023)

Dispositions by Major Case Category**				
Category	Summary	Change	% Change	Absolute Change
Felony	2,261	▼	+0.5%	+12
Garnishment	1,142	A	-0.1%	-1
General Civil	3,298	A	+4.2%	+133
Infraction/Civil Violation	20,217	A	-10.9%	-2,472
Involuntary Civil Commitments	105	A	-16.7%	-21
Landlord /Tenant	2,897	A	-0.5%	-15
Misdemeanor	8,064	A	-5.1%	-430
Other	2,426	A	-2.4%	-60
Protective Orders	309	▼	-11.0%	-38
GRAND TOTAL	40,719	▼	-6.6%	-2,892

^{*} Compared to same time period as previous year

Falls Church
District: 17 FIPS: 610

January 2024 thru December 2024 Dispositions (Compared to January 2023 thru December 2023)

2024 Overall GRAND TOTAL Distribution of Caseload Change* Percentage (%) of Caseload 2023 9.7% 2024 +1011% 11.1% Criminal 14.8% 🔺 +41 Criminal 318 2,866 0.4% 79% -0.7% **T** -15 79.8% 79.0% 2,265 Civil Civil 10% 9.9% -5.4% **T** -16 10.5% 2024 ■ 283 **GRAND TOTAL** 2023 2,866 100% 0.4% 🔺 +10 **GRAND TOTAL** 100% 100%

Dispositions by Division & Code

Division	Case Type Description	Code	Summary	Change	% Change	Absolute Change
Criminal	Misdemeanor	M	208	A	+28.4%	+46
Criminal	Felony	F	52	▼	-13.3%	-8
	Capias	CA	49	A	+4.3%	+2
	Show Cause	SC	8	A	+33.3%	+2
	Civil Violation	CV	1	▼	-50.0%	-1
	Total		318	A	14.8%	+41
Traffic	Infraction	I	1,896	▼	-3.8%	-75
Hairic	Misdemeanor	M	284	A	+35.9%	+75
	Other	0	61	▼	-10.3%	-7
	Civil Violation	CV	9	A	+50.0%	+3
	Felony	F	6	A	+50.0%	+2
	Capias	CA	5	▼	-50.0%	-5
	Show Cause	SC	4	▼	-66.7%	-8
	Total		2,265	▼	-0.7%	-15
Civil	Unlawful Detainer	UD	106	▼	-7.0%	-8
Civii	Warrant in Debt	WD	93	A	+14.8%	+12
	Garnishment	GA	46	▼	-23.3%	-14
	Admin License	AL	23	\Leftrightarrow		-
	Preliminary Protective Order	PP	4	\Leftrightarrow		-
	Show Cause	SC	3	A	-	+3
	Impoundment	IM	2	A	+100.0%	+1
	Other	OT	2	▼	-50.0%	-2
	Tenants Assertion	TA	2	A	+100.0%	+1
	Counter Claim	CC	1	A	-	+1
	Protective Order	PO	1	▼	-80.0%	-4
	Bond Forfeiture	BF	0	▼	-100.0%	-3
	Interrogatory	IN	0	▼	-100.0%	-2
	Petition-Restore Arms	PR	0		-100.0%	-1
	Total		283	▼	-5.4%	-16
	GRAND TOTAL		2,866	A	0.4%	+10

Category	Summary	Change	% Change	Absolute Change
Felony	58	A	-9.4%	-6
Garnishment	46	▼	-25.8%	-16
General Civil	93	▼	+13.4%	+11
Infraction/Civil Violation	1,967	▼	-3.9%	-80
Landlord /Tenant	108	A	-6.1%	-7
Misdemeanor	492	A	+32.6%	+121
Other	97	A	-8.5%	-9
Protective Orders	5	▼	-44.4%	-4
GRAND TOTAL	2,866	A	0.4%	+10

^{*} Compared to same time period as previous year

^{**} Case Type Categories are defined in the 2017 Virginia Judicial Workload Assessment

Alexandria

January 2024 thru December 2024 Dispositions (Compared to January 2023 thru December 2023)

District: 18 FIPS: 510 2023 17.9% 2024 18.1%



Dispositions by Division & Code

Division	Case Type Description	Code	Summary	Change	% Change	Absolute Change
Criminal	Misdemeanor	M	2,666	A	+6.4%	+160
Criminal	Felony	F	1,116	A	+12.0%	+120
	Capias	CA	280	A	+12.9%	+32
	Show Cause	SC	140	▼	-14.1%	-23
	Civil Violation	CV	71	▼	-56.7%	-93
	Total		4,273	A	4.8%	+196
Traffic	Infraction	I	7,137	A	+13.2%	+834
Hallic	Misdemeanor	M	1,583	▼	-0.9%	-14
	Other	0	790	▼	-33.8%	-403
	Felony	F	63	▼	-22.2%	-18
	Show Cause	SC	47	▼	-39.7%	-31
	Civil Violation	CV	45	A	+125.0%	+25
	Capias	CA	24	▼	-33.3%	-12
	Total		9,689	A	4.1%	+381
Civil	Unlawful Detainer	UD	4,011	▼	-7.9%	-343
Civii	Warrant in Debt	WD	2,719	A	+24.2%	+529
	Garnishment	GA	1,162	▼	-6.7%	-83
	Other	OT	290	A	+18.9%	+46
	Protective Order	PO	227	A	+13.5%	+27
	Preliminary Protective Order	PP	178	▼	-3.8%	-7
	Bond Forfeiture	BF	96	▼	-13.5%	-15
	Interrogatory	IN	45	A	+4.7%	+2
	Admin License	AL	32	A	+39.1%	+9
	Tenants Assertion	TA	25	A	+4.2%	+1
	Abstract	AJ	19	▼	-44.1%	-15
	Motion for Judgment	MJ	18	\Leftrightarrow		-
	Counter Claim	CC	17	\leftrightarrow		-
	Detinue	DT	7	A	+133.3%	+4
	Overweight	OC	3	A	-	+3
	Petition-Restore Arms	PR	2	A	-	+2
	Cross Claim	CR	1	A	-	+1
	Restricted Operators License	RL	0		-100.0%	
	Total		8,852	A	1.8%	+160
Civil	Temporary Detention Order	TD	355	A	+1.4%	+5
Commitment	Mental Commitment	MC	278	A	+6.5%	+17
communents ——	Emergency Custody Order	EC	133	A	+12.7%	+15
	Petition	PT	34	A	+78.9%	+15
	Other	OT	28	A	+366.7%	+22
	Total		828	A	9.8%	+74
	GRAND TOTAL		23,642	A	3.6%	+811

Category	Summary	Change	% Change	Absolute Change
Felony	1,179	▼	+9.5%	+102
Garnishment	1,207	▼	-6.3%	-81
General Civil	2,758	A	+23.9%	+532
Infraction/Civil Violation	8,046	A	+4.8%	+366

^{*} Compared to same time period as previous year

^{**} Case Type Categories are defined in the 2017 Virginia Judicial Workload Assessment

The data reported reflect the case management system. The case types reported may not necessitate judicial involvement.

January 2024 thru December 2024 Dispositions (Compared to January 2023 thru December 2023)

Ale	xandria
District: 18	FIPS: 510

GRAND TOTAL	23,642	A	3.6%	+811
Protective Orders	405	A	+5.2%	+20
Other	1,700	A	+1.9%	+32
Misdemeanor	4,249	•	+3.5%	+145
Landlord /Tenant	4,036	▼	-7.8%	-342
Involuntary Civil Commitments	62	•	+148.0%	+37

^{*} Compared to same time period as previous year The data reported reflect the case management system. The case types reported may not necessitate judicial involvement.

^{**} Case Type Categories are defined in the 2017 Virginia Judicial Workload Assessment

January 2024 thru December 2024 Dispositions (Compared to January 2023 thru December 2023)

FairfaxDistrict: 19 FIPS: 059

2024 Overall GRAND TOTAL Distribution of Caseload Change* Percentage (%) of Caseload 2023 12.0% 2024 12% 12.4% 15.9% ▲ Criminal 29,138 +4,002 Criminal 234,138 71% 70.7% 165,489 10.3% ▲ +15,438 71.8% Civil Civil 35,051 15% 17.2% ▲ +5,139 14.3% 15.0% **Civil Commitments** 2% 16.6% ▲ 4,460 +636 **Civil Commitments** 1.8% 1.9% 2023 **GRAND TOTAL** 234,138 100% 12.1% ▲ +25,215 **GRAND TOTAL** 100% 100%

Dispositions by Division & Code

Division	Case Type Description	Code	Summary	Change	% Change	Absolute Change
Criminal	Misdemeanor	M	15,428	A	+16.3%	+2,165
Criminal	Felony	F	9,857	A	+10.9%	+972
	Capias	CA	2,771	A	+33.3%	+693
	Show Cause	SC	705	A	+7.3%	+48
	Civil Violation	CV	373	A	+54.1%	+131
	Motion	MO	4	▼	-63.6%	-7
	Total		29,138	A	15.9%	+4,002
Traffic	Infraction	I	144,901	A	+12.5%	+16,120
Traine	Misdemeanor	M	17,883	▼	-2.9%	-534
	Capias	CA	1,108	▼	-2.2%	-25
	Show Cause	SC	584	▼	-6.1%	-38
	Felony	F	401	A	+0.3%	+1
	Civil Violation	CV	378	▼	-2.8%	-11
	Motion	MO	210	▼	-27.3%	-79
	Restricted Operators License	RL	21	A	+40.0%	+6
	Other	0	3	▼	-40.0%	-2
	Total		165,489	A	10.3%	+15,438
Civil	Warrant in Debt	WD	15,998	A	+37.5%	+4,365
CIVII	Unlawful Detainer	UD	8,073	A	+1.9%	+150
	Garnishment	GA	6,242	A	+13.0%	+719
	Admin License	AL	1,380	A	+0.8%	+11
	Other	OT	540	A	+24.4%	+106
	Preliminary Protective Order	PP	522	▼	-1.7%	-9
	Protective Order	PO	433	A	+13.9%	+53
	Show Cause	SC	353	A	+4.4%	+15
	Interrogatory	IN	288	A	+2.1%	+6
	Bond Forfeiture	BF	212	▼	-24.8%	-70
	Zoning Violation	ZO	199	▼	-8.7%	-19
	Motion for Judgment	MJ	157	A	+6.1%	+9
	Impoundment	IM	129	V	-27.5%	-49
	Abstract	AJ	113	V	-36.2%	-64
	Counter Claim	CC	109	▼	-16.8%	-22
	Overweight	OC	105	▼	-40.7%	-72
	Detinue	DT	83	<u> </u>	+36.1%	+22
	Tenants Assertion	TA	68	~	-19.0%	-16
	Capias	CA	24	<u>,</u>	-20.0%	-6
	Petition-Restore Arms	PR	13	À	+116.7%	+7
	Third Party Claim	TH	6	_	+200.0%	+4
	Cross Claim	CR	4	<u>-</u>	-20.0%	-1
	Total		35,051	A	17.2%	+5,139
Civil	Temporary Detention Order	TD	1,972	A	+10.7%	+191
	NA antal Camanitus ant	MC	1,959	_	+23.1%	+367
Commitment	Emergency Custody Order	EC	310	-	-6.9%	-23
	Other	OT	153	<u> </u>	+109.6%	+80
	Medical Emergency Temporary Detention Order	MT	48	_	+11.6%	+5
	Petition	PT	18	A	+800.0%	+16
	Total		4,460		16.6%	+636
					· · ·	
	GRAND TOTAL		234,138	A	12.1%	+25,215

^{*} Compared to same time period as previous year

^{**} Case Type Categories are defined in the 2017 Virginia Judicial Workload Assessment

January 2024 thru December 2024 Dispositions (Compared to January 2023 thru December 2023)


District: 19 FIPS: 059

Dispositions by Major Case Category**				
Category	Summary	Change	% Change	Absolute Change
Felony	10,258	A	+10.5%	+973
Garnishment	6,530	A	+12.5%	+725
General Civil	16,298	A	+37.1%	+4,414
Infraction/Civil Violation	145,760	▼	+12.5%	+16,166
Involuntary Civil Commitments	171	A	+128.0%	+96
Landlord /Tenant	8,141	▼	+1.7%	+134
Misdemeanor	33,531	A	+5.1%	+1,618
Other	12,494	A	+9.1%	+1,045
Protective Orders	955	A	+4.8%	+44
GRAND TOTAL	234,138	A	12.1%	+25,215

The data reported reflect the case management system. The case types reported may not necessitate judicial involvement.

Fairfax CityDistrict: 19 FIPS: 600

January 2024 thru December 2024 Dispositions (Compared to January 2023 thru December 2023)



Dispositions by Division & Code

Division	Case Type Description	Code	Summary	Change	% Change	Absolute Change
Criminal	Misdemeanor	M	673	A	+45.4%	+210
Criminai	Capias	CA	86	A	+56.4%	+31
	Show Cause	SC	16	A	+77.8%	+7
	Civil Violation	CV	3	\leftrightarrow		-
	Felony	F	0	▼	-100.0%	-1
	Total		778	A	46.5%	+247
Traffic	Infraction	I	3,820	▼	-1.9%	-75
Hailic	Misdemeanor	M	530	A	+22.1%	+96
	Civil Violation	CV	70	▼	-39.1%	-45
	Capias	CA	37	A	+48.0%	+12
	Show Cause	SC	16	▼	-23.8%	-5
	Other	0	0	▼	-100.0%	-2
	Total		4,473	▼	-0.4%	-19
Civil	Admin License	AL	38	A	+22.6%	+7
CIVII	Zoning Violation	ZO	5	\Leftrightarrow		-
	Impoundment	IM	3	A	+200.0%	+2
	Bond Forfeiture	BF	2	A	+100.0%	+1
	Protective Order	PO	2	A	-	+2
	Total		50	A	31.6%	+12
GRAND TOTAL			5,301	A	4.7%	+240


Category	Summary	Change	% Change	Absolute Change
Felony	0	V	-100.0%	-1
Infraction/Civil Violation	3,893	▼	-3.0%	-122
Misdemeanor	1,208	A	+33.9%	+306
Other	198	A	+38.5%	+55
Protective Orders	2	A	-	+2
GRAND TOTAL	5,301	A	4.7%	+240

^{*} Compared to same time period as previous year

Fauquier

January 2024 thru December 2024 Dispositions (Compared to January 2023 thru December 2023)

District: 20 FIPS: 061



Dispositions by Division & Code

Criminal Felony M 1,214 A +7.5% +88 Felony Felony F 430 A +2.7% +6 Felony +7 Felony +1 Felony +7 Felony +8 Felony +7 Felony +8 Felony +8 Felony +8 Felony +8 Felony +8 Felony +8 Felony +10 Felony +8 Felony +9 Felony +10 F	Division	Case Type Description	Code	Summary	Change	% Change	Absolute Change
Felony				,			_
Civit Violation Civit	Criminal						
Show Cause SC 167					_		
Capias Restricted Operators License RL 7							
Restricted Operators License							
Traffic						T 10.5 /0	
Traffic Infraction I 16,628 ▲ +2,4% +391 Civil Violation CV 74 Å +0,6% +16 Civil Violation CV 74 Å +957,1% +66 Felony F 39 •			NL .			11.6%	
Miscemeanor	Traffic	Infraction	I	•	A	+2.4%	+391
Felony	Hailic	Misdemeanor	M	2,510	A	+0.6%	+16
Capias		Civil Violation	CV		A	+957.1%	+67
Capias Show Cause SC 24		Felony	F	39	\leftrightarrow		-
Show Cause SC 24		Capias	CA		▼	-9.5%	-4
Restricted Operators License RL 0 V -100.0% -1 Total 19,315 A 2.6% 4484 Civil Warrant in Debt WD 1,270 A +41.7% +374 Garnishment GA 584 A +9.6% +55 Garnishment UD 241 A +26.2% +56 Admin License AL 174 A +17.6% +26 Preliminary Protective Order PP 59 V -16.9% -12 Protective Order PO 58 Other Other OT 50 V -45.1% -41 Interrogatory IN 43 A +43.3% +13 Abstract AJ 29 A +7.4% +2 Impoundment IM 20 V -47.4% +2 Impoundment IM 20 V -47.4% -18 Zoning Violation ZO 13 A +30.0% +3 Detinue DT 12 V -25.0% -4 Tenants Assertion TA 10 A +100.0% +5 Overweight OC 9 Overweight OC 9 Overweight Counter Claim CC 6 A +100.0% +3 Motion for Judgment MJ 6 A 200.0% +4 Bond Forfeiture BF 1 V -50.0% -1 Total 10 Civil Temporary Detention Order BF 1 V -50.0% -1 Total Total 92 V -6.1% -6 Civil Temporary Detention Order TD 64 V -4.5% -3 Total Overweight OC 28 V -9.7% -3 Total Overweight OC OV -100.0% -2 Total Overweight OV -100.0% -1 Total Overweight OV -100.		Show Cause	SC		A	+118.2%	+13
Total		Other	0	2	A	-	+2
Civil Warrant in Debt Gamishment WD 1,270 ▲ +41.7% +374 Gamishment Unlawful Detainer GA 584 Å +9.6% +51 Admin License AL 174 Å +17.6% +26.2% +50 Preliminary Protective Order PP 59 ▼ -16.9% -12 Protective Order PO 58 Φ -12 -16.9% -12 Show Cause SC 56 Å +107.4% +22 -16.9% -12 Other OT 50 V -45.1% -44 -43 -44 -44 -44 -43 -44 -44 -44 -43 -44		Restricted Operators License	RL	0	▼	-100.0%	-1
Garnishment GA 584 A +9.6% +51		Total		19,315	A	2.6%	+484
Unlawful Detainer	Civil						+374
Admin License AL 174 ▲ +17.6% +26 Preliminary Protective Order PP 59 ▼ -16.9% -12 Protective Order PO 58 Φ -12 Protective Order PO 58 Φ -12 Show Cause SC 56 ▲ +107.4% +29 Other OT 50 ▼ -45.1% -41 Interrogatory IN 43 ▲ +43.3% +13 Abstract AJ 29 ▲ +7.4% +26 Impoundment IM 20 ▼ -47.4% +18 Zoning Violation ZO 13 ▲ +30.0% +3 Detinue DT 12 ▼ -25.0% -4 Tenants Assertion TA 10 ▲ +100.0% +3 Overweight OC 9 Φ -2 Counter Claim CC 6 ▲ +100.0% +3 Motion for Judgment MJ 6 ▲ +200.0% +4 <tr< td=""><td>Civii</td><td></td><td>GA</td><td></td><td>A</td><td></td><td></td></tr<>	Civii		GA		A		
Preliminary Protective Order PP 59 ▼ -16.9% -12 Protective Order PO 58 ⊕ -2 Show Cause SC 56 ▲ +107.4% +29 Other OT 50 ▼ -45.1% -41 Interrogatory IN 43 ▲ +43.3% +13 Abstract AJ 29 ▲ +7.4% +2 Impoundment IM 20 ▼ -47.4% -18 Zoning Violation ZO 13 ▲ +30.0% +3 Detinue DT 12 ▼ -25.0% -4 Tenants Assertion TA 10 ▲ +100.0% +5 Overweight OC 9 ⊕ -25.0% -4 Counter Claim CC 6 ▲ +100.0% +3 Motion for Judgment MJ 6 ▲ +200.0% +4 Capias CA 4 ▲ -2.00% -4 Bond Forfeiture BF 1 ▼ -50.0% -1		Unlawful Detainer	UD		A		+50
Protective Order PO 58 Show Cause SC 56 ▲ +107.4% +29 Other OT 50 ▼ -45.1% -41 Interrogatory IN 43 ▲ +33.3% +13 Abstract AJ 29 ▲ +7.4% +2 Impoundment IM 20 ▼ -47.4% -18 Zoning Violation ZO 13 ▲ +30.0% +3 Detinue DT 12 ▼ -25.0% -4 Tenants Assertion TA 10 ▲ +100.0% +3 Overweight OC 9 Φ Counter Claim CC 6 ▲ +100.0% +3 Motion for Judgment MJ 6 ▲ +200.0% +4 Capias CA 4 ▲ +4 Bond Forfeiture BF 1 ▼ -50.0% -1 Petition-Restore Arms PR 0 ▼ -100.0% -2 Restricted Operators License <t< td=""><td></td><td></td><td></td><td></td><td>A</td><td></td><td>+26</td></t<>					A		+26
Show Cause		Preliminary Protective Order	PP		▼	-16.9%	-12
Other OT 50 ▼ -45.1% -41 Interrogatory IN 43 ▲ +43.3% +13 Abstract AJ 29 ▲ +7.4% +2 Impoundment IM 20 ▼ -47.4% +18 Zoning Violation ZO 13 ▲ +30.0% +3 Detinue DT 12 ▼ -25.0% -4 Tenants Assertion TA 10 ▲ +100.0% +5 Overweight OC 9 ⊕ -25.0% -4 Counter Claim CC 6 ▲ +100.0% +5 Motion for Judgment MJ 6 ▲ +200.0% +4 Capias CA 4 ▲ +4 Bond Forfeiture BF 1 ▼ -50.0% -1 Petition-Restore Arms PR 0 ▼ -100.0% -2 Restricted Operators License RL 0 ▼ -100.0% -1 Total Z,645 ▲ 22.5% +485 <t< td=""><td></td><td>Protective Order</td><td>PO</td><td></td><td>\Leftrightarrow</td><td></td><td>-</td></t<>		Protective Order	PO		\Leftrightarrow		-
Interrogatory		Show Cause			A		
Abstract		Other	OT		▼		
Impoundment		Interrogatory	IN		A		
Zoning Violation ZO			AJ		A		
Detinue		Impoundment	IM	20	▼		-18
Tenants Assertion		Zoning Violation	ZO		A		+3
Overweight Counter Claim OC CC 9 6 → +100.0% +3 +3 +3 +3 +3 +3 +3 +3 +3 +3 -50.0% +3 +3 +3 +3 +3 +4 +4 +4 +4 +4 +4 +4 +4 +4 +4 +4 +4 +4		Detinue	DT		▼	-25.0%	
Counter Claim		Tenants Assertion	TA	10	A	+100.0%	+5
Motion for Judgment		Overweight			\Leftrightarrow		-
Capias Bond Forfeiture BF 1 V -50.0% -1 Petition-Restore Arms PR 0 V -100.0% -2 Restricted Operators License RL 0 V -100.0% -1 Total 2,645 A 22.5% +485 Civil ommitments Temporary Detention Order Emergency Custody Order Emergency Custody Order ED 28 V -9.7% -3 Total 92 V -6.1% -6			CC	6	A		+3
Bond Forfeiture				6	A	+200.0%	+4
Petition-Restore Arms PR 0 ▼ -100.0% -2 Restricted Operators License RL 0 ▼ -100.0% -1 Total 2,645 ▲ 22.5% +485 Civil Temporary Detention Order Emergency Custody Order TD 64 ▼ -4.5% -3 Emergency Custody Order EC 28 ▼ -9.7% -3 Total 92 ▼ -6.1% -6			CA	4	A	-	+4
Restricted Operators License RL 0 ▼ -100.0% -1 Total 2,645 ▲ 22.5% +485 Civil Temporary Detention Order Emergency Custody Order TD 64 ▼ -4.5% -3 Emergency Custody Order EC 28 ▼ -9.7% -3 Total 92 ▼ -6.1% -6		Bond Forfeiture	BF	11	▼		-1
Civil commitments Temporary Detention Order Emergency Custody Order TD 64 ▼ -4.5% -3 Total EC 28 ▼ -9.7% -3 Total 92 ▼ -6.1% -6		Petition-Restore Arms	PR	0	▼		
Civil Temporary Detention Order TD 64 ▼ -4.5% -3 commitments Emergency Custody Order EC 28 ▼ -9.7% -3 Total 92 ▼ -6.1% -6		Restricted Operators License	RL	0	▼	-100.0%	-1
Emergency Custody Order EC 28 ▼ -9.7% -3 Total 92 ▼ -6.1% -6.1%		Total		2,645	A	22.5%	+485
Commitments Emergency Custody Order EC 28 V -9.7% -3 Total 92 V -6.1% -6	Civil						-3
	Commitments		EC				
GRAND TOTAL 24,240 ▲ 5.2% +1,191	Total			92	<u> </u>	-6.1%	-6
		GRAND TOTAL		24,240		5.2%	+1,191

Category	Summary	Change	% Change	Absolute Change
Felony	469	A	+2.0%	+9
Garnishment	627	A	+11.4%	+64

 $[\]ensuremath{^{*}}$ Compared to same time period as previous year

^{**} Case Type Categories are defined in the 2017 Virginia Judicial Workload Assessment

The data reported reflect the case management system. The case types reported may not necessitate judicial involvement.

January 2024 thru December 2024 Dispositions (Compared to January 2023 thru December 2023)

F	auquier
District: 20	FIPS: 061

General Civil	1,301	A	+39.1%	+366
Infraction/Civil Violation	16,923	A	+3.2%	+521
Landlord /Tenant	251	A	+28.1%	+55
Misdemeanor	3,744	A	+3.0%	+109
Other	808	A	+10.8%	+79
Protective Orders	117	▼	-9.3%	-12
GRAND TOTAL	24,240	A	5.2%	+1,191

Loudoun

January 2024 thru December 2024 Dispositions (Compared to January 2023 thru December 2023)

District: 20 FIPS: 107

2024 Overall GRAND	O TOTAL	Distribution of Caseloa	d		Change*		Percentage (%) of Caselo	Percentage (%) of Caseload	
60,690	-174 -0.3%	Criminal Traffic	6,685 36,979	11% 61%	7.4% ▲ 2.0% ▲	+462 +715	Criminal Traffic	<u>2023</u> 10.2% 59.6%	2024 11.0% 60.9%
2024 2023	\downarrow	Civil Commitments	16,164 862	27% 1%	-7.4% ▼ -6.5% ▼	-1,291 -60	Civil Civil Commitments	28.7% 1.5%	26.6% 1.4%
		GRAND TOTAL	60,690	100%	-0.3% ▼	-174	GRAND TOTAL	100%	100%

Dispositions by Division & Code

Division	Case Type Description	Code	Summary	Change	% Change	Absolute Change
Criminal	Misdemeanor	M	3,660	A	+11.5%	+378
Criminal	Felony	F	1,769	A	+2.6%	+44
	Capias	CA	566	A	+2.7%	+15
	Show Cause	SC	378	A	+17.4%	+56
	Civil Violation	CV	312	▼	-9.0%	-31
	Total		6,685	A	7.4%	+462
Traffic	Infraction	I	32,087	A	+0.7%	+220
Hanne	Misdemeanor	M	4,643	A	+10.6%	+445
	Capias	CA	121	A	+30.1%	+28
	Felony	F	71	▼	-1.4%	-1
	Show Cause	SC	42	A	+40.0%	+12
	Civil Violation	CV	10	<u> </u>	-	+10
	Restricted Operators License	RL	3	▼	-25.0%	-1
	Other	0	2		-	+2
	Total		36,979	A .	2.0%	+715
Civil	Warrant in Debt	WD	9,935	▼	0.0%	-2
Civii	Garnishment	GA	2,885	▼	-36.5%	-1,661
	Unlawful Detainer	UD	1,558	A	+3.3%	+50
	Admin License	AL	457	A	+88.8%	+215
	Interrogatory	IN	274	A	+7.5%	+19
	Show Cause	SC	270	A	+10.2%	+25
	Preliminary Protective Order	PP	215	A	+7.5%	+15
	Protective Order	PO	201	A	+9.8%	+18
	Other	OT	129	<u> </u>	-3.0%	-4
	Impoundment	IM	63	<u> </u>	+110.0%	+33
	Abstract	AJ	38	▼	-30.9%	-17
	Counter Claim	CC	29	A	+20.8%	+5
	Bond Forfeiture	BF	27	A	+12.5%	+3
	Capias	CA	25	A	+13.6%	+3
	Tenants Assertion	TA	21		+40.0%	+6
	Detinue	DT	14	<u> </u>	-6.7%	-1
	Overweight	OC TH	7	Y	-22.2%	-2 +4
	Third Party Claim		5	ightharpoons	+400.0%	+4
	Motion for Judgment Mechanic's Lien	MJ ML	4	\leftrightarrow		-
	Petition-Restore Arms	PR	3	A	+200.0%	+2
	Cross Claim	CR	3	\Leftrightarrow	+200.0%	+2
		IC	0	▼	-100.0%	-1
	Interrogatory-Not Restricted Operators License	RL	0	· ·	-100.0%	-1
	Total	IVE	16,164	<u> </u>	-7.4%	-1,291
C: :I	Temporary Detention Order	TD	387		-3.3%	-13
Civil	Mental Commitment	MC	356	*	+1.1%	+4
Commitments	Emergency Custody Order	EC	93	_	-32.6%	-45
	Other	OT	18	· ·	-25.0%	-6
	Medical Emergency Temporary Detention Order	MT	5	\leftrightarrow	-23.076	-0
	Petition	PT	3	A	+50.0%	+1
	Medical Emergency Custody Order	ME	o 0	Ţ	-100.0%	-1
	Total	IVIL	862	<u> </u>	-6.5%	-60
	GRAND TOTAL		60,690	V	-0.3%	-174

^{*} Compared to same time period as previous year

^{**} Case Type Categories are defined in the 2017 Virginia Judicial Workload Assessment

The data reported reflect the case management system. The case types reported may not necessitate judicial involvement.

Loudoun District: 20 FIPS: 107

January 2024 thru December 2024 Dispositions (Compared to January 2023 thru December 2023)

Category	Summary	Change	% Change	Absolute Change
Felony	1,840	A	+2.4%	+43
Garnishment	3,159	▼	-34.2%	-1,642
General Civil	9,991	A	+0.1%	+7
Infraction/Civil Violation	32,418	A	+0.6%	+199
Involuntary Civil Commitments	21	A	-19.2%	-5
Landlord /Tenant	1,579	A	+3.7%	+56
Misdemeanor	8,306	▼	+11.0%	+821
Other	2,960	A	+11.9%	+314
Protective Orders	416		+8.6%	+33
GRAND TOTAL	60,690	▼	-0.3%	-174

Rappahannock

January 2024 thru December 2024 Dispositions (Compared to January 2023 thru December 2023)

District: 20 FIPS: 157



Dispositions by Division & Code

Division	Case Type Description	Code	Summary	Change	% Change	Absolute Change
Criminal	Misdemeanor	M	193	A	+26.1%	+40
Criminal	Felony	F	125	A	+98.4%	+62
	Capias	CA	29	A	+7.4%	+2
	Show Cause	SC	27	▼	-10.0%	-3
	Civil Violation	CV	10	▼	-28.6%	-4
	Total		384	A	33.8%	+97
Traffic	Infraction	I	3,519	A	+1.5%	+51
Hairic	Misdemeanor	M	631	A	+12.9%	+72
	Capias	CA	10	▼	-9.1%	-1
	Felony	F	9	A	+12.5%	+1
	Show Cause	SC	5	\Leftrightarrow		-
	Restricted Operators License	RL	1	▼	-50.0%	-1
	Other	0	0	▼	-100.0%	-1
	Total		4,175	A	3.0%	+121
Civil	Warrant in Debt	WD	98	A	+84.9%	+45
CIVII	Admin License	AL	45	A	+7.1%	+3
	Garnishment	GA	35	A	+12.9%	+4
	Impoundment	IM	20	▼	-42.9%	-15
	Unlawful Detainer	UD	9	▼	-30.8%	-4
	Preliminary Protective Order	PP	4	▼	-60.0%	-6
	Protective Order	PO	3	▼	-70.0%	-7
	Abstract	AJ	2	A	-	+2
	Detinue	DT	2	A	-	+2
	Other	OT	2	▼	-80.0%	-8
	Counter Claim	CC	1	▼	-50.0%	-1
	Interrogatory	IN	1_	\leftrightarrow		-
	Total		222	A	7.2%	+15
Civil	Temporary Detention Order	TD	4	\leftrightarrow		-
Commitments	Emergency Custody Order	EC	0	▼	-100.0%	-2
Commitments	Mental Commitment	MC	0	▼	-100.0%	-1
	Total		4	▼	-42.9%	-3
	GRAND TOTAL		4,785	A	5.0%	+230

Category	Summary	Change	% Change	Absolute Change
Felony	134	A	+88.7%	+63
Garnishment	36	A	+12.5%	+4
General Civil	100	A	+81.8%	+45
Infraction/Civil Violation	3,529	▼	+1.3%	+46
Landlord /Tenant	9	▼	-30.8%	-4
Misdemeanor	825	▼	+15.5%	+111
Other	145	A	-13.2%	-22
Protective Orders	7	▼	-65.0%	-13
GRAND TOTAL	4,785	A	5.0%	+230

^{*} Compared to same time period as previous year

^{**} Case Type Categories are defined in the 2017 Virginia Judicial Workload Assessment

The data reported reflect the case management system. The case types reported may not necessitate judicial involvement.

January 2024 thru December 2024 Dispositions (Compared to January 2023 thru December 2023)

Henry FIPS: 089 District: 21

2024 Overall GRAN	ID TOTAL	Distribution of Caseload		Change*		Percentage (%) of Caselo	oad		
12,437	+2,093 20.2%	Criminal Traffic	1,794 7,060	14% 57%	12.8% ▲ 27.3% ▲	+204 +1,516	Criminal Traffic	<u>2023</u> 15.4% 53.6%	2024 14.4% 56.8%
2024	· 1	Civil	3,316	27%	13.1% 🛦	+383	Civil	28.4%	26.7%
2023	•	GRAND TOTAL	267 12,437	100%	-3.6% ▼ 20.2% ▲	-10 +2,093	Civil Commitments GRAND TOTAL	2.7% 100%	2.1% 100%

Dispositions by Division & Code

Division	Case Type Description	Code	Summary	Change	% Change	Absolute Change
Criminal	Misdemeanor	M	969	A	+4.8%	+44
Cililina	Felony	F	558	A	+31.6%	+134
	Civil Violation	CV	123	A	+57.7%	+45
	Capias	CA	94	▼	-9.6%	-1(
	Show Cause	SC	50	▼	-15.3%	-(
	Total		1,794	A	12.8%	+204
Traffic	Infraction	I	5,142	A	+30.3%	+1,196
Harric	Misdemeanor	M	1,803	A	+23.7%	+346
	Show Cause	SC	44	▼	-15.4%	-8
	Felony	F	36	A	+12.5%	+4
	Capias	CA	26	▼	-43.5%	-2(
	Civil Violation	CV	9	V	-18.2%	-2
	Total		7,060	A	27.3%	+1,516
Civil	Warrant in Debt	WD	1,543	A	+55.7%	+552
CIVII	Garnishment	GA	771	▼	-6.8%	-56
	Unlawful Detainer	UD	443	▼	-10.5%	-52
	Detinue	DT	151	A	+28.0%	+33
	Other	OT	119	▼	-18.5%	-27
	Protective Order	PO	80	▼	-21.6%	-22
	Preliminary Protective Order	PP	75	▼	-22.7%	-22
	Bond Forfeiture	BF	49	\leftrightarrow		
	Admin License	AL	42	▼	-26.3%	-15
	Tenants Assertion	TA	9	A	+80.0%	+4
	Impoundment	IM	8	▼	-27.3%	-3
	Overweight	OC	8	A	+166.7%	+ [
	Abstract	AJ	7	▼	-22.2%	-2
	Interrogatory	IN	5	▼	-64.3%	-9
	Show Cause	SC	3	A	+200.0%	+2
	Petition-Restore Arms	PR	2	\Leftrightarrow		
	Restricted Operators License	RL	1	A	-	+1
	Counter Claim	CC	0	▼	-100.0%	-2
	Distress Seizure	DS	0	▼	-100.0%	-1
	Motion for Judgment	MJ	0	▼	-100.0%	-1
	Petition to Require Blood Test	ВТ	0	▼	-100.0%	-1
	Third Party Claim	TH	0	▼	-100.0%	-1
	Total		3,316	A	13.1%	+383
Civil	Temporary Detention Order	TD	142	\leftrightarrow		
commitments	Emergency Custody Order	EC	85	▼	-4.5%	-2
.ommunients	Mental Commitment	MC	40	▼	-13.0%	-6
	Total		267		-3.6%	-10

Dispositions by Major Case Category**

GRAND TOTAL

Category	Summary	Change	% Change	Absolute Change
Felony	594	A	+30.3%	+138
Garnishment	776	▼	-7.7%	-65
General Civil	1,702	▼	+52.1%	+583

12,437

 \blacktriangle

+2,093

20.2%

^{*} Compared to same time period as previous year

^{**} Case Type Categories are defined in the 2017 Virginia Judicial Workload Assessment

The data reported reflect the case management system. The case types reported may not necessitate judicial involvement.

January 2024 thru December 2024 Dispositions (Compared to January 2023 thru December 2023)

District: 21 FIPS: 089

Infraction/Civil Violation	5,282	A	+30.8%	+1,244
Landlord /Tenant	452	A	-9.6%	-48
Misdemeanor	2,773	A	+16.4%	+391
Other	703	▼	-13.1%	-106
Protective Orders	155	▼	-22.1%	-44
GRAND TOTAL	12,437		20.2%	+2,093

Martinsville

January 2024 thru December 2024 Dispositions (Compared to January 2023 thru December 2023)

District: 21 FIPS: 690



Dispositions by Division & Code

Division	Case Type Description	Code	S	Change	0/ Change	Absolute Change
Division	_			Change	% Change	Absolute Change
Criminal	Misdemeanor	M	430		-22.9%	-128
	Felony	F	219	▼	-38.0%	-134
	Show Cause	SC	57	<u> </u>	+21.3%	+10
	Capias	CA	54	V	-12.9%	-8
	Civil Violation	CV	9		+12.5%	+1
	Total		769	▼	-25.2%	-259
Traffic	Infraction	I	1,815	▼	-24.9%	-603
Harric	Misdemeanor	M	660	▼	-15.9%	-125
	Show Cause	SC	38	▼	-9.5%	-4
	Capias	CA	25	A	+31.6%	+6
	Felony	F	13	▼	-7.1%	-1
	Civil Violation	CV	9		-10.0%	-1
	Total		2,560	▼	-22.1%	-728
Civil	Warrant in Debt	WD	543	A	+113.8%	+289
Civii	Unlawful Detainer	UD	368	▼	-4.7%	-18
	Garnishment	GA	314	▼	-23.4%	-96
	Other	OT	53	A	+32.5%	+13
	Admin License	AL	49	A	+58.1%	+18
	Bond Forfeiture	BF	18	▼	-30.8%	-8
	Preliminary Protective Order	PP	16	\leftrightarrow		-
	Protective Order	PO	16	\leftrightarrow		-
	Impoundment	IM	12	A	+9.1%	+1
	Interrogatory	IN	5	▼	-16.7%	-1
	Abstract	AJ	4	\leftrightarrow		-
	Detinue	DT	4	▼	-33.3%	-2
	Show Cause	SC	4	A	+33.3%	+1
	Tenants Assertion	TA	1	▼	-50.0%	-1
	Counter Claim	CC	0	▼	-100.0%	-1
	Total		1,407	A	16.1%	+195
Civil	Emergency Custody Order	EC	89	▼	-29.4%	-37
Commitments	T D-4 O	TD	79	A	+2.6%	+2
Communents	Mental Commitment	MC	71	A	+24.6%	+14
	Other	ОТ	1	A	-	+1
	Total		240	▼	-7.7%	-20
	GRAND TOTAL		4,976	▼	-14.0%	-812

Summary	Change	% Change	Absolute Change
232	▼	-36.8%	-135
319	▼	-23.3%	-97
550	A	+109.1%	+287
1,833	▼	-24.8%	-603
1	A	-	+1
369	▼	-4.9%	-19
1,090	▼	-18.8%	-253
550	A	+1.3%	+7
	232 319 550 1,833 1 369 1,090	232	232

^{*} Compared to same time period as previous year

^{**} Case Type Categories are defined in the 2017 Virginia Judicial Workload Assessment

The data reported reflect the case management system. The case types reported may not necessitate judicial involvement.

Martinsville
District: 21 FIPS: 690

January 2024 thru December 2024 Dispositions (Compared to January 2023 thru December 2023)

 Protective Orders
 32
 →
 0

 GRAND TOTAL
 4,976
 ▼ -14.0%
 -812

* Compared to same time period as previous year

** Case Type Categories are defined in the 2017 Virginia Judicial Workload Assessment

The data reported reflect the case management system. The case types reported may not necessitate judicial involvement.

Patrick

January 2024 thru December 2024 Dispositions (Compared to January 2023 thru December 2023)

District: 21 FIPS: 141

2024 Overall GRAN	D TOTAL	Distribution of Caseload Change		ge*	Percentage (%) of Caseload				
3,353	+404	Criminal Traffic	506 2,281	15% 68%	3.5% ▲ 17.2% ▲	+17	Criminal Traffic	2023 16.6% 66.0%	2024 15.1% 68.0%
2024 2023	• 1	Civil Civil Commitments GRAND TOTAL	545 21 3,353	16% 1% 100%	17.2% ▲ -56.3% ▼ 13.7% ▲	+80 -27 +404	Civil Civil Commitments GRAND TOTAL	15.8% <u>1.6%</u> 100%	16.3% <u>0.6%</u> 100%

Dispositions by Division & Code

Division	Case Type Description	Code	Summary	Change	% Change	Absolute Change
Criminal	Misdemeanor	M	315	A	+9.0%	+26
	Felony	F	129	<u> </u>	+9.3%	+11
	Capias	CA	31		-13.9%	-5
	Show Cause	SC	19	<u> </u>	-40.6%	-13
	Civil Violation	CV	12	<u> </u>	-14.3%	-2
	Total		506		3.5%	+17
Traffic	Infraction	I	1,788	A	+20.0%	+298
Hanne	Misdemeanor	M	477	A	+7.9%	+35
	Felony	F	10	A	+42.9%	+3
	Capias	CA	3	▼	-50.0%	-3
	Show Cause	SC	3		+50.0%	+1
	Total		2,281	A	17.2%	+334
Civil	Warrant in Debt	WD	285	A	+49.2%	+94
CIVII	Garnishment	GA	104	▼	-7.1%	-{
	Other	ОТ	38	A	+72.7%	+16
	Unlawful Detainer	UD	31	▼	-44.6%	-25
	Preliminary Protective Order	PP	29	A	+45.0%	+
	Protective Order	PO	19	A	+26.7%	+4
	Admin License	AL	13	A	+85.7%	+(
	Detinue	DT	8	A	+300.0%	+(
	Bond Forfeiture	BF	7	▼	-56.3%	_(
	Abstract	AJ	4	A	-	+4
	Impoundment	IM	3	A	-	+3
	Counter Claim	CC	2	A	-	+2
	Overweight	OC	1	▼	-93.8%	-1!
	Petition-Restore Arms	PR	1	A	-	+ '
	Capias	CA	0	▼	-100.0%	-2
	Interrogatory	IN	0	▼	-100.0%	-2
	Motion for Judgment	MJ	0	▼	-100.0%	
	Show Cause	SC	0	▼	-100.0%	-3
	Total		545	A	17.2%	+80
Civil	Temporary Detention Order	TD	19	▼	-45.7%	-16
Commitments	F	EC	2	▼	-84.6%	-11
commitments 	Total		21	▼	-56.3%	-27
	GRAND TOTAL		3,353	A	13.7%	+404

Category	Summary	Change	% Change	Absolute Change
Felony	139	A	+11.2%	+14
Garnishment	104	▼	-8.8%	-10
General Civil	296	A	+52.6%	+102
Infraction/Civil Violation	1,801	▼	+18.5%	+281
Landlord /Tenant	31	▼	-44.6%	-25
Misdemeanor	792	A	+8.3%	+61
Other	142	_	-18.4%	-32
Protective Orders	48	A	+37.1%	+13

^{*} Compared to same time period as previous year

^{**} Case Type Categories are defined in the 2017 Virginia Judicial Workload Assessment

The data reported reflect the case management system. The case types reported may not necessitate judicial involvement.

January 2024 thru December 2024 Dispositions (Compared to January 2023 thru December 2023)

Patrick

District: 21 FIPS: 141

GRAND TOTAL 3,353 ▲ 13.7% +404

Danville

January 2024 thru December 2024 Dispositions (Compared to January 2023 thru December 2023)

District: 22 FIPS: 590

2024 Overall GRAND	TOTAL	Distribution of Caseload	d		Chang	e*	Percentage (%) of Caselo	ad	
15,176	-90 -0.6%	Criminal Traffic	3,987 4.940	26% 33%	-1.4% ▼ -3.8% ▼	-58 -196	Criminal Traffic	2023 26.5% 33.6%	2024 26.3% 32.6%
2024		Civil Civil Commitments	5,032 1,217	33% 8%	0.8% ▲ 11.3% ▲	+40 +124	Civil Commitments	32.7%	33.2%
2023	•	GRAND TOTAL	15,176	100%	-0.6% V	-90	GRAND TOTAL	7.2% 100%	8.0% 100%

Dispositions by Division & Code

Division	Case Type Description	Code	Summary	Change	% Change	Absolute Change
Criminal	Misdemeanor	M	2,474	▼	-1.1%	-28
Criminai	Felony	F	940	A	+2.6%	+24
	Capias	CA	407	▼	-6.4%	-28
	Show Cause	SC	87	▼	-19.4%	-21
	Civil Violation	CV	73	A	+5.8%	+4
	Restricted Operators License	RL	4	▼	-71.4%	-10
	Motion	MO	2	A	+100.0%	+1
	Total	-	3,987	▼	-1.4%	-58
Traffic	Infraction	I	3,490	▼	-4.6%	-169
Haine	Misdemeanor	M	1,350	A	+0.4%	+5
	Capias	CA	70	▼	-15.7%	-13
	Felony	F	23	▼	-23.3%	-7
	Civil Violation	CV	2	A	-	+2
	Other	0	2	A	-	+2
	Restricted Operators License	RL	2	▼	-77.8%	-7
	Show Cause	SC	1	▼	-90.0%	-9
	Total		4,940	▼	-3.8%	-196
Civil	Warrant in Debt	WD	1,924	A	+46.2%	+608
CIVII	Unlawful Detainer	UD	1,056	▼	-19.9%	-262
	Garnishment	GA	988	▼	-7.1%	-75
	Detinue	DT	388	▼	-39.3%	-251
	Other	OT	327	▼	+0.3%	+1
	Preliminary Protective Order	PP	118	A	+34.1%	+30
	Protective Order	PO	117	A	+36.0%	+31
	Admin License	AL	54	\leftrightarrow		-
	Bond Forfeiture	BF	31	▼	-31.1%	-14
	Impoundment	IM	8	▼	-20.0%	-2
	Tenants Assertion	TA	8	▼	-11.1%	-1
	Abstract	AJ	7	▼	-53.3%	-8
	Interrogatory	IN	2	V	-71.4%	-5
	Motion for Judgment	MJ	2	▼	-33.3%	-1
	Counter Claim	CC	1	▼	-66.7%	-2
	Petition-Restore Arms	PR	1	V	-80.0%	-4
	Mechanic's Lien	ML	Ö	▼	-100.0%	-1
	Show Cause	SC	Ŏ	▼	-100.0%	-4
	Total	-	5,032	A	0.8%	+40
Civil	Mental Commitment	MC	565	A	+10.6%	+54
Commitments	Temporary Detention Order	TD	283	A	+22.5%	+52
Communents	Other	OT	241	A	+24.2%	+47
	Emergency Custody Order	EC	114	▼	-20.3%	-29
	Petition	PT	11	A	+22.2%	+2
	Medical Emergency Temporary Detention Order	MT	3	▼	-25.0%	-1
	Medical Emergency Custody Order	ME	0	▼	-100.0%	-1
	Total		1,217	A	11.3%	+124
	GRAND TOTAL		15,176	▼	-0.6%	-90

^{*} Compared to same time period as previous year

^{**} Case Type Categories are defined in the 2017 Virginia Judicial Workload Assessment

Danville District: 22 FIPS: 590

January 2024 thru December 2024 Dispositions (Compared to January 2023 thru December 2023)

Dispositions by Major Case Category**				
Category	Summary	Change	% Change	Absolute Change
Felony	963	▼	+1.8%	+17
Garnishment	990	▼	-7.5%	-80
General Civil	2,321	▼	+16.8%	+334
Infraction/Civil Violation	3,567	A	-4.3%	-161
Involuntary Civil Commitments	252	A	+24.1%	+49
Landlord /Tenant	1,064	▼	-19.8%	-263
Misdemeanor	3,830	▼	-1.0%	-40
Other	1,954	▼	-0.4%	-7
Protective Orders	235	A	+35.1%	+61
GRAND TOTAL	15,176	▼	-0.6%	-90

^{*} Compared to same time period as previous year

January 2024 thru December 2024 Dispositions (Compared to January 2023 thru December 2023)

Franklin County
District: 22 FIPS: 067

2024 Overall GRAND TOTAL Distribution of Caseload Percentage (%) of Caseload Change* 2023 17.0% 2024 +2,16716% 14.7% ▲ +276 Criminal 16.3% Criminal 2,150 13,193 19.7% 62% 61.8% 8,148 22.9% 🔺 +1,520 60.1% Civil Civil 2,697 20% 16.9% ▲ +390 20.9% 20.4% **Civil Commitments** 2% 2023 198 -8.8% **T** -19 **Civil Commitments** 2.0% 1.5% **GRAND TOTAL** 13,193 100% 19.7% ▲ +2,167 **GRAND TOTAL** 100% 100%

Dispositions by Division & Code

Division	Case Type Description	Code	Summary	Change	% Change	Absolute Change
	Misdemeanor	M	1,419	A	+23.7%	+272
Criminal	Felony	F	448	<u> </u>	+1.1%	+5
	Capias	CA	164	_	+5.8%	+9
	Civil Violation	CV	66	_ _	+10.0%	+6
	Show Cause	SC	53	▼	-23.2%	-16
	Total		2,150	A	14.7%	+276
Traffic	Infraction	I	6,808	A	+23.1%	+1,279
Hailic	Misdemeanor	M	1,256	A	+24.6%	+248
	Capias	CA	61	A	+13.0%	+7
	Felony	F	17	▼	-43.3%	-13
	Civil Violation	CV	4	▼	-42.9%	-3
	Show Cause	SC	2		_	+2
	Total		8,148	A	22.9%	+1,520
Civil	Warrant in Debt	WD	1,318	A	+43.9%	+402
CIVII	Garnishment	GA	667	▼	-2.5%	-17
	Unlawful Detainer	UD	200	▼	-31.5%	-92
	Other	OT	136	▼	+20.4%	+23
	Detinue	DT	68	A	+3.0%	+2
	Preliminary Protective Order	PP	65	A	+62.5%	+25
	Admin License	AL	63	▼	-3.1%	-2
	Interrogatory	IN	58	A	+45.0%	+18
	Bond Forfeiture	BF	27	A	+17.4%	+4
	Show Cause	SC	25	A	+92.3%	+12
	Impoundment	IM	22	A	+22.2%	+4
	Abstract	AJ	16	A	+220.0%	+11
	Protective Order	РО	13	\leftrightarrow	500.00/	-
	Overweight	OC	6	<u> </u>	+500.0%	+5
	Counter Claim	CC	5	▼	-28.6%	-2
	Petition-Restore Arms	PR	5	A	+150.0%	+3
	Capias	CA	1	A	-	+1
	Motion for Judgment	MJ TA	1	A	- -87.5%	+1 -7
	Tenants Assertion	TH	I	<u> </u>	-100.0%	- / - 1
	Third Party Claim Total	- ПП	0 2,697	*	16.9%	+390
			,			
Civil	Temporary Detention Order	TD	115	A	+5.5%	+6
Commitments	Emergency Custody Order	EC MC	77	¥	-16.3%	-15
	Mental Commitment		5		-66.7%	-10 +1
	Medical Emergency Temporary Detention Order Petition	MT PT	0	A	-100.0%	+ I -1
	Total	PI	198	<u>▼</u>	-8.8%	-19
	IOldi			· · · · · · · · · · · · · · · · · · ·		
	GRAND TOTAL		13,193	A	19.7%	+2,167

Dispositions by Major Case Category**

Category	Summary	Change	% Change	Absolute Change
Felony	465	▼	-1.7%	-8
Garnishment	725	A	+0.1%	+1
General Civil	1,395	A	+40.9%	+405

^{*} Compared to same time period as previous year

^{**} Case Type Categories are defined in the 2017 Virginia Judicial Workload Assessment

The data reported reflect the case management system. The case types reported may not necessitate judicial involvement.


January 2024 thru December 2024 Dispositions (Compared to January 2023 thru December 2023)

Franklin County
District: 22 FIPS: 067

Infraction/Civil Violation	6,884	A	+23.0%	+1,287
Involuntary Civil Commitments	0	▼	-100.0%	-1
Landlord /Tenant	201	▼	-33.0%	-99
Misdemeanor	2,675	A	+24.1%	+520
Other	770	A	+5.0%	+37
Protective Orders	78	A	+47.2%	+25
GRAND TOTAL	13,193	A	19.7%	+2,167

Pittsylvania District: 22 FIPS: 143

January 2024 thru December 2024 Dispositions (Compared to January 2023 thru December 2023)



Dispositions by Division & Code

Division	Case Type Description	Code	Summary	Change	% Change	Absolute Change
Criminal	Misdemeanor	M	680	A	+16.8%	+98
Criminal	Felony	F	202	A	+7.4%	+14
	Capias	CA	82	A	+30.2%	+19
	Show Cause	SC	34	A	+13.3%	+4
	Civil Violation	CV	25	▼	-26.5%	-9
	Total		1,023		14.0%	+126
Traffic	Infraction	I	6,291	A	+10.3%	+588
Harric	Misdemeanor	M	1,323	A	+39.6%	+375
	Capias	CA	25	▼	-26.5%	-9
	Felony	F	15	A	+25.0%	+3
	Show Cause	SC	5	A	+25.0%	+1
	Civil Violation	CV	1		_	+1
	Total		7,660		14.3%	+959
Civil	Warrant in Debt	WD	1,590	A	+25.1%	+319
	Garnishment	GA	761	A	+0.7%	+5
	Unlawful Detainer	UD	238	▼	-26.8%	-87
	Other	OT	120	A	+12.1%	+13
	Preliminary Protective Order	PP	44	A	+25.7%	+9
	Abstract	AJ	26	▼	-25.7%	-9
	Protective Order	РО	18	A	+5.9%	+1
	Detinue	DT	17	<u> </u>	+30.8%	+4
	Admin License	AL	14	•	-41.7%	-10
	Impoundment	IM	13		+225.0%	+9
	Interrogatory	IN	13	₩	-23.5%	-4
	Bond Forfeiture Show Cause	BF	11		. 175 00/	7
		SC CC	11	A	+175.0% +100.0%	+7 +2
	Counter Claim Tenants Assertion	TA	4	A	+33.3%	+2
	Overweight	OC	4 3	A	+50.0%	+1
	Petition-Restore Arms	PR	2	•	-66.7%	-4
	Motion for Judgment	MJ	1	· ·	-50.0%	- 4 -1
	Petition to Require Blood Test	BT	1	Ă	-30.070	+1
	Third Party Claim	TH	1		_	+1
	Total		2,892	<u> </u>	9.8%	+258
Civil	Temporary Detention Order	TD	116	A	+20.8%	+20
	Emergency Custody Order	EC	63	-	-18.2%	-14
ommitment	Mental Commitment	MC	2	\Leftrightarrow		-
	Other	ОТ	1	\leftrightarrow		-
	Petition	PT	1	A	_	+1
	Medical Emergency Temporary Detention Order	MT	Ö	▼	-100.0%	-1
	Total		183	A	3.4%	+6
	GRAND TOTAL		11,758	A	13.0%	+1,349

Dispositions by Major Case Category**

Category	Summary	Change	% Change	Absolute Change
Felony	217	A	+8.5%	+17
Garnishment	774	▼	+0.1%	+1

^{*} Compared to same time period as previous year

^{**} Case Type Categories are defined in the 2017 Virginia Judicial Workload Assessment

The data reported reflect the case management system. The case types reported may not necessitate judicial involvement.

Pitts	sylvania
District: 22	FIPS: 143


January	2024 th	iru Dec	ember	2024	Dispositions	(Compared t	o January	2023 thru	December	2023)
---------	---------	---------	-------	------	--------------	-------------	-----------	-----------	----------	-------

General Civil	1,619	A	+24.8%	+322
Infraction/Civil Violation	6,320	A	+10.1%	+581
Involuntary Civil Commitments	2	A	+100.0%	+1
Landlord /Tenant	242	A	-26.2%	-86
Misdemeanor	2,003	A	+30.9%	+473
Other	519	A	+6.1%	+30
Protective Orders	62	A	+19.2%	+10
GRAND TOTAL	11,758	A	13.0%	+1,349

Roanoke

January 2024 thru December 2024 Dispositions (Compared to January 2023 thru December 2023)

District: 23 FIPS: 770



Dispositions by Division & Code

Division	Case Type Description	Code	Summary	Change	% Change	Absolute Change
Criminal	Misdemeanor	M	3,406	A	+4.8%	+155
Criminai	Felony	F	1,176	▼	-6.1%	-76
	Capias	CA	122	▼	-0.8%	-1
	Show Cause	SC	116	A	+7.4%	+8
	Civil Violation	CV	23	▼	-41.0%	-16
	Motion	MO	2	▼	-71.4%	-5
	Restricted Operators License	RL	1_	\leftrightarrow		_
	Total		4,846	A	1.4%	+65
Traffic	Infraction	I	11,637	A	+2.6%	+299
Hairic	Misdemeanor	M	3,671	A	+7.8%	+265
	Felony	F	118	▼	-7.1%	-9
	Show Cause	SC	64	▼	-21.0%	-17
	Civil Violation	CV	41	▼	-2.4%	-1
	Capias	CA	21	A	+40.0%	+6
	Motion	MO	16	A	+33.3%	+4
	Restricted Operators License	RL	12	▼	-57.1%	-16
	Other	0	1_		-66.7%	-2
	Total		15,581	A	3.5%	+529
Civil	Warrant in Debt	WD	3,759	A	+15.3%	+498
CIVII	Unlawful Detainer	UD	2,468	▼	-1.5%	-38
	Garnishment	GA	2,370	▼	-8.4%	-217
	Other	OT	485	A	-16.1%	-93
	Detinue	DT	386	▼	-23.9%	-121
	Preliminary Protective Order	PP	331	▼	-4.6%	-16
	Protective Order	PO	312	A	+30.5%	+73
	Interrogatory	IN	208	A	+39.6%	+59
	Show Cause	SC	141	▼	-2.1%	-3
	Bond Forfeiture	BF	79	▼	-18.6%	-18
	Admin License	AL	77	▼	-1.3%	-1
	Tenants Assertion	TA	49	▼	-2.0%	-1
	Abstract	AJ	41	▼	-26.8%	-15
	Counter Claim	CC	21	A	+90.9%	+10
	Impoundment	IM	15	▼	-28.6%	-6
	Capias	CA	7	▼	-58.8%	-10
	Motion for Judgment	MJ	6	A	+50.0%	+2
	Petition-Restore Arms	PR	66	A	+200.0%	+4
	Total		10,761		1.0%	+107
Civil	Temporary Detention Order	TD	705	A	+9.8%	+63
Commitments	Mental Commitment	MC	273	▼	-25.4%	-93
	Emergency Custody Order	EC	167	▼	-25.8%	-58
	Medical Emergency Temporary Detention Order	MT	141	▼	-10.2%	-16
	Other	ОТ	48		-7.7%	-4
	Total		1,334	▼	-7.5%	-108
	GRAND TOTAL		32,522	A	1.9%	+593

^{*} Compared to same time period as previous year

^{**} Case Type Categories are defined in the 2017 Virginia Judicial Workload Assessment

The data reported reflect the case management system. The case types reported may not necessitate judicial involvement.


Roanoke District: 23 FIPS: 770

January 2024 thru December 2024 Dispositions (Compared to January 2023 thru December 2023)

Dispositions by Major Case Category**				
Category	Summary	Change	% Change	Absolute Change
Felony	1,294	▼	-6.2%	-85
Garnishment	2,578	A	-5.8%	-158
General Civil	4,202	A	+10.3%	+393
Infraction/Civil Violation	11,702	▼	+2.5%	+280
Involuntary Civil Commitments	48	▼	-7.7%	-4
Landlord /Tenant	2,517	▼	-1.5%	-39
Misdemeanor	7,090	▼	+6.0%	+404
Other	2,448	▼	-9.4%	-255
Protective Orders	643	A	+9.7%	+57
GRAND TOTAL	32,522	A	1.9%	+593

Roanoke County
District: 23 FIPS: 161

January 2024 thru December 2024 Dispositions (Compared to January 2023 thru December 2023)



Dispositions by Division & Code

Division	Case Type Description	Code	Summary	Change	% Change	Absolute Change
Criminal	Misdemeanor	M	1,920	A	+14.1%	+238
Criminai	Felony	F	645	▼	-4.4%	-30
	Capias	CA	157	A	+1.3%	+2
	Show Cause	SC	83	A	+1.2%	+1
	Civil Violation	CV	26	▼	-25.7%	-9
	Total		2,831	A	7.7%	+202
Traffic	Infraction	I	13,378	A	+17.6%	+1,998
Hailic	Misdemeanor	M	3,916	A	+18.6%	+613
	Show Cause	SC	104	▼	-17.5%	-22
	Capias	CA	98	▼	-1.0%	-1
	Civil Violation	CV	48	A	+17.1%	+7
	Felony	F	43	▼	-17.3%	-9
	Restricted Operators License	RL	9	▼	-30.8%	-4
	Other	0	1	A	-	+1
	Total		17,597	A	17.2%	+2,583
Civil	Warrant in Debt	WD	2,033	A	+40.8%	+589
CIVII	Garnishment	GA	963	A	+8.7%	+77
	Unlawful Detainer	UD	647	▼	-10.6%	-77
	Other	OT	154	A	+15.8%	+21
	Preliminary Protective Order	PP	121	A	+70.4%	+50
	Admin License	AL	112	▼	-18.2%	-25
	Interrogatory	IN	107	A	+59.7%	+40
	Protective Order	PO	92	A	+35.3%	+24
	Bond Forfeiture	BF	66	▼	-17.5%	-14
	Show Cause	SC	63	A	+18.9%	+10
	Abstract	AJ	36	A	+24.1%	+7
	Impoundment	IM	25	▼	-46.8%	-22
	Detinue	DT	13	▼	-13.3%	-2
	Counter Claim	CC	7	A	+75.0%	+3
	Tenants Assertion	TA	6	▼	-60.0%	-9
	Petition-Restore Arms	PR	5	A	+66.7%	+2
	Capias	CA	2	\leftrightarrow		-
	Third Party Claim	TH	2	A	-	+2
	Cross Claim	CR	1	A	-	+1
	Motion for Judgment	MJ	1	▼	-66.7%	-2
	Overweight	OC	0	▼	-100.0%	-2
	Total		4,456	A	17.8%	+673
Civil	Mental Commitment	MC	642	A	+3.9%	+24
Commitments	Temporary Detention Order	TD	246	A	+39.0%	+69
Communicinents	Other	OT	149	A	+17.3%	+22
	Emergency Custody Order	EC	85	A	+9.0%	+7
	Medical Emergency Temporary Detention Order	MT	1	A	-	+1
	Total		1,123	A	12.3%	+123
	GRAND TOTAL		26,007	A	16.0%	+3,581

^{*} Compared to same time period as previous year

^{**} Case Type Categories are defined in the 2017 Virginia Judicial Workload Assessment

January 2024 thru December 2024 Dispositions (Compared to January 2023 thru December 2023)

Roanoke County
District: 23 FIPS: 161

Dispositions by Major Case Category**				
Category	Summary	Change	% Change	Absolute Change
Felony	688	▼	-5.4%	-39
Garnishment	1,070	A	+12.3%	+117
General Civil	2,075	A	+39.8%	+591
Infraction/Civil Violation	13,453	A	+17.4%	+1,995
Involuntary Civil Commitments	149	A	+17.3%	+22
Landlord /Tenant	653	▼	-11.6%	-86
Misdemeanor	5,845	A	+16.9%	+847
Other	1,861	A	+3.3%	+60
Protective Orders	213	A	+53.2%	+74
GRAND TOTAL	26,007	A	16.0%	+3,581

^{*} Compared to same time period as previous year

^{**} Case Type Categories are defined in the 2017 Virginia Judicial Workload Assessment

Salem
District: 23 FIPS: 775

January 2024 thru December 2024 Dispositions (Compared to January 2023 thru December 2023)

2024 Overall GRAND TOTAL Distribution of Caseload Percentage (%) of Caseload Change* 2023 17.6% 2024 +60718% 11.7% ▲ +165 Criminal 18.2% Criminal 1,578 8,658 7.5% 51% 4,451 7.4% ▲ +306 51.5% 51.4% Civil Civil 1,879 22% 11.2% +190 21.0% 21.7% 2024 **Civil Commitments** 9% 2023 -6.7% **▼** -54 **Civil Commitments** 10.0% 8.7% 750 **GRAND TOTAL** 8,658 100% 7.5% ▲ +607 **GRAND TOTAL** 100% 100%

Dispositions by Division & Code

Division	Case Type Description	Code	Summary	Change	% Change	Absolute Change
Criminal	Misdemeanor	M	1,085	A	+19.1%	+174
Criminal	Felony	F	318	A	+0.3%	+1
	Capias	CA	78	▼	-6.0%	-5
	Show Cause	SC	63	▼	-11.3%	-8
	Civil Violation	CV	34	A	+9.7%	+3
	Total		1,578	A	11.7%	+165
Traffic	Infraction	I	3,495	A	+3.6%	+123
Trairie	Misdemeanor	M	892	A	+28.3%	+197
	Show Cause	SC	35	▼	-16.7%	-7
	Felony	F	16	\leftrightarrow		-
	Capias	CA	13	▼	-18.8%	-3
	Civil Violation	CV	0	▼	-100.0%	-1
	Restricted Operators License	RL	0	▼	-100.0%	-3
	Total		4,451		7.4%	+306
Civil	Warrant in Debt	WD	784	A	+58.1%	+288
Civii	Garnishment	GA	343	A	+3.3%	+11
	Unlawful Detainer	UD	332	▼	-30.7%	-147
	Other	OT	89	▼	+2.3%	+2
	Detinue	DT	80	▼	-10.1%	-9
	Admin License	AL	74	A	+7.2%	+5
	Preliminary Protective Order	PP	39	A	+44.4%	+12
	Interrogatory	IN	37	A	+76.2%	+16
	Protective Order	PO	29	A	+11.5%	+3
	Show Cause	SC	27	A	+107.7%	+14
	Impoundment	IM	17	<u> </u>	+30.8%	+4
	Abstract	AJ	11	V	-45.0%	-9
	Bond Forfeiture	BF	9	_	+50.0%	+3
	Tenants Assertion	TA	3	V	-57.1%	-4
	Motion for Judgment	MJ	2			+2
	Petition-Restore Arms	PR	2	Y	-33.3%	-1
	Petition to Require Blood Test	BT	1	_	100.00/	+1
	Capias Total	CA	0 1,879	<u> </u>	-100.0% 11.2%	-1 + 190
		116	·			
Civil	Mental Commitment	MC	470	<u> </u>	-3.7%	-18
Commitments	Temporary Detention Order	TD	182	▼	-15.0%	-32
	Emergency Custody Order	EC OT	45	V	-11.8%	-6 . 11
	Other		38	<u> </u>	+40.7%	+11
	Medical Emergency Temporary Detention Order	MT	14	▼	-39.1%	-9
	Medical Emergency Custody Order Total	ME	750	<u></u>	-6.7%	
	TOTAL					
	GRAND TOTAL		8,658	A	7.5%	+607

Dispositions by Major Case Category**

Category	Summary	Change	% Change	Absolute Change
Felony	334	A	+0.3%	+1
Garnishment	380	A	+7.6%	+27
General Civil	875	A	+46.8%	+279

 $[\]ensuremath{^{*}}$ Compared to same time period as previous year

^{**} Case Type Categories are defined in the 2017 Virginia Judicial Workload Assessment

The data reported reflect the case management system. The case types reported may not necessitate judicial involvement.

January 2024 thru December 2024 Dispositions (Compared to January 2023 thru December 2023)

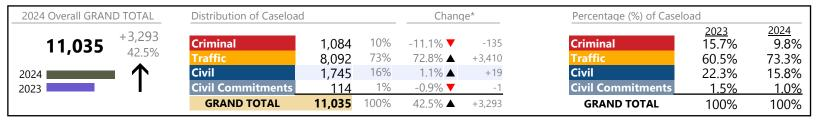
Salem District: 23 FIPS: 775

1,977 1,122 68	+22.9% -5.7% +28.3%	+368 -68 +15
·		
1,977	+22.9%	+368
335	▼ -31.1%	-151
38	+40.7%	+11
3,529	+3.7%	+125
	38	38 • +40.7%

Amherst

January 2024 thru December 2024 Dispositions (Compared to January 2023 thru December 2023)

District: 24 FIPS: 009



Dispositions by Division & Code

	GRAND TOTAL		11,035	A	42.5%	+3,293
	Total		114	▼	-0.9%	-1
	Petition	PT	0	▼	-100.0%	-1 -1
	Medical Emergency Temporary Detention Order	MT	0	→	-100.0%	- 1
Commitments	Emergency Custody Order Mental Commitment	EC MC	25	▲	+66.7%	+10
Civil	Temporary Detention Order	TD	88	Y	-9.3%	-9
	Total		1,745		1.1%	+19
	Tenants Assertion	TA	1	\leftrightarrow		-
	Petition-Restore Arms	PR	1	\leftrightarrow		-
	Capias	CA	3	▼	-40.0%	-2
	Impoundment	IM	4	▼	-33.3%	-2
	Motion for Judgment	MJ	5	A	+400.0%	+4
	Abstract	AJ	7	▼	-56.3%	-8
	Bond Forfeiture	BF	14	▼	-33.3%	-7
	Show Cause	SC	25	A	+19.0%	+4
	Interrogatory	IN	40	A	+8.1%	+3
	Detinue	DT	41	▼	-8.9%	-4
	Admin License	AL	42	· ▼	-14.3%	-7
	Protective Order	PO	44	. · · · · · · · · · · · · · · · · · · ·	-4.3%	-2
	Preliminary Protective Order	PP	55	₽	-6.8%	-4
	Other	OT	82	•	-8.9%	-13.
	Unlawful Detainer	UD	174	. · · · · · · · · · · · · · · · · · · ·	-43.7%	-13!
Civil	Garnishment	GA	421	-	-12.8%	-62
	Warrant in Debt	WD	786		+46.6%	+250
	Total		8,092	A	72.8%	+3,410
	Restricted Operators License	RL	1	\leftrightarrow	31.370	•
	Motion	MO	5	· ·	-37.5%	- -
	Civil Violation	CV	9	-	-35.7%	
	Felony	F	15	Ă	+50.0%	+!
	Show Cause	SC	47 45	A	+23.7% -8.2%	+ (
	Misdemeanor Capias	M CA	1,359	A	+101.6%	
Traffic	Infraction	I	6,611	A	+70.0% +101.6%	+2,723 +68!
	Total		1,084	•		-135
	Restricted Operators License	KL			-11.1%	
		RL RL	4		-50.0%	-2 +2
	Motion Civil Violation	MO CV	6	¥	-53.8% -50.0%	
	Capias	CA	107		-17.1%	-22 -7
	Show Cause	SC	128	<u> </u>	+11.3%	+13
	Felony	F	266	V	-19.4%	-64
Criminal	Misdemeanor	M	571	V	-8.5%	-53
	_					

Dispositions by Major Case Category**

Category	Summary	Change	% Change	Absolute Change
Felony	281	A	-17.4%	-59
Garnishment	461	▼	-11.3%	-59

 $[\]ensuremath{^{*}}$ Compared to same time period as previous year

^{**} Case Type Categories are defined in the 2017 Virginia Judicial Workload Assessment

The data reported reflect the case management system. The case types reported may not necessitate judicial involvement.

CPSS - GCMS CASELOAD STATISTICS OF THE GENERAL DISTRICT COURTS
--

GRAND TOTAL

January 2024 thru December 2024 Dispositions (Compared to January 2023 thru December 2023)

A	lmherst
District: 24	FIPS: 009

42.5%

General Civil	849	•	+42.2%	+252
Infraction/Civil Violation	6,624	▼	+69.4%	+2,714
Involuntary Civil Commitments	0	▼	-100.0%	-1
Landlord /Tenant	175	▼	-43.5%	-135
Misdemeanor	1,933	A	+48.8%	+634
Other	613	▼	-7.1%	-47
Protective Orders	99	▼	-5.7%	-6

11,035

Bedford

January 2024 thru December 2024 Dispositions (Compared to January 2023 thru December 2023)

District: 24 FIPS: 019 2023 20.9% 2024 19.4%



Dispositions by Division & Code

Division	Case Type Description	Code	Summary	Change	% Change	Absolute Change
Criminal	Misdemeanor	M	1,177	▼	-2.6%	-31
Criminai	Felony	F	555	A	+20.9%	+96
· ·	Capias	CA	177	▼	-3.3%	-6
	Show Cause	SC	158	▼	-28.5%	-63
	Civil Violation	CV	32	▼	-67.0%	-65
	Total		2,099	▼	-3.2%	-69
Traffic	Infraction	I	3,626	▼	-4.6%	-173
Hairic	Misdemeanor	M	987	A	+5.4%	+51
	Show Cause	SC	196	A	+3.2%	+6
	Capias	CA	162	▼	-4.7%	-8
	Felony	F	22	▼	-29.0%	-9
	Civil Violation	CV	5	A	+150.0%	+3
	Restricted Operators License	RL	1	\leftrightarrow		-
	Total		4,999	▼	-2.5%	-130
Civil	Warrant in Debt	WD	1,828	A	+45.0%	+567
Civii	Garnishment	GA	818	A	+23.0%	+153
	Unlawful Detainer	UD	228	▼	-18.0%	-50
	Other	OT	137	▼	-24.3%	-44
	Preliminary Protective Order	PP	124	A	+7.8%	+9
	Protective Order	РО	101	A	+13.5%	+12
	Interrogatory	IN	78	A	+20.0%	+13
	Impoundment	IM	67	A	+28.8%	+15
	Detinue	DT	46	▼	-31.3%	-21
	Show Cause	SC	31	▼	-29.5%	-13
	Admin License	AL	30	▼	-31.8%	-14
	Abstract	AJ	16	▼	-38.5%	-10
	Bond Forfeiture	BF	16	A	+1,500.0%	+15
	Capias	CA	4	▼	-33.3%	-2
	Counter Claim	CC	4	▼	-50.0%	-4
	Tenants Assertion	TA	3	▼	-25.0%	-1
	Petition-Restore Arms	PR	2	▼	-33.3%	-1
	Overweight	OC	0	▼	-100.0%	-1
	Restricted Operators License	RL	0	▼	-100.0%	-1
	Third Party Claim	TH	0		-100.0%	-2
	Total		3,533		21.3%	+620
Civil	Temporary Detention Order	TD	111	A	+35.4%	+29
Commitments	Emergency Custody Order	EC	78	A	+18.2%	+12
	Medical Emergency Temporary Detention Order	MT	0	▼	-100.0%	-1
	Total		189	A	26.8%	+40
	GRAND TOTAL		10,820	A	4.5%	+461

Dispositions by Major Case Category**

Category	Summary	Change	% Change	Absolute Change
Felony	577	▼	+17.8%	+87
Garnishment	896	A	+22.7%	+166
General Civil	1,889	▼	+39.3%	+533
Infraction/Civil Violation	3,663	▼	-6.1%	-236

^{*} Compared to same time period as previous year

^{**} Case Type Categories are defined in the 2017 Virginia Judicial Workload Assessment

CPSS - GCMS CASELOAD STATISTICS OF THE GENERAL DISTRICT COURTS
--

January 2024 thru December 2024 Dispositions (Compared to January 2023 thru December 2023)

	Bedford
District: 24	FIPS: 019

Landlord /Tenant	231	▼	-18.1%	-51
Misdemeanor	2,165	▼	+0.9%	+19
Other	1,174	A	-6.2%	-78
Protective Orders	225	A	+10.3%	+21
GRAND TOTAL	10,820	A	4.5%	+461

^{*} Compared to same time period as previous year

Campbell District: 24 FIPS: 031

January 2024 thru December 2024 Dispositions (Compared to January 2023 thru December 2023)

2024 Overall GRAND TOTAL Distribution of Caseload Change* Percentage (%) of Caseload 2023 14.9% 2024 +1,15214% 13.7% 2.4% ▲ +37 Criminal 1,552 Criminal 11,288 11.4% 53% 6,032 28.0% ▲ +1,32046.5% 53.4% Civil Civil 3,579 32% -6.1% **▼** -234 37.6% 31.7% 30.2% ▲ **Civil Commitments** 1% 125 +29 **Civil Commitments** 0.9% 1.1% 2023 **GRAND TOTAL** 11,288 100% 11.4% ▲ +1,152 **GRAND TOTAL** 100% 100%

Dispositions by Division & Code

	GRAND TOTAL		11,288	A	11.4%	+1,152
	Total		125		30.2%	+29
	Mental Commitment	МС	1	A	_	+1
Commitments	Medical Emergency Temporary Detention Order	MT	1	A		+1
	Financia de Contrado Ondas	EC	47	-	-2.1%	-1
Civil	Temporary Detention Order	TD	76		+58.3%	+28
	Total		3,579	<u> </u>	-6.1%	-234
	Overweight	OC	I O	▼	-100.0%	- -1
	Motion for Judgment Third Party Claim	TH	1	↔	-50.0%	-
		CR MJ	 	A	-50.0%	+1 -1
	Tenants Assertion Cross Claim	TA	3	Y	-50.0%	-3
	Capias	CA	3	<u> </u>	+50.0%	+1
	Petition-Restore Arms	PR	4	\leftrightarrow	E0.004	-
	Counter Claim	CC	5	A	+400.0%	+4
	Abstract	AJ	17	▼	-29.2%	-7
	Bond Forfeiture	BF	23	\leftrightarrow		-
	Show Cause	SC	28	A	+27.3%	+6
	Protective Order	PO	43	▼	-35.8%	-24
	Detinue	DT	43	▼	-4.4%	-2
	Impoundment	IM	44	À	+46.7%	+14
	Interrogatory	IN	47	•	-14.5%	-8
	Admin License	AL	93 51	•	+21.4%	+9
	Preliminary Protective Order	PP	135 93	•	-13.5%	-21 -21
	Unlawful Detainer Other	UD OT	539 125	▼	-22.1% -13.5%	-153 -21
	Garnishment	GA	615	A	+12.0%	+66
Civil	Warrant in Debt	WD	1,883	V	-4.8%	-94
	Total		6,032		28.0%	+1,320
	Motion	МО	2	<u> </u>	+100.0%	+1
	Restricted Operators License	RL	8	A	+60.0%	+3
	Civil Violation	CV	10	A	+100.0%	+5
	Felony	F	26	A	+18.2%	+4
	Capias	CA	68	A	+47.8%	+22
	Show Cause	SC	80	A	+81.8%	+36
Traffic	Misdemeanor	M	956	A	+28.0%	+209
T . (C)	Infraction	I	4,882	A	+27.1%	+1,040
	Total		1,552	A	2.4%	+37
	Motion	MO	0	. · · · · · · · · · · · · · · · · · · ·	-100.0%	-1
	Restricted Operators License	RL	19	-	-20.8%	-5
	Civil Violation	CV	140 38		+153.3%	+23
	Capias Show Cause	SC	143	A	+13.5% +6.1%	+17
	Felony	F CA	405	A	+21.3% +13.5%	+71 +17
Criminal	Misdemeanor	M	807	•	-8.6%	-76

^{*} Compared to same time period as previous year

^{**} Case Type Categories are defined in the 2017 Virginia Judicial Workload Assessment

CampbellDistrict: 24 FIPS: 031

January 2024 thru December 2024 Dispositions (Compared to January 2023 thru December 2023)

Dispositions by Major Case Category**				
Category	Summary	Change	% Change	Absolute Change
Felony	431	A	+21.1%	+75
Garnishment	662	▼	+9.6%	+58
General Civil	1,948	▼	-4.5%	-92
Infraction/Civil Violation	4,930	A	+27.6%	+1,067
Landlord /Tenant	542	▼	-22.3%	-156
Misdemeanor	1,790	A	+7.9%	+131
Other	849	A	+15.5%	+114
Protective Orders	136	▼	-24.9%	-45
GRAND TOTAL	11,288		11.4%	+1,152

Lynchburg District: 24 FIPS: 680

January 2024 thru December 2024 Dispositions (Compared to January 2023 thru December 2023)

2024 23.9% 2023 24.6% 31.6% 37.2%



Dispositions by Division & Code

Division	Case Type Description	Code	Summary	Change	% Change	Absolute Change
Criminal	Misdemeanor	M	2,793	▼	-6.7%	-199
Criminal	Felony	F	1,335	▼	-2.8%	-39
	Capias	CA	536	▼	-21.2%	-144
	Show Cause	SC	400	▼	-20.0%	-100
	Civil Violation	CV	47	A	+4.4%	+2
	Motion	MO	39	▼	-4.9%	-2
	Total		5,150	▼	-8.6%	-482
Traffic	Infraction	I	4,655	▼	-24.0%	-1,472
Harrie	Misdemeanor	M	1,876	▼	-9.9%	-206
	Show Cause	SC	118	▼	-13.9%	-19
	Capias	CA	109	\Leftrightarrow		-
	Felony	F	40	A	+17.6%	+6
	Civil Violation	CV	4	▼	-42.9%	-3
	Restricted Operators License	RL	4	▼	-71.4%	-10
	Motion	MO	2	▼	-33.3%	-1
	Other	0	1	▼	-66.7%	-2
	Total		6,809	▼	-20.0%	-1,707
Civil	Warrant in Debt	WD	3,469	A	+30.8%	+817
CIVII	Unlawful Detainer	UD	1,559	▼	-7.3%	-123
	Garnishment	GA	1,486	A	+13.5%	+177
	Detinue	DT	483	▼	-0.8%	-4
	Other	OT	425	▼	-5.8%	-26
	Preliminary Protective Order	PP	263	A	+6.5%	+16
	Interrogatory	IN	171	A	+5.6%	+9
	Protective Order	PO	170	▼	-2.3%	-4
	Bond Forfeiture	BF	123	A	+17.1%	+18
	Impoundment	IM	113	▼	-18.7%	-26
	Show Cause	SC	93	A	+31.0%	+22
	Admin License	AL	78	▼	-17.9%	-17
	Abstract	AJ	76	A	+68.9%	+31
	Capias	CA	25	A	+127.3%	+14
	Tenants Assertion	TA	16	\Leftrightarrow		-
	Motion for Judgment	MJ	12	▼	-7.7%	-1
	Counter Claim	CC	7	▼	-46.2%	-6
	Petition-Restore Arms	PR	6	A	+20.0%	+1
	Third Party Claim	TH	3	A	+200.0%	+2
	Cross Claim	CR	1	A	-	+1
	Distress Seizure	DS	1	A	-	+1
	Total		8,580	A	11.7%	+902
Civil	Mental Commitment	MC	436	A	+16.0%	+60
Commitments	Temporary Detention Order	TD	337	▼	-12.7%	-49
Committeerts	Emergency Custody Order	EC	240	▼	-16.4%	-47
	Medical Emergency Temporary Detention Order	MT	5	▼	-28.6%	-2
	Petition	PT	5	A	+400.0%	+4
	Medical Emergency Custody Order	ME	1	▼	-66.7%	-2
	Total		1,024	▼	-3.4%	-36
	GRAND TOTAL		21,563	▼	-5.8%	-1,323

^{*} Compared to same time period as previous year

^{**} Case Type Categories are defined in the 2017 Virginia Judicial Workload Assessment

January 2024 thru December 2024 Dispositions (Compared to January 2023 thru December 2023)

LynchburgDistrict: 24 FIPS: 680

Dispositions by Major Case Category**				
Category	Summary	Change	% Change	Absolute Change
Felony	1,375	A	-2.3%	-33
Garnishment	1,657	A	+12.6%	+186
General Civil	4,004	A	+24.5%	+789
Infraction/Civil Violation	4,707	▼	-23.9%	-1,475
Involuntary Civil Commitments	5	A	+400.0%	+4
Landlord /Tenant	1,575	▼	-7.2%	-123
Misdemeanor	4,673	▼	-8.2%	-415
Other	3,134	A	-7.9%	-268
Protective Orders	433	A	+2.9%	+12
GRAND TOTAL	21,563	▼	-5.8%	-1,323

^{**} Case Type Categories are defined in the 2017 Virginia Judicial Workload Assessment

Nelson

January 2024 thru December 2024 Dispositions (Compared to January 2023 thru December 2023)

District: 24 FIPS: 125

2024 Overall GRAND TOTAL	Distribution of Caseload			Chanc	ge*	Percentage (%) of Caselo	oad	
5,720 +1,064 22.9%	Criminal Traffic	579 4.505	10% 79%	13.3% ▲ 27.6% ▲	+68 +975	Criminal Traffic	<u>2023</u> 11.0% 75.8%	2024 10.1% 78.8%
2024	Civil Commitments	556 80	10%	1.6% A	+9	Civil Commitments	11.7% 1.5%	9.7% 1.4%
	GRAND TOTAL	5,720	100%	22.9% ▲	+1,064	GRAND TOTAL	100%	100%

Dispositions by Division & Code

Division	Case Type Description	Code	Summary	Change	% Change	Absolute Change
	Misdemeanor	M	350	A	+8.4%	+27
Criminal	Felony	F	148		+15.6%	+20
	Show Cause	SC	43		+53.6%	+15
	Capias	CA	29	_	+38.1%	+8
	Civil Violation	CV	9		-18.2%	-2
	Total		579	A	13.3%	+68
Traffic	Infraction	I	3,843	A	+35.8%	+1,013
Hailic	Misdemeanor	M	622	▼	-5.9%	-39
	Capias	CA	15	▼	-6.3%	-1
	Show Cause	SC	14	▼	-6.7%	-1
	Felony	F	7	A	+40.0%	+2
	Civil Violation	CV	3	A	+200.0%	+2
	Restricted Operators License	RL	1	▼	-50.0%	-1
	Total		4,505	A	27.6%	+975
Civil	Warrant in Debt	WD	282	A	+32.4%	+69
	Garnishment	GA	125	▼	-10.7%	-15
	Other	OT	31	▼	-24.4%	-10
	Unlawful Detainer	UD	30	▼	-11.8%	-4
	Preliminary Protective Order	PP	24	▼	-29.4%	-10
	Protective Order	PO	21	▼	-12.5%	-3
	Admin License	AL	15	▼	-59.5%	-22
	Abstract	AJ	6	▼	-33.3%	-3
	Detinue	DT	6	A	+100.0%	+3
	Impoundment	IM	4	A	+300.0%	+3
	Motion for Judgment	MJ	4	A	+100.0%	+2
	Bond Forfeiture	BF	3	A	+200.0%	+2
	Interrogatory	IN	2	▼	-33.3%	-1
	Overweight	OC	2	A	+100.0%	+1
	Show Cause	SC	1	\leftrightarrow		-
	Counter Claim	CC	0	▼	-100.0%	-1
	Petition-Restore Arms	PR	0	▼	-100.0%	-1
	Restricted Operators License	RL	0	▼	-100.0%	-1
	Total		556	A	1.6%	+9
Civil	Temporary Detention Order	TD	49	A	+16.7%	+7
Commitments	Emergency Custody Order	EC	31	A	+19.2%	+5
com mitments	Total		80	A	17.6%	+12
	GRAND TOTAL		5,720	A	22.9%	+1,064

Dispositions by Major Case Category**

Category	Summary	Change	% Change	Absolute Change
Felony	155	A	+16.5%	+22
Garnishment	127	▼	-11.2%	-16
General Civil	293	A	+33.2%	+73
Infraction/Civil Violation	3,857	A	+35.7%	+1,014
Landlord /Tenant	30	▼	-11.8%	-4
Misdemeanor	973	▼	-1.4%	-14

^{*} Compared to same time period as previous year

^{**} Case Type Categories are defined in the 2017 Virginia Judicial Workload Assessment

The data reported reflect the case management system. The case types reported may not necessitate judicial involvement.

CPSS - GCMS CASELOAD STATISTICS OF THE GENERAL DISTRICT COURT	CPSS -	GCMS	CASELOAD	STATISTICS	OF THE	GENERAL	DISTRICT	COURTS
---	--------	-------------	-----------------	-------------------	--------	----------------	-----------------	--------

January 2024 thru December 2024 Dispositions (Compared to January 2023 thru December 2023)

Nelson District: 24 FIPS: 125

GRAND TOTAL	5,720	A	22.9%	+1,064
Protective Orders	45	▼	-22.4%	-13
Other	240	A	+0.8%	+2

Alleghany
District: 25 FIPS: 005

January 2024 thru December 2024 Dispositions (Compared to January 2023 thru December 2023)

2024 Overall GRAND TOTAL Distribution of Caseload Change* Percentage (%) of Caseload 2023 14.0% 2024 +966 12% 12.0% -59 **Criminal** 1,175 -4.8% **T** Criminal 9,807 10.9% 71% +823 70.5% 6,915 13.5% ▲ 68.9% Civil Civil 1,319 13% 12.7% ▲ +149 13.2% 13.4% 2024 ■ **Civil Commitments** 4% 2023 398 15.4% +53 **Civil Commitments** 3.9% 4.1% **GRAND TOTAL** 9,807 100% 10.9% 🔺 +966 **GRAND TOTAL** 100% 100%

Dispositions by Division & Code

Division	Case Type Description	Code	Summary	Change	% Change	Absolute Change
Criminal	Misdemeanor	M	620	▼	-13.0%	-93
Criminal	Felony	F	453	A	+10.2%	+42
	Capias	CA	59	▼ 1	-11.9%	-8
	Show Cause	SC	22	▼	-21.4%	-6
	Civil Violation	CV	21	A	+50.0%	+7
	Restricted Operators License	RL	0	▼	-100.0%	-1
	Total		1,175	▼	-4.8%	-59
Traffic	Infraction	I	5,755	A	+14.7%	+736
Hairic	Misdemeanor	M	1,059	A	+6.3%	+63
	Capias	CA	71	A	+10.9%	+7
	Show Cause	SC	18	A	+157.1%	+11
	Felony	F	7	A	+133.3%	+4
	Civil Violation	CV	5	A	+66.7%	+2
	Total		6,915	A	13.5%	+823
Civil	Warrant in Debt	WD	578	A	+43.4%	+175
Civii	Garnishment	GA	289	A	+1.4%	+4
	Unlawful Detainer	UD	158	▼	-15.5%	-29
	Other	OT	89	▼	-5.3%	-5
	Preliminary Protective Order	PP	51	A	+30.8%	+12
	Detinue	DT	45	▼	-32.8%	-22
	Protective Order	PO	38	A	+11.8%	+4
	Admin License	AL	32	▼	-3.0%	-1
	Overweight	OC	9	A	-	+9
	Interrogatory	IN	8	A	+33.3%	+2
	Show Cause	SC	8	A	+60.0%	+3
	Impoundment	IM	4	▼	-33.3%	-2
	Abstract	AJ	3	▼	-25.0%	-1
	Counter Claim	CC	3	A	+200.0%	+2
	Bond Forfeiture	BF	2	A	-	+2
	Petition-Restore Arms	PR	2	\leftrightarrow		-
	Capias	CA	0	▼	-100.0%	-2
	Tenants Assertion	TA	0		-100.0%	-2
	Total		1,319	A	12.7%	+149
Civil	Mental Commitment	MC	125	▼	-1.6%	-2
Commitments	Other	OT	110	A	+52.8%	+38
	Temporary Detention Order	TD	93	A	+9.4%	+8
	Emergency Custody Order	EC	65	A	+10.2%	+6
	Medical Emergency Temporary Detention Order	MT	5	A	+150.0%	+3
	Total		398	A	15.4%	+53
	GRAND TOTAL		9,807	A	10.9%	+966

Dispositions by Major Case Category**

Category	Summary	Change	% Change	Absolute Change
Felony	460	A	+11.1%	+46
Garnishment	297	A	+2.1%	+6
General Civil	627	▼	+31.7%	+151
Infraction/Civil Violation	5,790	A	+15.0%	+754

^{*} Compared to same time period as previous year

 $^{^{\}star\star}$ Case Type Categories are defined in the 2017 Virginia Judicial Workload Assessment

January 2024 thru December 2024 Dispositions (Compared to January 2023 thru December 2023)

AlleghanyDistrict: 25 FIPS: 005


Involuntary Civil Commitments 110 +52.8% +38 Landlord /Tenant 158 -16.4% -31 Misdemeanor 1,679 -1.8% -31 Other 597 +2.9% +17 **Protective Orders** 89 +21.9% +16 +966 **GRAND TOTAL** 9,807 10.9%

 $[\]ensuremath{^{*}}$ Compared to same time period as previous year

Augusta

January 2024 thru December 2024 Dispositions (Compared to January 2023 thru December 2023)

District: 25 FIPS: 015



Dispositions by Division & Code

Division	Case Type Description	Code	Summary	Change	% Change	Absolute Change
Criminal	Misdemeanor	M	1,285	A	+20.3%	+217
Criminal	Felony	F	723	A	+10.4%	+68
	Capias	CA	270	▼	-9.7%	-29
	Show Cause	SC	175	▼	-7.9%	-15
	Civil Violation	CV	84	A	+23.5%	+16
	Restricted Operators License	RL	1	A	_	+1
	Total		2,538		11.3%	+258
Traffic	Infraction	I	12,501	A	+33.3%	+3,125
	Misdemeanor	M	2,240	A	+19.7%	+368
	Capias	CA	104	A	+11.8%	+11
	Show Cause	SC	43	V	-6.5%	-3
	Felony	F	36	<u> </u>	+28.6%	+8
	Other	0	12	<u> </u>	-	+12
	Civil Violation	CV	5	•	-16.7%	
	Total		14,941	A	30.8%	+3,520
Civil	Warrant in Debt	WD	1,200	A	+23.2%	+226
	Garnishment	GA	566		+4.2%	+23
	Unlawful Detainer	UD	363	<u> </u>	-5.2%	-20
	Other	OT	156	V	+8.3%	+12
	Admin License	AL	99	<u> </u>	+70.7%	+41
	Preliminary Protective Order	PP DT	89	▲	+8.5%	+7
	Detinue Protective Order	PO	35	▼	-6.9%	-
	Abstract	AJ	27	▼	-33.3%	-2 -9
			18	*		-19
	Interrogatory Show Cause	IN SC	18 16	•	-51.4% +23.1%	+3
	Zoning Violation	ZO	15		+25.170	+15
	Impoundment	IM	12	-	-57.1%	-16
	Motion for Judgment	MJ	10	· ·	-9.1%	-10
	Petition-Restore Arms	PR	6	<u> </u>	+20.0%	+1
	Counter Claim	CC	3	_	+50.0%	+1
	Bond Forfeiture	BF	1		- 50.070	+1
	Detinue Seizure	DZ	1	_	_	+1
	Overweight	OC	1	\leftrightarrow		-
	Tenants Assertion	TA	1	▼	-50.0%	-1
	Capias	CA	Ö	V	-100.0%	-3
	Restricted Operators License	RL	0	▼	-100.0%	-1
	Total		2,637	A	10.9%	+259
Civil	Mental Commitment	MC	327	▼	-7.9%	-28
Commitments	Temporary Detention Order	TD	212	A	+8.7%	+17
Communents	Emergency Custody Order	EC	179	A	+7.2%	+12
	Other	ОТ	31	▼	-35.4%	-17
	Petition	PT	26	▼	-16.1%	-5
	Medical Emergency Temporary Detention Order	MT	10	A	+233.3%	+7
	Medical Emergency Custody Order	ME	2	A	+100.0%	+1
	Total		787	▼	-1.6%	-13
	GRAND TOTAL		20,903	A	23.8%	+4,024

^{*} Compared to same time period as previous year

^{**} Case Type Categories are defined in the 2017 Virginia Judicial Workload Assessment

Augusta
District: 25 FIPS: 015

January 2024 thru December 2024 Dispositions (Compared to January 2023 thru December 2023)

Dispositions by Major Case Category**				
Category	Summary	Change	% Change	Absolute Change
Felony	759	A	+11.1%	+76
Garnishment	584	▼	+0.7%	+4
General Civil	1,259	A	+20.7%	+216
Infraction/Civil Violation	12,603	A	+33.4%	+3,152
Involuntary Civil Commitments	57	▼	-27.8%	-22
Landlord /Tenant	364	▼	-5.5%	-21
Misdemeanor	3,541	A	+20.4%	+600
Other	1,620	A	+0.9%	+14
Protective Orders	116	A	+4.5%	+5
GRAND TOTAL	20,903	A	23.8%	+4,024

^{*} Compared to same time period as previous year

January 2024 thru December 2024 Dispositions (Compared to January 2023 thru December 2023)

District: 25 FIPS: 017

2024 Overall GRAND TOTAL	Distribution of Caseload	d		Chang	ge*	Percentage (%) of Caselo	oad	
3,024 +134 4.6%	Criminal Traffic	251 2,607	8% 86%	9.6% ▲ 2.1% ▲	+22 +54	Criminal Traffic	2023 7.9% 88.3%	2024 8.3% 86.2%
2024	Civil	158	5%	88.1% ▲	+74	Civil	2.9%	5.2%
2023	Civil Commitments	8	0%	-66.7% T	-16	Civil Commitments	0.8%	0.3%
	GRAND TOTAL	3,024	100%	4.6% ▲	+134	GRAND TOTAL	100%	100%

Dispositions by Division & Code

Division	Case Type Description	Code	Summary	Change	% Change	Absolute Change
Criminal	Misdemeanor	M	215	A	+14.4%	+27
Criminai	Felony	F	14	▼	-22.2%	-4
	Capias	CA	9	A	+50.0%	+3
	Civil Violation	CV	8	▼	-20.0%	-2
	Show Cause	SC	5	▼	-28.6%	-2
	Total		251	A	9.6%	+22
Traffic	Infraction	I	2,386	A	+0.8%	+20
Irailic	Misdemeanor	M	213	A	+15.1%	+28
	Capias	CA	3	A	+200.0%	+2
	Show Cause	SC	2	A	+100.0%	+1
	Civil Violation	CV	1	A	_	+1
	Felony	F	1	A	_	+1
	Other	0	1	A	-	+1
	Total		2,607	A	2.1%	+54
Civil	Warrant in Debt	WD	79	A	+172.4%	+50
CIVII	Garnishment	GA	25	A	+13.6%	+3
	Other	OT	11	A	+10.0%	+1
	Impoundment	IM	8	A	+166.7%	+5
	Unlawful Detainer	UD	7	A	+40.0%	+2
	Admin License	AL	5	▼	-16.7%	-1
	Protective Order	PO	5	A	+400.0%	+4
	Preliminary Protective Order	PP	4	\Leftrightarrow		-
	Detinue	DT	3	A	+200.0%	+2
	Interrogatory	IN	3	A	+200.0%	+2
	Overweight	OC	3	A	+200.0%	+2
	Show Cause	SC	3	A	-	+3
	Capias	CA	1	A	-	+1
	Petition-Restore Arms	PR	1	\Leftrightarrow		
	Total		158	A	88.1%	+74
Civil	Emergency Custody Order	EC	5	▼	-54.5%	-6
Commitments	Temporary Detention Order	TD	3		-76.9%	-10
-ommunicine	Total		8	▼	-66.7%	-16

Dispositions by Major Case Category**

Category	Summary	Change	% Change	Absolute Change
Felony	15	A	-16.7%	-3
Garnishment	28	A	+21.7%	+5
General Civil	87	A	+155.9%	+53
Infraction/Civil Violation	2,399	A	+0.9%	+22
Landlord /Tenant	7	A	+40.0%	+2
Misdemeanor	428	A	+14.7%	+55
Other	51	_	-7.3%	-4
Protective Orders	9	A	+80.0%	+4
GRAND TOTAL	3,024	A	4.6%	+134

^{*} Compared to same time period as previous year

^{**} Case Type Categories are defined in the 2017 Virginia Judicial Workload Assessment

The data reported reflect the case management system. The case types reported may not necessitate judicial involvement.

Bath District: 25 FIPS: 017

January 2024 thru December 2024 Dispositions (Compared to January 2023 thru December 2023)

The data reported reflect the case management system. The case types reported may not necessitate judicial involvement. 3/5/2025 1:00:34PM

Source: SCV-SQL-Information

Botetourt

January 2024 thru December 2024 Dispositions (Compared to January 2023 thru December 2023)

District: 25 FIPS: 023

2024 Overall GRAND	TOTAL	Distribution of Caseload	d		Chanc	ge*	Percentage (%) of Caselo	oad	
	-863							<u>2023</u>	2024
13,923		Criminal	1,063	8%	-4.0% V	-44	Criminal	7.5%	7.6%
10,000	-5.8%	Traffic	11,479	82%	-8.5% T	-1,070	Traffic	84.9%	82.4%
2024		Civil	1,319	9%	22.1% 🔺	+239	Civil	7.3%	9.5%
2023	lacksquare	Civil Commitments	62	0%	24.0% ▲	+12	Civil Commitments	0.3%	0.4%
		GRAND TOTAL	13,923	100%	-5.8% ▼	-863	GRAND TOTAL	100%	100%

Dispositions by Division & Code

Division	Case Type Description	Code	Summary	Change	% Change	Absolute Change
Criminal	Misdemeanor	M	737	A	+4.8%	+34
Criminai	Felony	F	170	▼	-28.6%	-68
	Capias	CA	55	▼	-22.5%	-16
	Show Cause	SC	53	A	+3.9%	+2
	Civil Violation	CV	46	A	+7.0%	+3
	Motion	MO	1	A	-	+1
	Restricted Operators License	RL	1	\leftrightarrow		-
	Total		1,063		-4.0%	-44
Traffic	Infraction	I	9,544	▼	-9.4%	-989
Haine	Misdemeanor	M	1,851	▼	-4.5%	-88
	Show Cause	SC	43	▼	-2.3%	-1
	Capias	CA	34	A	+240.0%	+24
	Felony	F	6	▼	-68.4%	-13
	Civil Violation	CV	1	▼	-50.0%	-1
	Restricted Operators License	RL	0	▼	-100.0%	-2
	Total		11,479	▼	-8.5%	-1,070
Civil	Warrant in Debt	WD	692	A	+44.2%	+212
<u> </u>	Garnishment	GA	243	A	+2.5%	+6
	Unlawful Detainer	UD	97	A	+4.3%	+4
	Admin License	AL	65	A	+18.2%	+10
	Other	ОТ	55	A	+25.0%	+11
	Overweight	OC	39	V	-30.4%	-17
	Preliminary Protective Order	PP	28	A	+33.3%	+7
	Protective Order	PO	26	A	+30.0%	+6
	Interrogatory	IN	20	\Leftrightarrow		-
	Impoundment	IM	18	A	+20.0%	+3
	Show Cause	SC	13	A	-	+13
	Bond Forfeiture	BF	6	<u> </u>	+200.0%	+4
	Detinue	DT	5		-44.4%	-4
	Motor Carrier	MC	5		-54.5%	-6
	Abstract Counter Claim	AJ CC	2	V	-81.8%	-9 +2
	Tenants Assertion	TA	2	A	-33.3%	+2 -1
	Petition to Require Blood Test	BT	2	Ă	-55.5%	+1
	Petition-Restore Arms	PR	1 0	•	-100.0%	-3
	Total	FR.	1,319		22.1%	+239
<u> </u>	Temporary Detention Order	TD	40		+73.9%	+17
Civil	Francisco de Cuata du Oudan	EC	21	\Leftrightarrow	T 1 3.3 /0	T17
Commitments	Mental Commitment	MC	1	▼	-83.3%	-5
	Total	IAIC	62	<u> </u>	24.0%	+12
			_			
	GRAND TOTAL		13,923	▼	-5.8%	-863

Dispositions by Major Case Category**

Category	Summary	Change	% Change	Absolute Change
Felony	176	▼	-31.5%	-81
Garnishment	263	A	+2.3%	+6
General Civil	706	▼	+41.5%	+207

^{*} Compared to same time period as previous year

^{**} Case Type Categories are defined in the 2017 Virginia Judicial Workload Assessment

The data reported reflect the case management system. The case types reported may not necessitate judicial involvement.

January 2024 thru December 2024 Dispositions (Compared to January 2023 thru December 2023)

BotetourtDistrict: 25 FIPS: 023

54	<u> </u>	+31.7%	+13
	_	. 13.370	, 55
401	A	+15.9%	+55
2,589	▼	-2.1%	-56
99	▼	+3.1%	+3
9,635	▼	-9.5%	-1,010
	99 2,589	99 ▼ 2,589 ▼	99 ▼ +3.1% 2,589 ▼ -2.1%

 $[\]ensuremath{^{*}}$ Compared to same time period as previous year

^{**} Case Type Categories are defined in the 2017 Virginia Judicial Workload Assessment

Buena Vista

January 2024 thru December 2024 Dispositions (Compared to January 2023 thru December 2023)

District: 25 FIPS: 530

2024 Overall GRA	ND TOTAL	Distribution of Caseload		Change*		Percentage (%) of Caseload			
	-531							2023	2024
1,483		Criminal	280	19%	-9.4% T	-29	Criminal	15.3%	18.9%
1,100	-26.4%	Traffic	852	57%	-38.0% ▼	-523	Traffic	68.3%	57.5%
2024		Civil	335	23%	9.8% ▲	+30	Civil	15.1%	22.6%
2023	·	Civil Commitments	16	1%	-36.0% ▼	-9	Civil Commitments	1.2%	1.1%
		GRAND TOTAL	1,483	100%	-26.4% ▼	-531	GRAND TOTAL	100%	100%

Dispositions by Division & Code

Division	Case Type Description	Code	Summary	Change	% Change	Absolute Change
Criminal	Misdemeanor	M	183	A	+11.6%	+19
Criminal	Felony	F	53	▼	-48.0%	-49
	Capias	CA	21	▼	-12.5%	-3
	Show Cause	SC	17	A	+41.7%	+5
	Civil Violation	CV	6	▼	-14.3%	-1
	Total		280	▼	-9.4%	-29
Traffic	Infraction	I	589	▼	-47.2%	-527
Hailic	Misdemeanor	M	204	▼	-2.9%	-6
	Capias	CA	46	A	+7.0%	+3
	Show Cause	SC	8	A	+700.0%	+7
	Felony	F	4	A	+33.3%	+1
	Civil Violation	CV	1	\Leftrightarrow		-
	Other	0	0	▼	-100.0%	-1
	Total		852	▼	-38.0%	-523
Civil	Warrant in Debt	WD	135	A	+82.4%	+61
Civii	Garnishment	GA	80	▼	-16.7%	-16
	Unlawful Detainer	UD	57	▼	-33.7%	-29
	Other	OT	22	▼	-8.3%	-2
	Admin License	AL	14	A	+7.7%	+1
	Preliminary Protective Order	PP	9	A	+50.0%	+3
	Protective Order	PO	7	A	+250.0%	+5
	Abstract	AJ	2	A	-	+2
	Impoundment	IM	2	A	-	+2
	Show Cause	SC	2	\leftrightarrow		-
	Bond Forfeiture	BF	1	\leftrightarrow		-
	Capias	CA	1	A	-	+1
	Detinue	DT	1	A	-	+1
	Interrogatory	IN	1	A	-	+1
	Tenants Assertion	TA	11_	\leftrightarrow		_
	Total		335	A	9.8%	+30
Civil	Temporary Detention Order	TD	13	▼	-31.6%	-6
Commitments	Emergency Custody Order	EC	3	▼	-50.0%	-3
	Total		16	▼	-36.0%	-9
	GRAND TOTAL		1,483	▼	-26.4%	-531

Dispositions by Major Case Category**

Category Summary Change % Change Absolute Change Felony 57 ▼ -45.7% -48 Garnishment 81 △ -15.6% -15 General Civil 136 △ +83.8% +62 Infraction/Civil Violation 596 ▼ -47.0% -529 Landlord /Tenant 58 ▼ -33.3% -29 Misdemeanor 387 △ +3.5% +13 Other 152 △ +4.8% +7 Protective Orders 16 △ +100.0% +8					
Garnishment 81 ▲ -15.6% -15 General Civil 136 ▲ +83.8% +62 Infraction/Civil Violation 596 ▼ -47.0% -529 Landlord /Tenant 58 ▼ -33.3% -29 Misdemeanor 387 ▲ +3.5% +13 Other 152 ▲ +4.8% +7	Category	Summary	Change	% Change	Absolute Change
General Civil 136 ▲ +83.8% +62 Infraction/Civil Violation 596 ▼ -47.0% -529 Landlord /Tenant 58 ▼ -33.3% -29 Misdemeanor 387 ▲ +3.5% +13 Other 152 ▲ +4.8% +7	Felony	57	▼	-45.7%	-48
Infraction/Civil Violation 596 ▼ -47.0% -529 Landlord /Tenant 58 ▼ -33.3% -29 Misdemeanor 387 ▲ +3.5% +13 Other 152 ▲ +4.8% +7	Garnishment	81	A	-15.6%	-15
Landlord /Tenant 58 ▼ -33.3% -29 Misdemeanor 387 ▲ +3.5% +13 Other 152 ▲ +4.8% +7	General Civil	136	A	+83.8%	+62
Misdemeanor 387 ▲ +3.5% +13 Other 152 ▲ +4.8% +7	Infraction/Civil Violation	596	▼	-47.0%	-529
Other 152 A +4.8% +7	Landlord /Tenant	58	▼	-33.3%	-29
	Misdemeanor	387	A	+3.5%	+13
Protective Orders 16 ▲ +100.0% +8	Other	152	A	+4.8%	+7
	Protective Orders	16	A	+100.0%	+8

^{*} Compared to same time period as previous year

^{**} Case Type Categories are defined in the 2017 Virginia Judicial Workload Assessment

Buena VistaDistrict: 25 FIPS: 530

January 2024 thru December 2024 Dispositions (Compared to January 2023 thru December 2023)

GRAND TOTAL 1,483 ▼ -26.4% -531

January 2024 thru December 2024 Dispositions (Compared to January 2023 thru December 2023)

Craig
District: 25 FIPS: 045

2024 Overall GRAND TOTAL Distribution of Caseload Change* Percentage (%) of Caseload 2023 16.5% 2024 +14515% +9 15.1% Criminal 164 5.8% ▲ Criminal 1,085 15.4% 68% 67.8% 736 14.3% +92 68.5% Civil Civil 181 17% 33.1% ▲ +45 14.5% 16.7% **Civil Commitments** 0% -20.0% **▼** 2023 **Civil Commitments** 0.5% 0.4% 4 **GRAND TOTAL** 100% 1,085 15.4% ▲ +145 **GRAND TOTAL** 100% 100%

Dispositions by Division & Code

Division	Case Type Description	Code	Summary	Change	% Change	Absolute Change
Criminal	Misdemeanor	M	118	A	+9.3%	+10
Criminal	Felony	F	29	A	+7.4%	+2
	Show Cause	SC	14	A	+180.0%	+9
	Civil Violation	CV	2	\Leftrightarrow		-
	Capias	CA	1	▼	-92.3%	-12
	Total		164	A	5.8%	+9
Traffic	Infraction	I	643	A	+22.0%	+116
Harric	Misdemeanor	M	86	▼	-15.7%	-16
	Capias	CA	4	▼	-60.0%	-6
	Show Cause	SC	3	A	+50.0%	+1
	Restricted Operators License	RL	0		-100.0%	-3
	Total		736	A	14.3%	+92
Civil	Warrant in Debt	WD	98	A	+48.5%	+32
CIVII	Garnishment	GA	26	A	+13.0%	+3
	Unlawful Detainer	UD	21	A	+16.7%	+3
	Admin License	AL	7	▼	-22.2%	-2
	Tenants Assertion	TA	7	A	+600.0%	+6
	Other	ОТ	6	▼	-40.0%	-4
	Interrogatory	IN	5	A	-	+5
	Detinue	DT	3	A	-	+3
	Preliminary Protective Order	PP	3	A	+50.0%	+1
	Protective Order	PO	3	A	+50.0%	+1
	Impoundment	IM	2	▼	-50.0%	-2
	Petition-Restore Arms	PR	0	▼	-100.0%	-1
	Total		181		33.1%	+45
Civil	Emergency Custody Order	EC	2	\leftrightarrow		-
Commitments	Temporary Detention Order	TD	2	▼	-33.3%	-1
	Total		4	▼	-20.0%	-1
	GRAND TOTAL		1,085	A	15.4%	+145

Dispositions by Major Case Category**

Category	Summary	Change	% Change	Absolute Change
Felony	29	A	+7.4%	+2
Garnishment	31	A	+34.8%	+8
General Civil	102	A	+50.0%	+34
Infraction/Civil Violation	645	A	+21.9%	+116
Landlord /Tenant	28	A	+47.4%	+9
Misdemeanor	204	▼	-4.2%	-9
Other	40	▼	-29.8%	-17
Protective Orders	6	A	+50.0%	+2
GRAND TOTAL	1,085	A	15.4%	+145

^{*} Compared to same time period as previous year

^{**} Case Type Categories are defined in the 2017 Virginia Judicial Workload Assessment

Highland District: 25 FIPS: 091

January 2024 thru December 2024 Dispositions (Compared to January 2023 thru December 2023)

2024 Overall GRAND TOTAL Distribution of Caseload Change* Percentage (%) of Caseload 2023 7.2% 2024 7% -2 Criminal 6.9% Criminal 57 -3.4% **▼** 1.1% 84% -5 84.3% 699 -0.7% **▼** 85.9% Civil Civil 72 9% 35.8% ▲ +19 6.5% 8.7% 2024 ■ **Civil Commitments** 0% -75.0% **▼** 2023 -3 **Civil Commitments** 0.5% 0.1% **GRAND TOTAL** 100% 829 1.1% ▲ +9 **GRAND TOTAL** 100% 100%

Dispositions by Division & Code

Division	Case Type Description	Code	Summary	Change	% Change	Absolute Change
Criminal	Misdemeanor	M	49	A	+63.3%	+19
Cililliai	Felony	F	3	▼	-87.0%	-20
	Capias	CA	2	A	+100.0%	+1
	Show Cause	SC	2	▼	-33.3%	-1
	Civil Violation	CV	1	▼	-50.0%	-1
	Total		57	▼	-3.4%	-2
Traffic	Infraction	I	635	▼	-1.1%	-7
Hailic	Misdemeanor	M	61	A	+3.4%	+2
	Capias	CA	3	A	+200.0%	+2
	Felony	F	0	▼	-100.0%	-1
	Restricted Operators License	RL	0		-100.0%	-1
	Total		699	▼	-0.7%	-5
Civil	Warrant in Debt	WD	43	A	+38.7%	+12
CIVII	Garnishment	GA	9	▼	-35.7%	-5
	Unlawful Detainer	UD	8	A	+166.7%	+5
	Other	OT	3	A	+200.0%	+2
	Admin License	AL	2	A	-	+2
	Preliminary Protective Order	PP	2	\leftrightarrow		-
	Protective Order	PO	2	A	+100.0%	+1
	Abstract	AJ	1	A	-	+1
	Counter Claim	CC	1	A	-	+1
	Show Cause	SC	1	A	-	+1
	Detinue	DT	0		-100.0%	-1
	Total		72		35.8%	+19
Civil	Temporary Detention Order	TD	1	▼	-66.7%	-2
Commitments	Emergency Custody Order	EC	0	▼	-100.0%	-1
	Total		1	▼	-75.0%	-3
	GRAND TOTAL		829	A	1.1%	+9

Dispositions by Major Case Category**

Category	Summary	Change	% Change	Absolute Change
Felony	3	▼	-87.5%	-21
Garnishment	9	▼	-35.7%	-5
General Civil	43	▼	+34.4%	+11
Infraction/Civil Violation	636	▼	-1.2%	-8
Landlord /Tenant	8	A	+166.7%	+5
Misdemeanor	110	▼	+22.2%	+20
Other	16	A	+60.0%	+6
Protective Orders	4	A	+33.3%	+1
GRAND TOTAL	829	A	1.1%	+9

^{*} Compared to same time period as previous year

^{**} Case Type Categories are defined in the 2017 Virginia Judicial Workload Assessment

RockbridgeDistrict: 25 FIPS: 163

January 2024 thru December 2024 Dispositions (Compared to January 2023 thru December 2023)

2024 Overall GRAND	D TOTAL	Distribution of Caseload			Chang	e*	Percentage (%) of Caseload		
9,950	-423 -4.1%	Criminal Traffic	1,364	14% 73%	2.5% ▲ -6.6% ▼	+33	Criminal Traffic	2023 12.8%	2024 13.7% 72.7%
2024	\downarrow	Civil Commitments	7,232 1,250 104	13% 1%	5.1% A	+61 -7	Civil Civil Commitments	74.6% 11.5% 1.1%	12.6% 1.0%
		GRAND TOTAL	9,950	100%	-4.1% ▼	-423	GRAND TOTAL	100%	100%

Dispositions by Division & Code

Division	Case Type Description	Code	Summary	Change	% Change	Absolute Change
6:	Misdemeanor	M	800	A	+7.5%	+56
Criminal	Felony	F	370	-	-2.4%	-9
1	Capias	CA	120	~	-14.3%	-20
	Show Cause	SC	43	A	+2.4%	+1
	Civil Violation	CV	31	A	+29.2%	+7
	Motion	MO	0	▼	-100.0%	-2
	Total		1,364	A	2.5%	+33
Traffic	Infraction	I	5,488	A	+5.0%	+260
Hallic	Misdemeanor	M	1,661	▼	-29.5%	-695
	Capias	CA	51	▼	-45.2%	-42
	Felony	F	17	▼	-34.6%	-9
	Show Cause	SC	12	▼	-68.4%	-26
	Civil Violation	CV	3	A	-	+3
	Other	0	0	▼	-100.0%	-1
	Total		7,232	▼	-6.6%	-510
Civil	Warrant in Debt	WD	544	A	+27.4%	+117
CIVII	Garnishment	GA	294	▼	-6.1%	-19
	Unlawful Detainer	UD	105	▼	-25.5%	-36
	Other	OT	88	▼	+31.3%	+21
	Detinue	DT	63	▼	-45.7%	-53
	Preliminary Protective Order	PP	42	A	+40.0%	+12
	Admin License	AL	35	A	+45.8%	+11
	Protective Order	PO	24	A	+26.3%	+5
	Show Cause	SC	15	A	+7.1%	+1
	Abstract	AJ	9	A	+50.0%	+3
	Impoundment	IM	7	A	+75.0%	+3
	Interrogatory	IN	5	▼	-44.4%	-4
	Bond Forfeiture	BF	3	▼	-57.1%	-4
	Counter Claim	CC	3	A	-	+3
	Overweight	OC	3	▼	-25.0%	-1
	Petition-Restore Arms	PR	3	A	-	+3
	Tenants Assertion	TA	3	A	+50.0%	+1
	Zoning Violation	ZO	3	▼	-25.0%	-1
	Motion for Judgment	MJ	1	\Leftrightarrow		-
,	Capias	CA	0		-100.0%	-1
	Total		1,250	A	5.1%	+61
Civil	Temporary Detention Order	TD	63	▼	-10.0%	-7
Commitments	Emergency Custody Order	EC	40	▼	-2.4%	-1
	Medical Emergency Temporary Detention Order	MT	1		_	+1
	Total		104	▼	-6.3%	-7
	GRAND TOTAL		9,950	▼	-4.1%	-423

Dispositions by Major Case Category**

Category	Summary	Change	% Change	Absolute Change
Felony	387	▼	-4.4%	-18
Garnishment	299	▼	-7.1%	-23
General Civil	612	A	+11.9%	+65

 $[\]ensuremath{^{*}}$ Compared to same time period as previous year

^{**} Case Type Categories are defined in the 2017 Virginia Judicial Workload Assessment

The data reported reflect the case management system. The case types reported may not necessitate judicial involvement.

January 2024 thru December 2024 Dispositions (Compared to January 2023 thru December 2023)

RockbridgeDistrict: 25 FIPS: 163

Infraction/Civil Violation	5,525	A	+5.1%	+268
Landlord /Tenant	108	A	-24.5%	-35
Misdemeanor	2,464	▼	-20.6%	-640
Other	489	A	-10.4%	-57
Protective Orders	66	A	+34.7%	+17
GRAND TOTAL	9,950	▼	-4.1%	-423

^{*} Compared to same time period as previous year

Staunton

January 2024 thru December 2024 Dispositions (Compared to January 2023 thru December 2023)

District: 25 FIPS: 790



Dispositions by Division & Code

Division	Case Type Description	Code	Summary	Change	% Change	Absolute Change
Criminal	Misdemeanor	M	682	▼	-8.2%	-61
Criminal	Felony	F	356	▼	-38.1%	-219
	Capias	CA	165	▼	-24.7%	-54
	Show Cause	SC	75	A	+1.4%	+1
	Civil Violation	CV	58	A	+61.1%	+22
	Motion	MO	2	▼	-83.3%	-10
	Restricted Operators License	RL	2		+100.0%	+1
	Total		1,340	▼	-19.3%	-320
Traffic	Infraction	I	3,144	▼	-7.1%	-239
Hairic	Misdemeanor	M	595	▼	-7.9%	-51
	Capias	CA	159	A	+1.3%	+2
	Other	0	30	▼	-46.4%	-26
	Show Cause	SC	27	A	+92.9%	+13
	Felony	F	9	▼	-35.7%	-5
	Restricted Operators License	RL	2	A	+100.0%	+1
	Motion	MO	1	▼	-50.0%	-1
	Civil Violation	CV	0	▼	-100.0%	-3
	Total		3,967	▼	-7.2%	-309
Civil	Warrant in Debt	WD	714	A	+64.9%	+281
CIVII	Garnishment	GA	473	A	+8.2%	+36
	Unlawful Detainer	UD	232	▼	-3.7%	-9
	Other	OT	76	A	+35.7%	+20
	Preliminary Protective Order	PP	57	A	+67.6%	+23
	Protective Order	PO	42	A	+50.0%	+14
	Detinue	DT	41	A	+2.5%	+1
	Show Cause	SC	32	▼	-23.8%	-10
	Interrogatory	IN	30	▼	-46.4%	-26
	Abstract	AJ	29	A	+26.1%	+6
	Admin License	AL	26	\Leftrightarrow		-
	Impoundment	IM	8	A	+14.3%	+1
	Motion for Judgment	MJ	5	▼	-44.4%	-4
	Bond Forfeiture	BF	4	A	+300.0%	+3
	Counter Claim	CC	4	A	+300.0%	+3
	Petition-Restore Arms	PR	3	A	+50.0%	+1
	Tenants Assertion	TA	2	A	_	+2
	Capias	CA	1	▼	-90.0%	-9
	Cross Claim	CR	0	▼	-100.0%	-1
	Total		1,779	A	22.9%	+332
Civil	Mental Commitment	MC	1,087	A	+15.6%	+147
Commitments	Other	OT	346	▼	-3.4%	-12
-ommunients	remporary Detention Order	TD	131	▼	-16.0%	-25
	Emergency Custody Order	EC	62	▼	-16.2%	-12
	Petition	PT	39		+21.9%	+7
	Total		1,665	A	6.7%	+105
	GRAND TOTAL		8,751	▼	-2.1%	-192

^{*} Compared to same time period as previous year

^{**} Case Type Categories are defined in the 2017 Virginia Judicial Workload Assessment

The data reported reflect the case management system. The case types reported may not necessitate judicial involvement.

Staunton District: 25 FIPS: 790

Dispositions by Major Case Category**				
Category	Summary	Change	% Change	Absolute Change
Felony	365	▼	-38.0%	-224
Garnishment	503	▼	+2.0%	+10
General Civil	767	A	+57.8%	+281
Infraction/Civil Violation	3,232	▼	-7.1%	-246
Involuntary Civil Commitments	385	A	-1.3%	-5
Landlord /Tenant	234	A	-2.9%	-7
Misdemeanor	1,281	A	-7.9%	-110
Other	1,885	A	+4.0%	+72
Protective Orders	99	A	+59.7%	+37
GRAND TOTAL	8,751	▼	-2.1%	-192

^{*} Compared to same time period as previous year

WaynesboroDistrict: 25 FIPS: 820

January 2024 thru December 2024 Dispositions (Compared to January 2023 thru December 2023)

2024 Overall GRAND TOTAL Distribution of Caseload Change* Percentage (%) of Caseload 2023 17.8% 2024 +503 17% +32 Criminal 16.8% Criminal 1,033 3.2% ▲ 6,132 8.9% 24% +265 24.5% 1,502 21.4% 22.0% Civil Civil 3,442 56% 6.0% ▲ +196 57.7% 56.1% **Civil Commitments** 3% 2023 155 6.9% ▲ +10 **Civil Commitments** 2.6% 2.5% **GRAND TOTAL** 6,132 100% +503 8.9% 🛦 **GRAND TOTAL** 100% 100%

Dispositions by Division & Code

Division	Case Type Description	Code	Summary	Change	% Change	Absolute Change
Criminal	Misdemeanor	M	535	A	+12.4%	+59
Crimina	Felony	F	314	A	+4.3%	+13
	Capias	CA	123	▼	-28.9%	-50
	Show Cause	SC	51	A	+21.4%	+9
	Civil Violation	CV	10	A	+11.1%	+1
	Total		1,033	A	3.2%	+32
Traffic	Infraction	I	946	A	+27.0%	+201
Haine	Misdemeanor	M	406	A	+17.3%	+60
	Capias	CA	97	A	+54.0%	+34
	Show Cause	SC	29	▼	-40.8%	-20
	Civil Violation	CV	11	A	+22.2%	+2
	Felony	F	10	▼	-28.6%	-4
	Restricted Operators License	RL	3	▼	-72.7%	-8
	Total		1,502	A	21.4%	+265
Civil	Warrant in Debt	WD	1,971	A	+5.8%	+108
Civii	Garnishment	GA	644	A	+29.3%	+146
	Unlawful Detainer	UD	332	▼	-17.4%	-70
	Detinue	DT	167	▼	-8.7%	-16
	Other	OT	96	A	+5.5%	+5
	Preliminary Protective Order	PP	63	\Leftrightarrow		-
	Interrogatory	IN	36	A	+9.1%	+3
	Show Cause	SC	35	A	+20.7%	+6
	Admin License	AL	32	A	+23.1%	+6
	Protective Order	PO	22	A	+22.2%	+4
	Abstract	AJ	21	A	+61.5%	+8
	Motion for Judgment	MJ	9	A	+12.5%	+1
	Capias	CA	4	A	+33.3%	+1
	Detinue Seizure	DZ	4	A	_	+4
	Impoundment	IM	3	▼	-70.0%	-7
	Counter Claim	CC	2	\leftrightarrow		-
	Tenants Assertion	TA	1	▼	-50.0%	-1
	Bond Forfeiture	BF	0	▼	-100.0%	-1
	Petition-Restore Arms	PR	0	▼	-100.0%	-1
	Total		3,442	A	6.0%	+196
Civil	Temporary Detention Order	TD	109	A	+0.9%	+1
	Financia and a Country du Country	EC	46	A	+24.3%	+9
ommitmen	Total		155	A	6.9%	+10
			6.433	*	0.00/	F02

Dispositions by Major Case Category**

GRAND TOTAL

Category	Summary	Change	% Change	Absolute Change
Felony	324	▼	+2.9%	+9
Garnishment	680	A	+28.1%	+149
General Civil	2,154	A	+4.7%	+96
Infraction/Civil Violation	967	A	+26.7%	+204
Landlord /Tenant	333	▼	-17.6%	-71
Misdemeanor	944	▼	+13.3%	+111

6,132

8.9%

+503

^{*} Compared to same time period as previous year

^{**} Case Type Categories are defined in the 2017 Virginia Judicial Workload Assessment

The data reported reflect the case management system. The case types reported may not necessitate judicial involvement.

WaynesboroDistrict: 25 FIPS: 820

GRAND TOTAL	6,132	A	8.9%	+503
Protective Orders	85	A	+4.9%	+4
Other	645	A	+0.2%	+1

January 2024 thru December 2024 Dispositions (Compared to January 2023 thru December 2023)

Clarke
District: 26 FIPS: 043

2024 Overall GRAND TOTAL Distribution of Caseload Percentage (%) of Caseload Change* 2024 +562 7% 7.2% -83 **Criminal** 320 -20.6% **T** Criminal 10.4% 4,428 14.5% 83% 3,670 18.0% ▲ +559 80.5% 82.9% Civil Civil 425 10% 24.6% ▲ +84 8.8% 9.6% 2024 I **Civil Commitments** 0% 18.2% ▲ +2 **Civil Commitments** 0.3% 0.3% 2023 13 **GRAND TOTAL** 4,428 100% 14.5% ▲ +562 **GRAND TOTAL** 100% 100%

Dispositions by Division & Code

Division	Case Type Description	Code	Summary	Change	% Change	Absolute Change
Criminal	Misdemeanor	M	203	▼	-26.4%	-73
Criminal	Felony	F	39	▼	-22.0%	-11
	Show Cause	SC	30	▼	-3.2%	-1
	Capias	CA	18	▼	-5.3%	-1
	Civil Violation	CV	18	\leftrightarrow		-
	Motion	MO	6	A	+50.0%	+2
	Restricted Operators License	RL	6		+20.0%	+1
	Total	_	320	▼	-20.6%	-83
Traffic	Infraction	I	3,131	A	+21.5%	+554
Hailic	Misdemeanor	M	522	A	+0.6%	+3
	Show Cause	SC	8	A	+100.0%	+4
	Capias	CA	4	▼	-33.3%	-2
	Felony	F	4	▼	-20.0%	-1
	Motion	MO	1		_	+1
	Total		3,670	A	18.0%	+559
Civil	Warrant in Debt	WD	215	A	+40.5%	+62
Civii	Garnishment	GA	77	▼	-8.3%	-7
	Admin License	AL	70	A	+75.0%	+30
	Unlawful Detainer	UD	27	▼	-18.2%	-6
	Other	OT	10	▼	-23.1%	-3
	Impoundment	IM	7	A	+40.0%	+2
	Preliminary Protective Order	PP	5	A	+150.0%	+3
	Protective Order	PO	5	A	+66.7%	+2
	Bond Forfeiture	BF	3	\leftrightarrow		-
	Detinue	DT	2	\Leftrightarrow		-
	Restricted Operators License	RL	2	A	-	+2
	Abstract	AJ	1	A	-	+1
	Motion for Judgment	MJ	1	<u> </u>	-	+1
	Interrogatory	IN	0	<u> </u>	-100.0%	-2
	Show Cause	SC	0		-100.0%	-1
	Total		425		24.6%	+84
Civil	Temporary Detention Order	TD	9	▼	-10.0%	-1
	Emergency Custody Order	EC	4		+300.0%	+3
	Total		13	A	18.2%	+2
	GRAND TOTAL		4,428	A	14.5%	+562

Category	Summary	Change	% Change	Absolute Change
Felony	43	▼	-21.8%	-12
Garnishment	77	▼	-10.5%	-9
General Civil	221	A	+38.1%	+61
Infraction/Civil Violation	3,149	A	+21.3%	+554
Landlord /Tenant	27	▼	-18.2%	-6
Misdemeanor	733	A	-8.4%	-67
Other	168	A	+27.3%	+36
Protective Orders	10	A	+100.0%	+5

^{*} Compared to same time period as previous year

^{**} Case Type Categories are defined in the 2017 Virginia Judicial Workload Assessment

The data reported reflect the case management system. The case types reported may not necessitate judicial involvement.

Clarke

District: 26 FIPS: 043

GRAND TOTAL

January 2024 thru December 2024 Dispositions (Compared to January 2023 thru December 2023)

4,428

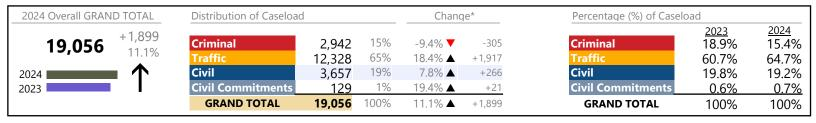
14.5%

+562

Frederick

January 2024 thru December 2024 Dispositions (Compared to January 2023 thru December 2023)

District: 26 FIPS: 069



Dispositions by Division & Code

Dispositions by D	TVISION & COUC					
Division	Case Type Description	Code	Summary	Change	% Change	Absolute Change
Criminal	Misdemeanor	M	1,621	A	+7.1%	+107
Criminal	Felony	F	594	▼	-39.1%	-382
	Capias	CA	329	▼	-4.1%	-14
	Show Cause	SC	315	A	+1.0%	+3
	Civil Violation	CV	83	▼	-18.6%	-19
	Total		2,942	▼	-9.4%	-305
Traffic	Infraction	I	9,646	A	+20.9%	+1,666
Hailic	Misdemeanor	M	2,445	A	+11.5%	+253
	Capias	CA	123	▼	-8.2%	-11
	Show Cause	SC	65	A	+12.1%	+7
	Felony	F	44	A	+4.8%	+2
	Civil Violation	CV	4	A	+33.3%	+1
	Other	0	1	▼	-50.0%	-1
	Total		12,328	A	18.4%	+1,917
Civil	Warrant in Debt	WD	1,712	A	+25.3%	+346
Civii	Garnishment	GA	1,024	A	+6.0%	+58
	Unlawful Detainer	UD	238	▼	-11.9%	-32
	Admin License	AL	170	▼	-20.6%	-44
	Other	OT	96	A	+37.1%	+26
	Motor Carrier	MC	69	▼	-29.6%	-29
	Overweight	OC	68	▼	-41.4%	-48
	Protective Order	PO	61	A	+17.3%	+9
	Preliminary Protective Order	PP	60	A	+25.0%	+12
	Show Cause	SC	48	A	+17.1%	+7
	Abstract	AJ	26	▼	-38.1%	-16
	Bond Forfeiture	BF	25	A	+4.2%	+1
	Interrogatory	IN	23	A	+91.7%	+11
	Impoundment	IM	21	▼	-58.0%	-29
	Detinue	DT	8	▼	-20.0%	-2
	Petition-Restore Arms	PR	6	A	+500.0%	+5
	Capias	CA	1	\Leftrightarrow		-
	Tenants Assertion	TA	1	▼	-50.0%	-1
	Counter Claim	CC	0	▼	-100.0%	-1
	Motion for Judgment	MJ	0	▼	-100.0%	-3
	Restricted Operators License	RL	0	▼	-100.0%	-4
	Total		3,657	A	7.8%	+266
Civil	Temporary Detention Order	TD	85	A	+16.4%	+12
Commitments	Emergency Custody Order	EC	43	A	+22.9%	+8
	Medical Emergency Custody Order	ME	1		_	+1
	Total		129	A	19.4%	+21
	GRAND TOTAL		19,056	A	11.1%	+1,899

Category	Summary	Change	% Change	Absolute Change
Felony	638	▼	-37.3%	-380
Garnishment	1,047	A	+7.1%	+69
General Civil	1,734	A	+24.2%	+338

 $[\]ensuremath{^{*}}$ Compared to same time period as previous year

^{**} Case Type Categories are defined in the 2017 Virginia Judicial Workload Assessment

The data reported reflect the case management system. The case types reported may not necessitate judicial involvement.

January 2024 thru December 2024 Dispositions (Compared to January 2023 thru December 2023)

F	rederick
District: 26	FIPS: 069

1,340 121	A	-3.0% +21.0%	-42 +21
1,340	A	-3.0%	-42
4 2 4 2			
4,066	▼	+9.6%	+356
239	▼	-12.1%	-33
9,871	▼	+18.9%	+1,570
	239 4,066	239 ▼ 4,066 ▼	239 ▼ -12.1% 4,066 ▼ +9.6%

3/5/2025 1:00:34PM

January 2024 thru December 2024 Dispositions (Compared to January 2023 thru December 2023)

Page District: 26 FIPS: 139

2024 Overall GRAND TOTAL Distribution of Caseload Change* Percentage (%) of Caseload 2023 21.6% 2024 +389 14% -447 13.6% Criminal 903 -33.1% **▼** Criminal 6,652 6.2% 67% +801 66.5% 4,425 22.1% 57.9% Civil Civil 1,246 19% 1.0% ▲ +12 19.7% 18.7% 2024 ■ **Civil Commitments** 1% 2023 41.8% +23 **Civil Commitments** 0.9% 1.2% 78 **GRAND TOTAL** 100% 6,652 6.2% ▲ +389 **GRAND TOTAL** 100% 100%

Dispositions by Division & Code

Division	Case Type Description	Code	Summary	Change	% Change	Absolute Change
Criminal	Misdemeanor	M	418	▼	-42.8%	-313
Criminal	Felony	F	335	▼	-24.4%	-108
	Show Cause	SC	75	A	+1.4%	+1
	Capias	CA	46	▼	-36.1%	-26
	Civil Violation	CV	28	A	+3.7%	+1
	Motion	MO	1	\Leftrightarrow		-
	Restricted Operators License	RL	0		-100.0%	-2
	Total		903		-33.1%	-447
Traffic	Infraction	I	3,587	A	+31.2%	+853
Trairie	Misdemeanor	M	794	▼	-3.9%	-32
	Show Cause	SC	24	▼	-14.3%	-4
	Capias	CA	13	▼	-38.1%	-8
	Felony	F	7	▼	-46.2%	-6
	Restricted Operators License	RL	0	▼	-100.0%	-2
	Total		4,425	A	22.1%	+801
Civil	Warrant in Debt	WD	546	A	+14.5%	+69
CIVII	Garnishment	GA	376	A	+3.6%	+13
	Unlawful Detainer	UD	91	▼	-22.2%	-26
	Other	OT	55	A	-8.3%	-5
	Preliminary Protective Order	PP	35	A	+66.7%	+14
	Detinue	DT	29	A	+31.8%	+7
	Admin License	AL	24	A	+4.3%	+1
	Interrogatory	IN	24	▼	-64.2%	-43
	Protective Order	PO	24	A	+26.3%	+5
	Abstract	AJ	14	A	+27.3%	+3
	Show Cause	SC	11	▼	-74.4%	-32
	Impoundment	IM	9	A	+350.0%	+7
	Overweight	OC	4	A	-	+4
	Counter Claim	CC	3	A	+50.0%	+1
	Motion for Judgment	MJ	1	\leftrightarrow		-
	Capias	CA	0	▼	-100.0%	-1
	Petition-Restore Arms	PR	0	▼	-100.0%	-2
	Restricted Operators License	RL	0	▼	-100.0%	-1
	Tenants Assertion	TA	0	▼	-100.0%	-1
	Third Party Claim	TH	0		-100.0%	-1
	Total		1,246	A	1.0%	+12
Civil	Temporary Detention Order	TD	49	A	+69.0%	+20
Commitments	Emergency Custody Order	EC	29	A	+20.8%	+5
	Medical Emergency Temporary Detention Order	MT	0	▼	-100.0%	-1
	Mental Commitment	MC	0		-100.0%	-1
	Total		78	A	41.8%	+23
	GRAND TOTAL		6,652	A	6.2%	+389

Dispositions by Major Case Category**

Category	Summary	Change	% Change	Absolute Change
Felony	342	▼	-25.0%	-114
Garnishment	400	▼	-7.0%	-30

 $[\]ensuremath{^{*}}$ Compared to same time period as previous year

^{**} Case Type Categories are defined in the 2017 Virginia Judicial Workload Assessment

CDCC	CCNIC CACELOAD	CTATICTICS OF THE	E CENIEDAL DISTRICT COLIDTO	_
LP33 -	GCIVIS CASELUAD	21 A H2 HC OF LEI	E GENERAL DISTRICT COURTS	•

January 2024 thru December 2024 Dispositions (Compared to January 2023 thru December 2023)

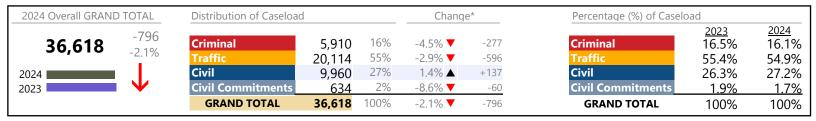
District: 26 FIPS: 139

Page

General Civil	580	A	+15.3%	+77
Infraction/Civil Violation	3,619	A	+31.1%	+858
Landlord /Tenant	91	▼	-22.9%	-27
Misdemeanor	1,212	▼	-22.4%	-350
Other	349	▼	-11.2%	-44
Protective Orders	59	A	+47.5%	+19
GRAND TOTAL	6,652	A	6.2%	+389

RockinghamDistrict: 26 FIPS: 165

January 2024 thru December 2024 Dispositions (Compared to January 2023 thru December 2023)



Dispositions by Division & Code

Division	Case Type Description	Code	Summary	Change	% Change	Absolute Change
Criminal	Misdemeanor	M	3,271	A	+0.6%	+19
Criminal	Felony	F	1,659	▼	-11.0%	-204
	Capias	CA	459	▼	-17.6%	-98
	Show Cause	SC	375	▼	-1.1%	-4
	Civil Violation	CV	146	A	+8.1%	+11
	Restricted Operators License	RL	0	▼	-100.0%	-1
	Total		5,910	▼	-4.5%	-277
Traffic	Infraction	I	14,947	V	-5.6%	-885
	Misdemeanor	M	4,646	▼	-0.5%	-22
	Civil Violation	CV	314	A	+685.0%	+274
	Felony	F	70	A	+25.0%	+14
	Capias	CA	67	A	+45.7%	+21
	Show Cause	SC	62	A	+8.8%	+5
	Restricted Operators License	RL	8	▼	-20.0%	-2
	Other	0	0	<u> </u>	-100.0%	-1
	Total		20,114	▼	-2.9%	-596
Civil	Warrant in Debt	WD	5,788	<u> </u>	+13.8%	+703
	Garnishment	GA	1,349	▼	-9.6%	-144
	Unlawful Detainer	UD	935	▼	-29.7%	-395
	Admin License	AL	320	A	+22.6%	+59
	Other	OT	255	A	+12.8%	+29
	Impoundment	IM	241	A	+41.8%	+71
	Detinue	DT	218	A	+7.9%	+16
	Preliminary Protective Order	PP	176	▼	-9.7%	-19
	Interrogatory	IN	158	▼	-15.1%	-28
	Bond Forfeiture	BF	156	▼	-1.3%	-2
	Protective Order	PO	145	▼	-19.9%	-36
	Show Cause	SC	111	▼	-41.9%	-80
	Abstract	AJ	60	▼	-37.5%	-36
	Motion for Judgment	MJ	26	A	+36.8%	+7
	Capias	CA	6	V	-40.0%	-4
	Overweight	oc	6	A	+500.0%	+5
	Petition-Restore Arms	PR	4	A	+33.3%	+1
	Tenants Assertion	TA	4	▼	-42.9%	-3
	Counter Claim	CC	1	▼	-87.5%	-7
	Cross Claim	CR	1	<u> </u>	-	+1
	Restricted Operators License	RL	0.000	<u> </u>	-100.0% 1.4%	-1 + 137
	Total		9,960			
Civil	Temporary Detention Order	TD	256	<u> </u>	-6.9%	-19
Commitments	Mental Commitment	MC	166		-9.8%	-18 -16
	Emergency Custody Order	EC	131		-10.9%	
	Petition	PT	52	▼	-24.6%	-17
	Other	OT	23	A	+27.8%	+5
	Medical Emergency Temporary Detention Order	MT	5	A	+400.0%	+4
	Medical Emergency Custody Order Total	ME	634	<u> </u>	-8.6%	+1 - 60
	GRAND TOTAL		36,618	▼	-2.1%	-796

^{*} Compared to same time period as previous year

^{**} Case Type Categories are defined in the 2017 Virginia Judicial Workload Assessment

RockinghamDistrict: 26 FIPS: 165


Dispositions by Major Case Category**				
Category	Summary	Change	% Change	Absolute Change
Felony	1,729	A	-9.9%	-190
Garnishment	1,507	▼	-10.2%	-172
General Civil	6,082	A	+13.7%	+731
Infraction/Civil Violation	15,413	A	-3.7%	-596
Involuntary Civil Commitments	75	A	-13.8%	-12
Landlord /Tenant	939	▼	-29.8%	-398
Misdemeanor	7,925	▼	-0.1%	-7
Other	2,627	A	-3.6%	-97
Protective Orders	321	▼	-14.6%	-55
GRAND TOTAL	36,618	▼	-2.1%	-796

^{*} Compared to same time period as previous year

Shenandoah

January 2024 thru December 2024 Dispositions (Compared to January 2023 thru December 2023)

District: 26 FIPS: 171



Dispositions by Division & Code

Division	Case Type Description	Code	Summary	Change	% Change	Absolute Change
Cuiroinal	Misdemeanor	M	705	▼	-12.9%	-104
Criminal	Felony	F	352	V	-20.4%	-90
	Show Cause	SC	158	A	+53.4%	+55
	Capias	CA	111	▼	-27.9%	-43
	Civil Violation	CV	60	A	+7.1%	+4
	Motion	MO	13	A	+8.3%	+1
	Total		1,399	▼	-11.2%	-177
Traffic	Infraction	I	7,903	A	+24.5%	+1,554
Hailic	Misdemeanor	M	1,914	▼	-8.2%	-170
	Capias	CA	59	▼	-3.3%	-2
	Show Cause	SC	35	▼	-18.6%	-8
	Felony	F	31	A	+29.2%	+7
	Civil Violation	CV	3	A	+200.0%	+2
	Motion	MO	1	A	-	+1
	Other	0	1		-	+1
	Total		9,947	A	16.2%	+1,385
Civil	Warrant in Debt	WD	942	A	+16.6%	+134
CIVII	Garnishment	GA	563	▼	-2.4%	-14
	Unlawful Detainer	UD	175	▼	-5.9%	-11
	Admin License	AL	64	▼	-7.2%	-5
	Other	OT	64		-15.8%	-12
	Show Cause	SC	35	A	+20.7%	+6
	Preliminary Protective Order	PP	26	▼	-35.0%	-14
	Bond Forfeiture	BF	23	▼	-8.0%	-2
	Abstract	AJ	20	▼	-60.0%	-30
	Interrogatory	IN	17	▼	-29.2%	-7
	Protective Order	PO	17	▼	-19.0%	-4
	Impoundment	IM	13	A	+44.4%	+4
	Detinue	DT	12	A	+20.0%	+2
	Overweight	OC	6	A	+100.0%	+3
	Motion for Judgment	MJ	2	\Leftrightarrow		-
	Tenants Assertion	TA	2	A	+100.0%	+1
	Capias	CA	1	▼	-75.0%	-3
	Counter Claim	CC	0	▼	-100.0%	-3
	Restricted Operators License	RL	0		-100.0%	-1
	Total		1,982		2.3%	+44
Civil	Temporary Detention Order	TD	38	▼	-17.4%	-8
Commitments	Emergency Custody Order	EC	31	A	+24.0%	+6
	Total		69	▼	-2.8%	-2
	GRAND TOTAL		13,397	A	10.3%	+1,250

Category	Summary	Change	% Change	Absolute Change
Felony	383	A	-17.8%	-83
Garnishment	580	▼	-3.5%	-21
General Civil	966	A	+17.2%	+142
Infraction/Civil Violation	7,973	A	+24.4%	+1,564

 $[\]ensuremath{^{*}}$ Compared to same time period as previous year

^{**} Case Type Categories are defined in the 2017 Virginia Judicial Workload Assessment

The data reported reflect the case management system. The case types reported may not necessitate judicial involvement.

CDSS - CCMS	CASELOAD	STATISTICS O	E THE CENIEDAL	DISTRICT COURTS
CP33 - GCIVI3	CASELUAD	21411211C2 O	F I ME GENEKAL	DISTRICT COURTS

January 2024 thru December 2024 Dispositions (Compared to January 2023 thru December 2023)

Shen	andoah
District: 26	FIDC: 171

			District	20 111 3: 17 1
Landlord /Tenant	177	A	-5.3%	-10
Misdemeanor	2,619	▼	-9.5%	-275
Other	656	_	-7.0%	-49
Protective Orders	43	▼	-29.5%	-18
GRAND TOTAL	13,397	A	10.3%	+1,250


* Compared to same time period as previous year ** Case Type Categories are defined in the 2017 Virginia Judicial Workload Assessment The data reported reflect the case management system. The case types reported may not necessitate judicial involvement.

3/5/2025 1:00:34PM Source: SCV-SQL-Information

Warren

January 2024 thru December 2024 Dispositions (Compared to January 2023 thru December 2023)

District: 26 FIPS: 187



Dispositions by Division & Code

Division	Case Type Description	Code	Summary	Change	% Change	Absolute Change
Criminal	Misdemeanor	M	1,296	A	+7.9%	+95
Criminal	Felony	F	583	A	+0.9%	+5
	Show Cause	SC	173	▼	-20.6%	-45
	Capias	CA	170	▼	-19.4%	-41
	Civil Violation	CV	69	\leftrightarrow		-
	Restricted Operators License	RL	0	▼	-100.0%	-1
	Total		2,291	A	0.6%	+13
Traffic	Infraction	I	4,075	▼	-4.9%	-209
Harrie	Misdemeanor	M	1,319	A	+10.3%	+123
	Civil Violation	CV	86	A	+4,200.0%	+84
	Capias	CA	41	▼	-25.5%	-14
	Show Cause	SC	41	▼	-19.6%	-10
	Felony	F	23	▼	-8.0%	-2
	Other	0	1		-	+1
	Total		5,586	▼	-0.5%	-27
Civil	Warrant in Debt	WD	1,132	A	+34.1%	+288
CIVII	Garnishment	GA	724	A	+16.0%	+100
	Unlawful Detainer	UD	196	▼	-16.9%	-40
	Impoundment	IM	136	A	+15.3%	+18
	Admin License	AL	105	A	+20.7%	+18
	Other	OT	64	A	+8.5%	+5
	Detinue	DT	54	A	+5.9%	+3
	Show Cause	SC	43	A	+104.8%	+22
	Preliminary Protective Order	PP	37	A	+12.1%	+4
	Interrogatory	IN	32	A	+146.2%	+19
	Protective Order	PO	27	▼	-10.0%	-3
	Abstract	AJ	19	▼	-63.5%	-33
	Bond Forfeiture	BF	9	A	+80.0%	+4
	Overweight	OC	5	A	+150.0%	+3
	Tenants Assertion	TA	5	A	+400.0%	+4
	Counter Claim	CC	2	▼	-60.0%	-3
	Motion for Judgment	MJ	1	▼	-50.0%	-1
	Petition-Restore Arms	PR	1	▼	-50.0%	-1
	Capias	CA	0	▼	-100.0%	-2
	Restricted Operators License	RL	0	▼	-100.0%	-1
	Third Party Claim	TH	0	▼	-100.0%	-2
	Total		2,592		18.4%	+402
Civil	Temporary Detention Order	TD	80	▼	-17.5%	-17
Commitments	Emergency Custody Order	EC	47		+27.0%	+10
	Total		127	▼	-5.2%	-7
	GRAND TOTAL		10,596		3.7%	+381

Category	Summary	Change	% Change	Absolute Change
Felony	606	▼	+0.5%	+3
Garnishment	756	A	+18.7%	+119
General Civil	1,201	▼	+32.0%	+291

^{*} Compared to same time period as previous year

^{**} Case Type Categories are defined in the 2017 Virginia Judicial Workload Assessment

The data reported reflect the case management system. The case types reported may not necessitate judicial involvement.

	Warren
District: 26	FIPS: 187

Infraction/Civil Violation	4,236	A	-2.8%	-121
Landlord /Tenant	201	A	-15.2%	-36
Misdemeanor	2,615	▼	+9.0%	+216
Other	917	▼	-9.1%	-92
Protective Orders	64	A	+1.6%	+1
GRAND TOTAL	10,596	A	3.7%	+381

Winchester
District: 26 FIPS: 840

January 2024 thru December 2024 Dispositions (Compared to January 2023 thru December 2023)

2024 Overall GRAN	ND TOTAL	Distribution of Caseload	Distribution of Caseload Change*		ge*	Percentage (%) of Caseload			
11,821	+1,030 9.5%	Criminal Traffic	2,752 4.777	23%	11.9% ▲ 9.7% ▲	+292	Criminal Traffic	2023 22.8% 40.3%	2024 23.3%
2024	^ 1	Civil Commitments	3,844 448	33% 4%	5.4% ▲ 35.3% ▲	+198 +117	Civil Civil Commitments	40.5% 33.8% 3.1%	40.4% 32.5% 3.8%
2023	•	GRAND TOTAL	11,821	100%	9.5% ▲	+1,030	GRAND TOTAL	100%	100%

Dispositions by Division & Code

Division	Case Type Description	Code	Summary	Change	% Change	Absolute Change
Criminal	Misdemeanor	M	1,615	A	+11.1%	+162
Criminai	Felony	F	550	A	+20.1%	+92
	Capias	CA	302	A	+0.7%	+2
	Show Cause	SC	248	A	+23.4%	+47
	Civil Violation	CV	37	▼	-22.9%	-11
	Total		2,752	A	11.9%	+292
Traffic	Infraction	I	3,408	A	+9.8%	+303
Hailic	Misdemeanor	M	1,063	A	+12.0%	+114
	Other	0	216	A	+10.2%	+20
	Capias	CA	39	▼	-29.1%	-16
	Show Cause	SC	29	▼	-21.6%	-8
	Felony	F	22	A	+100.0%	+11
	Civil Violation	CV	0	▼	-100.0%	-1
	Total		4,777	A	9.7%	+423
Civil	Warrant in Debt	WD	1,613	A	+18.3%	+249
CIVII	Garnishment	GA	1,318	A	+1.9%	+25
	Unlawful Detainer	UD	301	▼	-20.2%	-76
	Admin License	AL	169	A	+43.2%	+51
	Abstract	AJ	110	A	+50.7%	+37
	Other	OT	72	▼	-14.3%	-12
	Detinue	DT	64	▼	-43.9%	-50
	Protective Order	PO	55	\Leftrightarrow		-
	Preliminary Protective Order	PP	41		+32.3%	+10
	Impoundment	IM	24	A	+50.0%	+8
	Bond Forfeiture	BF	21	▼	-27.6%	-8
	Interrogatory	IN	20		+25.0%	+4
	Show Cause	SC	19	▼	-54.8%	-23
	Zoning Violation	ZO	12	▼	-40.0%	-8
	Motion for Judgment	MJ	2	A	-	+2
	Counter Claim	CC	1	A	-	+1
	Petition-Restore Arms	PR	1	V	-66.7%	-2
	Tenants Assertion	TA	1	<u> </u>	-83.3%	-5
	Capias	CA	0	▼	-100.0%	-4
	Third Party Claim	TH	0	<u> </u>	-100.0%	
	Total	_	3,844		5.4%	+198
Civil	Mental Commitment	MC	252	A	+24.1%	+49
Commitments	Temporary Detention Order	TD	96	A	+57.4%	+35
	Emergency Custody Order	EC	72	A	+46.9%	+23
	Other	ОТ	25	A	+66.7%	+10
	Medical Emergency Temporary Detention Order	MT	3	\leftrightarrow	0= 001	-
	Total		448		35.3%	+117
	GRAND TOTAL		11,821	A	9.5%	+1,030

Category	Summary	Change	% Change	Absolute Change
			90	
Felony	572	A	+22.0%	+103
Garnishment	1,338	A	+2.2%	+29

^{*} Compared to same time period as previous year

^{**} Case Type Categories are defined in the 2017 Virginia Judicial Workload Assessment

The data reported reflect the case management system. The case types reported may not necessitate judicial involvement.

Win	chester
District: 26	FIPS: 840

Consum Civil	1.000		. 12 20/	. 100
General Civil	1,686	A	+13.2%	+196
Infraction/Civil Violation	3,661	•	+9.3%	+311
Involuntary Civil Commitments	25	A	+66.7%	+10
Landlord /Tenant	302	▼	-21.1%	-81
Misdemeanor	2,690	▼	+11.1%	+268
Other	1,451	A	+14.5%	+184
Protective Orders	96	A	+11.6%	+10
GRAND TOTAL	11,821	A	9.5%	+1,030

January 2024 thru December 2024 Dispositions (Compared to January 2023 thru December 2023)

Bland

District: 27 FIPS: 021

2024 Overall GRAN	ID TOTAL	Distribution of Caseload			Chanc	ge*	Percentage (%) of Caselo	oad	
7,089	-1,786 -20.1%	Criminal Traffic	450 6.304	6% 89%	7.9% ▲ -23.3% ▼	+33	Criminal Traffic	2023 4.7% 92.6%	2024 6.3% 88.9%
2024		Civil Commitments	325	5% 0%	41.9% ▲ -28.6% ▼	+96	Civil Commitments	2.6% 0.2%	4.6% 0.1%
2023		GRAND TOTAL	7,089	100%	-20.1% ▼	-1,786	GRAND TOTAL	100%	100%

Dispositions by Division & Code

Division	Case Type Description	Code	Summary	Change	% Change	Absolute Change
Criminal	Misdemeanor	M	248	A	+31.2%	+59
Criminal	Felony	F	150	▼	-20.2%	-38
	Show Cause	SC	32	A	+28.0%	+7
	Capias	CA	12	A	+9.1%	+1
	Civil Violation	CV	8	A	+100.0%	+4
	Total		450	A	7.9%	+33
Traffic	Infraction	I	5,164	▼	-22.4%	-1,494
Traine	Misdemeanor	M	1,125	▼	-26.8%	-412
	Civil Violation	CV	11	▼	-8.3%	-1
	Felony	F	2	A	+100.0%	+1
	Capias	CA	1	\leftrightarrow		-
	Show Cause	SC	1_		-83.3%	-5
	Total		6,304	▼	-23.3%	-1,911
Civil	Warrant in Debt	WD	158	A	+125.7%	+88
CIVII	Garnishment	GA	42	A	+23.5%	+8
	Overweight	OC	29	A	+70.6%	+12
	Motor Carrier	MC	28	A	+12.0%	+3
	Bond Forfeiture	BF	16	▼	-15.8%	-3
	Admin License	AL	14	▼	-61.1%	-22
	Other	ОТ	13	A	+18.2%	+2
	Unlawful Detainer	UD	11	A	+120.0%	+6
	Preliminary Protective Order	PP	7	A	+75.0%	+3
	Detinue	DT	3	A	+50.0%	+1
	Protective Order	PO	2	A	-	+2
	Abstract	AJ	1	▼	-66.7%	-2
	Show Cause	SC	1_	A	-	+1
	Counter Claim	CC	0	▼	-100.0%	-1
	Impoundment	IM	0	▼	-100.0%	-1
	Tenants Assertion	TA	0	▼	-100.0%	-1
	Total		325	A	41.9%	+96
Civil	Temporary Detention Order	TD	7	A	+16.7%	+1
Commitments	Emergency Custody Order	EC	3	▼	-50.0%	-3
Commitments	Other	ОТ	0		-100.0%	-2
	Total		10	▼	-28.6%	-4

Category	Summary	Change	% Change	Absolute Change
Felony	152	A	-19.6%	-37
Garnishment	42	A	+23.5%	+8
General Civil	161	A	+123.6%	+89
Infraction/Civil Violation	5,240	A	-22.0%	-1,476
Involuntary Civil Commitments	0	▼	-100.0%	-2
Landlord /Tenant	11	A	+83.3%	+5
Misdemeanor	1,373	A	-20.5%	-353
Other	101	A	-19.8%	-25

 $[\]ensuremath{^{\star}}$ Compared to same time period as previous year

^{**} Case Type Categories are defined in the 2017 Virginia Judicial Workload Assessment

The data reported reflect the case management system. The case types reported may not necessitate judicial involvement.

January 2024 thru December 2024 Dispositions (Compared to January 2023 thru December 2023)

Bland District: 27 FIPS: 021

Protective Orders 9 +125.0% 7,089 **GRAND TOTAL** -20.1%

January 2024 thru December 2024 Dispositions (Compared to January 2023 thru December 2023)

Carroll District: 27 FIPS: 035

100%

2024 Overall GRAND TOTAL Distribution of Caseload Percentage (%) of Caseload Change* 2023 4.7% 2024 -407 4% -16.4% **T** -162 4.0% **Criminal** 826 Criminal 20,480 -1.9% 89% -493 18,275 -2.6% **▼** 89.9% 89.2% Civil Civil 1,302 6% 23.8% +250 5.0% 6.4% **Civil Commitments** 0% -2.5% **T Civil Commitments** 0.4% 0.4% 2023 77 **GRAND TOTAL** 20,480 100% -1.9% **▼** -407 **GRAND TOTAL** 100%

Dispositions by Division & Code

Division	Case Type Description	Code	Summary	Change	% Change	Absolute Change
Criminal	Misdemeanor	M	464	▼	-22.5%	-135
Criminal	Felony	F	265	▼	-6.7%	-19
	Capias	CA	57	A	+14.0%	+ 7
	Show Cause	SC	27	A	+17.4%	+4
	Civil Violation	CV	13	▼	-59.4%	-19
	Total		826	▼	-16.4%	-162
Traffic	Infraction	I	15,910	▼	-3.5%	-584
Hairie	Misdemeanor	M	2,316	A	+4.7%	+105
	Felony	F	18	▼	-41.9%	-13
	Show Cause	SC	17	A	+6.3%	+1
	Capias	CA	14		-12.5%	-2
	Total		18,275	▼	-2.6%	-493
Civil	Warrant in Debt	WD	679	A	+71.9%	+284
CIVII	Garnishment	GA	306	A	+5.9%	+17
	Unlawful Detainer	UD	71	▼	-42.7%	-53
	Other	OT	56	A	+27.3%	+12
	Impoundment	IM	50	▼	-13.8%	3-
	Preliminary Protective Order	PP	33	A	+10.0%	+3
	Protective Order	PO	30	A	+57.9%	+11
	Admin License	AL	23	A	+64.3%	+9
	Bond Forfeiture	BF	22	▼	-21.4%	-6
	Detinue	DT	10	▼	-23.1%	-3
	Overweight	OC	10	▼	-47.4%	-9
	Abstract	AJ	5	▼	-44.4%	-4
	Show Cause	SC	3	▼	-25.0%	-1
	Counter Claim	CC	1	A	-	+1
	Interrogatory	IN	1	▼	-50.0%	-1
	Motion for Judgment	MJ	1	A	-	+1
	Petition-Restore Arms	PR	1	▼	-66.7%	-2
	Tenants Assertion	TA	0	▼	-100.0%	-1
	Total		1,302	A	23.8%	+250
Civil	Temporary Detention Order	TD	45	\leftrightarrow		-
Commitments	Emergency Custody Order	EC	32		-5.9%	-2 - 2
	Total		77	▼	-2.5%	-2
	GRAND TOTAL		20,480	▼	-1.9%	-407

Dispositions by Major Case Category**

Category	Summary	Change	% Change	Absolute Change
Felony	283	▼	-10.2%	-32
Garnishment	307	▼	+5.5%	+16
General Civil	692	A	+68.0%	+280
Infraction/Civil Violation	15,933	▼	-3.7%	-612
Landlord /Tenant	71	▼	-43.2%	-54
Misdemeanor	2,780	▼	-1.1%	-30
Other	351	A	+3.2%	+11
Protective Orders	63	A	+28.6%	+14

^{*} Compared to same time period as previous year

^{**} Case Type Categories are defined in the 2017 Virginia Judicial Workload Assessment

January 2024 thru December 2024 Dispositions (Compared to January 2023 thru December 2023)

Carroll
District: 27 FIPS: 035

GRAND TOTAL 20,480 ▼ -1.9% -407

January 2024 thru December 2024 Dispositions (Compared to January 2023 thru December 2023)

Floyd
District: 27 FIPS: 063

2024 Overall GRAND TOTAL	Distribution of Caseloa	Distribution of Caseload Ch		Chanc	ge*	Percentage (%) of Caselo	oad	
2,525 -15 -5.99	Criminal	316 1,706 475 28	13% 68% 19% 1%	7.1% ▲ -9.4% ▼ 4.6% ▲ -44.0% ▼	+21 -178 +21 -22	Criminal Traffic Civil Civil Commitments	2023 11.0% 70.2% 16.9% 1.9%	2024 12.5% 67.6% 18.8% 1.1%
	GRAND TOTAL	2,525	100%	-5.9% ▼	-158	GRAND TOTAL	100%	100%

Dispositions by Division & Code

Division	Case Type Description	Code	Summary	Change	% Change	Absolute Change
Criminal	Misdemeanor	M	210	A	+8.8%	+17
Criminai	Felony	F	65	A	+27.5%	+14
	Civil Violation	CV	17	▼	-56.4%	-22
	Capias	CA	13	A	+160.0%	+8
	Show Cause	SC	11	A	+57.1%	+4
	Total		316	A	7.1%	+21
Traffic	Infraction	I	1,474	▼	-7.8%	-124
Hairic	Misdemeanor	M	215	▼	-10.4%	-25
	Show Cause	SC	8	▼	-57.9%	-11
	Capias	CA	7	▼	-12.5%	-1
	Felony	F	2		-89.5%	-17
	Total		1,706	▼	-9.4%	-178
Civil	Warrant in Debt	WD	272	A	+22.5%	+50
CIVII	Garnishment	GA	84	▼	-2.3%	-2
	Unlawful Detainer	UD	32	▼	-17.9%	-7
	Other	OT	20	▼	-9.1%	-2
	Preliminary Protective Order	PP	18	A	+28.6%	+4
	Protective Order	PO	13	A	+44.4%	+4
	Interrogatory	IN	10	A	+42.9%	+3
	Show Cause	SC	7	▼	-41.7%	-5
	Impoundment	IM	6	A	+20.0%	+1
	Admin License	AL	5	▼	-82.8%	-24
	Detinue	DT	5	\leftrightarrow		-
	Abstract	AJ	1	▼	-50.0%	-1
	Capias	CA	1	A	-	+1
	Petition-Restore Arms	PR	1	A	-	+1
	Counter Claim	CC	0	▼	-100.0%	-2
	Total		475		4.6%	+21
Civil	Temporary Detention Order	TD	18	▼	-40.0%	-12
Commitments	Emergency Custody Order	EC	10		-50.0%	-10
	Total		28	▼	-44.0%	-22
	GRAND TOTAL		2,525	▼	-5.9%	-158
				÷		

Category	Summary	Change	% Change	Absolute Change
Felony	67	▼	-4.3%	-3
Garnishment	94	A	+1.1%	+1
General Civil	280	A	+20.7%	+48
Infraction/Civil Violation	1,491	▼	-8.9%	-146
Landlord /Tenant	32	▼	-17.9%	-7
Misdemeanor	425	▼	-1.8%	-8
Other	105	_	-32.7%	-51
Protective Orders	31	A	+34.8%	+8
GRAND TOTAL	2,525	▼	-5.9%	-158

^{*} Compared to same time period as previous year

 $^{^{\}star\star}$ Case Type Categories are defined in the 2017 Virginia Judicial Workload Assessment

The data reported reflect the case management system. The case types reported may not necessitate judicial involvement.

January 2024 thru December 2024 Dispositions (Compared to January 2023 thru December 2023)

Galax

District: 27 FIPS: 640

2024 Overall GRAND	TOTAL	Distribution of Caseload	Distribution of Caseload Change*		Percentage (%) of Caselo	Percentage (%) of Caseload			
3,930	+11	Criminal Traffic	972 1,845	25% 47%	9.2% ▲ -6.3% ▼	+82 -124	Criminal Traffic	2023 22.7% 50.2%	2024 24.7% 46.9%
2024	1	Civil Civil Commitments	943	24% 4%	25.9% ▲ -45.3% ▼	+194 -141	Civil Commitments	19.1% 7.9%	24.0% 4.3%
		GRAND TOTAL	3,930	100%	0.3% 🛦	+11	GRAND TOTAL	100%	100%

Dispositions by Division & Code

Division	Case Type Description	Code	Summary	Change	% Change	Absolute Change
Criminal	Misdemeanor	M	560	A	+3.7%	+20
Criminal	Felony	F	218	A	+16.0%	+30
	Capias	CA	100	A	+1.0%	+1
	Show Cause	SC	80	A	+63.3%	+31
	Civil Violation	CV	14	\leftrightarrow		-
	Total		972	A	9.2%	+82
Traffic	Infraction	I	1,529	A	+1.1%	+16
Haine	Misdemeanor	M	312	▼	-27.4%	-118
	Felony	F	2	▼	-77.8%	-7
	Capias	CA	1	▼	-87.5%	-7
	Show Cause	SC	1	▼	-85.7%	-6
	Civil Violation	CV	0	▼	-100.0%	-2
	Total		1,845	▼	-6.3%	-124
Civil	Warrant in Debt	WD	380	A	+29.3%	+86
CIVII	Garnishment	GA	243	A	+27.9%	+53
	Impoundment	IM	84	A	+50.0%	+28
	Detinue	DT	73	A	+35.2%	+19
	Other	OT	52	A	+26.8%	+11
	Unlawful Detainer	UD	39	▼	-15.2%	-7
	Admin License	AL	25	A	+47.1%	+8
	Protective Order	PO	15	A	+15.4%	+2
	Preliminary Protective Order	PP	14	▼	-26.3%	-5
	Show Cause	SC	6	A	+200.0%	+4
	Bond Forfeiture	BF	5	▼	-58.3%	-7
	Interrogatory	IN	3	A	+50.0%	+1
	Abstract	AJ	2	A	-	+2
	Capias	CA	1	A	-	+1
	Petition-Restore Arms	PR	1	▼	-50.0%	-1
	Tenants Assertion	TA	0	▼	-100.0%	-1
	Total		943	A	25.9%	+194
Civil	Mental Commitment	MC	99	▼	-57.0%	-131
Commitments	Temporary Detention Order	TD	32	▼	-37.3%	-19
Communication	Emergency Custody Order	EC	31	A	+29.2%	+7
	Medical Emergency Temporary Detention Order	MT	4	▼	-33.3%	-2
	Other	ОТ	4	A	-	+4
	Total		170	▼	-45.3%	-141
			3,930		0.3%	

Category	Summary	Change	% Change	Absolute Change
Felony	220	▼	+11.7%	+23
Garnishment	246	A	+28.1%	+54
General Civil	467	A	+31.2%	+111
Infraction/Civil Violation	1,543	▼	+0.9%	+14
Involuntary Civil Commitments	4	A	-	+4
Landlord /Tenant	39	▼	-17.0%	-8

^{*} Compared to same time period as previous year

^{**} Case Type Categories are defined in the 2017 Virginia Judicial Workload Assessment

The data reported reflect the case management system. The case types reported may not necessitate judicial involvement.

January 2024 thru December 2024 Dispositions (Compared to January 2023 thru December 2023)

Galax District: 27 FIPS: 640

Misdemeanor	872	▼	-10.1%	-98
Other	510	A	-14.4%	-86
Protective Orders	29	▼	-9.4%	-3
GRAND TOTAL	3,930	A	0.3%	+11

Civil Commitments

GRAND TOTAL

January 2024 thru December 2024 Dispositions (Compared to January 2023 thru December 2023)

Giles District: 27 FIPS: 071

1.0%

100%

0.5%

100%

2024 Overall GRAND TOTAL Distribution of Caseload Percentage (%) of Caseload Change* 2023 7.1% 2024 -302 9% Criminal 549 18.6% ▲ +86 Criminal 8.8% -4.6% 77% 76.8% 4,794 -9.8% **▼** -518 81.2% Civil Civil 836 13% 14.4% ▲ +105 11.2% 13.4%

71.4%

-4.6% **T**

+25

-302

Civil Commitments

GRAND TOTAL

1%

100%

60

6,239

Dispositions by Division & Code

2023

Criminal	Case Type Description Misdemeanor	Code M	Summary	Change	% Change	Absolute Change
Criminai		B/I				
	Folony	IVI	333	A	+20.7%	+57
	Felony	F	109	A	+32.9%	+27
	Show Cause	SC	48	▼	-12.7%	-7
	Civil Violation	CV	33	A	+57.1%	+12
	Capias	CA	26	▼	-10.3%	-3
	Total		549	A	18.6%	+86
Traffic	Infraction	I	4,290	▼	-10.5%	-505
Hallic	Misdemeanor	M	490	▼	-1.2%	-6
	Show Cause	SC	8	A	+14.3%	+1
	Felony	F	3	▼	-57.1%	-4
	Capias	CA	2	▼	-66.7%	-4
	Restricted Operators License	RL	11	\leftrightarrow		-
	Total		4,794	▼	-9.8%	-518
Civil	Warrant in Debt	WD	443	A	+45.2%	+138
CIVII	Garnishment	GA	192	A	+7.3%	+13
	Unlawful Detainer	UD	93	▼	-27.3%	-35
	Preliminary Protective Order	PP	26	▼	-29.7%	-11
	Other	OT	24	A	+4.3%	+1
	Admin License	AL	17	▼	-5.6%	-1
	Protective Order	PO	14	▼	-22.2%	-4
	Bond Forfeiture	BF	11	A	+83.3%	+5
	Abstract	AJ	7	\leftrightarrow		-
	Overweight	OC	5	A	+400.0%	+4
	Impoundment	IM	3	A	+50.0%	+1
	Detinue	DT	1	▼	-80.0%	-4
	Interrogatory	IN	0	▼	-100.0%	-1
	Petition-Restore Arms	PR	0	▼	-100.0%	-1
	Total		836	A	14.4%	+105
	Temporary Detention Order	TD	40	A	+48.1%	+13
Commitments	Emergency Custody Order	EC	10	A	+25.0%	+2
	Other	ОТ	10		-	+10
	Total		60	A	71.4%	+25
	GRAND TOTAL		6,239	▼	-4.6%	-302

Dispositions by Major Case Category**

Category	Summary	Change	% Change	Absolute Change
Felony	112	▼	+25.8%	+23
Garnishment	192	▼	+6.7%	+12
General Civil	446	A	+43.4%	+135
Infraction/Civil Violation	4,328	A	-10.2%	-489
Involuntary Civil Commitments	10	A	-	+10
Landlord /Tenant	93	▼	-27.3%	-35
Misdemeanor	824	A	+6.6%	+51
Other	194	A	+3.2%	+6
Protective Orders	40	▼	-27.3%	-15

 $[\]ensuremath{^{*}}$ Compared to same time period as previous year

^{**} Case Type Categories are defined in the 2017 Virginia Judicial Workload Assessment

January 2024 thru December 2024 Dispositions (Compared to January 2023 thru December 2023)

GilesDistrict: 27 FIPS: 071

GRAND TOTAL 6,239 ▼ -4.6% -302

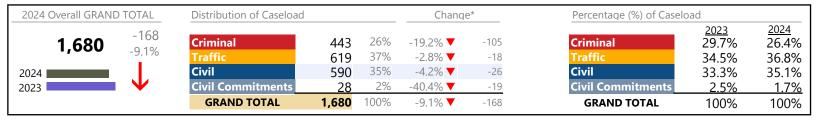
* Compared to same time period as previous year

** Case Type Categories are defined in the 2017 Virginia Judicial Workload Assessment

Grayson

January 2024 thru December 2024 Dispositions (Compared to January 2023 thru December 2023)

District: 27 FIPS: 077



Dispositions by Division & Code

Division	Case Type Description	Code	Summary	Change	% Change	Absolute Change
	Misdemeanor	M	233	▼	-24.1%	-74
Criminal	Felony	F	160	→	-9.6%	-17
	Capias	CA	26	Ť	-29.7%	-11
	Show Cause	SC	21	<u>.</u>	-8.7%	-2
	Civil Violation	CV	3	<u>.</u>	-25.0%	
	Total		443	▼	-19.2%	-10!
Traffic	Infraction	I	440	A	+1.4%	+ (
Hailic	Misdemeanor	M	174	▼	-9.8%	-19
	Felony	F	5	▼	-16.7%	
	Capias	CA	0	▼	-100.0%	-7
	Show Cause	SC	0	▼	-100.0%	-2
	Total		619	▼	-2.8%	-18
Civil	Warrant in Debt	WD	365	▼	-11.8%	-4
CIVII	Garnishment	GA	95	\Leftrightarrow		
	Unlawful Detainer	UD	33	▼	-8.3%	-:
	Preliminary Protective Order	PP	24	A	+200.0%	+1
	Protective Order	PO	22	A	+340.0%	+1
	Other	OT	20	A	+122.2%	+1
	Bond Forfeiture	BF	8	\Leftrightarrow		
	Detinue	DT	8	\Leftrightarrow		
	Impoundment	IM	7	▼	-30.0%	-;
	Abstract	AJ	3	▼	-66.7%	-
	Admin License	AL	3	▼	-62.5%	-
	Restricted Operators License	RL	1	A	-	+
	Show Cause	SC	1	\Leftrightarrow		
	Petition-Restore Arms	PR	0	▼	-100.0%	
	Tenants Assertion	TA	0	▼	-100.0%	
	Total		590	▼	-4.2%	-20
Civil	Temporary Detention Order	TD	15	▼	-42.3%	-1
ommitments	Emergency Custody Order	EC	8	▼	-46.7%	-7
	Mental Commitment	MC	5		-16.7%	
	Total		28	▼	-40.4%	-19
	GRAND TOTAL		1,680		-9.1%	-168

Summary	Change	% Change	Absolute Change
165	▼	-9.8%	-18
95	\leftrightarrow		0
376	A	-11.7%	-50
443	▼	+1.1%	+5
33	▼	-10.8%	-4
408	A	-18.4%	-92
114	▼	-26.9%	-42
46	A	+253.8%	+33
1,680	▼	-9.1%	-168
	165 95 376 443 33 408 114 46	165 ▼ 95 ↔ 376	165

^{*} Compared to same time period as previous year


^{**} Case Type Categories are defined in the 2017 Virginia Judicial Workload Assessment

The data reported reflect the case management system. The case types reported may not necessitate judicial involvement.

GraysonDistrict: 27 FIPS: 077

MontgomeryDistrict: 27 FIPS: 121

January 2024 thru December 2024 Dispositions (Compared to January 2023 thru December 2023)



Dispositions by Division & Code

Division	Case Type Description	Code	Summary	Change	% Change	Absolute Change
Criminal	Misdemeanor	M	2,533	A	+13.5%	+302
Criminal	Felony	F	1,065	A	+17.0%	+155
	Capias	CA	270	A	+8.4%	+21
	Show Cause	SC	158	▼	-18.6%	-36
	Civil Violation	CV	99	▼	-11.6%	-13
	Total		4,125	A	11.6%	+429
Traffic	Infraction	I	10,188	A	+1.1%	+107
Hailic	Misdemeanor	M	1,928	A	+11.7%	+202
	Capias	CA	32	A	+77.8%	+14
	Felony	F	29	▼	-32.6%	-14
	Show Cause	SC	20	▼	-28.6%	-8
	Other	0	15	A	+15.4%	+2
	Civil Violation	CV	7	▼	-22.2%	-2
	Restricted Operators License	RL	6	▼	-71.4%	-15
	Total		12,225	A	2.4%	+286
Civil	Warrant in Debt	WD	1,749	A	+21.6%	+311
CIVII	Garnishment	GA	1,417	A	+14.4%	+178
	Unlawful Detainer	UD	672	▼	-24.0%	-212
	Admin License	AL	292	A	+33.3%	+73
	Other	ОТ	179	_	+2.3%	+4
	Bond Forfeiture	BF	93	_	+52.5%	+32
	Preliminary Protective Order	PP	93	_	+5.7%	+5
	Abstract	AJ	90	_	+69.8%	+37
	Protective Order	PO	72	_	-11.1%	-9
	Interrogatory	IN	50	À	+38.9%	+14
	Impoundment	IM	47	_ _	+104.3%	+24
	Detinue	DT	39	▼	-43.5%	-30
	Show Cause	SC	31	À	+47.6%	+10
	Tenants Assertion	TA	5	-	-70.6%	-12
	Counter Claim	CC	4	<u> </u>	+100.0%	+2
	Capias	CA	2	A	+100.0%	+1
	Motion for Judgment	MJ		~	-80.0%	-4
	Overweight	OC	0	→	-100.0%	-4
	Petition-Restore Arms	PR	0	▼	-100.0%	-5
	Restricted Operators License	RL	•	. · · · · · · · · · · · · · · · · · · ·	-100.0%	-3 -1
	Third Party Claim	TH	0			- 1 - 1
	Total	ΙП	4,836	<u> </u>	-100.0% 9.4%	+416
	Mental Commitment	MC				+16
Civil	Tanana anana Datantian Ondan		359	_	+4.7%	-46
Commitment		TD EC	217	_	-17.5%	
	Emergency Custody Order		91	_	-20.2%	-23
	Other	OT	67	V	-17.3%	-14
	Medical Emergency Temporary Detention Order	MT	23	_	+53.3%	+8
	Medical Emergency Custody Order	ME	<u> </u>	<u> </u>	-100.0% - 7.3%	-1 - 60
	Total		757			
	GRAND TOTAL		21,943	A	5.1%	+1,071

^{*} Compared to same time period as previous year

^{**} Case Type Categories are defined in the 2017 Virginia Judicial Workload Assessment

MontgomeryDistrict: 27 FIPS: 121

Dispositions by Major Case Category**				
Category	Summary	Change	% Change	Absolute Change
Felony	1,094	•	+14.8%	+141
Garnishment	1,467	A	+15.1%	+192
General Civil	1,807	▼	+18.0%	+276
Infraction/Civil Violation	10,309	▼	+0.9%	+93
Involuntary Civil Commitments	67	▼	-17.3%	-14
Landlord /Tenant	677	▼	-24.9%	-224
Misdemeanor	4,467	▼	+12.3%	+488
Other	1,890	A	+7.0%	+123
Protective Orders	165	▼	-2.4%	-4
GRAND TOTAL	21,943	A	5.1%	+1,071

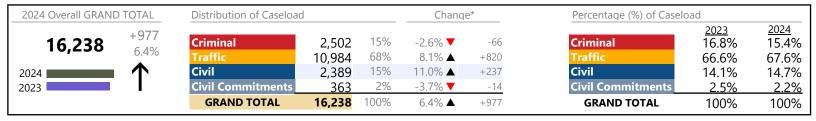
^{*} Compared to same time period as previous year

^{**} Case Type Categories are defined in the 2017 Virginia Judicial Workload Assessment

Pulaski

January 2024 thru December 2024 Dispositions (Compared to January 2023 thru December 2023)

District: 27 FIPS: 155



Dispositions by Division & Code

Division	Case Type Description	Code	Summary	Change	% Change	Absolute Change
Criminal	Misdemeanor	M	1,645	A	+11.4%	+168
Criminal	Felony	F	470	▼	-15.6%	-87
	Show Cause	SC	178	▼	-30.2%	-77
	Capias	CA	177	▼	-25.6%	-61
	Civil Violation	CV	32	▼	-20.0%	-8
	Motion	MO	0		-100.0%	-1
	Total		2,502	▼	-2.6%	-66
Traffic	Infraction	I	9,428	A	+8.3%	+722
Harrie	Misdemeanor	M	1,527	A	+7.9%	+112
	Felony	F	12	▼	-25.0%	-4
	Show Cause	SC	8	▼	-11.1%	-1
	Capias	CA	4	▼	-63.6%	-7
	Other	0	2	A	-	+2
	Civil Violation	CV	1	<u> </u>	-	+1
	Motion	MO	1		-	+1
	Restricted Operators License	RL	1	<u>▼</u>	-85.7%	-6
	Total		10,984		8.1%	+820
Civil	Warrant in Debt	WD	1,074	A	+32.3%	+262
Civii	Garnishment	GA	445	A	+12.9%	+51
	Unlawful Detainer	UD	393	▼	-1.5%	-6
	Other	OT	142	A	-16.0%	-27
	Detinue	DT	84	<u> </u>	+50.0%	+28
	Preliminary Protective Order	PP	82	<u> </u>	-12.8%	-12
	Protective Order	РО	68	▼	-10.5%	-8
	Bond Forfeiture	BF	34	Y	-35.8%	-19
	Admin License	AL	29		+7.4%	+2
	Interrogatory	IN	10	V	-52.4%	-11
	Impoundment	IM	9	A	+200.0%	+6
	Abstract	AJ	5		+66.7%	+2
	Motion for Judgment Show Cause	MJ SC	5	_	-83.3%	+5 -25
	Petition-Restore Arms	PR	5	*	-63.3% -50.0%	-25
	Overweight	OC	3	♦	-30.076	-3
	Capias	CA	0	▼	-100.0%	-3
	Restricted Operators License	RL	0	· ·	-100.0%	-1
	Tenants Assertion	TA	0	<u> </u>	-100.0%	-4
	Total	174	2,389	<u> </u>	11.0%	+237
C:-:I	Temporary Detention Order	TD	156	A	+23.8%	+30
Civil	Emarganay Custady Order	EC		_		-9
Commitments	Mental Commitment	MC	101 91	· ·	-8.2% -26.6%	-33
	Other	ОТ	10	. ·	-28.6%	-4
	Medical Emergency Temporary Detention Order	MT	5	<u> </u>	+150.0%	+3
	Medical Emergency Custody Order	ME	0	~	-100.0%	-1
	Total	=	363	▼	-3.7%	-14
	GRAND TOTAL		16,238	A	6.4%	+977

^{*} Compared to same time period as previous year

^{**} Case Type Categories are defined in the 2017 Virginia Judicial Workload Assessment

January 2024 thru December 2024 Dispositions (Compared to January 2023 thru December 2023)

Pulaski
District: 27 FIPS: 155

Dispositions by Major Case Category**				
Category	Summary	Change	% Change	Absolute Change
Felony	482	▼	-15.9%	-91
Garnishment	455	▼	+9.6%	+40
General Civil	1,178	A	+33.7%	+297
Infraction/Civil Violation	9,464	A	+8.2%	+717
Involuntary Civil Commitments	10	▼	-28.6%	-4
Landlord /Tenant	393	▼	-2.5%	-10
Misdemeanor	3,173	▼	+9.4%	+273
Other	933	A	-19.4%	-225
Protective Orders	150	▼	-11.8%	-20
GRAND TOTAL	16,238	A	6.4%	+977

Radford

January 2024 thru December 2024 Dispositions (Compared to January 2023 thru December 2023)

District: 27 FIPS: 750 2024



Dispositions by Division & Code

Division	Case Type Description	Code	Summary	Change	% Change	Absolute Change
Criminal	Misdemeanor	M	653	A	+13.4%	+77
Criminai	Felony	F	76	▼	-5.0%	-4
	Show Cause	SC	53	▼	-45.4%	-44
	Civil Violation	CV	34	A	+6.3%	+2
	Capias	CA	27	A	+125.0%	+15
	Restricted Operators License	RL	0	▼	-100.0%	-1
	Total		843	A	5.6%	+45
Traffic	Infraction	I	1,578	A	+21.3%	+277
Traine _	Misdemeanor	M	329	▼	-1.8%	-6
	Other	0	9	A	-	+9
	Show Cause	SC	7	A	+75.0%	+3
	Capias	CA	4	A	+100.0%	+2
	Civil Violation	CV	1	▼	-66.7%	-2
	Felony	F	0	▼	-100.0%	-4
	Restricted Operators License	RL	0	▼	-100.0%	-9
	Total		1,928	A	16.3%	+270
Civil	Warrant in Debt	WD	384	A	+29.7%	+88
Civii	Unlawful Detainer	UD	230	▼	-20.1%	-58
	Garnishment	GA	147	▼	-6.4%	-10
	Other	ОТ	47	A		-
	Admin License	AL	40	▼	-34.4%	-21
	Preliminary Protective Order	PP	36	▼	-20.0%	-9
	Protective Order	PO	33	▼	-2.9%	-1
	Bond Forfeiture	BF	5	A	+150.0%	+3
	Capias	CA	4	A	-	+4
	Show Cause	SC	4	▼	-50.0%	-4
	Interrogatory	IN	3	▼	-25.0%	-1
	Detinue	DT	2	A	-	+2
	Tenants Assertion	TA	1	\leftrightarrow		-
	Abstract	AJ	0	▼	-100.0%	-1
	Total		936	▼	-0.8%	-8
Civil	Temporary Detention Order	TD	106	A	+60.6%	+40
ommitments	Mental Commitment	MC	63	A	+2,000.0%	+60
Ollilli unents	Emergency Custody Order	EC	61	A	+134.6%	+35
	Other	ОТ	0	▼	-100.0%	-1
	Total		230	A	139.6%	+134
	GRAND TOTAL		3,937	A	12.6%	+441

Category	Summary	Change	% Change	Absolute Change
Felony	76	▼	-9.5%	-8
Garnishment	150	▼	-6.8%	-11
General Civil	388	A	+30.6%	+91
Infraction/Civil Violation	1,622	A	+21.4%	+286
Involuntary Civil Commitments	0	▼	-100.0%	-1
Landlord /Tenant	231	▼	-20.1%	-58

^{*} Compared to same time period as previous year

^{**} Case Type Categories are defined in the 2017 Virginia Judicial Workload Assessment

The data reported reflect the case management system. The case types reported may not necessitate judicial involvement.

Radford District: 27 FIPS: 750

GRAND TOTAL	3,937	A	12.6%	+441
Protective Orders	69	▼	-12.7%	-10
Other	419	A	+27.7%	+91
Misdemeanor	982	▼	+6.6%	+61

January 2024 thru December 2024 Dispositions (Compared to January 2023 thru December 2023)

Wythe FIPS: 197 District: 27

2024 Overall GRANI	O TOTAL	Distribution of Caseload	d		Chang	qe*	Percentage (%) of Caselo	oad	
16,513	-489 -2.9%	Criminal Traffic	2,091 12.091	13% 73%	21.8% ▲ -9.1% ▼	+374	Criminal Traffic	<u>2023</u> 10.1% 78.2%	2024 12.7% 73.2%
2024 2023		Civil Civil Commitments	2,076	13%	17.0% ▲ 21.4% ▲	+301	Civil Commitments	10.4% 1.2%	12.6% 1.5%
2023	•	GRAND TOTAL	16,513	100%	-2.9% ▼	-489	GRAND TOTAL	100%	100%

Dispositions by Division & Code

Division	Case Type Description	Code	Summary	Change	% Change	Absolute Change
Criminal	Misdemeanor	M	1,418	A	+36.0%	+375
Criminal	Felony	F	406	A	+1.2%	+5
	Capias	CA	162	A	+4.5%	+7
	Show Cause	SC	69	\Leftrightarrow		-
	Civil Violation	CV	35	▼	-25.5%	-12
	Restricted Operators License	RL	1	▼	-50.0%	-1
	Total		2,091	A	21.8%	+374
Traffic	Infraction	I	9,841	▼	-13.4%	-1,519
Hailic	Misdemeanor	M	2,131	A	+15.2%	+281
	Capias	CA	42	A	+31.3%	+10
	Felony	F	29	A	+61.1%	+11
	Civil Violation	CV	24	A	+41.2%	+7
	Show Cause	SC	22	\leftrightarrow		-
	Restricted Operators License	RL	2		+100.0%	+1
	Total		12,091	▼	-9.1%	-1,209
Civil	Warrant in Debt	WD	1,074	A	+51.3%	+364
CIVII	Garnishment	GA	514	A	+7.1%	+34
	Unlawful Detainer	UD	118	▼	-35.2%	-64
	Other	ОТ	116	▼	-9.4%	-12
	Preliminary Protective Order	PP	60	▼	-7.7%	-5
	Protective Order	PO	52	▼	-14.8%	-9
	Admin License	AL	39	A	+8.3%	+3
	Detinue	DT	37	V	-14.0%	-6
	Bond Forfeiture	BF	26	▼	-23.5%	-8
	Abstract	AJ	15	A	+200.0%	+10
	Show Cause	SC	8	\leftrightarrow	0= 00/	-
	Motion for Judgment	MJ	5	A	+25.0%	+1
	Tenants Assertion	TA	4	<u> </u>	+33.3%	+1
	Interrogatory	IN	3		-25.0%	-1
	Petition-Restore Arms	PR	3	▼	-50.0%	-3
	Cross Claim	CR	1	<u> </u>	-	+1
	Impoundment	IM	1		-80.0%	-4
	Counter Claim	CC	0	<u>▼</u>	-100.0%	-1
	Total		2,076		17.0%	+301
Civil	Temporary Detention Order	TD	128	A	+7.6%	+9
Commitments	Emergency Custody Order	EC	127		+39.6%	+36
	Total		255	A	21.4%	+45
	GRAND TOTAL		16,513	▼	-2.9%	-489

Category	Summary	Change	% Change	Absolute Change
Felony	435	A	+3.8%	+16
Garnishment	517	▼	+6.8%	+33
General Civil	1,121	▼	+46.0%	+353
Infraction/Civil Violation	9,900	A	-13.3%	-1,524
Landlord /Tenant	122	▼	-34.1%	-63
Misdemeanor	3,552	A	+22.7%	+656

^{*} Compared to same time period as previous year

^{**} Case Type Categories are defined in the 2017 Virginia Judicial Workload Assessment

The data reported reflect the case management system. The case types reported may not necessitate judicial involvement.

CPSS - GCMS CASELOAD STATISTICS OF THE GENERAL DISTRICT COURT	CPSS -	GCMS	CASELOAD	STATISTICS	OF THE	GENERAL	DISTRICT	COURTS
---	--------	-------------	-----------------	-------------------	--------	----------------	-----------------	--------

January 2024 thru December 2024 Dispositions (Compared to January 2023 thru December 2023)

Distr

Wythe
District: 27 FIPS: 197

GRAND TOTAL	16,513	▼	-2.9%	-489
Protective Orders	112	▼	-11.1%	-14
Other	754	A	+7.7%	+54

GRAND TOTAL

GRAND TOTAL

District: 28 FIPS: 520

Bristol

100%

100%

January 2024 thru December 2024 Dispositions (Compared to January 2023 thru December 2023)

11,296

100%

2024 Overall GRAND TOTAL Distribution of Caseload Change* Percentage (%) of Caseload 2024 21.2% 2023 19.4% +515 21% 14.5% ▲ +303 Criminal 2,398 Criminal 4.8% 61% 6,941 4.7% ▲ +309 61.5% 61.4% Civil Civil 1,514 13% -0.7% **▼** -11 14.1% 13.4% **Civil Commitments** 4% -16.3% **▼** 3.9% 443 -86 **Civil Commitments** 4.9%

+515

4.8% ▲

Dispositions by Division & Code

11,296

2023

Division	Case Type Description	Code	Summary	Change	% Change	Absolute Change
Crimainal	Misdemeanor	M	1,292	A	+16.8%	+186
Criminal	Felony	F	688	A	+18.8%	+109
	Capias	CA	348	A	+6.4%	+21
	Civil Violation	CV	41	▼	-6.8%	-3
	Show Cause	SC	29	▼	-25.6%	-10
	Total		2,398	A	14.5%	+303
Traffic	Infraction	I	5,467	▼	-0.3%	-14
Hairic	Misdemeanor	M	1,366	A	+27.5%	+295
	Capias	CA	40	▼	-20.0%	-10
	Civil Violation	CV	36	A	+620.0%	+31
	Felony	F	26	A	+30.0%	+6
	Show Cause	SC	6		+20.0%	+1
	Total		6,941	A	4.7%	+309
Civil	Warrant in Debt	WD	589	A	+36.7%	+158
Civii	Garnishment	GA	276	A	+11.3%	+28
	Unlawful Detainer	UD	263	▼	-33.2%	-131
	Other	OT	96	▼	-20.0%	-24
	Preliminary Protective Order	PP	83	A	+9.2%	+7
	Protective Order	PO	69	▼	-1.4%	-1
	Admin License	AL	43	A	+10.3%	+4
	Bond Forfeiture	BF	40	▼	-52.9%	-45
	Show Cause	SC	21	A	+110.0%	+11
	Detinue	DT	18	▼	-10.0%	-2
	Abstract	AJ	6	A	+20.0%	+1
	Impoundment	IM	5	▼	-73.7%	-14
	Tenants Assertion	TA	2	A	-	+2
	Overweight	OC	1	▼	-75.0%	-3
	Petition-Restore Arms	PR	1	A	-	+1
	Restricted Operators License	RL	1	\Leftrightarrow		-
	Counter Claim	CC	0	▼	-100.0%	-1
	Interrogatory	IN	0	▼	-100.0%	-2
	Total		1,514	▼	-0.7%	-11
Civil	Mental Commitment	MC	391	▼	-8.0%	-34
Commitments	Temporary Detention Order	TD	28	▼	-61.1%	-44
	Emergency Custody Order	EC	23	▼	-14.8%	-4
	Other	OT	1_	▼	-80.0%	-4
	Total		443	▼	-16.3%	-86
	GRAND TOTAL		11,296	A	4.8%	+515

Category	Summary	Change	% Change	Absolute Change
Felony	714	A	+19.2%	+115
Garnishment	276	▼	+10.4%	+26
General Civil	611	A	+34.6%	+157
Infraction/Civil Violation	5,545	A	+0.2%	+11
Involuntary Civil Commitments	1	▼	-80.0%	-4
Landlord /Tenant	265	A	-32.7%	-129

^{*} Compared to same time period as previous year

^{**} Case Type Categories are defined in the 2017 Virginia Judicial Workload Assessment

The data reported reflect the case management system. The case types reported may not necessitate judicial involvement.

CPSS - GCMS CASELOAD STATISTICS OF THE GENERAL DISTRICT COURTS
--

January 2024 thru December 2024 Dispositions (Compared to January 2023 thru December 2023)

District: 28 FIPS: 520

Misdemeanor 2,659 +22.1% +481 Other 1,073 -12.1% -148 **Protective Orders** 152 +4.1% +6 lack11,296 +515 **GRAND TOTAL** 4.8% ▲

January 2024 thru December 2024 Dispositions (Compared to January 2023 thru December 2023)

Smyth
District: 28 FIPS: 173

2024 Overall GRAND TOTAL Distribution of Caseload Change* Percentage (%) of Caseload 2023 7.4% 2024 +2,7818% 24.2% 🔺 8.0% **Criminal** 1,808 +352 Criminal 22,505 14.1% 78% 17,575 13.5% ▲ +2,096 78.5% 78.1% Civil Civil 1,932 9% 23.3% 🔺 +365 7.9% 8.6% **Civil Commitments** 5% 1,190 -2.6% **T** -32 **Civil Commitments** 6.2% 5.3% 2023 +2,781 **GRAND TOTAL** 22,505 100% 14.1% ▲ **GRAND TOTAL** 100% 100%

Dispositions by Division & Code

Division	Case Type Description	Code	Summary	Change	% Change	Absolute Change
Criminal	Misdemeanor	M	1,047	A	+12.7%	+118
Criminal	Felony	F	443	A	+60.5%	+167
	Capias	CA	228	A	+23.9%	+44
	Show Cause	SC	58	A	+38.1%	+16
	Civil Violation	CV	32	A	+28.0%	+7
	Total		1,808	A	24.2%	+352
Traffic	Infraction	I	12,515	A	+3.0%	+369
Hailic	Misdemeanor	M	4,833	A	+53.9%	+1,693
	Capias	CA	137	A	+2.2%	+3
	Show Cause	SC	66	A	+43.5%	+20
	Felony	F	14	A	+40.0%	+4
	Civil Violation	CV	10	A	+233.3%	+7
	Total		17,575	A	13.5%	+2,096
Civil	Warrant in Debt	WD	833	A	+54.8%	+295
CIVII	Garnishment	GA	564	A	+5.2%	+28
	Other	OT	162	A	+40.9%	+47
	Unlawful Detainer	UD	144	▼	-30.8%	-64
	Preliminary Protective Order	PP	77	A	+30.5%	+18
	Protective Order	PO	75	A	+66.7%	+30
	Admin License	AL	21	A	+110.0%	+11
	Detinue	DT	20	▼	-9.1%	-2
	Show Cause	SC	8	A	+166.7%	+5
	Bond Forfeiture	BF	7	A	-	+7
	Abstract	AJ	6	▼	-40.0%	-4
	Impoundment	IM	4	▼	-55.6%	-5
	Overweight	OC	4	A	+100.0%	+2
	Interrogatory	IN	2	A	+100.0%	+1
	Restricted Operators License	RL	2	A	+100.0%	+1
	Tenants Assertion	TA	2	A	+100.0%	+1
	Petition-Restore Arms	PR	1	▼	-83.3%	-5
	Motion for Judgment	MJ	0		-100.0%	-1
	Total		1,932	A	23.3%	+365
Civil	Mental Commitment	MC	953	A	+1.1%	+10
Commitment	Emergency Custody Order	EC	82	A	+24.2%	+16
Committee Committee	Temporary Detention Order	TD	81	▼	-31.4%	-37
	Other	OT	72	▼	-22.6%	-21
	Medical Emergency Temporary Detention Order	MT	2	A	+100.0%	+1
	Petition	PT	0	▼	-100.0%	-1
	Total		1,190	▼	-2.6%	-32
	_					

Dispositions by Major Case Category**

GRAND TOTAL

Category	Summary	Change	% Change	Absolute Change
Felony	457	A	+59.8%	+171
Garnishment	566	A	+5.4%	+29
General Civil	859	▼	+50.4%	+288
Infraction/Civil Violation	12,561	A	+3.2%	+385

22,505

The data reported reflect the case management system. The case types reported may not necessitate judicial involvement.

+2,781

14.1%

^{*} Compared to same time period as previous year

^{**} Case Type Categories are defined in the 2017 Virginia Judicial Workload Assessment

January 2024 thru December 2024 Dispositions (Compar	January 2024 thru December 2024 Dispositions (Compared to January 2023 thru December 2023) District: 28					
Involuntary Civil Commitments	72	V	-23.4%	-22		
Landlord /Tenant	146	A	-30.1%	-63		
Misdemeanor	5,882	A	+44.5%	+1,812		
Other	1,810	A	+7.9%	+133		
Protective Orders	152	A	+46.2%	+48		

GRAND TOTAL

22,505


14.1%

3/5/2025 1:00:34PM

Washington

January 2024 thru December 2024 Dispositions (Compared to January 2023 thru December 2023)

District: 28 FIPS: 191



Dispositions by Division & Code

Criminal Misdemeanor M	Dispositions by D	Ivision & Code					
Felony	Division	Case Type Description	Code	Summary	Change	% Change	Absolute Change
Felony	Criminal	Misdemeanor	M	1,331	A	+3.6%	+46
Show Cause	Criminal	Felony	F		A	+6.0%	+47
Show Cause		Capias	CA	266	▼	-17.9%	-58
Traffic		Show Cause	SC		▼	-17.0%	-24
Traffic Infraction I 12,508 ▼ -16.2% -2,414 Misdemeanor M 1,669 ▼ -15.8% -314 Felory F 37 A +2.8% +31 Capias CA 31 A +106.7% +16 Show Cause SC 19 A +90.0% +9 Civil Violation CV 0 ▼ -100.0% -4 Restricted Operators License RL 0 ▼ -100.0% -4 Total 14,264 ▼ -16.0% -2.707 Total 14,264 ▼ -16.0% -2.707 Total 14,264 ▼ -16.0% -2.707 Total WD 1,171 A +52.5% +403 Garnishment GA 670 ▼ -3.33% -23 Other OT 182 A -5.2% -10 Other		Civil Violation	CV		▼	-3.3%	-1
Misdemeanor		Total		2,579	A	0.4%	+10
Miscellearior Miscelleario	Traffic	Infraction	I	12,508	▼		-2,414
Capias CA 31	Harric	Misdemeanor	M	1,669	▼		-314
Show Cause			F		A		+1
Civil Violation CV O V -100.0% -4			CA		A		+16
Restricted Operators License RL 0 V -100.0% -1 Total 14,264 V -16.0% -2,707 Civil Warrant in Debt WD 1,171 A +52.5% +403 Garnishment GA 670 V -3.3% -23 Other OT 182 A -5.2% -10 Unlawful Detainer UD 172 V -33.6% -87 Preliminary Protective Order PP 91 V -2.2% -2 Protective Order PO 69 V -23.3% -21 Detinue DT 33 A +73.7% +14 Admin License AL 32 A +6.7% +2 Impoundment IM 27 A +42.1% +8 Abstract AJ 12 V -67.6% -25 Bond Forfeiture BF 5 V -16.7% -1 Show Cause SC 4 A +33.3% +1 Interrogatory IN 2 V -50.0% -2 Overweight OC 2 V -33.3% -1 Petition-Restore Arms PR 2 V -50.0% -1 Capias CA 1 A - +1 Restricted Operators License RL 1 V -50.0% -3 Motion for Judgment MJ 0 V -100.0% -1 Total 2,477 A 11.3% +252 Civil Commitments Temporary Detention Order EC 84 V -48.5% -79 Medical Emergency Temporary Detention Order MT 0 V -100.0% -3		Show Cause	SC	19	A		+9
Total		Civil Violation	CV	0	▼		
Civil Warrant in Debt		Restricted Operators License	RL	0	▼	-100.0%	-1
Garnishment		Total		14,264	▼	-16.0%	-2,707
Other	Civil	Warrant in Debt	WD		A		+403
Unlawful Detainer UD 172 ▼ -33.6% -87	CIVII	Garnishment	GA	670	▼		
Preliminary Protective Order		Other	OT	182	A		
Protective Order		Unlawful Detainer	UD		▼		-87
Detinue		Preliminary Protective Order	PP	91	▼	-2.2%	-2
Admin License		Protective Order	PO		▼		
Impoundment		Detinue	DT	33	A	+73.7%	+14
Abstract		Admin License	AL	32	A	+6.7%	+2
Bond Forfeiture		Impoundment	IM	27	A		
Show Cause SC 4		Abstract	AJ	12	▼	-67.6%	-25
Interrogatory		Bond Forfeiture	BF	5	▼	-16.7%	-1
Overweight OC 2 ▼ -33.3% -1 Petition-Restore Arms PR 2 ⊕ - Capias CA 1 ▲ - +1 Restricted Operators License RL 1 ▼ -50.0% -1 Tenants Assertion TA 1 ▼ -75.0% -3 Motion for Judgment MJ 0 ▼ -100.0% -1 Total 2,477 A 11.3% +252 Civil Temporary Detention Order TD 95 ▼ -44.4% -76 Emergency Custody Order EC 84 ▼ -48.5% -79 Medical Emergency Temporary Detention Order MT 0 ▼ -100.0% -3 Total 179 ▼ -46.9% -158		Show Cause	SC	4	A	+33.3%	
Petition-Restore Arms PR 2 → - - - - +1 Restricted Operators License RL 1 ▼ -50.0% -1 -1 Tenants Assertion TA 1 ▼ -75.0% -3 -3 Motion for Judgment MJ 0 ▼ -100.0% -1 Civil Total 2,477 ▲ 11.3% +252 Civil Temporary Detention Order TD 95 ▼ -44.4% -76 Emergency Custody Order EC 84 ▼ -48.5% -79 Medical Emergency Temporary Detention Order MT 0 ▼ -100.0% -3 Total 179 ▼ -46.9% -158		Interrogatory	IN	2	▼	-50.0%	-2
Capias CA 1 ▲ - +1 Restricted Operators License RL 1 ▼ -50.0% -1 Tenants Assertion TA 1 ▼ -75.0% -3 Motion for Judgment MJ 0 ▼ -100.0% -1 Total 2,477 ▲ 11.3% +252 Civil Temporary Detention Order TD 95 ▼ -44.4% -76 Emergency Custody Order Emergency Custody Order Medical Emergency Temporary Detention Order EC 84 ▼ -48.5% -79 Medical Emergency Temporary Detention Order MT 0 ▼ -100.0% -3 Total 179 ▼ -46.9% -158		Overweight	OC	2	▼	-33.3%	-1
Restricted Operators License RL 1 ▼ -50.0% -1 Tenants Assertion TA 1 ▼ -75.0% -3 Motion for Judgment MJ 0 ▼ -100.0% -1 Total 2,477 ▲ 11.3% +252 Civil Temporary Detention Order TD 95 ▼ -44.4% -76 Emergency Custody Order Emergency Custody Order Medical Emergency Temporary Detention Order EC 84 ▼ -48.5% -79 Medical Emergency Temporary Detention Order MT 0 ▼ -100.0% -3 Total 179 ▼ -46.9% -158		Petition-Restore Arms	PR	2	\leftrightarrow		-
Civil Commitments Temporary Detention Order Emergency Custody Order Modical Emergency Temporary Detention Order MT TD 95 ▼ -44.4% -76 Medical Emergency Temporary Detention Order Total EC 84 ▼ -48.5% -79 Medical Emergency Temporary Detention Order Total Total 179 ▼ -46.9% -158		Capias	CA	1	A	-	+1
Motion for Judgment MJ 0 ▼ -100.0% -1 Total 2,477 ▲ 11.3% +252 Civil Commitments Temporary Detention Order TD 95 ▼ -44.4% -76 Emergency Custody Order Medical Emergency Temporary Detention Order MT EC 84 ▼ -48.5% -79 Medical Emergency Temporary Detention Order Total MT 0 ▼ -100.0% -3 Total 179 ▼ -46.9% -158		Restricted Operators License	RL	1	▼		
Civil Commitments Temporary Detention Order TD 95 ▼ -44.4% -76 Emergency Custody Order Medical Emergency Temporary Detention Order EC 84 ▼ -48.5% -79 Medical Emergency Temporary Detention Order MT 0 ▼ -100.0% -3 Total 179 ▼ -46.9% -158		Tenants Assertion	TA	1	▼	-75.0%	
Civil Commitments Temporary Detention Order TD 95 ▼ -44.4% -76 Commitments Emergency Custody Order Moderal Emergency Temporary Detention Order MT EC 84 ▼ -48.5% -79 Medical Emergency Temporary Detention Order MT 0 ▼ -100.0% -3 Total 179 ▼ -46.9% -158		Motion for Judgment	MJ	0	▼	-100.0%	-1
Commitments Emergency Custody Order Medical Emergency Temporary Detention Order MT EC 84 V -48.5% -79 Medical Emergency Temporary Detention Order MT 0 V -100.0% -3 Total 179 V -46.9% -158		Total		2,477	A	11.3%	+252
Commitments Emergency Custody Order EC 84 V -48.5% -79 Medical Emergency Temporary Detention Order MT 0 V -100.0% -3 Total 179 V -46.9% -158	Civil						
Total 179 -100.0% -3	Commitments		EC	84	•		
175 155% 150		Medical Emergency Temporary Detention Order	MT	<u>U_</u>	· · · · · · · · · · · · · · · · · · ·		-3
GRAND TOTAL 19,499 ▼ -11.8% -2,603		Total		179	▼	-46.9%	-158
		GRAND TOTAL		19,499	▼	-11.8%	-2,603

Category	Summary	Change	% Change	Absolute Change
Felony	873	A	+5.8%	+48
Garnishment	672	▼	-3.6%	-25
General Civil	1,215	A	+52.6%	+419
Infraction/Civil Violation	12,539	▼	-16.2%	-2,420
Landlord /Tenant	173	▼	-34.2%	-90

 $[\]ensuremath{^{*}}$ Compared to same time period as previous year

^{**} Case Type Categories are defined in the 2017 Virginia Judicial Workload Assessment

The data reported reflect the case management system. The case types reported may not necessitate judicial involvement.

January 2024 thru December 2024 Dispositions (Compared to January 2023 thru December 2023)

Wasl	hington
District: 28	FIPS: 191

Misdemeanor	3,001	▼	-8.3%	-270
Other	866	A	-21.8%	-242
Protective Orders	160	▼	-12.6%	-23
GRAND TOTAL	19,499	▼	-11.8%	-2,603

^{*} Compared to same time period as previous year

^{**} Case Type Categories are defined in the 2017 Virginia Judicial Workload Assessment

Buchanan

FIPS: 027

District: 29

January 2024 thru December 2024 Dispositions (Compared to January 2023 thru December 2023)

2024 Overall GRAND TOTAL Distribution of Caseload Percentage (%) of Caseload Change* 2023 21.1% <u>2024</u> +260 19% 19.4% Criminal 1,052 -3.8% **▼** -41 Criminal 5,429 5.0% 56% 55.9% 3,036 12.3% +333 52.3% Civil Civil -0.5% **▼** 1,310 24% 25.5% 24.1% **Civil Commitments** 1% -45.6% **T** -26 **Civil Commitments** 1.1% 0.6% 2023 31 **GRAND TOTAL** 5,429 100% 5.0% ▲ +260 **GRAND TOTAL** 100% 100%

Dispositions by Division & Code

Division	Case Type Description	Code	Summary	Change	% Change	Absolute Change
Criminal	Misdemeanor	M	530	▼	-11.5%	-69
Criminai	Show Cause	SC	194	A	+155.3%	+118
	Felony	F	173	▼	-31.1%	-78
	Capias	CA	129	▼	-5.1%	-7
	Civil Violation	CV	26	▼	-16.1%	-5
	Total		1,052	▼	-3.8%	-41
Traffic	Infraction	I	1,952	▼	-6.1%	-126
Hairic	Show Cause	SC	579	A	+382.5%	+459
	Misdemeanor	M	400	▼	-7.8%	-34
	Capias	CA	98	A	+63.3%	+38
	Felony	F	6	▼	-40.0%	-4
	Civil Violation	CV	1	A	-	+1
	Restricted Operators License	RL	0	▼	-100.0%	-1
	Total		3,036	A	12.3%	+333
Civil	Warrant in Debt	WD	822	A	+15.3%	+109
CIVII	Garnishment	GA	235	▼	-23.9%	-74
	Other	OT	85	A	-1.2%	-1
	Preliminary Protective Order	PP	44	▼	-2.2%	-1
	Protective Order	PO	31	▼	-24.4%	-10
	Unlawful Detainer	UD	22	▼	-29.0%	-9
	Bond Forfeiture	BF	17	▼	-51.4%	-18
	Impoundment	IM	15	A	+50.0%	+5
	Detinue	DT	13	A	+62.5%	+5
	Abstract	AJ	8	▼	-11.1%	-1
	Admin License	AL	7	▼	-53.3%	-8
	Overweight	OC	4	\Leftrightarrow		-
	Motion for Judgment	MJ	3	A	-	+3
	Show Cause	SC	3	▼	-70.0%	-7
	Tenants Assertion	TA	11_	A	_	+1
	Total		1,310	▼	-0.5%	-6
Civil	Temporary Detention Order	TD	19	▼	-45.7%	-16
Commitments	Emergency Custody Order	EC	12	▼	-45.5%	-10
Sommitments	Total		31	▼	-45.6%	-26
	GRAND TOTAL		5,429	A	5.0%	+260

Category Summary Change % Change Felony 179 ▼ -31.4% Garnishment 235 ▼ -23.9%	
	Absolute Change
Garnishment 235 ▼ -23.9%	-82
Carristinient	-74
General Civil 846 ▲ +16.7%	+121
Infraction/Civil Violation 1,983 ▲ -6.2%	-130
Landlord /Tenant 23 ▲ -25.8%	-8
Misdemeanor 930 ▼ -10.1%	-104
Other 1,158 ▲ +89.8%	+548
Protective Orders 75 ▼ -12.8%	-11

 $[\]ensuremath{^{*}}$ Compared to same time period as previous year

^{**} Case Type Categories are defined in the 2017 Virginia Judicial Workload Assessment

The data reported reflect the case management system. The case types reported may not necessitate judicial involvement.

January 2024 thru December 2024 Dispositions (Compared to January 2023 thru December 2023)

Buchanan

District: 29 FIPS: 027

5,429 +260 **GRAND TOTAL** 5.0%

* Compared to same time period as previous year

** Case Type Categories are defined in the 2017 Virginia Judicial Workload Assessment

The data reported reflect the case management system. The case types reported may not necessitate judicial involvement.

DickensonDistrict: 29 FIPS: 051

January 2024 thru December 2024 Dispositions (Compared to January 2023 thru December 2023)

2024 Overall GRAND TOTAL	Distribution of Caseload	d		Chang	ge*	Percentage (%) of Caselo	oad	
2,287 -42 -15.55	Criminal	726 710	32% 31%	9.5% ▲ -44.1% ▼	+63 -561	Criminal Traffic	2023 24.5% 46.9%	2024 31.7% 31.0%
2024	Civil	683	30%	14.0% ▲	+84	Civil	22.1%	29.9%
2023	Civil Commitments	168	7%	-4.0% ▼	-7	Civil Commitments	6.5%	7.3%
	GRAND TOTAL	2,287	100%	-15.5% ▼	-421	GRAND TOTAL	100%	100%

Dispositions by Division & Code

Division	Con Ton Brandation					
	Case Type Description	Code	Summary	Change	% Change	Absolute Change
Criminal	Misdemeanor	M	377	▼	-2.8%	-11
Criminal	Felony	F	230	A	+32.2%	+56
	Capias	CA	92	A	+22.7%	+17
	Show Cause	SC	20	A	+53.8%	+7
	Civil Violation	CV	5	▼	-58.3%	-7
	Restricted Operators License	RL	2	A	+100.0%	+1
	Total		726	A	9.5%	+63
Traffic	Infraction	I	556	▼	-45.7%	-467
Haine	Misdemeanor	M	137	▼	-37.2%	-81
	Capias	CA	16	▼	-36.0%	-9
	Felony	F	1	▼	-66.7%	-2
	Show Cause	SC	0		-100.0%	-2
	Total		710	▼	-44.1%	-561
Civil	Warrant in Debt	WD	314	A	+29.8%	+72
CIVII	Garnishment	GA	156	A	+25.8%	+32
	Show Cause	SC	74	A	+362.5%	+58
	Other	OT	46	▼	-30.3%	-20
	Unlawful Detainer	UD	26	▼	-31.6%	-12
	Protective Order	PO	23	▼	-25.8%	-8
	Preliminary Protective Order	PP	17	▼	-15.0%	-3
	Impoundment	IM	14	▼	-62.2%	-23
	Detinue	DT	6	▼	-53.8%	-7
	Admin License	AL	3	▼	-72.7%	-8
	Interrogatory	IN	1	\leftrightarrow		-
	Overweight	OC	1	A	-	+1
	Petition-Restore Arms	PR	1	A	-	+1
	Restricted Operators License	RL	1		-	+1
	Total		683	A	14.0%	+84
Civil	Mental Commitment	MC	105	A	+29.6%	+24
Commitments	Temporary Detention Order	TD	42	▼	-27.6%	-16
	Emergency Custody Order	EC	17	▼	-45.2%	-14
	Other	OT	4	▼	-20.0%	-1
	Total		168	▼	-4.0%	-7
	GRAND TOTAL		2,287	▼	-15.5%	-421

Category	Summary	Change	% Change	Absolute Change
Felony	231	▼	+30.5%	+54
Garnishment	157	A	+25.6%	+32
General Civil	327	A	+21.1%	+57
Infraction/Civil Violation	562	A	-45.7%	-473
Involuntary Civil Commitments	4	▼	-20.0%	-1
Landlord /Tenant	26	▼	-31.6%	-12
Misdemeanor	517	A	-14.8%	-90
Other	423	A	+5.8%	+23
Protective Orders	40	▼	-21.6%	-11

 $[\]ensuremath{^{\star}}$ Compared to same time period as previous year

^{**} Case Type Categories are defined in the 2017 Virginia Judicial Workload Assessment

The data reported reflect the case management system. The case types reported may not necessitate judicial involvement.

DickensonDistrict: 29 FIPS: 051

January 2024 thru December 2024 Dispositions (Compared to January 2023 thru December 2023)

GRAND TOTAL 2,287 ▼ -15.5% -421

The data reported reflect the case management system. The case types reported may not necessitate judicial involvement.

3/5/2025 1:00:34PM Source: SCV-SQL-Information

January 2024 thru December 2024 Dispositions (Compared to January 2023 thru December 2023)

Russell
District: 29 FIPS: 167

2024 Overall GRAND TOTAL Distribution of Caseload Change* Percentage (%) of Caseload 2024 23.4% 2023 21.7% -432 23% +12 **Criminal** 1,475 0.8% Criminal 6,315 -6.4% 45% -665 44.9% 2,838 -19.0% **T** 51.9% Civil Civil 1,656 26% 24.1% ▲ +322 19.8% 26.2% 2024 ■ **Civil Commitments** 5% -22.6% **▼** -101 2023 **Civil Commitments** 6.6% 5.5% 346 **GRAND TOTAL** 100% 6,315 -6.4% **T** -432 **GRAND TOTAL** 100% 100%

Dispositions by Division & Code

D1 1.1.	Contract Contract	6 :			0.4	
Division	Case Type Description	Code	Summary	Change	% Change	Absolute Change
Criminal	Misdemeanor	M	620	A	+17.6%	+93
	Felony	F	404	▼	-13.5%	-63
	Show Cause	SC	292	▼	-6.1%	-19
	Capias	CA	136	▼	-5.6%	-8
	Civil Violation	CV	23	<u> </u>	+64.3%	+9
	Total		1,475		0.8%	+12
Traffic	Infraction	I	1,449	▼	-26.4%	-519
Harric	Show Cause	SC	831	▼	-12.9%	-123
	Misdemeanor	M	441	▼	-1.1%	-5
	Capias	CA	86	▼	-20.4%	-22
	Felony	F	21	A	+50.0%	+7
	Civil Violation	CV	5	▼	-50.0%	-5
	Restricted Operators License	RL	4	A	+33.3%	+1
	Motion	MO	1_		-	+1
	Total		2,838	▼	-19.0%	-665
Civil	Warrant in Debt	WD	934	A	+44.4%	+287
CIVII	Garnishment	GA	332	A	+2.8%	+9
	Other	ОТ	119	A	+17.8%	+18
	Preliminary Protective Order	PP	72	A	+41.2%	+21
	Unlawful Detainer	UD	57	▼	-26.0%	-20
	Bond Forfeiture	BF	49	▼	-18.3%	-11
	Protective Order	PO	31	A	+72.2%	+13
	Overweight	OC	15	\leftrightarrow		-
	Admin License	AL	13	A	+85.7%	+6
	Detinue	DT	11	\Leftrightarrow		-
	Impoundment	IM	10	A	+66.7%	+4
	Abstract	AJ	5	▼	-54.5%	-6
	Petition-Restore Arms	PR	3	A	+200.0%	+2
	Interrogatory	IN	2	\leftrightarrow		-
	Motion for Judgment	MJ	1	A	-	+1
	Show Cause	SC	1	▼	-66.7%	-2
	Tenants Assertion	TA	1	A	-	+1
	Counter Claim	CC	0	▼	-100.0%	-1
	Total		1,656	<u> </u>	24.1%	+322
Civil	Mental Commitment	MC	252	▼	-28.4%	-100
Commitments	Temporary Detention Order	TD	47	▼	-16.1%	-9
Committeerts	Emergency Custody Order	EC	35	A	+9.4%	+3
	Other	ОТ	12	A	+71.4%	+5
	Total		346	▼	-22.6%	-101
	GRAND TOTAL		6,315	▼	-6.4%	-432

Category	Summary	Change	% Change	Absolute Change
Felony	425	A	-11.6%	-56
Garnishment	334	A	+2.8%	+9
General Civil	961	A	+45.2%	+299
Infraction/Civil Violation	1,492	▼	-25.7%	-515

^{*} Compared to same time period as previous year

^{**} Case Type Categories are defined in the 2017 Virginia Judicial Workload Assessment

The data reported reflect the case management system. The case types reported may not necessitate judicial involvement.

CPSS - GCMS CASELOAD STATISTICS OF THE GENERAL DISTRICT COURTS January 2024 thru December 2024 Dispositions (Compared to January 2023 thru December 2023)				Russell FIPS: 167	
Involuntary Civil Commitments Landlord /Tenant	12 58	A	+71.4% -24.7%	+5 -19	
Misdemeanor	1,065	A	+9.1%	+89	
Other	1,865	A	-13.0%	-278	
Protective Orders	103	A	+49.3%	+34	

GRAND TOTAL

6,315

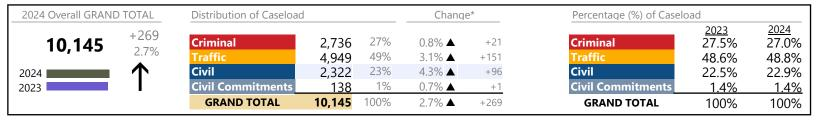
-6.4%

3/5/2025 1:00:34PM

Tazewell

January 2024 thru December 2024 Dispositions (Compared to January 2023 thru December 2023)

District: 29 FIPS: 185



Dispositions by Division & Code

Division	Case Type Description	Code	Summary	Change	% Change	Absolute Change
Criminal	Misdemeanor	M	1,711	A	+5.6%	+90
Criminal	Felony	F	583	▼	-2.7%	-16
	Capias	CA	282	▼	-15.3%	-51
	Civil Violation	CV	108	▼	-0.9%	-1
	Show Cause	SC	50	▼	-5.7%	-3
	Restricted Operators License	RL	2		_	+2
	Total		2,736	A	0.8%	+21
Traffic	Infraction	I	3,914	A	+2.3%	+87
Haine	Misdemeanor	M	932	A	+6.3%	+55
	Capias	CA	70	A	+16.7%	+10
	Felony	F	18	▼	-10.0%	-2
	Show Cause	SC	9	▼	-18.2%	-2
	Civil Violation	CV	4	A	+300.0%	+3
	Restricted Operators License	RL	2	\leftrightarrow		-
	Total		4,949	A	3.1%	+151
Civil	Warrant in Debt	WD	965	A	+28.0%	+211
Civii	Garnishment	GA	539	▼	-2.2%	-12
	Unlawful Detainer	UD	221	▼	-9.1%	-22
	Other	OT	211	▼	-0.9%	-2
	Bond Forfeiture	BF	88	▼	-20.0%	-22
	Preliminary Protective Order	PP	81	A	+19.1%	+13
	Detinue	DT	79	▼	-31.9%	-37
	Protective Order	PO	42	A	+75.0%	+18
	Impoundment	IM	34	▼	-35.8%	-19
	Admin License	AL	26	▼	-33.3%	-13
	Abstract	AJ	12	\leftrightarrow		-
	Show Cause	SC	7	▼	-22.2%	-2
	Interrogatory	IN	6	▼	-53.8%	-7
	Petition-Restore Arms	PR	5	A	+400.0%	+4
	Motion for Judgment	MJ	3	▼	-70.0%	-7
	Counter Claim	CC	1	▼	-80.0%	-4
	Petition to Require Blood Test	BT	1	A	-	+1
	Tenants Assertion	TA	1	▼	-75.0%	-3
	Overweight	OC	0		-100.0%	-1
	Total		2,322	A	4.3%	+96
Civil	Temporary Detention Order	TD	83	▼	-7.8%	-7
Commitments	Emergency Custody Order	EC	53	A	+23.3%	+10
	Medical Emergency Temporary Detention Order	MT	1	\leftrightarrow		-
	Mental Commitment	MC	1	▼	-66.7%	-2
	Total		138	A	0.7%	+1
	GRAND TOTAL		10,145	A	2.7%	+269

Category	Summary	Change	% Change	Absolute Change
Felony	601	▼	-2.9%	-18
Garnishment	545	▼	-3.4%	-19
General Civil	1,061	A	+18.4%	+165

^{*} Compared to same time period as previous year

^{**} Case Type Categories are defined in the 2017 Virginia Judicial Workload Assessment

The data reported reflect the case management system. The case types reported may not necessitate judicial involvement.

Т	azewell
District: 29	FIPS: 185

January 2024 thru December 2024 Dispositions (Compared to January)	2023 thru December 2023)
--	--------------------------

Infraction/Civil Violation	4,026	A	+2.2%	+88
Landlord /Tenant	222	▼	-10.1%	-25
Misdemeanor	2,647	A	+5.9%	+147
Other	920	A	-9.8%	-100
Protective Orders	123	A	+33.7%	+31
GRAND TOTAL	10,145	A	2.7%	+269

Lee District: 30 FIPS: 105

January 2024 thru December 2024 Dispositions (Compared to January 2023 thru December 2023)

2024 Overall GRAND TOTAL Distribution of Caseload Change* Percentage (%) of Caseload 2024 20.1% 2023 24.6% -225 20% -294 Criminal 1,070 -21.6% **T** Criminal -4.1% 60% 59.6% 3,175 -3.6% **▼** -117 59.3% Civil Civil 1,025 19% 23.3% 🔺 +194 15.0% 19.2% 2024 ■ **Civil Commitments** 1% -11.9% **▼** 59 -8 **Civil Commitments** 1.2% 2023 <u>1.1%</u> **GRAND TOTAL** 5,329 100% -225 -4.1% **▼ GRAND TOTAL** 100% 100%

Dispositions by Division & Code

Division	Case Type Description	Code	Summary	Change	% Change	Absolute Change
Cuiroinal	Misdemeanor	M	663	▼	-11.4%	-85
Criminal	Felony	F	271	▼	-30.5%	-119
	Capias	CA	81	▼	-32.5%	-39
	Show Cause	SC	40	▼	-38.5%	-25
	Civil Violation	CV	14	▼	-65.0%	-26
	Restricted Operators License	RL	1	\leftrightarrow		-
	Total		1,070	▼	-21.6%	-294
Traffic	Infraction	I	2,581	▼	-3.9%	-105
Hailic	Misdemeanor	M	530	A	+0.4%	+2
	Capias	CA	32	▼	-15.8%	-6
	Show Cause	SC	20	▼	-25.9%	-7
	Felony	F	9	▼	-10.0%	-1
	Restricted Operators License	RL	2	\Leftrightarrow		-
	Civil Violation	CV	1_	\leftrightarrow		
	Total		3,175	▼	-3.6%	-117
Civil	Warrant in Debt	WD	448	A	+62.3%	+172
CIVII	Garnishment	GA	216	A	+4.9%	+10
	Other	OT	123	A	+25.5%	+25
	Unlawful Detainer	UD	73	▼	-11.0%	-9
	Preliminary Protective Order	PP	71	A	+31.5%	+17
	Protective Order	PO	58	A	+18.4%	+9
	Detinue	DT	10	▼	-16.7%	-2
	Admin License	AL	5	A	+150.0%	+3
	Impoundment	IM	5	▼	-16.7%	-1
	Overweight	OC	5	▼	-72.2%	-13
	Interrogatory	IN	3	A	+200.0%	+2
	Show Cause	SC	3	▼	-78.6%	-11
	Motion for Judgment	MJ	2	\leftrightarrow		-
	Restricted Operators License	RL	2	A	-	+2
	Capias	CA	1	↔	100.00	-
	Abstract	AJ	0	▼	-100.0%	-5
	Petition-Restore Arms	PR	0		-100.0%	-4
	Tenants Assertion	TA	1 005	V	-100.0%	-1
	Total		1,025		23.3%	+194
Civil	Emergency Custody Order	EC	38		-2.6%	-1
Commitments	Temporary Detention Order	TD	21	▼	-22.2%	-6
	Medical Emergency Custody Order	ME	0		-100.0%	-1
	Total		59	▼	-11.9%	-8
	GRAND TOTAL		5,329	▼	-4.1%	-225

Category	Summary	Change	% Change	Absolute Change
Felony	280	▼	-30.0%	-120
Garnishment	219	A	+5.8%	+12
General Civil	466	▼	+55.3%	+166
Infraction/Civil Violation	2,601	▼	-5.2%	-144
Landlord /Tenant	73	▼	-12.0%	-10

 $[\]ensuremath{^{*}}$ Compared to same time period as previous year

^{**} Case Type Categories are defined in the 2017 Virginia Judicial Workload Assessment

The data reported reflect the case management system. The case types reported may not necessitate judicial involvement.

CPSS - GCMS CASELOAD STATISTICS OF	THE GENERAL DISTRICT COURTS
------------------------------------	-----------------------------

GRAND TOTAL

January 2024 thru December 2024 Dispositions (Compared to January 2023 thru December 2023) District: 30 FIPS: 105 Misdemeanor 1,198 -6.3% -81 Other 363 -16.9% -74 **Protective Orders** 129 +26 +25.2% lack

5,329

3/5/2025 1:00:34PM

Lee

-225

-4.1%

Scott

January 2024 thru December 2024 Dispositions (Compared to January 2023 thru December 2023)

District: 30 FIPS: 169

2024 Overall GRAND	TOTAL	Distribution of Caseload		Change* Percentage (%) of Caseload		oad			
7,610	+500	Criminal Traffic	1,208	16% 73%	-16.3% ▼ 12.6% ▲	-235 +624	Criminal Traffic	2023 20.3%	2024 15.9%
2024	1	Civil	5,579 783	10%	13.6% ▲	+94	Civil	69.7% 9.7%	73.3% 10.3%
2023	I	Civil Commitments	7, 610	1% 100%	73.9% ▲ 7.0% ▲	+17	Civil Commitments GRAND TOTAL	<u>0.3%</u> 100%	<u>0.5%</u> 100%

Dispositions by Division & Code

Division	Case Type Description	Code	Summary	Change	% Change	Absolute Change
Criminal	Misdemeanor	M	679	▼	-11.5%	-88
Criminai	Felony	F	367	▼	-19.7%	-90
	Capias	CA	90	▼	-30.2%	-39
	Show Cause	SC	39	▼	-27.8%	-15
	Civil Violation	CV	33	\leftrightarrow		-
	Restricted Operators License	RL	0	▼	-100.0%	-3
	Total		1,208	▼	-16.3%	-235
Traffic	Infraction	I	4,594	A	+17.3%	+677
Hallic	Misdemeanor	M	927	▼	-1.4%	-13
	Show Cause	SC	22	▼	-21.4%	-6
	Capias	CA	20	▼	-54.5%	-24
	Felony	F	11	▼	-38.9%	-7
	Civil Violation	CV	5	▼	-37.5%	-3
	Total		5,579	A	12.6%	+624
Civil	Warrant in Debt	WD	380	A	+45.6%	+119
Civii	Garnishment	GA	244	A	+27.1%	+52
	Other	OT	49	▼	-36.4%	-28
	Unlawful Detainer	UD	35	▼	-41.7%	-25
	Preliminary Protective Order	PP	31	▼	-24.4%	-10
	Admin License	AL	12	A	+33.3%	+3
	Protective Order	PO	12	▼	-20.0%	-3
	Detinue	DT	10	A	+100.0%	+5
	Restricted Operators License	RL	4	▼	-33.3%	-2
	Abstract	AJ	3	A	+200.0%	+2
	Impoundment	IM	1	▼	-88.9%	-8
	Overweight	OC	1	▼	-66.7%	-2
	Petition-Restore Arms	PR	1	A	-	+1
	Emergency Substantial Risk Order	SR	0	▼	-100.0%	-1
	Interrogatory	IN	0	▼	-100.0%	-5
	Motion for Judgment	MJ	0	▼	-100.0%	-1
	Show Cause	SC	0		-100.0%	-3
	Total		783	A	13.6%	+94
Civil	Emergency Custody Order	EC	21	A	+50.0%	+7
Commitments	Temporary Detention Order	TD	18	A	+100.0%	+9
Commitments	Mental Commitment	MC	1	A	-	+1
	Total		40	A	73.9%	+17
			7,610	*		+500

Category	Summary	Change	% Change	Absolute Change
Felony	378	▼	-20.4%	-97
Garnishment	244	▼	+23.9%	+47
General Civil	395	A	+43.6%	+120
Infraction/Civil Violation	4,633	▼	+17.0%	+672
Landlord /Tenant	35	▼	-41.7%	-25
Misdemeanor	1,610	▼	-6.2%	-106

^{*} Compared to same time period as previous year

^{**} Case Type Categories are defined in the 2017 Virginia Judicial Workload Assessment

January 2024 thru December 2024 Dispositions (Compared to January 2023 thru December 2023)

Scott
District: 30 FIPS: 169

 New to Workload Study
 0
 ▼
 -100.0%
 -1

 Other
 272
 ▲
 -26.3%
 -97

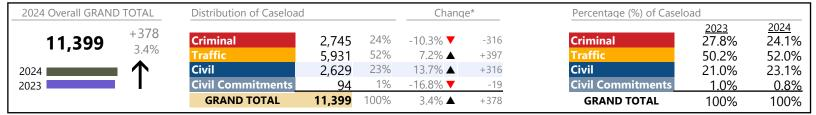
 Protective Orders
 43
 ▼
 -23.2%
 -13

GRAND TOTAL 7,610 ▲ 7.0% +500

Wise

January 2024 thru December 2024 Dispositions (Compared to January 2023 thru December 2023)

District: 30 FIPS: 195



Dispositions by Division & Code

	GRAND TOTAL		11,399	A	3.4%	+378
	Total		94	V	-16.8%	-19
	Petition	PT	0		-100.0%	-1
	Other	ОТ	1	A	-	+1
	Mental Commitment	MC	1	▼	-94.4%	-17
	Medical Emergency Custody Order	ME	1	A	_	+1
Commitments	Medical Emergency Temporary Detention Order	MT	2	A	-	+2
		TD	35	▼	-5.4%	-2
Civil	Emergency Custody Order	EC	54	▼	-5.3%	-3
	Total		2,629	A	13.7%	+316
	Petition-Restore Arms	PR	Ó	▼	-100.0%	-3
	Capias	CA	1	<u> </u>	-94.1%	-16
	Restricted Operators License	RL	3	· ▼	-25.0%	-1
	Overweight	OC	3	-	-76.9%	-10
	Tenants Assertion	TA	6	_	+200.0%	+4
	Interrogatory	IN	6	Ā	_	+6
	Abstract	AJ	6	A	_	+6
	Motion for Judgment	MJ	7	\leftrightarrow	00.070	-
	Bond Forfeiture	BF	8	. v	-60.0%	-12
	Impoundment	IM	23 17	-	-51.4%	-18
	Admin License	AL	23	× A	+76.9%	+10
	Detinue	DT	26 27	Ť	-12.5%	-8
	Show Cause	SC	o5 28	—	-12.5%	+23 -4
	Protective Order	PO	85 85	1	+41.7%	+25
	Preliminary Protective Order	PP	93	Ă	+4.5%	+4
	Unlawful Detainer	UD	269 245	Ť	-16.4%	-33 -48
	Other	OT	269	-	-11.5%	-35
Civil	Garnishment	GA	727	A	+8.0%	+502
	Warrant in Debt	WD	1,075		+50.8%	+362
	Total		5,931	A	7.2%	+397
	Civil Violation	CV	2	\leftrightarrow	1 0.5 /6	-
	Felony	F	17	À	+6.3%	+1
	Capias	CA	65	Ť	-13.3%	-10
	Show Cause	SC	1,421 75	•	-14.8%	-13
Traffic	Infraction Misdemeanor	I M	4,351	A	+9.9%	+392
				•	+9.9%	+392
	Total		2,745	<u> </u>	-10.3%	-316
	Civil Violation	CV	30	<u> </u>	-21.1%	-8
	Show Cause	SC	209	. ·	-0.5%	-1
	Capias	CA	350	▼	-14.8%	-61
Criminal	Felony	F	400	· ·	-29.6%	-168
	Misdemeanor	M	1,756	▼	-4.3%	-78
Division	Case Type Description	Code	Summary	Change	% Change	Absolute Change

Category	Summary	Change	% Change	Absolute Change
Felony	417	▼	-28.6%	-167
Garnishment	733	A	+8.9%	+60

 $[\]ensuremath{^{*}}$ Compared to same time period as previous year

^{**} Case Type Categories are defined in the 2017 Virginia Judicial Workload Assessment

The data reported reflect the case management system. The case types reported may not necessitate judicial involvement.

CPSS - GCMS CASELOAD STATISTICS OF THE GENERAL DISTRI	ICT COURTS
---	------------

January 2024 thru December 2024 Dispositions (Compared to January 2023 thru December 2023)

District: 30 FIPS: 195

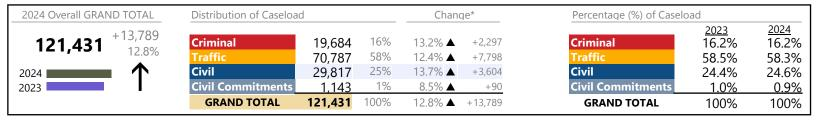
Wise

General Civil	1,146	▼	+39.9%	+327
Infraction/Civil Violation	4,386	•	+9.3%	+374
Involuntary Civil Commitments	1			0
Landlord /Tenant	251	A	-14.9%	-44
Misdemeanor	3,180	▼	-1.6%	-52
Other	1,107	A	-11.9%	-149
Protective Orders	178	A	+19.5%	+29
GRAND TOTAL	11,399	A	3.4%	+378

Prince William

January 2024 thru December 2024 Dispositions (Compared to January 2023 thru December 2023)

District: 31 FIPS: 153



Dispositions by Division & Code

Division	Case Type Description	Code	Summary	Change	% Change	Absolute Change
Criminal	Misdemeanor	M	9,923	A	+10.7%	+957
Criminal	Felony	F	4,633	A	+8.5%	+362
	Capias	CA	3,628	A	+27.7%	+787
	Show Cause	SC	920	A	+15.0%	+120
	Civil Violation	CV	580	A	+13.9%	+71
	Total		19,684	A	13.2%	+2,297
Traffic	Infraction	I	57,703	A	+12.9%	+6,613
Hairie	Misdemeanor	M	12,197	A	+8.8%	+991
	Capias	CA	262	A	+26.6%	+55
	Civil Violation	CV	229	A	+83.2%	+104
	Felony	F	196	▼	-9.7%	-21
	Other	0	119	A	+98.3%	+59
	Show Cause	SC	60	A	+1.7%	+1
	Restricted Operators License	RL	21		-16.0%	-4
	Total		70,787		12.4%	+7,798
Civil	Warrant in Debt	WD	13,100	A	+34.2%	+3,341
Civii	Garnishment	GA	7,805	A	+8.8%	+633
	Unlawful Detainer	UD	4,635	▼	-2.5%	-119
	Admin License	AL	923	▼	-5.6%	-55
	Other	ОТ	558	▼	-6.1%	-36
	Zoning Violation	ZO	524	▼	-10.3%	-60
	Show Cause	SC	458	▼	-12.3%	-64
	Preliminary Protective Order	PP	455	A	+0.4%	+2
	Protective Order	PO	382	▼	-0.3%	-1
	Interrogatory	IN	326	▼	-12.1%	-45
	Abstract	AJ	252	A	+19.4%	+41
	Impoundment	IM	161	A	+9.5%	+14
	Overweight	OC	56	▼	-17.6%	-12
	Detinue	DT	43	▼	-25.9%	-15
	Counter Claim	CC	37	▼	-19.6%	-9
	Tenants Assertion	TA	34	_	+3.0%	+1
	Motion for Judgment	MJ	19	V	-17.4%	-4
	Capias	CA	12	▼	-47.8%	-11
	Bond Forfeiture	BF	11	_	+57.1%	+4
	Motor Carrier	MC	10	V	-23.1%	-3
	Petition-Restore Arms	PR	8	<u> </u>	+14.3%	+1
	Third Party Claim	TH	5	<u> </u>	+150.0%	+3
	Petition to Require Blood Test	BT	2		75.00/	+2
	Restricted Operators License	RL	1	<u> </u>	-75.0%	-3
	Mechanic's Lien	ML	0	<u> </u>	-100.0%	
	Total		29,817		13.7%	+3,604
Civil	Temporary Detention Order	TD	545	A	+7.7%	+39
Commitments	Mental Commitment	MC	457		+23.2%	+86
	Emergency Custody Order	EC	121		-22.4%	-35
	Petition	PT	16	_	+220.0%	+11
	Medical Emergency Custody Order	ME	2		-66.7%	-4
	Medical Emergency Temporary Detention Order	MT	2		-71.4%	-5
	Other	ОТ	0	<u> </u>	-100.0%	-2
	Total		1,143		8.5%	+90
	GRAND TOTAL		121,431	A	12.8%	+13,789

 $[\]ensuremath{^{*}}$ Compared to same time period as previous year

^{**} Case Type Categories are defined in the 2017 Virginia Judicial Workload Assessment

The data reported reflect the case management system. The case types reported may not necessitate judicial involvement.

January 2024 thru December 2024 Dispositions (Compared to January 2023 thru December 2023)

Prince William
District: 31 FIPS: 153

Category	Summary	Change	% Change	Absolute Change
Felony	4,829	▼	+7.6%	+341
Garnishment	8,131	▼	+7.8%	+588
General Civil	13,503	▼	+32.8%	+3,332
Infraction/Civil Violation	58,697	A	+13.2%	+6,832
Involuntary Civil Commitments	16	A	+128.6%	+9
Landlord /Tenant	4,669	A	-2.5%	-118
Misdemeanor	22,666	▼	+9.0%	+1,881
Other	8,083	A	+12.9%	+923
Protective Orders	837	A	+0.1%	+1
GRAND TOTAL	121 431		12.8%	+13 789

Accomack

January 2024 thru December 2024 Dispositions (Compared to January 2023 thru December 2023)

District: 32 FIPS: 001 2023 8.8% 2024 7.8%



Dispositions by Division & Code

Division	Case Type Description	Code	Summary	Change	% Change	Absolute Change
Criminal	Misdemeanor	M	790	A	+13.3%	+93
	reiony	F	218	▼	-27.6%	-83
	Show Cause	SC	77	▼	-1.3%	-1
	Capias	CA	60	▼	-18.9%	-14
	Civil Violation	CV	21	▼	-8.7%	-2
	Total		1,166	▼	-0.6%	-7
Traffic	Infraction	I	7,983	A	+12.8%	+904
Haine	Misdemeanor	M	2,759	A	+47.6%	+890
	Capias	CA	63	A	+12.5%	+7
	Felony	F	23	A	+64.3%	+9
	Show Cause	SC	21	A	+10.5%	+2
	Civil Violation	CV	2	\leftrightarrow		_
	Total		10,851	A	20.0%	+1,812
Civil	Warrant in Debt	WD	1,230	▼	-2.3%	-29
Civii	Garnishment	GA	1,134	A	+0.6%	+7
	Unlawful Detainer	UD	166	▼	-21.7%	-46
	Other	OT	131	A	+2.3%	+3
	Detinue	DT	95	A	+6.7%	+6
	Preliminary Protective Order	PP	49	▼	-10.9%	-6
	Protective Order	PO	39	▼	-31.6%	-18
	Admin License	AL	31	A	+24.0%	+6
	Abstract	AJ	25	▼	-24.2%	-8
	Impoundment	IM	15	A	+50.0%	+5
	Overweight	OC	11	▼	-77.6%	-38
	Counter Claim	CC	3	▼	-57.1%	-4
	Interrogatory	IN	3	A	+50.0%	+1
	Capias	CA	2	A	-	+2
	Motion for Judgment	MJ	2	A	_	+2
	Tenants Assertion	TA	2	\Leftrightarrow		_
	Restricted Operators License	RL	1	▼	-50.0%	-1
	Show Cause	SC	1	\leftrightarrow		-
	Third Party Claim	TH	1	\Leftrightarrow		-
	Total	-	2,941	▼	-3.9%	-118
Civil	Temporary Detention Order	TD	59	▼	-3.3%	-2
Commitmen	Emergency Custody Order	EC	26	A	+23.8%	+5
	Mental Commitment	MC	1	\leftrightarrow		-
	Total		86	A	3.6%	+3
			45.044		10.70/	1.000

Dispositions by Major Case Category**

GRAND TOTAL

Category	Summary	Change	% Change	Absolute Change
Felony	241	A	-23.5%	-74
Garnishment	1,137	A	+0.7%	+8
General Civil	1,335	A	-1.5%	-20
Infraction/Civil Violation	8,017	▼	+12.1%	+864
Landlord /Tenant	168	▼	-21.5%	-46
Misdemeanor	3,550	A	+38.2%	+982

15,044

12.7%

+1,690

^{*} Compared to same time period as previous year

^{**} Case Type Categories are defined in the 2017 Virginia Judicial Workload Assessment

The data reported reflect the case management system. The case types reported may not necessitate judicial involvement.

Accomack
District: 32 FIPS: 001

January 2024 thru December 2024 Dispositions (Compared to January 2023 thru December 2023)

Other	508	A		0
Protective Orders	88	▼	-21.4%	-24
GRAND TOTAL	15,044	A	12.7%	+1,690

Northampton District: 32 FIPS: 131

January 2024 thru December 2024 Dispositions (Compared to January 2023 thru December 2023)

 Percentage (%) of Caseload

 Criminal
 2023
 2024

 Traffic
 94.3%
 94.9%

 Civil
 3.1%
 2.7%

0.2%

100%

0.1%

100%

Civil Commitments

GRAND TOTAL

2024 Overall GRAN	D TOTAL
30,430	+1,337 4.6%
2024 2023	1

Distribution of Caseloa	ad		Chanc	le*
Criminal	720	2%	-1.9% ▼	-14
Traffic	28,873	95%	5.3% ▲	+1,452
Civil	818	3%	-8.1% ▼	-72
Civil Commitments	19	0%	-60.4% T	-29
GRAND TOTAL	30,430	100%	4.6% ▲	+1,337

Dispositions by Division & Code

Division	Case Type Description	Code	Summary	Change	% Change	Absolute Change
Criminal	Misdemeanor	M	462	▼	-0.9%	-4
Criminal	Felony	F	167	A	+1.8%	+3
	Show Cause	SC	37	▼	-19.6%	_G
	Capias	CA	27	▼	-43.8%	-21
	Civil Violation	CV	27		+170.0%	+17
	Total		720	▼	-1.9%	-14
Traffic	Infraction	I	24,076	A	+5.0%	+1,152
Hailic	Misdemeanor	M	4,652	A	+7.0%	+304
	Capias	CA	105	▼	-12.5%	-15
	Show Cause	SC	28	A	+64.7%	+11
	Felony	F	12	\leftrightarrow		-
	Total		28,873	A	5.3%	+1,452
Civil	Warrant in Debt	WD	360	A	+3.4%	+12
CIVII	Garnishment	GA	269	▼	-12.1%	-37
	Unlawful Detainer	UD	64	▼	-14.7%	-11
	Other	OT	50	▼	-34.2%	-26
	Admin License	AL	20	A	+11.1%	+2
	Preliminary Protective Order	PP	20	A	+66.7%	+8
	Protective Order	PO	17	A	+30.8%	+4
	Detinue	DT	6	\leftrightarrow		-
	Abstract	AJ	5	▼	-72.2%	-13
	Impoundment	IM	5	▼	-54.5%	-6
	Interrogatory	IN	2	▼	-50.0%	-2
	Bond Forfeiture	BF	0	▼	-100.0%	-1
	Overweight	OC	0	▼	-100.0%	-1
	Show Cause	SC	0		-100.0%	-1
	Total		818	▼	-8.1%	-72
Civil	Temporary Detention Order	TD	13	▼	-62.9%	-22
Commitments	Emergency Custody Order	EC	6	▼	-45.5%	-5
	Mental Commitment	MC	0	▼	-100.0%	-1
	Other	ОТ	0		-100.0%	-1
	Total		19	▼	-60.4%	-29
	GRAND TOTAL		30,430		4.6%	+1,337

Category	Summary	Change	% Change	Absolute Change
Felony	179	A	+1.7%	+3
Garnishment	271	▼	-12.6%	-39
General Civil	369	A	+3.4%	+12
Infraction/Civil Violation	24,103	A	+5.1%	+1,168
Involuntary Civil Commitments	0	▼	-100.0%	-1
Landlord /Tenant	64	▼	-14.7%	-11
Misdemeanor	5,114	A	+6.2%	+300
Other	293	▼	-26.8%	-107
Protective Orders	37	A	+48.0%	+12

^{*} Compared to same time period as previous year

^{**} Case Type Categories are defined in the 2017 Virginia Judicial Workload Assessment

The data reported reflect the case management system. The case types reported may not necessitate judicial involvement.

January 2024 thru December 2024 Dispositions (Compared to January 2023 thru December 2023)

Northampton

District: 32 FIPS: 131

30,430 +1,337 **GRAND TOTAL** 4.6%

* Compared to same time period as previous year

** Case Type Categories are defined in the 2017 Virginia Judicial Workload Assessment

The data reported reflect the case management system. The case types reported may not necessitate judicial involvement.