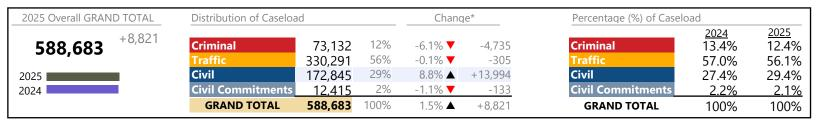
Virginia

January 2025 thru March 2025 Filings (Compared to January 2024 thru March 2024)



Filings by Division & Code

Division	Case Type Description	Code	Summary	Change	% Change	Absolute Change
Criminal	Misdemeanor	M	41,614	▼	-6.8%	-3,047
Criminai	Felony	F	19,943	▼	-5.7%	-1,216
	Capias	CA	6,356	▼	-5.1%	-34(
	Show Cause	SC	3,446	A	+3.5%	+115
	Civil Violation	CV	1,707	▼	-12.4%	-242
	Motion	MO	33	▼	-26.7%	-12
	Restricted Operators License	RL	33	A	+26.9%	+ 7
	Total	-	73,132	▼	-6.1%	-4,735
Traffic	Infraction	I	260,060	A	+0.2%	+405
Hailic	Misdemeanor	M	63,169	▼	-0.1%	-46
	Capias	CA	2,150	▼	-11.0%	-266
	Show Cause	SC	1,578	▼	-14.8%	-274
	Civil Violation	CV	1,282	A	+16.7%	+183
	Felony	F	1,019	▼	-3.7%	-39
	Other	0	906	▼	-11.9%	-122
	Motion	MO	84	V	-27.0%	-31
	Restricted Operators License	RL	43	▼	-72.8%	-115
	Total		330,291	▼	-0.1%	-305
Civil	Warrant in Debt	WD	74,603	A	+35.9%	+19,709
CIVII	Garnishment	GA	47,664	A	+12.0%	+5,117
	Unlawful Detainer	UD	27,495	▼	-27.0%	-10,171
	Other	OT	4,585	▼	-2.6%	-120
	Admin License	AL	2,973	▼	-4.0%	-123
	Preliminary Protective Order	PP	2,790	V	-1.6%	-46
	Protective Order	PO	2,154	~	-1.9%	-42
	Show Cause	SC	1,947	<u> </u>	+14.9%	+253
	Detinue	DT	1,541	<u> </u>	-18.8%	-357
	Interrogatory	IN	1,429	<u> </u>	+2.1%	+30
	Abstract	AJ	1,371	-	-3.0%	-42
	Motion for Judgment	MJ	1,318	<u> </u>	-9.4%	-137
	Impoundment	IM	939	Ť	-2.6%	-25
	Bond Forfeiture	BF	872	· ·	-9.2%	-88
	Zoning Violation	ZO	374	· ·	-2.6%	-10
	Tenants Assertion	TA		Y	+39.1%	+77
		OC	274	_		
	Overweight		160	<u> </u>	+15.1%	+21
	Counterclaim	CC	144	V	-23.4%	-44
	Capias	CA	66		10.10/	-
	Petition-Restore Arms	PR	47	V	-16.1%	-9
	Motor Carrier	MC	39	A	+39.3%	+11
	Interrogatory-Not	IC	34	A	+3.0%	+1
	Third Party Claim	TH	15		+66.7%	+6
	Restricted Operators License	RL	7	V	-36.4%	-4
	Crossclaim	CR	1	▼	-85.7%	-6
	Emergency Substantial Risk Order	SR	1	\Leftrightarrow		-
	Mechanic's Lien	ML	1	\leftrightarrow		-
	Petition to Require Blood Test	ВТ	1	▼	-66.7%	-2
	Detinue Seizure	DZ	0	▼	-100.0%	-4
	Distress Seizure	DS	0	▼	-100.0%	-1
	Total		172,845	A	8.8%	+13,994
il Commite	Mental Commitment	MC	5,385	A	+0.9%	+46

^{*} Compared to same time period as previous year

The data reported reflect the case management system. The case types reported may not necessitate judicial involvement.

^{**} Case Type Categories are defined in the 2017 Virginia Judicial Workload Assessment

Virginia

-973

-88

+8,821

-2.6%

-1.7%

1.5%

January 2025 thru March 2025 Filings (Compared to January 2024 thru March 2024)

			Summary	Change	% Change	Absolute Change
Civil	Temporary Detention Order	TD	3,970	▼	-2.5%	-102
	Emergency Custody Order	EC	1,779	▼	-5.3%	-100
Commitments	Other	ОТ	1,082	A	+1.6%	+17
	Medical Emergency Temporary Detention Order	MT	116	A	+6.4%	+7
	Petition	PT	78	▼	-3.7%	-3
	Medical Emergency Custody Order	ME	5	A	+66.7%	+2
	Total		12,415	▼	-1.1%	-133
	GRAND TOTAL		588,683	A	1.5%	+8,821
		-				
Filings by Major Category	ase Category**		Summary	Change	% Change	Absolute Change
	ase Category**		Summary 20,962	Change ▼	% Change -5.6%	Absolute Change
Category	ase Category**		_	_	3	5
Category Felony	ase Category**		20,962	▼	-5.6%	-1,255
Category Felony Garnishment			20,962 49,093	V	-5.6% +11.7%	-1,255 +5,147
Category Felony Garnishment General Civil	o location		20,962 49,093 78,207	V	-5.6% +11.7% +32.2%	-1,255 +5,147 +19,029
Category Felony Garnishment General Civil Infraction/Civil V	iolation Commitments		20,962 49,093 78,207 264,154	¥ A ¥	-5.6% +11.7% +32.2% +0.1%	-1,255 +5,147 +19,029 +256

37,153

588,683

4,944

New to Workload Study

GRAND TOTAL

Protective Orders

Other

 $[\]ensuremath{^{*}}$ Compared to same time period as previous year

^{**} Case Type Categories are defined in the 2017 Virginia Judicial Workload Assessment

Chesapeake District: 1 FIPS: 550

2.0%

100%

1.9%

100%

January 2025 thru March 2025 Filings (Compared to January 2024 thru March 2024)

Civil Commitments

GRAND TOTAL

Criminal

Civil

Distribution of Caseload Change* Percentage (%) of Caseload 2024 13.4% 2025 9% 9.5% -18.0% **▼** 1,364 -300 Criminal 39% 39.1% 5,619 32.6% ▲ +1,38134.1% Civil 7,088 49% 12.9% +810 50.6% 49.4%

Civil Commitments

GRAND TOTAL

+52

+1,943

Filings by Division & Code

2025 Overall GRAND TOTAL

14,358

2025

2024

+1,943

- Innigs by Bitision						
Division	Case Type Description	Code	Summary	Change	% Change	Absolute Change
Criminal	Misdemeanor	M	650	▼	-26.5%	-234
Criminai	Felony	F	477	▼	-18.2%	-106
	Capias	CA	180	A	+18.4%	+28
	Show Cause	SC	43	A	+34.4%	+11
	Civil Violation	CV	14	A	+7.7%	+1
	Total		1,364	▼	-18.0%	-300
Traffic	Infraction	I	3,992	A	+65.3%	+1,577
Haine	Misdemeanor	M	1,328	A	+10.0%	+121
	Civil Violation	CV	123	▼	-66.8%	-247
	Capias	CA	95	▼	-14.4%	-16
	Felony	F	38	▼	-19.1%	-9
	Show Cause	SC	33	A	+17.9%	+5
	Other	0	10	▼	-83.3%	-50
	Total		5,619	A	32.6%	+1,381
Civil	Warrant in Debt	WD	2,856	A	+37.4%	+778
CIVII	Garnishment	GA	2,576	A	+18.3%	+398
	Unlawful Detainer	UD	867	▼	-26.8%	-318
	Show Cause	SC	132	A	+67.1%	+53
	Zoning Violation	ZO	111	▼	-16.5%	-22
	Other	OT	108	A	-11.5%	-14
	Preliminary Protective Order	PP	95	▼	-15.9%	-18
	Admin License	AL	67	▼	-23.0%	-20
	Protective Order	PO	56	▼	-43.4%	-43
	Abstract	AJ	53	A	+39.5%	+15
	Interrogatory	IN	37	A	+27.6%	+8
	Detinue	DT	28	▼	-37.8%	-17
	Motion for Judgment	MJ	23	▼	-23.3%	-7
	Bond Forfeiture	BF	22	▼	-26.7%	-8
	Impoundment	IM	17	A	+30.8%	+4
	Overweight	OC	16	A	+100.0%	+8
	Tenants Assertion	TA	14	A	+250.0%	+10
	Counterclaim	CC	6	A	+100.0%	+3
	Capias	CA	2	A	+100.0%	+1
	Petition-Restore Arms	PR	2	A	+100.0%	+1
	Crossclaim	CR	0	▼	-100.0%	-1
	Third Party Claim	TH	Ő	▼	-100.0%	-1
	Total		7,088	A	12.9%	+810
Civil	Temporary Detention Order	TD	104	A	+16.9%	+15
	Emergency Custody Order	EC	99	A	+20.7%	+17
Commitments	Mental Commitment	MC	79	A	+29.5%	+18
	Other	ОТ	4	A	+300.0%	+3
	Medical Emergency Temporary Detention Order	MT	1	▼	-50.0%	-1
	Total		287	A	22.1%	+52
	GRAND TOTAL		14,358	A	15.7%	+1,943
			1 1,550		13.170	. 1/3 13

2%

100%

22.1%

15.7% ▲

287

14,358

^{*} Compared to same time period as previous year

^{**} Case Type Categories are defined in the 2017 Virginia Judicial Workload Assessment

January 2025 thru March 2025 Filings (Compared to January 2024 thru March 2024)

ChesapeakeDistrict: 1 FIPS: 550

Filings by Major Case Category**				
Category	Summary	Change	% Change	Absolute Change
Felony	515	▼	-18.3%	-115
Garnishment	2,613	A	+18.4%	+406
General Civil	2,924	A	+35.4%	+764
Infraction/Civil Violation	4,155	A	+45.0%	+1,289
Involuntary Civil Commitments	4	A	+300.0%	+3
Landlord /Tenant	881	A	-25.9%	-308
Misdemeanor	2,089	▼	-6.1%	-135
Other	1,026	A	+10.8%	+100
Protective Orders	151	▼	-28.8%	-61
GRAND TOTAL	14,358	A	15.7%	+1,943

^{*} Compared to same time period as previous year

^{**} Case Type Categories are defined in the 2017 Virginia Judicial Workload Assessment

January 2025 thru March 2025 Filings (Compared to January 2024 thru March 2024)

Virginia Beach
District: 2 FIPS: 810

2025 Overall GRAND TOTAL	Distribution of Caseload	d		Chang	je*	Percentage (%) of Casel	Percentage (%) of Caseload	
32,110 +207	Criminal Traffic	3,268 13,969	10% 44%	-6.3% ▼ 2.6% ▲	-219 +349	Criminal Traffic	<u>2024</u> 10.9% 42.7%	2025 10.2% 43.5%
2025	Civil	14,445	45%	0.6% ▲	+92	Civil	45.0%	45.0%
2024	Civil Commitments	428	1%	-3.4% T	-15	Civil Commitments	1.4%	1.3%
	GRAND TOTAL	32,110	100%	0.6% ▲	+207	GRAND TOTAL	100%	100%

Filings by Division & Code

Division	Case Type Description	Code	Summary	Change	% Change	Absolute Change
Criminal	Misdemeanor	M	1,897	▼	-5.8%	-116
Criminal	Felony	F	943	▼	=1070	-19
	Capias	CA	251	A		+13
	Civil Violation	CV	113	▼	-48.4%	-106
	Show Cause	SC	64		+16.4%	+9
	Total		3,268	▼	-6.3%	-219
Traffic	Infraction	I	10,395	A	+7.1%	+693
Hallic	Misdemeanor	M	3,162	▼	-7.1%	-242
	Capias	CA	224	▼	-23.8%	-70
	Show Cause	SC	111	▼	-13.3%	-17
	Other	0	66	▼	-19.5%	-16
	Civil Violation	CV	10	A	+25.0%	+2
	Restricted Operators License	RL	1	▼	-50.0%	-1
	Total		13,969	A	2.6%	+349
Civil	Garnishment	GA	5,873	A	+7.9%	+429
CIVII	Warrant in Debt	WD	4,647	A	+27.6%	+1,006
	Unlawful Detainer	UD	1,658	▼	-42.9%	-1,247
	Motion for Judgment	MJ	549	▼	-12.7%	-80
	Abstract	AJ	384	A	+17.4%	+57
	Admin License	AL	246	▼	-21.2%	-66
	Interrogatory	IN	186	A	+87.9%	+87
	Show Cause	SC	177	▼	-13.2%	-27
	Preliminary Protective Order	PP	171	A	+14.8%	+22
	Protective Order	PO	152	A		+16
	Other	OT	113	▼	-46.9%	-100
	Bond Forfeiture	BF	98	▼	010.0	-4
	Detinue	DT	97	▼		-14
	Impoundment	IM	31	▼	01170	-1
	Tenants Assertion	TA	25	A	+47.1%	+8
	Overweight	OC	20	A		+5
	Counterclaim	CC	14	A		+6
	Capias	CA	3	A	+200.0%	+2
	Restricted Operators License	RL	1	\leftrightarrow		-
	Crossclaim	CR	0	▼		-1
	Petition-Restore Arms	PR	0	▼		-3
	Third Party Claim	TH	0			-3
	Total		14,445		0.6%	+92
Civil	Mental Commitment	MC	270	A		+20
Commitments	Temporary Detention Order	TD	114	▼		-21
	Emergency Custody Order	EC	26	A	+36.8%	+7
	Other	ОТ	17	▼	-55.3%	-21
	Medical Emergency Temporary Detention Order	MT	1	\leftrightarrow		<u> </u>
	Total		428	▼	-3.4%	-15
	GRAND TOTAL		32,110	A	0.6%	+207

^{*} Compared to same time period as previous year

^{**} Case Type Categories are defined in the 2017 Virginia Judicial Workload Assessment

January 2025 thru March 2025 Filings (Compared to January 2024 thru March 2024)

Virginia BeachDistrict: 2 FIPS: 810

Filings by Major Case Category**				
Category	Summary	Change	% Change	Absolute Change
Felony	943	▼	-2.0%	-19
Garnishment	6,059	A	+9.3%	+516
General Civil	5,309	▼	+20.7%	+911
Infraction/Civil Violation	10,604	▼	+5.8%	+578
Involuntary Civil Commitments	17	▼	-55.3%	-21
Landlord /Tenant	1,683	A	-42.4%	-1,239
Misdemeanor	5,061	▼	-6.6%	-359
Other	2,111	A	-8.6%	-198
Protective Orders	323	A	+13.3%	+38
GRAND TOTAL	32,110	A	0.6%	+207

^{*} Compared to same time period as previous year

^{**} Case Type Categories are defined in the 2017 Virginia Judicial Workload Assessment

Portsmouth

FIPS: 740

District: 3

January 2025 thru March 2025 Filings (Compared to January 2024 thru March 2024)

2025 Overall GRAND TOTAL Distribution of Caseload Change* Percentage (%) of Caseload 2024 13.9% 2025 +764 13% 12.9% 2.0% 🔺 Criminal Criminal 1,080 +21 8,364 54% 53.8% 4,499 35.1% ▲ +1,16843.8% Civil Civil 2,648 32% -12.6% **T** -381 39.9% 31.7% 2025 Civil Commitments 2% -44 2024 -24.3% **T Civil Commitments** 2.4% 1.6% 137 **GRAND TOTAL** 8,364 100% 10.1% 🔺 +764 **GRAND TOTAL** 100% 100%

Filings by Division & Code

Division	Case Type Description	Code	Summary	Change	% Change	Absolute Change
Cuincinal	Misdemeanor	M	648	A	+11.9%	+69
Criminal	Felony	F	272	▼	-23.8%	-85
	Capias	CA	110	A	+32.5%	+27
	Show Cause	SC	26	▼	-10.3%	-3
	Civil Violation	CV	23	A	+109.1%	+12
	Restricted Operators License	RL	1	A	_	+1
	Total		1,080	A	2.0%	+21
Traffic	Infraction	I	3,552	A	+26.6%	+746
Hailic	Misdemeanor	M	797	A	+98.8%	+396
	Capias	CA	67	A	+4.7%	+3
	Civil Violation	CV	44	A	+4,300.0%	+43
	Show Cause	SC	35	▼	-37.5%	-21
	Restricted Operators License	RL	3	\leftrightarrow		-
	Felony	F	1	A	_	+1
	Total		4,499	A	35.1%	+1,168
Civil	Warrant in Debt	WD	1,302	A	+100.3%	+652
CIVII	Unlawful Detainer	UD	767	▼	-34.2%	-398
	Garnishment	GA	225	▼	-71.2%	-557
	Other	ОТ	102	▼	-36.6%	-59
	Preliminary Protective Order	PP	59	▼	-32.2%	-28
	Protective Order	PO	53	▼	-11.7%	-7
	Show Cause	SC	29	A	+16.0%	+4
	Motion for Judgment	MJ	25	A	+66.7%	+10
	Abstract	AJ	24	A	+4.3%	+1
	Detinue	DT	19	▼	-5.0%	-1
	Admin License	AL	17	A	+30.8%	+4
	Interrogatory	IN	14	A	+7.7%	+1
	Bond Forfeiture	BF	4	A	+100.0%	+2
	Tenants Assertion	TA	4	A	+100.0%	+2
	Counterclaim	CC	1	▼	-85.7%	-6
	Impoundment	IM	1	A	-	+1
	Overweight	OC	1	A	-	+1
	Restricted Operators License	RL	1	A	-	+1
	Capias	CA	0	▼	-100.0%	-2
	Petition-Restore Arms	PR	0		-100.0%	-2
	Total		2,648		-12.6%	-381
Civil	Emergency Custody Order	EC	67	▼	-35.0%	-36
Commitments	Mental Commitment	MC	64	▼	-12.3%	-9
	Other	ОТ	6		+20.0%	+1
	Total		137	•	-24.3%	-44
	GRAND TOTAL		8,364	A	10.1%	+764

Category	Summary	Change	% Change	Absolute Change
Felony	273	A	-23.5%	-84
Garnishment	239	▼	-69.9%	-556
General Civil	1,347	A	+95.5%	+658

^{*} Compared to same time period as previous year

^{**} Case Type Categories are defined in the 2017 Virginia Judicial Workload Assessment

January 2025 thru March 2025 Filings (Compared to January 2024 thru March 2024)

PortsmouthDistrict: 3 FIPS: 740

Infraction/Civil Violation	3,620	A	+28.5%	+802
Involuntary Civil Commitments	6	A	+20.0%	+1
Landlord /Tenant	771	A	-33.9%	-396
Misdemeanor	1,450	A	+47.5%	+467
Other	546	A	-14.6%	-93
Protective Orders	112	▼	-23.8%	-35
GRAND TOTAL	8,364	A	10.1%	+764

^{*} Compared to same time period as previous year

^{**} Case Type Categories are defined in the 2017 Virginia Judicial Workload Assessment

Norfolk

January 2025 thru March 2025 Filings (Compared to January 2024 thru March 2024)

District: 4 FIPS: 710

2025 Overall GRAND TOTAL	Distribution of Caseload		Chang	e*	Percentage (%) of Caselo	Percentage (%) of Caseload		
22,298 ^{-1,399}	Criminal Traffic	2,998 9.870	13% 44%	22.3% ▲ -12.9% ▼	+546 -1,462	Criminal Traffic	<u>2024</u> 10.3% 47.8%	2025 13.4% 44.3%
2025	Civil	9,195	41%	-5.5% ▼	-532	Civil	41.0%	41.2%
2024	Civil Commitments	235	1%	26.3% ▲	+49	Civil Commitments	0.8%	1.1%
	GRAND TOTAL	22,298	100%	-5.9% ▼	-1,399	GRAND TOTAL	100%	100%

Filings by Division & Code

Division	Case Type Description	Code	Summary	Change	% Change	Absolute Change
Crimainal	Misdemeanor	M	2,050	A	+29.1%	+462
Criminal	Felony	F	726	A	+3.1%	+22
	Show Cause	SC	113	A	+54.8%	+40
	Capias	CA	64	A	+8.5%	+5
	Civil Violation	CV	45	A	+60.7%	+17
	Total		2,998	A	22.3%	+546
T (C: -	Infraction	I	8,552	▼	-13.5%	-1,338
Traffic	Misdemeanor	M	1,135	· ·	-13.7%	-180
	Show Cause	SC	76	<u> </u>	+105.4%	+39
	Other	0	66	_	+57.1%	+24
	Felony	F	39	_	+14.7%	+5
	Capias	CA	2	_	+100.0%	+1
	Restricted Operators License	RL	0		-100.0%	-13
	Total		9,870	▼	-12.9%	-1,462
Civil	Garnishment	GA	3,334	V	-6.5%	-233
Civil	Warrant in Debt	WD	2,618	<u> </u>	+24.3%	+511
	Unlawful Detainer	UD	1,759	-	-32.0%	-827
	Other	OT	468	▼	+15.6%	+63
	Preliminary Protective Order	PP	216	· ·	-4.8%	-11
	Protective Order	PO	184	. · · · · · · · · · · · · · · · · · · ·	-5.6%	-11
	Abstract	AJ	140	▼	-24.7%	-46
	Show Cause	SC	126		21.770	-
	Bond Forfeiture	BF	105	A	+72.1%	+44
	Admin License	AL	66	_	+17.9%	+10
	Detinue	DT	44	_	-31.3%	-20
	Interrogatory	IN	42		-33.3%	-21
	Motion for Judgment	MJ	36		-30.8%	-16
	Tenants Assertion	TA	36	<u> </u>	+100.0%	+18
	Counterclaim	CC	8		-11.1%	-1
	Impoundment	IM	6	·	+50.0%	+2
	Third Party Claim	TH	5	_	+400.0%	+4
	Capias	CA	1	_	-	+1
	Petition-Restore Arms	PR	1	A	_	+1
	Total	-	9,195	▼	-5.5%	-532
Civil	Temporary Detention Order	TD	100	A	+284.6%	+74
	Mental Commitment	MC	64	▼	-3.0%	-2
Commitments	Emergency Custody Order	EC	35	▼	-47.0%	-31
	Petition	PT	21	A	+90.9%	+10
	Other	ОТ	13	<u>▼</u>	-18.8%	-3
	Medical Emergency Temporary Detention Order	MT	2	A	-	+2
	Medical Emergency Custody Order	ME	0	▼	-100.0%	-1
	Total	-	235	A	26.3%	+49
	GRAND TOTAL		22,298		-5.9%	-1,399
			,_50	<u> </u>	3.370	.,555

^{*} Compared to same time period as previous year

^{**} Case Type Categories are defined in the 2017 Virginia Judicial Workload Assessment

January 2025 thru March 2025 Filings (Compared to January 2024 thru March 2024)

Norfolk
District: 4 FIPS: 710


Filings by Major Case Category**				
Category	Summary	Change	% Change	Absolute Change
Felony	765	A	+3.7%	+27
Garnishment	3,376	A	-7.0%	-254
General Civil	2,747	A	+20.2%	+461
Infraction/Civil Violation	8,663	A	-13.0%	-1,297
Involuntary Civil Commitments	34	A	+25.9%	+7
Landlord /Tenant	1,795	A	-31.1%	-809
Misdemeanor	3,185	▼	+9.2%	+269
Other	1,333	A	+19.7%	+219
Protective Orders	400	▼	-5.2%	-22
GRAND TOTAL	22,298	▼	-5.9%	-1,399

^{*} Compared to same time period as previous year

^{**} Case Type Categories are defined in the 2017 Virginia Judicial Workload Assessment

Franklin City
District: 5 FIPS: 620

January 2025 thru March 2025 Filings (Compared to January 2024 thru March 2024)



Filings by Division & Code

Division	Case Type Description	Code	Summary	Change	% Change	Absolute Change
Criminal	Misdemeanor	M	192	A	+48.8%	+63
Criminal	Felony	F	79	A	+132.4%	+45
	Capias	CA	23	▼	-57.4%	-31
	Show Cause	SC	19	A	+90.0%	+9
	Civil Violation	CV	4	A	+300.0%	+3
	Total		317	A	39.0%	+89
Traffic	Infraction	I	142	▼	-76.6%	-465
Hairic	Misdemeanor	M	69	▼	-61.2%	-109
	Show Cause	SC	2	A	-	+2
	Capias	CA	0	▼	-100.0%	-6
	Civil Violation	CV	0		-100.0%	-1
	Total		213	V	-73.1%	-579
Civil	Garnishment	GA	144	A	+136.1%	+83
CIVII	Warrant in Debt	WD	77	A	+108.1%	+40
	Unlawful Detainer	UD	42	▼	-2.3%	-1
	Other	OT	13	▼	-38.1%	-8
	Protective Order	PO	2	A	+100.0%	+1
	Show Cause	SC	2	A	+100.0%	+1
	Interrogatory	IN	1	A	-	+1
	Preliminary Protective Order	PP	11	▼	-80.0%	-4
	Abstract	AJ	0	▼	-100.0%	-2
	Admin License	AL	0	▼	-100.0%	-7
	Bond Forfeiture	BF	0	▼	-100.0%	-4
	Detinue	DT	0	▼	-100.0%	-14
	Motion for Judgment	MJ	0		-100.0%	-6
	Total		282	A	39.6%	+80
Civil	Emergency Custody Order	EC	6	A	+20.0%	+1
Commitments	Temporary Detention Order	TD	4		-20.0%	-1
	Total		10		0.0%	0
	GRAND TOTAL		822	▼	-33.3%	-410


Category	Summary	Change	% Change	Absolute Change
Felony	79	A	+132.4%	+45
Garnishment	145	A	+137.7%	+84
General Civil	77	▼	+35.1%	+20
Infraction/Civil Violation	146	A	-76.0%	-463
Landlord /Tenant	42	▼	-2.3%	-1
Misdemeanor	261	▼	-15.0%	-46
Other	69	A	-40.0%	-46
Protective Orders	3	A	-50.0%	-3
GRAND TOTAL	822	▼	-33.3%	-410

^{*} Compared to same time period as previous year

^{**} Case Type Categories are defined in the 2017 Virginia Judicial Workload Assessment

Isle of WightDistrict: 5 FIPS: 093

January 2025 thru March 2025 Filings (Compared to January 2024 thru March 2024)



Filings by Division & Code

Division	Case Type Description	Code	Summary	Change	% Change	Absolute Change
Criminal	Misdemeanor	M	187	A	+19.1%	+30
Criminai	Felony	F	128	A	+32.0%	+3
	Capias	CA	21	A	+31.3%	+
	Show Cause	SC	11	A	+120.0%	+
	Civil Violation	CV	4	\leftrightarrow		
	Total		351	A	25.8%	+72
Traffic	Infraction	I	1,400	A	+39.6%	+397
Hailic	Misdemeanor	M	377	A	+11.9%	+4(
	Show Cause	SC	23	A	+64.3%	+9
	Capias	CA	15	▼	-76.9%	-5(
	Felony	F	6	A	+20.0%	+1
	Total		1,821	A	27.9%	+397
Civil	Warrant in Debt	WD	341	A	+87.4%	+159
Civii	Garnishment	GA	183	A	+50.0%	+61
	Unlawful Detainer	UD	140	▼	-18.1%	-31
	Admin License	AL	15	▼	-6.3%	-1
	Other	OT	12	A	+9.1%	+ 1
	Preliminary Protective Order	PP	12	A	+71.4%	+ 5
	Impoundment	IM	9	A	+200.0%	+6
	Protective Order	PO	9	A	+28.6%	+2
	Detinue	DT	8	A	+166.7%	+ 5
	Abstract	AJ	3	▼	-25.0%	-1
	Interrogatory	IN	2	▼	-33.3%	-1
	Motion for Judgment	MJ	1	▼	-50.0%	-1
	Restricted Operators License	RL	1	A	-	+1
	Show Cause	SC	1	▼	-75.0%	-3
	Tenants Assertion	TA	1	A	-	+1
	Counterclaim	CC	0	▼	-100.0%	-1
	Interrogatory-Not	IC	0	▼	-100.0%	-1
	Total		738	A	37.4%	+201
Civil	Temporary Detention Order	TD	5	▼	-50.0%	-5
commitments	Emergency Custody Order	EC	1	▼	-66.7%	-2
	Total		6	▼	-53.8%	-7
	GRAND TOTAL		2,916	A	29.4%	+663

Category	Summary	Change	% Change	Absolute Change
Felony	134	A	+31.4%	+32
Garnishment	185	A	+48.0%	+60
General Civil	355	A	+89.8%	+168
Infraction/Civil Violation	1,404	A	+39.4%	+397
Landlord /Tenant	141	A	-17.5%	-30
Misdemeanor	565	A	+14.4%	+71
Other	111	▼	-27.5%	-42
Protective Orders	21	A	+50.0%	+7

^{*} Compared to same time period as previous year

^{**} Case Type Categories are defined in the 2017 Virginia Judicial Workload Assessment

January 2025 thru March 2025 Filings (Compared to January 2024 thru March 2024)

Isle of WightDistrict: 5 FIPS: 093

GRAND TOTAL 2,916 ▲ 29.4% +663

^{*} Compared to same time period as previous year

^{**} Case Type Categories are defined in the 2017 Virginia Judicial Workload Assessment

Southampton

January 2025 thru March 2025 Filings (Compared to January 2024 thru March 2024)

District: 5 FIPS: 175

2025 Overall GRAND TOTAL	Distribution of Caseload			Change	*	Percentage (%) of Caselo	oad	
2,516 +9	Criminal	135	5%	17.4% ▲	+20	Criminal	2024 4.6%	2025 5.4%
2,510	Traffic	2,067	82%	-4.0% ▼	-86	Traffic	85.9%	82.2%
2025	Civil	300	12%	30.4% ▲	+70	Civil	9.2%	11.9%
2024	Civil Commitments	14	1%	55.6% ▲	+5	Civil Commitments	0.4%	0.6%
	GRAND TOTAL	2,516	100%	0.4% ▲	+9	GRAND TOTAL	100%	100%

Filings by Division & Code

Division	Case Type Description	Code	Summary	Change	% Change	Absolute Change
Criminal	Misdemeanor	M	79	A	+3.9%	+ 3
Cililinai	Felony	F	45	A	+73.1%	+19
	Capias	CA	7	A	+40.0%	+2
	Show Cause	SC	3	\Leftrightarrow		
	Civil Violation	CV	1	▼	-80.0%	-2
	Total		135	A	17.4%	+20
Traffic	Infraction	I	1,824	A	+0.9%	+17
Hairic	Misdemeanor	M	196	▼	-29.0%	-8(
	Capias	CA	25	▼	-59.0%	-36
	Show Cause	SC	22	A	+175.0%	+14
	Felony	F	0	▼	-100.0%	-1
	Total		2,067	▼	-4.0%	-86
Civil	Warrant in Debt	WD	136	A	+44.7%	+42
CIVII	Garnishment	GA	90	A	+26.8%	+19
	Unlawful Detainer	UD	30	▼	-16.7%	-6
	Other	ОТ	16	A	+6.7%	+ 1
	Protective Order	PO	10	A	+400.0%	+
	Preliminary Protective Order	PP	8	A	+166.7%	+5
	Admin License	AL	4	A	+300.0%	+3
	Show Cause	SC	2	\Leftrightarrow		-
	Abstract	AJ	1	A	-	+1
	Interrogatory	IN	1	▼	-50.0%	-1
	Overweight	OC	1	▼	-50.0%	-1
	Tenants Assertion	TA	1	A	-	+1
	Bond Forfeiture	BF	0	▼	-100.0%	-1
	Detinue	DT	0	▼	-100.0%	-1
	Total		300	A	30.4%	+70
Civil	Temporary Detention Order	TD	9	A	+28.6%	+2
mmitments	Emergency Custody Order	EC	5	A	+150.0%	+3
mmitments 	Total		14	A .	55.6%	+5
	GRAND TOTAL		2,516	A	0.4%	+9

Category	Summary	Change	% Change	Absolute Change
Felony	45	▼	+66.7%	+18
Garnishment	91	▼	+24.7%	+18
General Civil	136	▼	+43.2%	+41
Infraction/Civil Violation	1,826	▼	+0.7%	+12
Landlord /Tenant	31	A	-13.9%	-5
Misdemeanor	275	▼	-21.9%	-77
Other	94	_	-10.5%	-11
Protective Orders	18	A	+260.0%	+13
GRAND TOTAL	2,516	A	0.4%	+9

^{*} Compared to same time period as previous year

^{**} Case Type Categories are defined in the 2017 Virginia Judicial Workload Assessment

January 2025 thru March 2025 Filings (Compared to January 2024 thru March 2024)

District: 5 FIPS: 800

2025 Overall GRAND TOTAL	Distribution of Caseload	1		Chang	e*	Percentage (%) of Caselo	oad	
+821	Criminal	826	14%	-6.5% ▼	-57	Criminal	<u>2024</u> 17.6%	2025 14.1%
5,844	Traffic	2.173	37%	30.0% ▲	+501	Traffic	33.3%	37.2%
2025	Civil	2,719	47%	16.9% ▲	+393	Civil	46.3%	46.5%
2024	Civil Commitments	126	2%	-11.3% ▼	-16	Civil Commitments	2.8%	2.2%
	GRAND TOTAL	5,844	100%	16.3% ▲	+821	GRAND TOTAL	100%	100%

Filings by Division & Code

Division	Case Type Description	Code	Summary	Change	% Change	Absolute Change
Criminal	Misdemeanor	M	420	▼	-22.7%	-123
Criminai	Felony	F	303		+21.2%	+53
	Capias	CA	44		-13.7%	-7
	Civil Violation	CV	35		+105.9%	+18
	Show Cause	SC	24		+9.1%	+2
	Total		826	▼	-6.5%	-57
Traffic	Infraction	I	1,276	A	+47.5%	+411
Hailic	Misdemeanor	M	708		+48.1%	+230
	Civil Violation	CV	105	▼	-60.7%	-162
	Capias	CA	50	A	+6.4%	+3
	Show Cause	SC	28		+180.0%	+18
	Felony	F	6		+20.0%	+1
	Total		2,173	A	30.0%	+501
Civil	Warrant in Debt	WD	1,293	A	+58.3%	+476
CIVII	Garnishment	GA	719	▼	-0.8%	-6
	Unlawful Detainer	UD	293		-35.6%	-162
	Other	ОТ	141	A	+151.8%	+85
	Protective Order	PO	52	A	+73.3%	+22
	Preliminary Protective Order	PP	48		+33.3%	+12
	Overweight	OC	41	A	+241.7%	+29
	Show Cause	SC	25	▼	-10.7%	-3
	Detinue	DT	22		-31.3%	-10
	Interrogatory	IN	21	A	+90.9%	+10
	Motor Carrier	MC	19	A	+216.7%	+13
	Abstract	AJ	14		-66.7%	-28
	Zoning Violation	ZO	13		-48.0%	-12
	Motion for Judgment	MJ	12		-20.0%	-3
	Bond Forfeiture	BF	2		-	+2
	Counterclaim	CC	2	A	-	+2
	Admin License	AL	1	V	-96.8%	-30
	Tenants Assertion	TA	1	▼	-80.0%	-4
	Total		2,719	A	16.9%	+393
Civil	Temporary Detention Order	TD	63		+21.2%	+11
		EC	38		-26.9%	-14
Commitments	Mental Commitment	MC	24		-31.4%	-11
	Medical Emergency Temporary Detention Order	MT	1	V	-66.7%	-2
	Total		126	·	-11.3%	-16
	GRAND TOTAL		5,844		16.3%	+821
			5,6		10.070	

Category	Summary	Change	% Change	Absolute Change
Felony	309	A	+21.2%	+54
Garnishment	740	A	+0.5%	+4
General Civil	1,395	A	+60.7%	+527
Infraction/Civil Violation	1,476	A	+26.5%	+309
Landlord /Tenant	294	▼	-36.1%	-166

^{*} Compared to same time period as previous year

^{**} Case Type Categories are defined in the 2017 Virginia Judicial Workload Assessment

CPSS - GCMS CASELOAD STATISTICS OF THE GENERAL DISTRICT COURTS January 2025 thru March 2025 Filings (Compared to January 2024 thru March 2024)				Suffolk
January 2025 tillu March 2025 Fillings (compared to January 2024)	thru March 2024)		District: 5	FIPS: 800
Misdemeanor	1.141	•	+9.1%	+95
Other	389	▼	-8.5%	-36
Protective Orders	100	A	+51.5%	+34
GRAND TOTAL	5,844	A	16.3%	+821

CPSS - GCMS CASELOAD STATISTICS OF THE GENERAL DISTRICT COURTS


^{*} Compared to same time period as previous year

^{**} Case Type Categories are defined in the 2017 Virginia Judicial Workload Assessment

Brunswick

January 2025 thru March 2025 Filings (Compared to January 2024 thru March 2024)

District: 6 FIPS: 025



Filings by Division & Code

Division	Case Type Description	Code	3411111419	Change	% Change	Absolute Change
Criminal	Misdemeanor	M	68	▼	-21.8%	-19
Cililia	Felony	F	31	\leftrightarrow		-
	Capias	CA	14	A	+366.7%	+11
	Show Cause	SC	13	A	+225.0%	+9
	Civil Violation	CV	6		+50.0%	+2
	Total		132	<u> </u>	2.3%	+3
Traffic	Infraction	I	5,804	A	+12.4%	+639
manne	Misdemeanor	M	1,387	A	+7.7%	+99
	Capias	CA	23	A	-	+23
	Show Cause	SC	8	A	-	+8
	Felony	F	3	▼	-57.1%	-4
	Civil Violation	CV	2	A	-	+2
	Restricted Operators License	RL	0	▼	-100.0%	-3
	Total		7,227	A	11.8%	+764
Civil	Warrant in Debt	WD	145	A	+64.8%	+57
Civii	Garnishment	GA	62	▼	-15.1%	-11
	Unlawful Detainer	UD	20	▼	-62.3%	-33
	Other	ОТ	15	A	+200.0%	+10
	Admin License	AL	9	A	+12.5%	+1
	Detinue	DT	5	A	+400.0%	+4
	Impoundment	IM	3	A	+200.0%	+2
	Motion for Judgment	MJ	3	A	-	+3
	Overweight	OC	3	A	+50.0%	+1
	Preliminary Protective Order	PP	3	A	+50.0%	+1
	Show Cause	SC	3	A	+200.0%	+2
	Interrogatory	IN	2	A	+100.0%	+1
	Protective Order	PO	2	A	+100.0%	+1
	Motor Carrier	MC	1	A	-	+1
	Petition-Restore Arms	PR	1	A	-	+1
	Bond Forfeiture	BF	0	▼	-100.0%	-1
	Tenants Assertion	TA	0		-100.0%	-1
	Total		277	A	16.4%	+39
Civil	Temporary Detention Order	TD	9	A	+12.5%	+1
Commitments	Emergency Custody Order	EC	1	▼	-80.0%	-4
	Mental Commitment	MC	0	▼	-100.0%	-1
	Total		10	▼	-28.6%	-4
	GRAND TOTAL		7,646	A	11.7%	+802

Category	Summary	Change	% Change	Absolute Change
Felony	34	▼	-10.5%	-4
Garnishment	64	A	-13.5%	-10
General Civil	157	A	+72.5%	+66
Infraction/Civil Violation	5,816	A	+12.5%	+645
Landlord /Tenant	20	▼	-63.0%	-34
Misdemeanor	1,455	▼	+5.6%	+77

^{*} Compared to same time period as previous year

^{**} Case Type Categories are defined in the 2017 Virginia Judicial Workload Assessment

January 2025 thru March 2025 Filings (Compared to January 2024 thru March 2024)

BrunswickDistrict: 6 FIPS: 025

GRAND TOTAL	7,646	A	11.7%	+802
Protective Orders	5	A	+66.7%	+2
Other	95	A	+171.4%	+60

^{*} Compared to same time period as previous year

^{**} Case Type Categories are defined in the 2017 Virginia Judicial Workload Assessment

January 2025 thru March 2025 Filings (Compared to January 2024 thru March 2024)

EmporiaDistrict: 6 FIPS: 595

2025 Overall GRAND TOTAL Distribution of Caseload Change* Percentage (%) of Caseload 2024 8.0% 2025 -131 7.3% 7% -25 Criminal Criminal 149 -14.4% **T** 2,045 74% -102 73.9% 1,512 -6.3% **T** 74.2% Civil Civil -2.1% **▼** 18.4% 18% -8 17.7% 2025 377 **Civil Commitments** 0% 133.3% ▲ 2024 +4 **Civil Commitments** 0.1% 0.3% **GRAND TOTAL** 2,045 100% -6.0% **T** -131 **GRAND TOTAL** 100% 100%

Filings by Division & Code

Division	Case Type Description	Code	Summary	Change	% Change	Absolute Change
Criminal	Misdemeanor	M	82	▼	-15.5%	-15
Criminai	Felony	F	44	A	+41.9%	+13
	Capias	CA	11	▼	-47.6%	-10
	Show Cause	SC	9	▼	-57.1%	-12
	Civil Violation	CV	3	▼	-25.0%	-1
	Total		149	▼	-14.4%	-25
Traffic	Infraction	I	1,283	▼	-1.6%	-21
Harne	Misdemeanor	M	225	▼	-25.5%	-77
	Show Cause	SC	2	\Leftrightarrow		-
	Capias	CA	1	▼	-83.3%	-5
	Felony	F	11	A	-	+1
	Total		1,512	▼	-6.3%	-102
Civil	Garnishment	GA	155	A	+103.9%	+79
CIVII	Warrant in Debt	WD	104	A	+7.2%	+7
	Interrogatory	IN	74	▼	-41.3%	-52
	Unlawful Detainer	UD	22	A	+15.8%	+3
	Detinue	DT	19	▼	-66.1%	-37
	Admin License	AL	1	\leftrightarrow		-
	Preliminary Protective Order	PP	1	A	-	+1
	Tenants Assertion	TA	1	\leftrightarrow		-
	Bond Forfeiture	BF	0	▼	-100.0%	-3
	Other	OT	0	▼	-100.0%	-5
	Show Cause	SC	0		-100.0%	-1
	Total		377	▼	-2.1%	-8
Civil	Temporary Detention Order	TD	6	A	+500.0%	+5
Commitments	Emergency Custody Order	EC	1	▼	-50.0%	-1
Commitments	Total		7	A	133.3%	+4
	GRAND TOTAL		2,045	▼	-6.0%	-131

Category	Summary	Change	% Change	Absolute Change
Felony	45	A	+45.2%	+14
Garnishment	229	A	+13.4%	+27
General Civil	123	▼	-21.7%	-34
Infraction/Civil Violation	1,286	▼	-1.7%	-22
Landlord /Tenant	23	A	+15.0%	+3
Misdemeanor	307	▼	-23.1%	-92
Other	31	▼	-47.5%	-28
Protective Orders	1	A	-	+1
GRAND TOTAL	2,045	▼	-6.0%	-131

^{*} Compared to same time period as previous year

^{**} Case Type Categories are defined in the 2017 Virginia Judicial Workload Assessment

GreensvilleDistrict: 6 FIPS: 081

January 2025 thru March 2025 Filings (Compared to January 2024 thru March 2024)

2025 Overall GRAND TOTAL	Distribution of Caseloac	d		Change	*	Percentage (%) of Caselo	oad	
3,852 -55	Criminal Traffic	145 3,322	4% 86%	76.8% ▲ -4.7% ▼	+63 -164	Criminal Traffic	2024 2.1% 89.2%	2025 3.8% 86.2%
2025	Civil Commitments	369	10%	17.5% ▲ -36.0% ▼	+55	Civil Civil Commitments	8.0% 0.6%	9.6% 0.4%
2024	GRAND TOTAL	3,852	100%	-1.4% ▼	-55	GRAND TOTAL	100%	100%

Filings by Division & Code

Division	Case Type Description	Code	Summary	Change	% Change	Absolute Change
Criminal	Felony	F	83	A	+167.7%	+52
Criminai	Misdemeanor	M	47	A	+67.9%	+19
	Capias	CA	9	A	+12.5%	+1
	Show Cause	SC	5	▼	-64.3%	-9
	Civil Violation	CV	1	\leftrightarrow		-
	Total		145	A	76.8%	+63
Traffic	Infraction	I	2,191	▼	-7.5%	-177
Hairic	Misdemeanor	M	1,111	A	+1.9%	+21
	Capias	CA	15	▼	-31.8%	-7
	Felony	F	3	\leftrightarrow		-
	Show Cause	SC	2		-33.3%	-1
	Total		3,322	▼	-4.7%	-164
Civil	Interrogatory	IN	121	▼	-25.8%	-42
CIVII	Warrant in Debt	WD	115	A	+64.3%	+45
	Garnishment	GA	101	A	+129.5%	+57
	Unlawful Detainer	UD	15	▼	-25.0%	-5
	Preliminary Protective Order	PP	6	A	+20.0%	+1
	Protective Order	PO	3	A	+50.0%	+1
	Admin License	AL	2	A	+100.0%	+1
	Other	OT	2	▼	-50.0%	-2
	Abstract	AJ	1	A	-	+1
	Bond Forfeiture	BF	1	\leftrightarrow		-
	Detinue	DT	1	↔	66.70/	-
	Show Cause	SC	1	•	-66.7%	-2
	Total		369	<u> </u>	17.5%	+55
Civil	Emergency Custody Order	EC	6	▼	-14.3%	-1
Commitments	Mental Commitment	MC	5	▼	-58.3%	-7
	Temporary Detention Order	TD	5	<u> </u>	-16.7%	-1
	Total		16	▼	-36.0%	-9
	GRAND TOTAL		3,852	▼	-1.4%	-55

Category	Summary	Change	% Change	Absolute Change
Felony	86	A	+152.9%	+52
Garnishment	222	A	+7.2%	+15
General Civil	116	▼	+61.1%	+44
Infraction/Civil Violation	2,192	▼	-7.5%	-177
Landlord /Tenant	15	▼	-25.0%	-5
Misdemeanor	1,158	A	+3.6%	+40
Other	54	A	-32.5%	-26
Protective Orders	9	A	+28.6%	+2
GRAND TOTAL	3.852	▼	-1.4%	-55

^{*} Compared to same time period as previous year

^{**} Case Type Categories are defined in the 2017 Virginia Judicial Workload Assessment

Hopewell

January 2025 thru March 2025 Filings (Compared to January 2024 thru March 2024)

District: 6 FIPS: 670



Filings by Division & Code

Division	Case Type Description	Code	Summary	Change	% Change	Absolute Change
Criminal	Misdemeanor	M	140	▼	-23.1%	-42
Criminai	Felony	F	86	▼	-27.7%	-33
	Capias	CA	28	▼	-26.3%	-10
	Show Cause	SC	15	▼	-11.8%	-2
	Civil Violation	CV	1	▼	-50.0%	-1
	Total		270	▼	-24.6%	-88
Traffic	Infraction	I	1,506	▼	-35.1%	-816
Hallic	Misdemeanor	M	361	▼	-24.3%	-116
	Civil Violation	CV	73	A	_	+73
	Capias	CA	18	▼	-43.8%	-14
	Show Cause	SC	5	\leftrightarrow		_
	Felony	F	3	\leftrightarrow		_
	Total		1,966	▼	-30.8%	-873
Civil	Warrant in Debt	WD	328	A	+24.2%	+64
CIVII	Garnishment	GA	261	A	+8.8%	+21
	Unlawful Detainer	UD	163	▼	-34.8%	-87
	Show Cause	SC	19	A	+46.2%	+6
	Preliminary Protective Order	PP	15	▼	-28.6%	-6
	Other	ОТ	13	▼	-38.1%	-8
	Protective Order	PO	11	▼	-15.4%	-2
	Motion for Judgment	MJ	4	▼	-20.0%	-1
	Interrogatory	IN	3	A	-	+3
	Abstract	AJ	2	▼	-75.0%	-6
	Admin License	AL	1	▼	-75.0%	-3
	Bond Forfeiture	BF	1	\Leftrightarrow		-
	Mechanic's Lien	ML	1	A	-	+1
	Petition-Restore Arms	PR	1	\leftrightarrow		-
	Tenants Assertion	TA	1	A	-	+1
	Counterclaim	CC	0	▼	-100.0%	-1
	Crossclaim	CR	0	▼	-100.0%	-1
	Detinue	DT	0	▼	-100.0%	-13
	Impoundment	IM	0	▼	-100.0%	-3
	Total		824	▼	-4.1%	-35
Civil	Mental Commitment	MC	82	A	+17.1%	+12
Commitments	Emergency Custody Order	EC	32	\leftrightarrow		-
Commitments	Temporary Detention Order	TD	24	A	+33.3%	+6
	Other	OT	12	\leftrightarrow		-
	Medical Emergency Temporary Detention Order	MT	1	\Leftrightarrow		-
	Total		151	A	13.5%	+18
	GRAND TOTAL		3,211	▼	-23.3%	-978

Category	Summary	Change	% Change	Absolute Change
Felony	89	▼	-27.0%	-33
Garnishment	264	A	+10.0%	+24
General Civil	334	A	+18.0%	+51

^{*} Compared to same time period as previous year

^{**} Case Type Categories are defined in the 2017 Virginia Judicial Workload Assessment

January 2025 thru March 2025 Filings (Compared to January 2024 thru March 2024)

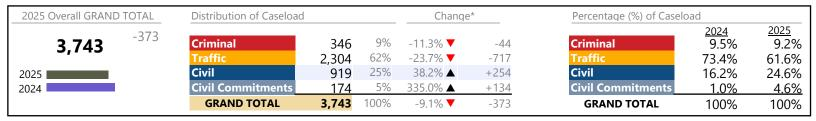
Hopewell District: 6 FIPS: 670

1,580	_	-32.0%	-744
12	\Leftrightarrow		0
164	A	-34.4%	-86
501	▼	-24.0%	-158
241	▼	-9.1%	-24
26	▼	-23.5%	-8
3,211	▼	-23.3%	-978
	12 164 501 241 26	12 ↔ 164 ▲ 501 ▼ 241 ▼	12 164

^{*} Compared to same time period as previous year

January 2025 thru March 2025 Filings (Compared to January 2024 thru March 2024)

Prince George
District: 6 FIPS: 149



Filings by Division & Code

Division	Case Type Description	Code	Summary	Change	% Change	Absolute Change
Criminal	Misdemeanor	M	169	▼	-22.8%	-50
Criminal	Felony	F	130	A	+22.6%	+24
	Capias	CA	25	▼	-26.5%	-9
	Civil Violation	CV	12	▼	-20.0%	-3
	Show Cause	SC	10	▼	-23.1%	-3
	Restricted Operators License	RL	0	▼	-100.0%	-3
	Total		346	▼	-11.3%	-44
Traffic	Infraction	I	1,958	▼	-20.5%	-504
Haine	Misdemeanor	M	319	▼	-39.8%	-211
	Capias	CA	17	A	+21.4%	+3
	Felony	F	8	A	+33.3%	+2
	Civil Violation	CV	2	A	+100.0%	+1
	Restricted Operators License	RL	0	▼	-100.0%	-2
	Show Cause	SC	0	▼	-100.0%	-6
	Total		2,304	▼	-23.7%	-717
Civil	Warrant in Debt	WD	399	A	+51.7%	+136
CIVII	Garnishment	GA	319	A	+55.6%	+114
	Unlawful Detainer	UD	115	▼	-14.8%	-20
	Admin License	AL	25	A	+525.0%	+21
	Impoundment	IM	15	A	+400.0%	+12
	Preliminary Protective Order	PP	12	A	+100.0%	+6
	Show Cause	SC	9	A	+50.0%	+3
	Other	OT	8	▼	-66.7%	-16
	Protective Order	PO	6	▼	-33.3%	-3
	Overweight	OC	4	A	+300.0%	+3
	Detinue	DT	3	A	-	+3
	Abstract	AJ	1	▼	-75.0%	-3
	Interrogatory	IN	1	▼	-50.0%	-1
	Motion for Judgment	MJ	1	\Leftrightarrow		-
	Petition-Restore Arms	PR	1	\leftrightarrow		-
	Tenants Assertion	TA	0		-100.0%	-1
	Total		919	A	38.2%	+254
Civil	Emergency Custody Order	EC	174	A	+770.0%	+154
Commitments	Temporary Detention Order	TD	0		-100.0%	-20
Commitments	Total		174	A	335.0%	+134

Category	Summary	Change	% Change	Absolute Change
Felony	138	A	+23.2%	+26
Garnishment	320	A	+54.6%	+113
General Civil	411	A	+52.2%	+141
Infraction/Civil Violation	1,976	A	-20.3%	-503
Landlord /Tenant	115	▼	-15.4%	-21
Misdemeanor	488	▼	-35.3%	-266
Other	277	A	+93.7%	+134

^{*} Compared to same time period as previous year

^{**} Case Type Categories are defined in the 2017 Virginia Judicial Workload Assessment

January 2025 thru March 2025 Filings (Compared to January 2024 thru March 2024)

Prince GeorgeDistrict: 6 FIPS: 149

 Protective Orders
 18
 ▲
 +20.0%
 +3

 GRAND TOTAL
 3,743
 ▼
 -9.1%
 -373

^{*} Compared to same time period as previous year

^{**} Case Type Categories are defined in the 2017 Virginia Judicial Workload Assessment

January 2025 thru March 2025 Filings (Compared to January 2024 thru March 2024)

Surry
District: 6 FIPS: 181

2025 Overall GRAND TOTAL Distribution of Caseload Change* Percentage (%) of Caseload 2025 <u>2024</u> +63 7.7% 8% Criminal Criminal 30 -21.1% **▼** -8 11.6% 391 69% 269 15.5% ▲ +36 71.0% 68.8% Civil Civil 88 23% 66.0% ▲ +35 16.2% 22.5% 2025 **Civil Commitments** 1% 0.0% 2024 0 **Civil Commitments** 1.2% 1.0% 4 **GRAND TOTAL** 100% 391 19.2% +63 **GRAND TOTAL** 100% 100%

Filings by Division & Code

Division	Case Type Description	Code	Summary	Change	% Change	Absolute Change
Criminal	Misdemeanor	M	19	▼	-5.0%	-1
Criminal	Felony	F	6	A	+50.0%	+2
	Show Cause	SC	4	▼	-20.0%	-1
	Civil Violation	CV	1	▼	-83.3%	-5
	Capias	CA	0	▼	-100.0%	-3
	Total		30	▼	-21.1%	-8
Traffic	Infraction	I	230	A	+12.7%	+26
Hailic	Misdemeanor	M	37	A	+37.0%	+10
	Felony	F	1	A	-	+1
	Restricted Operators License	RL	1	A	-	+1
	Capias	CA	0	▼	-100.0%	-1
	Show Cause	SC	0	▼	-100.0%	-1
	Total		269	A	15.5%	+36
Civil	Warrant in Debt	WD	56	A	+107.4%	+29
CIVII	Garnishment	GA	24	A	+50.0%	+8
	Unlawful Detainer	UD	4	▼	-33.3%	-2
	Other	OT	2	A	-	+2
	Interrogatory	IN	1	A	-	+1
	Preliminary Protective Order	PP	1	A	-	+1
	Admin License	AL	0	▼	-100.0%	-1
	Detinue	DT	0	▼	-100.0%	-1
	Motion for Judgment	MJ	0		-100.0%	-2
	Total		88	A	66.0%	+35
Civil	Temporary Detention Order	TD	3	\leftrightarrow		-
ommitments	Emergency Custody Order	EC	1	\leftrightarrow		_
ommitments	Total		4		0.0%	0
	GRAND TOTAL		391	A	19.2%	+63

Category	Summary	Change	% Change	Absolute Change
Felony	7	A	+75.0%	+3
Garnishment	25	A	+56.3%	+9
General Civil	57	A	+90.0%	+27
Infraction/Civil Violation	231	▼	+10.0%	+21
Landlord /Tenant	4	▼	-33.3%	-2
Misdemeanor	57	A	+21.3%	+10
Other	9	A	-40.0%	-6
Protective Orders	1	A	-	+1
GRAND TOTAL	391	A	19.2%	+63

^{*} Compared to same time period as previous year

^{**} Case Type Categories are defined in the 2017 Virginia Judicial Workload Assessment

January 2025 thru March 2025 Filings (Compared to January 2024 thru March 2024)

Sussex

District: 6 FIPS: 183

2025 Overall GRAND TOTAL Distribution of Case		Change*		Percentage (%) of Caselo	oad			
3,721 +268	Criminal Traffic	126 3.344	3% 90%	43.2% ▲ 4.4% ▲	+38 +142	Criminal Traffic	2024 2.5% 92.7%	2025 3.4% 89.9%
2025	Civil	244	7%	54.4% ▲	+86	Civil	4.6%	6.6%
2024	Civil Commitments	7	0%	40.0% ▲	+2	Civil Commitments	0.1%	0.2%
	GRAND TOTAL	3,721	100%	7.8% ▲	+268	GRAND TOTAL	100%	100%

Filings by Division & Code

Case Type Description	Code	Summary	Change	% Change	Absolute Change
Misdemeanor	M	77	A	+32.8%	+19
Felony	F	18	A	+200.0%	+12
Capias	CA	15	A	+66.7%	+6
Civil Violation	CV	8	▼	-33.3%	-4
Show Cause	SC	8	A	+166.7%	+5
Total		126	A	43.2%	+38
Infraction	I	2,529	A	+0.2%	+6
Misdemeanor	M	726	A	+12.4%	+80
Civil Violation	CV	54	A	-	+54
Capias	CA	27	A	+12.5%	+3
Show Cause	SC	6	A	+20.0%	+1
Felony	F	2	▼	-50.0%	-2
Total		3,344	A	4.4%	+142
Warrant in Debt	WD	102	A	+14.6%	+13
Garnishment	GA	101	A	+102.0%	+51
Unlawful Detainer	UD	16	A	+45.5%	+5
Admin License	AL	9		+350.0%	+7
Other	ОТ	6	A	+100.0%	+3
	PP	4	A	-	+4
Impoundment	IM	2		+100.0%	+1
	TA	2	A	-	+2
Abstract	AJ	1	A	-	+1
Motion for Judgment	MJ	1	A	_	+1
Detinue	DT	0	▼	-100.0%	-1
Protective Order	PO	0	▼	-100.0%	-1
Total		244	A	54.4%	+86
Temporary Detention Order	TD	7	A	+40.0%	+2
Total		7	A	40.0%	+2
GRAND TOTAL		3,721	A	7.8%	+268
	Misdemeanor Felony Capias Civil Violation Show Cause Total Infraction Misdemeanor Civil Violation Capias Show Cause Felony Total Warrant in Debt Garnishment Unlawful Detainer Admin License Other Preliminary Protective Order Impoundment Tenants Assertion Abstract Motion for Judgment Detinue Protective Order Total Temporary Detention Order Total	Misdemeanor Felony Felony Capias Civil Violation Show Cause Total Infraction Misdemeanor Civil Violation CV Capias Show Cause Felony Total Warrant in Debt Garnishment Unlawful Detainer Admin License Other Preliminary Protective Order Impoundment Tenants Assertion Abstract Motion for Judgment Detinue Protective Order Protective Order Total Temporary Detention Order Total Temporary Detention Order Total Temporary Detention Order Total Temporary Detention Order Total	Misdemeanor M 77 Felony F 18 Capias CA 15 Civil Violation CV 8 Show Cause SC 8 Total 126 Infraction I 2,529 Misdemeanor M 726 Civil Violation CV 54 Capias CA 27 Show Cause SC 6 Felony F 2 Total 3,344 Warrant in Debt WD 102 Garnishment GA 101 Unlawful Detainer UD 16 Admin License AL 9 Other OT 6 Preliminary Protective Order PP 4 Impoundment IM 2 Tenants Assertion TA 2 Abstract AJ 1 Motion for Judgment MJ 1 Detinue D	Misdemeanor M 77 A Felony F 18 A Capias CA 15 A Civil Violation CV 8 Y Show Cause SC 8 A Infraction I 2,529 A Misdemeanor M 726 A Civil Violation CV 54 A Capias CA 27 A Show Cause SC 6 A Felony F 2 Y Total 3,344 A Warrant in Debt WD 102 A Garnishment GA 101 A Unlawful Detainer UD 16 A Admin License AL 9 A Other OT 6 A Preliminary Protective Order PP 4 A Impoundment IM 2 A Abstract <td>Misdemeanor M 77 ▲ +32.8% Felony F 18 ▲ +200.0% Capias CA 15 ▲ +66.7% Civil Violation CV 8 ▼ -33.3% Show Cause SC 8 ▲ +166.7% Total 126 ▲ 43.2% Infraction I 2,529 ▲ +0.2% Misdemeanor M 726 ▲ +12.4% Civil Violation CV 54 ▲ -2.4 Civil Violation CV 54 ▲ -12.4% Capias CA 27 A +12.4% Show Cause SC 6 A +20.0%</td>	Misdemeanor M 77 ▲ +32.8% Felony F 18 ▲ +200.0% Capias CA 15 ▲ +66.7% Civil Violation CV 8 ▼ -33.3% Show Cause SC 8 ▲ +166.7% Total 126 ▲ 43.2% Infraction I 2,529 ▲ +0.2% Misdemeanor M 726 ▲ +12.4% Civil Violation CV 54 ▲ -2.4 Civil Violation CV 54 ▲ -12.4% Capias CA 27 A +12.4% Show Cause SC 6 A +20.0%

Category	Summary	Change	% Change	Absolute Change
Felony	20	A	+100.0%	+10
Garnishment	101	A	+102.0%	+51
General Civil	103	A	+14.4%	+13
Infraction/Civil Violation	2,591	A	+2.2%	+56
Landlord /Tenant	18	A	+63.6%	+7
Misdemeanor	803	A	+14.1%	+99
Other	81	A	+55.8%	+29
Protective Orders	4	A	+300.0%	+3
GRAND TOTAL	3,721	A	7.8%	+268

^{*} Compared to same time period as previous year

^{**} Case Type Categories are defined in the 2017 Virginia Judicial Workload Assessment

Newport News-Civil
District: 7 FIPS: 703

January 2025 thru March 2025 Filings (Compared to January 2024 thru March 2024)

2025 Overall GRAND TOTAL Distribution of Caseload Change* Percentage (%) of Caseload <u>2024</u> 97.3% 2025 +1,49897.0% Civil 97% Civil 20.1% 🔺 8,582 +1,4378,845 **Civil Commitments Civil Commitments** 3.0% 263 +61 2.7% **GRAND TOTAL** 8,845 100% 20.4% 🔺 2025 +1,498 **GRAND TOTAL** 100% 100% 2024

Filings by Division & Code

Division	Case Type Description	Code	Summary	Change	% Change	Absolute Change
Civil	Garnishment	GA	3,496	A	+79.6%	+1,549
Civii	Warrant in Debt	WD	2,124	A	+31.2%	+505
	Unlawful Detainer	UD	2,025	▼	-33.7%	-1,029
	Other	OT	219	A	+4,280.0%	+214
	Motion for Judgment	MJ	166	▼	-4.6%	-8
	Show Cause	SC	146	A	+210.6%	+99
	Preliminary Protective Order	PP	113	▼	-1.7%	-2
	Protective Order	PO	103	A	+53.7%	+36
	Abstract	AJ	91	A	+85.7%	+42
	Interrogatory	IN	81	A	+97.6%	+40
	Detinue	DT	11	▼	-38.9%	-7
	Tenants Assertion	TA	4	▼	-50.0%	-4
	Petition-Restore Arms	PR	2	A	_	+2
	Emergency Substantial Risk Order	SR	1	A	-	+1
	Counterclaim	СС	0		-100.0%	-1
	Total		8,582	A	20.1%	+1,437
Civil	Temporary Detention Order	TD	184	A	+30.5%	+43
Commitments	Emergency Custody Order	EC	79	A	+31.7%	+19
Communents	Mental Commitment	MC	0	▼	-100.0%	-1
	Total		263	A	30.2%	+61
	GRAND TOTAL		8,845	A	20.4%	+1,498

Category	Summary	Change	% Change	Absolute Change
Garnishment	3,577	A	+79.9%	+1,589
General Civil	2,307	A	+27.2%	+494
Landlord /Tenant	2,029	▼	-33.7%	-1,033
New to Workload Study	1	A	-	+1
Other	715	A	+136.8%	+413
Protective Orders	216	A	+18.7%	+34
GRAND TOTAL	8,845	A	20.4%	+1,498


^{*} Compared to same time period as previous year

^{**} Case Type Categories are defined in the 2017 Virginia Judicial Workload Assessment

Newport News-Criminal

District: 7 FIPS: 701

January 2025 thru March 2025 Filings (Compared to January 2024 thru March 2024)



Filings by Division & Code

Division	Case Type Description	Code	Summary	Change	% Change	Absolute Change
Criminal	Misdemeanor	M	1,583	▼	-1.8%	-29
Criminal	Felony	F	686	A	+5.7%	+37
	Civil Violation	CV	45	A	+25.0%	+9
	Capias	CA	43	A	+230.8%	+30
	Show Cause	SC	41	A	+13.9%	+5
	Total		2,398	A	2.2%	+52
Traffic	Infraction	I	74	A	+23.3%	+14
Hailic	Misdemeanor	M	40	A	+53.8%	+14
	Felony	F	3	\leftrightarrow		_
	Total		117	A	31.5%	+28
Civil	Other	ОТ	2	A	-	+2
Civii	Preliminary Protective Order	PP	1	A	-	+1
	Warrant in Debt	WD	1	A	-	+1
	Bond Forfeiture	BF	0	▼	-100.0%	-5
	Total		4	▼	-20.0%	-1
	GRAND TOTAL		2,519	A	3.2%	+79

Category	Summary	Change	% Change	Absolute Change
Felony	689	A	+5.7%	+37
General Civil	1	A	-	+1
Infraction/Civil Violation	119	A	+24.0%	+23
Misdemeanor	1,623	A	-0.9%	-15
Other	86	A	+59.3%	+32
Protective Orders	1	A	-	+1
GRAND TOTAL	2,519	A	3.2%	+79

 $[\]ensuremath{^{*}}$ Compared to same time period as previous year

^{**} Case Type Categories are defined in the 2017 Virginia Judicial Workload Assessment

January 2025 thru March 2025 Filings (Compared to January 2024 thru March 2024)

Newport News-Traffic

District: 7 FIPS: 702



Filings by Division & Code

Division	Case Type Description	Code	Summary	Change	% Change	Absolute Change
Criminal	Misdemeanor	M	318	▼	-0.3%	-1
Criminai	Felony	F	66	A	+83.3%	+30
	Civil Violation	CV	51	▼	-19.0%	-12
	Show Cause	SC	26	A	+4.0%	+1
	Capias	CA	14	A	+366.7%	+11
	Restricted Operators License	RL	5	▼	-37.5%	-3
	Total		480	A	5.7%	+26
Traffic	Infraction	I	3,526	▼	-3.7%	-136
Haine	Misdemeanor	M	1,213	▼	-8.7%	-115
	Other	0	94	▼	-33.8%	-48
	Civil Violation	CV	30	A	+11.1%	+3
	Felony	F	26	A	+36.8%	+7
	Show Cause	SC	2	A	-	+2
	Capias	CA	1	A	-	+1
	Restricted Operators License	RL	1	▼	-50.0%	-1
	Total		4,893	▼	-5.5%	-287
Civil	Admin License	AL	73	▼	-22.3%	-21
CIVII	Impoundment	IM	12	▼	-25.0%	-4
	Bond Forfeiture	BF	8	\leftrightarrow		-
	Other	OT	5	A	-16.7%	-1
	Total		98	▼	-21.0%	-26
	GRAND TOTAL			▼	-5.0%	-287

Category	Summary	Change	% Change	Absolute Change
Felony	92	A	+67.3%	+37
General Civil	4	▼	-33.3%	-2
Infraction/Civil Violation	3,701	▼	-5.0%	-193
Misdemeanor	1,537	▼	-7.2%	-120
Other	137	A	-6.2%	-9
GRAND TOTAL	5,471	▼	-5.0%	-287

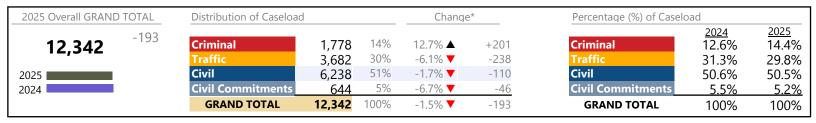
^{*} Compared to same time period as previous year

^{**} Case Type Categories are defined in the 2017 Virginia Judicial Workload Assessment

Hampton

January 2025 thru March 2025 Filings (Compared to January 2024 thru March 2024)

District: 8 FIPS: 650



Filings by Division & Code

Division	Cons. Tomas Description	Carla			0/ 6	
Division	Case Type Description	Code	Summary	Change	% Change	Absolute Change
Criminal	Misdemeanor	M	1,086	A	+11.8%	+115
<u> </u>	Felony	F	502	A	+20.4%	+85
	Capias	CA	80	A	+3.9%	+3
	Show Cause	SC	61	▼	-15.3%	-11
	Civil Violation	CV	49	<u> </u>	+22.5%	+9
	Total		1,778		12.7%	+201
Traffic	Infraction	I	2,437	▼	-11.3%	-309
Hairie	Misdemeanor	M	1,072	▼	-3.5%	-39
	Civil Violation	CV	137	A	-	+137
	Felony	F	16	▼	-42.9%	-12
	Capias	CA	13	▼	-31.6%	-6
	Show Cause	SC	7	▼	-41.7%	-5
	Restricted Operators License	RL	0	▼	-100.0%	-4
	Total		3,682	▼	-6.1%	-238
Civil	Warrant in Debt	WD	2,390	A	+10.0%	+217
Civii	Garnishment	GA	1,803	A	+15.9%	+247
	Unlawful Detainer	UD	1,339	▼	-27.6%	-511
	Other	OT	160	A	+15.1%	+21
	Preliminary Protective Order	PP	95	▼	-19.5%	-23
	Show Cause	SC	92	▼	-1.1%	-1
	Bond Forfeiture	BF	73	▼	-28.4%	-29
	Protective Order	PO	70	▼	-6.7%	-5
	Motion for Judgment	MJ	65	A	+44.4%	+20
	Admin License	AL	51	▼	-7.3%	-4
	Abstract	AJ	30	▼	-37.5%	-18
	Interrogatory	IN	30	A	+30.4%	+7
	Tenants Assertion	TA	20	A	+100.0%	+10
	Detinue	DT	8	▼	-83.0%	-39
	Counterclaim	CC	5	▼	-50.0%	-5
	Impoundment	IM	3	A	+200.0%	+2
	Capias	CA	2	\leftrightarrow		-
	Petition-Restore Arms	PR	1	\leftrightarrow		-
	Third Party Claim	TH	1	A	-	+1
	Total		6,238	▼	-1.7%	-110
Civil	Mental Commitment	MC	328	A	+11.9%	+35
Commitments	Temporary Detention Order	TD	205	▼	-8.1%	-18
Communication	Emergency Custody Order	EC	72	▼	-44.6%	-58
	Other	OT	29	▼	-9.4%	-3
	Medical Emergency Temporary Detention Order	MT	10	▼	-16.7%	-2
	Total		644	▼	-6.7%	-46
	GRAND TOTAL		12,342	▼	-1.5%	-193

Category	Summary	Change	% Change	Absolute Change
Felony	518	▼	+16.4%	+73
Garnishment	1,833	A	+16.1%	+254
General Civil	2,504	▼	+7.7%	+180

^{*} Compared to same time period as previous year

^{**} Case Type Categories are defined in the 2017 Virginia Judicial Workload Assessment

January 2025 thru March 2025 Filings (Compared to January 2024 thru March 2024)

H	ampton
District: 8	FIPS: 650


Infraction (Civil Violation	2,623	A	-5.9%	-163
Infraction/Civil Violation	·	_	-5.9%	-103
Involuntary Civil Commitments	29	▼	-9.4%	-3
Landlord /Tenant	1,359	A	-26.9%	-501
Misdemeanor	2,158	▼	+3.5%	+72
Other	1,153	A	-6.3%	-77
Protective Orders	165	▼	-14.5%	-28
GRAND TOTAL	12,342	▼	-1.5%	-193

^{*} Compared to same time period as previous year

^{**} Case Type Categories are defined in the 2017 Virginia Judicial Workload Assessment

Charles City
District: 9 FIPS: 036

January 2025 thru March 2025 Filings (Compared to January 2024 thru March 2024)



Filings by Division & Code

Division	Case Type Description	Code	Summary	Change	% Change	Absolute Change
Criminal	Misdemeanor	M	33	A	+6.5%	+2
Criminal	Civil Violation	CV	8	A	+700.0%	+7
	Felony	F	4	▼	-33.3%	-2
	Show Cause	SC	3	A	-	+3
	Capias	CA	0	▼	-100.0%	-5
	Restricted Operators License	RL	0	▼	-100.0%	-1
	Total		48	A	9.1%	+4
Traffic	Infraction	I	153		-30.1%	-66
Traine	Misdemeanor	M	30	▼	-42.3%	-22
	Capias	CA	1	A	- 7	+1
	Felony	F	1	A	-	+1
	Show Cause	SC	1	▼	-75.0%	-3
	Restricted Operators License	RL	0	▼	-100.0%	-1
	Total		186	▼	-32.6%	-90
Civil	Warrant in Debt	WD	61	A	+41.9%	+18
CIVII	Garnishment	GA	30	▼	-14.3%	-5
	Admin License	AL	4	A	+300.0%	+3
	Interrogatory	IN	1	A	- 7	+1
	Unlawful Detainer	UD	1	▼	-83.3%	-5
	Counterclaim	CC	0	▼	-100.0%	-1
	Detinue	DT	0	▼	-100.0%	-1
	Other	ОТ	0	▼	-100.0%	-3
	Preliminary Protective Order	PP	0	▼	-100.0%	-4
	Protective Order	РО	0	▼	-100.0%	-4
	Total		97	▼	-1.0%	-1
Civil	Emergency Custody Order	EC	1	A	-7	+1
Commitments	Temporary Detention Order	TD	1			+1
Committee	Total		2	A	-	+2
	GRAND TOTAL		333	▼	-20.3%	-85

Summary	Change	% Change	Absolute Change
5	A	-16.7%	-1
31	A	-11.4%	-4
61	▼	+38.6%	+17
161	A	-26.8%	-59
1	▼	-83.3%	-5
63	▼	-25.9%	-22
11	A	-21.4%	-3
0	▼	-100.0%	-8
333	▼	-20.3%	-85
	5 31 61 161 1 63 11	5	5


^{*} Compared to same time period as previous year

^{**} Case Type Categories are defined in the 2017 Virginia Judicial Workload Assessment

Gloucester

January 2025 thru March 2025 Filings (Compared to January 2024 thru March 2024)

District: 9 FIPS: 073



Filings by Division & Code

Criminal Traffic	Case Type Description Misdemeanor Felony Capias Show Cause Civil Violation Total Infraction	Code M F CA SC CV	184 53 42 38 12	Change V	% Change -36.8% -19.7% +68.0% +100.0% -29.4%	-107 -13 +17 +19
	Felony Capias Show Cause Civil Violation Total Infraction	F CA SC CV	53 42 38 12	A	-19.7% +68.0% +100.0%	-13 +17
	Capias Show Cause Civil Violation Total Infraction	CA SC CV	53 42 38 12	A	+68.0% +100.0%	+17
Traffic	Show Cause Civil Violation Total Infraction	SC CV	38 12	_	+100.0%	
Traffic	Civil Violation Total Infraction	CV	12	_		+19
Traffic	Total Infraction		12	▼	_29.4%	
Traffic	Infraction	*	220		-LJ.470	-5
Traffic		Ţ	329	▼	-21.3%	-89
Haine	NAC- de una accesa de un	I	1,908	▼	-1.6%	-31
	Misdemeanor	M	235	A	+5.9%	+13
	Felony	F	7	A	+133.3%	+4
	Show Cause	SC	7	A	+250.0%	+5
	Capias	CA	1	\leftrightarrow		-
	Restricted Operators License	RL	0	▼	-100.0%	-1
	Total		2,158	▼	-0.5%	-10
Civil	Warrant in Debt	WD	426	A	+91.0%	+203
Civii	Garnishment	GA	152	A	+21.6%	+27
	Unlawful Detainer	UD	61	▼	-19.7%	-15
	Other	OT	37			-
	Impoundment	IM	30	A	+36.4%	+8
	Admin License	AL	28	▼	-3.4%	-1
	Preliminary Protective Order	PP	28	A	+16.7%	+4
	Protective Order	PO	15	A	+114.3%	+8
	Show Cause	SC	6	A	+200.0%	+4
	Detinue	DT	3	A	+50.0%	+1
	Interrogatory	IN	3	A	+50.0%	+1
	Bond Forfeiture	BF	2	▼	-71.4%	-5
	Abstract	AJ	1	▼	-66.7%	-2
	Motion for Judgment	MJ	1	▼	-66.7%	-2
	Petition-Restore Arms	PR	1	\leftrightarrow		-
	Tenants Assertion	TA	1	A	-	+1
	Counterclaim	CC	0	▼	-100.0%	-1
	Total		795	A	41.0%	+231
Civil	Temporary Detention Order	TD	9	▼	-40.0%	-6
Commitments	Emergency Custody Order	EC	5	▼	-16.7%	-1
Commitments	Mental Commitment	MC	0		-100.0%	-1
	Total		14	▼	-36.4%	-8
	GRAND TOTAL		3,296	A	3.9%	+124

Category	Summary	Change	% Change	Absolute Change
Felony	60	^	-13.0%	-9
Garnishment	155	A	+22.0%	+28
General Civil	433	A	+88.3%	+203
Infraction/Civil Violation	1,920	▼	-1.8%	-36
Landlord /Tenant	62	A	-18.4%	-14
Misdemeanor	419	▼	-18.5%	-95
Othor	204	A	120.7%	. 25

^{*} Compared to same time period as previous year

^{**} Case Type Categories are defined in the 2017 Virginia Judicial Workload Assessment

January 2025 thru March 2025 Filings (Compared to January 2024 thru March 2024)

GloucesterDistrict: 9 FIPS: 073

 Protective Orders
 43
 ▲ +38.7%
 +1


 GRAND TOTAL
 3,296
 ▲ 3.9%
 +12.4

^{*} Compared to same time period as previous year

^{**} Case Type Categories are defined in the 2017 Virginia Judicial Workload Assessment

January 2025 thru March 2025 Filings (Compared to January 2024 thru March 2024)

King & Queen
District: 9 FIPS: 097



Filings by Division & Code

Case Type Description	Code	Summary	Change	% Change	Absolute Change
Misdemeanor	M	48	A	+23.1%	+9
Show Cause	SC	11	A	-	+11
Felony	F	8	▼	-11.1%	-1
Civil Violation	CV	2	A	+100.0%	+1
Capias	CA	0	▼	-100.0%	-2
Restricted Operators License	RL	0		-100.0%	-1
Total		69	A	32.7%	+17
Infraction	I	700	A	+22.0%	+126
Misdemeanor	M	130	A	+71.1%	+54
Show Cause	SC	2	A	+100.0%	+1
Capias	CA	1	A	-	+1
Felony	F	1	A	-	+1
Restricted Operators License	RL	1	\leftrightarrow		-
Total		835	A	28.1%	+183
Warrant in Debt	WD	149	A	+577.3%	+127
Garnishment	GA	20	\Leftrightarrow		-
Other	OT	6	A	+20.0%	+1
	AL	5	A	+66.7%	+2
Detinue	DT	3	A	+50.0%	+1
	PP	2	▼	-33.3%	-1
	CC	1	A	-	+1
		1	A	-	+1
		0	▼		-4
	UD	U	▼		-6
Total		187	A	187.7%	+122
Temporary Detention Order	TD	3	A	+200.0%	+2
Emergency Custody Order	EC	1	A	-	+1
Total		4	A	300.0%	+3
GRAND TOTAL		1,095	A	42.2%	+325
	Misdemeanor Show Cause Felony Civil Violation Capias Restricted Operators License Total Infraction Misdemeanor Show Cause Capias Felony Restricted Operators License Total Warrant in Debt Garnishment Other Admin License Detinue Preliminary Protective Order Counterclaim Impoundment Protective Order Unlawful Detainer Total Temporary Detention Order Emergency Custody Order Total	Misdemeanor Show Cause Felony Filivil Violation CV Capias Restricted Operators License Total Infraction Misdemeanor Misdemeanor Misdemeanor Show Cause Capias Capias Felony Filivil Restricted Operators License Total Warrant in Debt Garnishment Garnishment Other Other Admin License Detinue Detinue Detinue Detinue Dreliminary Protective Order Counterclaim Impoundment Protective Order Unlawful Detainer Und Total Temporary Detention Order Emergency Custody Order Emergency Custody Order Ecc	Misdemeanor M 48 Show Cause SC 11 Felony F 8 Civil Violation CV 2 Capias CA 0 Restricted Operators License RL 0 Infraction I 700 Misdemeanor M 130 Show Cause SC 2 Capias CA 1 Felony F 1 Restricted Operators License RL 1 Warrant in Debt WD 149 Garnishment GA 20 Other OT 6 Admin License AL 5 Detinue DT 3 Preliminary Protective Order PP 2 Counterclaim CC 1 Impoundment IM 1 Protective Order PO 0 Unlawful Detainer UD 0 Unlawful Detainer TD 3	Misdemeanor M 48 ▲ Show Cause SC 11 ▲ Felony F 8 Y Civil Violation CV 2 ▲ Capias CA 0 Y Restricted Operators License RL 0 Y Restricted Operators License RL 0 Y Misdemeanor M 130 A Misdemeanor M 130 A Show Cause SC 2 A Capias CA 1 A Felony F 1 A Restricted Operators License RL 1 A Restricted Operators License RL 1 A Restricted Operators License RL 1 A Warrant in Debt WD 149 A Garnishment GA 20 □ Garnishment GA 20 □ Other OT	Misdemeanor M 48 ▲ +23.1% Show Cause SC 11 ▲ Felony F 8 ▼ -11.1% Civil Violation CV 2 ▲ +100.0% Capias CA 0 ▼ -100.0% Restricted Operators License RL 0 ▼ -100.0% Restricted Operators License RL 0 ▼ -100.0% Misdemeanor M 130 ▲ +71.1% Show Cause SC 2 A +100.0% Capias CA 1 A - Felony F 1 A - Restricted Operators License RL 1 A - Golya CA


Category	Summary	Change	% Change	Absolute Change
Felony	9	_		0
Garnishment	20	\leftrightarrow		0
General Civil	152	A	+533.3%	+128
Infraction/Civil Violation	702	A	+22.1%	+127
Landlord /Tenant	0	▼	-100.0%	-6
Misdemeanor	179	▼	+53.0%	+62
Other	31	A	+158.3%	+19
Protective Orders	2	▼	-71.4%	-5
GRAND TOTAL	1,095	A	42.2%	+325

^{*} Compared to same time period as previous year

^{**} Case Type Categories are defined in the 2017 Virginia Judicial Workload Assessment

January 2025 thru March 2025 Filings (Compared to January 2024 thru March 2024)

King WilliamDistrict: 9 FIPS: 101



Filings by Division & Code

Division	Case Type Description	Code	Summary	Change	% Change	Absolute Change
Criminal	Misdemeanor	M	81	A	+8.0%	+6
Criminai	Felony	F	17	\leftrightarrow		-
	Show Cause	SC	11	A	+450.0%	+9
	Capias	CA	5	\Leftrightarrow		-
	Civil Violation	CV	4	A	+100.0%	+2
	Restricted Operators License	RL	0	▼	-100.0%	-1
	Total		118	A	15.7%	+16
Traffic	Infraction	I	602	▼	-24.8%	-199
Hailic	Misdemeanor	M	106	▼	-17.2%	-22
	Capias	CA	1	▼	-50.0%	-1
	Show Cause	SC	1	\leftrightarrow		-
	Civil Violation	CV	0	▼	-100.0%	-2
	Total	-	710	▼	-24.0%	-224
Civil	Warrant in Debt	WD	143	A	+28.8%	+32
CIVII	Garnishment	GA	79	A	+19.7%	+13
	Other	ОТ	13	A	+8.3%	+1
	Unlawful Detainer	UD	13	▼	-45.8%	-11
	Admin License	AL	8	A	+166.7%	+5
	Protective Order	PO	6	▼	-14.3%	-1
	Preliminary Protective Order	PP	5	A	+66.7%	+2
	Detinue	DT	1	\Leftrightarrow		-
	Interrogatory	IN	1	A	-	+1
	Show Cause	SC	1	A	-	+1
	Abstract	AJ	0	▼	-100.0%	-2
	Counterclaim	CC	0	▼	-100.0%	-1
	Total		270	A	17.4%	+40
Civil	Temporary Detention Order	TD	3	A	+50.0%	+1
Commitments	Emergency Custody Order	EC	2	A	-	+2
Commitments	Total		5	A	150.0%	+3
	GRAND TOTAL		1,103	▼	-13.0%	-165
			,			

Category	Summary	Change	% Change	Absolute Change
Felony	17	\leftrightarrow		0
Garnishment	80	A	+21.2%	+14
General Civil	145	A	+28.3%	+32
Infraction/Civil Violation	606	▼	-24.7%	-199
Landlord /Tenant	13	▼	-45.8%	-11
Misdemeanor	187	▼	-8.3%	-17
Other	44	A	+51.7%	+15
Protective Orders	11	A	+10.0%	+1
GRAND TOTAL	1,103	▼	-13.0%	-165

^{*} Compared to same time period as previous year

^{**} Case Type Categories are defined in the 2017 Virginia Judicial Workload Assessment

Mathews

January 2025 thru March 2025 Filings (Compared to January 2024 thru March 2024)

District: 9 FIPS: 115



Filings by Division & Code

Division	Case Type Description	Code	Summary	Change	% Change	Absolute Change
Criminal	Misdemeanor	M	33	▼	-40.0%	-22
Criminai	Felony	F	21	A	+162.5%	+13
	Capias	CA	5	A	+25.0%	+1
	Show Cause	SC	3	A	+50.0%	+1
	Civil Violation	CV	1	▼	-83.3%	-5
	Total	-	63	▼	-16.0%	-12
Traffic	Infraction	I	259	A	+7.9%	+19
Hailic	Misdemeanor	M	47	▼	-24.2%	-15
	Capias	CA	1	▼	-50.0%	-1
	Felony	F	1	A	-	+1
	Total		308	A	1.3%	+4
Civil	Warrant in Debt	WD	24	▼	-25.0%	-8
CIVII	Garnishment	GA	22	A	+10.0%	+2
	Other	OT	6	▼	-25.0%	-2
	Preliminary Protective Order	PP	5	▼	-16.7%	-1
	Unlawful Detainer	UD	5	▼	-50.0%	-5
	Protective Order	PO	4	▼	-20.0%	-1
	Admin License	AL	3	▼	-57.1%	-4
	Impoundment	IM	1	\leftrightarrow		-
	Total		70	▼	-21.3%	-19
Civil	Temporary Detention Order	TD	3	A	+50.0%	+1
Commitments	Emergency Custody Order	EC	2		_	+2
Commitments	Total		5	A	150.0%	+3
	GRAND TOTAL		446	▼	-5.1%	-24

Category	Summary	Change	% Change	Absolute Change
Felony	22	A	+175.0%	+14
Garnishment	22	A	+10.0%	+2
General Civil	24	▼	-27.3%	-9
Infraction/Civil Violation	260	▼	+5.7%	+14
Landlord /Tenant	5	▼	-50.0%	-5
Misdemeanor	80	▼	-31.6%	-37
Other	24	A	-4.0%	-1
Protective Orders	9	▼	-18.2%	-2
GRAND TOTAL	446	▼	-5.1%	-24


^{*} Compared to same time period as previous year

^{**} Case Type Categories are defined in the 2017 Virginia Judicial Workload Assessment

Middlesex

January 2025 thru March 2025 Filings (Compared to January 2024 thru March 2024)

District: 9 FIPS: 119



Filings by Division & Code

Division	Case Type Description	Code	Summary	Change	% Change	Absolute Change
Criminal	Misdemeanor	M	36	▼	-45.5%	-3(
Cililliai	Felony	F	7	▼	-46.2%	-6
	Capias	CA	5	A	+150.0%	+3
	Show Cause	SC	3	A	+200.0%	+2
	Civil Violation	CV	0	▼	-100.0%	-2
	Total		51	▼	-40.7%	-35
Traffic	Infraction	I	205	▼	-6.4%	-14
Hairie	Misdemeanor	M	41	▼	-24.1%	-13
	Show Cause	SC	3	A	-	+3
	Capias	CA	1	A	-	+1
	Felony	F	1	\leftrightarrow		-
	Civil Violation	CV	0		-100.0%	
	Total		251	▼	-8.7%	-24
Civil	Warrant in Debt	WD	46	▼	-8.0%	-4
Civii	Garnishment	GA	18	▼	-28.0%	- 7
	Other	OT	6	▼	-33.3%	-3
	Unlawful Detainer	UD	5	▼	-58.3%	- 7
	Admin License	AL	3	▼	-40.0%	-2
	Interrogatory	IN	3	A	-	+3
	Preliminary Protective Order	PP	2	▼	-50.0%	-2
	Abstract	AJ	1	▼	-50.0%	-1
	Protective Order	PO	1	▼	-50.0%	-1
	Bond Forfeiture	BF	0	▼	-100.0%	-1
	Detinue	DT	0	▼	-100.0%	-2
	Impoundment	IM	0	▼	-100.0%	-3
	Motion for Judgment	MJ	0		-100.0%	-1
	Total		85	▼	-26.7%	-31
Civil	Temporary Detention Order	TD	6	A	+100.0%	+3
mmitments	Emergency Custody Order	EC	1	▼	-66.7%	-2
	Total		7	A	16.7%	+1

Category	Summary	Change	% Change	Absolute Change
Felony	8	▼	-42.9%	-6
Garnishment	21	A	-16.0%	-4
General Civil	46	▼	-16.4%	-9
Infraction/Civil Violation	205	▼	-8.5%	-19
Landlord /Tenant	5	▼	-58.3%	-7
Misdemeanor	77	▼	-35.8%	-43
Other	29	A	+7.4%	+2
Protective Orders	3	▼	-50.0%	-3
GRAND TOTAL	394	▼	-18.4%	-89

^{*} Compared to same time period as previous year

^{**} Case Type Categories are defined in the 2017 Virginia Judicial Workload Assessment

New Kent

January 2025 thru March 2025 Filings (Compared to January 2024 thru March 2024)

District: 9 FIPS: 127

2025 Overall GRAND TOTAL	Distribution of Caseload	d		Change	e*	Percentage (%) of Caselo	oad	
2,785 +98	Criminal Traffic	298 2,128	11% 76%	2.4% ▲ 1.5% ▲	+7 +32	Criminal Traffic	<u>2024</u> 10.8% 78.0%	2025 10.7% 76.4%
2025	Civil	355	13%	18.7% ▲	+56	Civil	11.1%	12.7%
2024	Civil Commitments	4	0%	300.0% ▲	+3	Civil Commitments	0.0%	0.1%
	GRAND TOTAL	2,785	100%	3.6% ▲	+98	GRAND TOTAL	100%	100%

Filings by Division & Code

Division	Case Type Description	Code	Summary	Change	% Change	Absolute Change
Criminal	Misdemeanor	M	173	▼	-3.9%	-7
riiiiiai	Felony	F	56	▼	-16.4%	-11
	Capias	CA	30	A	+36.4%	3+
	Show Cause	SC	26	A	+136.4%	+15
	Civil Violation	CV	13	A	+18.2%	+2
	Total		298	A	2.4%	+7
Fraffic	Infraction	I	1,307	▼	-2.6%	-35
Tarric	Misdemeanor	M	755	A	+6.9%	+49
	Show Cause	SC	22	A	+15.8%	+3
	Capias	CA	18	▼	-14.3%	-3
	Civil Violation	CV	13	A	+225.0%	+9
	Felony	F	12	A	+200.0%	+{
	Other	0	1	A	-	+
	Total		2,128	A	1.5%	+32
Civil	Warrant in Debt	WD	190	A	+41.8%	+5
CIVII	Garnishment	GA	83	A	+9.2%	+
	Admin License	AL	28	A	+7.7%	+
	Other	ОТ	13	A	-13.3%	-
	Impoundment	IM	11	A	+266.7%	+
	Protective Order	PO	10	A	+100.0%	+
	Bond Forfeiture	BF	8	A	+700.0%	+
	Preliminary Protective Order	PP	4	▼	-75.0%	-1
	Unlawful Detainer	UD	4	▼	-55.6%	-
	Abstract	AJ	1	▼	-75.0%	-
	Interrogatory	IN	1	▼	-75.0%	-
	Motion for Judgment	MJ	1	\leftrightarrow		
	Show Cause	SC	1	▼	-66.7%	-
	Detinue	DT	0	▼	-100.0%	-
	Total		355	A	18.7%	+5
Civil	Emergency Custody Order	EC	2	A	_	+
mmitments	Tanana ana Datantian Ondan	TD	2	A	+100.0%	+
			4	A	300.0%	+
mmuments	Total		4	_	300.0%	Τ,

Category	Summary	Change	% Change	Absolute Change
Felony	68	A	-4.2%	-3
Garnishment	84	▼	+5.0%	+4
General Civil	200	A	+40.8%	+58
Infraction/Civil Violation	1,334	A	-1.7%	-23
Landlord /Tenant	4	▼	-55.6%	-5
Misdemeanor	928	A	+4.7%	+42
Other	153	A	+26.4%	+32
Protective Orders	14	A	-33.3%	-7
GRAND TOTAL	2,785	A	3.6%	+98

^{*} Compared to same time period as previous year

^{**} Case Type Categories are defined in the 2017 Virginia Judicial Workload Assessment

New KentDistrict: 9 FIPS: 127


January 2025 thru March 2025 Filings (Compared to January 2024 thru March 2024)

^{*} Compared to same time period as previous year

Williamsburg

January 2025 thru March 2025 Filings (Compared to January 2024 thru March 2024)

District: 9 FIPS: 830



Filings by Division & Code

Division	Case Type Description	Code	Summary	Change	% Change	Absolute Change
Criminal	Misdemeanor	M	305	▼	-23.6%	-94
Criminai	Felony	F	129	▼	-22.3%	-37
	Capias	CA	84	▼	-2.3%	-2
	Show Cause	SC	42	A	+27.3%	+9
	Civil Violation	CV	20	A	+66.7%	+8
	Motion	MO	6	▼	-33.3%	-3
	Total		586	▼	-16.9%	-119
Traffic	Infraction	I	2,108	A	+24.8%	+419
Hanne	Misdemeanor	M	623	A	+34.8%	+161
	Capias	CA	24	A	+100.0%	+12
	Show Cause	SC	20	▼	-9.1%	-2
	Felony	F	12	A	+71.4%	+5
	Civil Violation	CV	11	A	+57.1%	+4
	Other	0	1_		-	+1
	Total		2,799	A	27.3%	+600
Civil	Warrant in Debt	WD	535	A	+23.6%	+102
CIVII	Garnishment	GA	299	A	+13.7%	+36
	Unlawful Detainer	UD	181	▼	-47.2%	-162
	Other	OT	48	▼	-27.3%	-18
	Admin License	AL	31	A	+40.9%	+9
	Preliminary Protective Order	PP	27	▼	-10.0%	-3
	Protective Order	PO	20	▼	-13.0%	-3
	Interrogatory	IN	19	\leftrightarrow		-
	Show Cause	SC	19	A	+137.5%	+11
	Abstract	AJ	16	A	+128.6%	+9
	Bond Forfeiture	BF	7	A	-	+7
	Impoundment	IM	7	▼	-46.2%	-6
	Motion for Judgment	MJ	6	A	+50.0%	+2
	Capias	CA	2	A	-	+2
	Counterclaim	CC	1	A	-	+1
	Detinue	DT	1	▼	-66.7%	-2
	Tenants Assertion	TA	1	▼	-66.7%	-2
	Overweight	OC	0	▼	-100.0%	-1
	Petition-Restore Arms	PR	0	<u> </u>	-100.0%	-1
	Total		1,220	▼	-1.5%	-19
Civil	Mental Commitment	MC	396	A	+22.2%	+72
Commitments	Other	ОТ	207	A	+31.0%	+49
	Temporary Detention Order	TD	46	\leftrightarrow		-
	Emergency Custody Order	EC	19		+35.7%	+5
	Total		668	A	23.2%	+126
	GRAND TOTAL		5,273	A	12.6%	+588

Category	Summary	Change	% Change	Absolute Change
Felony	141	A	-18.5%	-32
Garnishment	318	A	+12.8%	+36
General Civil	544	▼	+20.9%	+94

^{*} Compared to same time period as previous year

^{**} Case Type Categories are defined in the 2017 Virginia Judicial Workload Assessment

January 2025 thru March 2025 Filings (Compared to January 2024 thru March 2024)

Will	lia	ms	burg
District:	9	FIP	S: 830

Infraction/Civil Violation	2,140	A	+25.2%	+431
Involuntary Civil Commitments	207	A	+31.0%	+49
Landlord /Tenant	182	▼	-47.4%	-164
Misdemeanor	928	A	+7.8%	+67
Other	766	A	+17.3%	+113
Protective Orders	47	▼	-11.3%	-6
GRAND TOTAL	5,273	A	12.6%	+588


^{*} Compared to same time period as previous year

^{**} Case Type Categories are defined in the 2017 Virginia Judicial Workload Assessment

January 2025 thru March 2025 Filings (Compared to January 2024 thru March 2024)

York

District: 9 FIPS: 199



Filings by Division & Code

	- Code					
Division	Case Type Description	Code	Summary	Change	% Change	Absolute Change
Criminal	Misdemeanor	M	298	▼	-20.1%	-75
Criminal	Felony	F	174	▼	-7.4%	-14
	Capias	CA	67	A	+31.4%	+16
	Show Cause	SC	49	A	+206.3%	+33
	Civil Violation	CV	7	▼	-46.2%	-6
	Total		595	▼	-7.2%	-46
Traffic	Infraction	I	3,539	A	+8.3%	+272
Trairie	Misdemeanor	M	825	▼	-3.6%	-31
	Civil Violation	CV	24	A	-	+24
	Felony	F	14	A	+100.0%	+7
	Capias	CA	9	A	+28.6%	+2
	Show Cause	SC	6		+100.0%	+3
	Total		4,417	A	6.7%	+277
Civil	Warrant in Debt	WD	478	A	+49.4%	+158
CIVII	Garnishment	GA	278	A	+17.8%	+42
	Unlawful Detainer	UD	174	▼	-21.6%	-48
	Other	ОТ	38	▼	-25.5%	-13
	Admin License	AL	36	A	+16.1%	+5
	Impoundment	IM	26	A	+62.5%	+10
	Preliminary Protective Order	PP	22	A	+4.8%	+1
	Protective Order	PO	19	A	+46.2%	+6
	Zoning Violation	ZO	18	A	+350.0%	+14
	Abstract	AJ	6	▼	-57.1%	-8
	Motion for Judgment	MJ	6	\leftrightarrow		-
	Detinue	DT	2	▼	-50.0%	-2
	Interrogatory	IN	2	▼	-75.0%	-6
	Show Cause	SC	2	▼	-50.0%	-2
	Overweight	OC	1	A	-	+1
	Petition to Require Blood Test	BT	1	A	-	+1
	Petition-Restore Arms	PR	1	\leftrightarrow		-
	Tenants Assertion	TA	1	A	-	+1
	Counterclaim	CC	0	▼	-100.0%	-1
	Total		1,111	A	16.7%	+159
Civil	Temporary Detention Order	TD	25	A	+56.3%	+9
Commitments	Emergency Custody Order	EC	9	A	+28.6%	+2
Commitments	Other	ОТ	1	A	-	+1
	Medical Emergency Temporary Detention Order	MT	0	▼	-100.0%	-3
	Total		35	A	34.6%	+9
	GRAND TOTAL		6,158	A	6.9%	+399
			·			

Category	Summary	Change	% Change	Absolute Change
Felony	188	A	-3.6%	-7
Garnishment	280	▼	+14.8%	+36
General Civil	490	▼	+45.4%	+153
Infraction/Civil Violation	3,571	A	+8.9%	+291

^{*} Compared to same time period as previous year

^{**} Case Type Categories are defined in the 2017 Virginia Judicial Workload Assessment

January 2025 thru March 2025 Filings (Compared to January	ary 2024 thru March 2024)		District: 9	FIPS: 199
Involuntary Civil Commitments	1	A	-	+1
Landlord /Tenant	175	A	-21.2%	-47
Misdemeanor	1,141	A	-7.5%	-92
Other	271	A	+26.6%	+57
Protective Orders	41	A	+20.6%	+7

6,158

6.9%

CPSS - GCMS CASELOAD STATISTICS OF THE GENERAL DISTRICT COURTS

GRAND TOTAL

^{*} Compared to same time period as previous year

^{**} Case Type Categories are defined in the 2017 Virginia Judicial Workload Assessment

AppomattoxDistrict: 10 FIPS: 011

January 2025 thru March 2025 Filings (Compared to January 2024 thru March 2024)

_ 2025 Overall GRAND TOTAL	Distribution of Caseload			Chang	e*	Percentage (%) of Caselo	oad	
1,436 +501	Criminal Traffic	125 982	9% 68%	4.2% ▲ 69.9% ▲	+5 +404	Criminal Traffic	<u>2024</u> 12.8% 61.8%	2025 8.7% 68.4%
2025	Civil	328	23%	40.8% ▲	+95	Civil	24.9%	22.8%
2024	Civil Commitments	1	0%	-75.0% ▼	-3	Civil Commitments	0.4%	0.1%
	GRAND TOTAL	1,436	100%	53.6% ▲	+501	GRAND TOTAL	100%	100%

Filings by Division & Code

Division	Case Type Description	Code	Summary	Change	% Change	Absolute Change
Criminal	Misdemeanor	M	78	A	+14.7%	+1(
Criminal	Felony	F	28	A	+47.4%	+ 9
	Show Cause	SC	9	▼	-35.7%	-
	Civil Violation	CV	7	A	+133.3%	+
	Capias	CA	3	▼	-81.3%	-13
	Total		125	A	4.2%	+!
Traffic	Infraction	I	807	A	+74.7%	+34
Hairic	Misdemeanor	M	164	A	+56.2%	+5
	Felony	F	5	A	+66.7%	+
	Capias	CA	3	A	+50.0%	+
	Show Cause	SC	3		-50.0%	-3
	Total		982	A	69.9%	+404
Civil	Warrant in Debt	WD	153	A	+53.0%	+5
CIVII	Garnishment	GA	82	A	+86.4%	+3
	Detinue	DT	24	▼	-22.6%	
	Other	OT	18	A	+80.0%	+
	Admin License	AL	11	A	+175.0%	+
	Preliminary Protective Order	PP	10	▼	-16.7%	-
	Protective Order	PO	10	▼	-23.1%	-
	Unlawful Detainer	UD	10	▼	-16.7%	-
	Impoundment	IM	3	A	-	+
	Interrogatory	IN	3	A	-	+
	Show Cause	SC	3	▼	-25.0%	-
	Abstract	AJ	1	\Leftrightarrow		
	Bond Forfeiture	BF	0		-100.0%	-2
	Total		328		40.8%	+9!
Civil	Temporary Detention Order	TD	1	A	-	+
ommitments	Emergency Custody Order	EC	0		-100.0%	-2
	Total		1	▼	-75.0%	-3
	GRAND TOTAL		1,436	A	53.6%	+501

Category	Summary	Change	% Change	Absolute Change
Felony	33	A	+50.0%	+11
Garnishment	85	A	+93.2%	+41
General Civil	181	A	+37.1%	+49
Infraction/Civil Violation	814	A	+75.1%	+349
Landlord /Tenant	10	▼	-16.7%	-2
Misdemeanor	242	A	+39.9%	+69
Other	51	A	-17.7%	-11
Protective Orders	20	▼	-20.0%	-5
GRAND TOTAL	1,436	A	53.6%	+501

^{*} Compared to same time period as previous year

^{**} Case Type Categories are defined in the 2017 Virginia Judicial Workload Assessment

BuckinghamDistrict: 10 FIPS: 029

January 2025 thru March 2025 Filings (Compared to January 2024 thru March 2024)

2025 Overall GRAND TOTAL	Distribution of Caseload			Change	<u>,</u> *	Percentage (%) of Caseload		
+115						<u> </u>	<u>2024</u>	2025
1,153	Criminal	159	14%	45.9% ▲	+50	Criminal	10.5%	13.8%
1,133	Traffic	767	67%	5.1% ▲	+37	Traffic	70.3%	66.5%
2025	Civil	221	19%	15.1% ▲	+29	Civil	18.5%	19.2%
2024	Civil Commitments	6	1%	-14.3% ▼	-1	Civil Commitments	0.7%	<u>0.5%</u>
	GRAND TOTAL	1,153	100%	11.1% ▲	+115	GRAND TOTAL	100%	100%

Filings by Division & Code

Division	Case Type Description	Code	Summary	Change	% Change	Absolute Change
Criminal	Misdemeanor	M	72	A	+4.3%	+3
Criminai	Felony	F	62	A	+148.0%	+37
	Show Cause	SC	14	A	+100.0%	+7
	Capias	CA	8	A	+33.3%	+2
	Civil Violation	CV	3	A	+50.0%	+1
1	Total		159	A	45.9%	+50
Traffic	Infraction	I	609	A	+3.7%	+22
Haine	Misdemeanor	M	141	A	+2.2%	+3
	Civil Violation	CV	10	A	-	+10
	Show Cause	SC	6	A	+100.0%	+3
	Capias	CA	1	\leftrightarrow		-
	Felony	F	0		-100.0%	-1
	Total		767	A	5.1%	+37
Civil	Warrant in Debt	WD	115	A	+35.3%	+30
CIVII	Garnishment	GA	51	A	+15.9%	+7
	Other	OT	14	▼	+16.7%	+2
	Impoundment	IM	8	▼	-52.9%	-9
	Unlawful Detainer	UD	8	\leftrightarrow		-
	Protective Order	PO	7	A	+16.7%	+1
	Admin License	AL	6	▼	-14.3%	-1
	Detinue	DT	5	A	+150.0%	+3
	Preliminary Protective Order	PP	3	▼	-62.5%	-5
	Show Cause	SC	3	A	+50.0%	+1
	Interrogatory	IN	1	A	-	+1
	Bond Forfeiture	BF	0	•	-100.0%	
	Total		221		15.1%	+29
Civil	Temporary Detention Order	TD	5	▼	-16.7%	-1
ommitment	Emergency Custody Order	EC	1	\leftrightarrow		
	Total		6	▼	-14.3%	-1
	GRAND TOTAL		1,153	A	11.1%	+115

Category	Summary	Change	% Change	Absolute Change
Felony	62	A	+138.5%	+36
Garnishment	52	A	+18.2%	+8
General Civil	120	A	+36.4%	+32
Infraction/Civil Violation	622	A	+5.6%	+33
Landlord /Tenant	8	\leftrightarrow		0
Misdemeanor	213	A	+2.9%	+6
Other	66	A	+6.5%	+4
Protective Orders	10	▼	-28.6%	-4
GRAND TOTAL	1,153		11.1%	+115

^{*} Compared to same time period as previous year

^{**} Case Type Categories are defined in the 2017 Virginia Judicial Workload Assessment

Charlotte rict: 10 FIPS: 037

January 2025 thru March 2025 Filings (Compared to January 2024 thru March 2024)

District: 10

2025 Overall GRAND TOTAL Distribution of Caseload Change* Percentage (%) of Caseload 2024 9.5% 2025 -14 7.8% 8% Criminal 76 -19.1% **▼** -18 Criminal 973 71% -8.5% **T** 76.5% 71.0% 691 -64 Civil Civil 200 21% 50.4% ▲ +67 13.5% 20.6% 2025 ■ **Civil Commitments** 1% 20.0% 🛦 2024 +1**Civil Commitments** 0.5% 0.6% **GRAND TOTAL** 973 100% -14 -1.4% **▼ GRAND TOTAL** 100% 100%

Filings by Division & Code

Division	Case Type Description	Code	Summary	Change	% Change	Absolute Change
Criminal	Misdemeanor	M	43	A	+7.5%	+3
Criminai	Felony	F	20	▼	-53.5%	-23
	Show Cause	SC	7	A	+16.7%	+1
	Capias	CA	3	A	+50.0%	+1
	Civil Violation	CV	3	\Leftrightarrow		-
	Total		76	▼	-19.1%	-18
Traffic	Infraction	I	590	▼	-5.4%	-34
Hallic	Misdemeanor	M	93	▼	-21.8%	-26
	Capias	CA	4	A	+100.0%	+2
	Felony	F	2	▼	-33.3%	-1
	Show Cause	SC	2	▼	-71.4%	-5
	Total		691	▼	-8.5%	-64
Civil	Warrant in Debt	WD	117	A	+88.7%	+55
Civii	Garnishment	GA	43	A	+22.9%	+8
	Other	OT	12	▼	-14.3%	-2
	Admin License	AL	7	A	+133.3%	+4
	Unlawful Detainer	UD	6	▼	-14.3%	-1
	Impoundment	IM	3	A	+50.0%	+1
	Interrogatory	IN	3	A	-	+3
	Preliminary Protective Order	PP	3	\Leftrightarrow		-
	Bond Forfeiture	BF	2	\leftrightarrow		-
	Detinue	DT	2	\Leftrightarrow		-
	Protective Order	РО	2	▼	-33.3%	-1
	Total		200	A	50.4%	+67
Civil	Temporary Detention Order	TD	5	A	+25.0%	+1
Commitment	Emergency Custody Order	EC	1	\leftrightarrow		-
Commitment	Total		6	A	20.0%	+1
	GRAND TOTAL		973	▼	-1.4%	-14
			0.0			

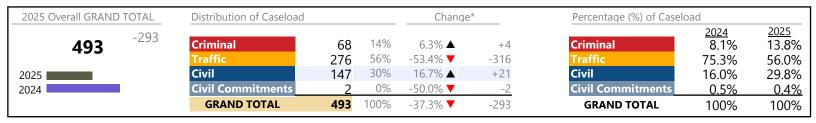
Category	Summary	Change	% Change	Absolute Change
Felony	22	▼	-52.2%	-24
Garnishment	46	A	+31.4%	+11
General Civil	119	▼	+83.1%	+54
Infraction/Civil Violation	593	▼	-5.4%	-34
Landlord /Tenant	6	▼	-14.3%	-1
Misdemeanor	136	▼	-14.5%	-23
Other	46	A	+9.5%	+4
Protective Orders	5	▼	-16.7%	-1
GRAND TOTAL	973	▼	-1.4%	-14

^{*} Compared to same time period as previous year

^{**} Case Type Categories are defined in the 2017 Virginia Judicial Workload Assessment

CumberlandDistrict: 10 FIPS: 049

January 2025 thru March 2025 Filings (Compared to January 2024 thru March 2024)



Filings by Division & Code

	n & code					
Division	Case Type Description	Code	Summary	Change	% Change	Absolute Change
Criminal	Misdemeanor	M	50	A	+6.4%	+3
Criminal	Show Cause	SC	10	A	+150.0%	+6
	Capias	CA	4	A	+300.0%	+3
	Felony	F	4	▼	-66.7%	-8
	Total		68	A	6.3%	+4
Traffic	Infraction	I	221	▼	-56.1%	-282
Hanne	Misdemeanor	M	52	▼	-38.1%	-32
	Show Cause	SC	2	▼	-33.3%	-1
	Felony	F	1	A	-	+1
	Capias	CA	0	▼	-100.0%	-2
	Total		276	▼	-53.4%	-316
Civil	Warrant in Debt	WD	72	A	+30.9%	+17
Civii	Garnishment	GA	35	▼	-2.8%	-1
	Other	OT	15	A	+36.4%	+4
	Unlawful Detainer	UD	8	A	+33.3%	+2
	Preliminary Protective Order	PP	5	▼	-44.4%	-4
	Protective Order	PO	5	A	+150.0%	+3
	Abstract	AJ	2	A	+100.0%	+1
	Bond Forfeiture	BF	2	A	-	+2
	Admin License	AL	1	▼	-50.0%	-1
	Detinue	DT	1	\leftrightarrow		-
	Interrogatory	IN	1	\leftrightarrow		-
	Restricted Operators License	RL	0	▼	-100.0%	-1
	Show Cause	SC	0	▼	-100.0%	-1
	Total		147	<u> </u>	16.7%	+21
Civil	Emergency Custody Order	EC	1	\Leftrightarrow		-
Commitments	Temporary Detention Order	TD	1_	▼	-66.7%	-2
	Total		2	▼	-50.0%	-2
	GRAND TOTAL		493	▼	-37.3%	-293

Category	Summary	Change	% Change	Absolute Change
Felony	5	A	-58.3%	-7
Garnishment	36	▼	-2.7%	-1
General Civil	73	A	+30.4%	+17
Infraction/Civil Violation	221	▼	-56.1%	-282
Landlord /Tenant	8	A	+33.3%	+2
Misdemeanor	102	▼	-22.7%	-30
Other	38	A	+31.0%	+9
Protective Orders	10	A	-9.1%	-1
GRAND TOTAL	493	▼	-37.3%	-293

^{*} Compared to same time period as previous year

^{**} Case Type Categories are defined in the 2017 Virginia Judicial Workload Assessment

January 2025 thru March 2025 Filings (Compared to January 2024 thru March 2024)

District: 10 FIPS: 083

2025 Overall GRAND TOTAL	Distribution of Caseload	d Change*			ıe*	Percentage (%) of Caselo	Percentage (%) of Caseload		
-218							<u>2024</u>	2025	
2,335	Criminal	396	17%	-2.2% ▼	-9	Criminal	15.9%	17.0%	
_,	Traffic	1,402	60%	-14.3% ▼	-233	Traffic	64.0%	60.0%	
2025	Civil	510	22%	5.4% ▲	+26	Civil	19.0%	21.8%	
2024	Civil Commitments	27	1%	-6.9% ▼	-2	Civil Commitments	1.1%	1.2%	
	GRAND TOTAL	2,335	100%	-8.5% ▼	-218	GRAND TOTAL	100%	100%	

Filings by Division & Code

Division	Case Type Description	Code	Summary	Change	% Change	Absolute Change
Criminal	Misdemeanor	M	196	▼	-20.6%	-51
Criminai	Felony	F	80	▼	-8.0%	-7
	Show Cause	SC	50	A	+85.2%	+23
	Capias	CA	46	A	+53.3%	+16
	Civil Violation	CV	15	A	+25.0%	+3
	Restricted Operators License	RL	8	A	+300.0%	+6
	Motion	MO	11	A	-	+1
	Total		396	▼	-2.2%	-9
Traffic	Infraction	I	1,050	▼	-19.9%	-261
Hailic	Misdemeanor	M	328	A	+11.6%	+34
	Capias	CA	10	A	+11.1%	+1
	Show Cause	SC	8	▼	-52.9%	-9
	Felony	F	4	A	+300.0%	+3
	Civil Violation	CV	1	\leftrightarrow		-
	Restricted Operators License	RL	1	▼	-50.0%	-1
	Total		1,402	▼	-14.3%	-233
Civil	Warrant in Debt	WD	264	A	+24.5%	+52
Civii	Garnishment	GA	142	\leftrightarrow		-
	Other	OT	28	▼	-20.0%	-7
	Unlawful Detainer	UD	17	▼	-34.6%	-9
	Detinue	DT	12	▼	-20.0%	-3
	Preliminary Protective Order	PP	12	A	+20.0%	+2
	Admin License	AL	11	▼	-60.7%	-17
	Bond Forfeiture	BF	11	A	+266.7%	+8
	Impoundment	IM	6	A	+50.0%	+2
	Protective Order	PO	3	▼	-50.0%	-3
	Interrogatory	IN	2	A	-	+2
	Show Cause	SC	2	▼	-33.3%	-1
	Total		510	A	5.4%	+26
Civil	Temporary Detention Order	TD	16	▼	-5.9%	-1
Commitments	Emergency Custody Order	EC	11	\leftrightarrow		-
	Mental Commitment	MC	0	▼	-100.0%	-1
	Total		27	▼	-6.9%	-2
	GRAND TOTAL		2,335	▼	-8.5%	-218

Category	Summary	Change	% Change	Absolute Change
Felony	84	A	-4.5%	-4
Garnishment	144	A	+1.4%	+2
General Civil	278	▼	+20.9%	+48
Infraction/Civil Violation	1,066	A	-19.5%	-258
Landlord /Tenant	17	▼	-34.6%	-9
Misdemeanor	533	A	-2.2%	-12
Other	198	A	+8.8%	+16
Protective Orders	15	▼	-6.3%	-1

^{*} Compared to same time period as previous year

^{**} Case Type Categories are defined in the 2017 Virginia Judicial Workload Assessment

January 2025 thru March 2025 Filings (Compared to January 2024 thru March 2024)

Halifax
District: 10 FIPS: 083

GRAND TOTAL 2,335 ▼ -8.5% -218

* Compared to same time period as previous year

** Case Type Categories are defined in the 2017 Virginia Judicial Workload Assessment

LunenburgDistrict: 10 FIPS: 111

January 2025 thru March 2025 Filings (Compared to January 2024 thru March 2024)

2025 Overall GRAND TOTAL	Distribution of Caseload		Change*		Percentage (%) of Caseload			
532 -34	Criminal Traffic	66 333	12% 63%	-48.4% ▼ 8.8% ▲	-62 +27	Criminal Traffic	<u>2024</u> 22.6% 54.1%	2025 12.4% 62.6%
2025	Civil	126	24%	-3.8% ▼	-5	Civil	23.1%	23.7%
2024	Civil Commitments	7	1%	600.0% ▲	+6	Civil Commitments	0.2%	1.3%
	GRAND TOTAL	532	100%	-6.0% ▼	-34	GRAND TOTAL	100%	100%

Filings by Division & Code

Division	Case Type Description	Code	Summary	Change	% Change	Absolute Change
Criminal	Misdemeanor	M	40	▼	-53.5%	-46
Criminal	Felony	F	14	▼	-50.0%	-14
	Show Cause	SC	7	▼	-12.5%	-1
	Capias	CA	3	\leftrightarrow		-
	Civil Violation	CV	2	▼	-33.3%	-1
	Total		66	▼	-48.4%	-62
Traffic	Infraction	I	255	A	+7.1%	+17
Harric	Misdemeanor	M	78	A	+18.2%	+12
	Capias	CA	0	▼	-100.0%	-1
	Show Cause	SC	0	▼	-100.0%	-1
	Total		333	A	8.8%	+27
Civil	Warrant in Debt	WD	61	▼	-3.2%	-2
Civii	Garnishment	GA	38	A	+31.0%	+9
	Unlawful Detainer	UD	7	▼	-36.4%	-4
	Other	OT	5	▼	-68.8%	-11
	Preliminary Protective Order	PP	3	▼	-40.0%	-2
	Protective Order	PO	3	▼	-25.0%	-1
	Show Cause	SC	3	A	-	+3
	Admin License	AL	2	A	-	+2
	Detinue	DT	2	A	+100.0%	+1
	Bond Forfeiture	BF	1	A	-	+1
	Impoundment	IM	1	_	-	+1
	Interrogatory	IN	0		-100.0%	-2
	Total		126	▼	-3.8%	-5
Civil	Temporary Detention Order	TD	7		+600.0%	+6
Commitments	Total		7	A	600.0%	+6
	GRAND TOTAL		532	▼	-6.0%	-34

Category	Summary	Change	% Change	Absolute Change
Felony	14	▼	-50.0%	-14
Garnishment	38	▼	+22.6%	+7
General Civil	64	A	-1.5%	-1
Infraction/Civil Violation	257	▼	+6.6%	+16
Landlord /Tenant	7	▼	-36.4%	-4
Misdemeanor	118	▼	-22.4%	-34
Other	28	_	-3.4%	-1
Protective Orders	6	▼	-33.3%	-3
GRAND TOTAL	532	▼	-6.0%	-34

^{*} Compared to same time period as previous year

^{**} Case Type Categories are defined in the 2017 Virginia Judicial Workload Assessment

MecklenburgDistrict: 10 FIPS: 117

January 2025 thru March 2025 Filings (Compared to January 2024 thru March 2024)

2025 Overall GRAND TOTAL	Distribution of Caseload		Change*		Percentage (%) of Caselo	Percentage (%) of Caseload		
3,201 -523	Criminal Traffic	278 2.351	9% 73%	-15.0% ▼ -18.0% ▼	-49 -516	Criminal Traffic	2024 8.8% 77.0%	2025 8.7% 73.4%
2025	Civil Commitments	547	17% 1%	10.1% ▲ -24.2% ▼	+50 -8	Civil Commitments	13.3% 0.9%	17.1% 0.8%
-	GRAND TOTAL	3,201	100%	-14.0% ▼	-523	GRAND TOTAL	100%	100%

Filings by Division & Code

Division	Case Type Description	Code	Summary	Change	% Change	Absolute Change
Criminal	Misdemeanor	M	148	▼	-26.7%	-54
Criminai	Felony	F	60	▼	-9.1%	-6
	Show Cause	SC	37	A	+48.0%	+12
	Capias	CA	27	A	+3.8%	+1
	Civil Violation	CV	6	▼	-25.0%	-2
	Total		278	▼	-15.0%	-49
Traffic	Infraction	I	1,735	▼	-18.2%	-385
Hanne	Misdemeanor	M	605	▼	-16.9%	-123
	Show Cause	SC	6	▼	-40.0%	-4
	Capias	CA	5	\leftrightarrow		-
	Civil Violation	CV	0	▼	-100.0%	-1
	Felony	F	0	▼	-100.0%	-3
	Total		2,351	▼	-18.0%	-516
Civil	Warrant in Debt	WD	256	A	+28.6%	+57
Civii	Garnishment	GA	147	A	+30.1%	+34
	Unlawful Detainer	UD	41	▼	-16.3%	3-
	Detinue	DT	28	▼	-33.3%	-14
	Other	OT	27	A	+8.0%	+2
	Admin License	AL	10	▼	-28.6%	-4
	Preliminary Protective Order	PP	10	▼	-9.1%	-1
	Protective Order	PO	8	▼	-20.0%	-2
	Bond Forfeiture	BF	7	▼	-53.3%	3-
	Impoundment	IM	7	A	+16.7%	+1
	Interrogatory	IN	2	\leftrightarrow		-
	Abstract	AJ	1	▼	-80.0%	-4
	Overweight	OC	1	A	_	+1
	Show Cause	SC	1	▼	-50.0%	-1
	Tenants Assertion	TA	1	A	-	+1
	Motion for Judgment	MJ	Ò	▼	-100.0%	-4
	Total		547	A	10.1%	+50
Civil	Temporary Detention Order	TD	11	▼	-42.1%	-8
Commitments	5	EC	9	▼	-30.8%	-4
zommuments ——	Mental Commitment	MC	3	A	+200.0%	+2
	Medical Emergency Temporary Detention Order	MT	2		_	+2
	Total		25	▼	-24.2%	-8
	GRAND TOTAL		3,201	▼	-14.0%	-523

Category	Summary	Change	% Change	Absolute Change
Felony	60	▼	-13.0%	-9
Garnishment	149	A	+29.6%	+34
General Civil	287	▼	+16.2%	+40
Infraction/Civil Violation	1,742	A	-18.2%	-387
Landlord /Tenant	42	A	-14.3%	-7
Misdemeanor	753	▼	-19.0%	-177
Other	150	A	-8.5%	-14

^{*} Compared to same time period as previous year

^{**} Case Type Categories are defined in the 2017 Virginia Judicial Workload Assessment

January 2025 thru March 2025 Filings (Compared to January 2024 thru March 2024)

MecklenburgDistrict: 10 FIPS: 117

 Protective Orders
 18
 ▼ -14.3%
 -3

 GRAND TOTAL
 3,201
 ▼ -14.0%
 -523


^{*} Compared to same time period as previous year

^{**} Case Type Categories are defined in the 2017 Virginia Judicial Workload Assessment

Prince Edward

January 2025 thru March 2025 Filings (Compared to January 2024 thru March 2024)

District: 10 FIPS: 147



Filings by Division & Code

% Change -3.8% +5.1% -28.6% +187.5% +41.7% 1.6% -16.0% -11.8% +200.0% -66.7%	Absolute Change -6 +2 -12 +15 +5 -4 -178 -19 +2 -4
+5.1% -28.6% +187.5% +41.7% 1.6% -16.0% -11.8% +200.0%	+2 -12 +15 +5 +4 -178 -19 +2
-28.6% +187.5% +41.7% 1.6% -16.0% -11.8% +200.0%	-12 +15 +5 +4 -178 -19 +2
-28.6% +187.5% +41.7% 1.6% -16.0% -11.8% +200.0%	+15 +5 +4 -178 -19 +2
+41.7% 1.6% -16.0% -11.8% +200.0%	+5 +4 -178 -19 +2
1.6% -16.0% -11.8% +200.0%	+4 -178 -19 +2
-16.0% -11.8% +200.0%	-178 -19 +2
-11.8% +200.0%	-19 +2
+200.0%	+2
-66.7%	-4
	-
	+1
-15.4%	-198
+79.8%	+99
+22.5%	+25
-37.3%	-28
-18.2%	-8
+15.4%	+4
	-6
	+5
	-3
-33.3%	-1
-	+1
-	+1
-100.0%	-2
	-2
-100.0%	-1
20.0%	+84
-7.1%	-1
	-1
	-1
-13.6%	-3
-5.7%	-113
	+79.8% +22.5% -37.3% -18.2% +15.4% -27.3% +100.0% -50.0% -33.3% -100.0% -100.0% -100.0% -7.1% -14.3% -100.0% -13.6%

Category	Summary	Change	% Change	Absolute Change
Felony	32	▼	-33.3%	-16
Garnishment	136	▼	+20.4%	+23
General Civil	260	A	+54.8%	+92
Infraction/Civil Violation	961	A	-14.4%	-162
Landlord /Tenant	47	▼	-37.3%	-28
Misdemeanor	293	▼	-8.2%	-26
Other	129	A	+1.6%	+2
Protective Orders	13	A	+18.2%	+2
GRAND TOTAL	1,871	▼	-5.7%	-113

^{*} Compared to same time period as previous year

^{**} Case Type Categories are defined in the 2017 Virginia Judicial Workload Assessment

January 2025 thru March 2025 Filings (Compared to January 2024 thru March 2024)

Prince Edward
District: 10 FIPS: 147

^{*} Compared to same time period as previous year

January 2025 thru March 2025 Filings (Compared to January 2024 thru March 2024)

District: 11 FIPS: 007

2025 Overall GRAND TOTAL	Distribution of Caseload	tion of Caseload			e*	Percentage (%) of Caselo	Percentage (%) of Caseload	
1,351 +634	Criminal Traffic	95 1,028	7% 76%	33.8% ▲ 99.2% ▲	+24 +512	Criminal Traffic	<u>2024</u> 9.9% 72.0%	2025 7.0% 76.1%
2025	Civil	222	16%	72.1% ▲	+93	Civil	18.0%	16.4%
2024	GRAND TOTAL	1, 351	100%	500.0% ▲ 88.4% ▲	+5	Civil Commitments GRAND TOTAL	<u>0.1%</u> 100%	<u>0.4%</u> 100%

Filings by Division & Code

Division	Case Type Description	Code	Summary	Change	% Change	Absolute Change
Criminal	Misdemeanor	M	47	A	+42.4%	+14
Criminal	Felony	F	21	A	+5.0%	+ 1
	Show Cause	SC	14	A	+75.0%	+6
	Civil Violation	CV	11	A	+450.0%	+9
	Capias	CA	2	▼	-75.0%	-6
	Total		95	A	33.8%	+24
Traffic	Infraction	I	710	A	+88.8%	+334
Hanne	Misdemeanor	M	285	A	+128.0%	+160
	Show Cause	SC	24	A	+200.0%	+16
	Capias	CA	6	A	+50.0%	+2
	Felony	F	3	A	+50.0%	+1
	Restricted Operators License	RL	0		-100.0%	-1
	Total		1,028	A	99.2%	+512
Civil	Warrant in Debt	WD	126	A	+96.9%	+62
CIVII	Garnishment	GA	57	A	+42.5%	+17
	Other	OT	13	A	+550.0%	+11
	Preliminary Protective Order	PP	7	A	-	+ 7
	Admin License	AL	5	▼	-37.5%	-3
	Protective Order	PO	5	A	+150.0%	+3
	Interrogatory	IN	3	A	-	+3
	Unlawful Detainer	UD	3	▼	-50.0%	-3
	Show Cause	SC	2	A	-	+2
	Impoundment	IM	1	▼	-50.0%	-1
	Abstract	AJ	0	▼	-100.0%	-3
	Detinue	DT	0		-100.0%	-2
	Total		222	A	72.1%	+93
Civil	Temporary Detention Order	TD	4	A	+300.0%	+3
ommitments	Emergency Custody Order	EC	2	A	_	+2
	Total		6	A	500.0%	+5
	GRAND TOTAL		1,351	A	88.4%	+634

Category	Summary	Change	% Change	Absolute Change
Felony	24	A	+9.1%	+2
Garnishment	60	A	+50.0%	+20
General Civil	127	A	+92.4%	+61
Infraction/Civil Violation	721	A	+90.7%	+343
Landlord /Tenant	3	▼	-50.0%	-3
Misdemeanor	332	A	+108.8%	+173
Other	72	A	+63.6%	+28
Protective Orders	12	A	+500.0%	+10
GRAND TOTAL	1,351	A	88.4%	+634

^{*} Compared to same time period as previous year

^{**} Case Type Categories are defined in the 2017 Virginia Judicial Workload Assessment

Dinwiddie

FIPS: 053

District: 11

January 2025 thru March 2025 Filings (Compared to January 2024 thru March 2024)

2025 Overall GRAND TOTAL Distribution of Caseload Percentage (%) of Caseload Change* 2024 8.0% 2025 -314 5% 5.3% -38.8% **T** Criminal Criminal 177 -112 3,309 71% 71.2% 2,356 -11.7% **▼** -312 73.6% Civil Civil 580 18% 26.9% ▲ +123 12.6% 17.5% 2025 **Civil Commitments** 6% -6.2% **▼** 2024 -13 **Civil Commitments** 5.8% 5.9% 196 **GRAND TOTAL** 3,309 100% -314 -8.7% **▼ GRAND TOTAL** 100% 100%

Filings by Division & Code

Case Type Description	Code	Summary	Change	% Change	Absolute Change
Misdemeanor	M	111	▼	-30.6%	-49
Felony	F	40	▼	-43.7%	-31
Capias	CA	14	▼	-66.7%	-28
Civil Violation	CV	7	▼	-22.2%	-2
Show Cause	SC	5	▼	-28.6%	-2
Total		177	▼	-38.8%	-112
Infraction	I	1,762	▼	-8.6%	-166
Misdemeanor	M	572	▼	-18.3%	-128
Capias	CA	21	▼	-47.5%	-19
Show Cause	SC	1	A	-	+1
Total		2,356	▼	-11.7%	-312
Warrant in Debt	WD	279	A	+53.3%	+97
Garnishment	GA	216	A	+38.5%	+60
Unlawful Detainer	UD	45	▼	-25.0%	-15
Other	OT	10	▼	-54.5%	-12
Admin License	AL	8	A	+60.0%	+3
Abstract	AJ	5	A	+66.7%	+2
Preliminary Protective Order	PP	4	\leftrightarrow		-
Show Cause	SC	4	▼	-20.0%	-1
Detinue	DT	3	▼		-1
Protective Order	PO	2	▼	-71.4%	-5
Tenants Assertion	TA	2	A	-	+2
	IC	1	▼	-50.0%	-1
	PR	1	\leftrightarrow		-
	IM	0	▼	-100.0%	-2
Motion for Judgment	MJ	0		-100.0%	-4
Total		580	A	26.9%	+123
Other	ОТ	98	▼	-10.9%	-12
Mental Commitment	MC	74	▼	-2.6%	-2
Temporary Detention Order	TD	13	A	+8.3%	+1
Emergency Custody Order	EC	11	\leftrightarrow		_
Total		196	▼	-6.2%	-13
GRAND TOTAL		3,309	▼	-8.7%	-314
	Misdemeanor Felony Capias Civil Violation Show Cause Total Infraction Misdemeanor Capias Show Cause Total Warrant in Debt Garnishment Unlawful Detainer Other Admin License Abstract Preliminary Protective Order Show Cause Detinue Protective Order Tenants Assertion Interrogatory-Not Petition-Restore Arms Impoundment Motion for Judgment Total Other Mental Commitment Temporary Detention Order Emergency Custody Order Total	Misdemeanor Felony Felony Capias Civil Violation CV Show Cause Total Infraction I Misdemeanor Capias CA Show Cause Total Warrant in Debt Garnishment Unlawful Detainer Unlawful Detainer Other Admin License Abstract Abstract Abstract Preliminary Protective Order Protective Or	Misdemeanor M 111 Felony F 40 Capias CA 14 Civil Violation CV 7 Show Cause SC 5 Total 177 Infraction I 1,762 Misdemeanor M 572 Capias CA 21 Show Cause SC 1 Total 2,356 Warrant in Debt WD 279 Garnishment GA 216 Unlawful Detainer UD 45 Other OT 10 Admin License AL 8 Abstract AJ 5 Preliminary Protective Order PP 4 Show Cause SC 4 Detinue DT 3 Protective Order PP 4 Show Cause SC 4 Detinue DT 3 Protective Order PO	Misdemeanor M 111 ▼ Felony F 40 ▼ Capias CA 14 ▼ Civil Violation CV 7 ▼ Show Cause SC 5 ▼ Infraction I 1,762 ▼ Misdemeanor M 572 ▼ Capias CA 21 ▼ Show Cause SC 1 ▲ Total 2,356 ▼ Warrant in Debt WD 279 ▲ Garnishment GA 216 ▲ Unlawful Detainer UD 45 ▼ Other OT 10 ▼ Admin License AL 8 ▲ Abstract AJ 5 ▲ Preliminary Protective Order PP 4 Φ Show Cause SC 4 ▼ Detinue DT 3 ▼ Protective Order	Misdemeanor M 111 ▼ -30.6% Felony F 40 ▼ -43.7% Capias CA 14 ▼ -66.7% Civil Violation CV 7 ▼ -22.2% Show Cause SC 5 ▼ -28.6% Total 177 ▼ -38.8% Infraction I 1,762 ▼ -6.6% Misdemeanor M 572 ▼ -8.6% Capias CA 21 ▼ -4.5% Show Cause SC 1 A Total 2,356 ▼ -11.7% ▼ -47.5% Show Cause SC 1 A

Category	Summary	Change	% Change	Absolute Change
Felony	40	▼	-43.7%	-31
Garnishment	216	A	+38.5%	+60
General Civil	283	▼	+48.2%	+92
Infraction/Civil Violation	1,769	▼	-8.7%	-168
Involuntary Civil Commitments	98	▼	-10.9%	-12
Landlord /Tenant	47	A	-21.7%	-13
Misdemeanor	683	▼	-20.6%	-177
Other	167	A	-26.4%	-60
Protective Orders	6	▼	-45.5%	-5

^{*} Compared to same time period as previous year

^{**} Case Type Categories are defined in the 2017 Virginia Judicial Workload Assessment

Dinwiddie

January 2025 thru March 2025 Filings (Compared to January 2024 thru March 2024)

District: 11 FIPS: 053

GRAND TOTAL 3,309 ▼ -8.7% -314

^{*} Compared to same time period as previous year

^{**} Case Type Categories are defined in the 2017 Virginia Judicial Workload Assessment

Nottoway
District: 11 FIPS: 135

January 2025 thru March 2025 Filings (Compared to January 2024 thru March 2024)

2025 Overall GRAND TOTAL Distribution of Caseload Change* Percentage (%) of Caseload 2024 12.1% 2025 +10712% 6.5% ▲ +10 Criminal 11.9% Criminal 163 1,367 59% +52 59.3% 810 6.9% ▲ 60.2% Civil Civil 19.5% 266 19% 25.5% ▲ +54 16.8% 2025 **Civil Commitments** 9% -6.6% **▼** 10.9% 2024 **Civil Commitments** 9.4% 128 **GRAND TOTAL** 1,367 100% +107 8.5% 🛦 **GRAND TOTAL** 100% 100%

Filings by Division & Code

Case Type Description	Code	Summary	Change	% Change	Absolute Change
Misdemeanor	M	96	A	+3.2%	+3
Felony	F	37	▼	-5.1%	-2
Show Cause	SC	18	A	+50.0%	+6
Capias	CA	9	A	+28.6%	+2
Civil Violation	CV	3	A	+50.0%	+1
Total		163	A	6.5%	+10
Infraction	I	667	A	+11.0%	+66
Misdemeanor	M	131	▼	-12.1%	-18
Show Cause	SC	6	A	+100.0%	+3
Capias	CA	5	A	+25.0%	+1
Felony	F	1	\Leftrightarrow		_
Total		810	A	6.9%	+52
Warrant in Debt	WD	135	A	+53.4%	+47
Garnishment	GA	54	A	+25.6%	+11
Unlawful Detainer	UD	24	▼	-4.0%	-1
Detinue	DT	22	▼	-4.3%	-1
Other	OT	12	A		_
Protective Order	PO	7	▼	-22.2%	-2
Admin License	AL	5	A		+3
	PP	4	▼	-20.0%	-1
	MJ	2	A	-	+2
Show Cause	SC	1	▼		-1
	AJ	0	▼		-2
	BF	0	▼	-100.0%	-1
Total		266	A	25.5%	+54
Mental Commitment	MC	97	▼	-3.0%	-3
Other	ОТ	26	A	+13.0%	+3
Temporary Detention Order	TD	3	▼	-70.0%	-7
Emergency Custody Order	EC	2	▼	-50.0%	-2
Total		128	▼	-6.6%	-9
GRAND TOTAL		1,367	A	8.5%	+107
	Misdemeanor Felony Show Cause Capias Civil Violation Total Infraction Misdemeanor Show Cause Capias Felony Total Warrant in Debt Garnishment Unlawful Detainer Detinue Other Protective Order Admin License Preliminary Protective Order Motion for Judgment Show Cause Abstract Bond Forfeiture Total Mental Commitment Other Temporary Detention Order Emergency Custody Order Total	Misdemeanor Felony Felony Show Cause Capias CA Civil Violation Total Infraction Infraction Misdemeanor Show Cause Capias Capias CA Felony F Total Warrant in Debt Garnishment GA Unlawful Detainer Detinue Other Other Protective Order Admin License Preliminary Protective Order Motion for Judgment Show Cause Abstract AJ Bond Forfeiture Total Mental Commitment Other Temporary Detention Order Emergency Custody Order Emergency Custody Order FC Capias CA CA Civil Violation I I I I I I I I I I I I I I I I I I I	Misdemeanor M 96 Felony F 37 Show Cause SC 18 Capias CA 9 Civil Violation CV 3 Total 163 Infraction I 667 Misdemeanor M 131 Show Cause SC 6 Capias CA 5 Felony F 1 Total 810 Warrant in Debt WD 135 Garnishment WD 135 Garnishment WD 135 Garnishment UD 24 Detinue DT 22 Other OT 12 Pretinue DT 22 Other OT 12 Preliminary Protective Order PP 4 Motion for Judgment MJ 2 Show Cause SC 1 Abstract AJ 0	Misdemeanor M 96 ▲ Felony F 37 ▼ Show Cause SC 18 ▲ Capias CA 9 ▲ Civil Violation CV 3 ▲ Total 163 ▲ Infraction I 667 ▲ Misdemeanor M 131 ▼ Show Cause SC 6 ▲ Capias CA 5 ▲ Felony F 1 ⊕ Total 810 ▲ Warrant in Debt WD 135 ▲ Garnishment GA 54 ▲ Unlawful Detainer UD 24 ▼ Detinue DT 22 ▼ Other OT 12 A Protective Order PO 7 ▼ Admin License AL 5 A Preliminary Protective Order PP	Misdemeanor M 96 ▲ +3.2% Felony F 37 ▼ -5.1% Show Cause SC 18 Å +50.0% Capias CA 9 Å +28.6% Civil Violation CV 3 Å +50.0% Total 163 Å 6.5% Infraction I 667 Å +11.0% Misdemeanor M 131 ▼ -12.1% Show Cause SC 6 Å +10.00% Capias CA 5 Å +25.0% Felony F 1 * * * Gapias CA 5 Å +25.0% * </td

GRAND TOTAL	1,367	A	8.5%	+107
Protective Orders	11	▼	-21.4%	-3
Other	157	▼	-1.3%	-2
Misdemeanor	227	▼	-6.2%	-15
Landlord /Tenant	24	▼	-4.0%	-1
Involuntary Civil Commitments	26	A	+13.0%	+3
Infraction/Civil Violation	670	A	+11.1%	+67
General Civil	160	A	+44.1%	+49
Garnishment	54	A	+25.6%	+11
Felony	38	▼	-5.0%	-2
Category	Summary	Change	% Change	Absolute Change

^{*} Compared to same time period as previous year

^{**} Case Type Categories are defined in the 2017 Virginia Judicial Workload Assessment

Nottoway District: 11 FIPS: 135


January 2025 thru March 2025 Filings (Compared to January 2024 thru March 2024)

^{*} Compared to same time period as previous year

^{**} Case Type Categories are defined in the 2017 Virginia Judicial Workload Assessment

PetersburgDistrict: 11 FIPS: 730

January 2025 thru March 2025 Filings (Compared to January 2024 thru March 2024)



Filings by Division & Code

	- Code					
Division	Case Type Description	Code	Summary	Change	% Change	Absolute Change
Criminal	Misdemeanor	M	339	▼	-14.4%	-57
Criminal	Felony	F	200	A	+7.0%	+13
	Capias	CA	50	▼	-50.5%	-51
	Show Cause	SC	35	▼	-42.6%	-26
	Civil Violation	CV	7_	A	+16.7%	+1
	Total		631	▼	-16.0%	-120
Traffic	Infraction	I	2,417	A	+71.4%	+1,007
Traine	Misdemeanor	M	661	▼	-4.1%	-28
	Civil Violation	CV	41	A	+4,000.0%	+40
	Capias	CA	14	▼	-17.6%	-3
	Other	0	14	A	+250.0%	+10
	Show Cause	SC	10	A	+150.0%	+6
	Felony	F	7	▼	-63.2%	-12
	Restricted Operators License	RL	0	▼	-100.0%	-13
	Total		3,164	A	46.7%	+1,007
Civil	Garnishment	GA	701	A	+16.6%	+100
CIVII	Warrant in Debt	WD	681	A	+43.1%	+205
	Unlawful Detainer	UD	610	▼	-23.8%	-191
	Bond Forfeiture	BF	45	A	+32.4%	+11
	Other	ОТ	33	▼	-36.5%	-19
	Preliminary Protective Order	PP	25	▼	-19.4%	-6
	Show Cause	SC	25	A .	+4.2%	+1
	Abstract	AJ	13	A	+30.0%	+3
	Protective Order	PO	13	▼	-38.1%	-8
	Motion for Judgment	MJ	10	A	+11.1%	+1
	Detinue	DT	8	▼	-46.7%	-7
	Interrogatory	IN	5	▼	-44.4%	-4
	Tenants Assertion	TA	4	A .	+300.0%	+3
	Admin License	AL	3	▼	-25.0%	-1
	Petition-Restore Arms	PR	2	\leftrightarrow		-
	Capias	CA	1	A .	-	+1
	Impoundment	IM	1	A	-	+1
	Counterclaim	CC	0	▼	-100.0%	-1
	Total		2,180	A	4.3%	+89
Civil	Mental Commitment	MC	685	_	+8.2%	+52
Commitments	Other	ОТ	241	V	-5.9%	-15
	Temporary Detention Order	TD	60	A	+46.3%	+19
	Emergency Custody Order	EC	20	▼	-20.0%	-5
	Medical Emergency Temporary Detention Order	MT	2	\leftrightarrow		
	Total		1,008	A	5.3%	+51
	GRAND TOTAL		6,983	A	17.2%	+1,027

Category	Summary	Change	% Change	Absolute Change
Felony	207	▼	+0.5%	+1
Garnishment	706	▼	+15.7%	+96
General Civil	702	▼	+39.3%	+198

^{*} Compared to same time period as previous year

^{**} Case Type Categories are defined in the 2017 Virginia Judicial Workload Assessment

January 2025 thru March 2025 Filings (Compared to January 2024 thru March 2024)

Petersburg District: 11 FIPS: 730

Infraction/Civil Violation 2,479 ▲ +/4.5% + Involuntary Civil Commitments 241 ▼ -5.9% Landlord /Tenant 614 ▲ -23.4% Misdemeanor 1,000 ▼ -8.9% Other 996 ▲ -1.1% Protective Orders 38 ▼ -26.9%	GRAND TOTAL	6.983	A	17.2%	+1,027
Involuntary Civil Commitments241▼-5.9%Landlord /Tenant614▲-23.4%Misdemeanor1,000▼-8.9%	Protective Orders	38	▼	-26.9%	-14
Involuntary Civil Commitments241▼-5.9%Landlord /Tenant614▲-23.4%	Other	996	A	-1.1%	-11
Involuntary Civil Commitments 241 ▼ -5.9%	Misdemeanor	1,000	▼	-8.9%	-98
	Landlord /Tenant	614	A	-23.4%	-188
Intraction/Civil Violation $+74.5\%$ +	Involuntary Civil Commitments	241	▼	-5.9%	-15
7 () (C) (1) () ()	Infraction/Civil Violation	2,479	A	+74.5%	+1,058


^{*} Compared to same time period as previous year

^{**} Case Type Categories are defined in the 2017 Virginia Judicial Workload Assessment

Powhatan

January 2025 thru March 2025 Filings (Compared to January 2024 thru March 2024)

District: 11 FIPS: 145



Filings by Division & Code

Division Criminal	Case Type Description Misdemeanor	Code	Summary	Change	% Change	Absolute Change
Criminal	Misdemeanor					
Criminal		M	74	▼	-17.8%	-16
	Felony	F	55	A	+25.0%	+11
	Show Cause	SC	12	▼	-14.3%	-2
	Capias	CA	11	A	+83.3%	+5
	Civil Violation	CV	8	▼	-33.3%	-4
	Total		160	▼	-3.6%	-6
Traffic	Infraction	I	793	A	+13.0%	+91
Hailic	Misdemeanor	M	140	A	+3.7%	+5
	Capias	CA	6	A	+20.0%	+1
	Felony	F	6	A	-	+6
	Show Cause	SC	4	▼	-42.9%	-3
	Total		949	A	11.8%	+100
Civil	Warrant in Debt	WD	151	▼	-3.8%	-6
CIVII	Garnishment	GA	70	A	+45.8%	+22
	Admin License	AL	11	▼	-26.7%	-4
	Unlawful Detainer	UD	11	A	+37.5%	+3
	Other	OT	7	▼	-12.5%	-1
	Impoundment	IM	4	▼	-55.6%	-5
	Preliminary Protective Order	PP	4	▼	-50.0%	-4
	Abstract	AJ	2	A	+100.0%	+1
	Detinue	DT	2	▼	-33.3%	-1
	Interrogatory	IN	2	A	-	+2
	Interrogatory-Not	IC	1	A	-	+1
	Protective Order	PO	1	▼	-83.3%	-5
	Zoning Violation	ZO	1	A	-	+1
	Total		267	A	1.5%	+4
Civil	Temporary Detention Order	TD	6	A	+200.0%	+4
Commitments	Other	OT	2	A	-	+2
Committeents	Emergency Custody Order	EC	1	\leftrightarrow		-
	Total		9	A	200.0%	+6
<u> </u>	GRAND TOTAL		1,385	A	8.1%	+104

Felony	61	A	+38.6%	+17
Garnishment	72	A	+50.0%	+24
General Civil	153	▼	-5.0%	-8
Infraction/Civil Violation	801	▼	+12.2%	+87
Involuntary Civil Commitments	2	A	-	+2
Landlord /Tenant	11	A	+37.5%	+3
Misdemeanor	215	_	-4.4%	-10
Other	65	A	-3.0%	-2
Protective Orders	5	▼	-64.3%	-9
GRAND TOTAL	1,385	A	8.1%	+104

^{*} Compared to same time period as previous year

^{**} Case Type Categories are defined in the 2017 Virginia Judicial Workload Assessment

Powhatan

District: 11 FIPS: 145

January 2025 thru March 2025 Filings (Compared to January 2024 thru March 2024)

^{*} Compared to same time period as previous year

Chesterfield

January 2025 thru March 2025 Filings (Compared to January 2024 thru March 2024)

District: 12 FIPS: 041



Filings by Division & Code

Division	Case Type Description	Code	Summary	Change	% Change	Absolute Change
Criminal	Misdemeanor	M	1,341	▼	-8.7%	-127
Criminal	Felony	F	906	A	+6.7%	+57
	Capias	CA	286	A	+1.1%	+3
	Show Cause	SC	111	▼	-5.9%	-7
	Civil Violation	CV	15	▼	-40.0%	-10
	Motion	MO	5	\Leftrightarrow		-
	Restricted Operators License	RL	2		+100.0%	+1
	Total		2,666		-3.0%	-83
Traffic	Infraction	I	5,279	A	+19.5%	+861
Hailic	Misdemeanor	M	3,299	A	+22.9%	+614
	Capias	CA	175	▼	-12.5%	-25
	Show Cause	SC	123	▼	-20.6%	-32
	Felony	F	79	▼	-16.0%	-15
	Motion	MO	41	▼	-24.1%	-13
	Civil Violation	CV	32	▼	-25.6%	-11
	Restricted Operators License	RL	5	▼	-76.2%	-16
	Other	0	1	A	-	+1
	Total		9,034	A	17.8%	+1,364
Civil	Warrant in Debt	WD	4,762	A	+27.1%	+1,016
CIVII	Garnishment	GA	2,771	A	+25.9%	+570
	Unlawful Detainer	UD	1,566	▼	-25.2%	-527
	Other	OT	225	▼	-8.9%	-22
	Preliminary Protective Order	PP	140	A	+12.9%	+16
	Protective Order	PO	138	A	+22.1%	+25
	Admin License	AL	135	▼	-2.2%	-3
	Show Cause	SC	109	▼	-0.9%	-1
	Motion for Judgment	MJ	54	▼	-10.0%	-6
	Abstract	AJ	53	▼	-15.9%	-10
	Detinue	DT	43	A	+95.5%	+21
	Interrogatory	IN	24	▼	-55.6%	-30
	Bond Forfeiture	BF	19	▼	-38.7%	-12
	Impoundment	IM	18	▼	-21.7%	-5
	Interrogatory-Not	IC	12	▼	-7.7%	-1
	Counterclaim	CC	11	A	+83.3%	+5
	Tenants Assertion	TA	7	A	+40.0%	+2
	Capias	CA	4	▼	-50.0%	-4
	Third Party Claim	TH	4	A	+300.0%	+3
	Petition-Restore Arms	PR	2	▼	-50.0%	-2
	Petition to Require Blood Test	ВТ	0	<u> </u>	-100.0%	-1
	Total		10,097		11.4%	+1,034
Civil	Temporary Detention Order	TD	71	<u>▼</u>	-20.2%	-18
Commitments	Emergency Custody Order	EC	25	▼	-10.7%	-3
	Medical Emergency Temporary Detention Order	MT	6	A	+500.0%	+5
	Mental Commitment	MC	0	<u> </u>	-100.0%	-2
	Total		102	<u> </u>	-15.0%	-18
	GRAND TOTAL		21,899	A	11.7%	+2,297

^{*} Compared to same time period as previous year

^{**} Case Type Categories are defined in the 2017 Virginia Judicial Workload Assessment

Chesterfield
District: 12 FIPS: 041

January 2025 thru March 2025 Filings (Compared to January 2024 thru March 2024)

Filings by Major Case Category**				
Category	Summary	Change	% Change	Absolute Change
Felony	985	▼	+4.5%	+42
Garnishment	2,795	▼	+23.9%	+540
General Civil	4,944	A	+26.6%	+1,040
Infraction/Civil Violation	5,327	A	+18.7%	+841
Landlord /Tenant	1,573	A	-25.0%	-525
Misdemeanor	4,647	A	+11.3%	+472
Other	1,350	_	-10.2%	-154
Protective Orders	278	A	+17.3%	+41
GRAND TOTAL	21,899	A	11.7%	+2,297

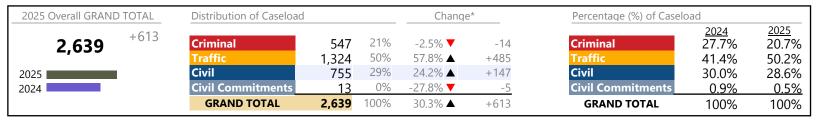
^{*} Compared to same time period as previous year

^{**} Case Type Categories are defined in the 2017 Virginia Judicial Workload Assessment

January 2025 thru March 2025 Filings (Compared to January 2024 thru March 2024)

Colonial Heights

District: 12 FIPS: 570



Filings by Division & Code

Division	Case Type Description	Code	Summary	Change	% Change	Absolute Change
	Misdemeanor	M	316	A	+9.3%	+27
Criminal	Felony	F	108	—	-26.0%	-38
	Capias	CA	84	À	+6.3%	+5
	Show Cause	SC	33	<u>−</u>	-2.9%	-1
	Civil Violation	CV	6	▼	-53.8%	-7
	Total		547	▼	-2.5%	-14
Traffic	Infraction	I	951	A	+66.5%	+380
Haine	Misdemeanor	M	345	A	+46.8%	+110
	Capias	CA	13	▼	-38.1%	-8
	Felony	F	7	A	+75.0%	+3
	Show Cause	SC	6	▼	-14.3%	-1
	Civil Violation	CV	1	A	-	+1
	Other	0	11	\leftrightarrow		-
	Total		1,324	A	57.8%	+485
Civil	Warrant in Debt	WD	324	A	+40.3%	+93
Civii	Garnishment	GA	223	A	+38.5%	+62
	Unlawful Detainer	UD	110	▼	-26.2%	-39
	Detinue	DT	29	A	+480.0%	+24
	Other	OT	16	\blacksquare		-
	Admin License	AL	12	A	+9.1%	+1
	Preliminary Protective Order	PP	9	A	+28.6%	+2
	Protective Order	PO	9	A	+28.6%	+2
	Impoundment	IM	5	A	+66.7%	+2
	Abstract	AJ	4	A	+100.0%	+2
	Motion for Judgment	MJ	4	•	-33.3%	-2
	Show Cause	SC	4		+300.0%	+3
	Petition-Restore Arms	PR	2	A	-	+2
	Tenants Assertion	TA	2	<u> </u>	+100.0%	+1
	Bond Forfeiture	BF	1		-80.0%	-4
	Interrogatory	IN		•	-66.7%	-2
	Total	· ·	755		24.2%	+147
Civil	Temporary Detention Order	TD	9		-18.2%	-2
ommitments	Emergency Custody Order	EC	4		-42.9%	-3 -5
	Total		13	▼	-27.8%	-5
	GRAND TOTAL		2,639		30.3%	+613

Category	Summary	Change	% Change	Absolute Change
Felony	115	A	-23.3%	-35
Garnishment	224	▼	+36.6%	+60
General Civil	359	A	+47.7%	+116
Infraction/Civil Violation	959	A	+63.9%	+374
Landlord /Tenant	112	A	-25.3%	-38
Misdemeanor	661	A	+26.1%	+137
Other	191	_	-2.6%	-5
Protective Orders	18	A	+28.6%	+4

^{*} Compared to same time period as previous year

^{**} Case Type Categories are defined in the 2017 Virginia Judicial Workload Assessment

January 2025 thru March 2025 Filings (Compared to January 2024 thru March 2024)

Colonial Heights
District: 12 FIPS: 570


GRAND TOTAL 2,639 ▲ 30.3% +613

^{*} Compared to same time period as previous year

Richmond

January 2025 thru March 2025 Filings (Compared to January 2024 thru March 2024)

District: 13 FIPS: 760



Filings by Division & Code

Division	Case Type Description	Code	Summary	Change	% Change	Absolute Change
Criminal	Misdemeanor	M	1,173	▼	-9.1%	-118
Criminal	Felony	F	718	A	+25.5%	+146
	Capias	CA	224	▼	-8.6%	-21
	Show Cause	SC	80	A	+31.1%	+19
	Civil Violation	CV	45	A	+80.0%	+20
	Total		2,240	A	2.1%	+46
Traffic	Infraction	I	8,101	A	+2.9%	+225
Hallic	Misdemeanor	M	1,637	▼	-22.6%	-477
	Other	0	83	▼	-35.2%	-45
	Capias	CA	59	A	+3.5%	+2
	Felony	F	39	▼	-27.8%	-15
	Show Cause	SC	23	▼	-25.8%	-8
	Restricted Operators License	RL	4	▼	-76.5%	-13
	Civil Violation	CV	2	A	-	+2
	Total		9,948	▼	-3.2%	-329
Civil	Warrant in Debt	WD	5,017	▼	+37.9%	+1,378
CIVII	Garnishment	GA	2,981	A	-5.4%	-171
	Unlawful Detainer	UD	2,676	▼	-23.2%	-810
	Other	ОТ	323	▼	-15.0%	-57
	Motion for Judgment	MJ	140	A	+5.3%	+7
	Preliminary Protective Order	PP	139	A	+14.9%	+18
	Show Cause	SC	82	▼	-33.3%	-41
	Admin License	AL	52	A	+30.0%	+12
	Interrogatory	IN	48	▼	-22.6%	-14
	Protective Order	PO	42	▼	-2.3%	-1
	Detinue	DT	37	▼	-60.2%	-56
	Abstract	AJ	29	▼	-23.7%	-9
	Tenants Assertion	TA	27	A	+8.0%	+2
	Counterclaim	CC	8	▼	-38.5%	-5
	Interrogatory-Not	IC	8			-
	Capias	CA	4	A	+100.0%	+2
	Impoundment	IM	1	▼	-66.7%	-2
	Petition-Restore Arms	PR	1	▼	-83.3%	-5
	Mechanic's Lien	ML	0	▼	-100.0%	-1
	Total		11,615	<u> </u>	2.2%	+247
Civil	Mental Commitment	MC	349	▼	-18.6%	-80
Commitments	Temporary Detention Order	TD	286	▼	-11.7%	-38
	Emergency Custody Order	EC	30	▼	-28.6%	-12
	Total		665	▼	-16.4%	-130
	GRAND TOTAL		24,468	▼	-0.7%	-166
				·		

Category	Summary	Change	% Change	Absolute Change
Felony	757	▼	+20.9%	+131
Garnishment	3,029	▼	-5.8%	-185
General Civil	5,291	▼	+30.7%	+1,243

^{*} Compared to same time period as previous year

^{**} Case Type Categories are defined in the 2017 Virginia Judicial Workload Assessment

January 2025 thru March 2025 Filings (Compared to January 2024 thru March 2024)

RichmondDistrict: 13 FIPS: 760

-17.8% -9.8% +10.4%	-608 -158 +17
-17.8%	-608
23.070	-000
-23.0%	-808
+2.5%	+202

^{*} Compared to same time period as previous year

^{**} Case Type Categories are defined in the 2017 Virginia Judicial Workload Assessment

FIPS: 087

Henrico

January 2025 thru March 2025 Filings (Compared to January 2024 thru March 2024) District: 14

2025 Overall GRAND TOTAL Distribution of Caseload Percentage (%) of Caseload Change* 2024 12.2% 2025 -1,008 12% 12.4% Criminal Criminal 3,270 -2.6% **▼** -87 26,422 50% -949 49.5% 13,085 -6.8% **▼** 51.2% Civil Civil 9,787 37% 0.3% +26 35.6% 37.0% 2025 **Civil Commitments** 1% 280 0.7% **Civil Commitments** 1.0% 2024 +2 <u>1.1%</u> **GRAND TOTAL** 26,422 100% -1,008 -3.7% **T GRAND TOTAL** 100% 100%

Filings by Division & Code

Division	Case Type Description	Code	Summary	Change	% Change	Absolute Change
Criminal	Misdemeanor	M	1,745	A	+0.6%	+11
Crimina	Felony	F	948	▼	-8.4%	-87
	Capias	CA	436	A	+7.1%	+29
	Show Cause	SC	114	▼	-14.3%	-19
	Civil Violation	CV	27	▼	-43.8%	-21
	Total		3,270	▼	-2.6%	-87
Traffic	Infraction	I	9,993	▼	-7.2%	-770
Hairie	Misdemeanor	M	2,909	▼	-6.0%	-186
	Capias	CA	91	▼	-3.2%	-3
	Felony	F	56	A	+107.4%	+29
	Show Cause	SC	28	▼	-20.0%	-7
	Other	0	3		-	+3
	Restricted Operators License	RL	3	▼	-85.0%	-17
	Civil Violation	CV	2			+2
	Total		13,085	▼	-6.8%	-949
Civil	Warrant in Debt	WD	4,065	A	+11.1%	+405
	Garnishment	GA	2,970	A	+21.7%	+530
	Unlawful Detainer	UD	2,042	▼	-29.3%	-847
	Preliminary Protective Order	PP	111	▼	-3.5%	-4
	Admin License	AL	101	▼	-19.2%	-24
	Abstract	AJ	92	A	+22.7%	+17
	Protective Order	PO	87	▼	-7.4%	-7
	Other	ОТ	74	▼	-18.7%	-17
	Detinue	DT	56	▼	-8.2%	-5
	Motion for Judgment	MJ	47	▼	-29.9%	-20
	Show Cause	SC	42	A	+31.3%	+10
	Bond Forfeiture	BF	21	A	+40.0%	+6
	Interrogatory	IN	20	_	-23.1%	-6
	Impoundment	IM	15	▼	-25.0%	-5
	Interrogatory-Not	IC	12	A	+33.3%	+3
	Tenants Assertion	TA	12	▼	-29.4%	-5
	Counterclaim	CC	9	\leftrightarrow		=
	Capias	CA	5	A	-	+5
	Overweight	OC	4	▼	-55.6%	-5
	Petition-Restore Arms	PR	2	<u> </u>	-33.3%	-1
	Crossclaim	CR	0	▼	-100.0%	-1
	Emergency Substantial Risk Order	SR	0	▼	-100.0%	-1
	Restricted Operators License	RL	0	<u>.</u>	-100.0%	-2
	Total		9,787		0.3%	+26
Civil	Temporary Detention Order	TD	152	▼	-0.7%	-1
Commitments	Mental Commitment	MC	94	V	-8.7%	-9
	Emergency Custody Order	EC	22	A	+29.4%	+5
	Other	ОТ	8	A	+166.7%	+5
	Medical Emergency Custody Order	ME	2	A	-	+2
	Medical Emergency Temporary Detention Order	MT	2			
	Total		280	A	0.7%	+2
·	GRAND TOTAL		26,422	▼	-3.7%	-1,008

^{*} Compared to same time period as previous year

^{**} Case Type Categories are defined in the 2017 Virginia Judicial Workload Assessment

January 2025 thru March 2025 Filings (Compared to January 2024 thru March 2024)

Henrico
District: 14 FIPS: 087

Filings by Major Case Category**				
Category	Summary	Change	% Change	Absolute Change
Felony	1,004	A	-5.5%	-58
Garnishment	2,990	▼	+21.2%	+524
General Civil	4,180	▼	+9.8%	+372
Infraction/Civil Violation	10,029	A	-7.3%	-791
Involuntary Civil Commitments	8	A	+166.7%	+5
Landlord /Tenant	2,054	▼	-29.3%	-852
Misdemeanor	4,657	▼	-4.0%	-194
New to Workload Study	0	▼	-100.0%	-1
Other	1,302	A	-0.2%	-2
Protective Orders	198	▼	-5.3%	-11
GRAND TOTAL	26,422	▼	-3.7%	-1,008

^{*} Compared to same time period as previous year

^{**} Case Type Categories are defined in the 2017 Virginia Judicial Workload Assessment

Caroline

January 2025 thru March 2025 Filings (Compared to January 2024 thru March 2024)

District: 15 FIPS: 033



Filings by Division & Code

Division	Case Type Description	Code	Summary	Change	% Change	Absolute Change
Cuinning	Misdemeanor	M	171	▼	-25.0%	-57
Criminal	Felony	F	74	V	-12.9%	-11
	Capias	CA	21	▼	-47.5%	-19
	Civil Violation	CV	9	A	+80.0%	+4
	Show Cause	SC	3	▼	-50.0%	-3
	Total		278	▼	-23.6%	-86
Traffic	Infraction	I	2,596	A	+90.2%	+1,231
Hairic	Misdemeanor	M	482	A	+40.5%	+139
	Capias	CA	25	A	+47.1%	+8
	Show Cause	SC	6	A	+50.0%	+2
	Felony	F	5		-54.5%	-6
	Total		3,114	A	79.0%	+1,374
Civil	Warrant in Debt	WD	385	A	+84.2%	+176
CIVII	Garnishment	GA	167	A	+62.1%	+64
	Unlawful Detainer	UD	25	▼	-26.5%	-9
	Other	ОТ	23	A	+9.5%	+2
	Preliminary Protective Order	PP	11	A	+22.2%	+2
	Admin License	AL	10	A	+25.0%	+2
	Show Cause	SC	10	A	+100.0%	+5
	Abstract	AJ	5	▼	-16.7%	-1
	Impoundment	IM	5	A	-	+5
	Protective Order	PO	5	▼	-50.0%	-5
	Interrogatory	IN	4	A	+100.0%	+2
	Capias	CA	0	▼	-100.0%	-1
	Detinue	DT	0	▼	-100.0%	-4
	Petition-Restore Arms	PR	0		-100.0%	-1
ļ	Total		650	A	57.4%	+237
Civil	Temporary Detention Order	TD	15	\leftrightarrow		_
	Emergency Custody Order	EC	2	▼	-50.0%	-2
	Total		17	▼	-10.5%	-2
	GRAND TOTAL		4,059	A	60.1%	+1,523

Category	Summary	Change	% Change	Absolute Change
Felony	79	▼	-17.7%	-17
Garnishment	171	A	+62.9%	+66
General Civil	386	▼	+79.5%	+171
Infraction/Civil Violation	2,605	A	+90.1%	+1,235
Landlord /Tenant	25	▼	-26.5%	-9
Misdemeanor	653	A	+14.4%	+82
Other	124	_	-1.6%	-2
Protective Orders	16	▼	-15.8%	-3
GRAND TOTAL	4,059	A	60.1%	+1,523

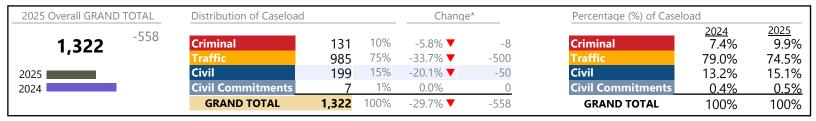
^{*} Compared to same time period as previous year

^{**} Case Type Categories are defined in the 2017 Virginia Judicial Workload Assessment

January 2025 thru March 2025 Filings (Compared to January 2024 thru March 2024)

Essex

District: 15 FIPS: 057



Filings by Division & Code

Division	Case Type Description	Code	Summary	Change	% Change	Absolute Change
Criminal	Misdemeanor	M	89	▼	-18.3%	-20
Criminal	Felony	F	19	▼	-9.5%	-2
	Capias	CA	17	A	+750.0%	+15
	Show Cause	SC	4	A	+33.3%	+1
	Civil Violation	CV	2	▼	-50.0%	-2
	Total		131	▼	-5.8%	-8
Traffic	Infraction	I	840	▼	-33.5%	-423
Hailic	Misdemeanor	M	138	▼	-34.9%	-74
	Capias	CA	4	A	+300.0%	+3
	Show Cause	SC	3	▼	-50.0%	-3
	Civil Violation	CV	0	▼	-100.0%	-1
	Felony	F	0	▼	-100.0%	-2
	Total		985	▼	-33.7%	-500
Civil	Warrant in Debt	WD	87	A	+38.1%	+24
CIVII	Garnishment	GA	69	A	+13.1%	+8
	Detinue	DT	17	▼	-68.5%	-37
	Admin License	AL	8	\leftrightarrow		-
	Unlawful Detainer	UD	6	▼	-76.9%	-20
	Impoundment	IM	4	▼	-50.0%	-4
	Protective Order	PO	3	▼	-50.0%	-3
	Other	OT	2	▼	-88.2%	-15
	Abstract	AJ	1	▼	-66.7%	-2
	Interrogatory	IN	1	\Leftrightarrow		-
	Motion for Judgment	MJ	1	A	-	+1
	Counterclaim	CC	0	▼	-100.0%	-1
	Show Cause	SC	0	▼	-100.0%	-1
	Total		199	▼	-20.1%	-50
Civil	Emergency Custody Order	EC	2	▼	-33.3%	-1
Commitments	Medical Emergency Temporary Detention Order	MT	2	A	-	+2
Commitments	Temporary Detention Order	TD	2	▼	-50.0%	-2
	Mental Commitment	MC	1_			+1
	Total		7		0.0%	0
	GRAND TOTAL		1,322	▼	-29.7%	-558

Category	Summary	Change	% Change	Absolute Change
Felony	19	▼	-17.4%	-4
Garnishment	70	A	+12.9%	+8
General Civil	105	A	-12.5%	-15
Infraction/Civil Violation	842	▼	-33.6%	-426
Landlord /Tenant	6	▼	-76.9%	-20
Misdemeanor	227	▼	-29.3%	-94
Other	50	_	-7.4%	-4
Protective Orders	3	▼	-50.0%	-3
GRAND TOTAL	1,322	▼	-29.7%	-558

^{*} Compared to same time period as previous year

^{**} Case Type Categories are defined in the 2017 Virginia Judicial Workload Assessment

Essex

January 2025 thru March 2025 Filings (Compared to January 2024 thru March 2024)

District: 15 FIPS: 057

^{*} Compared to same time period as previous year

Fredericksburg District: 15 FIPS: 630

January 2025 thru March 2025 Filings (Compared to January 2024 thru March 2024)

2025 Overall GRAND TOTAL	Distribution of Caseload	d		Chang	e*	Percentage (%) of Caseload		
-990							<u>2024</u>	<u>2025</u>
3,915	Criminal	681	17%	-11.8% ▼	-91	Criminal	15.7%	17.4%
	Traffic	1,502	38%	-28.3% ▼	-594	Traffic	42.7%	38.4%
2025	Civil	1,467	37%	-16.1% ▼	-282	Civil	35.7%	37.5%
2024	Civil Commitments	265	7%	-8.0% ▼	-23	Civil Commitments	5.9%	6.8%
	GRAND TOTAL	3,915	100%	-20.2% ▼	-990	GRAND TOTAL	100%	100%

Filings by Division & Code

Division	Case Type Description	Code	Summary	Change	% Change	Absolute Change
Criminal	Misdemeanor	M	408	▼	-12.6%	-59
Criminal	Felony	F	193	A	+6.6%	+12
	Capias	CA	52	▼	-25.7%	-18
	Show Cause	SC	17	▼	-51.4%	-18
	Civil Violation	CV	11	▼	-42.1%	-8
	Total		681	▼	-11.8%	-91
Traffic	Infraction	I	1,146	▼	-28.2%	-451
Hanne	Misdemeanor	M	312	▼	-28.4%	-124
	Capias	CA	24	▼	-36.8%	-14
	Civil Violation	CV	16	A	-	+16
	Felony	F	3	▼	-83.3%	-15
	Show Cause	SC	1	▼	-75.0%	-3
	Restricted Operators License	RL	0	▼	-100.0%	-3
	Total		1,502	▼	-28.3%	-594
Civil	Warrant in Debt	WD	662	▼	-22.9%	-197
C. V	Garnishment	GA	373	A	+2.8%	+10
	Unlawful Detainer	UD	246	▼	-7.9%	-21
	Abstract	AJ	28	A	+115.4%	+15
	Admin License	AL	28	▼	-47.2%	-25
	Bond Forfeiture	BF	27	▼	-43.8%	-21
	Other	OT	25	▼	-35.9%	-14
	Show Cause	SC	23	▼	-34.3%	-12
	Preliminary Protective Order	PP	21	A	+23.5%	+4
	Impoundment	IM	16	▼	-48.4%	-15
	Interrogatory	IN	12	A	+500.0%	+10
	Protective Order	PO	5	▼	-37.5%	-3
	Detinue	DT	1	▼	-91.7%	-11
	Capias	CA	0	▼	-100.0%	-2
	Total		1,467	▼	-16.1%	-282
Civil	Mental Commitment	МС	150	▼	-12.8%	-22
Commitments	Temporary Detention Order	TD	42	A	+7.7%	+3
commune nt	Otner	OT	39	▼	-11.4%	-5
	Emergency Custody Order	EC	34	A	+6.3%	+2
	Medical Emergency Temporary Detention Order	MT	0	▼	-100.0%	-1
	Total		265	▼	-8.0%	-23
	GRAND TOTAL		3,915	▼	-20.2%	-990

Category	Summary	Change	% Change	Absolute Change
Felony	196	▼	-1.5%	-3
Garnishment	385	A	+5.5%	+20
General Civil	668	▼	-24.4%	-216
Infraction/Civil Violation	1,173	A	-27.4%	-443
Involuntary Civil Commitments	39	▼	-11.4%	-5
Landlord /Tenant	246	▼	-7.9%	-21
Misdemeanor	720	_	-20.5%	-186

^{*} Compared to same time period as previous year

^{**} Case Type Categories are defined in the 2017 Virginia Judicial Workload Assessment

January 2025 thru March 2025 Filings (Compared to January 2024 thru March 2	District: 15	FIPS: 630		
Other Protective Orders	462 26	▼	-22.9% +4.0%	-137 +1

3,915

CPSS - GCMS CASELOAD STATISTICS OF THE GENERAL DISTRICT COURTS

GRAND TOTAL

* Compared to same time period as previous year

Fredericksburg

-20.2%

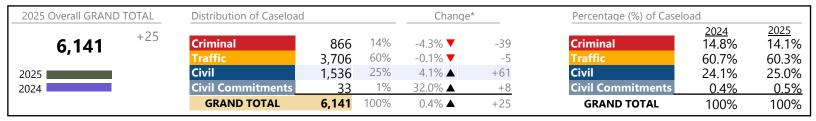
-990

^{**} Case Type Categories are defined in the 2017 Virginia Judicial Workload Assessment

Hanover

January 2025 thru March 2025 Filings (Compared to January 2024 thru March 2024)

District: 15 FIPS: 085



Filings by Division & Code

Division	Case Type Description	Code	Summary	Change	% Change	Absolute Change
Criminal	Misdemeanor	M	479	▼	-10.5%	-56
Criminal	Felony	F	255	A	+4.9%	+12
	Capias	CA	82	A	+9.3%	+7
	Show Cause	SC	39	A	+39.3%	+11
	Civil Violation	CV	11	▼	-54.2%	-13
	Total		866	▼	-4.3%	-39
Traffic	Infraction	I	2,364	▼	-1.1%	-27
Haine	Misdemeanor	M	1,273	A	+1.2%	+15
	Capias	CA	41	\leftrightarrow		-
	Felony	F	10	A	+66.7%	+4
	Show Cause	SC	10	A	+11.1%	+1
	Restricted Operators License	RL	5	▼	-16.7%	-1
	Civil Violation	CV	3	A	-	+3
	Total		3,706	▼	-0.1%	-5
Civil	Warrant in Debt	WD	710	A	+5.8%	+39
Civii	Garnishment	GA	507	A	+28.7%	+113
	Unlawful Detainer	UD	94	▼	-31.4%	-43
	Admin License	AL	33	▼	-17.5%	-7
	Other	ОТ	33	▼	-19.5%	-8
	Preliminary Protective Order	PP	30	▼	-16.7%	-6
	Bond Forfeiture	BF	26	▼	-23.5%	-8
	Protective Order	PO	26	\leftrightarrow		-
	Show Cause	SC	23	▼	-28.1%	-9
	Impoundment	IM	19	▼	-9.5%	-2
	Abstract	AJ	8	▼	-38.5%	-5
	Detinue	DT	7	\leftrightarrow		-
	Interrogatory	IN	5	▼	-50.0%	-5
	Motion for Judgment	MJ	5	▼	-50.0%	-5
	Tenants Assertion	TA	3	A	+50.0%	+1
	Capias	CA	2	A	+100.0%	+1
	Counterclaim	CC	2	A	-	+2
	Third Party Claim	TH	2	A	-	+2
	Petition-Restore Arms	PR	1		-	+1
	Total		1,536		4.1%	+61
Civil	Temporary Detention Order	TD	21	A	+31.3%	+5
Commitments	Emergency Custody Order	EC	7	A	+16.7%	+1
	Mental Commitment	MC	4	A	+33.3%	+1
	Petition	PT	1	A	-	+1
	Total		33	A	32.0%	+8
	GRAND TOTAL		6,141	A	0.4%	+25

Category	Summary	Change	% Change	Absolute Change
Felony	265	A	+6.4%	+16
Garnishment	512	▼	+26.7%	+108
General Civil	730	A	+5.0%	+35

^{*} Compared to same time period as previous year

^{**} Case Type Categories are defined in the 2017 Virginia Judicial Workload Assessment

January 2025 thru March 2025 Filings (Compared to January 2024 thru March 2024)

GRAND TOTAL

Protective Orders

Hanover
District: 15 FIPS: 085

-6 +25

-9.7%

0.4%

Infraction/Civil Violation 2,378 -1.5% -37 **Involuntary Civil Commitments** 1 +1 Landlord /Tenant 97 -30.2% -42 Misdemeanor 1,757 -2.3% -42 Other 345 -8 -2.3%

56

6,141

* Compared to same time period as previous year

^{**} Case Type Categories are defined in the 2017 Virginia Judicial Workload Assessment

January 2025 thru March 2025 Filings (Compared to January 2024 thru March 2024)

King GeorgeDistrict: 15 FIPS: 099

2025 Overall GRAND TOTAL Distribution of Caseload Change* Percentage (%) of Caseload 2024 11.7% 2025 +22 11% Criminal Criminal 11.0% 201 -5.2% **▼** -11 1,833 67% 72.9% 1,233 -6.6% **▼** -87 67.3% Civil Civil 396 22% 46.7% ▲ +126 14.9% 21.6% 2025 ■ **Civil Commitments** 0% -66.7% **T** 2024 **Civil Commitments** 0.5% 0.2% -6 **GRAND TOTAL** 1,833 100% +22 1.2% ▲ **GRAND TOTAL** 100% 100%

Filings by Division & Code

Division	Case Type Description	Code	Summary	Change	% Change	Absolute Change
Criminal	Misdemeanor	M	123	▼	-6.8%	-9
Criminai	Felony	F	40	A	+33.3%	+10
	Capias	CA	19	A	+46.2%	+6
	Show Cause	SC	11	▼	-38.9%	-7
	Civil Violation	CV	8	▼	-57.9%	-11
	Total		201	▼	-5.2%	-11
Traffic	Infraction	I	998	▼	-6.7%	-72
Hailic	Misdemeanor	M	221	▼	-3.5%	-8
	Capias	CA	8	▼	-11.1%	-1
	Felony	F	6	▼	-25.0%	-2
	Civil Violation	CV	0	▼	-100.0%	-1
	Restricted Operators License	RL	0	▼	-100.0%	-1
	Show Cause	SC	0	▼	-100.0%	-2
	Total		1,233	▼	-6.6%	-87
Civil	Warrant in Debt	WD	213	A	+134.1%	+122
CIVII	Garnishment	GA	84	A	+23.5%	+16
	Unlawful Detainer	UD	47	\leftrightarrow		-
	Admin License	AL	17	▼	-29.2%	-7
	Other	OT	9	A	+28.6%	+2
	Preliminary Protective Order	PP	7	A	+40.0%	+2
	Interrogatory	IN	5	A	+66.7%	+2
	Impoundment	IM	4	▼	-20.0%	-1
	Protective Order	PO	3	▼	-40.0%	-2
	Abstract	AJ	2	A	+100.0%	+1
	Detinue	DT	2	A	-	+2
	Show Cause	SC	2	▼	-50.0%	-2
	Overweight	OC	1	▼	-87.5%	-7
	Motion for Judgment	MJ	0	▼	-100.0%	-1
	Tenants Assertion	TA	0		-100.0%	-1
	Total		396	A	46.7%	+126
Civil	Temporary Detention Order	TD	3	▼	-50.0%	-3
Commitments	Emergency Custody Order	EC	0	▼	-100.0%	-3
	Total		3	▼	-66.7%	-6
	GRAND TOTAL		1,833	A	1.2%	+22

Category	Summary	Change	% Change	Absolute Change
T. L.	40		24.40/	0
Felony	46	A	+21.1%	+8
Garnishment	89	A	+25.4%	+18
General Civil	218	A	+134.4%	+125
Infraction/Civil Violation	1,007	▼	-8.3%	-91
Landlord /Tenant	47	▼	-2.1%	-1
Misdemeanor	344	▼	-5.0%	-18
Other	72	▼	-20.9%	-19
Protective Orders	10	\Leftrightarrow		0

^{*} Compared to same time period as previous year

^{**} Case Type Categories are defined in the 2017 Virginia Judicial Workload Assessment

January 2025 thru March 2025 Filings (Compared to January 2024 thru March 2024)

King GeorgeDistrict: 15 FIPS: 099

GRAND TOTAL 1,833 ▲ 1.2% +22

^{*} Compared to same time period as previous year

^{**} Case Type Categories are defined in the 2017 Virginia Judicial Workload Assessment

Lancaster

January 2025 thru March 2025 Filings (Compared to January 2024 thru March 2024)

District: 15 FIPS: 103

2025 Overall GRAND TO	OTAL	Distribution of Caseload			Change	<u>e</u> *	Percentage (%) of Caseload		
	+167							<u>2024</u>	2025
840	+107	Criminal	160	19%	10.3% ▲	+15	Criminal	21.5%	19.0%
		Traffic	530	63%	48.5% ▲	+173	Traffic	53.0%	63.1%
2025		Civil	135	16%	-16.1% ▼	-26	Civil	23.9%	16.1%
2024		Civil Commitments	15	2%	50.0% ▲	+5	Civil Commitments	1.5%	1.8%
		GRAND TOTAL	840	100%	24.8% ▲	+167	GRAND TOTAL	100%	100%

Filings by Division & Code

Division	Case Type Description	Code	Summary	Change	% Change	Absolute Change
Criminal	Misdemeanor	M	93	▼	-16.2%	-18
Criminai	Felony	F	43	A	+87.0%	+20
	Show Cause	SC	10	A	+100.0%	+5
	Capias	CA	9	A	+200.0%	+6
	Civil Violation	CV	5	A	+66.7%	+2
	Total		160	A	10.3%	+15
Traffic	Infraction	I	415	A	+39.7%	+118
Haine	Misdemeanor	M	104	A	+89.1%	+49
	Show Cause	SC	5	A	+400.0%	+4
	Felony	F	4	A	+33.3%	+1
	Capias	CA	2	A	-	+2
	Restricted Operators License	RL	0		-100.0%	
	Total		530	A	48.5%	+173
Civil	Warrant in Debt	WD	50	▼	-32.4%	-24
CIVII	Garnishment	GA	39	\leftrightarrow		-
	Admin License	AL	14	A	+27.3%	+3
	Unlawful Detainer	UD	11	▼	-26.7%	-4
	Detinue	DT	9	A	+28.6%	+2
	Other	OT	7	▼	+40.0%	+2
	Preliminary Protective Order	PP	3	\leftrightarrow		-
	Abstract	AJ	1	\Leftrightarrow		-
	Impoundment	IM	1	\Leftrightarrow		-
	Capias	CA	0	▼	-100.0%	-1
	Interrogatory	IN	0	▼	-100.0%	-4
	Total		135	▼	-16.1%	-26
Civil	Mental Commitment	MC	6	A	+20.0%	+1
Commitments	Temporary Detention Order	TD	6	A	+100.0%	+3
	Emergency Custody Order	EC	2	A	+100.0%	+1
	Other	ОТ	1	\leftrightarrow		-
	Total		15	A	50.0%	+5
	GRAND TOTAL		840	A	24.8%	+167

GRAND TOTAL	840	A	24.8%	+167
Protective Orders	3	\leftrightarrow		0
Other	63	A	+75.0%	+27
Misdemeanor	197	▼	+18.0%	+30
Landlord /Tenant	11	▼	-26.7%	-4
Involuntary Civil Commitments	1	\Leftrightarrow		0
Infraction/Civil Violation	420	A	+40.0%	+120
General Civil	59	▼	-28.0%	-23
Garnishment	39	▼	-9.3%	-4
Felony	47	A	+80.8%	+21
Category	Summary	Change	% Change	Absolute Change

^{*} Compared to same time period as previous year

^{**} Case Type Categories are defined in the 2017 Virginia Judicial Workload Assessment

Lancaster
District: 15 FIPS: 103

January 2025 thru March 2025 Filings (Compared to January 2024 thru March 2024)

^{*} Compared to same time period as previous year

Northumberland

District: 15 FIPS: 133

January 2025 thru March 2025 Filings (Compared to January 2024 thru March 2024)

2025 Overall GRAND TOTAL Distribution of Caseload Change* Percentage (%) of Caseload <u>2024</u> 18.3% 2025 -71 20% 20.0% Criminal Criminal 83 -6.7% **▼** -6 415 45% 44.6% 185 -32.7% **T** -90 56.6% Civil Civil 146 35% 22.7% 🛦 +27 24.5% 35.2% 2025 **Civil Commitments** 0% -66.7% **T** 2024 **Civil Commitments** 0.6% 0.2% **GRAND TOTAL** 415 100% -71 -14.6% **T GRAND TOTAL** 100% 100%

Filings by Division & Code

Division	Case Type Description	Code	Summary	Change	% Change	Absolute Change
Criminal	Misdemeanor	M	48	▼	-18.6%	-11
Criminal	Felony	F	28	A	+33.3%	+7
	Capias	CA	3	A	+200.0%	+2
	Show Cause	SC	3	▼	-50.0%	-3
	Civil Violation	CV	1	\leftrightarrow		-
	Motion	MO	0	▼	-100.0%	-1
	Total		83	▼	-6.7%	-6
Traffic	Infraction	I	140	▼	-28.6%	-56
	Misdemeanor	M	43	▼	-42.7%	-32
	Capias	CA	1	\Leftrightarrow		-
	Show Cause	SC	1	▼	-50.0%	-1
	Felony	F	0	▼	-100.0%	-1
	Total		185	▼	-32.7%	-90
Civil	Warrant in Debt	WD	85	A	+28.8%	+19
CIVII	Garnishment	GA	32	A	+45.5%	+10
	Unlawful Detainer	UD	9	\Leftrightarrow		
	Admin License	AL	6	A	+500.0%	+ [
	Other	OT	6	▼	-14.3%	-1
	Interrogatory	IN	3	A	+50.0%	+1
	Preliminary Protective Order	PP	2	\leftrightarrow		-
	Protective Order	PO	2	▼	-60.0%	-3
	Bond Forfeiture	BF	1	\Leftrightarrow		-
	Abstract	AJ	0	▼	-100.0%	-1
	Detinue	DT	0	▼	-100.0%	-1
	Impoundment	IM	0	▼	-100.0%	-1
	Show Cause	SC	0		-100.0%	
	Total		146	A	22.7%	+27
Civil	Temporary Detention Order	TD	1	▼	-66.7%	-2 -2
<u>ommitments</u>	Total		1	▼	-66.7%	-2
	GRAND TOTAL		415	▼	-14.6%	-71

Category	Summary	Change	% Change	Absolute Change
Felony	28	▼	+27.3%	+6
Garnishment	35	A	+45.8%	+11
General Civil	85	▼	+26.9%	+18
Infraction/Civil Violation	141	▼	-28.4%	-56
Landlord /Tenant	9	\Leftrightarrow		0
Misdemeanor	91	▼	-32.1%	-43
Other	22	A	-15.4%	-4
Protective Orders	4	▼	-42.9%	-3
GRAND TOTAL	415	▼	-14.6%	-71

^{*} Compared to same time period as previous year

^{**} Case Type Categories are defined in the 2017 Virginia Judicial Workload Assessment

Richmond County
District: 15 FIPS: 159

January 2025 thru March 2025 Filings (Compared to January 2024 thru March 2024)

2025 Overall GRAND TOTAL Distribution of Caseload Change* Percentage (%) of Caseload <u>2024</u> 21.1% 2025 +20 11% -47.2% **▼** -58 Criminal 10.8% Criminal 65 604 75% 75.2% 454 16.4% ▲ +64 66.8% Civil Civil 83 14% 20.3% +14 11.8% 13.7% 2025 ■ **Civil Commitments** 0% 0.0% 0.3% 2024 0 **Civil Commitments** 0.3% **GRAND TOTAL** 604 100% 3.4% ▲ +20 **GRAND TOTAL** 100% 100%

Filings by Division & Code

Division	Case Type Description	Code	Summary	Change	% Change	Absolute Change
Criminal	Misdemeanor	M	41	▼	-43.8%	-32
Criminal	Capias	CA	9	A	+80.0%	+4
	Felony	F	9	▼	-78.0%	-32
	Show Cause	SC	6		+50.0%	+2
	Total		65	V	-47.2%	-58
Traffic	Infraction	I	392	A	+19.9%	+65
Haine	Misdemeanor	M	62	\leftrightarrow		-
	Felony	F	0	▼	-100.0%	-1
	Total		454	A	16.4%	+64
Civil	Warrant in Debt	WD	48	A	+100.0%	+24
CIVII	Garnishment	GA	19	\leftrightarrow		-
	Unlawful Detainer	UD	6	▼	-57.1%	-8
	Admin License	AL	4	A	+100.0%	+2
	Other	OT	3	▼	-25.0%	-1
	Interrogatory	IN	2	A	+100.0%	+1
	Bond Forfeiture	BF	1	A	-	+1
	Detinue	DT	0	▼	-100.0%	-2
	Impoundment	IM	0	▼	-100.0%	-1
	Preliminary Protective Order	PP	0		-100.0%	-2
	Total		83	A	20.3%	+14
Civil	Temporary Detention Order	TD	2	\leftrightarrow		
Commitments	Total		2		0.0%	0
	GRAND TOTAL		604	A	3.4%	+20

Category	Summary	Change	% Change	Absolute Change
Felony	9	▼	-78.6%	-33
Garnishment	21	A	+5.0%	+1
General Civil	48	\leftrightarrow	+84.6%	+22
Infraction/Civil Violation	392	A	+19.9%	+65
Landlord /Tenant	6	▼	-57.1%	-8
Misdemeanor	103	▼	-23.7%	-32
Other	25	A	+38.9%	+7
Protective Orders	0	▼	-100.0%	-2
GRAND TOTAL	604	A	3.4%	+20

^{*} Compared to same time period as previous year

^{**} Case Type Categories are defined in the 2017 Virginia Judicial Workload Assessment

SpotsylvaniaDistrict: 15 FIPS: 177

January 2025 thru March 2025 Filings (Compared to January 2024 thru March 2024)

2025 Overall GRAND TOTAL	Distribution of Caseload			Change	e*	Percentage (%) of Caseload		
7,045 +492	Criminal Traffic	897 3,220	13% 46%	-7.1% ▼ 0.5% ▲	-69 +16	Criminal Traffic	<u>2024</u> 14.7% 48.9%	2025 12.7% 45.7%
2025	Civil Civil Commitments	2,856 72	41%	25.3% ▲ -30.8% ▼	+577	Civil Civil Commitments	34.8% 1.6%	40.5% 1.0%
	GRAND TOTAL	7,045	100%	7.5% ▲	+492	GRAND TOTAL	100%	100%

Filings by Division & Code

Tillings by Division	1 4 4 4 4 4 4 4 4 4 4 4 4 4 4 4 4 4 4 4					
Division	Case Type Description	Code	Summary	Change	% Change	Absolute Change
Criminal	Misdemeanor	M	583	A	+1.0%	+6
Criminal	Felony	F	219	▼	-17.0%	-45
	Capias	CA	57	▼	-40.6%	-39
	Show Cause	SC	20	A	+25.0%	+4
	Civil Violation	CV	18	A	+38.5%	+5
	Total		897	▼	-7.1%	-69
Traffic	Infraction	I	2,416	▼	-2.6%	-64
Haine	Misdemeanor	M	785	A	+13.6%	+94
	Felony	F	12	A	+9.1%	+1
	Capias	CA	5	▼	-75.0%	-15
	Show Cause	SC	2	\leftrightarrow		
	Total		3,220	A	0.5%	+16
Civil	Warrant in Debt	WD	1,493	A	+42.2%	+443
CIVII	Garnishment	GA	760	A	+24.0%	+147
	Unlawful Detainer	UD	275	▼	-21.9%	-77
	Other	OT	63	A	+37.0%	+17
	Show Cause	SC	48	A	+23.1%	+9
	Interrogatory	IN	39	A	+95.0%	+19
	Preliminary Protective Order	PP	38	A	+8.6%	+3
	Admin License	AL	36	A	+20.0%	+6
	Protective Order	PO	32	A	+52.4%	+11
	Impoundment	IM	19	A	+375.0%	+15
	Abstract	AJ	18	A	+5.9%	+1
	Detinue	DT	15	▼	-48.3%	-14
	Motion for Judgment	MJ	13	▼	-13.3%	-2
	Bond Forfeiture	BF	4	A	+100.0%	+2
	Capias	CA	2	\leftrightarrow		-
	Counterclaim	CC	1	▼	-50.0%	-1
	Petition-Restore Arms	PR	0	▼	-100.0%	-1
	Tenants Assertion	TA	0	▼	-100.0%	-1
	Total		2,856	A	25.3%	+577
Civil	Temporary Detention Order	TD	51	▼	-13.6%	-8
Commitments	Emergency Custody Order	EC	15	▼	-37.5%	-9
Communication	Mental Commitment	MC	6	▼	-68.4%	-13
	Other	ОТ	0	▼	-100.0%	-2
	Total		72	▼	-30.8%	-32
	GRAND TOTAL		7,045	A	7.5%	+492

Category	Summary	Change	% Change	Absolute Change
Felony	231	▼	-16.0%	-44
Garnishment	799	A	+26.2%	+166
General Civil	1,534	▼	+39.3%	+433
Infraction/Civil Violation	2,434	A	-2.4%	-59
Involuntary Civil Commitments	0	▼	-100.0%	-2
Landlord /Tenant	275	▼	-22.1%	-78

^{*} Compared to same time period as previous year

^{**} Case Type Categories are defined in the 2017 Virginia Judicial Workload Assessment

SpotsylvaniaDistrict: 15 FIPS: 177

January 2025 thru March 2025 Filings (Compared to January 2024 thru March 2024)

Misdemeanor	1,368	A	+7.9%	+100
Other	334	_	-10.2%	-38
Protective Orders	70	A	+25.0%	+14
GRAND TOTAL	7,045	A	7.5%	+492


^{*} Compared to same time period as previous year

^{**} Case Type Categories are defined in the 2017 Virginia Judicial Workload Assessment

Stafford

January 2025 thru March 2025 Filings (Compared to January 2024 thru March 2024)

District: 15 FIPS: 179



Filings by Division & Code

Division	Case Type Description	Code	Summary	Change	% Change	Absolute Change
Criminal	Misdemeanor	M	773	A	+6.6%	+48
Criminai	Felony	F	331	▼	-20.4%	-85
	Capias	CA	134	▼	-7.6%	-11
	Civil Violation	CV	39	A	+25.8%	+8
	Show Cause	SC	24	▼	-20.0%	-6
	Total		1,301	▼	-3.4%	-46
Traffic	Infraction	I	2,719	A	+12.5%	+302
Hairie	Misdemeanor	M	831	A	+5.7%	+4
	Felony	F	30	▼	-16.7%	-(
	Capias	CA	23	A	+9.5%	+2
	Civil Violation	CV	8	A	+33.3%	+2
	Show Cause	SC	6		+200.0%	+4
	Total		3,617		10.7%	+349
Civil	Warrant in Debt	WD	1,271	A	+49.0%	+418
C.V	Garnishment	GA	651	A	+21.5%	+115
	Unlawful Detainer	UD	346	▼	-7.7%	-29
	Admin License	AL	97	A	+83.0%	+44
	Other	OT	79	A	+27.4%	+17
	Impoundment	IM	78	A	+30.0%	+18
	Show Cause	SC	66	A	+4.8%	+3
	Interrogatory	IN	46	A	+119.0%	+25
	Preliminary Protective Order	PP	41	A	+7.9%	+3
	Protective Order	PO	16	A	+14.3%	+2
	Abstract	AJ	14	▼	-41.7%	-10
	Bond Forfeiture	BF	12	▼	-58.6%	-17
	Motion for Judgment	MJ	11		-21.4%	-3
	Tenants Assertion	TA	5	▼	-16.7%	-1
	Detinue	DT	4	\leftrightarrow	=0.00/	
	Zoning Violation	ZO	3		+50.0%	+ ′
	Counterclaim	СС	1	↔	400.00/	
Capias		CA	0		-100.0%	-3
	Restricted Operators License	RL	0	•	-100.0%	-1
	Total		2,741		27.0%	+582
Civil	Temporary Detention Order	TD	41		+86.4%	+19
ommitments	Emergency Custody Order	EC	17	<u>▼</u>	-32.0%	-8
	Total		58	A	23.4%	+11
	GRAND TOTAL		7,717	A	13.1%	+896

Category	Summary	Change	% Change	Absolute Change
Felony	361	▼	-20.1%	-91
Garnishment	697	A	+25.1%	+140
General Civil	1,300	▼	+45.4%	+406
Infraction/Civil Violation	2,766	A	+12.7%	+312
Landlord /Tenant	351	▼	-7.9%	-30
Misdemeanor	1,607	▼	+6.1%	+93

^{*} Compared to same time period as previous year

^{**} Case Type Categories are defined in the 2017 Virginia Judicial Workload Assessment

January 2025 thru March 2025 Filings (Compared to January 2024 thru March 2024)

Stafford District: 15 FIPS: 179

Other Protective Orders	578 57	A	+11.8%	+61 +5
GRAND TOTAL	7,717	A	13.1%	+896

^{*} Compared to same time period as previous year

^{**} Case Type Categories are defined in the 2017 Virginia Judicial Workload Assessment

Westmoreland

January 2025 thru March 2025 Filings (Compared to January 2024 thru March 2024)

District: 15 FIPS: 193

2025 Overall GRAND TOTAL	Distribution of Caseload			Change*		Percentage (%) of Caseload		
1,225 +15	Criminal Traffic	110 829	9% 68%	-31.7% ▼ 7.5% ▲	-51 +58	Criminal Traffic	2024 13.3% 63.7%	2025 9.0% 67.7%
2025	Civil Commitments	270 16	22% 1%	1.9% ▲ 23.1% ▲	+5 +3	Civil Commitments	21.9% 1.1%	22.0% <u>1.3%</u>
	GRAND TOTAL	1,225	100%	1.2% ▲	+15	GRAND TOTAL	100%	100%

Filings by Division & Code

Division	Case Type Description	Code	Summary	Change	% Change	Absolute Change
Criminal	Misdemeanor	M	73	▼	-28.4%	-29
Criminal	Felony	F	28	▼	-44.0%	-22
	Capias	CA	7	A	+40.0%	+2
	Civil Violation	CV	1	▼	-50.0%	-1
	Show Cause	SC	1	▼	-50.0%	-1
	Total		110	▼	-31.7%	-51
Traffic	Infraction	I	667	A	+7.2%	+45
Harric	Misdemeanor	M	147	A	+14.8%	+19
	Capias	CA	5	▼	-16.7%	-1
	Civil Violation	CV	4	\Leftrightarrow		-
	Felony	F	3	▼	-50.0%	-3
	Show Cause	SC	3	▼	-40.0%	-2
	Total		829	A	7.5%	+58
Civil	Warrant in Debt	WD	148	A	+34.5%	+38
CIVII	Garnishment	GA	55	A	+12.2%	+6
	Impoundment	IM	17	▼	-19.0%	-4
	Admin License	AL	12	\leftrightarrow		-
	Other	OT	12	▼	-33.3%	-6
	Unlawful Detainer	UD	9	▼	-75.0%	-27
	Interrogatory	IN	5	A	+25.0%	+1
	Protective Order	PO	5	▼	-54.5%	-6
	Abstract	AJ	2	A	-	+2
	Detinue	DT	2	A	-	+2
	Show Cause	SC	2	\leftrightarrow		-
	Preliminary Protective Order	PP	1		-50.0%	<u>-1</u>
	Total		270		1.9%	+5
Civil	Temporary Detention Order	TD	12	\Leftrightarrow		-
Commitments	Emergency Custody Order	EC	3	A	+200.0%	+2
Commitments	Medical Emergency Temporary Detention Order	MT	1	A	-	+1
	Total		16	A	23.1%	+3
	GRAND TOTAL		1,225	A	1.2%	+15

Summary	Change	% Change	Absolute Change
31	▼	-44.6%	-25
60	A	+13.2%	+7
153	A	+35.4%	+40
672	▼	+7.0%	+44
9	▼	-75.0%	-27
220	▼	-4.3%	-10
74	_	-8.6%	-7
6	▼	-53.8%	-7
1,225	A	1.2%	+15
	31 60 153 672 9 220 74 6	31 ▼ 60 ▲ 153 ▲ 672 ▼ 9 ▼ 220 ▼ 74 ▲ 6	31

^{*} Compared to same time period as previous year

^{**} Case Type Categories are defined in the 2017 Virginia Judicial Workload Assessment

Albemarle District: 16 FIPS: 003

January 2025 thru March 2025 Filings (Compared to January 2024 thru March 2024)

2025 Overall GRAND TOTAL	Distribution of Caseload			Change	9*	Percentage (%) of Caseload		
4,468 +190	Criminal	527	12%	-1.7% ▼	-9	Criminal	2024 12.5%	2025 11.8%
2025	Traffic Civil	2,326 1,561	52% 35%	6.1% ▲ 5.9% ▲	+133 +87	Traffic Civil	51.3% 34.5%	52.1% 34.9%
2024	Civil Commitments	54	1%	-28.0% ▼	-21	Civil Commitments	1.8%	1.2%
	GRAND TOTAL	4,468	100%	4.4% ▲	+190	GRAND TOTAL	100%	100%

Filings by Division & Code

Division	Case Type Description	Code	Summary	Change	% Change	Absolute Change
Criminal	Misdemeanor	M	304	A	+5.6%	+16
Criminai	Felony	F	93	▼	-13.9%	-15
	Capias	CA	68	A	+9.7%	+6
	Show Cause	SC	47	▼	-26.6%	-17
	Civil Violation	CV	15	A	+7.1%	+1
	Total		527	▼	-1.7%	-9
Traffic	Infraction	I	1,765	A	+1.0%	+18
Hairic	Misdemeanor	M	495	A	+22.2%	+90
	Capias	CA	20	A	+11.1%	+2
	Civil Violation	CV	20	A	+900.0%	+18
	Show Cause	SC	16	\Leftrightarrow		-
	Felony	F	10		+100.0%	+5
	Total		2,326	A	6.1%	+133
Civil	Warrant in Debt	WD	726	A	+29.2%	+164
CIVII	Garnishment	GA	412	A	+14.8%	+53
	Unlawful Detainer	UD	153	▼	-53.8%	-178
	Detinue	DT	71	A	+86.8%	+33
	Other	ОТ	55	▼	-15.4%	-10
	Protective Order	PO	28	A	+3.7%	+1
	Admin License	AL	24	▼	-4.0%	-1
	Interrogatory	IN	23	A	+76.9%	+10
	Preliminary Protective Order	PP	23	▼	-25.8%	-8
	Abstract	AJ	16	A	+300.0%	+12
	Show Cause	SC	15	A	+87.5%	+7
	Motion for Judgment	MJ	5	A	+25.0%	+1
	Zoning Violation	ZO	4	A	-	+4
	Counterclaim	CC	3	A	+50.0%	+1
	Bond Forfeiture	BF	2	A	-	+2
	Tenants Assertion	TA	1	\leftrightarrow		-
	Distress Seizure	DS	0	▼	-100.0%	-1
	Impoundment	IM	0	▼	-100.0%	-1
	Petition to Require Blood Test	ВТ	0	▼	-100.0%	-1
	Petition-Restore Arms	PR	0	▼	-100.0%	-1
	Total		1,561	A	5.9%	+87
Civil	Temporary Detention Order	TD	36	▼	-25.0%	-12
Commitments	Emergency Custody Order	EC	18	▼	-30.8%	-8
	Mental Commitment	MC	0	▼	-100.0%	-1
	Total		54	▼	-28.0%	-21
	GRAND TOTAL		4,468	A	4.4%	+190

Category	Summary	Change	% Change	Absolute Change
Felony	103	A	-8.8%	-10
Garnishment	435	A	+16.9%	+63
General Civil	817	▼	+30.9%	+193
Infraction/Civil Violation	1,800	A	+2.1%	+37

^{*} Compared to same time period as previous year

^{**} Case Type Categories are defined in the 2017 Virginia Judicial Workload Assessment

CPSS - GCMS CASELOAD STATIS	TICS OF THE GENER	AL DISTRICT COURTS
------------------------------------	-------------------	--------------------

January 2025 thru March 2025 Filings (Compared to January 2024 thru March 2024)

Protective Orders

Alk	oemarle
District: 16	FIPS: 003

 Landlord /Tenant
 154
 ▼
 -53.6%
 -178

 Misdemeanor
 803
 ▲
 +15.9%
 +110

 Other
 305
 ▲
 -5.6%
 -18

^{*} Compared to same time period as previous year

^{**} Case Type Categories are defined in the 2017 Virginia Judicial Workload Assessment

Charlottesville

FIPS: 540

District: 16

January 2025 thru March 2025 Filings (Compared to January 2024 thru March 2024)

2025 Overall GRAND TOTAL Distribution of Caseload Change* Percentage (%) of Caseload 2024 23.6% 2025 +291 19% Criminal Criminal 18.6% 371 -7.5% **▼** -30 1,992 42% +300 842 55.4% ▲ 31.9% 42.3% Civil Civil 28% -2.5% **▼** 548 -14 33.0% 27.5% 2025 ■ **Civil Commitments** 12% 17.9% ▲ 2024 231 +35 **Civil Commitments** 11.5% 11.6% **GRAND TOTAL** 1,992 100% 17.1% ▲ +291 **GRAND TOTAL** 100% 100%

Filings by Division & Code

Division	Case Type Description	Code	Summary	Change	% Change	Absolute Change
Criminal	Misdemeanor	M	232	A	+5.0%	+11
Criminai	Felony	F	58	▼	-7.9%	-5
	Capias	CA	43	▼	-17.3%	-9
	Show Cause	SC	32	▼	-42.9%	-24
	Civil Violation	CV	6	▼	-33.3%	-3
	Total		371	▼	-7.5%	-30
Traffic	Infraction	I	655	A	+51.3%	+222
Harric	Misdemeanor	M	166	A	+80.4%	+74
	Capias	CA	10	A	+42.9%	+3
	Show Cause	SC	7	▼	-30.0%	-3
	Civil Violation	CV	2	A	-	+2
	Felony	F	2		_	+2
	Total		842	A	55.4%	+300
Civil	Warrant in Debt	WD	239	A	+5.3%	+12
CIVII	Garnishment	GA	119	▼	-17.9%	-26
	Unlawful Detainer	UD	96	A	+18.5%	+15
	Other	OT	41	▼	-18.0%	-9
	Preliminary Protective Order	PP	15	▼	-21.1%	-4
	Protective Order	PO	11	▼	-31.3%	-5
	Admin License	AL	6	A	+200.0%	+4
	Interrogatory	IN	6	A	+50.0%	+2
	Detinue	DT	3	A	+50.0%	+1
	Motion for Judgment	MJ	3	▼	-57.1%	-4
	Show Cause	SC	3	▼	-25.0%	-1
	Abstract	AJ	2	A	+100.0%	+1
	Counterclaim	CC	2	A	-	+2
	Impoundment	IM	2	▼	-33.3%	-1
	Tenants Assertion	TA	0	▼	-100.0%	-1
	Total		548	▼	-2.5%	-14
Civil	Mental Commitment	МС	107	A	+39.0%	+30
Commitments	Temporary Detention Order	TD	59	A	+9.3%	+5
Commitments	Emergency Custody Order	EC	32	▼	-17.9%	-7
	Other	ОТ	32	A	+33.3%	+8
	Medical Emergency Temporary Detention Order	MT	<u>1</u>	▼	-50.0%	-1
	Total		231	A	17.9%	+35
	GRAND TOTAL		1,992	A	17.1%	+291

Category	Summary	Change	% Change	Absolute Change
Felony	60	A	-4.8%	-3
Garnishment	125	A	-16.1%	-24
General Civil	250	▼	-2.0%	-5
Infraction/Civil Violation	663	A	+50.0%	+221
Involuntary Civil Commitments	32	A	+33.3%	+8
Landlord /Tenant	96	▼	+17.1%	+14
Misdemeanor	398	A	+27.2%	+85

^{*} Compared to same time period as previous year

^{**} Case Type Categories are defined in the 2017 Virginia Judicial Workload Assessment

January 2025 thru March 2025 Filings (Compared to January 2024 thru Mar	rch 2024)		District: 16	FIPS: 540
Other	342	A	+1.2%	+4

Other Protective Orders	342 26	A	+1.2% -25.7%	+4
GRAND TOTAL	1,992	A	17.1%	+291

Charlottesville

^{*} Compared to same time period as previous year

^{**} Case Type Categories are defined in the 2017 Virginia Judicial Workload Assessment

CulpeperDistrict: 16 FIPS: 047

January 2025 thru March 2025 Filings (Compared to January 2024 thru March 2024)

2025 Overall GRAND TOTAL Distribution of Caseload Change* Percentage (%) of Caseload 2025 2024 12.5% +806 12% 20.8% Criminal 11.9% Criminal 453 +78 3,808 62% 2,377 29.0% +535 61.4% 62.4% Civil Civil 25.2% 961 25% 26.8% ▲ +203 25.2% 2025 **Civil Commitments** 0% -37.0% **▼** 2024 -10 **Civil Commitments** 0.9% 0.4% 17 **GRAND TOTAL** 3,808 100% +806 26.8% ▲ **GRAND TOTAL** 100% 100%

Filings by Division & Code

Division	Case Type Description	Code	Summary	Change	% Change	Absolute Change
Criminal	Misdemeanor	M	218	A	+9.5%	+19
Criminai	Felony	F	171	A	+96.6%	+84
	Capias	CA	32	▼	-15.8%	-6
	Show Cause	SC	30	▼	-33.3%	-15
	Civil Violation	CV	2	▼	-66.7%	-4
	Total		453	A	20.8%	+78
Traffic	Infraction	I	1,664	A	+39.6%	+472
Hairic	Misdemeanor	M	593	A	+6.8%	+38
	Capias	CA	51	A	+50.0%	+17
	Show Cause	SC	46	A	+12.2%	+5
	Felony	F	12	▼	-14.3%	-2
	Civil Violation	CV	11		+83.3%	+5
	Total		2,377	A	29.0%	+535
Civil	Warrant in Debt	WD	467	A	+47.8%	+151
CIVII	Garnishment	GA	288	A	+41.9%	+85
	Unlawful Detainer	UD	79	▼	-27.5%	-30
	Other	OT	33	A	+26.9%	+7
	Admin License	AL	23	A	+53.3%	+8
	Interrogatory	IN	12	A	+50.0%	+4
	Preliminary Protective Order	PP	11	A	+10.0%	+1
	Protective Order	PO	11	▼	-21.4%	-3
	Detinue	DT	10	▼	-16.7%	-2
	Impoundment	IM	10	▼	-44.4%	-8 -3 -2
	Show Cause	SC	7	▼	-30.0%	-3
	Abstract	AJ	6	▼	-25.0%	-2
	Bond Forfeiture	BF	3	▼	-40.0%	-2
	Counterclaim	CC	1	A	-	+1
	Motion for Judgment	MJ	0	▼	-100.0%	-1
	Overweight	OC	0	▼	-100.0%	-2
	Petition-Restore Arms	PR	0	▼	-100.0%	-1
	Total		961		26.8%	+203
Civil	Temporary Detention Order	TD	9	▼	-57.1%	-12
	Emergency Custody Order	EC	8		+33.3%	+2
	Total		17	▼	-37.0%	-10
	GRAND TOTAL		3,808	A	26.8%	+806

Category	Summary	Change	% Change	Absolute Change
Felony	183	A	+81.2%	+82
Garnishment	300	A	+42.2%	+89
General Civil	481	▼	+42.7%	+144
Infraction/Civil Violation	1,677	▼	+39.1%	+471
Landlord /Tenant	79	▼	-27.5%	-30
Misdemeanor	811	A	+7.6%	+57
Other	255	_	-1.9%	-5
Protective Orders	22	▼	-8.3%	-2

^{*} Compared to same time period as previous year

^{**} Case Type Categories are defined in the 2017 Virginia Judicial Workload Assessment

January 2025 thru March 2025 Filings (Compared to January 2024 thru March 2024)

CulpeperDistrict: 16 FIPS: 047

GRAND TOTAL 3,808 ▲ 26.8% +806

^{*} Compared to same time period as previous year

Fluvanna

January 2025 thru March 2025 Filings (Compared to January 2024 thru March 2024)

District: 16 FIPS: 065

2025 Overall GRAND TOTAL Distribution of Caseload Change* Percentage (%) of Caseload 2024 10.4% 2025 -207 10% 10.0% Criminal -25 Criminal 83 -23.1% **T** 830 50% -39.3% **T** 66.0% 50.0% 415 -269 Civil Civil 316 38% 37.4% ▲ +86 22.2% 38.1% 2025 **Civil Commitments** 2% 2024 16 6.7% ▲ +1 **Civil Commitments** 1.4% 1.9% **GRAND TOTAL** 100% 830 -20.0% **T** -207 **GRAND TOTAL** 100% 100%

Filings by Division & Code

Division	Case Type Description	Code	Summary	Change	% Change	Absolute Change
Criminal	Misdemeanor	M	45	▼	-38.4%	-28
Criminal	Felony	F	19	A	+18.8%	+3
	Show Cause	SC	12	▼	-7.7%	-1
	Civil Violation	CV	5	A	+150.0%	+3
	Capias	CA	1	▼	-75.0%	-3
	Restricted Operators License	RL	1	A	-	+1
	Total		83	▼	-23.1%	-25
Traffic	Infraction	I	310	▼	-40.4%	-210
rranne	Misdemeanor	M	78	▼	-37.6%	-47
	Show Cause	SC	18	▼	-33.3%	-9
	Other	0	5	A	-	+5
	Capias	CA	3	▼	-72.7%	-8
	Civil Violation	CV	1	A	-	+1
	Felony	F	0	▼	-100.0%	-1
	Total		415	▼	-39.3%	-269
Civil	Warrant in Debt	WD	161	A	+45.0%	+50
	Garnishment	GA	89	A	+53.4%	+31
	Impoundment	IM	12	▼	-47.8%	-11
	Unlawful Detainer	UD	11	A	+37.5%	+3
	Preliminary Protective Order	PP	10	\leftrightarrow		-
	Other	ОТ	9	A	+50.0%	+3
	Protective Order	PO	9	A	+350.0%	+7
	Show Cause	SC	4	A	+100.0%	+2
	Admin License	AL	3	\leftrightarrow		-
	Detinue	DT	2	\Leftrightarrow		-
	Interrogatory	IN	2	▼	-33.3%	-1
	Motion for Judgment	MJ	2	A	+100.0%	+1
	Abstract	AJ	1	A	-	+1
	Petition-Restore Arms	PR	1	\leftrightarrow		
	Total		316		37.4%	+86
Civil	Temporary Detention Order	TD	13	A	+62.5%	+5
Commitments	Emergency Custody Order	EC	3	A	+200.0%	+2
	Mental Commitment	MC	0		-100.0%	-6
	Total		16	A	6.7%	+1
	GRAND TOTAL		830	▼	-20.0%	-207

Category	Summary	Change	% Change	Absolute Change
Felony	19	▼	+11.8%	+2
Garnishment	91	A	+49.2%	+30
General Civil	171	A	+47.4%	+55
Infraction/Civil Violation	321	A	-38.5%	-201
Landlord /Tenant	11	A	+37.5%	+3
Misdemeanor	124	A	-37.4%	-74
Other	74	_	-28.2%	-29
Protective Orders	19	A	+58.3%	+7

^{*} Compared to same time period as previous year

^{**} Case Type Categories are defined in the 2017 Virginia Judicial Workload Assessment

Fluvanna

January 2025 thru March 2025 Filings (Compared to January 2024 thru March 2024)

District: 16 FIPS: 065

GRAND TOTAL 830 ▼ -20.0% -207

^{*} Compared to same time period as previous year

^{**} Case Type Categories are defined in the 2017 Virginia Judicial Workload Assessment

Goochland District: 16 FIPS: 075

January 2025 thru March 2025 Filings (Compared to January 2024 thru March 2024)

2025 Overall GRAND TOTAL	Distribution of Caseload			Change	*	Percentage (%) of Caseload		
1,655 +81	Criminal Traffic	125 1,303	8% 79%	-8.8% ▼ 5.7% ▲	-12 +70	Criminal Traffic	2024 8.7% 78.3%	2025 7.6% 78.7%
2025	Civil	221	13%	11.1% 🛦	+22	Civil	12.6%	13.4%
2024	Civil Commitments GRAND TOTAL	1, 655	100%	20.0% ▲ 5.1% ▲	+81	Civil Commitments GRAND TOTAL	<u>0.3%</u> 100%	<u>0.4%</u> 100%

Filings by Division & Code

Division	Case Type Description	Code	Summary	Change	% Change	Absolute Change
	Misdemeanor	M	76	▼	-14.6%	-13
	Felony	F	20	▼	-25.9%	-7
	Show Cause	SC	18	A	+63.6%	+7
	Capias	CA	7		+133.3%	+4
	Civil Violation	CV	4	V	-42.9%	-3
	Total		125	▼	-8.8%	-12
	Infraction	I	1,002	A	+1.4%	+14
	Misdemeanor	M	298	A	+24.7%	+59
	Capias	CA	1	\leftrightarrow		-
	Felony	F	1	\leftrightarrow		-
	Show Cause	SC	1	▼	-50.0%	-1
	Civil Violation	CV	0	▼	-100.0%	-1
	Other	0	0	▼	-100.0%	-1
	Total		1,303	A	5.7%	+70
	Warrant in Debt	WD	124	A	+17.0%	+18
	Garnishment	GA	43	A	+10.3%	+4
	Admin License	AL	14	▼	-26.3%	-5
	Unlawful Detainer	UD	11	▼	-8.3%	-1
	Other	OT	10	A	+42.9%	+3
	Impoundment	IM	4	▼	-20.0%	-1
	Interrogatory	IN	4	A	-	+4
	Motion for Judgment	MJ	4	▼	-20.0%	-1
	Preliminary Protective Order	PP	3	A	-	+3
	Detinue	DT	2	A	+100.0%	+1
	Protective Order	PO	2	A	-	+2
	Abstract	AJ	0	▼	-100.0%	-1
	Show Cause	SC	0		-100.0%	-4
	Total		221	A	11.1%	+22
Civil	Mental Commitment	MC	3	A	-	+3
Commitments	Emergency Custody Order	EC	2	▼	-33.3%	-1
	Temporary Detention Order	TD	1_	▼	-50.0%	-1
	Total		6	A	20.0%	+1
	GRAND TOTAL	1	1,655	A	5.1%	+81

Category	Summary	Change	% Change	Absolute Change
Felony	21	▼	-25.0%	-7
Garnishment	47	A	+20.5%	+8
General Civil	133	A	+15.7%	+18
Infraction/Civil Violation	1,006	▼	+0.9%	+9
Landlord /Tenant	11	▼	-8.3%	-1
Misdemeanor	374	A	+14.0%	+46
Other	58	A	+5.5%	+3
Protective Orders	5	A	-	+5
GRAND TOTAL	1,655	A	5.1%	+81

^{*} Compared to same time period as previous year

^{**} Case Type Categories are defined in the 2017 Virginia Judicial Workload Assessment

GoochlandDistrict: 16 FIPS: 075

January 2025 thru March 2025 Filings (Compared to January 2024 thru March 2024)

^{*} Compared to same time period as previous year

January 2025 thru March 2025 Filings (Compared to January 2024 thru March 2024)

Greene

District: 16 FIPS: 079



Filings by Division & Code

Division	Case Type Description	Code	Summary	Change	% Change	Absolute Change
Criminal	Misdemeanor	M	205	A	+95.2%	+100
Criminal	Felony	F	22	▼	-40.5%	-15
	Civil Violation	CV	19	A	+90.0%	+9
	Capias	CA	8	▼	-20.0%	-2
	Show Cause	SC	3	▼	-40.0%	-2
	Total		257	A	53.9%	+90
Traffic	Infraction	I	605	▼	-53.6%	-700
Haine	Misdemeanor	M	96	▼	-47.5%	-87
	Felony	F	2	\leftrightarrow		
	Show Cause	SC	0	▼	-100.0%	-1
	Total		703	▼	-52.9%	-788
Civil	Warrant in Debt	WD	136	A	+6.3%	+8
CIVII	Garnishment	GA	87	A	+22.5%	+16
	Admin License	AL	18	A	+12.5%	+2
	Other	ОТ	16	A	+33.3%	+4
	Unlawful Detainer	UD	15	▼	-34.8%	-8
	Preliminary Protective Order	PP	14	A	+100.0%	+7
	Protective Order	PO	13	A	+85.7%	+6
	Show Cause	SC	7	A	+16.7%	+1
	Impoundment	IM	4	\leftrightarrow		
	Interrogatory	IN	3	\leftrightarrow		-
	Abstract	AJ	2	▼	-50.0%	-2
	Motion for Judgment	MJ	1	▼	-50.0%	-1
	Zoning Violation	ZO	0	▼	-100.0%	-1
	Total		316	A	11.3%	+32
Civil	Temporary Detention Order	TD	14	A	+75.0%	+6
Commitments	Emergency Custody Order	EC	8		+100.0%	+4
Commitments	Total		22	A	83.3%	+10
	GRAND TOTAL		1,298	▼	-33.6%	-656

Category	Summary	Change	% Change	Absolute Change
Felony	24	▼	-38.5%	-15
Garnishment	90	A	+21.6%	+16
General Civil	141	▼	+5.2%	+7
Infraction/Civil Violation	624	A	-52.5%	-691
Landlord /Tenant	15	▼	-34.8%	-8
Misdemeanor	301	▼	+4.2%	+12
Other	76	A	+15.2%	+10
Protective Orders	27	A	+92.9%	+13
GRAND TOTAL	1,298	▼	-33.6%	-656

^{*} Compared to same time period as previous year

^{**} Case Type Categories are defined in the 2017 Virginia Judicial Workload Assessment

January 2025 thru March 2025 Filings (Compared to January 2024 thru March 2024)

Louisa

District: 16 FIPS: 109

2025 Overall GRAND TOTAL	Distribution of Caseload			Change*		Percentage (%) of Caselo	Percentage (%) of Caseload	
1,789 -267	Criminal Traffic	319 871	18% 49%	-7.8% ▼ -28.4% ▼	-27 -346	Criminal Traffic	<u>2024</u> 16.8% 59.2%	2025 17.8% 48.7%
2025	Civil	583	33%	23.3% ▲	+110	Civil	23.0%	32.6%
2024	Civil Commitments	16	1%	-20.0% T	-4	Civil Commitments	1.0%	0.9%
	GRAND TOTAL	1,789	100%	-13.0% ▼	-267	GRAND TOTAL	100%	100%

Filings by Division & Code

Division	Case Type Description	Code	Summary	Change	% Change	Absolute Change
Cuiroinal	Misdemeanor	M	193	▼	-1.5%	-3
Criminal	Felony	F	72	▼	-23.4%	-22
	Show Cause	SC	22	A	+83.3%	+10
	Capias	CA	21	▼	-8.7%	-2
	Civil Violation	CV	11	▼	-47.6%	-10
	Total		319	▼	-7.8%	-27
Traffic	Infraction	I	676	▼	-31.7%	-314
Hallic	Misdemeanor	M	184	▼	-16.4%	-36
	Felony	F	7	A	+250.0%	+5
	Capias	CA	3	A	+50.0%	+1
	Civil Violation	CV	1	A	-	+1
	Show Cause	SC	0	▼	-100.0%	-3
	Total		871	▼	-28.4%	-346
Civil	Warrant in Debt	WD	321	A	+68.1%	+130
Civii	Garnishment	GA	137	A	+20.2%	+23
	Unlawful Detainer	UD	25	▼	-49.0%	-24
	Impoundment	IM	23	▼	-54.9%	-28
	Other	ОТ	23	▼	+9.5%	+2
	Admin License	AL	20	A	+17.6%	+3
	Preliminary Protective Order	PP	7	A	+40.0%	+2
	Show Cause	SC	7	A	+75.0%	+3
	Interrogatory	IN	6	A	+200.0%	+4
	Motion for Judgment	MJ	5	▼	-16.7%	-1
	Detinue	DT	4	A	+100.0%	+2
	Abstract	AJ	3	\Leftrightarrow		-
	Protective Order	PO	2	▼	-50.0%	-2
	Counterclaim	CC	0	▼	-100.0%	-3
	Tenants Assertion	TA	0	▼	-100.0%	-1
	Total		583	A	23.3%	+110
Civil	Temporary Detention Order	TD	13	▼	-27.8%	-5
Commitments	Emergency Custody Order	EC	3		+50.0%	+1
Commitments	Total		16	▼	-20.0%	-4
	GRAND TOTAL		1,789	▼	-13.0%	-267

Category	Summary	Change	% Change	Absolute Change
Felony	79	A	-17.7%	-17
Garnishment	143	A	+23.3%	+27
General Civil	332	A	+61.2%	+126
Infraction/Civil Violation	688	_	-31.9%	-323
Landlord /Tenant	25	▼	-50.0%	-25
Misdemeanor	377	▼	-9.4%	-39
Other	136	_	-10.5%	-16
Protective Orders	9	\blacksquare		0
GRAND TOTAL	1,789	▼	-13.0%	-267

^{*} Compared to same time period as previous year

^{**} Case Type Categories are defined in the 2017 Virginia Judicial Workload Assessment

January 2025 thru March 2025 Filings (Compared to January 2024 thru March 2024)


Louisa

District: 16 FIPS: 109

Madison

January 2025 thru March 2025 Filings (Compared to January 2024 thru March 2024)

District: 16 FIPS: 113



Filings by Division & Code

Division	Case Type Description	Code	Summary	Change	% Change	Absolute Change
Criminal	Misdemeanor	M	33	\Leftrightarrow		_
Criminal	Felony	F	11	▼	-35.3%	-6
	Show Cause	SC	7	A	+250.0%	+5
	Capias	CA	5	A	+400.0%	+4
	Civil Violation	CV	4	▼	-33.3%	-2
	Total		60	A	1.7%	+1
Traffic	Infraction	I	566	▼	-41.5%	-402
Hallic	Misdemeanor	M	114		-38.0%	-70
	Capias	CA	9	A	+12.5%	+1
	Show Cause	SC	3	▼	-40.0%	-2
	Civil Violation	CV	1	\leftrightarrow		_
	Felony	F	0	▼	-100.0%	-1
	Restricted Operators License	RL	0	▼	-100.0%	-2
	Total		693	▼	-40.7%	-476
Civil	Warrant in Debt	WD	74	A	+155.2%	+45
Civii	Garnishment	GA	30	A	+25.0%	+6
	Other	ОТ	5		+400.0%	+4
	Unlawful Detainer	UD	4	A	+100.0%	+2
	Admin License	AL	3	\Leftrightarrow		-
	Preliminary Protective Order	PP	3	▼	-25.0%	-1
	Abstract	AJ	2	A	-	+2
	Show Cause	SC	2	A	-	+2
	Bond Forfeiture	BF	1	A	-	+1
	Interrogatory	IN	1	A	-	+1
	Protective Order	PO	1	▼	-66.7%	-2
	Zoning Violation	ZO	1		-	+1
	Counterclaim	CC	0	▼	-100.0%	-3
	Impoundment	IM	0	▼	-100.0%	-1
	Overweight	OC	0	▼	-100.0%	-1
	Total		127	A	78.9%	+56
Civil	Temporary Detention Order	TD	0	▼	-100.0%	-1
Commitments	Total		0	▼	-100.0%	-1
	GRAND TOTAL		880	▼	-32.3%	-420

Category	Summary	Change	% Change	Absolute Change
Felony	11	▼	-38.9%	-7
Garnishment	31	A	+29.2%	+7
General Civil	75	A	+150.0%	+45
Infraction/Civil Violation	571	▼	-41.5%	-405
Landlord /Tenant	4	A	+100.0%	+2
Misdemeanor	148	A	-32.4%	-71
Other	36	A	+50.0%	+12
Protective Orders	4	▼	-42.9%	-3
GRAND TOTAL	880	▼	-32.3%	-420

^{*} Compared to same time period as previous year

^{**} Case Type Categories are defined in the 2017 Virginia Judicial Workload Assessment

Madison

January 2025 thru March 2025 Filings (Compared to January 2024 thru March 2024)

District: 16 FIPS: 113

^{*} Compared to same time period as previous year

^{**} Case Type Categories are defined in the 2017 Virginia Judicial Workload Assessment

January 2025 thru March 2025 Filings (Compared to January 2024 thru March 2024)

Orange
District: 16 FIPS: 137

2025 Overall GRAND TOTAL Distribution of Caseload Change* Percentage (%) of Caseload 2025 2024 8.8% +653 8% Criminal 255 22.6% 🔺 Criminal 8.4% +47 3,022 70% 70.1% 2,118 41.5% +621 63.2% Civil Civil 623 21% -2.4% **▼** -15 26.9% 20.6% 2025 **Civil Commitments** 1% 0.0% 0.9% 2024 0 **Civil Commitments** 1.1% <u> 26</u> **GRAND TOTAL** 3,022 100% 27.6% ▲ +653 **GRAND TOTAL** 100% 100%

Filings by Division & Code

Division	Case Type Description	Code	Summary	Change	% Change	Absolute Change
Criminal	Misdemeanor	M	139	A	+32.4%	+34
Criminal	Felony	F	71	A	+2.9%	+2
	Capias	CA	21	A	+90.9%	+10
	Show Cause	SC	18	▼	-10.0%	-2
	Civil Violation	CV	6	A	+100.0%	+3
	Total		255	A	22.6%	+47
Traffic	Infraction	I	1,703	A	+52.5%	+586
Harric	Misdemeanor	M	294	\leftrightarrow		-
	Other	0	107	A	+33.8%	+27
	Felony	F	7	A	+133.3%	+4
	Capias	CA	4	A	-	+4
	Show Cause	SC	3	\leftrightarrow		_
	Total		2,118	A	41.5%	+621
Civil	Warrant in Debt	WD	333	▼	-3.8%	-13
Civii	Garnishment	GA	164	A	+23.3%	+31
	Unlawful Detainer	UD	30	▼	-50.0%	-30
	Detinue	DT	28	A	+27.3%	+6
	Other	OT	13	▼	-27.8%	-5
	Admin License	AL	12	A	+33.3%	+3
	Impoundment	IM	12	▼	-7.7%	-1
	Interrogatory	IN	8	A	+100.0%	+4
	Preliminary Protective Order	PP	8	▼	-38.5%	-5
	Protective Order	PO	5	▼	-44.4%	-4
	Show Cause	SC	5	\leftrightarrow		-
	Abstract	AJ	2	\Leftrightarrow		-
	Counterclaim	CC	1	A	-	+1
	Motion for Judgment	MJ	1	▼	-66.7%	-2
	Restricted Operators License	RL	1	A	-	+1
	Capias	CA	0		-100.0%	-1
	Total		623	▼	-2.4%	-15
Civil	Temporary Detention Order	TD	17	▼	-32.0%	-8
Commitments	Emergency Custody Order	EC	9	A	+800.0%	+8
	Total		26		0.0%	0
	GRAND TOTAL		3,022	A	27.6%	+653

Category	Summary	Change	% Change	Absolute Change
Felony	78	A	+8.3%	+6
Garnishment	172	A	+25.5%	+35
General Civil	362	▼	-2.4%	-9
Infraction/Civil Violation	1,816	A	+51.3%	+616
Landlord /Tenant	30	▼	-50.0%	-30
Misdemeanor	434	A	+8.8%	+35
Other	117	A	+8.3%	+9
Protective Orders	13	▼	-40.9%	-9

^{*} Compared to same time period as previous year

^{**} Case Type Categories are defined in the 2017 Virginia Judicial Workload Assessment

January 2025 thru March 2025 Filings (Compared to January 2024 thru March 2024)

Orange
District: 16 FIPS: 137

GRAND TOTAL 3,022 ▲ 27.6% +653

^{*} Compared to same time period as previous year

ArlingtonDistrict: 17 FIPS: 013

January 2025 thru March 2025 Filings (Compared to January 2024 thru March 2024)

2025 Overall GRAND TOTAL Distribution of Caseload Change* Percentage (%) of Caseload 2025 2024 18.9% +1,820 16% 16.1% Criminal **Criminal** 1,866 1.2% ▲ +23 11,570 63% 60.1% 7,247 23.8% 🔺 +1,39162.6% Civil Civil 2,301 20% 22.4% +421 19.3% 19.9% 2025 **Civil Commitments** 1% -8.8% **T** -15 2024 **Civil Commitments** 1.8% 1.3% <u>156</u> **GRAND TOTAL** 11,570 100% +1,820 18.7% ▲ **GRAND TOTAL** 100% 100%

Filings by Division & Code

Division	Case Type Description	Code	Summary	Change	% Change	Absolute Change
Criminal	Misdemeanor	M	1,068	A	+15.2%	+141
Criminal	Felony	F	430	▼	-13.0%	-64
	Capias	CA	178	▼	-12.3%	-25
	Civil Violation	CV	151	▼	-9.6%	-16
	Show Cause	SC	39	▼	-25.0%	-13
	Total		1,866	A	1.2%	+23
Traffic	Infraction	I	6,007	A	+25.1%	+1,207
Trainic	Misdemeanor	M	930	A	+18.5%	+145
	Other	0	175	A	+22.4%	+32
	Civil Violation	CV	42	A	+162.5%	+26
	Felony	F	34	▼	-29.2%	-14
	Capias	CA	31	▼	-11.4%	-4
	Show Cause	SC	27	▼	-6.9%	-2
	Restricted Operators License	RL	1	A	_	+1
	Total		7,247	A	23.8%	+1,391
Civil	Warrant in Debt	WD	862	A	+51.5%	+293
CIVII	Unlawful Detainer	UD	804	A	+7.8%	+58
	Garnishment	GA	310	▼	-6.9%	-23
	Admin License	AL	107	A	+42.7%	+32
	Preliminary Protective Order	PP	56	A	+47.4%	+18
	Motion for Judgment	MJ	43	A	+79.2%	+19
	Protective Order	PO	36	A	+20.0%	+6
	Other	ОТ	23	▼	+9.5%	+2
	Show Cause	SC	18	A	+50.0%	+6
	Interrogatory	IN	12	A .	+20.0%	+2
	Impoundment	IM	9	▼	-25.0%	-3
	Counterclaim	CC	7	A	+75.0%	+3
	Bond Forfeiture	BF	3	A .	+50.0%	+1
	Capias	CA	3	A	-	+3
	Tenants Assertion	TA	3	A	+50.0%	+1
	Detinue	DT	2	A	-	+2
	Petition-Restore Arms	PR	2	\leftrightarrow		-
	Overweight	ОС	1	A	-	+1
	Total		2,301	A	22.4%	+421
Civil Commitments	Mental Commitment	MC	79	▼	-19.4%	-19
	Temporary Detention Order	TD	26	\leftrightarrow		-
	Emergency Custody Order	EC	25	A	+25.0%	+5
	Other	ОТ	16	A	+6.7%	+1
	Petition	PT	10	▼	-9.1%	-1
	Medical Emergency Custody Order	ME	0	▼	-100.0%	-1
	Total		156	▼	-8.8%	-15
	GRAND TOTAL		11,570	A	18.7%	+1,820

^{*} Compared to same time period as previous year

^{**} Case Type Categories are defined in the 2017 Virginia Judicial Workload Assessment

January 2025 thru March 2025 Filings (Compared to January 2024 thru March 2024)

ArlingtonDistrict: 17 FIPS: 013


Filings by Major Case Category**				
Category	Summary	Change	% Change	Absolute Change
Felony	464	▼	-14.4%	-78
Garnishment	322	A	-6.1%	-21
General Civil	911	A	+51.6%	+310
Infraction/Civil Violation	6,376	A	+24.4%	+1,250
Involuntary Civil Commitments	26	▼		0
Landlord /Tenant	807	A	+7.9%	+59
Misdemeanor	1,999	A	+16.8%	+287
Other	573	A	-1.9%	-11
Protective Orders	92	A	+35.3%	+24
GRAND TOTAL	11,570	A	18.7%	+1,820

^{*} Compared to same time period as previous year

^{**} Case Type Categories are defined in the 2017 Virginia Judicial Workload Assessment

Falls Church
District: 17 FIPS: 610

January 2025 thru March 2025 Filings (Compared to January 2024 thru March 2024)



Filings by Division & Code

Division	Case Type Description	Code	Summary	Change	% Change	Absolute Change
Criminal	Misdemeanor	M	31	▼	-35.4%	-17
Criminai	Capias	CA	17	A	+6.3%	+1
	Felony	F	13	A	+18.2%	+2
	Show Cause	SC	3	A	+50.0%	+1
	Civil Violation	CV	2	A	-	+2
	Total		66	▼	-14.3%	-11
Traffic	Infraction	I	351	A	+4.8%	+16
Hailic	Misdemeanor	M	43	▼	-17.3%	-9
	Other	0	25	A	+56.3%	+9
	Show Cause	SC	2	▼	-50.0%	-2
	Capias	CA	1	\Leftrightarrow		-
	Civil Violation	CV	1	▼	-50.0%	-1
	Felony	F	1	A	-	+1
	Total		424	A	3.4%	+14
Civil	Warrant in Debt	WD	37	A	+131.3%	+21
CIVII	Unlawful Detainer	UD	15	▼	-63.4%	-26
	Garnishment	GA	14	A	+55.6%	+5
	Admin License	AL	2	▼	-50.0%	-2
	Other	OT	1	\leftrightarrow		-
	Counterclaim	CC	0	▼	-100.0%	-1
	Preliminary Protective Order	PP	0	▼	-100.0%	-1
	Protective Order	PO	0	▼	-100.0%	-1
	Total		69	▼	-6.8%	-5
	GRAND TOTAL		559	▼	-0.4%	-2

Category	Summary	Change	% Change	Absolute Change
Felony	14	A	+27.3%	+3
Garnishment	14	A	+55.6%	+5
General Civil	37	A	+131.3%	+21
Infraction/Civil Violation	379	A	+7.4%	+26
Landlord /Tenant	15	▼	-63.4%	-26
Misdemeanor	74	▼	-26.0%	-26
Other	26	▼	-10.3%	-3
Protective Orders	0	▼	-100.0%	-2
GRAND TOTAL	559	▼	-0.4%	-2
GRAND TOTAL	559	▼	-0.4%	-2


^{*} Compared to same time period as previous year

^{**} Case Type Categories are defined in the 2017 Virginia Judicial Workload Assessment

Alexandria

January 2025 thru March 2025 Filings (Compared to January 2024 thru March 2024)

District: 18 FIPS: 510



Filings by Division & Code

Division	Case Type Description	Code	Summary	Change	% Change	Absolute Change
Criminal	Misdemeanor	M	496	▼	-24.4%	-160
Criminai	Felony	F	189	▼	-25.9%	-66
	Capias	CA	69	▼	-12.7%	-10
	Show Cause	SC	34	▼	-15.0%	-6
	Civil Violation	CV	3	▼	-78.6%	-11
	Total		791	▼	-24.2%	-253
Traffic	Infraction	I	2,508	A	+89.7%	+1,186
Hairic	Misdemeanor	M	401	A	+9.3%	+34
	Other	0	145	▼	-37.0%	-85
	Show Cause	SC	21	A	+40.0%	+6
	Felony	F	20	A	+5.3%	+1
	Civil Violation	CV	16	A	+60.0%	+6
	Capias	CA	6	▼	-14.3%	-1
	Total		3,117	A	58.2%	+1,147
Civil	Unlawful Detainer	UD	1,188	▼	-5.6%	-71
Civii	Warrant in Debt	WD	819	A	+51.7%	+279
	Garnishment	GA	297	A	+36.2%	+79
	Other	OT	73	A	+14.1%	+9
	Protective Order	PO	52	A	+2.0%	+1
	Preliminary Protective Order	PP	36	▼	-26.5%	-13
	Bond Forfeiture	BF	27	▼	-10.0%	-3
	Interrogatory	IN	11	▼	-38.9%	-7
	Admin License	AL	6	▼	-25.0%	-2
	Counterclaim	CC	6	\leftrightarrow		-
	Tenants Assertion	TA	6	A	+500.0%	+5
	Motion for Judgment	MJ	5	▼	-28.6%	-2
	Abstract	AJ	2	▼	-50.0%	-2
	Detinue	DT	0	▼	-100.0%	-1
	Total		2,528	A	12.1%	+272
Civil	Temporary Detention Order	TD	80	▼	-20.0%	-20
Commitments	Mental Commitment	MC	64	▼	-15.8%	-12
	Emergency Custody Order	EC	35	A	+52.2%	+12
	Petition	PT	7	▼	-36.4%	-4
	Other	OT	6	▼	-14.3%	-1
	Total		192	▼	-11.5%	-25
	GRAND TOTAL		6,628	A	20.8%	+1,141

Filings by Major Case Category**

Category	Summary	Change	% Change	Absolute Change
Felony	209	▼	-23.7%	-65
Garnishment	308	▼	+30.5%	+72
General Civil	826	▼	+50.2%	+276
Infraction/Civil Violation	2,672	A	+69.5%	+1,096
Involuntary Civil Commitments	13	▼	-27.8%	-5
Landlord /Tenant	1,194	A	-5.2%	-66
Misdemeanor	897	▼	-12.3%	-126

^{*} Compared to same time period as previous year

^{**} Case Type Categories are defined in the 2017 Virginia Judicial Workload Assessment

CPSS - GCMS CASELOAD STATISTICS OF THE GENERAL DISTRICT COURTS
--

January 2025 thru March 2025 Filings (Compared to January 2024 thru March 2024)

Alexandria

District: 18 FIPS: 510

Other	421	Y	-6.4%	-29
Protective Orders	88		-12.0%	-12
GRAND TOTAL	6,628	A	20.8%	+1,141

^{*} Compared to same time period as previous year

^{**} Case Type Categories are defined in the 2017 Virginia Judicial Workload Assessment

January 2025 thru March 2025 Filings (Compared to January 2024 thru March 2024)

FairfaxDistrict: 19 FIPS: 059

2025 Overall GRAND TOTAL Distribution of Caseload Change* Percentage (%) of Caseload 2025 <u>2024</u> -98 12.5% 13% Criminal Criminal 6,577 -15.5% **▼** -1,20614.8% 52,603 68% 67.6% 35,557 0.6% +216 67.1% Civil Civil 9,404 18% 10.1% 🛦 +862 16.2% 17.9% 2025 2.9% ▲ **Civil Commitments** 2% 2024 1,065 +30 **Civil Commitments** 2.0% 2.0% **GRAND TOTAL** 52,603 100% -0.2% **T** -98 **GRAND TOTAL** 100% 100%

Filings by Division & Code

Division	Case Type Description	Code	Summary	Change	% Change	Absolute Change
Criminal	Misdemeanor	M	3,493	▼	-14.2%	-578
Criminai	Felony	F	2,228	▼	-22.3%	-638
	Capias	CA	540	▼	-10.3%	-62
	Show Cause	SC	212	A	+30.9%	+50
	Civil Violation	CV	96	A	+23.1%	+18
	Motion	MO	8		+100.0%	+4
	Total		6,577	▼	-15.5%	-1,206
Traffic	Infraction	I	30,678	A	+1.0%	+318
Haine	Misdemeanor	M	4,288	▼	-1.2%	-54
	Capias	CA	200	▼	-3.8%	-8
	Show Cause	SC	155	A	+8.4%	+12
	Felony	F	105	▼	-23.9%	-33
	Civil Violation	CV	88	\leftrightarrow		-
	Motion	MO	39	▼	-20.4%	-10
	Other	0	2	A	-	+2
	Restricted Operators License	RL	2	▼	-84.6%	-11
	Total		35,557	A	0.6%	+216
Civil	Warrant in Debt	WD	4,912	A	+53.1%	+1,703
CIVII	Unlawful Detainer	UD	2,000	▼	-26.3%	-715
	Garnishment	GA	1,419	▼	-3.8%	-56
	Admin License	AL	317	▼	-8.4%	-29
	Preliminary Protective Order	PP	116	▼	-10.8%	-14
	Other	OT	105	▼	-19.8%	-26
	Show Cause	SC	96	A	+3.2%	+3
	Protective Order	PO	88	▼	-3.3%	-3
	Interrogatory	IN	70	▼	-1.4%	-1
	Bond Forfeiture	BF	62	A	+1.6%	+1
	Impoundment	IM	52	A	+85.7%	+24
	Zoning Violation	ZO	49	A	+36.1%	+13
	Motion for Judgment	MJ	38	A	+5.6%	+2
	Counterclaim	CC	24	▼	-31.4%	-11
	Tenants Assertion	TA	20	A	+81.8%	+9
	Abstract	AJ	16	▼	-27.3%	-6
	Detinue	DT	8	▼	-52.9%	-9
	Capias	CA	5	A	+25.0%	+1
	Overweight	OC	5	▼	-82.1%	-23
	Crossclaim	CR	1	A	-	+1
	Petition-Restore Arms	PR	1		-66.7%	-2
	Total		9,404		10.1%	+862
Civil	Mental Commitment	MC	484	A	+8.8%	+39
Commitments	Temporary Detention Order	TD	451	▼	-1.5%	-7
	Emergency Custody Order	EC	60	▼	-22.1%	-17
	Other	OT	41	\leftrightarrow		-
	Medical Emergency Temporary Detention Order	MT	21	A	+110.0%	+11
	Petition	PT	8		+100.0%	+4
	Total		1,065	A	2.9%	+30
	GRAND TOTAL		52,603	▼	-0.2%	-98

^{*} Compared to same time period as previous year

^{**} Case Type Categories are defined in the 2017 Virginia Judicial Workload Assessment

January 2025 thru March 2025 Filings (Compared to January 2024 thru March 2024)

FairfaxDistrict: 19 FIPS: 059

Filings by Major Case Category**				
Category	Summary	Change	% Change	Absolute Change
Felony	2,333	▼	-22.3%	-671
Garnishment	1,489	▼	-3.7%	-57
General Civil	4,964	▼	+51.6%	+1,690
Infraction/Civil Violation	30,869	A	+1.0%	+315
Involuntary Civil Commitments	49	A	+8.9%	+4
Landlord /Tenant	2,020	A	-25.9%	-706
Misdemeanor	7,832	▼	-7.4%	-630
Other	2,843	A	-0.9%	-26
Protective Orders	204	▼	-7.7%	-17
GRAND TOTAL	52,603	▼	-0.2%	-98

^{*} Compared to same time period as previous year

^{**} Case Type Categories are defined in the 2017 Virginia Judicial Workload Assessment

Fairfax CityDistrict: 19 FIPS: 600

January 2025 thru March 2025 Filings (Compared to January 2024 thru March 2024)



Filings by Division & Code

Division	Case Type Description	Code	Summary	Change	% Change	Absolute Change
Criminal	Misdemeanor	M	131	▼	-13.2%	-20
Criminal	Capias	CA	18	▼	-18.2%	-4
	Show Cause	SC	6	A	-	+6
	Civil Violation	CV	1	A	-	+1
	Total		156	▼	-9.8%	-17
Traffic	Infraction	I	845	▼	-2.4%	-21
Hairic	Misdemeanor	M	135	A	+18.4%	+21
	Civil Violation	CV	41	A	+156.3%	+25
	Capias	CA	4	▼	-69.2%	-9
	Show Cause	SC	2	▼	-33.3%	-1
	Total		1,027	A	1.5%	+15
Civil	Admin License	AL	11	A	+120.0%	+6
CIVII	Protective Order	PO	0	▼	-100.0%	-1
	Zoning Violation	ZO	0	▼	-100.0%	-5
	Total		11		0.0%	0
GRAND TOTAL			1,194	▼	-0.2%	-2

Category	Summary	Change	% Change	Absolute Change
Infraction/Civil Violation	887	A	+0.6%	+5
Misdemeanor	266	▼	-1.5%	-4
Other	41	A	-4.7%	-2
Protective Orders	0	▼	-100.0%	-1
GRAND TOTAL	1,194	•	-0.2%	-2

 $[\]ensuremath{^{*}}$ Compared to same time period as previous year

^{**} Case Type Categories are defined in the 2017 Virginia Judicial Workload Assessment

January 2025 thru March 2025 Filings (Compared to January 2024 thru March 2024)

Fauquier
District: 20 FIPS: 061

2025 Overall GRAND TOTAL Distribution of Caseload Change* Percentage (%) of Caseload 2024 9.0% 2025 -483 7.6% 8% Criminal Criminal 5,457 416 -21.8% **T** -116 78% -10.2% **T** 77.8% 4,246 -481 79.6% Civil Civil 14.4% 786 14% 21.3% +138 10.9% 2025 ■ **Civil Commitments** 0% -72.7% **▼** -24 0.2% 2024 9 **Civil Commitments** 0.6% **GRAND TOTAL** 5,457 100% -483 -8.1% **▼ GRAND TOTAL** 100% 100%

Filings by Division & Code

Division	Case Type Description	Code	Summary	Change	% Change	Absolute Change
Criminal	Misdemeanor	M	218	▼	-32.7%	-106
Criminai	Felony	F	77	▼	-30.6%	-34
	Show Cause	SC	51	A	+37.8%	+14
	Civil Violation	CV	37	A	+15.6%	+5
	Capias	CA	33	A	+17.9%	+5
	Total		416	▼	-21.8%	-116
Traffic	Infraction	I	3,603	▼	-11.2%	-453
Hairic	Misdemeanor	M	565	▼	-13.6%	-89
	Civil Violation	CV	43	A	-	+43
	Capias	CA	20	A	+185.7%	+13
	Show Cause	SC	8	A	+100.0%	+4
	Felony	F	7		+16.7%	+1
	Total		4,246	▼	-10.2%	-481
Civil	Warrant in Debt	WD	456	A	+69.5%	+187
CIVII	Garnishment	GA	182	A	+9.6%	+16
	Admin License	AL	42	A	+20.0%	+7
	Unlawful Detainer	UD	37	▼	-54.3%	-44
	Show Cause	SC	13	A	+225.0%	+9
	Interrogatory	IN	11	▼	-31.3%	-5
	Abstract	AJ	10	A	+11.1%	+1
	Preliminary Protective Order	PP	8	▼	-46.7%	-7
	Protective Order	PO	7	▼	-50.0%	-7
	Impoundment	IM	6	A	+50.0%	+2
	Other	ОТ	5	▼	-61.5%	-8
	Capias	CA	3	A	-	+3
	Counterclaim	CC	2	▼	-50.0%	-2
	Detinue	DT	2	▼	-66.7%	-4
	Overweight	OC	2	A	+100.0%	+1
	Bond Forfeiture	BF	0	▼	-100.0%	-1
	Motion for Judgment	MJ	0	▼	-100.0%	-4
	Tenants Assertion	TA	0	▼	-100.0%	-1
	Zoning Violation	ZO	0	▼	-100.0%	-5
	Total		786	A	21.3%	+138
Civil	Temporary Detention Order	TD	7	▼	-70.8%	-17
Commitments	Emergency Custody Order	EC	1	▼	-88.9%	-8
com minuments	Other	OT	1	A	-	+1
	Total		9	▼	-72.7%	-24
	GRAND TOTAL		5,457	▼	-8.1%	-483

Category	Summary	Change	% Change	Absolute Change
Felony	84	▼	-28.2%	-33
Garnishment	193	▼	+6.0%	+11
General Civil	460	▼	+63.7%	+179
Infraction/Civil Violation	3,685	A	-9.9%	-404
Involuntary Civil Commitments	1	A	-	+1

^{*} Compared to same time period as previous year

^{**} Case Type Categories are defined in the 2017 Virginia Judicial Workload Assessment

CPSS - GCMS CA	ASELOAD S	STATISTICS	OF THE	GENERAL	DISTRICT	COURTS
----------------	-----------	------------	--------	---------	----------	--------

January 2025 thru March 2025 Filings (Compared to January 2024 thru March 2024)

F	auquier
District: 20	FIPS: 061

Landlord /Tenant	37	▼	-54.9%	-45
Misdemeanor	783	▼	-20.3%	-200
Other	199	A	+12.4%	+22
Protective Orders	15	▼	-48.3%	-14
GRAND TOTAL	5,457	▼	-8.1%	-483

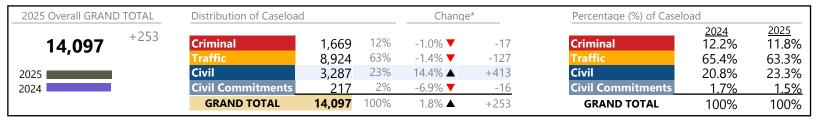
^{*} Compared to same time period as previous year

^{**} Case Type Categories are defined in the 2017 Virginia Judicial Workload Assessment

Loudoun

January 2025 thru March 2025 Filings (Compared to January 2024 thru March 2024)

District: 20 FIPS: 107



Filings by Division & Code

Division	Case Type Description	Code	Summary	Change	% Change	Absolute Change
Criminal	Misdemeanor	M	965	A	+10.5%	+92
Criminai	Felony	F	403	▼	-13.0%	-60
	Capias	CA	155	▼	-1.3%	-2
	Show Cause	SC	101	▼	-9.0%	-10
	Civil Violation	CV	45	▼	-45.1%	-37
	Total		1,669	▼	-1.0%	-17
Traffic	Infraction	I	7,718	▼	-2.1%	-167
Haine	Misdemeanor	M	1,146	A	+4.4%	+48
	Capias	CA	36	A	+56.5%	+13
	Felony	F	18	▼	-25.0%	-(
	Show Cause	SC	4	▼	-77.8%	-14
	Civil Violation	CV	1	▼	-50.0%	-1
	Restricted Operators License	RL	1	\leftrightarrow		-
	Total		8,924	▼	-1.4%	-127
Civil	Warrant in Debt	WD	1,740	A	+37.1%	+471
CIVII	Garnishment	GA	723	\leftrightarrow		-
	Unlawful Detainer	UD	386	▼	-14.6%	-66
	Admin License	AL	115	A	+15.0%	+15
	Preliminary Protective Order	PP	93	_	+97.9%	+46
	Show Cause	SC	59 59	<u>−</u>	-22.4%	-17
	Protective Order	PO	43	À	+10.3%	+4
	Interrogatory	IN	38	-	-37.7%	-23
	Other	OT	35	. · · · · · · · · · · · · · · · · · · ·	-10.3%	-4
	Impoundment	IM	17	<u> </u>	-10.5%	-2
	Abstract	AJ	9	∀	10.570	2
	Capias	CA	7	▼	-22.2%	-2 -2
	•	CC		\leftrightarrow	-22,270	-2
	Counterclaim		7		. 122 20/	-
	Tenants Assertion	TA	7	A	+133.3%	+4
	Detinue	DT	3	↔	05.70/	-
	Bond Forfeiture	BF	2	▼	-85.7%	-12
	Motion for Judgment	MJ	1	A	-	+1
	Petition-Restore Arms	PR	1	\leftrightarrow		-
	Third Party Claim	TH	1	A	-	+1
	Crossclaim	CR	0	▼	-100.0%	-1
	Overweight	ОС	0		-100.0%	-2
	Total		3,287	A	14.4%	+413
Civil	Temporary Detention Order	TD	96	▼	-2.0%	-2
Commitments	Mental Commitment	MC	92	▼	-5.2%	-5
	Emergency Custody Order	EC	21	▼	-25.0%	-7
	Medical Emergency Temporary Detention Order	MT	4	\Leftrightarrow		-
	Other	ОТ	4	▼	-20.0%	-1
	Petition	PT	0	▼	-100.0%	-1
	Total		217	▼	-6.9%	-16
	GRAND TOTAL		14,097	A	1.8%	+253

^{*} Compared to same time period as previous year

^{**} Case Type Categories are defined in the 2017 Virginia Judicial Workload Assessment

LoudounDistrict: 20 FIPS: 107

January 2025 thru March 2025 Filings (Compared to January 2024 thru March 2024)

Filings by Major Case Category**				
Category	Summary	Change	% Change	Absolute Change
Felony	421	▼	-13.6%	-66
Garnishment	761	▼	-2.9%	-23
General Civil	1,754	A	+36.6%	+470
Infraction/Civil Violation	7,764	▼	-2.6%	-207
Involuntary Civil Commitments	4	▼	-33.3%	-2
Landlord /Tenant	393	A	-13.6%	-62
Misdemeanor	2,112	A	+7.1%	+140
Other	752	A	-5.9%	-47
Protective Orders	136	A	+58.1%	+50
GRAND TOTAL	14,097	A	1.8%	+253

^{*} Compared to same time period as previous year

^{**} Case Type Categories are defined in the 2017 Virginia Judicial Workload Assessment

January 2025 thru March 2025 Filings (Compared to January 2024 thru March 2024)

Civil Commitments

GRAND TOTAL

Rappahannock
District: 20 FIPS: 157

0.0%

100%

0.3%

100%

2025 Overall GRAND TOTAL Distribution of Caseload Change* Percentage (%) of Caseload 2024 14.2% 2025 -259 9% 9.2% Criminal -52.5% **▼** Criminal 67 -74 731 84% -195 83.7% 612 -24.2% **T** 81.5% Civil Civil 50 7% 19.0% +8 4.2% 6.8% 2025

-26.2% **T**

+2

-259

Civil Commitments

GRAND TOTAL

0%

100%

731

Filings by Division & Code

2024

Division	Case Type Description	Code	Summary	Change	% Change	Absolute Change
Criminal	Misdemeanor	M	42	▼	-53.3%	-48
Crimmai	Felony	F	10	▼	-71.4%	-25
	Show Cause	SC	9	A	+80.0%	+4
	Capias	CA	6	▼	-14.3%	-1
	Civil Violation	CV	0	▼	-100.0%	-4
	Total		67	▼	-52.5%	-74
Traffic	Infraction	I	522	▼	-21.0%	-139
Haine	Misdemeanor	M	85	▼	-40.1%	-57
	Felony	F	2	A	+100.0%	+1
	Capias	CA	1	A	-	+1
	Restricted Operators License	RL	1	\leftrightarrow		-
	Show Cause	SC	1	▼	-50.0%	-1
	Total		612	V	-24.2%	-195
Civil	Warrant in Debt	WD	28	A	+115.4%	+15
CIVII	Garnishment	GA	14	A	+40.0%	+4
	Admin License	AL	4	▼	-42.9%	-3
	Unlawful Detainer	UD	3	▼	-25.0%	-1
	Motion for Judgment	MJ	1	A	-	+1
	Abstract	AJ	0	▼	-100.0%	-1
	Impoundment	IM	0	▼	-100.0%	-4
	Other	OT	0	▼	-100.0%	-1
	Preliminary Protective Order	PP	0	▼	-100.0%	-1
	Protective Order	PO	0		-100.0%	
	Total		50	A	19.0%	+8
Civil	Emergency Custody Order	EC	1	A	-	+1
Commitments	Temporary Detention Order	TD	1	A	-	+1
Communication	Total		2	A	-	+2
	GRAND TOTAL		731		-26.2%	-259

Category	Summary	Change	% Change	Absolute Change
Felony	12	A	-66.7%	-24
Garnishment	14	A	+40.0%	+4
General Civil	29	A	+123.1%	+16
Infraction/Civil Violation	522	▼	-21.5%	-143
Landlord /Tenant	3	▼	-25.0%	-1
Misdemeanor	128	▼	-45.1%	-105
Other	23	_	-14.8%	-4
Protective Orders	0	▼	-100.0%	-2
GRAND TOTAL	731	▼	-26.2%	-259

^{*} Compared to same time period as previous year

^{**} Case Type Categories are defined in the 2017 Virginia Judicial Workload Assessment

January 2025 thru March 2025 Filings (Compared to January 2024 thru March 2024)

Henry
District: 21 FIPS: 0.89

District: 21 FIPS: 089

2025 Overall GRAND TOTAL_	Distribution of Caseload	Change* Percentage (%) of Caseload			ad			
3,095 +252	Criminal Traffic	462 1.693	15% 55%	14.4% ▲ 4.2% ▲	+58 +68	Criminal Traffic	<u>2024</u> 14.2% 57.2%	2025 14.9% 54.7%
2025	Civil	903	29%	21.7% ▲	+161	Civil	26.1%	29.2%
2024	Civil Commitments GRAND TOTAL	37 3,095	1% 100%	-48.6% ▼ 8.9% ▲	-35 +252	Civil Commitments GRAND TOTAL	<u>2.5%</u> 100%	<u>1.2%</u> 100%
	GRAND TOTAL	3,033	10070	0.570	1232	GRAND TOTAL	10076	10076

Filings by Division & Code

Division	Case Type Description	Code	Summary	Change	% Change	Absolute Change
Criminal	Misdemeanor	M	251	A	+17.3%	+37
Criminai	Felony	F	125	▼	-4.6%	-6
	Civil Violation	CV	48	A	+65.5%	+19
	Capias	CA	21	A	+16.7%	+3
	Show Cause	SC	17	A	+41.7%	+5
	Total		462	A	14.4%	+58
Traffic	Infraction	I	1,220	A	+1.7%	+20
Hailic	Misdemeanor	M	434	A	+6.4%	+26
	Capias	CA	13	A	+333.3%	+10
	Felony	F	12	A	+200.0%	+8
	Show Cause	SC	11	A	+10.0%	+1
	Civil Violation	CV	3	A	-	+3
	Total		1,693	A	4.2%	+68
Civil	Warrant in Debt	WD	500	A	+88.0%	+234
Civii	Garnishment	GA	212	A	+17.1%	+31
	Unlawful Detainer	UD	69	▼	-48.5%	-65
	Other	ОТ	29	▼	-19.4%	-7
	Preliminary Protective Order	PP	23	▼	-8.0%	-2
	Protective Order	PO	19	▼	-29.6%	-8
	Detinue	DT	17	▼	-55.3%	-21
	Admin License	AL	14	A	+27.3%	+3
	Bond Forfeiture	BF	11	▼	-26.7%	-4
	Impoundment	IM	4	A	-	+4
	Abstract	AJ	2	▼	-50.0%	-2
	Interrogatory	IN	2	\Leftrightarrow		-
	Petition-Restore Arms	PR	1	A	-	+1
	Overweight	OC	0	▼	-100.0%	-3
	Total		903	A	21.7%	+161
Civil	Temporary Detention Order	TD	20	▼	-45.9%	-17
Commitments	Mental Commitment	MC	12	A	+9.1%	+1
Communicine	Emergency Custody Order	EC	5	▼	-79.2%	-19
	Total		37	▼	-48.6%	-35
	GRAND TOTAL		3,095	A	8.9%	+252

Category	Summary	Change	% Change	Absolute Change
Felony	137	A	+1.5%	+2
Garnishment	214	A	+16.9%	+31
General Civil	518	A	+69.8%	+213
Infraction/Civil Violation	1,271	A	+3.2%	+39
Landlord /Tenant	69	▼	-48.5%	-65
Misdemeanor	685	A	+10.1%	+63
Other	159	A	-11.7%	-21
Protective Orders	42	▼	-19.2%	-10
GRAND TOTAL	3,095	A	8.9%	+252

^{*} Compared to same time period as previous year

^{**} Case Type Categories are defined in the 2017 Virginia Judicial Workload Assessment


January 2025 thru March 2025 Filings (Compared to January 2024 thru March 2024)

Henry
District: 21 FIPS: 089

Martinsville

January 2025 thru March 2025 Filings (Compared to January 2024 thru March 2024)

District: 21 FIPS: 690



Filings by Division & Code

Division	Case Type Description	Code	Summary	Change	% Change	Absolute Change
Criminal	Misdemeanor	M	131	A	+5.6%	+7
Criminal	Felony	F	93	A	+63.2%	+36
	Capias	CA	17	A	+6.3%	+1
	Show Cause	SC	8	▼	-55.6%	-10
	Civil Violation	CV	5	A	+150.0%	+3
	Total		254	A	17.1%	+37
Traffic	Infraction	I	554	A	+74.2%	+236
Hanne	Misdemeanor	M	245	A	+100.8%	+123
	Civil Violation	CV	48	A	-	+48
	Show Cause	SC	7	▼	-12.5%	-1
	Capias	CA	3	A	+200.0%	+2
	Felony	F	2		-33.3%	-1
	Total		859	A	90.0%	+407
Civil	Warrant in Debt	WD	141	A	+65.9%	+56
Civii	Garnishment	GA	79	▼	-2.5%	-2
	Unlawful Detainer	UD	71	▼	-39.8%	-47
	Other	OT	11	A	+10.0%	+1
	Admin License	AL	8	A	+60.0%	+3
	Protective Order	PO	8	A	+100.0%	+4
	Bond Forfeiture	BF	5	\leftrightarrow		-
	Preliminary Protective Order	PP	5	A	+66.7%	+2
	Interrogatory	IN	1	\Leftrightarrow		-
	Petition-Restore Arms	PR	1	A	-	+1
	Abstract	AJ	0	▼	-100.0%	-1
	Impoundment	IM	0		-100.0%	-1
	Total		330	A	5.1%	+16
Civil	Mental Commitment	MC	9	▼	-35.7%	-5
Commitments	Temporary Detention Order	TD	6	▼	-81.8%	-27
-ominitine its	Emergency Custody Order	EC	5	▼	-82.1%	-23
	Total		20	▼	-73.3%	-55
	GRAND TOTAL		1,463		38.3%	+405

Category	Summary	Change	% Change	Absolute Change
Felony	95	A	+58.3%	+35
Garnishment	80	▼	-2.4%	-2
General Civil	142	A	+67.1%	+57
Infraction/Civil Violation	607	A	+89.7%	+287
Landlord /Tenant	71	▼	-39.8%	-47
Misdemeanor	376	A	+52.8%	+130
Other	79	▼	-43.6%	-61
Protective Orders	13	A	+85.7%	+6
GRAND TOTAL	1,463	A	38.3%	+405

^{*} Compared to same time period as previous year

^{**} Case Type Categories are defined in the 2017 Virginia Judicial Workload Assessment

January 2025 thru March 2025 Filings (Compared to January 2024 thru March 2024)

Patrick

District: 21 FIPS: 141

2025 Overall GRAND TOTAL	Distribution of Caseload	Distribution of Caseload			*	Percentage (%) of Casel	Percentage (%) of Caseload	
706 +1	Criminal Traffic	103 450	15% 64%	-30.4% ▼ 2.7% ▲	-45 +12	Criminal Traffic	2024 21.0% 62.1%	2025 14.6% 63.7%
2025	Civil	148	21%	26.5% ▲	+31	Civil	16.6%	21.0%
2024	Civil Commitments	5	1%	150.0% ▲	+3	Civil Commitments	0.3%	0.7%
	GRAND TOTAL	706	100%	0.1% ▲	+1	GRAND TOTAL	100%	100%

Filings by Division & Code

Division	Case Type Description	Code	Summary	Change	% Change	Absolute Change
Criminal	Misdemeanor	M	64	▼	-30.4%	-28
Criminai	Felony	F	28	▼	-40.4%	-19
	Capias	CA	7	A	+40.0%	+2
	Show Cause	SC	4	A	+100.0%	+2
	Civil Violation	CV	0	▼	-100.0%	-2
	Total		103	▼	-30.4%	-45
Traffic	Infraction	I	341	A	+0.9%	+3
Haine	Misdemeanor	M	106	A	+10.4%	+10
	Felony	F	2	▼	-50.0%	-2
	Other	0	1		-	+1
	Total		450	A	2.7%	+12
Civil	Warrant in Debt	WD	90	A	+52.5%	+31
CIVII	Garnishment	GA	23	▼	-20.7%	-6
	Preliminary Protective Order	PP	8	A	+100.0%	+4
	Protective Order	РО	7	A	+40.0%	+2
	Unlawful Detainer	UD	7	▼	-22.2%	-2
	Other	OT	6	A	+200.0%	+4
	Admin License	AL	3	▼	-40.0%	-2
	Bond Forfeiture	BF	3	A	+200.0%	+2
	Interrogatory	IN	1	A	-	+1
	Abstract	AJ	0	▼	-100.0%	-1
	Counterclaim	СС	0		-100.0%	-2
	Total		148		26.5%	+31
Civil	Temporary Detention Order	TD	3	A	+50.0%	+1
Commitments	Emergency Custody Order	EC	2		_	+2
Committeetts	Total		5	A	150.0%	+3
	GRAND TOTAL		706	A	0.1%	+1

Category	Summary	Change	% Change	Absolute Change
Felony	30	▼	-41.2%	-21
Garnishment	24	A	-17.2%	-5
General Civil	90	A	+52.5%	+31
Infraction/Civil Violation	342	A	+0.6%	+2
Landlord /Tenant	7	▼	-22.2%	-2
Misdemeanor	170	▼	-9.6%	-18
Other	28	A	+40.0%	+8
Protective Orders	15	A	+66.7%	+6
GRAND TOTAL	706	A	0.1%	+1


^{*} Compared to same time period as previous year

^{**} Case Type Categories are defined in the 2017 Virginia Judicial Workload Assessment

Danville

January 2025 thru March 2025 Filings (Compared to January 2024 thru March 2024)

District: 22 FIPS: 590



Filings by Division & Code

Division	Case Type Description	Code	Summary	Change	% Change	Absolute Change
Criminal	Misdemeanor	M	570	▼	-1.7%	-10
Cililina	Felony	F	235	▼	-21.9%	-66
	Capias	CA	93	A	+5.7%	+5
	Show Cause	SC	20	A	+185.7%	+13
	Civil Violation	CV	13	A	+116.7%	+7
	Restricted Operators License	RL	3	A	+200.0%	+2
	Motion	MO	1	\leftrightarrow		-
	Total		935	▼	-5.0%	-49
Traffic	Infraction	I	1,030	A	+12.9%	+118
manne	Misdemeanor	M	348	A	+5.1%	+17
	Capias	CA	9	▼	-50.0%	-9
	Felony	F	6	▼	-14.3%	-1
	Show Cause	SC	1	A	-	+1
	Other	0	0		-100.0%	-1
	Total		1,394	A	9.9%	+125
Civil	Warrant in Debt	WD	607	A	+92.7%	+292
J. V.	Garnishment	GA	242	A	+0.8%	+2
	Unlawful Detainer	UD	237	▼	-28.2%	-93
	Detinue	DT	131	A	+24.8%	+26
	Other	OT	95	▼	+31.9%	+23
	Preliminary Protective Order	PP	30	A	+20.0%	+5
	Protective Order	PO	18	▼	-40.0%	-12
	Bond Forfeiture	BF	13	A	+160.0%	+8
	Admin License	AL	10	\leftrightarrow		-
	Abstract	AJ	2	A	-	+2
	Counterclaim	CC	2	A	-	+2
	Petition-Restore Arms	PR	2	A	-	+2
	Impoundment	IM	1	▼	-66.7%	-2
	Interrogatory	IN	0	▼	-100.0%	-2
	Motion for Judgment	MJ	0	▼	-100.0%	-1
	Tenants Assertion	TA	0		-100.0%	-3
	Total		1,390	A	21.8%	+249
Civil Commitments	Mental Commitment	MC	147	A	+4.3%	+6
	Temporary Detention Order	TD	85	A	+57.4%	+31
	Other	OT	52	▼	-11.9%	-7
	Emergency Custody Order	EC	19	▼	-13.6%	-3
	Petition	PT	2	\leftrightarrow		_
	Total		305	A	9.7%	+27
	GRAND TOTAL		4,024	A	9.6%	+352

Category	Summary	Change	% Change	Absolute Change
Felony	241	▼	-21.8%	-67
Garnishment	242	▼		0
General Civil	741	A	+75.2%	+318
Infraction/Civil Violation	1,043	A	+13.5%	+124

^{*} Compared to same time period as previous year

^{**} Case Type Categories are defined in the 2017 Virginia Judicial Workload Assessment

January 2025 thru March 2025 Filings (Compared to January 2024 thru March 2024)

Danville District: 22 FIPS: 590

Involuntary Civil Commitments	54	▼ .	-11.5%	-7
Landlord /Tenant	237	▼ .	-28.8%	-96
Misdemeanor	921	A	+1.0%	+9
Other	497	A +	18.6%	+78
Protective Orders	48	▼ .	-12.7%	-7
GRAND TOTAL	4,024	A	9.6%	+352

^{*} Compared to same time period as previous year

^{**} Case Type Categories are defined in the 2017 Virginia Judicial Workload Assessment

January 2025 thru March 2025 Filings (Compared to January 2024 thru March 2024)

Franklin County
District: 22 FIPS: 067



Filings by Division & Code

Division	Case Type Description	Code	Summary	Change	% Change	Absolute Change
Criminal	Misdemeanor	M	351	A	+25.4%	+71
Criminal	Felony	F	119	A	+26.6%	+25
	Capias	CA	25	▼	-7.4%	-2
	Civil Violation	CV	17	▼	-19.0%	-4
	Show Cause	SC	7	▼	-56.3%	-9
	Total		519	A	18.5%	+81
Traffic	Infraction	I	1,545	▼	-5.9%	-96
Hailic	Misdemeanor	M	324	A	+22.7%	+60
	Capias	CA	6	▼	-40.0%	-4
	Felony	F	4	A	+100.0%	+2
	Civil Violation	CV	2	A	-	+2
	Show Cause	SC	0	▼	-100.0%	-1
	Total		1,881	▼	-1.9%	-37
Civil	Warrant in Debt	WD	384	A	+54.8%	+136
CIVII	Garnishment	GA	150	▼	-8.0%	-13
	Unlawful Detainer	UD	40	▼	-32.2%	-19
	Admin License	AL	28	A	+64.7%	+11
	Detinue	DT	24	A	+14.3%	+3
	Other	OT	23	▼	-17.9%	-5
	Interrogatory	IN	16	A	+220.0%	+11
	Preliminary Protective Order	PP	13	▼	-7.1%	-1
	Show Cause	SC	12	A	+100.0%	+6
	Bond Forfeiture	BF	6	▼	-50.0%	-6
	Impoundment	IM	5	▼	-54.5%	-6
	Protective Order	PO	3	▼	-25.0%	-1
	Abstract	AJ	2	▼	-50.0%	-2
	Counterclaim	CC	1	▼	-50.0%	-1
	Motion for Judgment	MJ	0	▼	-100.0%	-1
	Total		707	A	18.8%	+112
Civil	Temporary Detention Order	TD	25	▼	-3.8%	-1
Commitments	Emergency Custody Order	EC	15	▼	-25.0%	-5
Con illiuments	Mental Commitment	MC	1	▼	-50.0%	-1
	Total		41	▼	-14.6%	-7
	GRAND TOTAL		3,148	A	5.0%	+149

Category	Summary	Change	% Change	Absolute Change
Felony	123	A	+28.1%	+27
Garnishment	166	A	-1.2%	-2
General Civil	408	▼	+50.6%	+137
Infraction/Civil Violation	1,564	A	-5.9%	-98
Landlord /Tenant	40	▼	-32.2%	-19
Misdemeanor	675	A	+24.1%	+131
Other	156	▼	-13.8%	-25
Protective Orders	16	▼	-11.1%	-2

^{*} Compared to same time period as previous year

^{**} Case Type Categories are defined in the 2017 Virginia Judicial Workload Assessment

January 2025 thru March 2025 Filings (Compared to January 2024 thru March 2024)


Franklin County
District: 22 FIPS: 067

GRAND TOTAL 3,148 ▲ 5.0% +149

^{*} Compared to same time period as previous year

PittsylvaniaDistrict: 22 FIPS: 143

January 2025 thru March 2025 Filings (Compared to January 2024 thru March 2024)



Filings by Division & Code

Tillings by Division						
Division	Case Type Description	Code	Summary	Change	% Change	Absolute Change
Criminal	Misdemeanor	M	131	A	+10.1%	+12
Criminai	Felony	F	56	A	+30.2%	+13
	Capias	CA	10	▼	-44.4%	-8
	Show Cause	SC	5	A	+400.0%	+4
	Civil Violation	CV	4	\leftrightarrow		-
	Total		206	A	11.4%	+21
Traffic	Infraction	I	1,169	▼	-36.4%	-668
Haine	Misdemeanor	M	222	▼	-27.7%	-85
	Capias	CA	8	A	+14.3%	+1
	Show Cause	SC	4	A	+300.0%	+3
	Felony	F	3		-40.0%	-2
	Total		1,406	▼	-34.8%	-751
Civil	Warrant in Debt	WD	540	A	+37.4%	+147
Civii	Garnishment	GA	177	▼	-16.1%	-34
	Unlawful Detainer	UD	44	▼	-42.1%	-32
	Other	OT	32	▼	+33.3%	+8
	Preliminary Protective Order	PP	9	A	+50.0%	+3
	Abstract	AJ	7	▼	-46.2%	-6
	Admin License	AL	3	A	+200.0%	+2
	Bond Forfeiture	BF	3	A	+50.0%	+1
	Impoundment	IM	3	\leftrightarrow		-
	Interrogatory	IN	3	A	+200.0%	+2
	Protective Order	PO	3	\Leftrightarrow		-
	Detinue	DT	1	▼	-80.0%	-4
	Counterclaim	CC	0	▼	-100.0%	-2
	Show Cause	SC	0	▼	-100.0%	-4
	Tenants Assertion	TA	0	▼	-100.0%	-1
	Total		825	<u> </u>	10.7%	+80
Civil	Temporary Detention Order	TD	32	▼	-3.0%	-1
Commitment	Emergency Custody Order	EC	10	▼	-54.5%	-12
	Mental Commitment	MC	1	A	-	+1
	Other	OT	0	<u> </u>	-100.0%	-1
	Total		43	▼	-23.2%	-13
	GRAND TOTAL		2,480	▼	-21.1%	-663

Category	Summary	Change	% Change	Absolute Change
Felony	59	▼	+22.9%	+11
Garnishment	180	A	-15.1%	-32
General Civil	542	▼	+35.5%	+142
Infraction/Civil Violation	1,173	▼	-36.3%	-668
Involuntary Civil Commitments	0	▼	-100.0%	-1
Landlord /Tenant	44	▼	-42.9%	-33
Misdemeanor	353	▼	-17.1%	-73
Other	117	A	-9.3%	-12

^{*} Compared to same time period as previous year

^{**} Case Type Categories are defined in the 2017 Virginia Judicial Workload Assessment

January 2025 thru March 2025 Filings (Compared to January 2024 thru March 2024)

PittsylvaniaDistrict: 22 FIPS: 143

 Protective Orders
 12
 ▲ +33.3%
 +

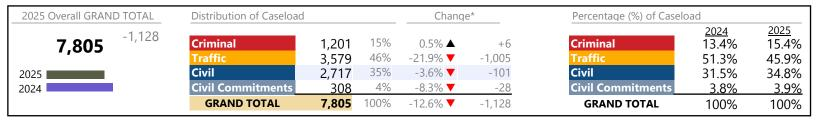
 GRAND TOTAL
 2,480
 ▼ -21.1%
 -66.

^{*} Compared to same time period as previous year

Roanoke

January 2025 thru March 2025 Filings (Compared to January 2024 thru March 2024)

District: 23 FIPS: 770



Filings by Division & Code

Division	Case Type Description	Code	Summary	Change	% Change	Absolute Change
Criminal	Misdemeanor	M	841	A	+0.8%	+7
Criminal	Felony	F	283	▼	-6.0%	-18
	Show Cause	SC	38	A	+90.0%	+18
	Capias	CA	31	▼	-13.9%	-5
	Civil Violation	CV	8	A	+300.0%	+6
	Motion	MO	0	▼	-100.0%	-1
	Restricted Operators License	RL	0		-100.0%	-1
	Total		1,201		0.5%	+6
Traffic	Infraction	I	2,569	▼	-26.1%	-907
Haine	Misdemeanor	M	948	▼	-9.6%	-101
	Felony	F	25	A	+13.6%	+3
	Show Cause	SC	16	A	+23.1%	+3
	Civil Violation	CV	11	↔		-
	Capias	CA	4		-20.0%	-1
	Motion	MO	3	V	-62.5%	-5
	Restricted Operators License	RL	3	<u> </u>	- 24.00/	+3
	Total		3,579		-21.9%	-1,005
Civil	Warrant in Debt	WD	1,132	A	+20.7%	+194
	Garnishment	GA	610	A	+3.9%	+23
	Unlawful Detainer	UD	486	▼	-34.9%	-261
	Other	OT	125	<u> </u>	-2.3%	-3
	Detinue	DT	95	*	-15.2%	-17
	Interrogatory Protective Order	IN PO	54	· ·	-3.6% -41.0%	-2 -34
	Preliminary Protective Order	PP	49	· ·	-38.6%	-34 -27
	Show Cause	SC	43 35	× ×	+84.2%	+16
	Bond Forfeiture	BF	23		+64.3%	+9
	Admin License	AL	22	-	-12.0%	-3
	Tenants Assertion	TA	17	<u>.</u>	+21.4%	+3
	Abstract	AJ	13	_	+44.4%	+4
	Capias	CA	5	_	+400.0%	+4
	Impoundment	IM	3	▼	-25.0%	-1
	Counterclaim	CC	2	▼	-77.8%	-7
	Petition-Restore Arms	PR	2	A	-	+2
	Restricted Operators License	RL	1	A	-	+1
	Motion for Judgment	MJ	0	▼	-100.0%	-2
	Total		2,717	▼	-3.6%	-101
Civil	Temporary Detention Order	TD	173	▼	-4.9%	-9
Commitments	Mental Commitment	MC	52	▼	-23.5%	-16
Commitments	Emergency Custody Order	EC	36	▼	-12.2%	-5
	Medical Emergency Temporary Detention Order	MT	31	▼	-6.1%	-2
	Other	ОТ	16_		+33.3%	+4
	Total		308	▼	-8.3%	-28
	GRAND TOTAL		7,805	▼	-12.6%	-1,128

^{*} Compared to same time period as previous year

^{**} Case Type Categories are defined in the 2017 Virginia Judicial Workload Assessment

District: 23 FIPS: 770

Roanoke

January 2025 thru March 2025 Filings (Compared to January 2024 thru March 2024)

Filings by Major Case Category**				
Category	Summary	Change	% Change	Absolute Change
Felony	308	A	-4.6%	-15
Garnishment	664	A	+3.3%	+21
General Civil	1,245	A	+17.3%	+184
Infraction/Civil Violation	2,588	A	-25.8%	-901
Involuntary Civil Commitments	16	A	+33.3%	+4
Landlord /Tenant	503	▼	-33.9%	-258
Misdemeanor	1,793	A	-4.8%	-91
Other	596	A	-1.8%	-11
Protective Orders	92	▼	-39.9%	-61
GRAND TOTAL	7,805	▼	-12.6%	-1,128

^{*} Compared to same time period as previous year

^{**} Case Type Categories are defined in the 2017 Virginia Judicial Workload Assessment

January 2025 thru March 2025 Filings (Compared to January 2024 thru March 2024)

Roanoke County District: 23 FIPS: 161

2025 Overall GRAND TOTAL	Distribution of Caseload	d	Change* Percentage (%) of Caseload					
6.041 -514	Criminal	740	12%	15.1% ▲	+97	Criminal	<u>2024</u> 9.8%	2025 12.2%
	Traffic	3,848	64%	-16.3% ▼	-751	Traffic	70.2%	63.7%
2025	Civil	1,195	20%	12.6% ▲	+134	Civil	16.2%	19.8%
2024	Civil Commitments	258	4%	2.4% ▲	+6	Civil Commitments	3.8%	4.3%
	GRAND TOTAL	6,041	100%	-7.8% ▼	-514	GRAND TOTAL	100%	100%

Filings by Division & Code

Division	Case Type Description	Code	Summary	Change	% Change	Absolute Change
Criminal	Misdemeanor	M	488	A	+10.9%	+48
Criminal	Felony	F	190		+37.7%	+52
	Show Cause	SC	34		+54.5%	+12
	Capias	CA	24		-41.5%	-17
	Civil Violation	CV	4		+100.0%	+2
	Total		740		15.1%	+97
Traffic	Infraction	I	2,882	▼	-17.3%	-603
Harric	Misdemeanor	M	917	▼	-12.1%	-126
	Show Cause	SC	25	▼	-24.2%	-8
	Capias	CA	8		-66.7%	-16
	Civil Violation	CV	8	\Leftrightarrow		-
	Felony	F	7	_	+16.7%	+1
	Restricted Operators License	RL	1	A		+1
	Total		3,848	▼	-16.3%	-751
Civil	Warrant in Debt	WD	640		+49.5%	+212
CIVII	Garnishment	GA	230		-12.2%	-32
	Unlawful Detainer	UD	134		-37.7%	-81
	Other	ОТ	37	A	+27.6%	+8
	Admin License	AL	30	A	+20.0%	+5
	Preliminary Protective Order	PP	28	A	+86.7%	+13
	Show Cause	SC	22		+100.0%	+11
	Interrogatory	IN	20		+66.7%	+8
	Protective Order	PO	17		+13.3%	+2
	Bond Forfeiture	BF	14		-17.6%	-3
	Abstract	AJ	9		-25.0%	-3
	Impoundment	IM	8	▼	-11.1%	-1
	Tenants Assertion	TA	3	A	-	+3
	Detinue	DT	2		-50.0%	-2
	Petition-Restore Arms	PR	1	\leftrightarrow		
	Counterclaim	CC	0	▼	-100.0%	-4
	Motion for Judgment	MJ	0	▼	-100.0%	-1
	Third Party Claim	TH	0	▼	-100.0%	-1
	Total		1,195	A	12.6%	+134
Civil	Mental Commitment	MC	163		+11.6%	+17
Commitments	Temporary Detention Order	TD	56		+3.7%	+2
Committee	Otner	ОТ	22		-26.7%	-8
	Emergency Custody Order	EC	15		-31.8%	-7
	Medical Emergency Custody Order	ME	2		-	+2
	Total		258	A	2.4%	+6
	GRAND TOTAL		6,041	▼	-7.8%	-514

Category	Summary	Change	% Change	Absolute Change
Felony	197	A	+36.8%	+53
Garnishment	250	A	-8.8%	-24
General Civil	650	▼	+48.1%	+211

^{*} Compared to same time period as previous year

^{**} Case Type Categories are defined in the 2017 Virginia Judicial Workload Assessment

January 2025 thru March 2025 Filings (Compared to January 2024 thru March 2024)

Roanoke	County
D:-+-:-+- 22	ETDC: 1.01

District: 23 FIPS: 161

Infraction/Civil Violation	2,894	A	-17.2%	-601
Involuntary Civil Commitments	22	▼	-26.7%	-8
Landlord /Tenant	137	A	-36.3%	-78
Misdemeanor	1,406	A	-5.2%	-77
Other	440	A	-1.1%	-5
Protective Orders	45	A	+50.0%	+15
GRAND TOTAL	6,041	▼	-7.8%	-514

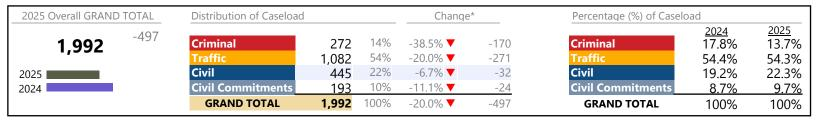
^{*} Compared to same time period as previous year

^{**} Case Type Categories are defined in the 2017 Virginia Judicial Workload Assessment

January 2025 thru March 2025 Filings (Compared to January 2024 thru March 2024)

Salem

District: 23 FIPS: 775



Filings by Division & Code

Tillings by bivisit						
Division	Case Type Description	Code	, , , , , , , , , , , , , , , , , , ,	Change	% Change	Absolute Change
Criminal	Misdemeanor	M	168	▼	-43.6%	-130
Cililia	Felony	F	61	▼	-30.7%	-27
	Capias	CA	18	▼	-21.7%	-5
	Show Cause	SC	17	▼	-26.1%	-6
	Civil Violation	CV	8	▼	-20.0%	-2
	Total		272	▼	-38.5%	-170
Traffic	Infraction	I	882	▼	-18.7%	-203
Hairic	Misdemeanor	M	177	▼	-30.3%	-77
	Show Cause	SC	16	A	+77.8%	+7
	Felony	F	5	A	+25.0%	+1
	Capias	CA	1	\Leftrightarrow		-
	Restricted Operators License	RL	1_		-	+1
	Total		1,082	▼	-20.0%	-271
Civil	Warrant in Debt	WD	172	▼	-0.6%	-1
CIVII	Garnishment	GA	86	A	+4.9%	+4
	Unlawful Detainer	UD	83	▼	-33.6%	-42
	Other	ОТ	23	A	+15.0%	+3
	Admin License	AL	16	▼	-44.8%	-13
	Detinue	DT	14	▼	-26.3%	-5
	Abstract	AJ	9	A	+800.0%	3+
	Show Cause	SC	9	A	+12.5%	+1
	Preliminary Protective Order	PP	8	A	+14.3%	+1
	Impoundment	IM	6	\leftrightarrow		-
	Protective Order	PO	6	A	+50.0%	+2
	Tenants Assertion	TA	4	A	-	+4
	Interrogatory	IN	3	A	+50.0%	+1
	Bond Forfeiture	BF	2	A	-	+2
	Counterclaim	CC	2	A	-	+2
	Motion for Judgment	MJ	11	\leftrightarrow		-
	Petition-Restore Arms	PR	1_		-	+1
	Total		445	▼	-6.7%	-32
Civil	Mental Commitment	MC	124	▼	-8.8%	-12
Commitment	Temporary Detention Order	TD	38	▼	-13.6%	-6
	Medical Emergency Temporary Detention Order	MT	13	A	+160.0%	+8
	Other	OT	10	▼	-28.6%	-4
	Emergency Custody Order	EC	8		-55.6%	-10
	Total		193	▼	-11.1%	-24
	GRAND TOTAL		1,992	▼	-20.0%	-497

Category	Summary	Change	% Change	Absolute Change
Felony	66	▼	-28.3%	-26
Garnishment	89	A	+6.0%	+5
General Civil	190	A	-1.6%	-3
Infraction/Civil Violation	890	▼	-18.7%	-205
Involuntary Civil Commitments	10	▼	-28.6%	-4

^{*} Compared to same time period as previous year

^{**} Case Type Categories are defined in the 2017 Virginia Judicial Workload Assessment

CPSS - GCMS CASELOAD STATISTICS OF THE GENERAL		Salem		
January 2025 thru March 2025 Filings (Compared to January 2025)	District: 23	FIPS: 775		
Landlord /Tenant	87	A	-30.4%	-38
Misdemeanor	346	<u> </u>	-37.3%	-206
Other	300	A	-7.1%	-23
Protective Orders	14	A	+27.3%	+3
GRAND TOTAL	1,992	▼	-20.0%	-497

^{*} Compared to same time period as previous year

^{**} Case Type Categories are defined in the 2017 Virginia Judicial Workload Assessment

Amherst

FIPS: 009

District: 24

January 2025 thru March 2025 Filings (Compared to January 2024 thru March 2024)

2025 Overall GRAND TOTAL Distribution of Caseload Change* Percentage (%) of Caseload 2024 15.3% 2025 +926 10% 9.8% Criminal 2,850 Criminal 280 -5.1% **▼** -15 70% 70.5% 2,009 67.6% ▲ +810 62.3% Civil Civil 531 19% 32.1% ▲ +129 20.9% 18.6% 2025 **Civil Commitments** 1% 2024 7.1% 🛦 **Civil Commitments** 1.5% 1.1% 30 +2 **GRAND TOTAL** 2,850 100% 48.1% ▲ +926 **GRAND TOTAL** 100% 100%

Filings by Division & Code

Division	Case Type Description	Code	Summary	Change	% Change	Absolute Change
Criminal	Misdemeanor	M	146	▼	-23.6%	-45
Criminal	Felony	F	77	A	+30.5%	+18
	Show Cause	SC	29	\leftrightarrow		-
	Capias	CA	20	A	+66.7%	+8
	Civil Violation	CV	4	A	+100.0%	+2
	Motion	MO	3	A	+50.0%	+1
	Restricted Operators License	RL	11	A	_	+1
	Total		280	▼	-5.1%	-15
Traffic	Infraction	I	1,561	A	+69.3%	+639
Harric	Misdemeanor	M	426	A	+67.7%	+172
	Show Cause	SC	13	A	+44.4%	+4
	Capias	CA	3	▼	-50.0%	-3
	Civil Violation	CV	3	A	+50.0%	+1
	Felony	F	3	▼	-25.0%	-1
	Motion	MO	0	▼	-100.0%	-2
	Total		2,009	A	67.6%	+810
Civil	Warrant in Debt	WD	270	A	+63.6%	+105
CIVII	Garnishment	GA	117	A	+4.5%	+5
	Unlawful Detainer	UD	44	▼	-22.8%	-13
	Other	OT	24	A	+33.3%	+6
	Detinue	DT	17	A	+112.5%	+9
	Admin License	AL	16	A	+220.0%	+11
	Preliminary Protective Order	PP	10	▼	-9.1%	-1
	Interrogatory	IN	8	A	+166.7%	+5
	Show Cause	SC	8	A	+60.0%	+3
	Protective Order	PO	7	▼	-36.4%	-4
	Abstract	AJ	4	A	+100.0%	+2
	Bond Forfeiture	BF	3	A	+50.0%	+1
	Impoundment	IM	2	A	+100.0%	+1
	Motion for Judgment	MJ	1	A	-	+1
	Capias	CA	0		-100.0%	-2
	Total		531	A	32.1%	+129
Civil	Temporary Detention Order	TD	26	A	+36.8%	+7
Commitments	Emergency Custody Order	EC	4		-55.6%	-5
	Total		30	A	7.1%	+2
	GRAND TOTAL		2,850	A	48.1%	+926

Category	Summary	Change	% Change	Absolute Change
Felony	80	A	+27.0%	+17
Garnishment	125	A	+8.7%	+10
General Civil	291	A	+64.4%	+114
Infraction/Civil Violation	1,568	A	+69.3%	+642
Landlord /Tenant	44	▼	-22.8%	-13
Misdemeanor	573	A	+28.8%	+128
Other	152	A	+27.7%	+33

^{*} Compared to same time period as previous year

^{**} Case Type Categories are defined in the 2017 Virginia Judicial Workload Assessment

January 2025 thru March 2025 Filings (Compared to January 2024 thru March 2024)

Amherst
District: 24 FIPS: 009

 Protective Orders
 17
 ▼
 -22.7%
 -3

 GRAND TOTAL
 2,850
 ▲
 48.1%
 +920

^{*} Compared to same time period as previous year

^{**} Case Type Categories are defined in the 2017 Virginia Judicial Workload Assessment

District: 24 FIPS: 019

January 2025 thru March 2025 Filings (Compared to January 2024 thru March 2024)

2025 Overall GRAND TOTAL	Distribution of Caseload	Change* Percentage (%) of Caseload			oad			
3,052 +518	Criminal	478	16%	-4.8% ▼	-24	Criminal	2024 19.8%	2025 15.7%
2025	Traffic Civil	1,543 983	51% 32%	37.2% ▲ 13.5% ▲	+418 +117	Traffic Civil	44.4% 34.2%	50.6% 32.2%
2024	Civil Commitments	48	2%	17.1% ▲	+7	Civil Commitments	1.6%	1.6%
	GRAND TOTAL	3,052	100%	20.4% ▲	+518	GRAND TOTAL	100%	100%

Filings by Division & Code

Division	Case Type Description	Code	Summary	Change	% Change	Absolute Change
Criminal	Misdemeanor	M	250	▼	-8.8%	-24
Crimmai	Felony	F	153	A	+10.1%	+14
	Capias	CA	40	A	+5.3%	+2
	Show Cause	SC	30	▼	-16.7%	-6
	Civil Violation	CV	3	▼	-80.0%	-12
	Restricted Operators License	RL	2	A	-	+2
	Total		478	▼	-4.8%	-24
Traffic	Infraction	I	1,185	A	+44.9%	+367
Trairie	Misdemeanor	M	258	A	+15.2%	+34
	Show Cause	SC	54	A	+22.7%	+10
	Capias	CA	38	A	+31.0%	+9
	Felony	F	5	▼	-44.4%	-4
	Civil Violation	CV	3	A	-	+3
	Restricted Operators License	RL	0	▼	-100.0%	-1
	Total		1,543	A	37.2%	+418
Civil	Warrant in Debt	WD	575	A	+33.4%	+144
	Garnishment	GA	204	A	+6.3%	+12
	Unlawful Detainer	UD	75	A	+11.9%	+8
	Other	ОТ	29	▼	-32.6%	-14
	Preliminary Protective Order	PP	20	▼	-50.0%	-20
	Interrogatory	IN	17	A	+6.3%	+1
	Impoundment	IM	13	▼	-35.0%	- 7
	Protective Order	PO	12	▼	-58.6%	-17
	Admin License	AL	9	A	+80.0%	+4
	Detinue	DT	9	▼	-10.0%	-1
	Show Cause	SC	9	A	+200.0%	+6
	Capias	CA	3	A	+50.0%	+1
	Abstract	AJ	2	▼	-66.7%	-4
	Bond Forfeiture	BF	2	A	+100.0%	+1
	Counterclaim	CC	2	A	+100.0%	+1
	Petition-Restore Arms	PR	1	A	-	+1
	Tenants Assertion	TA	1	A	-	+1
	Total		983	A	13.5%	+117
Civil	Temporary Detention Order	TD	31	A	+3.3%	+1
ommitments	Emergency Custody Order	EC	17	A	+54.5%	+6
Offillitinents	Total		48	A	17.1%	+7
	GRAND TOTAL		3,052		20.4%	+518

Category	Summary	Change	% Change	Absolute Change
Felony	158	▼	+6.8%	+10
Garnishment	221	A	+6.3%	+13
General Civil	587	A	+31.3%	+140
Infraction/Civil Violation	1,191	A	+43.0%	+358
Landlord /Tenant	76	A	+13.4%	+9
Misdemeanor	510	A	+2.2%	+11

^{*} Compared to same time period as previous year

^{**} Case Type Categories are defined in the 2017 Virginia Judicial Workload Assessment

January 2025 thru March 2025 Filings (Compared to January 2024 thru March 2024)

BedfordDistrict: 24 FIPS: 019

GRAND TOTAL	3,052	A	20.4%	+518
Protective Orders	32	▼	-53.6%	-37
Other	277	A	+5.3%	+14

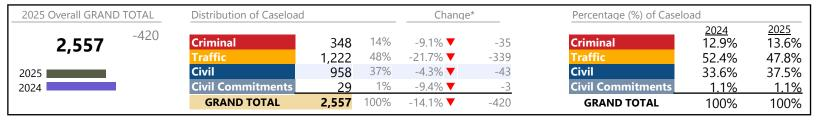
^{*} Compared to same time period as previous year

^{**} Case Type Categories are defined in the 2017 Virginia Judicial Workload Assessment

Campbell

January 2025 thru March 2025 Filings (Compared to January 2024 thru March 2024)

District: 24 FIPS: 031



Filings by Division & Code

Casa Tima Reservation					
Case Type Description	Code	Summary	Change	% Change	Absolute Change
Misdemeanor	M	203	▼	-7.3%	-16
Felony	F	90	▼	-17.4%	-19
Show Cause	SC	25	▼	-7.4%	-2
Capias	CA	21	A	+40.0%	+6
Restricted Operators License	RL	5	A	+25.0%	+1
Civil Violation	CV	4	▼	-55.6%	-5
Total		348	▼	-9.1%	-35
Infraction	I	967	▼	-24.7%	-317
Misdemeanor	M	205	▼	-16.3%	-40
Show Cause	SC	25	A	+66.7%	+10
Capias	CA	16	A	+166.7%	+10
Felony	F	7	\Leftrightarrow		
Civil Violation	CV	2	▼	-50.0%	-2
Total		1,222	▼	-21.7%	-339
Warrant in Debt	WD	536	▼	-6.0%	-34
Garnishment	GA	194	A	+39.6%	+55
Unlawful Detainer	UD	109	▼	-37.4%	-65
Other	OT	30	▼	-3.2%	-1
Preliminary Protective Order	PP	20	▼	-9.1%	-2
Interrogatory	IN	11		+10.0%	+1
Protective Order	PO	11	A	+57.1%	+4
Admin License	AL	10	▼	-9.1%	-1
Show Cause	SC	9		+350.0%	+7
Detinue	DT	7	▼	-56.3%	-9
Bond Forfeiture	BF	6	A	+500.0%	+5
Impoundment	IM	4	▼	-66.7%	-8
Abstract	AJ	3	▼	-25.0%	-1
Tenants Assertion	TA	3	A	+200.0%	+2
Capias	CA	2		_	+2
Counterclaim	CC	2	A	-	+2
Petition-Restore Arms	PR	1	A	-	+1
Third Party Claim	TH	0	▼	-100.0%	-1
Total		958	▼	-4.3%	-43
Temporary Detention Order	TD	16	▼	-23.8%	-5
Emergency Custody Order	EC	11	\leftrightarrow		-
Medical Emergency Custody Order	ME	1	A	-	+1
Medical Emergency Temporary Detention Order	MT	1_			+1
Total		29	▼	-9.4%	-3
GRAND TOTAL		2,557	▼	-14.1%	-420
	Misdemeanor Felony Show Cause Capias Restricted Operators License Civil Violation Total Infraction Misdemeanor Show Cause Capias Felony Civil Violation Total Warrant in Debt Garnishment Unlawful Detainer Other Preliminary Protective Order Interrogatory Protective Order Admin License Show Cause Detinue Bond Forfeiture Impoundment Abstract Tenants Assertion Capias Counterclaim Petition-Restore Arms Third Party Claim Total Temporary Detention Order Emergency Custody Order Medical Emergency Temporary Detention Order Total	Misdemeanor Felony Felony Show Cause Capias Restricted Operators License Civil Violation Total Infraction Misdemeanor Misdemeanor Show Cause Capias Capias Capias Capias Capias Felony Ficivil Violation CV Total Warrant in Debt Garnishment Unlawful Detainer Unlawful Detainer Other Preliminary Protective Order Interrogatory Interrogatory Protective Order Admin License Show Cause Sc Detinue Bond Forfeiture Impoundment Abstract AJ Tenants Assertion Capias	Misdemeanor M 203 Felony F 90 Show Cause SC 25 Capias CA 21 Restricted Operators License RL 5 Civil Violation CV 4 Total 348 Infraction I 967 Misdemeanor M 205 Show Cause SC 25 Capias CA 16 Felony F 7 Civil Violation CV 2 Total 1,222 Warrant in Debt WD 536 Garnishment WD 536 Garnishment WD 536 Garnishment WD 109 Other OT 30 Preliminary Protective Order PP 20 Interrogatory IN 11 Protective Order PP 20 Admit License AL 10 <td< th=""><th>Misdemeanor M 203 ▼ Felony F 90 ▼ Show Cause SC 25 ▼ Capias CA 21 ▲ Restricted Operators License RL 5 ▲ Civil Violation CV 4 ▼ Infraction I 967 ▼ Misdemeanor M 205 ▼ Misdemeanor M 205 ▼ Misdemeanor M 205 ▼ Show Cause SC 25 ▲ Capias CA 16 ▲ Felony F 7 ⊕ Civil Violation CV 2 ▼ Warrant in Debt WD 536 ▼ Garnishment WD 536 ▼</th><th>Misdemeanor</th></td<>	Misdemeanor M 203 ▼ Felony F 90 ▼ Show Cause SC 25 ▼ Capias CA 21 ▲ Restricted Operators License RL 5 ▲ Civil Violation CV 4 ▼ Infraction I 967 ▼ Misdemeanor M 205 ▼ Misdemeanor M 205 ▼ Misdemeanor M 205 ▼ Show Cause SC 25 ▲ Capias CA 16 ▲ Felony F 7 ⊕ Civil Violation CV 2 ▼ Warrant in Debt WD 536 ▼ Garnishment WD 536 ▼	Misdemeanor

Category	Summary	Change	% Change	Absolute Change
Felony	97	▼	-16.4%	-19
Garnishment	205	A	+37.6%	+56
General Civil	545	A	-7.9%	-47
Infraction/Civil Violation	973	▼	-25.0%	-324

^{*} Compared to same time period as previous year

^{**} Case Type Categories are defined in the 2017 Virginia Judicial Workload Assessment

CPSS - GCMS CASELOAD STATISTICS OF THE GENERAL DISTRICT COURTS
January 2025 thru March 2025 Filings (Compared to January 2024 thru March 2024)

Campbell
District: 24 FIPS: 031

Landlord /Tenant	112	A	-36.0%	-63
Misdemeanor	413	A	-11.8%	-55
Other	181	A	+19.9%	+30
Protective Orders	31	A	+6.9%	+2
GRAND TOTAL	2,557	▼	-14.1%	-420

^{*} Compared to same time period as previous year

^{**} Case Type Categories are defined in the 2017 Virginia Judicial Workload Assessment

Lynchburg District: 24 FIPS: 680

January 2025 thru March 2025 Filings (Compared to January 2024 thru March 2024)

2025 Overall GRAND TOTAL Distribution of Caseload Change* Percentage (%) of Caseload 2025 20.2% 2024 23.7% +618 20% -52 Criminal **Criminal** 1,166 -4.3% **T** 5,763 36% +627 2,093 42.8% ▲ 28.5% 36.3% Civil Civil 2,248 39% 1.9% ▲ +42 42.9% 39.0% 2025 **Civil Commitments** 4% 2024 256 0.4% **Civil Commitments** 5.0% 4.4% +1 **GRAND TOTAL** 5,763 100% 12.0% +618 **GRAND TOTAL** 100% 100%

Filings by Division & Code

Criminal Misdemeanor Felony Capias Show Cause Motion Civil Violation Total Traffic Infraction Misdemeanor Show Cause Capias Felony Civil Violation Restricted Operators License Other Total Civil Warrant in Debt Unlawful Detainer Garnishment Detinue Other Preliminary Protective Order Protective Order Protective Order	M F CA SC MO CV I M SC CA F CV RL O WD UD GA DT	\$\text{Summary}\$ 681 311 83 76 8 7 1,166 1,350 625 67 35 14 1 1 0 2,093 1,072 371 357	Change A V V V V V V A A A A A A	% Change +0.9% +3.3% -27.2% -25.5% -38.5% -46.2% -4.3% +37.6% +42.0% +294.1% +133.3% +40.0% -50.0% -100.0% 42.8% +36.7%	## Absolute Change ## 10 ## -31 ## -26 ## -52 ## -52 ## -50 ## -20 ## -41 ## -11 ## -11 ## -11 ## -11 ## -11
Felony Capias Show Cause Motion Civil Violation Total Traffic Infraction Misdemeanor Show Cause Capias Felony Civil Violation Restricted Operators License Other Total Civil Warrant in Debt Unlawful Detainer Garnishment Detinue Other Preliminary Protective Order Protective Order	F CA SC MO CV I M SC CA F CV RL O UD GA	311 83 76 8 7 1,166 1,350 625 67 35 14 1 1 2, 093	A	+3.3% -27.2% -25.5% -38.5% -46.2% -4.3% +37.6% +42.0% +294.1% +133.3% +40.0% -50.0% -100.0% 42.8%	+10 -31 -26 -5 -6 -52 +369 +185 +50 +20 +4 +1 -1
Civil Ci	CA SC MO CV I M SC CA F CV RL O UD GA	311 83 76 8 7 1,166 1,350 625 67 35 14 1 1 2, 093	Y Y Y A A A Y Y X Y X Y X Y X Y X Y X Y	-27.2% -25.5% -38.5% -46.2% -4.3% +37.6% +42.0% +294.1% +133.3% +40.0% -100.0% 42.8%	-31 -26 -5 -6 -52 +369 +185 +50 +20 +4 +1
Show Cause Motion Civil Violation Total Traffic Infraction Misdemeanor Show Cause Capias Felony Civil Violation Restricted Operators License Other Total Civil Warrant in Debt Unlawful Detainer Garnishment Detinue Other Preliminary Protective Order Protective Order	SC MO CV I M SC CA F CV RL O	76 8 7 1,166 1,350 625 67 35 14 1 1 0 2,093 1,072 371	* * * * * * * * * * * * * * * * * * *	-25.5% -38.5% -46.2% -4.3% +37.6% +42.0% +294.1% +133.3% +40.0% -50.0% -100.0% 42.8%	-26 -5 -6 -52 +369 +185 +50 +20 +4 +1
Show Cause Motion Civil Violation Total Traffic Infraction Misdemeanor Show Cause Capias Felony Civil Violation Restricted Operators License Other Total Civil Warrant in Debt Unlawful Detainer Garnishment Detinue Other Preliminary Protective Order Protective Order	I M SC CA F CV RL O	76 8 7 1,166 1,350 625 67 35 14 1 1 0 2,093 1,072 371	* * * * * * * * * * * * * * * * * * *	-38.5% -46.2% -4.3% +37.6% +42.0% +294.1% +133.3% +40.0%50.0% -100.0% 42.8%	-5 -6 -52 +369 +185 +50 +20 +4 +1 -1
Civil Violation Total Traffic Infraction Misdemeanor Show Cause Capias Felony Civil Violation Restricted Operators License Other Total Civil Warrant in Debt Unlawful Detainer Garnishment Detinue Other Preliminary Protective Order Protective Order	I M SC CA F CV RL O	7 1,166 1,350 625 67 35 14 1 1 2,093 1,072 371	* * * * * * * * * * * * * * * * * * *	-46.2% -4.3% +37.6% +42.0% +294.1% +133.3% +40.0%50.0% -100.0% 42.8%	-6 -52 +369 +185 +50 +20 +4 +1 -1
Traffic Infraction Misdemeanor Show Cause Capias Felony Civil Violation Restricted Operators License Other Total Civil Warrant in Debt Unlawful Detainer Garnishment Detinue Other Preliminary Protective Order Protective Order	I M SC CA F CV RL O	1,166 1,350 625 67 35 14 1 0 2,093 1,072 371	\ \ \ \ \ \ \ \ \ \ \ \ \ \ \ \ \ \ \	-4.3% +37.6% +42.0% +294.1% +133.3% +40.0% - - -50.0% -100.0% 42.8%	-52 +369 +185 +50 +20 +4 +1
Traffic Infraction Misdemeanor Show Cause Capias Felony Civil Violation Restricted Operators License Other Total Civil Warrant in Debt Unlawful Detainer Garnishment Detinue Other Preliminary Protective Order Protective Order	M SC CA F CV RL O	1,350 625 67 35 14 1 0 2,093 1,072	A A A V	+37.6% +42.0% +294.1% +133.3% +40.0% - -50.0% -100.0% 42.8%	+369 +185 +50 +20 +4 +1 -1
Misdemeanor Show Cause Capias Felony Civil Violation Restricted Operators License Other Total Warrant in Debt Unlawful Detainer Garnishment Detinue Other Preliminary Protective Order Protective Order	M SC CA F CV RL O	625 67 35 14 1 0 2,093 1,072 371	A A A Y	+42.0% +294.1% +133.3% +40.0% - -50.0% -100.0% 42.8%	+185 +50 +20 +4 +1 -1
Civil Warrant in Debt Unlawful Detainer Garnishment Detinue Other Preliminary Protective Order Protective Order	SC CA F CV RL O	67 35 14 1 1 0 2,093 1,072 371	A A V V	+294.1% +133.3% +40.0% - -50.0% -100.0% 42.8%	+50 +20 +4 +1 -1
Capias Felony Civil Violation Restricted Operators License Other Total Warrant in Debt Unlawful Detainer Garnishment Detinue Other Preliminary Protective Order Protective Order	CA F CV RL O	35 14 1 1 0 2,093 1,072 371	* * * * * * * * * * * * * * * * * * *	+133.3% +40.0% - -50.0% -100.0% 42.8%	+20 +4 +1 -1
Civil Warrant in Debt Unlawful Detainer Garnishment Detinue Other Preliminary Protective Order Protective Order	F CV RL O WD UD GA	14 1 1 0 2,093 1,072 371	* * * * * * * * * * * * * * * * * * *	+40.0% - -50.0% -100.0% 42.8%	+4 +1 -1 -1
Civil Violation Restricted Operators License Other Total Warrant in Debt Unlawful Detainer Garnishment Detinue Other Preliminary Protective Order Protective Order	CV RL O WD UD GA	1 1 0 2,093 1,072 371	* * * *	-50.0% -100.0% 42.8%	+1 -1 -1
Restricted Operators License Other Total Warrant in Debt Unlawful Detainer Garnishment Detinue Other Preliminary Protective Order Protective Order	RL O WD UD GA	2,093 1,072 371	V V A	-100.0% 42.8%	-1 -1
Other Total Warrant in Debt Unlawful Detainer Garnishment Detinue Other Preliminary Protective Order Protective Order	WD UD GA	2,093 2,093 1,072 371	V	-100.0% 42.8%	-1
Civil Warrant in Debt Unlawful Detainer Garnishment Detinue Other Preliminary Protective Order Protective Order	WD UD GA	2,093 1,072 371	A	42.8%	-
Civil Warrant in Debt Unlawful Detainer Garnishment Detinue Other Preliminary Protective Order Protective Order	UD GA	1,072 371			+627
Unlawful Detainer Garnishment Detinue Other Preliminary Protective Order Protective Order	UD GA	371	A	. 26 70/	
Garnishment Detinue Other Preliminary Protective Order Protective Order	GA	371	—	+30.7%	+288
Detinue Other Preliminary Protective Order Protective Order		257	▼	-27.5%	-141
Other Preliminary Protective Order Protective Order	DT		▼	-1.4%	-5
Preliminary Protective Order Protective Order	וע	145	A	+1.4%	+2
Protective Order	OT	83	A	-18.6%	-19
	PP	45	▼	-28.6%	-18
Tues e com el me e mé	PO	39	\Leftrightarrow		-
Impoundment	IM	38	A	+31.0%	+9
Interrogatory	IN	27	▼	-35.7%	-15
Abstract	AJ	19	▼	-13.6%	-3
Bond Forfeiture	BF	19	▼	-52.5%	-21
Show Cause	SC	17	▼	-37.0%	-10
Admin License	AL	11	▼	-50.0%	-11
Capias	CA	3	▼	-50.0%	-3
Counterclaim	CC	1	▼	-50.0%	-1
Motion for Judgment	MJ	1	\Leftrightarrow		-
Crossclaim	CR	0	▼	-100.0%	-1
Petition-Restore Arms	PR	0	▼	-100.0%	-4
Tenants Assertion	TA	0		-100.0%	-5
Total		2,248	A	1.9%	+42
Civil Temporary Detention Order	TD	102	A	+27.5%	+22
Commitments Mental Commitment	MC	100	▼	-13.0%	-15
Emergency Custody Order	EC	50	▼	-13.8%	-8
Medical Emergency Temporary Detention Ord		3	A	+200.0%	+2
Other	OT	1	A	-	+1
Petition	PT	0		-100.0%	-1
Total		256	A	0.4%	+1
GRAND TOTAL		5,763	A	12.0%	+618

^{*} Compared to same time period as previous year

^{**} Case Type Categories are defined in the 2017 Virginia Judicial Workload Assessment

January 2025 thru March 2025 Filings (Compared to January 2024 thru March 2024)

LynchburgDistrict: 24 FIPS: 680

Filings by Major Case Category**				
Category	Summary	Change	% Change	Absolute Change
Felony	325	A	+4.5%	+14
Garnishment	384	▼	-5.0%	-20
General Civil	1,230	A	+31.0%	+291
Infraction/Civil Violation	1,358	A	+36.5%	+363
Involuntary Civil Commitments	1	A		0
Landlord /Tenant	371	▼	-28.2%	-146
Misdemeanor	1,307	▼	+17.0%	+190
Other	703	A	-7.4%	-56
Protective Orders	84	▼	-17.6%	-18
GRAND TOTAL	5,763	A	12.0%	+618

^{*} Compared to same time period as previous year

January 2025 thru March 2025 Filings (Compared to January 2024 thru March 2024)

Nelson

District: 24 FIPS: 125

2025 Overall GRAND TOTAL	Distribution of Caseload	Change* Percentage (%) of Caseload						
1,251 +308	Criminal Traffic	120 997	10%	-8.4% ▼ 44.5% ▲	-11 +307	Criminal Traffic	<u>2024</u> 13.9% 73.2%	2025 9.6%
2025	Civil Commitments	111	9% 2%	44.5% ▲ 4.7% ▲ 43.8% ▲	+507 +5 +7	Civil Civil Commitments	73.2% 11.2% 1.7%	79.7% 8.9% <u>1.8%</u>
2024	GRAND TOTAL	1,251	100%	32.7% ▲	+308	GRAND TOTAL	100%	100%

Filings by Division & Code

Division	Case Type Description	Code	Summary	Change	% Change	Absolute Change
Criminal	Misdemeanor	M	79	▼	-11.2%	-10
Criminal	Felony	F	31	A	+34.8%	+8
	Show Cause	SC	7	▼	-36.4%	-4
	Civil Violation	CV	2	▼	-33.3%	-1
	Capias	CA	1	▼	-80.0%	-4
	Total		120	▼	-8.4%	-11
Traffic	Infraction	I	861	A	+51.1%	+291
Hairic	Misdemeanor	M	127	A	+15.5%	+17
	Show Cause	SC	6	A	+100.0%	+3
	Capias	CA	1	▼	-66.7%	-2
	Felony	F	1	▼	-75.0%	-3
	Other	0	1		_	+1
	Total		997	A	44.5%	+307
Civil	Warrant in Debt	WD	64	A	+52.4%	+22
CIVII	Garnishment	GA	23	▼	-17.9%	-5
	Unlawful Detainer	UD	7	\leftrightarrow		-
	Other	ОТ	6	A	-25.0%	-2
	Preliminary Protective Order	PP	4	▼	-42.9%	-3
	Interrogatory	IN	2	A	+100.0%	+1
	Show Cause	SC	2	A	-	+2
	Admin License	AL	1	\leftrightarrow		-
	Detinue	DT	1	▼	-50.0%	-1
	Protective Order	PO	1	▼	-85.7%	-6
	Abstract	AJ	0	▼	-100.0%	-2
	Impoundment	IM	0		-100.0%	-1
	Total		111	A	4.7%	+5
Civil	Temporary Detention Order	TD	14	A	+27.3%	+3
ommitment	Emergency Custody Order	EC	9		+80.0%	+4
	Total		23	A	43.8%	+7
	GRAND TOTAL		1,251	A	32.7%	+308

Category	Summary	Change	% Change	Absolute Change
Felony	32	▼	+18.5%	+5
Garnishment	25	A	-13.8%	-4
General Civil	66	A	+50.0%	+22
Infraction/Civil Violation	864	A	+50.8%	+291
Landlord /Tenant	7	\leftrightarrow		0
Misdemeanor	206	A	+3.5%	+7
Other	46	A	-8.0%	-4
Protective Orders	5	▼	-64.3%	-9
GRAND TOTAL	1,251	A	32.7%	+308

^{*} Compared to same time period as previous year

^{**} Case Type Categories are defined in the 2017 Virginia Judicial Workload Assessment

AlleghanyDistrict: 25 FIPS: 005

January 2025 thru March 2025 Filings (Compared to January 2024 thru March 2024)

2025 Overall GRAND TOTAL Distribution of Caseload Change* Percentage (%) of Caseload 2025 2024 13.1% +608 7% -34.7% **T** Criminal 6.6% Criminal 175 -93 2,656 79% 2,090 50.0% 🛦 +697 78.7% 68.0% Civil Civil 311 12% 0.0% 0 15.2% 11.7% 2025 **Civil Commitments** 3% 5.3% ▲ 2024 80 +4 **Civil Commitments** 3.7% 3.0% **GRAND TOTAL** 2,656 100% 29.7% +608 **GRAND TOTAL** 100% 100%

Filings by Division & Code

9						
Division	Case Type Description	Code	Summary	Change	% Change	Absolute Change
Criminal	Misdemeanor	M	105	▼	-30.9%	-47
Criminal	Felony	F	43	▼	-50.0%	-43
	Capias	CA	17	\Leftrightarrow		-
	Civil Violation	CV	7	▼	-22.2%	-2
	Show Cause	SC	3	▼	-25.0%	-1
	Total		175	▼	-34.7%	-93
Traffic	Infraction	I	1,772	A	+58.4%	+653
Traffic	Misdemeanor	M	295	A	+19.0%	+47
	Capias	CA	17	▼	-15.0%	-3
	Show Cause	SC	6	A	+20.0%	+1
	Felony	F	0	▼	-100.0%	-1
	Total		2,090	A	50.0%	+697
Civil	Warrant in Debt	WD	119	▼	-1.7%	-2
CIVII	Garnishment	GA	87	A	+8.8%	+7
	Unlawful Detainer	UD	40	▼	-28.6%	-16
	Other	ОТ	30	A	+87.5%	+14
	Preliminary Protective Order	PP	9	A	+50.0%	+3
	Protective Order	PO	8	A	+60.0%	+3
	Admin License	AL	7	▼	-46.2%	-6
	Detinue	DT	4	▼	-66.7%	-8
	Abstract	AJ	3	A	-	+3
	Impoundment	IM	1	A	-	+1
	Interrogatory	IN	1	A	-	+1
	Show Cause	SC	1	\leftrightarrow		-
	Tenants Assertion	TA	1	A	-	+1
	Petition-Restore Arms	PR	0		-100.0%	-1
	Total		311		0.0%	0
Civil	Other	OT	28	A	+180.0%	+18
Commitments	Mental Commitment	MC	23	▼	-20.7%	-6
	Temporary Detention Order	TD	19	\leftrightarrow		-
	Emergency Custody Order	EC	10	▼	-28.6%	-4
	Medical Emergency Temporary Detention Order	MT	0	▼	-100.0%	-4
	Total		80	A	5.3%	+4
	GRAND TOTAL		2,656	A	29.7%	+608

Category	Summary	Change	% Change	Absolute Change
Felony	43	▼	-50.6%	-44
Garnishment	88	A	+10.0%	+8
General Civil	124	A	-7.5%	-10
Infraction/Civil Violation	1,779	A	+57.7%	+651
Involuntary Civil Commitments	28	A	+180.0%	+18
Landlord /Tenant	41	A	-26.8%	-15
Misdemeanor	400	▼		0
Other	136	A	-4.2%	-6

^{*} Compared to same time period as previous year

^{**} Case Type Categories are defined in the 2017 Virginia Judicial Workload Assessment

January 2025 thru March 2025 Filings (Compared to January 2024 thru March 2024)

AlleghanyDistrict: 25 FIPS: 005

 Protective Orders
 17
 ▲
 +54.5%
 +6

 GRAND TOTAL
 2,656
 ▲
 29.7%
 +608

^{*} Compared to same time period as previous year

^{**} Case Type Categories are defined in the 2017 Virginia Judicial Workload Assessment

Augusta

January 2025 thru March 2025 Filings (Compared to January 2024 thru March 2024)

District: 25 FIPS: 015

2025 Overall GRAND TOTAL	Distribution of Caseload		Change*			Percentage (%) of Caselo	Percentage (%) of Caseload		
+1,594							<u>2024</u>	<u>2025</u>	
6,029	Criminal	522	9%	-19.7% T	-128	Criminal	14.7%	8.7%	
7,5=5	Traffic	4,661	77%	54.8% ▲	+1,650	Traffic	67.9%	77.3%	
2025	Civil	677	11%	17.3% ▲	+100	Civil	13.0%	11.2%	
2024	Civil Commitments	169	3%	-14.2% ▼	-28	Civil Commitments	4.4%	2.8%	
	GRAND TOTAL	6,029	100%	35.9% ▲	+1,594	GRAND TOTAL	100%	100%	

Filings by Division & Code

Division	Case Type Description	Code	Summary	Change	% Change	Absolute Change
Criminal	Misdemeanor	M	262	▼	-17.6%	-56
Criminal	Felony	F	162	▼	-16.5%	-32
	Capias	CA	64	▼	-15.8%	-12
	Show Cause	SC	21	▼	-47.5%	-19
	Civil Violation	CV	13	▼	-40.9%	-9
	Total		522	▼	-19.7%	-128
Traffic	Infraction	I	3,915	A	+61.6%	+1,493
Hairic	Misdemeanor	M	682	A	+24.0%	+132
	Capias	CA	29	\leftrightarrow		-
	Show Cause	SC	16	A	+166.7%	+10
	Felony	F	13	A	+333.3%	+10
	Other	0	5	A	-	+5
	Civil Violation	CV	1	\Leftrightarrow		-
	Total		4,661	A	54.8%	+1,650
Civil	Warrant in Debt	WD	309	A	+33.8%	+78
CIVII	Garnishment	GA	166	A	+31.7%	+40
	Unlawful Detainer	UD	78	▼	-27.1%	-29
	Other	OT	29	A	-21.6%	-8
	Admin License	AL	26	\Leftrightarrow		-
	Zoning Violation	ZO	23	A	-	+23
	Preliminary Protective Order	PP	17	▼	-15.0%	-3
	Protective Order	PO	11	A	+37.5%	+3
	Detinue	DT	7	\leftrightarrow		-
	Impoundment	IM	5	A	+400.0%	+4
	Interrogatory	IN	4	A	+33.3%	+1
	Motion for Judgment	MJ	1	\leftrightarrow		-
	Petition-Restore Arms	PR	1	\leftrightarrow		-
	Abstract	AJ	0	▼	-100.0%	-6
	Bond Forfeiture	BF	0	<u> </u>	-100.0%	-1
	Counterclaim	CC	0	▼	-100.0%	-1
	Show Cause	SC	0	▼	-100.0%	
	Total		677		17.3%	+100
Civil	Mental Commitment	MC	77	▼	-14.4%	-13
Commitments	Temporary Detention Order	TD	42	▼	-16.0%	-8
	Emergency Custody Order	EC	34	▼	-12.8%	-5
	Petition	PT	8	▼	-20.0%	-2
	Other	ОТ	5	▼	-16.7%	-1
	Medical Emergency Temporary Detention Order	MT	3	A	+50.0%	+1
	Total		169	▼	-14.2%	-28
	GRAND TOTAL		6,029	A	35.9%	+1,594

Category	Summary	Change	% Change	Absolute Change
Felony	175	A	-11.2%	-22
Garnishment	170	A	+31.8%	+41
General Civil	321	A	+32.6%	+79

^{*} Compared to same time period as previous year

^{**} Case Type Categories are defined in the 2017 Virginia Judicial Workload Assessment

January 2025 thru March 2025 Filings (Compared to January 2024 thru March 2024)

Augusta
District: 25 FIPS: 015

Infraction/Civil Violation	3,934	A	+60.9%	+1,489
Involuntary Civil Commitments	13	▼	-18.8%	-3
Landlord /Tenant	78	▼	-27.1%	-29
Misdemeanor	967	A	+11.4%	+99
Other	343	A	-14.9%	-60
Protective Orders	28			0
GRAND TOTAL	6,029	A	35.9%	+1,594

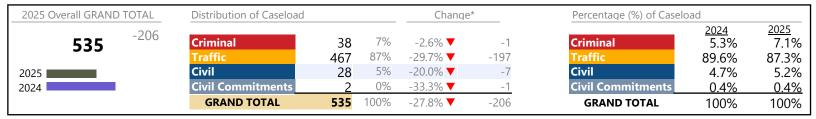
^{*} Compared to same time period as previous year

^{**} Case Type Categories are defined in the 2017 Virginia Judicial Workload Assessment

January 2025 thru March 2025 Filings (Compared to January 2024 thru March 2024)

Bath

District: 25 FIPS: 017



Filings by Division & Code

Division	Case Type Description	Code	Summary	Change	% Change	Absolute Change
Criminal	Misdemeanor	M	24	▼	-27.3%	-9
Criminai	Felony	F	11	A	+450.0%	+9
	Capias	CA	1	▼	-50.0%	-1
	Civil Violation	CV	1	▼	-50.0%	-1
	Show Cause	SC	1	A	-	+1
	Total		38	▼	-2.6%	-1
Traffic	Infraction	I	430	▼	-30.0%	-184
Hairic	Misdemeanor	M	35	▼	-28.6%	-14
	Capias	CA	1	A	-	+1
	Other	0	1	A	-	+1
	Show Cause	SC	0		-100.0%	-1
	Total		467	▼	-29.7%	-197
Civil	Warrant in Debt	WD	18	A	+63.6%	+7
CIVII	Garnishment	GA	6	\leftrightarrow		-
	Unlawful Detainer	UD	2	A	+100.0%	+1
	Impoundment	IM	1	A	-	+1
	Other	OT	1	▼	-80.0%	-4
	Admin License	AL	0	▼	-100.0%	-1
	Capias	CA	0	▼	-100.0%	-1
	Counterclaim	CC	0	▼	-100.0%	-1
	Detinue	DT	0	▼	-100.0%	-1
	Interrogatory	IN	0	▼	-100.0%	-1
	Preliminary Protective Order	PP	0	▼	-100.0%	-3
	Protective Order	PO	0	▼	-100.0%	-4
	Total		28	▼	-20.0%	-7
Civil	Emergency Custody Order	EC	1	▼	-50.0%	-1
Commitments	Temporary Detention Order	TD	1	\leftrightarrow		_
Commitments	Total		2	▼	-33.3%	-1
	GRAND TOTAL		535	▼	-27.8%	-206

Category	Summary	Change	% Change	Absolute Change
Felony	11	A	+450.0%	+9
Garnishment	6	▼	-14.3%	-1
General Civil	19	▼	+46.2%	+6
Infraction/Civil Violation	432	A	-29.9%	-184
Landlord /Tenant	2	A	+100.0%	+1
Misdemeanor	59	▼	-28.0%	-23
Other	6	A	-53.8%	-7
Protective Orders	0	▼	-100.0%	-7
GRAND TOTAL	535	▼	-27.8%	-206


^{*} Compared to same time period as previous year

^{**} Case Type Categories are defined in the 2017 Virginia Judicial Workload Assessment

Botetourt

January 2025 thru March 2025 Filings (Compared to January 2024 thru March 2024)

District: 25 FIPS: 023



Filings by Division & Code

Division	Case Type Description	Code	Summary	Change	% Change	Absolute Change
Criminal	Misdemeanor	M	138	▼	-29.9%	-5
Criminal	Felony	F	66	A	+20.0%	+1
	Capias	CA	15	A	+36.4%	+
	Civil Violation	CV	11	A	+10.0%	+
	Show Cause	SC	10	▼	-33.3%	-
	Total		240	▼	-16.7%	-48
Traffic	Infraction	I	2,406	▼	-1.5%	-3
Hairic	Misdemeanor	M	503	A	+28.6%	+11
	Capias	CA	18	A	+350.0%	+1-
	Show Cause	SC	9	A	+12.5%	+
	Felony	F	8	A	+300.0%	+
	Restricted Operators License	RL	1		-	+
	Total		2,945	A	3.4%	+97
Civil	Warrant in Debt	WD	138	\Leftrightarrow		
CIVII	Garnishment	GA	64	A	+16.4%	+
	Admin License	AL	17	A	+13.3%	+
	Other	ОТ	11	A	-15.4%	-
	Unlawful Detainer	UD	11	▼	-66.7%	-2
	Impoundment	IM	8	A	+60.0%	+
	Preliminary Protective Order	PP	6	▼	-14.3%	-
	Protective Order	PO	5	▼	-50.0%	-
	Interrogatory	IN	4	A	+100.0%	+
	Show Cause	SC	2	A	+100.0%	+
	Bond Forfeiture	BF	1	\leftrightarrow		
	Motor Carrier	MC	1	A	-	+
	Counterclaim	CC	0	▼	-100.0%	-
	Detinue	DT	0	▼	-100.0%	-
	Overweight	OC	0	V	-100.0%	-
	Petition to Require Blood Test	ВТ	0		-100.0%	-
	Tenants Assertion	TA	0	<u> </u>	-100.0%	-1
	Total		268	▼	-6.3%	-18
Civil	Temporary Detention Order	TD	6	▼	-50.0%	-(
mmitments	Emergency Custody Order	EC	4	▼	-33.3%	
	Total		10	▼	-44.4%	-8
	GRAND TOTAL		3,463	A	0.7%	+23

Category	Summary	Change	% Change	Absolute Change
Felony	74	A	+29.8%	+17
Garnishment	68	A	+19.3%	+11
General Civil	141	\blacksquare		0
Infraction/Civil Violation	2,418	A	-1.5%	-37
Landlord /Tenant	11	▼	-67.6%	-23
Misdemeanor	642	A	+9.2%	+54
Other	98	A	+7.7%	+7
Protective Orders	11	▼	-35.3%	-6

^{*} Compared to same time period as previous year

^{**} Case Type Categories are defined in the 2017 Virginia Judicial Workload Assessment

January 2025 thru March 2025 Filings (Compared to January 2024 thru March 2024)

Botetourt District: 25 FIPS: 023

0.7%

GRAND TOTAL

3,463

+23

^{*} Compared to same time period as previous year

Buena Vista

January 2025 thru March 2025 Filings (Compared to January 2024 thru March 2024)

District: 25 FIPS: 530



Filings by Division & Code

Division	Case Type Description	Code	Summary	Change	% Change	Absolute Change
Criminal	Misdemeanor	M	37	▼	-15.9%	-7
Criminal	Felony	F	23	A	+21.1%	+4
	Show Cause	SC	7	\leftrightarrow		-
	Capias	CA	4	▼	-33.3%	-2
	Civil Violation	CV	0	▼	-100.0%	-3
	Total		71	▼	-10.1%	-8
Traffic	Infraction	I	261	A	+234.6%	+183
Haine	Misdemeanor	M	51	A	+112.5%	+27
	Capias	CA	2	▼	-81.8%	-9
	Felony	F	1	\leftrightarrow		-
	Show Cause	SC	1111	▼	-50.0%	-1
	Total		316	A	172.4%	+200
Civil	Warrant in Debt	WD	50	A	+150.0%	+30
CIVII	Garnishment	GA	26	A	+23.8%	+5
	Unlawful Detainer	UD	8	▼	-60.0%	-12
	Other	ОТ	7	\leftrightarrow		-
	Admin License	AL	2	▼	-66.7%	-4
	Interrogatory	IN	1	\leftrightarrow		-
	Show Cause	SC	1	\leftrightarrow		-
	Bond Forfeiture	BF	0	▼	-100.0%	-1
	Capias	CA	0	▼	-100.0%	-1
	Preliminary Protective Order	PP	0	▼	-100.0%	-3
	Protective Order	РО	0	▼	-100.0%	-1
	Total		95	A	15.9%	+13
Civil	Mental Commitment	MC	3		-	+3
Commitments	Emergency Custody Order	EC	0	▼	-100.0%	-2
Commitments	Temporary Detention Order	TD	0	▼	-100.0%	-3
	Total		3	▼	-40.0%	-2
	GRAND TOTAL		485	A	72.0%	+203

Category	Summary	Change	% Change	Absolute Change
Felony	24	A	+20.0%	+4
Garnishment	27	A	+22.7%	+5
General Civil	50	A	+150.0%	+30
Infraction/Civil Violation	261	A	+222.2%	+180
Landlord /Tenant	8	▼	-60.0%	-12
Misdemeanor	88	A	+29.4%	+20
Other	27	A	-42.6%	-20
Protective Orders	0	▼	-100.0%	-4
GRAND TOTAL	485	A	72.0%	+203

^{*} Compared to same time period as previous year

^{**} Case Type Categories are defined in the 2017 Virginia Judicial Workload Assessment

January 2025 thru March 2025 Filings (Compared to January 2024 thru March 2024)

Craig District: 25 FIPS: 045

2025 Overall GRAND TOTAL	Distribution of Caseload	stribution of Caseload Change*		*	Percentage (%) of Caselo	ad		
209 -14	Criminal Traffic	34 130	16% 62%	9.7% ▲ -16.7% ▼	+3 -26	Criminal Traffic	2024 13.9% 70.0%	2025 16.3% 62.2%
2025	Civil	45	22%		+10	Civil	15.7%	21.5%
2024	Civil Commitments	300	100%	-100.0% ▼	-1	Civil Commitments	0.4%	0.0%
	GRAND TOTAL	209	100%	-6.3% ▼	-14	GRAND TOTAL	100%	100%

Filings by Division & Code

Division	Case Type Description	Code	Summary	Change	% Change	Absolute Change
Criminal	Misdemeanor	M	21	▼	-4.5%	-1
Criminai	Felony	F	6	▼	-14.3%	-1
	Capias	CA	4	A	-	+4
	Civil Violation	CV	2	A	-	+2
	Show Cause	SC	1	▼	-50.0%	-1
	Total		34	A	9.7%	+3
Traffic	Infraction	I	111	▼	-20.1%	-28
Hailic	Misdemeanor	M	14	▼	-6.7%	-1
	Capias	CA	3	A	+50.0%	+1
	Show Cause	SC	2	A	-	+2
	Total		130	▼	-16.7%	-26
Civil	Warrant in Debt	WD	24	A	+140.0%	+14
CIVII	Garnishment	GA	11	A	+175.0%	+7
	Impoundment	IM	2	A	+100.0%	+1
	Other	ОТ	2	▼	-33.3%	-1
	Show Cause	SC	2	A	-	+2
	Admin License	AL	1	▼	-50.0%	-1
	Interrogatory	IN	1	▼	-50.0%	-1
	Preliminary Protective Order	PP	1	A	-	+1
	Protective Order	PO	1	\leftrightarrow		-
	Detinue	DT	0	▼	-100.0%	-1
	Tenants Assertion	TA	0	▼	-100.0%	-1
	Unlawful Detainer	UD	0		-100.0%	-10
	Total		45		28.6%	+10
Civil	Emergency Custody Order	EC	0		-100.0%	-1
Commitments	Total		0	▼	-100.0%	-1
	GRAND TOTAL	_	209	▼	-6.3%	-14

Category	Summary	Change	% Change	Absolute Change
Felony	6	V	-14.3%	-1
Garnishment	12	A	+100.0%	+6
General Civil	25	A	+108.3%	+13
Infraction/Civil Violation	113	_	-18.7%	-26
Landlord /Tenant	0	▼	-100.0%	-11
Misdemeanor	35	▼	-5.4%	-2
Other	16	A	+60.0%	+6
Protective Orders	2	A	+100.0%	+1
GRAND TOTAL	209	▼	-6.3%	-14

^{*} Compared to same time period as previous year

^{**} Case Type Categories are defined in the 2017 Virginia Judicial Workload Assessment

HighlandDistrict: 25 FIPS: 091

January 2025 thru March 2025 Filings (Compared to January 2024 thru March 2024)

2025 Overall GRAND TOTAL Distribution of Caseload Change* Percentage (%) of Caseload 2025 27.4% 2024 13.3% -32 27% Criminal 51 75.9% ▲ +22 Criminal 186 64% -33.1% **T** -59 64.0% 119 81.7% Civil Civil 8.1% 15 8% 50.0% ▲ +5 4.6% 2025 **Civil Commitments** 1% 0.0% 2024 0 **Civil Commitments** 0.5% 0.5% **GRAND TOTAL** 100% 186 -14.7% **T** -32 **GRAND TOTAL** 100% 100%

Filings by Division & Code

Division	Case Type Description	Code	Summary	Change	% Change	Absolute Change
Criminal	Felony	F	45	A	-	+45
Criminai	Misdemeanor	M	5	▼	-80.8%	-21
	Show Cause	SC	1	A	-	+1
	Capias	CA	0	▼	-100.0%	-2
	Civil Violation	CV	0	▼	-100.0%	-1
	Total		51	A	75.9%	+22
Traffic	Infraction	I	103	▼	-37.2%	-61
Hailic	Misdemeanor	M	16	A	+23.1%	+3
	Capias	CA	0	▼	-100.0%	-1
	Total		119	▼	-33.1%	-59
Civil	Warrant in Debt	WD	8	A	+33.3%	+2
Civii	Garnishment	GA	2	A	+100.0%	+1
	Other	OT	2	A	-	+2
	Protective Order	PO	2	A	+100.0%	+1
	Preliminary Protective Order	PP	1	A	-	+1
	Admin License	AL	0	▼	-100.0%	-1
	Unlawful Detainer	UD	0		-100.0%	-1
	Total		15	A	50.0%	+5
Civil	Emergency Custody Order	EC	1	A	-	+1
Commitments	Temporary Detention Order	TD	0	▼	-100.0%	-1
	Total		1		0.0%	0
	GRAND TOTAL		186	▼	-14.7%	-32


Category	Summary	Change	% Change	Absolute Change
Felony	45	A	-	+45
Garnishment	2	A	+100.0%	+1
General Civil	8	A	+33.3%	+2
Infraction/Civil Violation	103	▼	-37.6%	-62
Landlord /Tenant	0	▼	-100.0%	-1
Misdemeanor	21	▼	-46.2%	-18
Other	4	_	-20.0%	-1
Protective Orders	3	A	+200.0%	+2
GRAND TOTAL	186	▼	-14.7%	-32

^{*} Compared to same time period as previous year

^{**} Case Type Categories are defined in the 2017 Virginia Judicial Workload Assessment

RockbridgeDistrict: 25 FIPS: 163

January 2025 thru March 2025 Filings (Compared to January 2024 thru March 2024)



Filings by Division & Code

Division	Case Type Description	Code	Summary	Change	% Change	Absolute Change
Criminal	Misdemeanor	M	182	\leftrightarrow		_
Criminai	Felony	F	58	▼	-37.0%	-34
	Capias	CA	43	A	+13.2%	+5
	Show Cause	SC	6	▼	-33.3%	-3
	Civil Violation	CV	5	▼	-16.7%	-1
	Total		294	▼	-10.1%	-33
Traffic	Infraction	I	1,076	▼	-15.9%	-203
Haine	Misdemeanor	M	320	▼	-22.7%	-94
	Capias	CA	8	▼	-20.0%	-2
	Felony	F	5	A	+150.0%	+3
	Show Cause	SC	1		_	+1
	Total		1,410	▼	-17.3%	-295
Civil	Warrant in Debt	WD	162	A	+36.1%	+43
CIVII	Garnishment	GA	80	A	+9.6%	+7
	Other	OT	33	▼	+50.0%	+11
	Preliminary Protective Order	PP	19	A	+171.4%	+12
	Detinue	DT	18	▼	-28.0%	-7
	Unlawful Detainer	UD	15	▼	-65.9%	-29
	Admin License	AL	11	A	+120.0%	+6
	Protective Order	PO	9	A	+80.0%	+4
	Overweight	OC	3	A	-	+3
	Zoning Violation	ZO	2	A	-	+2
	Bond Forfeiture	BF	1	\leftrightarrow		-
	Impoundment	IM	1	▼	-66.7%	-2
	Interrogatory	IN	1	▼	-50.0%	-1
	Tenants Assertion	TA	1	\leftrightarrow		-
	Abstract	AJ	0	▼	-100.0%	-1
	Counterclaim	CC	0	▼	-100.0%	-2
	Petition-Restore Arms	PR	0	▼	-100.0%	-2
	Show Cause	SC	0	▼	-100.0%	-1
	Total		356		13.7%	+43
Civil	Temporary Detention Order	TD	14	▼	-33.3%	-7
Commitments	Emergency Custody Order	EC	8		-27.3%	-3
	Total		22	▼	-31.3%	-10
	GRAND TOTAL		2,082	▼	-12.4%	-295

Category	Summary	Change	% Change	Absolute Change
Felony	63	A	-33.0%	-31
Garnishment	81	▼	+8.0%	+6
General Civil	180	▼	+22.4%	+33
Infraction/Civil Violation	1,084	A	-15.6%	-201
Landlord /Tenant	16	▼	-64.4%	-29
Misdemeanor	504	A	-15.4%	-92
Other	126	A	+2.4%	+3
Protective Orders	28	A	+133.3%	+16

^{*} Compared to same time period as previous year

^{**} Case Type Categories are defined in the 2017 Virginia Judicial Workload Assessment

January 2025 thru March 2025 Filings (Compared to January 2024 thru March 2024)

RockbridgeDistrict: 25 FIPS: 163


GRAND TOTAL 2,082 ▼ -12.4% -295

^{*} Compared to same time period as previous year

Staunton

January 2025 thru March 2025 Filings (Compared to January 2024 thru March 2024)

District: 25 FIPS: 790



Filings by Division & Code

Tilligs by Divisio	ni ce code					
Division	Case Type Description	Code	Summary	Change	% Change	Absolute Change
Criminal	Misdemeanor	M	185	▼	-0.5%	-1
Crimmar	Felony	F	87	▼	-34.1%	-45
	Capias	CA	27	▼	-46.0%	-23
	Show Cause	SC	24	▼	-4.0%	-1
	Civil Violation	CV	6	▼	-64.7%	-11
	Total		329	▼	-19.8%	-81
Traffic	Infraction	I	661	▼	-34.2%	-344
Trairie	Misdemeanor	M	117	▼	-25.0%	-39
	Capias	CA	28	▼	-6.7%	-2
	Other	0	15	A	+87.5%	+7
	Show Cause	SC	2	▼	-80.0%	-8
	Felony	F	0	▼	-100.0%	-1
	Motion	MO	0	▼	-100.0%	-1
	Restricted Operators License	RL	0	▼	-100.0%	-1
	Total		823	▼	-32.1%	-389
Civil	Warrant in Debt	WD	241	A	+44.3%	+74
CIVII	Garnishment	GA	138	A	+16.0%	+19
	Unlawful Detainer	UD	57	▼	-23.0%	-17
	Other	ОТ	13	▼	-7.1%	-1
	Show Cause	SC	11	A	+266.7%	+8
	Preliminary Protective Order	PP	10	▼	-33.3%	-5
	Admin License	AL	7	A	+40.0%	+2
	Detinue	DT	6	▼	-64.7%	-11
	Protective Order	PO	5	▼	-66.7%	-10
	Interrogatory	IN	4	A	+100.0%	+2
	Abstract	AJ	2	▼	-66.7%	-4
	Impoundment	IM	2	▼	-50.0%	-2
	Motion for Judgment	MJ	1	▼	-66.7%	-2
	Tenants Assertion	TA	1	A	-	+1
	Capias	CA	0	▼	-100.0%	-1
	Counterclaim	СС	0	▼	-100.0%	-1
	Total		498	A	11.7%	+52
Civil	Mental Commitment	MC	347	A	+44.6%	+107
Commitments	Other	ОТ	92	A	+8.2%	+7
Commitments	Temporary Detention Order	TD	34	▼	-12.8%	-5
	Emergency Custody Order	EC	19	\leftrightarrow		-
	Petition	PT	4	▼	-71.4%	-10
	Total		496	A	24.9%	+99
	GRAND TOTAL		2,146	▼	-12.9%	-319
			•			

Category	Summary	Change	% Change	Absolute Change
Felony	87	▼	-34.6%	-46
Garnishment	142	A	+17.4%	+21
General Civil	248	▼	+32.6%	+61
Infraction/Civil Violation	682	▼	-33.8%	-348

^{*} Compared to same time period as previous year

^{**} Case Type Categories are defined in the 2017 Virginia Judicial Workload Assessment

January 2025 thru March 2025 Filings (Compared to January 2024 thru March 2024)

StauntonDistrict: 25 FIPS: 790

GRAND TOTAL	2,146	_	-12.9%	-319
Protective Orders	15	▼	-50.0%	-15
Other	516	▼	+15.2%	+68
Misdemeanor	302	▼	-12.0%	-41
Landlord /Tenant	58	A	-21.6%	-16
Involuntary Civil Commitments	96	•	-3.0%	-3

^{*} Compared to same time period as previous year

^{**} Case Type Categories are defined in the 2017 Virginia Judicial Workload Assessment

WaynesboroDistrict: 25 FIPS: 820

January 2025 thru March 2025 Filings (Compared to January 2024 thru March 2024)

2025 Overall GRAND TOTAL	25 Overall GRAND TOTAL Distribution of Caseload		Change*		Percentage (%) of Caselo	Percentage (%) of Caseload		
1,725 +149	Criminal	322	19%	36.4% ▲	+86	Criminal	2024 15.0%	2025 18.7%
2025	Traffic Civil	351 1,020	20% 59%	-30.6% ▼ 28.5% ▲	-155 +226	Traffic Civil	32.1% 50.4%	20.3% 59.1%
2024	Civil Commitments	32	2%	-20.0% T	-8	Civil Commitments	2.5%	1.9%
	GRAND TOTAL	1,725	100%	9.5% ▲	+149	GRAND TOTAL	100%	100%

Filings by Division & Code

Division	Case Type Description	Code	Summary	Change	% Change	Absolute Change
Criminal	Misdemeanor	M	142	A	+14.5%	+18
Criminai	Felony	F	106	A	+53.6%	+3
	Capias	CA	63	A	+96.9%	+3
	Show Cause	SC	11	\leftrightarrow		
	Total		322	A	36.4%	+80
Traffic	Infraction	I	215	▼	-35.6%	-119
Trairie	Misdemeanor	M	108	▼	-7.7%	-!
	Capias	CA	15	▼	-63.4%	-2
	Felony	F	7	A	+133.3%	+4
	Show Cause	SC	4	▼	-33.3%	-2
	Civil Violation	CV	2	▼	-50.0%	-2
	Restricted Operators License	RL	0		-100.0%	
	Total		351		-30.6%	-15
Civil	Warrant in Debt	WD	616	A	+35.1%	+16
	Garnishment	GA	236	A	+101.7%	+119
	Unlawful Detainer	UD	64	▼	-45.8%	-54
	Detinue	DT	42	A	+10.5%	+-
	Other	ОТ	18	A	+20.0%	+3
	Abstract	AJ	13	A	+116.7%	+
	Admin License	AL	8	▼	-20.0%	-
	Interrogatory	IN	5	▼	-16.7%	='
	Impoundment	IM	4	A	-	+-
	Protective Order	PO	4	A	+33.3%	+
	Preliminary Protective Order	PP	3	▼	-72.7%	-8
	Show Cause	SC	2	▼	-60.0%	-3
	Third Party Claim	TH	2	A	-	+
	Bond Forfeiture	BF	1	A	-	+
	Counterclaim	CC	1	A	-	+
	Motion for Judgment	MJ	1	▼	-75.0%	-
	Capias	CA	0	▼	-100.0%	_*
	Detinue Seizure	DZ	0		-100.0%	-4
	Total		1,020	A	28.5%	+220
Civil	Temporary Detention Order	TD	21	▼	-27.6%	-{
	Emergency Custody Order	EC	11	\leftrightarrow		
Commitments	Total		32	▼	-20.0%	-8

Category	Summary	Change	% Change	Absolute Change
Felony	113	A	+56.9%	+41
Garnishment	241	A	+95.9%	+118
General Civil	664	A	+32.3%	+162
Infraction/Civil Violation	217	▼	-35.8%	-121
Landlord /Tenant	64	▼	-45.8%	-54
Misdemeanor	250	▼	+3.3%	+8
Other	169	A	+12%	+2

^{*} Compared to same time period as previous year

^{**} Case Type Categories are defined in the 2017 Virginia Judicial Workload Assessment

January 2025 thru March 2025 Filings (Compared to January 2024 thru March 2024)

WaynesboroDistrict: 25 FIPS: 820

^{*} Compared to same time period as previous year

January 2025 thru March 2025 Filings (Compared to January 2024 thru March 2024)

Clarke

District: 26 FIPS: 043

2025 Overall GRAND TOTAL	Distribution of Caseload	d Change* Percentage (%) of Caseload						
1,192 +280	Criminal Traffic	93 965	8% 81%	2.2% ▲ 32.4% ▲	+2 +236	Criminal 2024 10.0% Traffic 79.9%		2025 7.8% 81.0%
2025	Civil	131	11%	50.6% ▲	+44	Civil	9.5%	11.0%
2024	Civil Commitments	3	0%	-40.0% ▼	-2	Civil Commitments	0.5%	0.3%
	GRAND TOTAL	1,192	100%	30.7% ▲	+280	GRAND TOTAL	100%	100%

Filings by Division & Code

Division	Case Type Description	Code	Summary	Change	% Change	Absolute Change
Criminal	Misdemeanor	M	57	A	+14.0%	+7
Criminal	Felony	F	17	A	+21.4%	+3
	Capias	CA	7	A	+16.7%	+1
	Civil Violation	CV	7	A	+40.0%	+2
	Show Cause	SC	3	▼	-75.0%	-9
	Motion	MO	1	▼	-75.0%	-3
	Restricted Operators License	RL	1		_	+1
	Total		93	A	2.2%	+2
Traffic	Infraction	I	812	A	+30.3%	+189
Hailic	Misdemeanor	M	147	A	+47.0%	+47
	Capias	CA	3	A	+50.0%	+1
	Show Cause	SC	2	A	+100.0%	+1
	Felony	F	1	▼	-66.7%	-2
	Total		965	A	32.4%	+236
Civil	Warrant in Debt	WD	74	A	+94.7%	+36
CIVII	Garnishment	GA	26	A	+44.4%	+8
	Admin License	AL	18	A	+28.6%	+4
	Other	OT	7	A	+75.0%	+3
	Unlawful Detainer	UD	4	▼	-33.3%	-2
	Impoundment	IM	1	\Leftrightarrow		-
	Preliminary Protective Order	PP	1	▼	-75.0%	-3
	Abstract	AJ	0	▼	-100.0%	-1
	Motion for Judgment	MJ	0	▼	-100.0%	-1
	Total		131	A	50.6%	+44
Civil	Temporary Detention Order	TD	2	▼	-50.0%	-2
ommitments	Emergency Custody Order	EC	1	\leftrightarrow		-
ominitinents	Total		3	▼	-40.0%	-2
	GRAND TOTAL		1,192	A	30.7%	+280

Category	Summary	Change	% Change	Absolute Change
Felony	18	▼	+5.9%	+1
Garnishment	26	A	+44.4%	+8
General Civil	78	A	+95.0%	+38
Infraction/Civil Violation	819	A	+30.4%	+191
Landlord /Tenant	4	▼	-33.3%	-2
Misdemeanor	205	A	+36.7%	+55
Other	41	▼	-16.3%	-8
Protective Orders	1	▼	-75.0%	-3
GRAND TOTAL	1,192	A	30.7%	+280


^{*} Compared to same time period as previous year

^{**} Case Type Categories are defined in the 2017 Virginia Judicial Workload Assessment

Frederick

January 2025 thru March 2025 Filings (Compared to January 2024 thru March 2024)

District: 26 FIPS: 069



Filings by Division & Code

Division	Case Type Description	Code	Summary	Change	% Change	Absolute Change
Criminal	Misdemeanor	M	270	▼	-33.8%	-138
Criminal	Felony	F	136		+11.5%	+14
	Show Cause	SC	66	▼	-25.0%	-22
	Capias	CA	57	▼	-16.2%	-11
	Civil Violation	CV	7	▼	-68.2%	-15
	Total		536	▼	-24.3%	-172
Traffic	Infraction	I	2,696		+34.2%	+687
Traine	Misdemeanor	M	678		+23.3%	+128
	Capias	CA	20		-33.3%	-10
	Show Cause	SC	17			-
	Felony	F	13			-
	Civil Violation	CV	3		+50.0%	+1
	Other	0	0	▼	-100.0%	-1
	Total		3,427		30.7%	+805
Civil	Warrant in Debt	WD	620		+50.9%	+209
	Garnishment	GA	313	A	+18.1%	+48
	Unlawful Detainer	UD	71	A	+16.4%	+10
	Admin License	AL	46		+53.3%	+16
	Overweight	OC	26		+52.9%	+9
	Other	ОТ	25		+19.0%	+4
	Show Cause	SC	24		+140.0%	+14
	Preliminary Protective Order	PP	18		+125.0%	+10
	Impoundment	IM	16		+166.7%	+10
	Motor Carrier	MC	15		-6.3%	-1
	Protective Order	PO	13			-
	Abstract	AJ	8		+14.3%	+1
	Bond Forfeiture	BF	7		-30.0%	-3
	Interrogatory	IN	3	▼	-40.0%	-2
	Detinue	DT	2		+100.0%	+1
	Tenants Assertion	TA	1	A	-	+1
	Petition-Restore Arms	PR	0	-	-100.0%	-2
	Total		1,208	A	36.8%	+325
Civil	Temporary Detention Order	TD	19		+26.7%	+4
Commitment	Emergency Custody Order	EC	10		+150.0%	+6
Committee	Total		29	A	52.6%	+10
	GRAND TOTAL		5,200	A	22.9%	+968

Category	Summary	Change	% Change	Absolute Change
Felony	149	A	+10.4%	+14
Garnishment	316	▼	+17.0%	+46
General Civil	626	A	+50.1%	+209
Infraction/Civil Violation	2,747	▼	+32.9%	+680
Landlord /Tenant	72	A	+18.0%	+11
Misdemeanor	948	▼	-1.0%	-10
Other	311	A	+2.6%	+8

^{*} Compared to same time period as previous year

^{**} Case Type Categories are defined in the 2017 Virginia Judicial Workload Assessment

January 2025 thru March 2025 Filings (Compared to January 2024 thru March 2024)

FrederickDistrict: 26 FIPS: 069

 Protective Orders
 31
 ▲
 +47.6%
 +10

 GRAND TOTAL
 5,200
 ▲
 22.9%
 +968

^{*} Compared to same time period as previous year

^{**} Case Type Categories are defined in the 2017 Virginia Judicial Workload Assessment

January 2025 thru March 2025 Filings (Compared to January 2024 thru March 2024)

Page District: 26 FIPS: 139

2025 Overall GRAND TOTAL Distribution of Caseload Percentage (%) of Caseload Change* 2024 12.2% 2025 -512 15% 15.1% Criminal Criminal 180 -13.5% **▼** -28 1,194 56.3% 56% -47.0% **▼** -595 672 74.3% Civil Civil 325 27% 53.3% ▲ +113 12.4% 27.2% 2025 **Civil Commitments** 1% -10.5% **▼** 2024 **Civil Commitments** 1.1% 1.4% 17 **GRAND TOTAL** 1,194 100% -30.0% **T** -512 **GRAND TOTAL** 100% 100%

Filings by Division & Code

Division	Case Type Description	Code	Summary	Change	% Change	Absolute Change
Criminal	Misdemeanor	M	95	▼	-4.0%	-4
Criminai	Felony	F	49	▼	-40.2%	-33
	Capias	CA	16	A	+128.6%	+9
	Show Cause	SC	12	▼	-14.3%	-2
	Civil Violation	CV	8	A	+33.3%	+2
	Total		180	▼	-13.5%	-28
Traffic	Infraction	I	561	▼	-47.0%	-497
Hairic	Misdemeanor	M	103	▼	-49.0%	-99
	Show Cause	SC	7	A	+75.0%	+3
	Capias	CA	1	▼	-66.7%	-2
	Total		672	▼	-47.0%	-595
Civil	Warrant in Debt	WD	157	A	+196.2%	+104
CIVII	Garnishment	GA	106	A	+10.4%	+10
	Other	OT	18	A	+63.6%	+7
	Unlawful Detainer	UD	17	▼	-15.0%	-3
	Protective Order	PO	8	A	+300.0%	+6
	Preliminary Protective Order	PP	6	▼	-25.0%	-2
	Admin License	AL	4	\leftrightarrow		-
	Impoundment	IM	3	A	+50.0%	+1
	Interrogatory	IN	3	A	-	+3
	Detinue	DT	1	▼	-80.0%	-4
	Motion for Judgment	MJ	1	A	_	+1
	Show Cause	SC	1	▼	-66.7%	-2
	Abstract	AJ	0	▼	-100.0%	-6
	Counterclaim	СС	0		-100.0%	-2
	Total		325	<u> </u>	53.3%	+113
Civil	Temporary Detention Order	TD	10	▼	-23.1%	-3
Commitments	Emergency Custody Order	EC			+16.7%	+1
	Total		17	▼	-10.5%	-2
	GRAND TOTAL		1,194	▼	-30.0%	-512

Category	Summary	Change	% Change	Absolute Change
Felony	49	▼	-40.2%	-33
Garnishment	109	A	+13.5%	+13
General Civil	159	A	+174.1%	+101
Infraction/Civil Violation	569	▼	-46.5%	-495
Landlord /Tenant	17	▼	-15.0%	-3
Misdemeanor	198	▼	-34.2%	-103
Other	79	▼	+5.3%	+4
Protective Orders	14	A	+40.0%	+4
GRAND TOTAL	1,194	▼	-30.0%	-512

^{*} Compared to same time period as previous year

^{**} Case Type Categories are defined in the 2017 Virginia Judicial Workload Assessment

January 2025 thru March 2025 Filings (Compared to January 2024 thru March 2024)

RockinghamDistrict: 26 FIPS: 165

2025 Overall GRAND TOTAL	Distribution of Caseload	ribution of Caseload Change* Percentage (%) of Case		oad				
8,974 +721	Criminal Traffic Civil	1,303 5,353	15% 60% 24%	-9.8% ▼ 12.5% ▲ 17.9% ▲	-141 +596 +333	Criminal Traffic Civil	2024 17.5% 57.6%	2025 14.5% 59.7%
2025	Civil Commitments GRAND TOTAL	2,193 125 8,974	1% 100%	-34.9% ▼ 8.7% ▲	+555 -67 +721	Civil Commitments GRAND TOTAL	22.5% 2.3% 100%	24.4% 1.4% 100%

Filings by Division & Code

Division	Case Type Description	Code	Summary	Change	% Change	Absolute Change
Criminal	Misdemeanor	M	725	▼	-7.8%	-61
Criminal	Felony	F	376	▼	-6.7%	-27
	Capias	CA	92	▼	-22.0%	-26
	Show Cause	SC	78	▼	-17.0%	-16
	Civil Violation	CV	32	▼	-25.6%	-11
	Total		1,303	▼	-9.8%	-141
Traffic	Infraction	I	4,036	A	+18.6%	+634
Hairic	Misdemeanor	M	1,214	A	+1.6%	+19
	Civil Violation	CV	35	▼	-68.8%	-77
	Felony	F	22	A	+69.2%	+9
	Show Cause	SC	21	A	+90.9%	+10
	Capias	CA	14	▼	-33.3%	-7
	Other	0	11	A	-	+11
	Restricted Operators License	RL	0	▼	-100.0%	-3
	Total		5,353	A	12.5%	+596
Civil	Warrant in Debt	WD	1,168	A	+54.1%	+410
CIVII	Garnishment	GA	420	A	+20.3%	+71
	Unlawful Detainer	UD	183	▼	-41.9%	-132
	Admin License	AL	74	▼	-2.6%	-2
	Detinue	DT	63	A	+43.2%	+19
	Impoundment	IM	51	▼	-23.9%	-16
	Preliminary Protective Order	PP	50	A	+47.1%	+16
	Other	OT	46	▼	-17.9%	-10
	Show Cause	SC	44	A	+76.0%	+19
	Protective Order	PO	29	\Leftrightarrow		-
	Bond Forfeiture	BF	28	▼	-12.5%	-4
	Interrogatory	IN	26	▼	-31.6%	-12
	Motion for Judgment	MJ	4	▼	-55.6%	-5
	Abstract	AJ	3	▼	-86.4%	-19
	Counterclaim	CC	3	A	+200.0%	+2
	Tenants Assertion	TA	1	\leftrightarrow		-
	Capias	CA	0	▼	-100.0%	-2
	Overweight	OC	0	▼	-100.0%	-1
	Petition-Restore Arms	PR	0	▼	-100.0%	-1
	Total		2,193	A	17.9%	+333
Civil	Temporary Detention Order	TD	54	▼	-36.5%	-31
Commitments	Mental Commitment	MC	29	▼	-37.0%	-17
	Emergency Custody Order	EC	25	▼	-37.5%	-15
	Petition	PT	16	A	+77.8%	+7
	Other	ОТ	1	▼	-90.0%	-9
	Medical Emergency Temporary Detention Order	MT	0	▼	-100.0%	-2
	Total		125	▼	-34.9%	-67
	GRAND TOTAL		8,974	A	8.7%	+721

^{*} Compared to same time period as previous year

^{**} Case Type Categories are defined in the 2017 Virginia Judicial Workload Assessment

January 2025 thru March 2025 Filings (Compared to January 2024 thru March 2024)

RockinghamDistrict: 26 FIPS: 165

Filings by Major Case Category**				
Category	Summary	Change	% Change	Absolute Change
Felony	398	A	-4.3%	-18
Garnishment	446	▼	+15.2%	+59
General Civil	1,241	▼	+49.7%	+412
Infraction/Civil Violation	4,114	A	+15.6%	+556
Involuntary Civil Commitments	17	▼	-10.5%	-2
Landlord /Tenant	184	▼	-41.8%	-132
Misdemeanor	1,939	▼	-2.3%	-45
Other	556	▼	-18.4%	-125
Protective Orders	79	A	+25.4%	+16
GRAND TOTAL	8,974	A	8.7%	+721

^{*} Compared to same time period as previous year

^{**} Case Type Categories are defined in the 2017 Virginia Judicial Workload Assessment

Shenandoah

FIPS: 171

District: 26

January 2025 thru March 2025 Filings (Compared to January 2024 thru March 2024)

2025 Overall GRAND TOTAL Distribution of Caseload Change* Percentage (%) of Caseload 2025 <u>2024</u> +919 8% 8.2% 0 Criminal 4,377 Criminal 358 0.0% 10.4% 77% 77.4% 3,386 27.7% ▲ +734 76.7% Civil Civil 619 14% 43.0% ▲ +186 12.5% 14.1% 2025 ■ **Civil Commitments** 0% -6.7% **T Civil Commitments** 0.4% 0.3% 2024 14 -1 **GRAND TOTAL** 4,377 100% 26.6% ▲ +919 **GRAND TOTAL** 100% 100%

Filings by Division & Code

Division	Case Type Description	Code	Summary	Change	% Change	Absolute Change
Criminal	Misdemeanor	M	164	▼	-12.8%	-24
Criminal	Felony	F	137	A	+50.5%	+46
	Show Cause	SC	32	A	+14.3%	+4
	Capias	CA	14	▼	-46.2%	-12
	Civil Violation	CV	11	▼	-45.0%	-9
	Motion	MO	0	▼	-100.0%	-5
	Total		358		0.0%	0
Traffic	Infraction	I	2,781	A	+34.4%	+712
Hallic	Misdemeanor	M	582	A	+6.6%	+36
	Capias	CA	9	▼	-30.8%	-2
	Felony	F	6	▼	-40.0%	-4
	Show Cause	SC	5	▼	-58.3%	-7
	Civil Violation	CV	2	A	+100.0%	+1
	Motion	MO	1	\leftrightarrow		-
	Total		3,386	A	27.7%	+734
Civil	Warrant in Debt	WD	352	A	+116.0%	+189
CIVII	Garnishment	GA	173	A	+8.8%	+14
	Unlawful Detainer	UD	31	▼	-39.2%	-20
	Other	OT	18	A	+100.0%	+9
	Admin License	AL	11	▼	-8.3%	-1
	Abstract	AJ	9	A	+125.0%	+5
	Interrogatory	IN	6	A	+500.0%	+5
	Preliminary Protective Order	PP	6	A	+20.0%	+1
	Bond Forfeiture	BF	4	▼	-55.6%	-5
	Protective Order	PO	3	▼	-25.0%	-1
	Detinue	DT	2	A	+100.0%	+1
	Show Cause	SC	2	▼	-80.0%	3-
	Overweight	OC	1	A	-	+1
	Tenants Assertion	TA	1	\Leftrightarrow		-
	Capias	CA	0	▼	-100.0%	-1
	Impoundment	IM	0	▼	-100.0%	-3
	Total	-	619	A	43.0%	+186
Civil	Emergency Custody Order	EC	7	A	+40.0%	+2
Commitments	Temporary Detention Order	TD	7	▼	-30.0%	-3
com municine	Total		14	▼	-6.7%	-1

Category	Summary	Change	% Change	Absolute Change
Felony	143	A	+41.6%	+42
Garnishment	179	A	+11.9%	+19
General Civil	355	A	+113.9%	+189
Infraction/Civil Violation	2,795	A	+33.7%	+705
Landlord /Tenant	32	▼	-38.5%	-20
Misdemeanor	746	▼	+1.6%	+12
Other	118	V	-19.2%	-28

^{*} Compared to same time period as previous year

^{**} Case Type Categories are defined in the 2017 Virginia Judicial Workload Assessment

January 2025 thru March 2025 Filings (Compared to January 2024 thru March 2024)

Shenandoah

District: 26 FIPS: 171

 Protective Orders
 9
 ▼
 0

 GRAND TOTAL
 4,377
 ▲
 26.6%
 +919


^{*} Compared to same time period as previous year

^{**} Case Type Categories are defined in the 2017 Virginia Judicial Workload Assessment

Warren

January 2025 thru March 2025 Filings (Compared to January 2024 thru March 2024)

District: 26 FIPS: 187



Filings by Division & Code

Division	Case Type Description	Code	Summary	Change	% Change	Absolute Change
Criminal	Misdemeanor	M	262	▼	-25.8%	-91
Criminai	Felony	F	142	▼	-10.7%	-17
	Capias	CA	30	▼	-14.3%	-5
	Show Cause	SC	30	▼	-23.1%	-9
	Civil Violation	CV	13	▼	-56.7%	-17
	Total		477	▼	-22.6%	-139
Traffic	Infraction	I	1,166	A	+12.3%	+128
Hailic	Misdemeanor	M	395	A	+27.4%	+85
	Civil Violation	CV	20	A	-	+20
	Felony	F	7	A	+75.0%	+3
	Show Cause	SC	7	\Leftrightarrow		-
	Capias	CA	6	▼	-14.3%	-1
	Total		1,601	A	17.2%	+235
Civil	Warrant in Debt	WD	343	A	+32.4%	+84
CIVII	Garnishment	GA	175	▼	-7.4%	-14
	Impoundment	IM	44	▼	-2.2%	-1
	Unlawful Detainer	UD	36	▼	-39.0%	-23
	Admin License	AL	20	▼	-39.4%	-13
	Abstract	AJ	19	A	+171.4%	+12
	Other	OT	12	\blacksquare		-
	Detinue	DT	6	▼	-57.1%	-8
	Protective Order	PO	5	\leftrightarrow		-
	Show Cause	SC	3	▼	-76.9%	-10
	Interrogatory	IN	2	▼	-88.2%	-15
	Preliminary Protective Order	PP	2	▼	-75.0%	-6
	Tenants Assertion	TA	2	A	+100.0%	+1
	Bond Forfeiture	BF	0	▼	-100.0%	-2
	Overweight	OC	0	▼	-100.0%	-2
	Total		669	A	0.5%	+3
Civil	Temporary Detention Order	TD	26	A	+52.9%	+9
Commitments	Emergency Custody Order	EC	13		-23.5%	-4
	Total		39	A	14.7%	+5
	GRAND TOTAL		2,786	A	3.9%	+104

Category	Summary	Change	% Change	Absolute Change
Felony	149	A	-8.6%	-14
Garnishment	177	▼	-14.1%	-29
General Civil	351	▼	+27.2%	+75
Infraction/Civil Violation	1,199	A	+12.1%	+129
Landlord /Tenant	38	A	-36.7%	-22
Misdemeanor	657	A	-0.9%	-6
Other	208	▼	-10.0%	-23
Protective Orders	7	▼	-46.2%	-6
GRAND TOTAL	2,786	A	3.9%	+104

^{*} Compared to same time period as previous year

^{**} Case Type Categories are defined in the 2017 Virginia Judicial Workload Assessment

Warren
District: 26 FIPS: 187

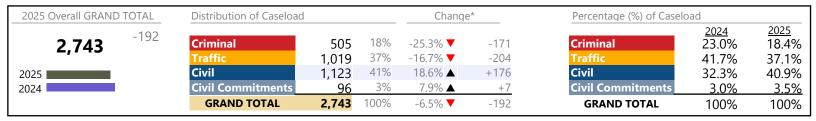
January 2025 thru March 2025 Filings (Compared to January 2024 thru March 2024)

^{*} Compared to same time period as previous year

Winchester

January 2025 thru March 2025 Filings (Compared to January 2024 thru March 2024)

District: 26 FIPS: 840



Filings by Division & Code

Division	Case Type Description	Code	Summary	Change	% Change	Absolute Change
Cuincinal	Misdemeanor	M	279	▼	-28.3%	-110
Criminal	Felony	F	97	▼	-43.6%	-75
	Capias	CA	69	A	+19.0%	+11
	Show Cause	SC	51	A	+2.0%	+1
	Civil Violation	CV	9	A	+28.6%	+2
	Total		505	▼	-25.3%	-171
Traffic	Infraction	I	779	▼	-9.3%	-80
Haine	Misdemeanor	M	187	▼	-31.3%	-85
	Other	0	43	▼	-39.4%	-28
	Show Cause	SC	4	▼	-50.0%	-4
	Capias	CA	3	▼	-70.0%	-7
	Felony	F	3	\leftrightarrow		
	Total		1,019	▼	-16.7%	-204
Civil	Garnishment	GA	506	A	+44.2%	+155
CIVII	Warrant in Debt	WD	413	A	+21.1%	+72
	Unlawful Detainer	UD	69	▼	-27.4%	-26
	Abstract	AJ	33	A	+83.3%	+15
	Detinue	DT	28	▼	-20.0%	-7
	Admin License	AL	19	▼	-59.6%	-28
	Show Cause	SC	16	A	+220.0%	+11
	Other	OT	10	▼	-33.3%	-5
	Interrogatory	IN	7	A	+133.3%	+4
	Bond Forfeiture	BF	6	▼	-14.3%	-1
	Protective Order	PO	6	▼	-40.0%	-4
	Impoundment	IM	4	▼	-42.9%	-3
	Preliminary Protective Order	PP	4	▼	-55.6%	-5
	Motion for Judgment	MJ	2	\leftrightarrow		-
	Zoning Violation	ZO	0		-100.0%	-2
	Total		1,123	A	18.6%	+176
Civil	Mental Commitment	MC	53	▼	-1.9%	-1
Commitments	Emergency Custody Order	EC	19	A	+90.0%	+9
	Temporary Detention Order	TD	14	▼	-33.3%	-7
	Other	OT	7	A	+133.3%	+4
	Medical Emergency Temporary Detention Order	MT	3		+200.0%	+2
	Total		96	A	7.9%	+7
	GRAND TOTAL		2,743	▼	-6.5%	-192

Category	Summary	Change	% Change	Absolute Change
Felony	100	▼	-42.9%	-75
Garnishment	513	A	+44.9%	+159
General Civil	444	A	+17.2%	+65
Infraction/Civil Violation	831	▼	-11.3%	-106
Involuntary Civil Commitments	7	A	+133.3%	+4
Landlord /Tenant	69	▼	-27.4%	-26
Misdemeanor	466	▼	-29.7%	-197

^{*} Compared to same time period as previous year

^{**} Case Type Categories are defined in the 2017 Virginia Judicial Workload Assessment

January 2025 thru March 2025 Filings (Compared to	o January 2024 thru March 2024)		District: 26	FIPS: 840
Other	303	•	-2 3%	7
Other	303	_	-2.5 %	- /
Protective Orders	10	V	-47 4%	_9

2,743

CPSS - GCMS CASELOAD STATISTICS OF THE GENERAL DISTRICT COURTS

GRAND TOTAL

Compared	†O	same	time	neriod	25	nrevious :	Vear
Comparca	LO	Juille	UIIIIC	period	us	picvious	y Cui

Winchester

^{**} Case Type Categories are defined in the 2017 Virginia Judicial Workload Assessment

January 2025 thru March 2025 Filings (Compared to January 2024 thru March 2024)

District: 27 FIPS: 021

Bland

2025 Overall GRAND TOTAL	Distribution of Caseload			Change	*	Percentage (%) of Caselo	oad	
864 -750	Criminal Traffic	71 691	8% 80%	-22.8% ▼ -51.7% ▼	-21 -740	Criminal Traffic	<u>2024</u> 5.7% 88.7%	2025 8.2% 80.0%
2025	Civil Commitments	96	11% 1%	10.3% ▲ 50.0% ▲	+9 +2	Civil Civil Commitments	5.4% 0.2%	11.1% 0.7%
	GRAND TOTAL	864	100%	-46.5% ▼	-750	GRAND TOTAL	100%	100%

Filings by Division & Code

Division	Case Type Description	Code	Summary	Change	% Change	Absolute Change
Criminal	Misdemeanor	M	38	▼	-15.6%	-7
Criminal	Felony	F	23	▼	-17.9%	-5
	Show Cause	SC	4	▼	-69.2%	-9
	Capias	CA	3	▼	-40.0%	-2
	Civil Violation	CV	3	A	+200.0%	+2
	Total		71	▼	-22.8%	-21
Traffic	Infraction	I	522	▼	-56.2%	-670
Hairic	Misdemeanor	M	156	▼	-34.5%	-82
	Civil Violation	CV	10	A	+900.0%	+9
	Felony	F	2	A	-	+2
	Show Cause	SC	1		_	+1
	Total		691	▼	-51.7%	-740
Civil	Warrant in Debt	WD	61	A	+32.6%	+15
CIVII	Garnishment	GA	12	▼	-7.7%	-1
	Overweight	OC	8	A	+300.0%	+6
	Admin License	AL	5	A	+25.0%	+1
	Unlawful Detainer	UD	3	▼	-50.0%	-3
	Motor Carrier	MC	2	▼	-50.0%	-2
	Detinue	DT	1	\leftrightarrow		-
	Impoundment	IM	1	A	-	+1
	Other	OT	1	▼	-75.0%	-3
	Preliminary Protective Order	PP	1	▼	-50.0%	-1
	Protective Order	PO	11	\leftrightarrow		-
	Bond Forfeiture	BF	0	▼	-100.0%	-4
	Total		96	<u> </u>	10.3%	+9
Civil	Temporary Detention Order	TD	4	A	+33.3%	+1
	Emergency Custody Order	EC	2	A	-	+2
	Petition	PT	0	▼	-100.0%	-1
	Total		6	A	50.0%	+2
	GRAND TOTAL		864	▼	-46.5%	-750

Category	Summary	Change	% Change	Absolute Change
Felony	25	A	-10.7%	-3
Garnishment	12	▼	-7.7%	-1
General Civil	62	A	+31.9%	+15
Infraction/Civil Violation	545	A	-54.6%	-655
Involuntary Civil Commitments	0	▼	-100.0%	-1
Landlord /Tenant	3	▼	-50.0%	-3
Misdemeanor	194	▼	-31.4%	-89
Other	21	A	-36.4%	-12
Protective Orders	2	▼	-33.3%	-1
GRAND TOTAL	864	▼	-46.5%	-750

^{*} Compared to same time period as previous year

^{**} Case Type Categories are defined in the 2017 Virginia Judicial Workload Assessment

January 2025 thru March 2025 Filings (Compared to January 2024 thru March 2024)

Carroll
District: 27 FIPS: 035

2025 Overall GRAND TOTAL Distribution of Caseload Change* Percentage (%) of Caseload 2025 2024 4.5% -567 5% Criminal -9.3% **▼** Criminal 175 -18 4.6% 3,765 85% 85.4% 3,217 -16.5% **T** -638 89.0% Civil Civil 345 9% 29.7% ▲ +79 6.1% 9.2% 2025 **Civil Commitments** 1% 55.6% ▲ 2024 +10**Civil Commitments** 0.4% 0.7% 28 **GRAND TOTAL** 3,765 100% -13.1% **▼** -567 **GRAND TOTAL** 100% 100%

Filings by Division & Code

Division	Case Type Description	Code	Summary	Change	% Change	Absolute Change
Criminal	Misdemeanor	M	97	▼	-6.7%	-7
Criminal	Felony	F	58	▼	-9.4%	-6
	Capias	CA	10	▼	-33.3%	-5
	Civil Violation	CV	6	A	+100.0%	+3
	Show Cause	SC	4	▼	-42.9%	-3
	Total		175	▼	-9.3%	-18
Traffic	Infraction	I	2,753	▼	-18.1%	-610
Hailic	Misdemeanor	M	455	▼	-6.0%	-29
	Felony	F	4	A	+33.3%	+1
	Show Cause	SC	3	A	+200.0%	+2
	Capias	CA	1	▼	-75.0%	-3
	Civil Violation	CV	1	A	-	+1
	Total		3,217	▼	-16.5%	-638
Civil	Warrant in Debt	WD	170	A	+58.9%	+63
CIVII	Garnishment	GA	86	A	+11.7%	+9
	Unlawful Detainer	UD	19	▼	-36.7%	-11
	Other	OT	16	A	+45.5%	+5
	Impoundment	IM	14	▼	-12.5%	-2
	Bond Forfeiture	BF	9	A	+80.0%	+4
	Admin License	AL	7	A	+16.7%	+1
	Detinue	DT	6	A	+100.0%	+3
	Preliminary Protective Order	PP	6	\Leftrightarrow		-
	Protective Order	PO	4	A	+100.0%	+2
	Abstract	AJ	3	A	+200.0%	+2
	Overweight	OC	3	A	-	+3
	Interrogatory	IN	1	A	-	+1
	Tenants Assertion	TA	1	A	-	+1
	Show Cause	SC	0	▼	-100.0%	-2
	Total		345	A	29.7%	+79
Civil	Temporary Detention Order	TD	16	A	+60.0%	+6
Commitments	Emergency Custody Order	EC	12		+50.0%	+4
Commitments	Total		28	A	55.6%	+10
	GRAND TOTAL		3,765	▼	-13.1%	-567

Category	Summary	Change	% Change	Absolute Change
Felony	62	A	-7.5%	-5
Garnishment	87	A	+13.0%	+10
General Civil	176	A	+60.0%	+66
Infraction/Civil Violation	2,763	A	-17.9%	-603
Landlord /Tenant	20	A	-33.3%	-10
Misdemeanor	552	▼	-6.1%	-36
Other	95	A	+10.5%	+9
Protective Orders	10	A	+25.0%	+2
GRAND TOTAL	3,765	▼	-13.1%	-567

^{*} Compared to same time period as previous year

^{**} Case Type Categories are defined in the 2017 Virginia Judicial Workload Assessment


January 2025 thru March 2025 Filings (Compared to January 2024 thru March 2024)

Carroll
District: 27 FIPS: 035

January 2025 thru March 2025 Filings (Compared to January 2024 thru March 2024)

Floyd
District: 27 FIPS: 063

District: 27 FIPS: 063



Filings by Division & Code

Division	Case Type Description	Code	Summary	Change	% Change	Absolute Change
Cuincinal	Misdemeanor	M	30	~	-53.8%	-35
Criminal	Felony	F	5	V	-68.8%	-11
	Show Cause	SC	5	A	+150.0%	+3
	Civil Violation	CV	1	▼	-75.0%	-3
	Capias	CA	0	▼	-100.0%	-6
	Total		41	▼	-55.9%	-52
Traffic	Infraction	I	359	A	+3.2%	+11
Haine	Misdemeanor	M	54	A	+22.7%	+10
	Felony	F	1	A	-	+1
	Show Cause	SC	1	A	-	+1
	Capias	CA	0	▼	-100.0%	-2
	Total		415	A	5.3%	+21
Civil	Warrant in Debt	WD	58	A	+31.8%	+14
CIVII	Garnishment	GA	29	A	+61.1%	+11
	Other	OT	8	A	+166.7%	+5
	Preliminary Protective Order	PP	7	A	+16.7%	+1
	Unlawful Detainer	UD	6	▼	-14.3%	-1
	Admin License	AL	5	▼	-37.5%	-3
	Protective Order	PO	5	A	+25.0%	+1
	Tenants Assertion	TA	5	A	-	+5
	Detinue	DT	3	\leftrightarrow		-
	Impoundment	IM	3	A	+50.0%	+1
	Interrogatory	IN	3	▼	-25.0%	-1
	Abstract	AJ	2	A	-	+2
	Petition-Restore Arms	PR	1	A	-	+1
	Show Cause	SC	11		-75.0%	-3
	Total		136	A	32.0%	+33
Civil	Temporary Detention Order	TD	6	A	+20.0%	+1
Commitment	Emergency Custody Order	EC	3	\leftrightarrow		-
Commitment	Total		9	A	12.5%	+1
	GRAND TOTAL		601	A	0.5%	+3

Category	Summary	Change	% Change	Absolute Change
Felony	6	A	-62.5%	-10
Garnishment	32	A	+45.5%	+10
General Civil	63	A	+34.0%	+16
Infraction/Civil Violation	360	▼	+2.3%	+8
Landlord /Tenant	11	A	+57.1%	+4
Misdemeanor	84	▼	-22.9%	-25
Other	33	A	-5.7%	-2
Protective Orders	12	A	+20.0%	+2
GRAND TOTAL	601	A	0.5%	+3

^{*} Compared to same time period as previous year

^{**} Case Type Categories are defined in the 2017 Virginia Judicial Workload Assessment

January 2025 thru March 2025 Filings (Compared to January 2024 thru March 2024)

District: 27 FIPS: 640

Galax

2025 Overall GRAND TO	TAL	Distribution of Caseload			Change*		Percentage (%) of Caseload		
1,224	368	Criminal	239	20%	-24.1% ▼	-76	Criminal	<u>2024</u> 36.8%	2025 19.5%
1,224		Traffic	665	54%	139.2% ▲	+387	Traffic	32.5%	54.3%
2025		Civil	255	21%	14.9% ▲	+33	Civil	25.9%	20.8%
2024		Civil Commitments	65	5%	58.5% ▲	+24	Civil Commitments	4.8%	5.3%
		GRAND TOTAL	1,224	100%	43.0% ▲	+368	GRAND TOTAL	100%	100%

Filings by Division & Code

Division	Case Type Description	Code	Summary	Change	% Change	Absolute Change
Criminal	Misdemeanor	M	160	▼	-14.9%	-28
Criminai	Felony	F	47	▼	-39.7%	-31
	Show Cause	SC	19	▼	-26.9%	-7
	Capias	CA	12	▼	-29.4%	-5
	Civil Violation	CV	1	▼	-83.3%	-5
	Total		239	▼	-24.1%	-76
Traffic	Infraction	I	546	A	+139.5%	+318
Hailic	Misdemeanor	M	116	A	+136.7%	+67
	Felony	F	2	A	-	+2
	Capias	CA	1	A	-	+1
	Show Cause	SC	0	▼	-100.0%	-1
	Total		665	A	139.2%	+387
Civil	Warrant in Debt	WD	111	A	+65.7%	+44
CIVII	Garnishment	GA	62	▼	-3.1%	-2
	Impoundment	IM	30	A	+15.4%	+4
	Unlawful Detainer	UD	16	A	+100.0%	+8
	Detinue	DT	14	▼	-39.1%	-9
	Other	OT	11	▼	-35.3%	-6
	Admin License	AL	5	▼	-28.6%	-2
	Preliminary Protective Order	PP	2	▼	-50.0%	-2
	Protective Order	PO	2	\leftrightarrow		-
	Interrogatory	IN	1	A	-	+1
	Show Cause	SC	1	\leftrightarrow		-
	Abstract	AJ	0	▼	-100.0%	-2
	Bond Forfeiture	BF	0		-100.0%	-1
	Total		255	<u> </u>	14.9%	+33
Civil	Mental Commitment	MC	37	A	+42.3%	+11
Commitments	Temporary Detention Order	TD	16	A	+300.0%	+12
commitments	Emergency Custody Order	EC	9	A	+28.6%	+2
	Other	OT	2	A	-	+2
	Medical Emergency Temporary Detention Order	MT	1		-75.0%	-3
	Total		65	A	58.5%	+24
	GRAND TOTAL		1,224	A	43.0%	+368

Category	Summary	Change	% Change	Absolute Change
Felony	49	A	-37.2%	-29
Garnishment	63	A	-1.6%	-1
General Civil	129	▼	+33.0%	+32
Infraction/Civil Violation	547	A	+133.8%	+313
Involuntary Civil Commitments	2	A	-	+2
Landlord /Tenant	16	A	+100.0%	+8
Misdemeanor	276	A	+16.5%	+39
Other	138	A	+4.5%	+6
Protective Orders	4	▼	-33.3%	-2

^{*} Compared to same time period as previous year

^{**} Case Type Categories are defined in the 2017 Virginia Judicial Workload Assessment

CPSS - GCMS CASELOAD STATISTICS OF THE GENERAL DISTRICT COURTS
January 2025 thru March 2025 Filings (Compared to January 2024 thru March 2024)

GalaxDistrict: 27 FIPS: 640

* Compared to same time period as previous year

** Case Type Categories are defined in the 2017 Virginia Judicial Workload Assessment

January 2025 thru March 2025 Filings (Compared to January 2024 thru March 2024)

Giles

District: 27 FIPS: 071

2025 Overall GRAND TOTAL Distribution of Caseload Change*		Percentage (%) of Caselo						
1,346 -187	Criminal Traffic	113 1.004	8% 75%	-31.1% ▼ -15.8% ▼	-51 -189	Criminal Traffic	<u>2024</u> 10.7% 77.8%	2025 8.4% 74.6%
2025	Civil	214	16%	30.5% ▲	+50	Civil	10.7%	15.9%
2024	Civil Commitments	15	1%	25.0% ▲	+3	Civil Commitments	0.8%	1.1%
	GRAND TOTAL	1,346	100%	-12.2% ▼	-187	GRAND TOTAL	100%	100%

Filings by Division & Code

Division	Case Type Description	Code	Summary	Change	% Change	Absolute Change
Criminal	Misdemeanor	M	71	▼	-26.8%	-26
Criminai	Felony	F	22	▼	-56.0%	-28
	Civil Violation	CV	8	A	+33.3%	+2
	Show Cause	SC	8	A	+14.3%	+1
	Capias	CA	4	\leftrightarrow		-
	Total		113	▼	-31.1%	-51
Traffic	Infraction	I	904	▼	-16.9%	-184
Hailic	Misdemeanor	M	98	▼	-3.0%	-3
	Felony	F	1	▼	-50.0%	-1
	Show Cause	SC	1	▼	-50.0%	-1
	Total		1,004	▼	-15.8%	-189
Civil	Warrant in Debt	WD	131	A	+191.1%	+86
CIVII	Garnishment	GA	48	▼	-11.1%	-6
	Unlawful Detainer	UD	17	▼	-55.3%	-21
	Admin License	AL	5	A	+66.7%	+2
	Preliminary Protective Order	PP	5	\leftrightarrow		-
	Bond Forfeiture	BF	2	▼	-33.3%	-1
	Other	OT	2	▼	-71.4%	-5
	Protective Order	PO	2	▼	-50.0%	-2
	Detinue	DT	1	\Leftrightarrow		-
	Petition-Restore Arms	PR	1	A	-	+1
	Abstract	AJ	0	▼	-100.0%	-3
	Impoundment	IM	0	▼	-100.0%	-1
	Total		214	A	30.5%	+50
Civil	Temporary Detention Order	TD	11	A	+22.2%	+2
Commitments	Emergency Custody Order	EC	4	A	+33.3%	+1
 	Total		15	A	25.0%	+3
	GRAND TOTAL		1,346	▼	-12.2%	-187

Category	Summary	Change	% Change	Absolute Change
Felony	23	▼	-55.8%	-29
Garnishment	48	▼	-11.1%	-6
General Civil	133	A	+183.0%	+86
Infraction/Civil Violation	912	_	-16.6%	-182
Landlord /Tenant	17	▼	-55.3%	-21
Misdemeanor	169	▼	-14.6%	-29
Other	37	▼	-9.8%	-4
Protective Orders	7	▼	-22.2%	-2
GRAND TOTAL	1,346	▼	-12.2%	-187

^{*} Compared to same time period as previous year

^{**} Case Type Categories are defined in the 2017 Virginia Judicial Workload Assessment

January 2025 thru March 2025 Filings (Compared to January 2024 thru March 2024)

GraysonDistrict: 27 FIPS: 077

2025 Overall GRAND TOTAL Distribution of Caseload Change* Percentage (%) of Caseload 2024 27.8% 2025 -51 33% 32.5% 2.6% Criminal Criminal 118 +3 363 25% 25.3% 92 -50.5% **T** -94 44.9% Civil Civil 140 39% 33.3% ▲ +35 25.4% 38.6% 2025 **Civil Commitments** 4% 62.5% ▲ 2024 +5 **Civil Commitments** 1.9% 3.6% 13 **GRAND TOTAL** 100% -51 363 -12.3% **▼ GRAND TOTAL** 100% 100%

Filings by Division & Code

% Change +23.4% -23.2% +50.0% +60.0% -100.0% 2.6% -51.6%	+11 -13 +3 +3 -1 +3 -13 -3
-23.2% +50.0% +60.0% -100.0% 2.6% -51.6% -52.5%	-13 +3 +3 -1 +3
+50.0% +60.0% -100.0% 2.6% -51.6% -52.5%	+3 +3 -1 +3 -64
+60.0% -100.0% 2.6% -51.6% -52.5%	+3 -1 +3 -64
-100.0% 2.6% -51.6% -52.5%	-1 +3 -64
2.6% -51.6% -52.5%	-64
-51.6% -52.5%	-64
-52.5% -	
-	-31
-	
CC 70/	+1
-66.7%	-2
-	+1
_	+1
-50.5%	-94
+57.7%	+30
+50.0%	+10
+75.0%	+3
	+2
-37.5%	-3
	-
	-
-71.4%	-5
	-
-66.7%	-2
33.3%	+35
+133.3%	+4
	+2
-100.0%	-1
62.5%	+5
-12.3%	-51
	+57.7% +50.0% +75.0% +40.0% -37.5% -71.4% -66.7% 33.3% +133.3% +50.0% -100.0% 62.5%


Summary	Change	% Change	Absolute Change
44	▼	-25.4%	-15
30	A	+50.0%	+10
85	A	+54.5%	+30
61	A	-51.2%	-64
5	▼	-37.5%	-3
86	▼	-18.9%	-20
43	A	+26.5%	+9
9	A .	+28.6%	+2
363	▼	-12.3%	-51
	44 30 85 61 5 86 43 9	44	44

^{*} Compared to same time period as previous year

^{**} Case Type Categories are defined in the 2017 Virginia Judicial Workload Assessment

MontgomeryDistrict: 27 FIPS: 121

January 2025 thru March 2025 Filings (Compared to January 2024 thru March 2024)



Filings by Division & Code

Division	Case Type Description	Code	Summary	Change	% Change	Absolute Change
Criminal	Misdemeanor	M	769	A	+19.0%	+123
Cililina	Felony	F	241	▼	-19.4%	-58
	Capias	CA	43	▼	-38.6%	-27
	Show Cause	SC	35	▼	-35.2%	-19
	Civil Violation	CV	33	A	+22.2%	+6
	Restricted Operators License	RL	1_		_	+1
	Total		1,122	A	2.4%	+26
Traffic	Infraction	I	2,212	▼	-25.5%	-756
Haine	Misdemeanor	M	348	▼	-35.0%	-187
	Capias	CA	8	A	+100.0%	+4
	Felony	F	8	▼	-20.0%	-2
	Show Cause	SC	7	A	+75.0%	+3
	Other	0	5	A	+400.0%	+4
	Restricted Operators License	RL	1	▼	-66.7%	-2
	Civil Violation	CV	0	▼	-100.0%	-3
	Total		2,589	▼	-26.6%	-939
Civil	Warrant in Debt	WD	643	A	+99.1%	+320
Civii	Garnishment	GA	335	▼	-4.6%	-16
	Unlawful Detainer	UD	169	▼	-32.1%	-80
	Admin License	AL	77	A	+1.3%	+1
	Other	OT	45	▼	+2.3%	+1
	Preliminary Protective Order	PP	33	A	+32.0%	+8
	Abstract	AJ	29	A	+107.1%	+15
	Protective Order	PO	25	A	+66.7%	+10
	Bond Forfeiture	BF	15	▼	-21.1%	-4
	Detinue	DT	14	A	+27.3%	+3
	Impoundment	IM	8	▼	-55.6%	-10
	Interrogatory	IN	5	▼	-37.5%	-3
	Show Cause	SC	4	\leftrightarrow		-
	Capias	CA	1	A	-	+1
	Counterclaim	CC	0	▼	-100.0%	-2
	Motion for Judgment	MJ	0	▼	-100.0%	-1
	Tenants Assertion	TA	0	▼	-100.0%	-3
	Total		1,403		20.6%	+240
Civil	Mental Commitment	MC	52	▼	-54.8%	-63
Commitments	Temporary Detention Order	TD	39	▼	-46.6%	-34
	Emergency Custody Order	EC	19	▼	-36.7%	-11
	Other	ОТ	18	▼	-10.0%	-2
	Medical Emergency Temporary Detention Order	MT	1_		-88.9%	-8
	Total		129	▼	-47.8%	-118
	GRAND TOTAL		5,243	▼	-13.1%	-791

Category	Summary	Change	% Change	Absolute Change
Felony	249	▼	-19.4%	-60
Garnishment	340	▼	-5.3%	-19
General Civil	659	▼	+95.0%	+321

^{*} Compared to same time period as previous year

^{**} Case Type Categories are defined in the 2017 Virginia Judicial Workload Assessment

MontgomeryDistrict: 27 FIPS: 121

January 2025 thru March 2025 Filings (Compared to January 2024 thru March 2024)

GRAND TOTAL	5,243	▼	-13.1%	-791
Protective Orders	58	A	+45.0%	+18
Other	381	A	-28.5%	-152
Misdemeanor	1,119	_	-5.5%	-65
Landlord /Tenant	169	▼	-32.9%	-83
Involuntary Civil Commitments	18	▼	-10.0%	-2
Infraction/Civil Violation	2,250	A	-25.0%	-749
Infraction/Civil Violation	2.250	A	-25.0%	

^{*} Compared to same time period as previous year

^{**} Case Type Categories are defined in the 2017 Virginia Judicial Workload Assessment

Pulaski

January 2025 thru March 2025 Filings (Compared to January 2024 thru March 2024)

District: 27 FIPS: 155



Filings by Division & Code

Division	Case Type Description	Code	Summary	Change	% Change	Absolute Change
Criminal	Misdemeanor	M	367	A	+6.1%	+21
Criminal	Felony	F	159	A	+29.3%	+36
	Show Cause	SC	62	A	+19.2%	+10
	Capias	CA	30	▼	-16.7%	-6
	Civil Violation	CV	8	A	+166.7%	+5
	Restricted Operators License	RL	1	A	-	+1
	Total		627	A	12.0%	+67
Traffic	Infraction	I	1,657	▼	-44.1%	-1,305
Hailic	Misdemeanor	M	302	▼	-29.4%	-126
	Civil Violation	CV	1	A	-	+1
	Felony	F	1	▼	-83.3%	-5
	Show Cause	SC	1	▼	-75.0%	-3
	Total		1,962	▼	-42.3%	-1,438
Civil	Warrant in Debt	WD	339	A	+43.0%	+102
CIVII	Garnishment	GA	100	A	+3.1%	+3
	Unlawful Detainer	UD	72	▼	-38.5%	-45
	Other	OT	27	▼	-38.6%	-17
	Protective Order	PO	17	A	+21.4%	+3
	Preliminary Protective Order	PP	10	▼	-54.5%	-12
	Bond Forfeiture	BF	7	▼	-41.7%	-5
	Interrogatory	IN	6	A	+500.0%	+5
	Impoundment	IM	4	A	+300.0%	+3
	Show Cause	SC	4	A	+300.0%	+3
	Detinue	DT	3	▼	-89.7%	-26
	Admin License	AL	2	▼	-66.7%	-4
	Abstract	AJ	1	\leftrightarrow		-
	Motion for Judgment	MJ	0	▼	-100.0%	-2
	Petition-Restore Arms	PR	0	▼	-100.0%	-1
	Total		592	A	1.2%	+7
Civil	Mental Commitment	MC	36	A	+80.0%	+16
Commitments	Emergency Custody Order	EC	19	▼	-45.7%	-16
Commitments	Temporary Detention Order	TD	19	▼	-57.8%	-26
	Medical Emergency Temporary Detention Order	MT	1	\leftrightarrow		-
	Other	OT	0	▼	-100.0%	-1
	Total		75	▼	-26.5%	-27
	GRAND TOTAL		3,256	▼	-29.9%	-1,391

Category	Summary	Change	% Change	Absolute Change
Felony	160	▼	+24.0%	+31
Garnishment	106	A	+8.2%	+8
General Civil	342	▼	+26.2%	+71
Infraction/Civil Violation	1,666	A	-43.8%	-1,299
Involuntary Civil Commitments	0	▼	-100.0%	-1
Landlord /Tenant	72	▼	-38.5%	-45
Misdemeanor	670	A	-13.4%	-104

^{*} Compared to same time period as previous year

^{**} Case Type Categories are defined in the 2017 Virginia Judicial Workload Assessment

January 2025 thru March 2025 Filings (Compared to January 2024	District: 27	FIPS: 155		
-				
Other	213	A	-16.8%	-43
Protective Orders	27	▼	-25.0%	-9
GRAND TOTAL	3,256	▼	-29.9%	-1,391

Pulaski

^{*} Compared to same time period as previous year

^{**} Case Type Categories are defined in the 2017 Virginia Judicial Workload Assessment

Radford

January 2025 thru March 2025 Filings (Compared to January 2024 thru March 2024)

District: 27 FIPS: 750



Filings by Division & Code

Division	Case Type Description	Code	Summary	Change	% Change	Absolute Change
Cuiroinal	Misdemeanor	M	153	▼	-6.1%	-10
Criminal	Felony	F	27	A	+145.5%	+16
	Show Cause	SC	10	A	+11.1%	+1
	Civil Violation	CV	5	▼	-28.6%	-2
	Capias	CA	0	▼	-100.0%	-4
	Total		195	A	0.5%	+1
Traffic	Infraction	I	340	▼	-31.3%	-155
Hairic	Misdemeanor	M	67	▼	-38.5%	-42
	Felony	F	1	A	-	+1
	Capias	CA	0	▼	-100.0%	-2
	Other	0	0	▼	-100.0%	-5
	Show Cause	SC	0		-100.0%	-2
	Total		408	▼	-33.4%	-205
Civil	Warrant in Debt	WD	93	A	+89.8%	+44
Civii	Unlawful Detainer	UD	52	▼	-24.6%	-17
	Garnishment	GA	39	▼	-2.5%	-1
	Other	OT	14	A	+55.6%	+5
	Admin License	AL	13	▼	-18.8%	-3
	Preliminary Protective Order	PP	11	▼	-26.7%	-4
	Protective Order	PO	7	▼	-46.2%	-6
	Show Cause	SC	2	A	-	+2
	Bond Forfeiture	BF	1	A	-	+1
	Detinue	DT	1	\leftrightarrow		-
	Capias	CA	0	▼	-100.0%	-3
	Total		233	<u> </u>	8.4%	+18
Civil	Emergency Custody Order	EC	15	A	+25.0%	+3
ommitments	Temporary Detention Order	TD	13	▼	-53.6%	-15
	Mental Commitment	MC	9	▼	-40.0%	-6
	Total		37	▼	-32.7%	-18
	GRAND TOTAL		873	▼	-18.9%	-204

Category	Summary	Change	% Change	Absolute Change
Felony	28	A	+154.5%	+17
Garnishment	39	▼	-2.5%	-1
General Civil	94	A	+88.0%	+44
Infraction/Civil Violation	345	▼	-32.0%	-162
Landlord /Tenant	52	▼	-24.6%	-17
Misdemeanor	220	▼	-19.1%	-52
Other	77	A	-23.0%	-23
Protective Orders	18	▼	-35.7%	-10
GRAND TOTAL	873	▼	-18.9%	-204

^{*} Compared to same time period as previous year

^{**} Case Type Categories are defined in the 2017 Virginia Judicial Workload Assessment

January 2025 thru March 2025 Filings (Compared to January 2024 thru March 2024)

GRAND TOTAL

Wythe
District: 27 FIPS: 197

100%

100%

2025 Overall GRAND TOTAL Distribution of Caseload Change* Percentage (%) of Caseload 2025 2024 13.4% -299 14% Criminal -2.4% **T** Criminal 14.1% -13 3,805 536 69% -15.2% **▼** -470 69.1% 2,630 75.5% Civil Civil 582 15% 49.2% ▲ +192 9.5% 15.3% 2025 **Civil Commitments** 1% -12.3% **▼** 2024 -8 **Civil Commitments** 1.6% 1.5% 57

-7.3% **▼**

-299

GRAND TOTAL

3,805

100%

Filings by Division & Code

Division	Case Type Description	Code	Summary	Change	% Change	Absolute Change
Criminal	Misdemeanor	M	312	▼	-14.5%	-53
Criminal	Felony	F	157	A	+31.9%	+38
	Show Cause	SC	31	A	+93.8%	+15
	Capias	CA	25	▼	-35.9%	-14
	Civil Violation	CV	11	A	+10.0%	+1
	Total		536	▼	-2.4%	-13
Traffic	Infraction	I	2,021	▼	-20.7%	-526
Hairic	Misdemeanor	M	583	A	+10.4%	+55
	Felony	F	11	A	+266.7%	+8
	Capias	CA	10	\leftrightarrow		-
	Show Cause	SC	4	▼	-20.0%	-1
	Civil Violation	CV	1	▼	-83.3%	-5
	Restricted Operators License	RL	0	▼	-100.0%	-1
	Total		2,630	▼	-15.2%	-470
Civil	Warrant in Debt	WD	290	A	+76.8%	+126
CIVII	Garnishment	GA	171	A	+54.1%	+60
	Unlawful Detainer	UD	34	A	+41.7%	+10
	Other	OT	22	▼	-4.3%	-1
	Protective Order	PO	15	A	+36.4%	+4
	Admin License	AL	12	A	+9.1%	+1
	Preliminary Protective Order	PP	12	▼	-7.7%	-1
	Detinue	DT	9	▼	-43.8%	-7
	Motion for Judgment	MJ	5	A	+400.0%	+4
	Bond Forfeiture	BF	4	▼	-20.0%	-1
	Show Cause	SC	3	\Leftrightarrow		-
	Abstract	AJ	2	▼	-71.4%	-5
	Tenants Assertion	TA	2	A	-	+2
	Impoundment	IM	1	A	-	+1
	Crossclaim	CR	0		-100.0%	-1
	Total		582	A	49.2%	+192
Civil	Emergency Custody Order	EC	31	A	+3.3%	+1
Commitment	Temporary Detention Order	TD	26	▼	-25.7%	-9
	Total		57	▼	-12.3%	-8
	GRAND TOTAL		3,805	▼	-7.3%	-299

Category	Summary	Change	% Change	Absolute Change
Felony	168	A	+37.7%	+46
Garnishment	171	A	+54.1%	+60
General Civil	304	A	+68.0%	+123
Infraction/Civil Violation	2,033	▼	-20.7%	-530
Landlord /Tenant	36	A	+50.0%	+12
Misdemeanor	895	▼	+0.1%	+1
Other	171	_	-7.6%	-14
Protective Orders	27	A	+12.5%	+3

^{*} Compared to same time period as previous year

^{**} Case Type Categories are defined in the 2017 Virginia Judicial Workload Assessment

January 2025 thru March 2025 Filings (Compared to January 2024 thru March 2024)

District: 27

Wythe FIPS: 197

GRAND TOTAL

3,805

-7.3%

-299

^{*} Compared to same time period as previous year

January 2025 thru March 2025 Filings (Compared to January 2024 thru March 2024)

Bristol District: 28 FIPS: 520

2025 Overall GRAND TOTAL	Distribution of Caseload			Change*		Percentage (%) of Caseload		
2,664 +120	Criminal Traffic	485 1.647	18% 62%	-12.6% ▼ 7.4% ▲	-70 +114	Criminal Traffic	2024 21.8% 60.3%	2025 18.2% 61.8%
2025	Civil	437	16%	23.8% ▲	+84	Civil	13.9%	16.4%
2024	Civil Commitments	95	4%	-7.8% ▼	-8	Civil Commitments	4.0%	3.6%
	GRAND TOTAL	2,664	100%	4.7% ▲	+120	GRAND TOTAL	100%	100%

Filings by Division & Code

Division	Case Type Description	Code	Summary	Change	% Change	Absolute Change
Criminal	Misdemeanor	M	230	▼	-22.0%	-65
Criminal	Felony	F	175	A	+19.9%	+29
	Capias	CA	70	▼	-19.5%	-17
	Show Cause	SC	6	▼	-53.8%	-7
	Civil Violation	CV	4	▼	-71.4%	-10
	Total		485	▼	-12.6%	-70
Traffic	Infraction	I	1,280	A	+9.9%	+115
Hailic	Misdemeanor	M	346	A	+2.1%	+7
	Capias	CA	15	A	+50.0%	+5
	Felony	F	4	▼	-55.6%	-5
	Civil Violation	CV	1	▼	-90.0%	-9
	Show Cause	SC	1	A	-	+1
	Total		1,647	A	7.4%	+114
Civil	Warrant in Debt	WD	192	A	+45.5%	+60
Civii	Unlawful Detainer	UD	76	A	+76.7%	+33
	Garnishment	GA	72	▼	-10.0%	-8
	Other	OT	27	A	-6.9%	-2
	Protective Order	PO	19	A	+18.8%	+3
	Preliminary Protective Order	PP	18	\Leftrightarrow		-
	Admin License	AL	10	▼	-44.4%	-8
	Impoundment	IM	7	A	+600.0%	+6
	Bond Forfeiture	BF	6	▼	-33.3%	-3
	Show Cause	SC	6	A	+500.0%	+5
	Petition-Restore Arms	PR	2	A	-	+2
	Abstract	AJ	1	▼	-50.0%	-1
	Detinue	DT	1	▼	-66.7%	-2
	Tenants Assertion	TA	0	▼	-100.0%	-1
	Total		437	A	23.8%	+84
Civil	Mental Commitment	MC	84	▼	-8.7%	-8
Commitments	Temporary Detention Order	TD	8	A	+33.3%	+2
Commitments	Emergency Custody Order	EC	3		-40.0%	-2
	Total		95	▼	-7.8%	-8
	GRAND TOTAL		2,664	A	4.7%	+120

Category	Summary	Change	% Change	Absolute Change
Felony	179	▼	+15.5%	+24
Garnishment	72	▼	-10.0%	-8
General Civil	197	A	+44.9%	+61
Infraction/Civil Violation	1,285	▼	+8.1%	+96
Landlord /Tenant	76	▼	+72.7%	+32
Misdemeanor	576	▼	-9.1%	-58
Other	242	A	-11.0%	-30
Protective Orders	37	A	+8.8%	+3
GRAND TOTAL	2,664	A	4.7%	+120

^{*} Compared to same time period as previous year

^{**} Case Type Categories are defined in the 2017 Virginia Judicial Workload Assessment

January 2025 thru March 2025 Filings (Compared to January 2024 thru March 2024)

BristolDistrict: 28 FIPS: 520

January 2025 thru March 2025 Filings (Compared to January 2024 thru March 2024)

Smyth FIPS: 173 District: 28

2025 Overall GRAND TOTAL	Distribution of Caseload	d		Change*		Percentage (%) of Caseload		
4,609 -899	Criminal Traffic	374 3,539	8% 77%	-32.7% ▼ -14.2% ▼	-182 -585	Criminal Traffic	<u>2024</u> 10.1% 74.9%	2025 8.1% 76.8%
2025	Civil	434	9%	-15.6% ▼	-80	Civil	9.3%	9.4%
2024	Civil Commitments	262	6%	-16.6% ▼	-52	Civil Commitments	5.7%	5.7%
	GRAND TOTAL	4,609	100%	-16.3% ▼	-899	GRAND TOTAL	100%	100%

Filings by Division & Code

Division	Case Type Description	Code	Summary	Change	% Change	Absolute Change
Cuirosinos	Misdemeanor	M	218	▼	-28.8%	-88
Criminal	Felony	F	100	▼	-35.9%	-56
	Capias	CA	32	▼	-47.5%	-29
	Show Cause	SC	17	\Leftrightarrow		
	Civil Violation	CV	7	▼	-56.3%	_9
	Total		374	▼	-32.7%	-182
Traffic	Infraction	I	2,272	▼	-23.8%	-709
Harric	Misdemeanor	M	1,217	A	+13.1%	+141
	Capias	CA	31	▼	-3.1%	-1
	Show Cause	SC	8	▼	-52.9%	-9
	Civil Violation	CV	7	▼	-12.5%	-1
	Felony	F	3	▼	-70.0%	-7
	Restricted Operators License	RL	1	A	-	+1
	Total		3,539	▼	-14.2%	-585
Civil	Warrant in Debt	WD	228	A	+23.9%	+44
G.V	Garnishment	GA	112	▼	-39.1%	-72
	Unlawful Detainer	UD	37	▼	-9.8%	-4
	Other	OT	26	A	-45.8%	-22
	Protective Order	PO	10	▼	-41.2%	- 7
	Preliminary Protective Order	PP	8	▼	-42.9%	-6
	Admin License	AL	6	▼	-60.0%	_G
	Detinue	DT	3	A	+50.0%	+1
	Abstract	AJ	11	▼	-50.0%	-1
	Bond Forfeiture	BF	1	▼	-50.0%	-1
	Petition-Restore Arms	PR	1	A	-	+1
	Tenants Assertion	TA	11	A	-	+1
	Impoundment	IM	0	▼	-100.0%	-2
	Show Cause	SC	0		-100.0%	-3
	Total		434	▼	-15.6%	-80
Civil	Mental Commitment	MC	215	▼	-16.3%	-42
Commitments	Other	OT	18	<u> </u>	+5.9%	+1
	Emergency Custody Order	EC	15	▼	-11.8%	-2
	Temporary Detention Order	TD	14	▼	-33.3%	-7
	Medical Emergency Temporary Detention Order	MT	0		-100.0%	-2
	Total		262	▼	-16.6%	-52
	GRAND TOTAL		4,609	▼	-16.3%	-899

Filings by Major Case Category**

Category	Summary	Change	% Change	Absolute Change
Felony	103	▼	-38.0%	-63
Garnishment	112	▼	-39.1%	-72
General Civil	233	A	+25.3%	+47
Infraction/Civil Violation	2,286	▼	-23.9%	-719
Involuntary Civil Commitments	18	A	+5.9%	+1
Landlord /Tenant	38	A	-7.3%	-3
Misdemeanor	1,436	A	+3.9%	+54

^{*} Compared to same time period as previous year

^{**} Case Type Categories are defined in the 2017 Virginia Judicial Workload Assessment

CPSS - GCMS CASELOAD STATISTICS OF THE GENERAL DISTRICT COURTS January 2025 thru March 2025 Filings (Compared to January 2024 thru March 2024) District: 28		District: 28	Smyth FIPS: 173	
Other Protective Orders	365 18	*	-26.4% -41.9%	-131 -13
GRAND TOTAL	4,609	▼	-16.3%	-899

^{*} Compared to same time period as previous year

^{**} Case Type Categories are defined in the 2017 Virginia Judicial Workload Assessment

WashingtonDistrict: 28 FIPS: 191

January 2025 thru March 2025 Filings (Compared to January 2024 thru March 2024)

2025 Overall GRAND TO	AL Distribution of Case	Distribution of Caseload		Chang	e*	Percentage (%) of Caselo	Percentage (%) of Caseload	
4,522	Criminal Traffic	510 3,271	11% 72%	-24.7% ▼ 14.9% ▲	-167 +425	Criminal Traffic	<u>2024</u> 15.9% 66.7%	2025 11.3% 72.3%
2025	Civil Commitmen	654	14% 2%	-2.8% ▼ 17.6% ▲	-19 +13	Civil Commitments	15.8% 1.7%	14.5% 1.9%
2024	GRAND TOTAL	4,522	100%	5.9% ▲	+252	GRAND TOTAL	100%	100%

Filings by Division & Code

Division	Case Type Description	Code	Summary	Change	% Change	Absolute Change
Criminal	Misdemeanor	M	287	▼	-27.7%	-110
Criminal	Felony	F	149	▼	-25.5%	-51
	Capias	CA	40	▼	-14.9%	-7
	Show Cause	SC	26	▼	-10.3%	-3
	Civil Violation	CV	8	A	+100.0%	+4
	Total		510	▼	-24.7%	-167
Traffic	Infraction	I	2,837	A	+16.3%	+397
Hailic	Misdemeanor	M	413	A	+7.0%	+27
	Capias	CA	8	A	+60.0%	+3
	Civil Violation	CV	7	A	-	+7
	Felony	F	5	▼	-44.4%	-4
	Show Cause	SC	1_		-83.3%	-5
	Total		3,271	A	14.9%	+425
Civil	Warrant in Debt	WD	357	A	+26.6%	+75
CIVII	Garnishment	GA	130	▼	-49.8%	-129
	Unlawful Detainer	UD	35	▼	-31.4%	-16
	Other	OT	33	▼	-10.8%	-4
	Preliminary Protective Order	PP	25	A	+257.1%	+18
	Protective Order	PO	23	A	+91.7%	+11
	Detinue	DT	15	A	+200.0%	+10
	Impoundment	IM	14	A	+100.0%	+7
	Admin License	AL	13	A	+160.0%	+8
	Bond Forfeiture	BF	6	A	+500.0%	+5
	Show Cause	SC	2	A	-	+2
	Abstract	AJ	1	▼	-80.0%	-4
	Overweight	OC	0	▼	-100.0%	-1
	Petition-Restore Arms	PR	0	▼	-100.0%	-1
	Total		654	▼	-2.8%	-19
Civil	Temporary Detention Order	TD	44	A	+4.8%	+2
Commitments	Emergency Custody Order	EC	42	A	+31.3%	+10
	Medical Emergency Temporary Detention Order	MT	1_		_	+1
	Total		87	A	17.6%	+13
	GRAND TOTAL		4,522	A	5.9%	+252

Category	Summary	Change	% Change	Absolute Change
Felony	154	▼	-26.3%	-55
Garnishment	130	▼	-49.8%	-129
General Civil	375	A	+28.9%	+84
Infraction/Civil Violation	2,852	A	+16.6%	+407
Landlord /Tenant	35	▼	-31.4%	-16
Misdemeanor	700	▼	-10.6%	-83
Other	228	A	+7.0%	+15
Protective Orders	48	A	+152.6%	+29
GRAND TOTAL	4,522	A	5.9%	+252

 $[\]ensuremath{^{*}}$ Compared to same time period as previous year

^{**} Case Type Categories are defined in the 2017 Virginia Judicial Workload Assessment

WashingtonDistrict: 28 FIPS: 191

January 2025 thru March 2025 Filings (Compared to January 2024 thru March 2024)

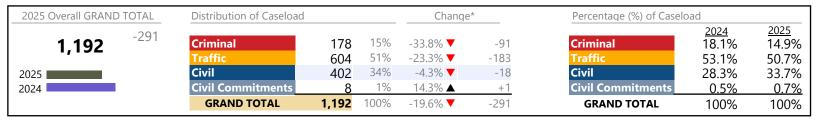
^{*} Compared to same time period as previous year

Buchanan

FIPS: 027

District: 29

January 2025 thru March 2025 Filings (Compared to January 2024 thru March 2024)



Filings by Division & Code

Division	Case Type Description	Code	Summary	Change	% Change	Absolute Chang
Criminal	Misdemeanor	M	91	▼	-41.7%	-6
Criminai	Felony	F	39	A	+39.3%	+1
	Capias	CA	23	▼	-23.3%	-
	Show Cause	SC	20	▼	-62.3%	-3
	Civil Violation	CV	5	A	+150.0%	+
	Total		178	▼	-33.8%	-9
Traffic	Infraction	I	489	A	+14.0%	+6
Hailic	Misdemeanor	M	92	A	+16.5%	+1
	Capias	CA	19	▼	-26.9%	-
	Felony	F	2	A	-	+
	Show Cause	SC	2	▼	-99.2%	-25
	Total		604	▼	-23.3%	-18
Civil	Warrant in Debt	WD	303	A	+8.6%	+2
CIVII	Garnishment	GA	51	▼	-40.0%	-3
	Preliminary Protective Order	PP	10	▼	-16.7%	-
	Protective Order	PO	10	A	+900.0%	+
	Bond Forfeiture	BF	5	▼	-28.6%	-
	Other	ОТ	5	▼	-78.3%	-1
	Unlawful Detainer	UD	5	A	+150.0%	+
	Admin License	AL	4	A	+300.0%	+
	Detinue	DT	4	A	+300.0%	+
	Show Cause	SC	3	A	+200.0%	+
	Abstract	AJ	1	▼	-75.0%	-
	Interrogatory	IN	1	A	-	+
	Impoundment	IM	0	▼	-100.0%	_
	Motion for Judgment	MJ	0	▼	-100.0%	-
	Overweight	OC	0	▼	-100.0%	-
	Total	-	402	▼	-4.3%	-18
Civil	Emergency Custody Order	EC	5	A	+66.7%	+
ommitments	Temporary Detention Order	TD	3	▼	-25.0%	-
Jimilitinents	Total		8	A	14.3%	+
	GRAND TOTAL		1,192	▼	-19.6%	-29

Category	Summary	Change	% Change	Absolute Change
Felony	41	A	+46.4%	+13
Garnishment	52	A	-38.8%	-33
General Civil	307	A	+8.9%	+25
Infraction/Civil Violation	494	A	+14.4%	+62
Landlord /Tenant	5	A	+150.0%	+3
Misdemeanor	183	▼	-22.1%	-52
Other	90	A	-77.8%	-316
Protective Orders	20	A	+53.8%	+7
GRAND TOTAL	1,192	▼	-19.6%	-291

^{*} Compared to same time period as previous year

^{**} Case Type Categories are defined in the 2017 Virginia Judicial Workload Assessment

Buchanan

District: 29 FIPS: 027

January 2025 thru March 2025 Filings (Compared to January 2024 thru March 2024)

Dickenson

District: 29 FIPS: 051

January 2025 thru March 2025 Filings (Compared to January 2024 thru March 2024)

2025 Overall GRAND TOTAL	Distribution of Caseload			Change*		Percentage (%) of Caseload		
562 +51	Criminal Traffic	220 162	39% 29%	10.0% ▲ 20.0% ▲	+20 +27	Criminal Traffic	<u>2024</u> 39.1% 26.4%	2025 39.1% 28.8%
2025	Civil Civil Commitments	142	25% 7%	0.7% A	+1	Civil Civil Commitments	27.6%	25.3%
2024	GRAND TOTAL	38 562	100%	10.0%	+3 +51	GRAND TOTAL	6.8% 100%	6.8% 100%

Filings by Division & Code

Division	Case Type Description	Code	Summary	Change	% Change	Absolute Change
Criminal	Misdemeanor	M	113	A	+15.3%	+15
Criminal	Felony	F	66	▼	-13.2%	-10
	Capias	CA	31	A	+47.6%	+10
	Show Cause	SC	9	A	+800.0%	+8
	Civil Violation	CV	1	▼	-66.7%	-2
	Restricted Operators License	RL	0	▼	-100.0%	-1
	Total		220	A	10.0%	+20
Traffic	Infraction	I	120	A	+18.8%	+19
Hailic	Misdemeanor	M	39	A	+30.0%	+9
	Capias	CA	3	\leftrightarrow		-
	Felony	F	0	▼	-100.0%	-1
	Total		162	A	20.0%	+27
Civil	Warrant in Debt	WD	65	A	+22.6%	+12
CIVII	Garnishment	GA	34	▼	-48.5%	-32
	Other	OT	11	A	+83.3%	+5
	Protective Order	PO	10	A	+900.0%	+9
	Unlawful Detainer	UD	8	A	+60.0%	+3
	Admin License	AL	4	A	+100.0%	+2
	Impoundment	IM	3	▼	-57.1%	-4
	Preliminary Protective Order	PP	3	A	-	+3
	Detinue	DT	2	A	+100.0%	+1
	Bond Forfeiture	BF	1	A	-	+1
	Motion for Judgment	MJ	1		_	+1
	Total		142	A	0.7%	+1
Civil	Mental Commitment	MC	19	▼	-9.5%	-2
Commitments	Temporary Detention Order	TD	12	A	+33.3%	+3
.ommitments	Emergency Custody Order	EC	5	A	+66.7%	+2
	Other	ОТ	2	\leftrightarrow		
	Total		38	A	8.6%	+3
	GRAND TOTAL		562	A	10.0%	+51

Category	Summary	Change	% Change	Absolute Change
Felony	66	▼	-14.3%	-11
Garnishment	34	▼	-48.5%	-32
General Civil	70	A	+25.0%	+14
Infraction/Civil Violation	121	▼	+16.3%	+17
Involuntary Civil Commitments	2	\leftrightarrow		0
Landlord /Tenant	8	A	+60.0%	+3
Misdemeanor	152	▼	+17.8%	+23
Other	96	A	+35.2%	+25
Protective Orders	13	A	+1,200.0%	+12
GRAND TOTAL	562	A	10.0%	+51

^{*} Compared to same time period as previous year

^{**} Case Type Categories are defined in the 2017 Virginia Judicial Workload Assessment

January 2025 thru March 2025 Filings (Compared to January 2024 thru March 2024)

Russell

District: 29 FIPS: 167

2025 Overall GRAND TOTAL	Distribution of Caseload	seload Chanc		Change	* Percentage (%) of Cas		eload	
1,434	Criminal Traffic Civil	340 563	24% 39% 30%	5.9% ▲ -16.6% ▼	+19 -112	Criminal Traffic Civil	2024 22.2% 46.6%	2025 23.7% 39.3%
2025 2024	Civil Commitments GRAND TOTAL	431 100 1,434	7% 100%	16.5% ▲ 22.0% ▲ -1.0% ▼	+61 +18 -14	Civil Commitments GRAND TOTAL	25.6% 5.7% 100%	30.1% 7.0% 100%

Filings by Division & Code

Division	Case Type Description	Code	Summary	Change	% Change	Absolute Change
Criminal	Misdemeanor	M	137	▼	-15.4%	-25
Criminai	Show Cause	SC	99	A	+98.0%	+49
	Felony	F	60	▼	-16.7%	-12
	Capias	CA	38	A	+11.8%	+4
	Civil Violation	CV	6	A	+100.0%	+3
	Total		340	A	5.9%	+19
Traffic	Infraction	I	271	▼	-17.4%	-57
Hairic	Misdemeanor	M	135	A	+31.1%	+32
	Show Cause	SC	121	▼	-41.8%	-87
	Capias	CA	28	▼	-6.7%	-2
	Civil Violation	CV	4	A	+300.0%	+3
	Felony	F	3	▼	-25.0%	-1
	Restricted Operators License	RL	1	\leftrightarrow		-
	Total		563	▼	-16.6%	-112
Civil	Warrant in Debt	WD	260	A	+28.1%	+57
CIVII	Garnishment	GA	63	▼	-29.2%	-26
	Other	OT	27	▼	-12.9%	-4
	Bond Forfeiture	BF	19	A	+18.8%	+3
	Preliminary Protective Order	PP	15	A	+66.7%	+6
	Protective Order	PO	12	A	+1,100.0%	+11
	Unlawful Detainer	UD	9	▼	-40.0%	-6
	Admin License	AL	6	A	+200.0%	+4
	Impoundment	IM	6	A	+500.0%	+5
	Detinue	DT	5	A	-	+5
	Show Cause	SC	4	A	-	+4
	Abstract	AJ	2	A	+100.0%	+1
	Petition-Restore Arms	PR	2	\leftrightarrow		-
	Counterclaim	CC	1_			+1
	Total		431	A	16.5%	+61
Civil	Mental Commitment	MC	65	A	+3.2%	+2
Commitments	Temporary Detention Order	TD	16	A	+60.0%	+6
	Emergency Custody Order	EC	15	A	+87.5%	+7
	Other	OT	4		+300.0%	+3
	Total		100	A	22.0%	+18
	GRAND TOTAL		1,434	▼	-1.0%	-14

Category	Summary	Change	% Change	Absolute Change
Felony	63	▼	-17.1%	-13
Garnishment	63	▼	-29.2%	-26
General Civil	267	A	+26.5%	+56
Infraction/Civil Violation	281	A	-15.4%	-51
Involuntary Civil Commitments	4	A	+300.0%	+3
Landlord /Tenant	9	▼	-40.0%	-6
Misdemeanor	273	A	+2.6%	+7
Other	447	A	-0.2%	-1

^{*} Compared to same time period as previous year

^{**} Case Type Categories are defined in the 2017 Virginia Judicial Workload Assessment

CPSS - GCMS	CASELOAD	STATISTICS C	OF THE GENERAL	DISTRICT COURT	S
-------------	-----------------	--------------	----------------	-----------------------	---

January 2025 thru March 2025 Filings (Compared to January 2024 thru March 2024)

Russell
District: 29 FIPS: 167

Protective Orders 27 ▲ +170.0% +1

GRAND TOTAL 1,434

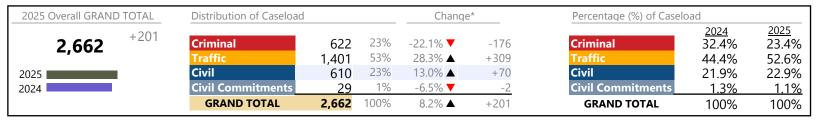
-1.0% -

^{*} Compared to same time period as previous year

Tazewell

January 2025 thru March 2025 Filings (Compared to January 2024 thru March 2024)

District: 29 FIPS: 185



Filings by Division & Code

Division	Case Type Description	Code	Summary	Change	% Change	Absolute Change
Criminal	Misdemeanor	M	348	▼	-32.0%	-164
Criminai	Felony	F	173	A	+1.2%	+2
	Capias	CA	68	▼	-10.5%	-8
	Civil Violation	CV	28	A	+7.7%	+2
	Show Cause	SC	4	▼	-66.7%	-8
	Restricted Operators License	RL	1	\leftrightarrow		_
	Total		622	▼	-22.1%	-176
Traffic	Infraction	I	1,092	A	+28.3%	+241
Hailic	Misdemeanor	M	272	A	+22.0%	+49
	Capias	CA	17	A	+6.3%	+1
	Civil Violation	CV	11	A	-	+11
	Felony	F	5	A	+400.0%	+4
	Show Cause	SC	4	A	-	+4
	Restricted Operators License	RL	0	▼	-100.0%	-1
	Total		1,401	A	28.3%	+309
Civil	Warrant in Debt	WD	282	A	+58.4%	+104
CIVII	Garnishment	GA	165	A	+12.2%	+18
	Unlawful Detainer	UD	46	▼	-22.0%	-13
	Other	OT	40	▼	-23.1%	-12
	Bond Forfeiture	BF	23	A	+9.5%	+2
	Preliminary Protective Order	PP	15	▼	-28.6%	-6
	Detinue	DT	7	▼	-76.7%	-23
	Impoundment	IM	7	\leftrightarrow		-
	Admin License	AL	6	A	+20.0%	+1
	Interrogatory	IN	6	A	-	+6
	Protective Order	PO	5	▼	-70.6%	-12
	Show Cause	SC	3	A	-	+3
	Abstract	AJ	2	\leftrightarrow		-
	Motion for Judgment	MJ	2	A	+100.0%	+1
	Petition-Restore Arms	PR	1		-	+1
	Total		610	A	13.0%	+70
Civil	Temporary Detention Order	TD	16	▼	-23.8%	-5
Commitments	Emergency Custody Order	EC	13	A	+44.4%	+4
	Mental Commitment	MC	0	▼	-100.0%	-1
	Total		29	▼	-6.5%	-2
	GRAND TOTAL	,	2,662	A	8.2%	+201

Category	Summary	Change	% Change	Absolute Change
Felony	178	A	+3.5%	+6
Garnishment	171	A	+16.3%	+24
General Civil	294	A	+37.4%	+80
Infraction/Civil Violation	1,131	A	+29.0%	+254
Landlord /Tenant	46	▼	-22.0%	-13
Misdemeanor	621	▼	-15.7%	-116
Other	201	A	-7.4%	-16

^{*} Compared to same time period as previous year

^{**} Case Type Categories are defined in the 2017 Virginia Judicial Workload Assessment

January 2025 thru March 2025 Filings (Compared to January 2024 thru March 2024)

District: 29 FIPS: 185

Tazewell

Protective Orders	20	▼	-47.4%	-18
GRAND TOTAL	2,662	A	8.2%	+201


^{*} Compared to same time period as previous year

^{**} Case Type Categories are defined in the 2017 Virginia Judicial Workload Assessment

January 2025 thru March 2025 Filings (Compared to January 2024 thru March 2024)

Lee

District: 30 FIPS: 105



Filings by Division & Code

Division	Case Type Description	Code	Summary	Change	% Change	Absolute Change
Criminal	Misdemeanor	M	187	A	+42.7%	+56
Criminai	Felony	F	93	A	+45.3%	+29
	Capias	CA	13	▼	-40.9%	-9
	Civil Violation	CV	7	A	+40.0%	+2
	Show Cause	SC	6	▼	-50.0%	-6
	Restricted Operators License	RL	0	▼	-100.0%	-1
	Total		306	A	30.2%	+71
Traffic	Infraction	I	522	▼	-26.5%	-188
Hailic	Misdemeanor	M	116	▼	-15.9%	-22
	Capias	CA	4	▼	-42.9%	-3
	Felony	F	3	A	+200.0%	+2
	Show Cause	SC	2	▼	-71.4%	-5
	Total		647	▼	-25.0%	-216
Civil	Warrant in Debt	WD	138	A	+160.4%	+85
Civii	Garnishment	GA	38	▼	-32.1%	-18
	Other	OT	31	▼	-6.1%	-2
	Preliminary Protective Order	PP	25	A	+47.1%	+8
	Protective Order	PO	17	A	+13.3%	+2
	Unlawful Detainer	UD	14	▼	-39.1%	-9
	Detinue	DT	4	A	+33.3%	+1
	Abstract	AJ	1	A	-	+1
	Admin License	AL	1	\Leftrightarrow		-
	Capias	CA	1		-	+1
	Impoundment	IM	1	•	-66.7%	-2
	Interrogatory	IN	1	\Leftrightarrow		-
	Overweight	OC	1		-	+1
	Tenants Assertion	TA	1	<u> </u>	-	+1
	Restricted Operators License	RL	0	<u> </u>	-100.0%	-1
	Show Cause	SC	0	•	-100.0%	-2
	Total		274		31.7%	+66
Civil	Temporary Detention Order	TD	3	\leftrightarrow		-
Commitments	Medical Emergency Temporary Detention Order	MT	1	A	-	+1
	Emergency Custody Order	EC	0	<u> </u>	-100.0%	-8 - 7
	Total		4	▼	-63.6%	-7
	GRAND TOTAL		1,231	▼	-6.5%	-86

Category	Summary	Change	% Change	Absolute Change
Felony	96	A	+47.7%	+31
Garnishment	39	▼	-31.6%	-18
General Civil	144	A	+140.0%	+84
Infraction/Civil Violation	530	A	-25.9%	-185
Landlord /Tenant	15	A	-34.8%	-8
Misdemeanor	303	▼	+11.8%	+32
Other	62	_	-34.0%	-32
Protective Orders	42	A	+31.3%	+10

^{*} Compared to same time period as previous year

^{**} Case Type Categories are defined in the 2017 Virginia Judicial Workload Assessment

CPSS - GCMS CASELOAD STATISTICS OF THE GENERAL DISTRICT COURTS
January 2025 thru March 2025 Filings (Compared to January 2024 thru March 2024)

Ct: 30 FIPS: 105

-86

District: 30 FIPS: 105

GRAND TOTAL 1,231

-6.5%

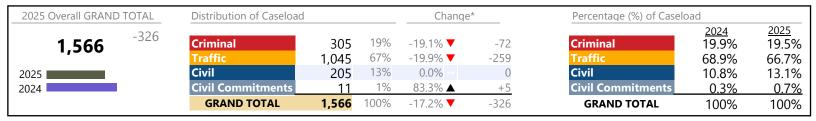
6

^{*} Compared to same time period as previous year

January 2025 thru March 2025 Filings (Compared to January 2024 thru March 2024)

Scott

District: 30 FIPS: 169



Filings by Division & Code

Case Type Description	Code	Summary	Change	% Change	Absolute Change
Misdemeanor	M	177	▼	-27.5%	-67
Felony	F	89	▼	-9.2%	-9
Capias	CA	27	A	+92.9%	+13
Civil Violation	CV	6	▼	-45.5%	-5
Show Cause	SC	5	▼	-50.0%	-5
Restricted Operators License	RL	1	A	_	+1
Total		305	▼	-19.1%	-72
Infraction	I	839	▼	-22.0%	-237
Misdemeanor	M	190	▼	-11.2%	-24
Felony	F	6	A	+100.0%	+3
Capias	CA	4	A	+33.3%	+1
Show Cause	SC	4	▼	-50.0%	-4
Civil Violation	CV	2	A	-	+2
Total		1,045	▼	-19.9%	-259
Warrant in Debt	WD	118	A	+73.5%	+50
Garnishment	GA	47	▼	-51.0%	-49
Other	OT	10	▼	-9.1%	-1
Preliminary Protective Order	PP	9	A	+12.5%	+1
Unlawful Detainer	UD	7	▼	-30.0%	-3
Protective Order	PO	4	A	+33.3%	+1
Detinue	DT	3	▼	-40.0%	-2
	IM	3	A	-	+3
	OC	2	A	+100.0%	+1
	AJ	1	\leftrightarrow		-
	AL	1	\Leftrightarrow		-
Restricted Operators License	RL	0		-100.0%	-1
Total		205		0.0%	0
Temporary Detention Order	TD	6	A	+200.0%	+4
Emergency Custody Order	EC	5	A	+25.0%	+1
Total		11	A	83.3%	+5
GRAND TOTAL		1,566	▼	-17.2%	-326
	Misdemeanor Felony Capias Civil Violation Show Cause Restricted Operators License Total Infraction Misdemeanor Felony Capias Show Cause Civil Violation Total Warrant in Debt Garnishment Other Preliminary Protective Order Unlawful Detainer Protective Order Detinue Impoundment Overweight Abstract Admin License Restricted Operators License Total Temporary Detention Order Emergency Custody Order Total	Misdemeanor Felony Felony Capias Civil Violation Show Cause Restricted Operators License RL Total Infraction Misdemeanor Felony Felony Foapias Capias Show Cause Civil Violation Total Warrant in Debt Garnishment Other Other Preliminary Protective Order Unlawful Detainer Protective Order Detinue Impoundment Overweight Overweight Overweight Abstract Admin License Restricted Operators License Restricted Operators License Restricted Order Total Temporary Detention Order Emergency Custody Order Emergency Custody Order Emergency Custody Order EC	Misdemeanor M 177 Felony F 89 Capias CA 27 Civil Violation CV 6 Show Cause SC 5 Restricted Operators License RL 1 Total 305 Infraction I 839 Misdemeanor M 190 Felony F 6 Capias CA 4 Show Cause SC 4 Civil Violation CV 2 Warrant in Debt WD 118 Garnishment GA 47 Other OT 10 Preliminary Protective Order PP 9 Unlawful Detainer UD 7 Protective Order PP 9 Unlawful Detainer UD 7 Protective Order PO 4 Detinue DT 3 Impoundment IM 3	Misdemeanor M 177 ▼ Felony F 89 ▼ Capias CA 27 △ Civil Violation CV 6 ▼ Show Cause SC 5 ▼ Restricted Operators License RL 1 △ Total 305 ▼ Infraction I 839 ▼ Misdemeanor M 190 ▼ Felony F 6 △ Capias CA 4 △ Show Cause SC 4 △ Capias CA 4 △ Show Cause SC 4 ✓ Civil Violation CV 2 △ Warrant in Debt WD 118 △ Garnishment GA 47 ▼ Other OT 10 ▼ Preliminary Protective Order PP 9 △ Un	Misdemeanor M 177 ▼ -27.5% Felony F 89 ▼ -9.2% Capias CA 27 A +92.9% Civil Violation CV 6 ▼ -45.5% Show Cause SC 5 ▼ -50.0% Restricted Operators License RL 1 A Total 305 ▼ -19.1% Infraction I 839 ▼ -22.0% Misdemeanor I 839 ▼ -22.0% Misdemeanor I 190 ▼ -11.2% Felony F 6 A +100.0% Capias CA 4 A +33.3% Show Cause SC 4 A +33.3% Show Cause SC 4 4 A +33.3% Civil Violation Cv 2 A - Garnishment Ma 47

Summary	Change	% Change	Absolute Change
95	A	-5.9%	-6
47	▼	-51.0%	-49
122	A	+64.9%	+48
849	A	-22.0%	-239
7	▼	-30.0%	-3
368	A	-19.8%	-91
65	A	+22.6%	+12
13	A	+18.2%	+2
1,566	▼	-17.2%	-326
	95 47 122 849 7 368 65	95 47 7 122 849 7 368 65 13	95

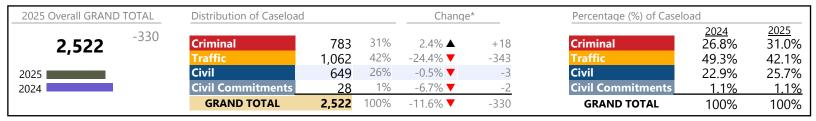
^{*} Compared to same time period as previous year

^{**} Case Type Categories are defined in the 2017 Virginia Judicial Workload Assessment

Wise

January 2025 thru March 2025 Filings (Compared to January 2024 thru March 2024)

District: 30 FIPS: 195



Filings by Division & Code

Division	Case Type Description	Code	Summary	Change	% Change	Absolute Change
Criminal	Misdemeanor	M	433	▼	-10.2%	-49
	Felony	F	179	A	+61.3%	+68
	Capias	CA	98	V	-5.8%	-6
	Show Cause	SC	66	A	+1.5%	+1
	Civil Violation	CV	7	A	+133.3%	+4
	Total		783		2.4%	+18
Traffic	Infraction	I	752	▼	-23.4%	-230
Hanne	Misdemeanor	M	279	▼	-26.8%	-102
	Show Cause	SC	17	▼	-22.7%	-5
	Capias	CA	9	▼	-43.8%	-7
	Felony	F	5	A	+25.0%	+1
	Total		1,062	▼	-24.4%	-343
Civil	Warrant in Debt	WD	269	A	+25.1%	+54
Civii	Garnishment	GA	136	▼	-31.0%	-61
	Unlawful Detainer	UD	83	A	+3.8%	+3
	Other	OT	78	▼	-1.3%	-1
	Preliminary Protective Order	PP	25	\Leftrightarrow		-
	Protective Order	PO	23	A	+35.3%	+6
	Admin License	AL	10	A	+100.0%	+5
	Impoundment	IM	6	\Leftrightarrow		-
	Detinue	DT	5	\leftrightarrow		-
	Abstract	AJ	4	A	-	+4
	Overweight	OC	4	A	-	+4
	Restricted Operators License	RL	2	\leftrightarrow		-
	Bond Forfeiture	BF	1	▼	-80.0%	-4
	Motion for Judgment	MJ	1	▼	-50.0%	-1
	Petition-Restore Arms	PR	1	A	-	+1
	Tenants Assertion	TA	1	▼	-50.0%	-1
	Counterclaim	CC	0	▼	-100.0%	-1
	Interrogatory	IN	0	▼	-100.0%	-2
	Show Cause	SC	0	▼	-100.0%	
	Total		649	▼	-0.5%	-9 -3
Civil	Emergency Custody Order	EC	16	A	+14.3%	+2
	Temporary Detention Order	TD	12	▼	-14.3%	-2
Commitments	Mental Commitment	MC	0	▼	-100.0%	-1
	Other	ОТ	0	▼	-100.0%	-1
	Total	-	28	▼	-6.7%	-2
	GRAND TOTAL		2,522		-11.6%	-330

Category	Summary	Change	% Change	Absolute Change
Felony	184	A	+60.0%	+69
Garnishment	136	▼	-31.7%	-63
General Civil	284	A	+18.8%	+45
Infraction/Civil Violation	763	A	-22.5%	-222
Involuntary Civil Commitments	0	▼	-100.0%	-1

^{*} Compared to same time period as previous year

^{**} Case Type Categories are defined in the 2017 Virginia Judicial Workload Assessment

CPSS - GCMS CASELOAD STATISTICS OF THE GEN				Wise
January 2025 thru March 2025 Filings (Compared to Janu	ary 2024 thru March 2024)		District: 30	FIPS: 195
Landlard /Tanant	84	_	+2.4%	+2
Landlord /Tenant Misdemeanor	714	▼	-17.5%	+2 -151
Other	309	A	-4.6%	-15
Protective Orders	48	A	+14.3%	+6

2,522

-11.6%

-330

CPSS - GCMS CASELOAD STATISTICS OF THE GENERAL DISTRICT COURTS

GRAND TOTAL

^{*} Compared to same time period as previous year

^{**} Case Type Categories are defined in the 2017 Virginia Judicial Workload Assessment

Prince William

January 2025 thru March 2025 Filings (Compared to January 2024 thru March 2024)

District: 31 FIPS: 153

2025 Overall GRAND T	OTAL	Distribution of Caseload	d		Chang	le*	Percentage (%) of Caselo	Percentage (%) of Caseload	
29,366	+25	Criminal Traffic	4,068 16,643	14% 57%	-14.3% ▼ -4.3% ▼	-680 -748	Criminal Traffic	2024 16.2% 59.3%	2025 13.9% 56.7%
2025		Civil	8,372	29%	20.6% 🛦	+1,429	Civil	23.7%	28.5%
2024		Civil Commitments GRAND TOTAL	283 29,366	1%	9.3% ▲ 0.1% ▲	+24	Civil Commitments GRAND TOTAL	<u>0.9%</u> 100%	<u>1.0%</u> 100%

Filings by Division & Code

Division	Case Type Description	Code	Summary	Change	% Change	Absolute Change
Criminal	Misdemeanor	M	2,074	▼	-13.0%	-309
Criminal	Felony	F	878	▼	-23.4%	-268
	Capias	CA	790	▼	-8.4%	-72
	Show Cause	SC	228	A	+12.9%	+26
	Civil Violation	CV	98	▼	-36.8%	-57
	Total		4,068	▼	-14.3%	-680
Traffic	Infraction	I	13,708	▼	-4.4%	-635
Hailic	Misdemeanor	M	2,722	▼	-5.3%	-153
	Civil Violation	CV	75	A	+127.3%	+42
	Capias	CA	47	▼	-2.1%	-1
	Felony	F	44	▼	-22.8%	-13
	Other	0	24	A	+118.2%	+13
	Show Cause	SC	20	A	+42.9%	+6
	Restricted Operators License	RL	3	▼	-70.0%	-7
	Total		16,643	▼	-4.3%	-748
Civil	Warrant in Debt	WD	3,880	A	+40.7%	+1,123
CIVII	Garnishment	GA	2,090	A	+27.6%	+452
	Unlawful Detainer	UD	1,382	A	+1.7%	+23
	Admin License	AL	195	▼	-18.1%	-43
	Show Cause	SC	195	•	+53.5%	+68
	Zoning Violation	ZO	149	▼	-12.9%	-22
	Other	OT	125	▼	-33.9%	-64
	Preliminary Protective Order	PP	90	▼	-18.2%	-20
	Protective Order	PO	81	▼	-6.9%	-6
	Interrogatory	IN	79	~	-16.0%	-15
	Impoundment	IM	35	<u> </u>	-7.9%	-3
	Abstract	AJ	24	<u> </u>	-71.1%	-59
	Tenants Assertion	TA	14	À	+40.0%	+4
	Detinue	DT	11	_	+175.0%	+7
	Overweight	OC	10	-	-28.6%	-4
	Capias	CA	5	À	+25.0%	+1
	Counterclaim	CC	4	-	-60.0%	-6
	Bond Forfeiture	BF	2	↔	-00.076	-0
	Motor Carrier	MC	1	▼	-50.0%	-1
	Motion for Judgment	MJ	0	. ·	-100.0%	-4
	Petition-Restore Arms	PR	0	Ť	-100.0%	-1
		TH	0	Ť	-100.0%	-1
	Third Party Claim Total		8,372		20.6%	+1,429
		TD				
Civil	Temporary Detention Order Mental Commitment	TD	144	A	+19.0%	+23
Commitment		MC	117	_	+12.5%	+13
	Emergency Custody Order	EC	21	<u> </u>	-22.2%	
	Petition Madisal Emergency Custody Order	PT	1	<u> </u>	-83.3%	-5
	Medical Emergency Custody Order Total	ME	0 283	∀	-100.0% 9.3%	-1 + 24
	GRAND TOTAL		29,366	A	0.1%	+25

^{*} Compared to same time period as previous year

^{**} Case Type Categories are defined in the 2017 Virginia Judicial Workload Assessment

Prince William

January 2025 thru March 2025 Filings (Compared to January 2024 thru March 2024)

District: 31 FIPS: 153

Filings by Major Case Category**				
Category	Summary	Change	% Change	Absolute Change
Felony	922	▼	-23.4%	-281
Garnishment	2,169	A	+25.2%	+437
General Civil	3,943	▼	+37.0%	+1,064
Infraction/Civil Violation	13,916	A	-4.4%	-642
Involuntary Civil Commitments	1	▼	-83.3%	-5
Landlord /Tenant	1,396	A	+2.0%	+27
Misdemeanor	4,948	▼	-9.0%	-491
Other	1,900	▼	-3.0%	-58
Protective Orders	171	▼	-13.2%	-26
GRAND TOTAL	29,366	A	0.1%	+25

^{*} Compared to same time period as previous year

^{**} Case Type Categories are defined in the 2017 Virginia Judicial Workload Assessment

Accomack

January 2025 thru March 2025 Filings (Compared to January 2024 thru March 2024)

District: 32 FIPS: 001



Filings by Division & Code

Division	Case Type Description	Code	Summary	Change	% Change	Absolute Change
Criminal	Misdemeanor	M	212	▼	-10.5%	-25
Criminal	Felony	F	172	A	+149.3%	+103
	Show Cause	SC	28	A	+115.4%	+15
	Capias	CA	14	A	+40.0%	+4
	Civil Violation	CV	10	A	+42.9%	+3
	Total		436	A	29.8%	+100
Traffic	Infraction	I	2,003	▼	-5.7%	-121
Hairic	Misdemeanor	M	564	▼	-12.7%	-82
	Capias	CA	5	▼	-37.5%	-3
	Felony	F	5	▼	-37.5%	-3
	Civil Violation	CV	1	A	-	+1
	Show Cause	SC	0	▼	-100.0%	-8
	Total	-	2,578	▼	-7.7%	-216
Civil	Warrant in Debt	WD	430	A	+48.3%	+140
CIVII	Garnishment	GA	283	A	+0.4%	+1
	Unlawful Detainer	UD	43	▼	-14.0%	-7
	Other	OT	26	▼	+4.0%	+1
	Preliminary Protective Order	PP	17	A	+21.4%	+3
	Abstract	AJ	11	A	+1,000.0%	+10
	Admin License	AL	9	A	+28.6%	+2
	Protective Order	PO	9	▼	-47.1%	-8
	Detinue	DT	8	▼	-61.9%	-13
	Interrogatory	IN	2	A	-	+2
	Impoundment	IM	1	▼	-85.7%	-6
	Show Cause	SC	1	A	-	+1
	Capias	CA	0	▼	-100.0%	-1
	Counterclaim	CC	0	▼	-100.0%	-2
	Motion for Judgment	MJ	0	▼	-100.0%	-1
	Overweight	OC	0	▼	-100.0%	-3
	Restricted Operators License	RL	0	▼	-100.0%	-1
	Tenants Assertion	TA	0	▼	-100.0%	-1
	Total		840	A	16.2%	+117
Civil	Temporary Detention Order	TD	14	▼	-39.1%	-9
Commitments	Emergency Custody Order	EC	4	▼	-42.9%	-3
com munients	Total		18	▼	-40.0%	-12
	GRAND TOTAL		3,872			

Category	Summary	Change	% Change	Absolute Change
Felony	177	A	+129.9%	+100
Garnishment	285	A	+1.1%	+3
General Civil	439	▼	+38.1%	+121
Infraction/Civil Violation	2,014	A	-5.6%	-120
Landlord /Tenant	43	▼	-15.7%	-8
Misdemeanor	776	▼	-12.2%	-108
Othor	112	A	, E 70/	1.6

^{*} Compared to same time period as previous year

^{**} Case Type Categories are defined in the 2017 Virginia Judicial Workload Assessment

January 2025 thru March 2025 Filings (Compared to January 2024 thru March 2024)

Accomack
District: 32 FIPS: 001

 Protective Orders
 26
 ▼ -16.1%

 GRAND TOTAL
 3,872
 ▼ -0.3%
 -1

^{*} Compared to same time period as previous year

^{**} Case Type Categories are defined in the 2017 Virginia Judicial Workload Assessment

Northampton
District: 32 FIPS: 131

January 2025 thru March 2025 Filings (Compared to January 2024 thru March 2024)

2025 Overall GRAND TOTAL	Distribution of Caseload			Change*		Percentage (%) of Caselo	Percentage (%) of Caseload	
5,521 -1,867	Criminal	96	2%	-41.5% ▼	-68	Criminal	2024 2.2%	2025 1.7%
2025	Traffic Civil	5,244 178	95% 3%	-25.1% ▼ -19.1% ▼	-1,758 -42	Traffic Civil	94.8% 3.0%	95.0% 3.2%
2024	Civil Commitments	3	0%	50.0% ▲	+1	Civil Commitments	0.0%	0.1%
	GRAND TOTAL	5,521	100%	-25.3% ▼	-1,867	GRAND TOTAL	100%	100%

Filings by Division & Code

Division	Case Type Description	Code	Summary	Change	% Change	Absolute Change
Criminal	Misdemeanor	M	52	▼	-46.9%	-46
Criminai	Felony	F	24	▼	-53.8%	-28
	Show Cause	SC	11	A	+57.1%	+4
	Capias	CA	7	A	+133.3%	+4
	Civil Violation	CV	2	▼	-50.0%	-2
	Total		96	▼	-41.5%	-68
Traffic	Infraction	I	4,405	▼	-25.5%	-1,508
Hailic	Misdemeanor	M	822	▼	-22.7%	-242
	Capias	CA	13	▼	-40.9%	-9
	Felony	F	2	A	+100.0%	+1
	Show Cause	SC	2	\leftrightarrow		-
	Total		5,244	▼	-25.1%	-1,758
Civil	Warrant in Debt	WD	94	A	+5.6%	+5
CIVII	Garnishment	GA	44	▼	-25.4%	-15
	Other	OT	15	▼	-28.6%	-6
	Unlawful Detainer	UD	13	▼	-43.5%	-10
	Preliminary Protective Order	PP	5	▼	-16.7%	-1
	Protective Order	PO	4	\leftrightarrow		-
	Admin License	AL	2	▼	-66.7%	-4
	Abstract	AJ	1	▼	-66.7%	-2
	Detinue	DT	0	▼	-100.0%	-6
	Impoundment	IM	0		-100.0%	-3
	Total		178	▼	-19.1%	-42
Civil	Temporary Detention Order	TD	3	A	+200.0%	+2
Commitments	Emergency Custody Order	EC	0	▼	-100.0%	-1
Commitments	Total		3	A	50.0%	+1
	GRAND TOTAL		5,521	▼	-25.3%	-1,867

Category	Summary	Change	% Change	Absolute Change
Felony	26	A	-50.9%	-27
Garnishment	44	▼	-25.4%	-15
General Civil	94	▼	-3.1%	-3
Infraction/Civil Violation	4,407	▼	-25.5%	-1,510
Landlord /Tenant	13	▼	-43.5%	-10
Misdemeanor	874	▼	-24.8%	-288
Other	54	▼	-19.4%	-13
Protective Orders	9	▼	-10.0%	-1
GRAND TOTAL	5,521	▼	-25.3%	-1,867

^{*} Compared to same time period as previous year

^{**} Case Type Categories are defined in the 2017 Virginia Judicial Workload Assessment