January 2024 thru December 2024 Filings (Compared to January 2023 thru December 2023)



Filings by Division & Code

Division	Case Type Description	Code	Summary	Change	% Change	Absolute Change
Adult	Misdemeanor	CM	49,948		+1.4%	+686
	Show Cause	SC	39,924	▲	+16.4%	+5,621
	Civil Support	VS	39,533	_	+0.1%	+27
	Other	OT	38,247		-3.7%	-1,467
	Family Abuse - Protective Order	FP	16,809	•	-0.6%	-105
	Felony	CF	16,335	_	+4.7%	+738
	Capias	CA	12,129		-4.3%	-550
	Remand Support	RS	3,213	<u> </u>	-19.9%	-797
	Motion - Protective Order	MP	2,315	<u> </u>	-0.5%	-12
	Non-Family Abuse Protective Order	AP	1,350	•	-12.4%	-191
	Violation of Protective Order	PV	1,086	_	+4.4%	+46
	Protective Order	PC	184	•	-8.5%	-17
	Restricted License for Non-Support	SL	179		+16.2%	+25
	Violation Family Abuse Protective Order	PS	78		+59.2%	+29
	Bond Forfeiture	BF	67	•	-33.0%	-33
	Criminal Support	CS	13	•	-56.7%	-17
	Emergency Custody Order	EC	9		+350.0%	+7
	Return of Desposit (Bondsman)	RD	7	A	+75.0%	+3
	Emergency Substantial Risk Order	SR	2	•	-50.0%	-2
	Mental Commitment	MC	1	\leftrightarrow		-
	Temporary Detention Order	TD	0		-100.0%	-3
	Total		221,429		1.8%	+3,988
uvenile	Custody Visitation	CV	113,508	•	-4.0%	-4,788
uvenne	Misdemeanor	DM	22,295		+4.4%	+947
	Traffic	Т	10,668	▼	-4.5%	-499
	Felony	DF	7,807	•	-5.0%	-412
	Abuse and Neglect	AN	5,174	▼	-0.9%	-49
	Status	ST	5,086	•	-13.2%	-775
	Remand Custody	RC	4,619	•	-18.5%	-1,046
	Permanency Planning	PH	4,284		+4.7%	+193
	Remand Visitation	RV	4,162	•	-18.7%	-959
	Foster Care Review	FC	3,947		+4.9%	+186
	Paternity	PT	3,546	▼	-1.8%	-66
	Truancy	TR	2,564		+0.7%	+18
	Initial Foster Care	IF	2,320		+11.9%	+246
	Motion - Protective Order	MP	1,950		+10.0%	+177
	Terminate Parental Rights	TP	1,906		+4.0%	+74
	Show Cause	SC	1,674	-	+5.9%	+93
	Non-Family Abuse Protective Order	AP	1,596	-	+4.0%	+61
	Special Immigrant Juvenile Status	SI	1,596		+56.5%	+576
	Temporary Detention Order	TD	1,463	-	-10.4%	-169
	Child In Need of Services	CS			+2.4%	+32
	Mental Commitment	MC	1,365		-6.6%	-62
			879			
	Civil Violation		864	•	-4.3%	-39
	Voluntary Continuing Services and Support	-	648		+19.6%	+106
	Other	OT	622	A	+13.1%	+72
	Emergency Custody Order	EC	612	•	-15.2%	-110
	Entrustment	ET	421		+35.4%	+110
	Relief of Custody	CR	373	•	-0.5%	-2
	Capias	CA	333	•	-7.5%	-27
	Child at Risk	RI	250		+0.8%	+2

* Compared to same time period as previous year

** Case Type Categories are defined in the 2017 Virginia Judicial Workload Assessment

January 2024 thru December 2024 Filings (Compared to January 2023 thru December 2023)

			Summary	Change	% Change	Absolute Change
Juvenile	Family Abuse - Protective Order	FP	193		+28.7%	+43
Juvenne	Emancipation	EP	44	•	-21.4%	-12
	Juvenile Support	JS	15		+25.0%	+3
	Restoration of Parental Rights	RR	13		+225.0%	+9
	Violation Family Abuse Protective Order	PS	13		+225.0%	+9
	Protective Order	PC	7	▼	-58.8%	-10
	Violation of Protective Order	PV	4	▼	-20.0%	-1
	Restricted Operators License	RL	3	•	-40.0%	-2
	Qualified Residential Treatment	QR	2		-98.7%	-149
	Total		206,826	•	-2.9%	-6,220
	GRAND TOTAL		428,255	•	-0.5%	-2,232

Filings by Major Case Category**

Category	Summary	Change	% Change	Absolute Change
Adult Criminal	102,679		+1.9%	+1,906
Child Dependency	19,325	▼	+3.9%	+717
Child in Need of Services/Supervision	4,120		+2.0%	+81
Custody and Visitation	117,067	•	-4.0%	-4,861
Delinquency	31,929		+1.8%	+575
Juvenile Miscellaneous	5,143	A	-13.2%	-779
New to Workload Study	2,462	A	+27.8%	+535
Other	53,834	A	-7.8%	-4,530
Protective Orders	24,213	A	-0.1%	-27
Support	56,812	A	+8.9%	+4,652
Traffic	10,671	•	-4.5%	-501
GRAND TOTAL	428,255	•	-0.5%	-2,232

* Compared to same time period as previous year

The data reported reflect the case management system. The case types reported may not necessitate judicial involvement. 3/5/2025 1:02:45PM

Virginia

January 2024 thru December 2024 Filings (Compared to January 2023 thru December 2023)



Filings by Division & Code

Division	Case Type Description	Code	Summary	Change	% Change	Absolute Change
Adult	Misdemeanor	СМ	1,920		+6.1%	+111
Adult	Show Cause	SC	1,586	▲	+6.1%	+91
	Civil Support	VS	1,443	▼	-5.3%	-80
	Other	ОТ	1,222	▼	+9.1%	+102
	Remand Support	RS	490		+11.6%	+51
	Family Abuse - Protective Order	FP	470	▼	-12.6%	-68
	Felony	CF	454	•	-19.9%	-113
	Capias	CA	365	•	-9.4%	-38
	Non-Family Abuse Protective Order	AP	169		+34.1%	+43
	Motion - Protective Order	MP	72	•	-4.0%	-3
	Violation Family Abuse Protective Order	PS	23		+1,050.0%	+21
	Violation of Protective Order	PV	17	•	-32.0%	-8
	Restricted License for Non-Support	SL	4		-	+4
	Protective Order	PC	0	▼	-100.0%	-1
	Total		8,235		1.4%	+112
Juvenile	Custody Visitation	CV	4,617	•	-7.5%	-375
	Remand Custody	RC	421		+6.0%	+24
	Misdemeanor	DM	385	•	-2.8%	-11
	Remand Visitation	RV	251		+7.7%	+18
	Felony	DF	242	•	-19.3%	-58
	Traffic	Т	137		+42.7%	+41
	Truancy	TR	111		+12.1%	+12
	Non-Family Abuse Protective Order	AP	107		+4.9%	+5
	Paternity	PT	88	•	-25.4%	-30
	Other	ОТ	42		+5.0%	+2
	Permanency Planning	PH	41	•	-22.6%	-12
	Abuse and Neglect	AN	36	A	+38.5%	+10
	Foster Care Review	FC	30	•	-16.7%	-6
	Show Cause	SC	30	•	-26.8%	-11
	Mental Commitment	MC	27	A	+58.8%	+10
	Temporary Detention Order	TD	24		+14.3%	+3
	Motion - Protective Order	MP	20		+11.1%	+2
	Emergency Custody Order	EC	17	•	-51.4%	-18
	Status	ST	17		+30.8%	+4
	Initial Foster Care	IF	16	•	-27.3%	-6
	Child In Need of Services	CS	15	•	-6.3%	-1
	Relief of Custody	CR	15		+275.0%	+11
	Special Immigrant Juvenile Status	SI	14		+55.6%	+5
	Entrustment	ET	9		-	+9
	Terminate Parental Rights	TP	6	▼	-72.7%	-16
	Voluntary Continuing Services and Support A	Agreen VA	6	A	+50.0%	+2
	Civil Violation	CI	3	•	-62.5%	-5
	Violation Family Abuse Protective Order	PS	2		-	+2
	Family Abuse - Protective Order	FP	1	▼	-80.0%	-4
	Juvenile Support	JS	1		-	+1
	Capias	CA	0	•	-100.0%	-1
	Total		6,731	•	-5.5%	-393
	GRAND TOTAL		14,966	•	-1.8%	-281

* Compared to same time period as previous year

** Case Type Categories are defined in the 2017 Virginia Judicial Workload Assessment

The data reported reflect the case management system. The case types reported may not necessitate judicial involvement. 3/5/2025 1:02:45PM

FIPS: 550

District: 1

January 2024 thru December 2024 Filings (Compared to January 2023 thru December 2023)

Chesapeake

District: 1 FIPS: 550

Filings by Major Case Category**				
Category	Summary	Change	% Change	Absolute Change
Adult Criminal	3,911		+1.6%	+60
Child Dependency	159		-4.8%	-8
Child in Need of Services/Supervision	128	▼	+7.6%	+9
Custody and Visitation	4,705	•	-7.9%	-406
Delinquency	657		-10.4%	-76
Juvenile Miscellaneous	17		+30.8%	+4
New to Workload Study	17	\blacksquare		0
Other	2,494		+8.3%	+192
Protective Orders	839	•	-2.9%	-25
Support	1,902		-3.6%	-72
Traffic	137		+42.7%	+41
GRAND TOTAL	14,966	▼	-1.8%	-281

* Compared to same time period as previous year

January 2024 thru December 2024 Filings (Compared to January 2023 thru December 2023)



Filings by Division & Code

Division	Case Type Description	Code	Crissian	Change	% Change	Absolute Change
	Misdemeanor	СМ	Summary 2,597	Change	% Change -4.5%	Absolute Change -121
Adult	Civil Support	VS	2,480	•	-13.2%	-377
	Show Cause	SC	2,400		+9.0%	+191
	Other	от	2,189	—	-13.1%	-331
	Family Abuse - Protective Order	FP	895	•	-4.9%	-46
	Remand Support	RS	798	•	-4.9%	-40
	Felony	CF	599		+7.9%	-000 +44
		CA	582		-9.9%	-64
	Capias Motion - Protective Order	MP			+13.4%	+16
	Non-Family Abuse Protective Order	AP	135	-	-21.9%	-16
	Violation of Protective Order	PV	57		+125.0%	+25
			45			
	Bond Forfeiture	BF	10	•	-16.7%	-2
	Restricted License for Non-Support	SL	6	A	+100.0%	+3+3
	Return of Desposit (Bondsman)	RD	3	▲	-	+3
	Mental Commitment	MC	1	\Leftrightarrow	100.00/	-
	Criminal Support	CS	0		-100.0%	-1
	Protective Order	PC	0	<u> </u>	-100.0%	-3
	Violation Family Abuse Protective Order	PS	0		-100.0%	-1
	Total		12,719	V	-9.1%	-1,280
Juvenile	Custody Visitation	CV	6,346		-11.1%	-791
	Remand Visitation	RV	1,173		-37.8%	-712
	Remand Custody	RC	1,170	▼	-37.3%	-695
	Misdemeanor	DM	973	•	-1.4%	-14
	Traffic	Т	509		-7.5%	-41
	Felony	DF	372	▼	-18.2%	-83
	Abuse and Neglect	AN	340		+23.6%	+65
	Motion - Protective Order	MP	336		+1.5%	+5
	Paternity	PT	165		+32.0%	+40
	Permanency Planning	PH	154		+9.2%	+13
	Foster Care Review	FC	136		+4.6%	+6
	Show Cause	SC	105		+40.0%	+30
	Non-Family Abuse Protective Order	AP	104		+16.9%	+15
	Status	ST	97			-
	Initial Foster Care	IF	89		+8.5%	+7
	Terminate Parental Rights	ТР	56	▼	-44.6%	-45
	Truancy	TR	54		+92.9%	+26
	Child In Need of Services	CS	36	▲	+89.5%	+17
	Civil Violation	CI	29	▼	-6.5%	-2
	Other	ОТ	24		-22.6%	-7
	Special Immigrant Juvenile Status	SI	20	A	+233.3%	+14
	Relief of Custody	CR	14		+7.7%	+1
	Family Abuse - Protective Order	FP	11	▲	+37.5%	+3
	Voluntary Continuing Services and Support Agreem	VA	10	▼	-52.4%	-11
	Capias	CA	9	▼	-25.0%	-3
	Entrustment	ET	9	\leftrightarrow		-
	Mental Commitment	MC	8	▼	-33.3%	-4
	Emancipation	EP	5	\checkmark	-28.6%	-2
	Temporary Detention Order	TD	2	▼	-71.4%	-5
	Juvenile Support	JS	1		-	+1
	Violation Family Abuse Protective Order	PS	1	\Leftrightarrow		-
	Emergency Custody Order	EC	0	•	-100.0%	-2

* Compared to same time period as previous year

** Case Type Categories are defined in the 2017 Virginia Judicial Workload Assessment

The data reported reflect the case management system. The case types reported may not necessitate judicial involvement. 3/5/2025 1:02:45PM

District: 2 FIPS: 810

January 2024 thru December 2024 Filings (Compared to January 2023 thru December 2023)

Virginia Beach 0

-			
District:	2	FIPS:	810

			Summary	Change	% Change	Absolute Change
Juvenile	Qualified Residential Treatment	QR	0	▼	-100.0%	-1
Juvenne	Violation of Protective Order	PV	0	▼	-100.0%	-1
	Total		12,358	•	-15.0%	-2,176
	GRAND TOTAL		25,077	▼	-12.1%	-3,456

Filings by Major Case Category**

Category	Summary	Change	% Change	Absolute Change
Adult Criminal	5,509	•	-1.4%	-79
Child Dependency	808	▼	+4.5%	+35
Child in Need of Services/Supervision	115	A	+76.9%	+50
Custody and Visitation	6,511	A	-10.3%	-751
Delinquency	1,435	•	-5.2%	-78
Juvenile Miscellaneous	102		-1.9%	-2
New to Workload Study	49		+32.4%	+12
Other	5,368		-30.5%	-2,353
Protective Orders	1,538	A	-1.5%	-23
Support	3,133		-6.7%	-226
Traffic	509	•	-7.5%	-41
GRAND TOTAL	25,077	•	-12.1%	-3,456

* Compared to same time period as previous year

January 2024 thru December 2024 Filings (Compared to January 2023 thru December 2023)



Filings by Division & Code

	GRAND TOTAL		9,036	•	-1.2%	-1
	Total		3,450	•	-3.5%	-1
	Juvenile Support	JS	0	▼	-100.0%	
	Truancy	TR	1	$\stackrel{\bullet}{\Leftrightarrow}$	50.070	
	Relief of Custody	CR	ے 1		-60.0%	
	Motion - Protective Order Other	OT	2	♥	-60.0%	
	Civil Violation	CI MP	2	\Leftrightarrow	-33.3%	
	Voluntary Continuing Services and Support	-	3	•	-25.0%	
	Mental Commitment	MC	5		-28.6%	
	Temporary Detention Order	TD	7	_	+16.7%	
	Initial Foster Care	IF	10		+42.9%	
	Foster Care Review	FC	11	•	-21.4%	
	Child In Need of Services	CS	14		+180.0%	
	Abuse and Neglect	AN	14	A	+600.0%	
	Family Abuse - Protective Order	FP	16		+220.0%	
	Show Cause	SC	19		+90.0%	
	Emergency Custody Order	EC	19		+46.2%	
	Terminate Parental Rights	ТР	22		+1,000.0%	
	Permanency Planning	PH	22	A	+10.0%	
	Traffic	Т	33	▼	-21.4%	
	Status	ST	46	_	+17.9%	
	Non-Family Abuse Protective Order	AP	46		+4.5%	
	Remand Visitation	RV	90	• •	-18.2%	
	Remand Custody	RC	90	• •	-18.2%	
	Felony	DF	105		-38.6%	
	Paternity	PT	283		+20.9%	
uvenile	Misdemeanor	DM	2,476 283	•	+26.9%	
	Custody Visitation	CV			-5.6%	
	Total		5,586	_	0.3%	
	Protective Order	PC	0		-100.0%	
	Return of Desposit (Bondsman)	RD	1		-	
	Bond Forfeiture	BF	5		+23.0%	
	Violation of Protective Order	PV	6		+20.0%	
	Restricted License for Non-Support	MP SL	51		-17.7%	
	Remand Support Motion - Protective Order	RS	66	•	-14.3% -17.7%	
	Non-Family Abuse Protective Order	AP	72		-28.0%	
	Felony	CF	271		-32.3%	
	Capias	CA	317	_	+5.0%	
	Family Abuse - Protective Order	FP	385		+25.4%	
	Civil Support	VS	944		-7.3%	
	Other	ОТ	1,008		-5.3%	
Addit	Misdemeanor	CM	1,215	•	-3.7%	
Adult	Show Cause	SC	1,244		+28.8%	+

* Compared to same time period as previous year

** Case Type Categories are defined in the 2017 Virginia Judicial Workload Assessment

The data reported reflect the case management system. The case types reported may not necessitate judicial involvement. 3/5/2025 1:02:45PM

Portsmouth

District: 3 FIPS: 740

January 2024 thru December 2024 Filings (Compared to January 2023 thru December 2023)

Portsmouth

District: 3 FIPS: 740


Filings by Major Case Category**				
Category	Summary	Change	% Change	Absolute Change
Adult Criminal	2,633		-1.2%	-32
Child Dependency	83		+62.7%	+32
Child in Need of Services/Supervision	15		+114.3%	+8
Custody and Visitation	2,587		-5.1%	-140
Delinquency	407		+1.0%	+4
Juvenile Miscellaneous	46		+17.9%	+7
New to Workload Study	2	•	-33.3%	-1
Other	1,288	A	-7.5%	-104
Protective Orders	572		+10.0%	+52
Support	1,370	▼	+5.8%	+75
Traffic	33	•	-21.4%	-9
GRAND TOTAL	9,036	•	-1.2%	-108

* Compared to same time period as previous year

January 2024 thru December 2024 Filings (Compared to January 2023 thru December 2023)



District: 4



Filings by Division & Code

Division	Case Type Description	Code	Summary	Change	% Change	Absolute Change
Adult	Misdemeanor	CM	2,617	A	+11.1%	+261
Addit	Other	ОТ	2,268		+15.2%	+299
	Civil Support	VS	1,778	A	+9.1%	+148
	Show Cause	SC	1,442		+27.8%	+314
	Family Abuse - Protective Order	FP	714		+7.4%	+49
	Capias	CA	587		+10.1%	+54
	Felony	CF	513		-6.6%	-36
	Remand Support	RS	77		+1.3%	+1
	Non-Family Abuse Protective Order	AP	51		+6.3%	+3
	Motion - Protective Order	MP	48		-7.7%	-4
	Protective Order	PC	20	<u> </u>	+122.2%	+11
	Violation of Protective Order	PV	19	•	-29.6%	-8
	Violation Family Abuse Protective Order	PS	1		-	+1
	Bond Forfeiture	BF	0	•	-100.0%	-2
	Criminal Support	CS	0	•	-100.0%	-1
	Total		10,135		12.1%	+1,090
Juvenile	Custody Visitation	CV	4,059		+4.7%	+184
Javenne	Misdemeanor	DM	571	A	+17.2%	+84
	Abuse and Neglect	AN	360	A	+55.2%	+128
	Felony	DF	244	•	-41.6%	-174
	Permanency Planning	PH	201	•	-4.7%	-10
	Mental Commitment	MC	172	A	+16.2%	+24
	Foster Care Review	FC	166	A	+24.8%	+33
	Status	ST	153	A	-7.3%	-12
	Paternity	PT	138	▲	+4.5%	+6
	Non-Family Abuse Protective Order	AP	137	A	+52.2%	+47
	Initial Foster Care	IF	121		+21.0%	+21
	Remand Visitation	RV	106	•	-6.2%	-7
	Remand Custody	RC	104	•	-8.0%	-9
	Other	ОТ	98		+66.1%	+39
	Traffic	Т	82	•	-20.4%	-21
	Show Cause	SC	79		+79.5%	+35
	Terminate Parental Rights	TP	77		+30.5%	+18
	Motion - Protective Order	MP	48		+33.3%	+12
	Child In Need of Services	CS	44	A	+91.3%	+21
	Emergency Custody Order	EC	41		+57.7%	+15
	Relief of Custody	CR	35	\Leftrightarrow		-
	Temporary Detention Order	TD	31		+14.8%	+4
	Special Immigrant Juvenile Status	SI	15		+1,400.0%	+14
	Family Abuse - Protective Order	FP	12		+50.0%	+4
	Voluntary Continuing Services and Support	Agreen VA	11	•	-15.4%	-2
	Capias	CA	3	A	+200.0%	+2
	Emancipation	EP	3	\Leftrightarrow		-
	Truancy	TR	3		+200.0%	+2
	Juvenile Support	JS	1			+1
	Total		7,115		6.9%	+459
	GRAND TOTAL		17,250		9.9%	+1,549

* Compared to same time period as previous year

** Case Type Categories are defined in the 2017 Virginia Judicial Workload Assessment

January 2024 thru December 2024 Filings (Compared to January 2023 thru December 2023)

District: 4 FIPS: 710

Norfolk

Filings by Major Case Category**				
Category	Summary	Change	% Change	Absolute Change
Adult Criminal	4,648		+10.6%	+445
Child Dependency	971		+24.0%	+188
Child in Need of Services/Supervision	93		+132.5%	+53
Custody and Visitation	4,197		+4.7%	+190
Delinquency	851		-8.9%	-83
Juvenile Miscellaneous	156	A	-7.1%	-12
New to Workload Study	15		+1,400.0%	+14
Other	2,897		+14.5%	+366
Protective Orders	1,010		+12.3%	+111
Support	2,330		+14.7%	+298
Traffic	82	•	-20.4%	-21
GRAND TOTAL	17,250		9.9%	+1,549

* Compared to same time period as previous year

January 2024 thru December 2024 Filings (Compared to January 2023 thru December 2023)



District: 5 FIPS: 620

2024 Overall GRAND TOTAL Distribution of Caseload		Change*		Percentage (%) of Caseload					
1,001	+14 1.4%	Adult Juvenile	517 484	52% 48%	1.0% ▲ 1.9% ▲	+5 +9	Adult Juvenile	<u>2023</u> 51.9% 48.1%	<u>2024</u> 51.6% 48.4%
2024 2023	\uparrow	GRAND TOTAL	1,001	100%	1.4% ▲	+14	GRAND TOTAL	100%	100%

Filings by Division & Code

Division	Case Type Description	Code	Summary	Change	% Change	Absolute Change
	Misdemeanor	СМ	158		+9.0%	+13
Adult	Other	ОТ	105	▼	+4.0%	+4
	Show Cause	SC	75	A	-5.1%	-4
	Civil Support	VS	63	▼	-25.9%	-22
	Felony	CF	50		+35.1%	+13
	Capias	CA	37		+15.6%	+5
	Family Abuse - Protective Order	FP	20	▼	-9.1%	-2
	Remand Support	RS	5		+150.0%	+3
	Violation of Protective Order	PV	2		-	+2
	Motion - Protective Order	MP	1	▼	-80.0%	-4
	Non-Family Abuse Protective Order	AP	1	•	-50.0%	-1
	Violation Family Abuse Protective Order	PS	0	▼	-100.0%	-2
	Total		517		1.0%	+5
Juvenile	Custody Visitation	CV	211	•	-19.8%	-52
Juvenne	Misdemeanor	DM	102		+54.5%	+36
	Status	ST	26		+766.7%	+23
	Felony	DF	20	▼	-16.7%	-4
	Truancy	TR	20		+400.0%	+16
	Permanency Planning	PH	17	•	-5.6%	-1
	Foster Care Review	FC	15		+36.4%	+4
	Abuse and Neglect	AN	12	•	-52.0%	-13
	Terminate Parental Rights	TP	8		+300.0%	+6
	Civil Violation	CI	7		+250.0%	+5
	Paternity	PT	7		+40.0%	+2
	Remand Custody	RC	6	\Leftrightarrow		-
	Remand Visitation	RV	6		+20.0%	+1
	Traffic	Т	6	•	-60.0%	-9
	Non-Family Abuse Protective Order	AP	4		+300.0%	+3
	Show Cause	SC	4		+100.0%	+2
	Emergency Custody Order	EC	3		+50.0%	+1
	Child In Need of Services	CS	2		-	+2
	Other	OT	2		-	+2
	Temporary Detention Order	TD	2	•	-71.4%	-5
	Initial Foster Care	IF	1	•	-85.7%	-6
	Mental Commitment	MC	1		-	+1
	Relief of Custody	CR	1		-	+1
	Voluntary Continuing Services and Support	Agreen VA	1	\leftrightarrow		-
	Family Abuse - Protective Order	FP	0	▼	-100.0%	-1
	Motion - Protective Order	MP	0	•	-100.0%	-4
	Qualified Residential Treatment	QR	0	▼	-100.0%	-1
	Total		484		1.9%	+9
	GRAND TOTAL		1,001		1.4%	+14

Filings by Major Case Category**

Category	Summary	Change	% Change	Absolute Change
Adult Criminal	305		+7.4%	+21
Child Dependency	55	A	-15.4%	-10

* Compared to same time period as previous year

** Case Type Categories are defined in the 2017 Virginia Judicial Workload Assessment

January 2024 thru December 2024 Filings (Compared to January 2023 thru December 2023)

Franklin City District: 5 FIPS: 620

Child in Need of Services/Supervision	26		+550.0%	+22
Custody and Visitation	218	A	-18.7%	-50
Delinquency	122	▼	+32.6%	+30
Juvenile Miscellaneous	26		+766.7%	+23
New to Workload Study	7		+250.0%	+5
Other	130	A	+5.7%	+7
Protective Orders	26	•	-25.7%	-9
Support	80	A	-16.7%	-16
Traffic	6	•	-60.0%	-9
GRAND TOTAL	1,001	A	1.4%	+14

* Compared to same time period as previous year

January 2024 thru December 2024 Filings (Compared to January 2023 thru December 2023)



Filings by Division & Code

Division	Core Turne Description	Code	6	Channel	0/ 61	
Division	Case Type Description		Summary	Change	% Change	Absolute Change
Adult	Show Cause	SC	197		+17.3%	+29
	Misdemeanor	CM	194		-14.9%	-34
	Civil Support	VS	180	•	-3.2%	-6
	Other	OT	127	▲	+5.0%	+6
	Family Abuse - Protective Order	FP	91	_	+28.2%	+20
	Felony	CF	69	•	-4.2%	-3
	Capias	CA	49	A	-12.5%	-7
	Remand Support	RS	32		+88.2%	+15
	Motion - Protective Order	MP	16		+45.5%	+5
	Non-Family Abuse Protective Order	AP	9		+350.0%	+7
	Violation Family Abuse Protective Order	PS	3		-	+3
	Violation of Protective Order	PV	1	\Leftrightarrow		-
	Protective Order	PC	0	•	-100.0%	-1
	Total		968		3.6%	+34
Juvenile	Custody Visitation	CV	478		-15.7%	-89
Javenne	Misdemeanor	DM	47	•	-7.8%	-4
	Traffic	Т	47	•	-4.1%	-2
	Remand Custody	RC	44		+33.3%	+11
	Remand Visitation	RV	43		+30.3%	+10
	Paternity	PT	18	A	+63.6%	+7
	Truancy	TR	16		+14.3%	+2
	Felony	DF	13	▲	+8.3%	+1
	Abuse and Neglect	AN	9	\Leftrightarrow		-
	Foster Care Review	FC	8		+100.0%	+4
	Show Cause	SC	7		+250.0%	+5
	Temporary Detention Order	TD	7	•	-30.0%	-3
	Initial Foster Care	IF	6	A	+20.0%	+1
	Permanency Planning	PH	6	•	-57.1%	-8
	Status	ST	6	•	-40.0%	-4
	Terminate Parental Rights	TP	6	A	+50.0%	+2
	Voluntary Continuing Services and Suppor	t Agreen VA	4		-	+4
	Emergency Custody Order	EC	3		+200.0%	+2
	Non-Family Abuse Protective Order	AP	3	▲	+50.0%	+1
	Child In Need of Services	CS	1	\Leftrightarrow		-
	Family Abuse - Protective Order	FP	1		-	+1
	Relief of Custody	CR	1	•	-50.0%	-1
	Capias	CA	0	•	-100.0%	-1
	Total		774	•	-7.3%	-61
	GRAND TOTAL		1,742	•	-1.5%	-27

Filings by Major Case Category**

Category	Summary	Change	% Change	Absolute Change
Adult Criminal	448		-4.7%	-22
Child Dependency	40		+5.3%	+2
Child in Need of Services/Supervision	18	A	+20.0%	+3
Custody and Visitation	496		-14.2%	-82
Delinquency	66			0

* Compared to same time period as previous year

** Case Type Categories are defined in the 2017 Virginia Judicial Workload Assessment

The data reported reflect the case management system. The case types reported may not necessitate judicial involvement. 3/5/2025 1:02:45PM

Isle of Wight District: 5 FIPS: 093

January 2024 thru December 2024 Filings (Compared to January 2023 thru December 2023)

Isle of Wight District: 5 FIPS: 093

Juvenile Miscellaneous	6	•	-40.0%	-4
Other	256		+19.1%	+41
Protective Orders	120	A	+39.5%	+34
Support	245	A	+1.2%	+3
Traffic	47	▼	-4.1%	-2
GRAND TOTAL	1,742	•	-1.5%	-27

* Compared to same time period as previous year

** Case Type Categories are defined in the 2017 Virginia Judicial Workload Assessment

January 2024 thru December 2024 Filings (Compared to January 2023 thru December 2023)

Southampton

District: 5 FIPS: 175

2024 Overall GRAND TOTAL		Distribution of Caseload		Change*		Percentage (%) of Caseload				
	952	+40 4.4%	Adult Juvenile	530 422	56% 44%	6.9% ▲ 1.4% ▲	+34 +6	Adult Juvenile	<u>2023</u> 54.4% 45.6%	<u>2024</u> 55.7% 44.3%
2024 2 023		↑	GRAND TOTAL	952	100%	4.4% ▲	+40	GRAND TOTAL	100%	100%

Filings by Division & Code

Division	Case Type Description	Code	Summary	Change	% Change	Absolute Change
Adult	Show Cause	SC	119		+38.4%	+33
Auun	Misdemeanor	CM	114		+11.8%	+12
	Civil Support	VS	85	•	-13.3%	-13
	Other	ОТ	85	•	-2.3%	-2
	Felony	CF	36		+9.1%	+3
	Family Abuse - Protective Order	FP	32	▼	-5.9%	-2
	Remand Support	RS	22		+100.0%	+11
	Capias	CA	18	•	-40.0%	-12
	Motion - Protective Order	MP	7		+600.0%	+6
	Non-Family Abuse Protective Order	AP	6		+100.0%	+3
	Violation of Protective Order	PV	5	•	-28.6%	-2
	Violation Family Abuse Protective Order	PS	1	•	-75.0%	-3
	Total		530	A	6.9%	+34
Juvenile	Custody Visitation	CV	217	•	-14.2%	-36
Juvenne	Remand Custody	RC	41		+215.4%	+28
	Remand Visitation	RV	41		+215.4%	+28
	Misdemeanor	DM	40	•	-9.1%	-4
	Traffic	Т	26	•	-35.0%	-14
	Other	ОТ	7		+40.0%	+2
	Temporary Detention Order	TD	7		+16.7%	+1
	Non-Family Abuse Protective Order	AP	6		+50.0%	+2
	Abuse and Neglect	AN	5	•	-44.4%	-4
	Emergency Custody Order	EC	5		+66.7%	+2
	Paternity	PT	5	•	-28.6%	-2
	Family Abuse - Protective Order	FP	3		-	+3
	Foster Care Review	FC	3		+200.0%	+2
	Status	ST	3		-	+3
	Truancy	TR	3		-	+3
	Felony	DF	2	•	-83.3%	-10
	Permanency Planning	PH	2		-	+2
	Show Cause	SC	2		-	+2
	Child In Need of Services	CS	1	\Leftrightarrow		-
	Initial Foster Care	IF	1	\Leftrightarrow		-
	Motion - Protective Order	MP	1	•	-50.0%	-1
	Restoration of Parental Rights	RR	1		-	+1
	Civil Violation	CI	0		-100.0%	-1
	Relief of Custody	CR	0		-100.0%	-1
	Total		422	A	1.4%	+6
	GRAND TOTAL		952		4.4%	+40

Filings by Major Case Category**

Category	Summary	Change	% Change	Absolute Change
Adult Criminal	268	▼	+7.2%	+18
Child Dependency	11		-8.3%	-1
Child in Need of Services/Supervision	4		+300.0%	+3
Custody and Visitation	222	•	-14.6%	-38
Delinquency	44		-21.4%	-12

* Compared to same time period as previous year

** Case Type Categories are defined in the 2017 Virginia Judicial Workload Assessment

January 2024 thru December 2024 Filings (Compared to January 2023 thru December 2023)

Southampton District: 5 FIPS: 175

Juvenile Miscellaneous	3		-	+3
New to Workload Study	0	•	-100.0%	-1
Other	209	A	+51.4%	+71
Protective Orders	55		+25.0%	+11
Support	110	A		0
Traffic	26	•	-35.0%	-14
GRAND TOTAL	952	A	4.4%	+40

* Compared to same time period as previous year

** Case Type Categories are defined in the 2017 Virginia Judicial Workload Assessment

January 2024 thru December 2024 Filings (Compared to January 2023 thru December 2023)



Filings by Division & Code

Division	Cose Ture Description	Code	C	Ch.	0/ 61	
Division	Case Type Description	Code	Summary	Change	% Change	Absolute Change
Adult	Show Cause	SC VS	725		+6.5% +0.4%	+4
	Civil Support		704	-		-10
	Misdemeanor	СМ ОТ	564	•	-15.4% -31.1%	
	Other Family Abuse - Protective Order	FP	539		-31.1%	-24
	Family Abuse - Protective Order	CF	270	<u> </u>	+3.1%	-24
	Felony	CF	169	•	-12.4% -19.8%	-2
	Capias Demond Support	RS	130	•	-19.8%	-3 -16
	Remand Support Motion - Protective Order	MP	92	\Leftrightarrow	-03.370	-10
	Non-Family Abuse Protective Order		24	$\overline{\mathbf{V}}$	-76.0%	-1
		AP	6			
	Restricted License for Non-Support	SL	6	A	+500.0%	+
	Violation of Protective Order	PV	4	_	-	+-
	Total		3,233		-13.8%	-51
uvenile	Custody Visitation	CV	1,572	•	-2.5%	-41
avenne	Misdemeanor	DM	221	•	-24.6%	-72
	Remand Visitation	RV	139	▼	-53.8%	-16
	Remand Custody	RC	136	▼	-55.7%	-17
	Status	ST	83	V	+12.2%	+
	Felony	DF	64	•	-65.0%	-11
	Traffic	Т	50	•	-2.0%	-
	Emergency Custody Order	EC	38		-68.3%	-82
	Paternity	PT	38	•	-9.5%	
	Non-Family Abuse Protective Order	AP	37		+15.6%	+
	Temporary Detention Order	TD	34	•	-73.4%	-94
	Foster Care Review	FC	31		+138.5%	+18
	Permanency Planning	PH	24	•	-4.0%	-
	Initial Foster Care	IF	18		+100.0%	+
	Other	ОТ	12	•	-67.6%	-2
	Abuse and Neglect	AN	11	•	-8.3%	-
	Terminate Parental Rights	ТР	10	▼	-37.5%	-
	Capias	CA	6	•	-33.3%	-
	Show Cause	SC	6	A	+500.0%	+
	Mental Commitment	MC	5	▼	-50.0%	-
	Relief of Custody	CR	4	▼	-55.6%	-
	Voluntary Continuing Services and Support Agreer	r VA	4	▼	-50.0%	
Family Al	Family Abuse - Protective Order	FP	3	▼	-40.0%	-
	Child In Need of Services	CS	2		+100.0%	+
	Civil Violation	CI	1		-	+
	Child at Risk	RI	0	▼	-100.0%	-
	Total		2,549	▼	-22.9%	-75
	GRAND TOTAL		5,782	•	-18.0%	-1,272

Filings by Major Case Category**

Category	Summary	Change	% Change	Absolute Change
Adult Criminal	1,336		-10.6%	-159
Child Dependency	102	▼	+5.2%	+5
Child in Need of Services/Supervision	4		+300.0%	+3

* Compared to same time period as previous year

** Case Type Categories are defined in the 2017 Virginia Judicial Workload Assessment

The data reported reflect the case management system. The case types reported may not necessitate judicial involvement. 3/5/2025 1:02:45PM

District: 5 FIPS: 800

January 2024 thru December 2024 Filings (Compared to January 2023 thru December 2023)

Suffolk District: 5 FIPS: 800

Custody and Visitation	1,610	▼	-2.7%	-45
Delinquency	295	A	-39.3%	-191
Juvenile Miscellaneous	83	▼	+12.2%	+9
New to Workload Study	1		-	+1
Other	995	•	-48.6%	-942
Protective Orders	340	•	-2.3%	-8
Support	966		+6.2%	+56
Traffic	50	•	-2.0%	-1
GRAND TOTAL	5,782	•	-18.0%	-1,272


* Compared to same time period as previous year

** Case Type Categories are defined in the 2017 Virginia Judicial Workload Assessment

January 2024 thru December 2024 Filings (Compared to January 2023 thru December 2023)

Brunswick

District: 6 FIPS: 025



Filings by Division & Code

Division	Case Type Description	Code	Summary	Change	% Change	Absolute Change
Adult	Civil Support	VS	97		+16.9%	+14
Adult	Other	ОТ	92		+24.3%	+18
	Misdemeanor	CM	79	•	-14.1%	-13
	Show Cause	SC	76		+18.8%	+12
	Capias	CA	37		+32.1%	+9
	Family Abuse - Protective Order	FP	33	•	-21.4%	-9
	Felony	CF	31		+3.3%	+1
	Non-Family Abuse Protective Order	AP	5	A	-	+5
	Motion - Protective Order	MP	3	•	-25.0%	-1
	Emergency Substantial Risk Order	SR	1		-	+1
	Remand Support	RS	1	•	-75.0%	-3
	Restricted License for Non-Support	SL	1		-	+1
	Violation of Protective Order	PV	1		-	+1
	Protective Order	PC	0	•	-100.0%	-1
	Total		457		8.3%	+35
Juvenile	Custody Visitation	CV	206		+3.5%	+7
	Traffic	Т	65	A	+12.1%	+7
	Misdemeanor	DM	58	•	-36.3%	-33
	Abuse and Neglect	AN	34		+126.7%	+19
	Felony	DF	32		+220.0%	+22
	Non-Family Abuse Protective Order	AP	12		+300.0%	+9
	Show Cause	SC	8	•	-11.1%	-1
	Foster Care Review	FC	7		+133.3%	+4
	Paternity	PT	5		-16.7%	-1
	Terminate Parental Rights	ТР	5	A	+150.0%	+3
	Permanency Planning	PH	4	\Leftrightarrow		-
	Remand Custody	RC	4		-33.3%	-2
	Remand Visitation	RV	4	\Leftrightarrow		-
	Truancy	TR	3		-	+3
	Emergency Custody Order	EC	2		-	+2
	Initial Foster Care	IF	2	\Leftrightarrow		-
	Civil Violation	CI	1	•	-80.0%	-4
	Capias	CA	0		-100.0%	-1
	Child at Risk	RI	0	•	-100.0%	-1
	Other	OT	0	•	-100.0%	-1
	Relief of Custody	CR	0	•	-100.0%	-1
	Total		452		7.4%	+31
	GRAND TOTAL		909		7.8%	+66

Filings by Major Case Category**

Category	Summary	Change	% Change	Absolute Change
Adult Criminal	173		-6.5%	-12
Child Dependency	52		+85.7%	+24
Child in Need of Services/Supervision	3		+200.0%	+2
Custody and Visitation	211	▼	+2.9%	+6
Delinquency	98		-10.9%	-12
New to Workload Study	2	A	-60.0%	-3

* Compared to same time period as previous year

** Case Type Categories are defined in the 2017 Virginia Judicial Workload Assessment

January 2024 thru December 2024 Filings (Compared to January 2023 thru December 2023)

Brunswick District: 6 FIPS: 025

Other	103		+15.7%	+14
Protective Orders	53		+8.2%	+4
Support	149		+31.9%	+36
Traffic	65		+12.1%	+7
GRAND TOTAL	909	A	7.8%	+66

* Compared to same time period as previous year

** Case Type Categories are defined in the 2017 Virginia Judicial Workload Assessment

January 2024 thru December 2024 Filings (Compared to January 2023 thru December 2023)



Filings by Division & Code

	GRAND TOTAL		628	▼	-0.3%	-
	Total		259	▼	-14.5%	-4
	Truancy	TR	0	•	-100.0%	-
	Special Immigrant Juvenile Status	SI	0	•	-100.0%	-
	Show Cause	SC	0	•	-100.0%	-
	Remand Custody	RC	1	—	_	-
	Mental Commitment	MC	1		_	-
	Civil Violation	CI	2		+100.0%	
	Voluntary Continuing Services and Support A Temporary Detention Order	TD	3	\Leftrightarrow	+100.0%	
	Capias	CA	3		+200.0%	
	Initial Foster Care	IF	4	•	-55.6%	
	Child In Need of Services	CS	4	A		
	Permanency Planning	PH	8	•	-27.3%	
	Paternity	PT	11		+83.3%	
	Felony	DF	11	•	-35.3%	
	Traffic	Т	12	•	-47.8%	
	Terminate Parental Rights	TP	12		+500.0%	
	Foster Care Review	FC	12		+140.0%	
	Status	ST	14		-	
	Abuse and Neglect	AN	14		+180.0%	
wenne	Misdemeanor	DM	52	•	-14.8%	
uvenile	Custody Visitation	CV	94	▼	-38.6%	
	Total		369		12.8%	
	Violation Family Abuse Protective Order	PS	0	▼	-100.0%	
	Restricted License for Non-Support	SL	-	▼	-50.0%	
	Motion - Protective Order	MP	2	A	-	
	Non-Family Abuse Protective Order	AP	6		+200.0%	
	Family Abuse - Protective Order	FP	24	•	+16.7%	
	Capias	CA	24	-	-11.1%	
	Felony	CF	33		+32.0%	
	Civil Support	VS	58 49	•	-18.3%	
	Other	OT	75 58	×	+53.1% +1.8%	
Adult	Misdemeanor Show Cause	CM SC	100		+16.3%	
			100		10.000	

Filings by Major Case Category**

Category	Summary	Change	% Change	Absolute Change
Adult Criminal	189		+21.9%	+34
Child Dependency	53		+51.4%	+18
Child in Need of Services/Supervision	4		+100.0%	+2
Custody and Visitation	105		-34.0%	-54
Delinquency	66		-19.5%	-16
Juvenile Miscellaneous	14		-	+14
New to Workload Study	1			0
Other	62		+6.9%	+4

* Compared to same time period as previous year

** Case Type Categories are defined in the 2017 Virginia Judicial Workload Assessment

The data reported reflect the case management system. The case types reported may not necessitate judicial involvement. 3/5/2025 1:02:45PM

District: 6

January 2024 thru December 2024 Filings (Compared to January 2023 thru December 2023)

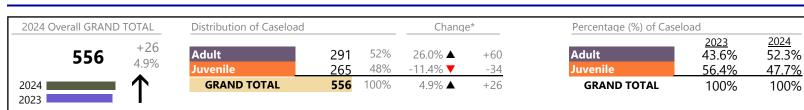
Emporia District: 6 FIPS: 595

Protective Orders	29 93	A	+45.0%	+9
Support Traffic	12	•	-2.1% -47.8%	-2
GRAND TOTAL	628	•	-0.3%	-2

* Compared to same time period as previous year

** Case Type Categories are defined in the 2017 Virginia Judicial Workload Assessment

January 2024 thru December 2024 Filings (Compared to January 2023 thru December 2023)



Filings by Division & Code

Division	Case Type Description	Code	Summary	Change	% Change	Absolute Change
Adult	Other	ОТ	67		+45.7%	+21
Auun	Show Cause	SC	56		+40.0%	+16
	Misdemeanor	CM	54		+74.2%	+23
	Civil Support	VS	52		+8.3%	+4
	Felony	CF	26	•	-3.7%	-1
	Family Abuse - Protective Order	FP	18		+63.6%	+7
	Capias	CA	16	•	-36.0%	-9
	Remand Support	RS	1		-	+1
	Restricted License for Non-Support	SL	1	\Leftrightarrow		-
	Non-Family Abuse Protective Order	AP	0	▼	-100.0%	-1
	Violation of Protective Order	PV	0	▼	-100.0%	-1
	Total		291		26.0%	+60
Juvenile	Custody Visitation	CV	108	•	-26.0%	-38
Juvenne	Misdemeanor	DM	49		+32.4%	+12
	Traffic	Т	24	▼	-4.0%	-1
	Felony	DF	21	A	+16.7%	+3
	Foster Care Review	FC	15	▼	-11.8%	-2
	Emergency Custody Order	EC	7	▼	-46.2%	-6
	Temporary Detention Order	TD	5	•	-28.6%	-2
	Abuse and Neglect	AN	4	\leftrightarrow		-
	Child In Need of Services	CS	4		+33.3%	+1
	Permanency Planning	PH	4	A	+33.3%	+1
	Status	ST	4		+100.0%	+2
	Truancy	TR	4		+300.0%	+3
	Non-Family Abuse Protective Order	AP	3		-	+3
	Remand Visitation	RV	3	A	-	+3
	Show Cause	SC	3		-	+3
	Initial Foster Care	IF	2	\Leftrightarrow		-
	Remand Custody	RC	2		-	+2
	Other	ОТ	1		-	+1
	Paternity	PT	1	•	-85.7%	-6
	Special Immigrant Juvenile Status	SI	1		-	+1
	Civil Violation	CI	Ö	—	-100.0%	-1
	Qualified Residential Treatment	QR	Ő	•	-100.0%	-1
	Terminate Parental Rights	TP	0	▼	-100.0%	-12
	Total		265	•	-11.4%	-34
	GRAND TOTAL		556		4.9%	+26

Filings by Major Case Category**

Category	Summary	Change	% Change	Absolute Change
Adult Criminal	130	▼	+22.6%	+24
Child Dependency	25	▼	-35.9%	-14
Child in Need of Services/Supervision	8		+100.0%	+4
Custody and Visitation	109	•	-28.8%	-44
Delinquency	73		+32.7%	+18
Juvenile Miscellaneous	5		+150.0%	+3
New to Workload Study	1			0
	5	▲ ▲	+150.0%	+3 (

* Compared to same time period as previous year

** Case Type Categories are defined in the 2017 Virginia Judicial Workload Assessment

The data reported reflect the case management system. The case types reported may not necessitate judicial involvement. 3/5/2025 1:02:45PM

Greensville

District: 6 FIPS: 081

January 2024 thru December 2024 Filings (Compared to January 2023 thru December 2023)

Greensville District: 6 FIPS: 081

Other	85		+28.8%	+19
Protective Orders	21		+75.0%	+9
Support	75		+11.9%	+8
Traffic	24	•	-4.0%	-1
GRAND TOTAL	556		4.9%	+26

January 2024 thru December 2024 Filings (Compared to January 2023 thru December 2023)



Filings by Division & Code

Division	Case Type Description	Code	Summary	Change	% Change	Absolute Change
Adult	Misdemeanor	CM	358		+23.0%	+67
Addit	Civil Support	VS	233		+10.4%	+22
	Show Cause	SC	202	•	-20.2%	-51
	Other	ОТ	144	•	-14.8%	-25
	Family Abuse - Protective Order	FP	131	•	-4.4%	-6
	Felony	CF	97		+21.3%	+17
	Capias	CA	95		+2.2%	+2
	Motion - Protective Order	MP	21		+133.3%	+12
	Violation of Protective Order	PV	10		+66.7%	+4
	Non-Family Abuse Protective Order	AP	2	▼	-71.4%	-5
	Violation Family Abuse Protective Order	PS	2		-	+2
	Bond Forfeiture	BF	1		-	+1
	Restricted License for Non-Support	SL	1	\Leftrightarrow		-
	Emergency Substantial Risk Order	SR	0	▼	-100.0%	-4
	Protective Order	PC	0	•	-100.0%	-1
	Remand Support	RS	Ő	▼.	-100.0%	-2
	Total		1,297		2.6%	+33
venile	Custody Visitation	CV	573	▼	-22.3%	-164
venne	Misdemeanor	DM	128	•	-2.3%	-3
	Felony	DF	67		+21.8%	+12
	Traffic	Т	63		+8.6%	+5
	Foster Care Review	FC	59		+13.5%	+7
	Abuse and Neglect	AN	25	•	-40.5%	-17
	Permanency Planning	PH	22	▼	-15.4%	-4
	Initial Foster Care	IF	17	\Leftrightarrow		-
	Show Cause	SC	15		+36.4%	+4
	Paternity	PT	13		+44.4%	+4
	Truancy	TR	13	•	-13.3%	-2
	Emergency Custody Order	EC	12		+9.1%	+1
	Non-Family Abuse Protective Order	AP	11	▼	-38.9%	-7
	Status	ST	11	•	-8.3%	-1
	Terminate Parental Rights	TP	11	•	-63.3%	-19
	Temporary Detention Order	TD	9		+28.6%	+2
	Mental Commitment	MC	7		+75.0%	+3
	Voluntary Continuing Services and Support A	Agreen VA	4		+100.0%	+2
	Capias	CA	3		+200.0%	+2
	Civil Violation	CI	3	•	-40.0%	-2
	Relief of Custody	CR	3	\leftrightarrow		-
	Other	ОТ	2		_	+2
	Remand Custody	RC	2	•	-33.3%	-1
	Remand Visitation	RV	2	•	-33.3%	-1
	Child In Need of Services	CS	-	\Leftrightarrow		-
	Family Abuse - Protective Order	FP	0	•	-100.0%	-2
	Motion - Protective Order	MP	0	•	-100.0%	-2
	Qualified Residential Treatment	QR	0		-100.0%	-3
	Special Immigrant Juvenile Status	SI	õ	•	-100.0%	-5
	Total		1,076	•	-14.9%	-189
			-	•	-6.2%	-156

* Compared to same time period as previous year

** Case Type Categories are defined in the 2017 Virginia Judicial Workload Assessment

The data reported reflect the case management system. The case types reported may not necessitate judicial involvement. 3/5/2025 1:02:45PM

Hopewell

District: 6 FIPS: 670

January 2024 thru December 2024 Filings (Compared to January 2023 thru December 2023)

Hopewell District: 6 FIPS: 670


Filings by Major Case Category**				
Category	Summary	Change	% Change	Absolute Change
Adult Criminal	679		+8.8%	+55
Child Dependency	141	•	-19.4%	-34
Child in Need of Services/Supervision	19	A	+18.8%	+3
Custody and Visitation	586		-21.4%	-160
Delinquency	208		+5.1%	+10
Juvenile Miscellaneous	12			0
New to Workload Study	3	•	-78.6%	-11
Other	177		-11.1%	-22
Protective Orders	165	•	-5.7%	-10
Support	320	A	+2.6%	+8
Traffic	63		+8.6%	+5
GRAND TOTAL	2,373	▼	-6.2%	-156

* Compared to same time period as previous year

January 2024 thru December 2024 Filings (Compared to January 2023 thru December 2023)

Prince George

District: 6 FIPS: 149



Filings by Division & Code

Division	Case Type Description	Code	Summary	Change	% Change	Absolute Change
Adult	Misdemeanor	СМ	258		+11.7%	+27
Adult	Other	ОТ	197		+69.8%	+81
	Civil Support	VS	175	•	-12.9%	-26
	Family Abuse - Protective Order	FP	134		+31.4%	+32
	Show Cause	SC	128		+15.3%	+17
	Felony	CF	82		+39.0%	+23
	Capias	CA	43	•	-25.9%	-15
	Motion - Protective Order	MP	14		+27.3%	+3
	Non-Family Abuse Protective Order	AP	9		+125.0%	+5
	Remand Support	RS	3		-	+3
	Protective Order	PC	0	▼	-100.0%	-2
	Total		1,043		16.5%	+148
Juvenile	Custody Visitation	CV	573	A	+7.3%	+39
Juvenne	Misdemeanor	DM	169	A	+43.2%	+51
	Traffic	Т	70		+11.1%	+7
	Felony	DF	61	•	-3.2%	-2
	Civil Violation	CI	19	A	+58.3%	+7
	Non-Family Abuse Protective Order	AP	19		-24.0%	-6
	Show Cause	SC	16		+77.8%	+7
	Foster Care Review	FC	14		+55.6%	+5
	Paternity	PT	8		+300.0%	+6
	Abuse and Neglect	AN	6	▼	-25.0%	-2
	Family Abuse - Protective Order	FP	6	•	-14.3%	-1
	Terminate Parental Rights	TP	6		-	+6
	Capias	CA	3	▼	-57.1%	-4
	Initial Foster Care	IF	3	•	-66.7%	-6
	Remand Custody	RC	3		-	+3
	Special Immigrant Juvenile Status	SI	3		-	+3
	Permanency Planning	PH	1	•	-83.3%	-5
	Remand Visitation	RV	1		-	+1
	Entrustment	ET	0	▼	-100.0%	-2
	Status	ST	0	•	-100.0%	-2
	Truancy	TR	0	•	-100.0%	-1
	Total		981		11.9 %	+104
	GRAND TOTAL		2,024		14.2%	+252

Filings by Major Case Category**

Category	Summary	Change	% Change	Absolute Change
Adult Criminal	489	▼	+11.6%	+51
Child Dependency	30		-11.8%	-4
Child in Need of Services/Supervision	0	•	-100.0%	-1
Custody and Visitation	581		+8.4%	+45
Delinquency	249		+26.4%	+52
Juvenile Miscellaneous	0	•	-100.0%	-2
New to Workload Study	22		+83.3%	+10
Other	204		+75.9%	+88
				1

* Compared to same time period as previous year


** Case Type Categories are defined in the 2017 Virginia Judicial Workload Assessment

CPSS - JCMS CASELOAD STATISTICS OF THE JUVENILE & DOMESTIC RELATIONS DISTRICT COURTS anuary 2024 thru December 2024 Filings (Compared to January 2023 thru December 2023)			Prince Geor District: 6 FIPS:		
Protective Orders	182		+22.1%	+33	
Support	197	▼	-12.1%	-27	
Traffic	70		+11.1%	+7	
GRAND TOTAL	2,024		14.2%	+252	

* Compared to same time period as previous year

** Case Type Categories are defined in the 2017 Virginia Judicial Workload Assessment

January 2024 thru December 2024 Filings (Compared to January 2023 thru December 2023)



Filings by Division & Code

Division	Case Type Description	Code	Summary	Change	% Change	Absolute Change
Adult	Civil Support	VS	47		+104.3%	+24
Auun	Misdemeanor	CM	33		+6.5%	+2
	Show Cause	SC	27		+68.8%	+11
	Other	ОТ	23	▼	-34.3%	-12
	Family Abuse - Protective Order	FP	17		+41.7%	+5
	Felony	CF	9		+200.0%	+6
	Capias	CA	3	▼	-72.7%	-8
	Motion - Protective Order	MP	1	\leftrightarrow		-
	Non-Family Abuse Protective Order	AP	0	▼	-100.0%	-1
	Total		160	A	20.3%	+27
Juvenile	Custody Visitation	CV	65		+4.8%	+3
Juvenne	Non-Family Abuse Protective Order	AP	3		-	+3
	Paternity	PT	3		-	+3
	Traffic	Т	3	▼	-70.0%	-7
	Child In Need of Services	CS	2		-	+2
	Abuse and Neglect	AN	1		-	+1
	Foster Care Review	FC	1	\Leftrightarrow		-
	Misdemeanor	DM	0	▼	-100.0%	-3
	Truancy	TR	0		-100.0%	-1
	Total		78	A	1.3%	+1
	GRAND TOTAL		238		13.3%	+28

Filings by Major Case Category**

Category	Summary	Change	% Change	Absolute Change
Adult Criminal	58		+23.4%	+11
Child Dependency	2	A	+100.0%	+1
Child in Need of Services/Supervision	2		+100.0%	+1
Custody and Visitation	68		+9.7%	+6
Delinquency	0	•	-100.0%	-3
Other	23	•	-34.3%	-12
Protective Orders	21		+50.0%	+7
Support	61		+64.9%	+24
Traffic	3	▼	-70.0%	-7
GRAND TOTAL	238	A	13.3%	+28

* Compared to same time period as previous year

** Case Type Categories are defined in the 2017 Virginia Judicial Workload Assessment

The data reported reflect the case management system. The case types reported may not necessitate judicial involvement. 3/5/2025 1:02:45PM

Surry

January 2024 thru December 2024 Filings (Compared to January 2023 thru December 2023)



Filings by Division & Code

	GRAND TOTAL		622	•	-7.9%	-
	Total		300		-22.1%	-
	Status	ST	0	•	-100.0%	
	Remand Visitation	RV	0	•	-100.0%	
	Remand Custody	RC	Õ	•	-100.0%	
	Other	OT	0 0	•	-100.0%	
	Non-Family Abuse Protective Order	AP	0	•	-100.0%	
	Initial Foster Care	IF	0	· · · · · · · · · · · · · · · · · · ·	-100.0%	
	Family Abuse - Protective Order	FP	0	· · · · ·	-100.0%	
	Emergency Custody Order	EC	0	•	-100.0%	
	Abuse and Neglect	AN	0	•	-100.0%	
	Truancy	TR	1	· · ·	-50.0%	
	Terminate Parental Rights	TP	1	▼	-66.7%	
	Special Immigrant Juvenile Status	SI	1	\Leftrightarrow		
	Civil Violation	CI	1	\Leftrightarrow		
	Capias	CA	ے 1		-	
	Temporary Detention Order	TD	2 2			
	Paternity Show Cause	SC	3	\leftrightarrow	+200.0%	
	Child In Need of Services	PT	3		-25.0% +200.0%	
	Felony	DF CS	17		+142.9% -25.0%	
	Foster Care Review	FC	22	•	-60.7%	
	Permanency Planning	PH	32		+966.7%	
	Misdemeanor Dermonence Planning	DM	48	A	+2.1%	
	Traffic	T	53		+12.8%	
uvenile	Custody Visitation	CV	113	•	-25.7%	
	Total	3L	0		<u>-100.0%</u>	
	Motion - Protective Order Restricted License for Non-Support	SL	1	•	-66.7% -100.0%	
	Non-Family Abuse Protective Order	AP MP	2	•	- -66.7%	
	Capias	CA	13	•	-27.8%	
	Felony	CF	23	<u> </u>	-37.8%	
	Family Abuse - Protective Order	FP	35	A	+16.7%	
	Other	OT	46		+253.8%	
	Show Cause	SC	61		+24.5%	
	Misdemeanor	CM	64	•	-23.8%	
Adult	Civil Support	VS	77	A	+40.0%	
Division	Case Type Description		Summary	Change	% Change	Absolute Cha

Filings by Major Case Category**

Category	Summary	Change	% Change	Absolute Change
Adult Criminal	142	•	-17.9%	-31
Child Dependency	55		-48.1%	-51
Child in Need of Services/Supervision	4	▼	-42.9%	-3
Custody and Visitation	116	A	-24.2%	-37
Delinquency	68		+23.6%	+13
Juvenile Miscellaneous	0	•	-100.0%	-5
New to Workload Study	2	\Leftrightarrow		0

* Compared to same time period as previous year

** Case Type Categories are defined in the 2017 Virginia Judicial Workload Assessment

The data reported reflect the case management system. The case types reported may not necessitate judicial involvement. 3/5/2025 1:02:45PM

Sussex

CPSS - JCMS CASELOAD STATISTICS OF THE JUVENILE & DOMESTIC RELATIONS DISTRICT COURTS January 2024 thru December 2024 Filings (Compared to January 2023 thru December 2023)				Sussex FIPS: 183
Other	48	▲	+182.4%	+31
Protective Orders	38		-2.6%	-1
Support	96	\leftrightarrow	+35.2%	+25
Traffic	53		+12.8%	+6
GRAND TOTAL	622	•	-7.9%	-53


* Compared to same time period as previous year

** Case Type Categories are defined in the 2017 Virginia Judicial Workload Assessment

January 2024 thru December 2024 Filings (Compared to January 2023 thru December 2023)

Newport News

District: 7 FIPS: 700



Filings by Division & Code

Division	Case Type Description	Code	Summary	Change	% Change	Absolute Change
Adult	Misdemeanor	CM	2,427		+6.7%	+153
Auun	Other	ОТ	1,635		+1.2%	+20
	Show Cause	SC	1,414		+31.5%	+339
	Civil Support	VS	1,339		+21.6%	+238
	Felony	CF	885		+26.2%	+184
	Family Abuse - Protective Order	FP	603	A	+4.5%	+26
	Capias	CA	586	▼	-6.8%	-43
	Non-Family Abuse Protective Order	AP	30		+15.4%	+4
	Violation of Protective Order	PV	29	▼	-6.5%	-2
	Motion - Protective Order	MP	21	▼	-19.2%	-5
	Remand Support	RS	18	▼	-14.3%	-3
	Restricted License for Non-Support	SL	3	\Leftrightarrow		-
	Protective Order	PC	2	A	-	+2
	Bond Forfeiture	BF	1	▼	-66.7%	-2
	Temporary Detention Order	TD	0	▼	-100.0%	-1
	Total		8,993		11.3%	+910
Juvenile	Custody Visitation	CV	2,889	•	-1.2%	-34
uvenne	Misdemeanor	DM	793	A	+43.9%	+242
	Felony	DF	279	▼	-2.8%	-8
	Civil Violation	CI	239		+52.2%	+82
	Truancy	TR	184	▼	-0.5%	-1
	Mental Commitment	MC	171	A	+17.1%	+25
	Status	ST	153		+54.5%	+54
	Traffic	Т	110		+8.9%	+9
	Non-Family Abuse Protective Order	AP	94	A	+74.1%	+40
	Abuse and Neglect	AN	90		+13.9%	+11
	Paternity	РТ	85	▼	-3.4%	-3
	Foster Care Review	FC	84	A	+20.0%	+14
	Permanency Planning	PH	82		+46.4%	+26
	Initial Foster Care	IF	65	A	+71.1%	+27
	Child In Need of Services	CS	60	A	+15.4%	+8
	Show Cause	SC	54		+8.0%	+4
	Terminate Parental Rights	TP	36	▼	-14.3%	-6
	Remand Custody	RC	33	•	-17.5%	-7
	Other	ОТ	27	A	-6.9%	-2
	Special Immigrant Juvenile Status	SI	25	A	+400.0%	+20
	Voluntary Continuing Services and Suppo	rt Agreen VA	13	A	+116.7%	+7
	Temporary Detention Order	TD	5	•	-85.3%	-29
	Entrustment	ET	4	A	-	+4
	Family Abuse - Protective Order	FP	4	•	-20.0%	-1
	Capias	CA	2		-	+2
	Emergency Custody Order	EC	2	•	-89.5%	-17
	Motion - Protective Order	MP	1		-	+1
	Remand Visitation	RV	1			+1
	Total		5,585	A	9.2%	+469
						+1,379

* Compared to same time period as previous year

** Case Type Categories are defined in the 2017 Virginia Judicial Workload Assessment

January 2024 thru December 2024 Filings (Compared to January 2023 thru December 2023)

Newport News

District: 7 FIPS: 700

Filings by Major Case Category**				
Category	Summary	Change	% Change	Absolute Change
Adult Criminal	4,956		+11.8%	+523
Child Dependency	374		+28.5%	+83
Child in Need of Services/Supervision	244		+3.0%	+7
Custody and Visitation	2,974	•	-1.2%	-37
Delinquency	1,128		+27.0%	+240
Juvenile Miscellaneous	155		+56.6%	+56
New to Workload Study	264		+63.0%	+102
Other	1,890		-0.8%	-15
Protective Orders	753		+9.4%	+65
Support	1,730		+25.0%	+346
Traffic	110		+8.9%	+9
GRAND TOTAL	14,578		10.4%	+1,379

* Compared to same time period as previous year

January 2024 thru December 2024 Filings (Compared to January 2023 thru December 2023)



Filings by Division & Code

Division	Case Type Description	Code	Summary	Change	% Change	Absolute Change
Adult	Show Cause	SC	1,280		+13.2%	+149
Auun	Misdemeanor	СМ	1,239		+14.4%	+156
	Other	ОТ	1,064	•	-7.0%	-80
	Civil Support	VS	857	▼	-2.6%	-23
	Family Abuse - Protective Order	FP	436		+1.6%	+7
	Capias	CA	410	▼	-12.0%	-56
	Felony	CF	339	▼	-6.6%	-24
	Remand Support	RS	97		+54.0%	+34
	Non-Family Abuse Protective Order	AP	20	A	+42.9%	+6
	Violation of Protective Order	PV	20	▼	-16.7%	-4
	Motion - Protective Order	MP	19	\Leftrightarrow		-
	Restricted License for Non-Support	SL	8		+100.0%	+4
	Bond Forfeiture	BF	1	\Leftrightarrow		-
	Criminal Support	CS	1	A	-	+1
	Return of Desposit (Bondsman)	RD	0	•	-100.0%	-1
	Total		5,791	A	3.0%	+169
Juvenile	Custody Visitation	CV	2,669	•	-9.9%	-293
Juvenne	Misdemeanor	DM	508	▼	-1.7%	-9
	Felony	DF	243		+20.9%	+42
	Status	ST	150	▼	-13.8%	-24
	Truancy	TR	140		+6.9%	+9
	Remand Visitation	RV	127		+58.8%	+47
	Remand Custody	RC	125	A	+52.4%	+43
	Paternity	PT	122	A	+0.8%	+1
	Traffic	Т	86	A	+24.6%	+17
	Permanency Planning	PH	73		+17.7%	+11
	Foster Care Review	FC	68	A	+28.3%	+15
	Temporary Detention Order	TD	62	V	-25.3%	-21
	Abuse and Neglect	AN	58	▼	-27.5%	-22
	Terminate Parental Rights	ТР	53		+165.0%	+33
	Show Cause	SC	46	▼	+15.0%	+6
	Non-Family Abuse Protective Order	AP	33	•	-5.7%	-2
	Emergency Custody Order	EC	30		+87.5%	+14
	Initial Foster Care	IF	29	▼	-43.1%	-22
	Voluntary Continuing Services and Support Agreen	VA	29		+70.6%	+12
	Family Abuse - Protective Order	FP	19		+111.1%	+10
	Other	ОТ	15		+150.0%	+9
	Entrustment	ET	10		+150.0%	+6
	Child In Need of Services	CS	8		+14.3%	+1
	Capias	CA	7	T	-30.0%	-3
	Civil Violation	CI	7	· · · · · · · · · · · · · · · · · · ·	-63.2%	-12
	Relief of Custody	CR	1		-20.0%	-1
	Special Immigrant Juvenile Status	SI	4	×	+200.0%	+2
	Mental Commitment	MC	ວ ວ		+100.0%	+1
	Juvenile Support	JS	ے 1		- 100.070	+1
	Emancipation	EP		•	-100.0%	-1
	Total		4,727	•	-100.0%	-130
	GRAND TOTAL		10,518	_	0.4%	+39
	GRAND I UTAL		10,518	A	0.4%	+39

* Compared to same time period as previous year

** Case Type Categories are defined in the 2017 Virginia Judicial Workload Assessment

The data reported reflect the case management system. The case types reported may not necessitate judicial involvement. 3/5/2025 1:02:45PM

District: 8 FIPS: 650

January 2024 thru December 2024 Filings (Compared to January 2023 thru December 2023)

Hampton District: 8 FIPS: 650

Filings by Major Case Category**				
Category	Summary	Change	% Change	Absolute Change
Adult Criminal	2,929	▼	+4.3%	+122
Child Dependency	324		+11.0%	+32
Child in Need of Services/Supervision	148	▼	+2.1%	+3
Custody and Visitation	2,791	•	-9.5%	-292
Delinquency	804		+5.7%	+43
Juvenile Miscellaneous	150	▼	-14.3%	-25
New to Workload Study	10		-50.0%	-10
Other	1,522		+3.1%	+46
Protective Orders	527		+4.2%	+21
Support	1,227		+7.2%	+82
Traffic	86		+24.6%	+17
GRAND TOTAL	10,518	A	0.4%	+39

* Compared to same time period as previous year

January 2024 thru December 2024 Filings (Compared to January 2023 thru December 2023)

Charles City

District: 9 FIPS: 036

2024 Overall GRAND TOTAL		Distribution of Caseload		Change*		Percentage (%) of Caseload			
280	+24 9.4%	Adult Juvenile	159 121	57% 43%	12.0% ▲ 6.1% ▲	+17 +7	Adult Juvenile	<u>2023</u> 55.5% 44.5%	<u>2024</u> 56.8% 43.2%
2024 2023	↑	GRAND TOTAL	280	100%	9.4% 🔺	+24	GRAND TOTAL	100%	100%

Filings by Division & Code

Division	Case Type Description	Code	Summary	Change	% Change	Absolute Change
Adult	Civil Support	VS	33		+22.2%	+6
Adult	Other	ОТ	33		+32.0%	+8
	Show Cause	SC	29		+61.1%	+11
	Misdemeanor	CM	23	▼	-23.3%	-7
	Family Abuse - Protective Order	FP	18		+5.9%	+1
	Capias	CA	8	▼	-20.0%	-2
	Felony	CF	8	▼	-27.3%	-3
	Violation of Protective Order	PV	4	A	+300.0%	+3
	Bond Forfeiture	BF	1	▼	-50.0%	-1
	Motion - Protective Order	MP	1	A	-	+1
	Remand Support	RS	1	\Leftrightarrow		-
	Total		159		12.0%	+17
Juvenile	Custody Visitation	CV	88	•	-2.2%	-2
Juvenne	Abuse and Neglect	AN	12	A	-	+12
	Misdemeanor	DM	9		+80.0%	+4
	Motion - Protective Order	MP	4		-	+4
	Traffic	Т	4	A	+300.0%	+3
	Paternity	PT	2		-	+2
	Child In Need of Services	CS	1	\Leftrightarrow		-
	Truancy	TR	1	▼	-50.0%	-1
	Child at Risk	RI	0	•	-100.0%	-1
	Felony	DF	0	•	-100.0%	-1
	Foster Care Review	FC	0	▼	-100.0%	-1
	Non-Family Abuse Protective Order	AP	0	▼	-100.0%	-2
	Remand Custody	RC	0	•	-100.0%	-3
	Remand Visitation	RV	0	▼	-100.0%	-3
	Show Cause	SC	0	▼	-100.0%	-2
	Temporary Detention Order	TD	0	•	-100.0%	-2
	Total		121		6.1%	+7
	GRAND TOTAL		280		9.4%	+24

Filings by Major Case Category**

Category	Summary	Change	% Change	Absolute Change
Adult Criminal	60		-9.1%	-6
Child Dependency	12		+500.0%	+10
Child in Need of Services/Supervision	2	•	-33.3%	-1
Custody and Visitation	90			0
Delinquency	9	▼	+12.5%	+1
Other	34			0
Protective Orders	23	A	+21.1%	+4
Support	46	A	+39.4%	+13
Traffic	4	A	+300.0%	+3
GRAND TOTAL	280		9.4%	+24

* Compared to same time period as previous year

** Case Type Categories are defined in the 2017 Virginia Judicial Workload Assessment

January 2024 thru December 2024 Filings (Compared to January 2023 thru December 2023)







Filings by Division & Code

Division	Case Type Description	Code	Summary	Change	% Change	Absolute Change
Adult	Misdemeanor	CM	267	•	-4.6%	-13
Adult	Show Cause	SC	251		+47.6%	+81
	Other	ОТ	210	•	-13.6%	-33
	Civil Support	VS	168	•	-19.2%	-40
	Family Abuse - Protective Order	FP	90	•	-25.0%	-30
	Felony	CF	63	A	+3.3%	+2
	Capias	CA	33	•	-49.2%	-32
	Remand Support	RS	29	A	+93.3%	+14
	Motion - Protective Order	MP	24		+4.3%	+1
	Violation of Protective Order	PV	22		+83.3%	+10
	Non-Family Abuse Protective Order	AP	7		+75.0%	+3
	Restricted License for Non-Support	SL	1	•	-80.0%	-4
	Bond Forfeiture	BF	0	•	-100.0%	-1
	Protective Order	PC	0	•	-100.0%	-1
	Violation Family Abuse Protective Order	PS	0	• •	-100.0%	-1
	Total		1,165	•	-3.6%	-44
uvenile	Custody Visitation	CV	630		+4.3%	+26
avenne	Misdemeanor	DM	59	•	-43.8%	-46
	Remand Custody	RC	49		+145.0%	+29
	Remand Visitation	RV	46	A	+109.1%	+24
	Traffic	т	40	A	+2.6%	+1
	Status	ST	33	▼	+26.9%	+7
	Motion - Protective Order	MP	14	A	+27.3%	+3
	Foster Care Review	FC	13		+8.3%	+1
	Paternity	PT	12		+50.0%	+4
	Temporary Detention Order	TD	10		+11.1%	+1
	Other	OT	9	—	+800.0%	+8
	Permanency Planning	PH	9	•	-10.0%	-1
	Child In Need of Services	CS	8	\Leftrightarrow		-
	Felony	DF	8 7	•	-68.2%	-15
	Non-Family Abuse Protective Order	AP	7	•	-22.2%	-2
	Show Cause	SC	7	• •	-36.4%	-2
	Initial Foster Care	IF	5	•	-28.6%	-2
	Abuse and Neglect	AN	5	•	-60.0%	-2
	Truancy	TR	3	\leftrightarrow	00.070	-0
	Entrustment	ET	2			+2
	Terminate Parental Rights	TP	2	•	-71.4%	+2
	Civil Violation	CI	۲ ۲	\leftrightarrow	11.470	-5
	Emancipation	EP	1	↓		- +1
	Emancipation Emergency Custody Order	EP	1	\Leftrightarrow	-	+
	Relief of Custody	CR	1	→		
	Relief of Custody Voluntary Continuing Services and Support A			-	-50.0%	+1 -1
	Total	green VA	974	_	-50.0% 2.7%	+26
	iotai		J / 1	-	/U	120

* Compared to same time period as previous year

** Case Type Categories are defined in the 2017 Virginia Judicial Workload Assessment

January 2024 thru December 2024 Filings (Compared to January 2023 thru December 2023)

Gloucester District: 9 FIPS: 073

Filings by Major Case Category**				
Category	Summary	Change	% Change	Absolute Change
Adult Criminal	577	▼	+1.9%	+11
Child Dependency	37		-22.9%	-11
Child in Need of Services/Supervision	11	\Leftrightarrow		0
Custody and Visitation	642		+4.9%	+30
Delinquency	73	•	-47.1%	-65
Juvenile Miscellaneous	34	A	+30.8%	+8
New to Workload Study	1	\Leftrightarrow		0
Other	354	A	+13.8%	+43
Protective Orders	142		-15.0%	-25
Support	228		-4.2%	-10
Traffic	40	A	+2.6%	+ 1
GRAND TOTAL	2,139	•	-0.8%	-18

* Compared to same time period as previous year

January 2024 thru December 2024 Filings (Compared to January 2023 thru December 2023)



Filings by Division & Code

5 5						
Division	Case Type Description	Code	Summary	Change	% Change	Absolute Change
Adult	Misdemeanor	CM	62	▼	-13.9%	-10
Auun	Other	ОТ	52	•	-23.5%	-16
	Civil Support	VS	33	•	-19.5%	-8
	Show Cause	SC	33		+120.0%	+18
	Family Abuse - Protective Order	FP	22	•	-18.5%	-5
	Capias	CA	11		+450.0%	+9
	Felony	CF	9	•	-25.0%	-3
	Motion - Protective Order	MP	5	\leftrightarrow		-
	Violation of Protective Order	PV	3	•	-50.0%	-3
	Restricted License for Non-Support	SL	2		-	+2
	Non-Family Abuse Protective Order	AP	1	•	-66.7%	-2
	Total		233	•	-7.2%	-18
Juvenile	Custody Visitation	CV	109	•	-33.9%	-56
Javenne	Traffic	Т	22	•	-37.1%	-13
	Misdemeanor	DM	20		-28.6%	-8
	Foster Care Review	FC	14	A	+250.0%	+10
	Non-Family Abuse Protective Order	AP	9	A	+200.0%	+6
	Abuse and Neglect	AN	7		-22.2%	-2
	Permanency Planning	PH	7		-	+7
	Paternity	PT	6		+50.0%	+2
	Initial Foster Care	IF	4		+300.0%	+3
	Other	ОТ	3		-	+3
	Show Cause	SC	3	•	-25.0%	-1
	Truancy	TR	3		+50.0%	+1
	Terminate Parental Rights	ТР	2		-	+2
	Capias	CA	1		-	+1
	Felony	DF	1	\Leftrightarrow		-
	Special Immigrant Juvenile Status	SI	1	A	-	+1
	Status	ST	1	A	-	+1
	Child In Need of Services	CS	0		-100.0%	-1
	Entrustment	ET	0	•	-100.0%	-3
	Temporary Detention Order	TD	0	•	-100.0%	-1
	Voluntary Continuing Services and Supp	ort Agreen VA	0	•	-100.0%	-1
	Total		213	•	-18.7%	-49
	GRAND TOTAL		446	•	-13.1%	-67

Filings by Major Case Category**

Category	Summary	Change	% Change	Absolute Change
Adult Criminal	103		+1.0%	+ 1
Child Dependency	34	A	+88.9%	+16
Child in Need of Services/Supervision	3	\blacksquare		0
Custody and Visitation	115		-32.0%	-54
Delinquency	25		-24.2%	-8
Juvenile Miscellaneous	1		-	+1
New to Workload Study	1		-	+1
Other	55		-20.3%	-14

* Compared to same time period as previous year

** Case Type Categories are defined in the 2017 Virginia Judicial Workload Assessment

The data reported reflect the case management system. The case types reported may not necessitate judicial involvement. 3/5/2025 1:02:45PM

King & Queen

District: 9 FIPS: 097

January 2024 thru December 2024 Filings (Compared to January 2023 thru December 2023)

King & Queen 97


District:	9	FIPS: 0
District:	9	FIPS: 0

Protective Orders	37		-2.6%	-1
Support	50		+8.7%	+4
Traffic	22	•	-37.1%	-13
GRAND TOTAL	446	•	-13.1%	-67

* Compared to same time period as previous year

** Case Type Categories are defined in the 2017 Virginia Judicial Workload Assessment

January 2024 thru December 2024 Filings (Compared to January 2023 thru December 2023)



Filings by Division & Code

Division	Case Type Description	Code	Summary	Change	% Change	Absolute Change
Adult	Other	ОТ	151		+51.0%	+5
Auun	Misdemeanor	CM	139		+11.2%	+14
	Show Cause	SC	122		+56.4%	+44
	Civil Support	VS	115	A	+10.6%	+1
	Family Abuse - Protective Order	FP	71		+42.0%	+2
	Felony	CF	33	A	+13.8%	+4
	Capias	CA	29	A	+93.3%	+ 1-
	Motion - Protective Order	MP	10	\Leftrightarrow		
	Remand Support	RS	7	A	+133.3%	+4
	Violation of Protective Order	PV	5	\Leftrightarrow		
	Criminal Support	CS	2		-	+2
	Non-Family Abuse Protective Order	AP	2	•	-71.4%	- [
	Protective Order	PC	0	•	-100.0%	-1
	Restricted License for Non-Support	SL	0	▼	-100.0%	- 1
	Total		686		29.9%	+158
Juvenile	Custody Visitation	CV	298	▼	-22.8%	-88
	Traffic	Т	33	•	-13.2%	- 5
	Misdemeanor	DM	32	•	-53.6%	-37
	Remand Custody	RC	10	A	+100.0%	+ 5
	Remand Visitation	RV	10		+400.0%	+8
	Show Cause	SC	8		+60.0%	+3
	Truancy	TR	8		+60.0%	+3
	Paternity	PT	7	\Leftrightarrow		
	Non-Family Abuse Protective Order	AP	5		+150.0%	+3
	Foster Care Review	FC	4	•	-20.0%	-1
	Status	ST	4		-	+2
	Child In Need of Services	CS	3		-25.0%	-1
	Abuse and Neglect	AN	1	•	-50.0%	-1
	Emergency Custody Order	EC	1		-	+1
	Felony	DF	1	•	-92.3%	-12
	Other	ОТ	1		-	+1
	Permanency Planning	PH	1	•	-66.7%	-2
	Temporary Detention Order	TD	1		-	+1
	Violation of Protective Order	PV	1		-	+1
	Capias	CA	0	•	-100.0%	-1
	Civil Violation	CI	0	•	-100.0%	-1
	Family Abuse - Protective Order	FP	0	•	-100.0%	-2
	Initial Foster Care	IF	0	•	-100.0%	-1
	Qualified Residential Treatment	QR	0	•	-100.0%	-1
	Terminate Parental Rights	ТР	0	•	-100.0%	-6
	Total		429	•	-23.1%	-129
	GRAND TOTAL		1,115		2.7%	+29

Filings by Major Case Category**

Category	Summary	Change	% Change	Absolute Change
Adult Criminal	257		+10.3%	+24
Child Dependency	6	•	-66.7%	-12

* Compared to same time period as previous year

** Case Type Categories are defined in the 2017 Virginia Judicial Workload Assessment

The data reported reflect the case management system. The case types reported may not necessitate judicial involvement. 3/5/2025 1:02:45PM

King William

District: 9 FIPS: 101

January 2024 thru December 2024 Filings (Compared to January 2023 thru December 2023)

King William District: 9 FIPS: 101

Child in Need of Services/Supervision	11		+22.2%	+2
Custody and Visitation	305	•	-22.4%	-88
Delinquency	42		-52.3%	-46
Juvenile Miscellaneous	4		-	+4
New to Workload Study	0	•	-100.0%	-1
Other	181		+64.5%	+71
Protective Orders	88		+23.9%	+17
Support	188		+50.4%	+63
Traffic	33	•	-13.2%	-5
GRAND TOTAL	1,115		2.7%	+29

* Compared to same time period as previous year

January 2024 thru December 2024 Filings (Compared to January 2023 thru December 2023)



Filings by Division & Code

Division	Case Type Description	Code	Summary	Change	% Change	Absolute Change
Adult	Misdemeanor	СМ	53		+89.3%	+25
Auun	Show Cause	SC	40		+33.3%	+10
	Other	ОТ	34		+6.3%	+2
	Civil Support	VS	33	•	-37.7%	-20
	Family Abuse - Protective Order	FP	16		+14.3%	+2
	Capias	CA	12	\Leftrightarrow		-
	Felony	CF	10		+25.0%	+2
	Violation of Protective Order	PV	10		-	+10
	Motion - Protective Order	MP	3		+50.0%	+1
	Non-Family Abuse Protective Order	AP	1	\Leftrightarrow		-
	Remand Support	RS	0	▼	-100.0%	-1
	Total		212		17.1%	+31
Juvenile	Custody Visitation	CV	118	•	-20.8%	-31
	Abuse and Neglect	AN	14	•	-30.0%	-6
	Misdemeanor	DM	14		-48.1%	-13
	Status	ST	14		+100.0%	+7
	Traffic	Т	13	•	-13.3%	-2
	Permanency Planning	PH	7		+250.0%	+5
	Initial Foster Care	IF	6	•	-25.0%	-2
	Felony	DF	5	•	-44.4%	-4
	Terminate Parental Rights	TP	4		-	+4
	Foster Care Review	FC	2	▼	-71.4%	-5
	Show Cause	SC	2	•	-71.4%	-5
	Capias	CA	1		-	+1
	Child In Need of Services	CS	1	▼	-75.0%	-3
	Emancipation	EP	1		-	+1
	Entrustment	ET	1	\Leftrightarrow		-
	Other	ОТ	1		-	+1
	Paternity	PT	1	▼	-50.0%	-1
	Civil Violation	CI	0		-100.0%	-1
	Emergency Custody Order	EC	0	•	-100.0%	-1
	Motion - Protective Order	MP	0	▼	-100.0%	-2
	Remand Custody	RC	0		-100.0%	-2
	Remand Visitation	RV	0	•	-100.0%	-2
	Temporary Detention Order	TD	0	•	-100.0%	-1
	Truancy	TR	0	•	-100.0%	-7
	Voluntary Continuing Services and Suppor	rt Agreen VA	0	•	-100.0%	-1
	Total		205	•	-25.5%	-70
	GRAND TOTAL		417	•	-8.6%	-39

Filings by Major Case Category**

Category	Summary	Change	% Change	Absolute Change
Adult Criminal	116		+65.7%	+46
Child Dependency	34		-12.8%	-5
Child in Need of Services/Supervision	1	▼	-90.9%	-10
Custody and Visitation	119	•	-21.2%	-32
Delinquency	22		-48.8%	-21

* Compared to same time period as previous year

** Case Type Categories are defined in the 2017 Virginia Judicial Workload Assessment

The data reported reflect the case management system. The case types reported may not necessitate judicial involvement. 3/5/2025 1:02:45PM

Mathews

District: 9 FIPS: 115

January 2024 thru December 2024 Filings (Compared to January 2023 thru December 2023)

Mathews District: 9 FIPS: 115

Juvenile Miscellaneous	15		+114.3%	+8
New to Workload Study	0	•	-100.0%	-1
Other	35	A	-10.3%	-4
Protective Orders	20	▼	+5.3%	+1
Support	42	•	-31.1%	-19
Traffic	13	•	-13.3%	-2
GRAND TOTAL	417	▼	-8.6%	-39

* Compared to same time period as previous year

** Case Type Categories are defined in the 2017 Virginia Judicial Workload Assessment

January 2024 thru December 2024 Filings (Compared to January 2023 thru December 2023)



Filings by Division & Code

	GRAND TOTAL		605	•	-7.5%	-
	Total		288	•	-12.7%	-
	Motion - Protective Order	MP	0	•	-100.0%	
	Civil Violation	CI	0		-100.0%	
	Child at Risk	RI	0	• •	-100.0%	
	Temporary Detention Order	TD	۲ 1	•	-75.0%	
	Remand Custody Terminate Parental Rights	RC TP	2 2		+100.0%	
	Other Remand Custody	OT	2		-	
	Remand Visitation	RV	3		+200.0%	
	Paternity	PT	3	\leftrightarrow		
	Non-Family Abuse Protective Order	AP	3		-	
	Show Cause	SC	4	•	-66.7%	
	Permanency Planning	PH	4		-	
	Foster Care Review	FC	4		-	
	Child In Need of Services	CS	4	\Leftrightarrow		
	Truancy	TR	5		+66.7%	
	Relief of Custody	CR	5			
	Abuse and Neglect	AN	5	▼	-50.0%	
	Felony	DF	8	\leftrightarrow	+100.0%	
	Initial Foster Care	T	17		-10.5% +100.0%	
	Status Traffic	ST	18		+38.5% -10.5%	
	Misdemeanor	DM	18	•	-53.8%	
uvenile	Custody Visitation	CV	174	•	-12.6%	
	Total		317	•	-2.2%	
	Temporary Detention Order	TD	0		-100.0%	
	Restricted License for Non-Support	SL	0	_	-100.0%	
	Remand Support	RS	2	▼	-33.3%	
	Non-Family Abuse Protective Order	AP	4		-	
	Motion - Protective Order	MP	10	A	+100.0%	
	Capias	CA	11	•	-50.0%	
	Violation of Protective Order	PV	14	Å	+133.3%	
	Felony	CF	17	• •	-13.4%	
	Family Abuse - Protective Order	VS FP	35 22	• •	-16.6%	
	Other Civil Support	OT VS	59	•	-10.6% -18.6%	
	Show Cause	SC	61		-11.6%	
Adult	Misdemeanor	CM	82	A	+36.7%	
	-					

Filings by Major Case Category**

Category	Summary	Change	% Change	Absolute Change
Adult Criminal	169		+1.2%	+2
Child Dependency	28		+86.7%	+13
Child in Need of Services/Supervision	9		+28.6%	+2
Custody and Visitation	177	•	-12.4%	-25
Delinquency	28	•	-50.9%	-29

* Compared to same time period as previous year

** Case Type Categories are defined in the 2017 Virginia Judicial Workload Assessment

The data reported reflect the case management system. The case types reported may not necessitate judicial involvement. 3/5/2025 1:02:45PM

Middlesex

District: 9 FIPS: 119

January 2024 thru December 2024 Filings (Compared to January 2023 thru December 2023)

Middlesex District: 9 FIPS: 119

Juvenile Miscellaneous	18		+38.5%	+5
New to Workload Study	0	•	-100.0%	-5
Other	69	A	-9.2%	-7
Protective Orders	39		+5.4%	+2
Support	51	•	-8.9%	-5
Traffic	17	•	-10.5%	-2
GRAND TOTAL	605	•	-7.5%	-49

* Compared to same time period as previous year

** Case Type Categories are defined in the 2017 Virginia Judicial Workload Assessment

January 2024 thru December 2024 Filings (Compared to January 2023 thru December 2023)



Filings by Division & Code

Division	Case Type Description	Code	Summary	Change	% Change	Absolute Change
Adult	Misdemeanor	СМ	135	•	-5.6%	-8
Adult	Civil Support	VS	98	•	-24.0%	-31
	Show Cause	SC	94		+104.3%	+48
	Felony	CF	83		+48.2%	+27
	Other	OT	76		-1.3%	-1
	Family Abuse - Protective Order	FP	65		+32.7%	+16
	Capias	CA	32		+45.5%	+10
	Motion - Protective Order	MP	4	•	-71.4%	-10
	Remand Support	RS	4	· · ·	-33.3%	-2
	Violation of Protective Order	PV	4	•	-20.0%	-1
	Non-Family Abuse Protective Order	AP	2		20.070	+2
	Restricted License for Non-Support	SL	1			+1
	Criminal Support	CS	0	-	-100.0%	-1
	Violation Family Abuse Protective Order	PS	0	•	-100.0%	-1
	Total	P3	0598		-100.0% 8.9%	+49
	Custody Visitation	CV	327		-21.2%	-88
Juvenile	Misdemeanor	DM	53	• • • • • • • • • • • • • • • • • • •	-21.2%	-33
		Т		•	-53.8%	-35
	Traffic		30	• •	-38.9%	
	Felony	DF	22	•		-14
	Paternity	PT	10	A	+11.1%	+1
	Permanency Planning	PH	8		+33.3%	+2
	Show Cause	SC	6	•	-14.3%	-1
	Status	ST	6	•	-40.0%	-4
	Terminate Parental Rights	TP	6		+500.0%	+5
	Temporary Detention Order	TD	5		+400.0%	+4
	Remand Custody	RC	4	•	-60.0%	-6
	Remand Visitation	RV	4		-60.0%	-6
	Abuse and Neglect	AN	3	▼	-25.0%	-1
	Child In Need of Services	CS	3		+50.0%	+1
	Mental Commitment	MC	3	A	+50.0%	+1
	Non-Family Abuse Protective Order	AP	3	•	-72.7%	-8
	Foster Care Review	FC	2	•	-33.3%	-1
	Initial Foster Care	IF	2	▼	-33.3%	-1
	Relief of Custody	CR	2		-	+2
	Voluntary Continuing Services and Suppor	t Agreen VA	2	•	-33.3%	-1
	Emergency Custody Order	EC	1		-	+1
	Entrustment	ET	1	\Leftrightarrow		-
	Motion - Protective Order	MP	1	\Leftrightarrow		-
	Other	ОТ	1	•	-66.7%	-2
	Truancy	TR	1		-	+1
	Family Abuse - Protective Order	FP	0		-100.0%	-1
	Total		506	V	-26.7%	-184
	GRAND TOTAL		1,104	•	-10.9%	-135

* Compared to same time period as previous year

** Case Type Categories are defined in the 2017 Virginia Judicial Workload Assessment

The data reported reflect the case management system. The case types reported may not necessitate judicial involvement. 3/5/2025 1:02:45PM

FIPS: 127

District: 9

January 2024 thru December 2024 Filings (Compared to January 2023 thru December 2023)

New Kent District: 9 FIPS: 127

Filings by Major Case Category**				
Category	Summary	Change	% Change	Absolute Change
Adult Criminal	286		+19.7%	+47
Child Dependency	26		+23.8%	+5
Child in Need of Services/Supervision	4	A	+100.0%	+2
Custody and Visitation	337	•	-20.5%	-87
Delinquency	81	•	-37.2%	-48
Juvenile Miscellaneous	6	•	-40.0%	-4
Other	98		-10.1%	-11
Protective Orders	75		-1.3%	-1
Support	161	A	-1.8%	-3
Traffic	30	•	-53.8%	-35
GRAND TOTAL	1,104	•	-10.9%	-135

* Compared to same time period as previous year

January 2024 thru December 2024 Filings (Compared to January 2023 thru December 2023)



Filings by Division & Code

Division	Case Type Description	Code	Summary	Change	% Change	Absolute Change
۸ ماI4	Misdemeanor	CM	511	 ▲	+10.1%	+47
Adult	Show Cause	SC	477	▼	+3.7%	+17
	Other	ОТ	386	A	-9.6%	-41
	Civil Support	VS	256	▼	-18.7%	-59
	Felony	CF	240		+32.6%	+59
	Capias	CA	185		+76.2%	+80
	Family Abuse - Protective Order	FP	119		+5.3%	+6
	Remand Support	RS	79	•	-8.1%	-7
	Motion - Protective Order	MP	39		+129.4%	+22
	Violation of Protective Order	PV	25		+8.7%	+2
	Non-Family Abuse Protective Order	AP	5		+150.0%	+3
	Bond Forfeiture	BF	2	•	-33.3%	-1
	Restricted License for Non-Support	SL	2	▼	-33.3%	-1
	Return of Desposit (Bondsman)	RD	0	•	-100.0%	-1
	Total		2,326		5.7%	+126
Juvenile	Custody Visitation	CV	870	▼	-27.6%	-332
Juvenne	Misdemeanor	DM	169	▼	-10.6%	-20
	Remand Custody	RC	127		+14.4%	+16
	Remand Visitation	RV	125		+7.8%	+9
	Show Cause	SC	92		+17.9%	+14
	Traffic	Т	72		+111.8%	+38
	Felony	DF	45		+36.4%	+12
	Status	ST	41	•	-28.1%	-16
	Truancy	TR	34	▼	-22.7%	-10
	Motion - Protective Order	MP	23		+15.0%	+3
	Abuse and Neglect	AN	22	•	-47.6%	-20
	Permanency Planning	PH	21		+50.0%	+7
	Paternity	PT	19	▼	-29.6%	-8
	Temporary Detention Order	TD	17		+70.0%	+7
	Terminate Parental Rights	ТР	17		+54.5%	+6
	Special Immigrant Juvenile Status	SI	16	•	-20.0%	-4
	Other	ОТ	12	\Leftrightarrow		-
	Civil Violation	CI	10		+66.7%	+4
	Foster Care Review	FC	8	•	-66.7%	-16
	Initial Foster Care	IF	8	•	-55.6%	-10
	Non-Family Abuse Protective Order	AP	5	▼	-58.3%	-7
	Emergency Custody Order	EC	4	\Leftrightarrow		-
	Capias	CA	3	•	-50.0%	-3
	Voluntary Continuing Services and Support	Agreen VA	2	\Leftrightarrow		-
	Entrustment	ET	1	•	-75.0%	-3
	Family Abuse - Protective Order	FP	1	\Leftrightarrow		-
	Violation of Protective Order	PV	1		_	+1
	Child In Need of Services	CS	0	•	-100.0%	-2
	Juvenile Support	JS	0	▼	-100.0%	-1
	Total		1,765	•	-16.0%	-335
	GRAND TOTAL		4,091	•	-4.9%	-209

* Compared to same time period as previous year

** Case Type Categories are defined in the 2017 Virginia Judicial Workload Assessment

The data reported reflect the case management system. The case types reported may not necessitate judicial involvement. 3/5/2025 1:02:45PM

Williamsburg

District: 9 FIPS: 830

January 2024 thru December 2024 Filings (Compared to January 2023 thru December 2023)

Williamsburg

District: 9 FIPS: 830

Filings by Major Case Category**				
Category	Summary	Change	% Change	Absolute Change
Adult Criminal	1,363		+20.5%	+232
Child Dependency	79	•	-31.3%	-36
Child in Need of Services/Supervision	34	•	-26.1%	-12
Custody and Visitation	889	•	-27.7%	-340
Delinquency	310		+1.3%	+4
Juvenile Miscellaneous	41	•	-28.1%	-16
New to Workload Study	26			0
Other	750		-2.2%	-17
Protective Orders	192		+16.4%	+27
Support	335	•	-21.0%	-89
Traffic	72		+111.8%	+38
GRAND TOTAL	4,091	•	-4.9%	-209

* Compared to same time period as previous year

January 2024 thru December 2024 Filings (Compared to January 2023 thru December 2023)



2024 Overall GRAN	2024 Overall GRAND TOTAL Distribution of Caseload		Change*		Percentage (%) of Case				
4,085	+539 15.2%	Adult Juvenile	2,211 1,874	54% 46%	16.4% ▲ 13.8% ▲	+312 +227	Adult Juvenile	<u>2023</u> 53.6% 46.4%	<u>2024</u> 54.1% 45.9%
2024 2023	` ↑	GRAND TOTAL	4,085	100%	15.2% ▲	+539	GRAND TOTAL	100%	100%

Filings by Division & Code

Division	Case Type Description	Code	Summary	Change	% Change	Absolute Change
Adult	Misdemeanor	СМ	615		+25.0%	+123
Adult	Civil Support	VS	322	A	+9.5%	+28
	Show Cause	SC	314		+18.5%	+49
	Other	ОТ	311		-1.9%	-6
	Felony	CF	281		+45.6%	+88
	Family Abuse - Protective Order	FP	151	•	-13.7%	-24
	Capias	CA	101	A	+40.3%	+29
	Remand Support	RS	68		+17.2%	+10
	Motion - Protective Order	MP	30		+66.7%	+12
	Non-Family Abuse Protective Order	AP	15		+36.4%	+4
	Restricted License for Non-Support	SL	3	▼	-25.0%	-1
	Total		2,211		16.4%	+312
Juvenile	Custody Visitation	CV	965	•	-2.5%	-25
Javenne	Misdemeanor	DM	275	A	+21.1%	+48
	Felony	DF	127		+130.9%	+72
	Traffic	Т	105		+52.2%	+36
	Remand Custody	RC	93	A	+24.0%	+18
	Remand Visitation	RV	92		+33.3%	+23
	Abuse and Neglect	AN	34		+325.0%	+26
	Foster Care Review	FC	20		+122.2%	+11
	Permanency Planning	PH	20		+17.6%	+3
	Other	ОТ	18	A	+260.0%	+13
	Non-Family Abuse Protective Order	AP	17	A	+88.9%	+8
	Truancy	TR	16	•	-27.3%	-6
	Show Cause	SC	15	▲	+7.1%	+1
	Terminate Parental Rights	TP	14		+133.3%	+8
	Status	ST	9	A	-30.8%	-4
	Temporary Detention Order	TD	9	▲	+50.0%	+3
	Paternity	PT	8	•	-55.6%	-10
	Capias	CA	6		+500.0%	+5
	Child In Need of Services	CS	5	A	+150.0%	+3
	Civil Violation	CI	5	•	-37.5%	-3
	Emergency Custody Order	EC	3		-	+3
	Entrustment	ET	3		-	+3
	Initial Foster Care	IF	3	•	-50.0%	-3
	Motion - Protective Order	MP	3	A	+200.0%	+2
	Voluntary Continuing Services and Suppor	t Agreen VA	3		-	+3
	Family Abuse - Protective Order	FP	2	•	-71.4%	-5
	Mental Commitment	MC	2		+100.0%	+1
	Juvenile Support	JS	1	A	-	+1
	Qualified Residential Treatment	QR	1	•	-50.0%	-1
	Child at Risk	RI	0	•	-100.0%	-4
	Emancipation	EP	0	•	-100.0%	-2
	Special Immigrant Juvenile Status	SI	0	▼	-100.0%	-1
	Total		1,874		13.8%	+227
	GRAND TOTAL		4,085		15.2%	+539

* Compared to same time period as previous year

** Case Type Categories are defined in the 2017 Virginia Judicial Workload Assessment

January 2024 thru December 2024 Filings (Compared to January 2023 thru December 2023)

Filings by Major Case Category**				
Category	Summary	Change	% Change	Absolute Change
Adult Criminal	1,201		+27.2%	+257
Child Dependency	98		+88.5%	+46
Child in Need of Services/Supervision	22		-8.3%	-2
Custody and Visitation	973	•	-3.5%	-35
Delinquency	422		+42.1%	+125
Juvenile Miscellaneous	9		-40.0%	-6
New to Workload Study	5	•	-44.4%	-4
Other	596		+12.2%	+65
Protective Orders	218		-1.4%	-3
Support	436		+16.0%	+60
Traffic	105		+52.2%	+36
GRAND TOTAL	4,085		15.2%	+539

* Compared to same time period as previous year

January 2024 thru December 2024 Filings (Compared to January 2023 thru December 2023)



District: 10 FIPS: 011



Filings by Division & Code

Division	Case Type Description	Code	Summary	Change	% Change	Absolute Change
Adult	Misdemeanor	СМ	149		+24.2%	+29
Auun	Other	ОТ	108	•	-10.0%	-12
	Felony	CF	99		+106.3%	+51
	Civil Support	VS	82	▼	-33.3%	-41
	Show Cause	SC	80			-
	Family Abuse - Protective Order	FP	61	•	-4.7%	-3
	Capias	CA	22	•	-15.4%	-4
	Motion - Protective Order	MP	12	•	-14.3%	-2
	Non-Family Abuse Protective Order	AP	7	\Leftrightarrow		-
	Violation of Protective Order	PV	4	▲	+300.0%	+3
	Remand Support	RS	3	\Leftrightarrow		-
	Restricted License for Non-Support	SL	0	•	-100.0%	-2
	Violation Family Abuse Protective Order	PS	0	•	-100.0%	-1
	Total		627	A	3.0%	+18
Juvenile	Custody Visitation	CV	331	•	-13.6%	-52
Juvenne	Misdemeanor	DM	74	\leftrightarrow		-
	Truancy	TR	65		+4.8%	+3
	Traffic	Т	43		+2.4%	+1
	Status	ST	31	A	+342.9%	+24
	Felony	DF	16	•	-27.3%	-6
	Foster Care Review	FC	13	▼	-31.6%	-6
	Permanency Planning	PH	13	•	-27.8%	-5
	Initial Foster Care	IF	10	\Leftrightarrow		-
	Abuse and Neglect	AN	9	▼	-35.7%	-5
	Remand Custody	RC	9	•	-18.2%	-2
	Remand Visitation	RV	9	•	-10.0%	-1
	Child In Need of Services	CS	8	•	-33.3%	-4
	Paternity	PT	7		+75.0%	+3
	Relief of Custody	CR	7		+133.3%	+4
	Non-Family Abuse Protective Order	AP	5		-58.3%	-7
	Temporary Detention Order	TD	4	•	-20.0%	-1
	Other	OT	3		20.070	+3
	Terminate Parental Rights	ТР	3	-	-57.1%	-4
	Family Abuse - Protective Order	FP	2		57.170	+2
	Voluntary Continuing Services and Support		2	-	-50.0%	-2
	Emergency Custody Order	EC	2		-30.076	+1
	Entrustment	EC	0	-	-100.0%	-2
	Motion - Protective Order	MP	•	• • •	-100.0%	-2
			0	•	-100.0%	
	Show Cause	SC	0	•		-1
	Special Immigrant Juvenile Status	SI	0	•	-100.0%	-2
	Total		665	•	-8.7%	-63
	GRAND TOTAL		1,292	▼	-3.4%	-45

Filings by Major Case Category**

Category	Summary	Change	% Change	Absolute Change
Adult Criminal	308		+22.7%	+57
Child Dependency	57	•	-26.0%	-20

* Compared to same time period as previous year

** Case Type Categories are defined in the 2017 Virginia Judicial Workload Assessment

January 2024 thru December 2024 Filings (Compared to January 2023 thru December 2023)

Appomattox District: 10 FIPS: 011


Child in Need of Services/Supervision	73	•	-1.4%	-1
Custody and Visitation	338		-12.7%	-49
Delinquency	90	•	-7.2%	-7
Juvenile Miscellaneous	31		+342.9%	+24
New to Workload Study	0	•	-100.0%	-2
Other	137		-8.1%	-12
Protective Orders	87	A	-13.9%	-14
Support	128	•	-14.7%	-22
Traffic	43		+2.4%	+1
GRAND TOTAL	1,292	▼	-3.4%	-45

* Compared to same time period as previous year

January 2024 thru December 2024 Filings (Compared to January 2023 thru December 2023)

Buckingham

District: 10 FIPS: 029



Filings by Division & Code

Division	Case Type Description	Code	Summary	Change	% Change	Absolute Change
Adult	Show Cause	SC	118		+53.2%	+41
Adult	Other	ОТ	115		+43.8%	+35
	Misdemeanor	CM	101	•	-3.8%	-4
	Civil Support	VS	75	▼	-1.3%	-1
	Family Abuse - Protective Order	FP	50		+31.6%	+12
	Felony	CF	33		+83.3%	+15
	Capias	CA	16	▼	-36.0%	-9
	Motion - Protective Order	MP	6		+100.0%	+3
	Protective Order	PC	2	•	-80.0%	-8
	Restricted License for Non-Support	SL	2		+100.0%	+1
	Violation of Protective Order	PV	2		-	+2
	Non-Family Abuse Protective Order	AP	1	•	-75.0%	-3
	Remand Support	RS	11		-	+1
	Total		522		19.5%	+85
Juvenile	Custody Visitation	CV	277		+11.2%	+28
Juvenne	Traffic	Т	35	A	+20.7%	+6
	Truancy	TR	21	•	-12.5%	-3
	Misdemeanor	DM	19		-20.8%	-5
	Felony	DF	12	A	+50.0%	+4
	Foster Care Review	FC	12	A	+50.0%	+4
	Abuse and Neglect	AN	8		+14.3%	+1
	Paternity	PT	7		+75.0%	+3
	Initial Foster Care	IF	6	A	+200.0%	+4
	Temporary Detention Order	TD	5	\Leftrightarrow		-
	Remand Custody	RC	3	▼	-25.0%	-1
	Show Cause	SC	3	A	-72.7%	-8
	Permanency Planning	PH	2	•	-33.3%	-1
	Remand Visitation	RV	2		-	+2
	Status	ST	2		-	+2
	Other	ОТ	1		-	+1
	Child In Need of Services	CS	0	•	-100.0%	-1
	Civil Violation	CI	0	•	-100.0%	-2
	Motion - Protective Order	MP	0	▼	-100.0%	-1
	Non-Family Abuse Protective Order	AP	0	•	-100.0%	-1
	Relief of Custody	CR	0	•	-100.0%	-1
	Terminate Parental Rights	ТР	0	•	-100.0%	-2
	Total		415		7.5%	+29
GRAND TOTAL			937		13.9%	+114

Filings by Major Case Category**

Category	Summary	Change	% Change	Absolute Change
Adult Criminal	223		+16.8%	+32
Child Dependency	28		+21.7%	+5
Child in Need of Services/Supervision	22	▼	-38.9%	-14
Custody and Visitation	284		+12.3%	+31
Delinquency	33		+3.1%	+1
Juvenile Miscellaneous	2		-	+2

* Compared to same time period as previous year

** Case Type Categories are defined in the 2017 Virginia Judicial Workload Assessment

January 2024 thru December 2024 Filings (Compared to January 2023 thru December 2023)

Buckingham District: 10 FIPS: 029


New to Workload Study	0	▼	-100.0%	-2
Other	127		+42.7%	+38
Protective Orders	57	▼	+21.3%	+10
Support	126		+4.1%	+5
Traffic	35		+20.7%	+6
GRAND TOTAL	937	A	13.9%	+114

* Compared to same time period as previous year

** Case Type Categories are defined in the 2017 Virginia Judicial Workload Assessment

January 2024 thru December 2024 Filings (Compared to January 2023 thru December 2023)





Filings by Division & Code

Division	Case Type Description	Code	Summary	Change	% Change	Absolute Change
Adult	Civil Support	VS	74		+8.8%	+6
Auun	Show Cause	SC	65		+109.7%	+34
	Other	ОТ	64	•	-9.9%	-7
	Family Abuse - Protective Order	FP	47	A	+11.9%	+5
	Misdemeanor	CM	46	•	-51.6%	-49
	Felony	CF	18	A	+12.5%	+2
	Capias	CA	10	•	-9.1%	-1
	Motion - Protective Order	MP	8	\Leftrightarrow		-
	Non-Family Abuse Protective Order	AP	2	•	-71.4%	-5
	Violation Family Abuse Protective Order	PS	2		-	+2
	Violation of Protective Order	PV	1	\leftrightarrow		-
	Remand Support	RS	0	•	-100.0%	-1
	Total		337	•	-4.0%	-14
Juvenile	Custody Visitation	CV	177		+24.6%	+35
Javenne	Misdemeanor	DM	37	A	+37.0%	+10
	Felony	DF	33	A	+371.4%	+26
	Abuse and Neglect	AN	12	A	+300.0%	+9
	Traffic	Т	11	\Leftrightarrow		-
	Paternity	PT	8	A	+300.0%	+6
	Child In Need of Services	CS	6	A	+100.0%	+3
	Initial Foster Care	IF	6		+200.0%	+4
	Motion - Protective Order	MP	6		-	+6
	Non-Family Abuse Protective Order	AP	5	\Leftrightarrow		-
	Truancy	TR	5	\Leftrightarrow		-
	Permanency Planning	PH	4	•	-42.9%	-3
	Temporary Detention Order	TD	4	A	+100.0%	+2
	Other	ОТ	3		+200.0%	+2
	Voluntary Continuing Services and Support	Agreen VA	3	A	+200.0%	+2
	Foster Care Review	FC	2	•	-77.8%	-7
	Terminate Parental Rights	TP	2	\Leftrightarrow		-
	Emergency Custody Order	EC	1	\leftrightarrow		-
	Civil Violation	CI	0	•	-100.0%	-1
	Emancipation	EP	0		-100.0%	-1
	Qualified Residential Treatment	QR	0	•	-100.0%	-1
	Relief of Custody	CR	0	•	-100.0%	-5
	Special Immigrant Juvenile Status	SI	0	•	-100.0%	-1
	Status	ST	0		-100.0%	-2
	Total		325		34.9%	+84
	GRAND TOTAL		662		11.8%	+70

Filings by Major Case Category**

Category	Summary	Change	% Change	Absolute Change
Adult Criminal	121	A	-18.8%	-28
Child Dependency	29		-3.3%	-1
Child in Need of Services/Supervision	11		+37.5%	+3
Custody and Visitation	185		+28.5%	+41
Delinquency	70		+105.9%	+36

* Compared to same time period as previous year

** Case Type Categories are defined in the 2017 Virginia Judicial Workload Assessment

January 2024 thru December 2024 Filings (Compared to January 2023 thru December 2023)

Charlotte District: 10 FIPS: 037

Juvenile Miscellaneous	0	▼	-100.0%	-3
New to Workload Study	0	•	-100.0%	-2
Other	72	A	-5.3%	-4
Protective Orders	68	A	+9.7%	+6
Support	95		+30.1%	+22
Traffic	11	\Leftrightarrow		0
GRAND TOTAL	662		11.8%	+70


* Compared to same time period as previous year

** Case Type Categories are defined in the 2017 Virginia Judicial Workload Assessment

January 2024 thru December 2024 Filings (Compared to January 2023 thru December 2023)

Cumberland

District: 10 FIPS: 049



Filings by Division & Code

Division	Case Type Description	C . I				
	case Type Description	Code	Summary	Change	% Change	Absolute Change
Adult	Civil Support	VS	68		+19.3%	+11
Auun	Show Cause	SC	62		+8.8%	+5
	Other	ОТ	50	•	-7.4%	-4
	Family Abuse - Protective Order	FP	43		+152.9%	+26
	Misdemeanor	CM	43	▼	-21.8%	-12
	Felony	CF	12	•	-7.7%	-1
	Capias	CA	9		-59.1%	-13
	Motion - Protective Order	MP	6		+50.0%	+2
	Non-Family Abuse Protective Order	AP	5		+150.0%	+3
	Violation of Protective Order	PV	2	▼	-50.0%	-2
	Total		300		5.3%	+15
Juvenile	Custody Visitation	CV	164		+7.9%	+12
Juvenne	Misdemeanor	DM	27		+80.0%	+12
	Traffic	Т	23	•	-14.8%	-4
	Abuse and Neglect	AN	15		-46.4%	-13
	Motion - Protective Order	MP	14		+75.0%	+6
	Truancy	TR	6	A	+200.0%	+4
	Non-Family Abuse Protective Order	AP	5		+400.0%	+4
	Paternity	PT	3	\leftrightarrow		-
	Child In Need of Services	CS	2	A	+100.0%	+1
	Family Abuse - Protective Order	FP	2		-	+2
	Foster Care Review	FC	2	•	-66.7%	-4
	Initial Foster Care	IF	2	A	-	+2
	Relief of Custody	CR	2		-	+2
	Remand Visitation	RV	2	A	-	+2
	Status	ST	2			-
	Capias	CA	1		-	+1
	Emergency Custody Order	EC	1		-	+1
	Felony	DF	1	•	-50.0%	-1
	Temporary Detention Order	TD	1	\Leftrightarrow		-
	Civil Violation	CI	0	•	-100.0%	-1
	Permanency Planning	PH	0	•	-100.0%	-3
	Show Cause	SC	0	•	-100.0%	-3
	Voluntary Continuing Services and Suppor	rt Agreen VA	0		-100.0%	-1
	Total		275	A	7.4%	+19
	GRAND TOTAL		575	A	6.3%	+34

Filings by Major Case Category**

Category	Summary	Change	% Change	Absolute Change
Adult Criminal	97	▼	-31.2%	-44
Child Dependency	21		-44.7%	-17
Child in Need of Services/Supervision	8		+166.7%	+5
Custody and Visitation	168	A	+8.4%	+13
Delinquency	28	▼	+40.0%	+8
Juvenile Miscellaneous	2			0
New to Workload Study	0	•	-100.0%	-1
-				

* Compared to same time period as previous year

** Case Type Categories are defined in the 2017 Virginia Judicial Workload Assessment

January 2024 thru December 2024 Filings (Compared to January 2023 thru December 2023)

GRAND TOTAL

Cumberland District: 10 FIPS: 049

+34

6.3%

			District. 1	0 11 3. 015
Other	54		-1.8%	-1
Protective Orders	75		+134.4%	+43
Support	99		+47.8%	+32
Traffic	23	▼	-14.8%	-4

575

* Compared to same time period as previous year

** Case Type Categories are defined in the 2017 Virginia Judicial Workload Assessment

January 2024 thru December 2024 Filings (Compared to January 2023 thru December 2023)



Filings by Division & Code

Division	Case Type Description	Code	Summary	Change	% Change	Absolute Change
Adult	Misdemeanor	СМ	255	•	-12.7%	-37
Adult	Show Cause	SC	218		+5.8%	+12
	Civil Support	VS	213	•	-25.3%	-72
	Other	ОТ	203		-1.9%	-4
	Family Abuse - Protective Order	FP	98		+8.9%	+8
	Felony	CF	68	-	-4.2%	-3
	Capias	CA	52		+44.4%	+16
	Remand Support	RS	12		+140.0%	+7
	Non-Family Abuse Protective Order	AP	9		+28.6%	+2
	Violation Family Abuse Protective Order	PS		-	+500.0%	+2
	Motion - Protective Order	MP	6		+300.0%	
			4			+1
	Violation of Protective Order	PV	4	≜	+33.3%	+1
	Restricted License for Non-Support	SL	2		-60.0%	-3
	Criminal Support	CS	0		-100.0%	-4
	Total		1,144	•	-5.8%	-71
Juvenile	Custody Visitation	CV	537		+31.0%	+127
	Misdemeanor	DM	122		+11.9%	+13
	Traffic	Т	52		+10.6%	+5
	Felony	DF	42	▼	-20.8%	-11
	Paternity	PT	35	•	-10.3%	-4
	Remand Custody	RC	15		+66.7%	+6
	Remand Visitation	RV	15		+200.0%	+10
	Voluntary Continuing Services and Support Agreen	VA	15		+15.4%	+2
	Motion - Protective Order	MP	14		+16.7%	+2
	Truancy	TR	13		+225.0%	+9
	Relief of Custody	CR	8		+166.7%	+5
	Temporary Detention Order	TD	8		+14.3%	+1
	Terminate Parental Rights	TP	8		+700.0%	+7
	Child In Need of Services	CS	8		+40.0%	+2
	Civil Violation	CI	7	-	-12.5%	-1
		PH	7	• •		-4
	Permanency Planning				-36.4%	-4
	Non-Family Abuse Protective Order	AP	5	\Leftrightarrow	. 100.00/	-
	Emergency Custody Order	EC	4	_	+100.0%	+2
	Foster Care Review	FC	4	▼	-69.2%	-9
	Other	ОТ	4	\Leftrightarrow		-
	Abuse and Neglect	AN	3	•	-70.0%	-7
	Capias	CA	3		-	+3
	Initial Foster Care	IF	2	A	-	+2
	Status	ST	2		-50.0%	-2
	Emancipation	EP	1	A	-	+1
	Family Abuse - Protective Order	FP	1		-	+1
	Qualified Residential Treatment	QR	1	\Leftrightarrow		-
	Total		935		20.6%	+160
	GRAND TOTAL		2,079		4.5%	+89

* Compared to same time period as previous year

** Case Type Categories are defined in the 2017 Virginia Judicial Workload Assessment

The data reported reflect the case management system. The case types reported may not necessitate judicial involvement. 3/5/2025 1:02:45PM

District: 10 FIPS: 083

Halifax

January 2024 thru December 2024 Filings (Compared to January 2023 thru December 2023)

Halifax


Filings by Major Case Category**				
Category	Summary	Change	% Change	Absolute Change
Adult Criminal	506		-8.8%	-49
Child Dependency	48		-7.7%	-4
Child in Need of Services/Supervision	20		+122.2%	+11
Custody and Visitation	572		+27.4%	+123
Delinquency	167		+3.1%	+5
Juvenile Miscellaneous	3		-25.0%	-1
New to Workload Study	7	•	-12.5%	-1
Other	261		+9.2%	+22
Protective Orders	131		+12.0%	+14
Support	312	•	-10.3%	-36
Traffic	52		+10.6%	+5
GRAND TOTAL	2,079		4.5%	+89

* Compared to same time period as previous year

January 2024 thru December 2024 Filings (Compared to January 2023 thru December 2023)

Lunenburg

District: 10 FIPS: 111



Filings by Division & Code

Division	Case Type Description	Code	Summary	Change	% Change	Absolute Change
Adult	Misdemeanor	СМ	103		+41.1%	+30
Auun	Civil Support	VS	99	▼	-7.5%	-8
	Show Cause	SC	71	A	+2.9%	+2
	Other	ОТ	60	▼	-13.0%	-9
	Family Abuse - Protective Order	FP	42		+20.0%	+7
	Felony	CF	18		+5.9%	+1
	Capias	CA	13		+8.3%	+1
	Violation of Protective Order	PV	6		-	+6
	Motion - Protective Order	MP	4		+33.3%	+1
	Non-Family Abuse Protective Order	AP	2	▼	-50.0%	-2
	Total		418		7.5%	+29
Juvenile		CV	213	A	+21.0%	+37
Javenie		DM	72		+35.8%	+19
	Traffic	Т	16		+33.3%	+4
	5	AN	13		+30.0%	+3
		DF	11	\checkmark	-47.6%	-10
	Child In Need of Services	CS	8		+166.7%	+5
	Truancy	TR	8		-46.7%	-7
	Permanency Planning	PH	7		+600.0%	+6
	Entrustment	ET	6	A	+500.0%	+5
	· · · · · · · · · · · · · · · · · · ·	TD	5		+66.7%	+2
	Foster Care Review	FC	4	▼	-55.6%	-5
	Status	ST	4	▼	-71.4%	-10
	Terminate Parental Rights	ТР	3		-	+3
	Civil Violation	CI	2	\Leftrightarrow		-
	Paternity	PT	2	▼	-80.0%	-8
	Show Cause	SC	2		-	+2
	Initial Foster Care	IF	1	▼	-80.0%	-4
	Motion - Protective Order	MP	1		-	+1
	Non-Family Abuse Protective Order	AP	1	▼	-83.3%	-5
Voluntary Continuin	Voluntary Continuing Services and Support Agreen	VA	1	\Leftrightarrow		-
	Family Abuse - Protective Order	FP	0	•	-100.0%	-1
		ОТ	0	▼	-100.0%	-3
	Relief of Custody	CR	0	\checkmark	-100.0%	-2
	Total		380		9.2%	+32
	GRAND TOTAL		798		8.3%	+61

Filings by Major Case Category**

Category	Summary	Change	% Change	Absolute Change
Adult Criminal	183		+15.1%	+24
Child Dependency	35		+20.7%	+6
Child in Need of Services/Supervision	16		-11.1%	-2
Custody and Visitation	215	▼	+15.6%	+29
Delinquency	85		+14.9%	+11
Juvenile Miscellaneous	4	▼	-71.4%	-10
New to Workload Study	2	\Leftrightarrow		0
-				

* Compared to same time period as previous year

** Case Type Categories are defined in the 2017 Virginia Judicial Workload Assessment

		PSS - JCMS CASELOAD STATISTICS OF THE JUVENILE & DOMESTIC RELATIONS DISTRICT COURTS anuary 2024 thru December 2024 Filings (Compared to January 2023 thru December 2023)		enburg FIPS: 111	
Other	65	•	-13.3%	-10	
Protective Orders	50		+2.0%	+1	
Support	127		+6.7%	+8	
Traffic	16		+33.3%	+4	
GRAND TOTAL	798	A	8.3%	+61	

January 2024 thru December 2024 Filings (Compared to January 2023 thru December 2023)

2024 Overall GRAND TOTAL Distribution of Caseload Change* Percentage (%) of Caseload 2024 <u>2023</u> +32 49% 2,049 Adult 1,007 4.0% 🔺 +39 Adult 48.0% 49.1% 1.6% 51% -0.7% 🔻 52.0% <u>50.9%</u> Juvenile 1,042 -7 Juvenile 2024 **GRAND TOTAL** 2,049 100% 1.6% 🔺 +32 **GRAND TOTAL** 100% 100% I 2023

Filings by Division & Code

Division	Case Type Description	Code	Summary	Change	% Change	Absolute Change
Adult	Civil Support	VS	209	•	-8.7%	-20
Aduit	Show Cause	SC	193		+13.5%	+23
	Misdemeanor	CM	190	A	+7.3%	+13
	Other	ОТ	131	A	-18.6%	-30
	Felony	CF	118		+96.7%	+58
	Family Abuse - Protective Order	FP	87	\Leftrightarrow		-
	Capias	CA	33	•	-17.5%	-7
	Motion - Protective Order	MP	15	•	-6.3%	-1
	Non-Family Abuse Protective Order	AP	11	A	+120.0%	+6
	Remand Support	RS	9	\Leftrightarrow		-
	Violation of Protective Order	PV	5	•	-44.4%	-4
	Protective Order	PC	3		-	+3
	Restricted License for Non-Support	SL	2	\Leftrightarrow		-
	Violation Family Abuse Protective Order	PS	1		-	+1
	Bond Forfeiture	BF	0	•	-100.0%	-2
	Criminal Support	CS	Ō	▼	-100.0%	-1
	Total		1,007		4.0%	+39
uvenile	Custody Visitation	CV	480	•	-7.9%	-41
avenie	Misdemeanor	DM	154	A	+18.5%	+24
	Traffic	Т	73	A	+23.7%	+14
	Motion - Protective Order	MP	65		+4.8%	+3
	Paternity	PT	63		+31.3%	+15
	Felony	DF	45	A	+60.7%	+17
	Abuse and Neglect	AN	34		+3.0%	+1
	Truancy	TR	18	A	+260.0%	+13
	Remand Custody	RC	16	▼	-15.8%	-3
	Remand Visitation	RV	16		+23.1%	+3
	Status	ST	15	•	-42.3%	-11
	Permanency Planning	PH	12	•	-7.7%	-1
	Child In Need of Services	CS	11	•	-45.0%	-9
	Foster Care Review	FC	9	▼	-35.7%	-5
	Terminate Parental Rights	ТР	9	•	-25.0%	-3
	Initial Foster Care	IF	8	▼	-50.0%	-8
	Emergency Custody Order	EC	4		+300.0%	+3
	Temporary Detention Order	TD	4	•	-33.3%	-2
	Civil Violation	CI	2		-	+2
	Entrustment	ET	1	•	-75.0%	-3
Non-Family Abus Relief of Custody Voluntary Contin	Non-Family Abuse Protective Order	AP	1	•	-80.0%	-4
		CR	1	▼	-85.7%	-6
	Voluntary Continuing Services and Support Ag	green VA	1	•	-75.0%	-3
	Child at Risk	RI	0	•	-100.0%	-1
	Other	ОТ	õ	•	-100.0%	-1
	Qualified Residential Treatment	QR	Ő	•	-100.0%	-1
	Total		1,042	•	-0.7%	-7
			-			

* Compared to same time period as previous year

** Case Type Categories are defined in the 2017 Virginia Judicial Workload Assessment

The data reported reflect the case management system. The case types reported may not necessitate judicial involvement. 3/5/2025 1:02:45PM

District: 10 FIPS: 117

January 2024 thru December 2024 Filings (Compared to January 2023 thru December 2023)

Mecklenburg

District: 10 FIPS: 117

Filings by Major Case Category**				
Category	Summary	Change	% Change	Absolute Change
Adult Criminal	456		+10.7%	+44
Child Dependency	75	•	-28.6%	-30
Child in Need of Services/Supervision	29		+16.0%	+4
Custody and Visitation	543		-4.6%	-26
Delinquency	199		+25.9%	+41
Juvenile Miscellaneous	15	•	-42.3%	-11
New to Workload Study	2		-	+2
Other	180	A	-14.3%	-30
Protective Orders	179		+2.3%	+4
Support	298	▼	+7.2%	+20
Traffic	73		+23.7%	+14
GRAND TOTAL	2,049		1.6%	+32

* Compared to same time period as previous year

January 2024 thru December 2024 Filings (Compared to January 2023 thru December 2023)



Filings by Division & Code

Division	Case Type Description	Code	Summary	Change	% Change	Absolute Change
Adult	Civil Support	VS	126	•	-13.7%	-20
Auun	Show Cause	SC	118		-2.5%	-3
	Misdemeanor	CM	106	•	-11.7%	-14
	Other	ОТ	101	▼	-21.1%	-27
	Family Abuse - Protective Order	FP	53	A	+15.2%	+7
	Felony	CF	37		+8.8%	+3
	Capias	CA	29	▼	-6.5%	-2
	Motion - Protective Order	MP	10	▲	+25.0%	+2
	Non-Family Abuse Protective Order	AP	3	•	-70.0%	-7
	Protective Order	PC	1		-	+1
	Restricted License for Non-Support	SL	1		-	+1
	Total		585	▼	-9.2%	-59
Juvenile	Custody Visitation	CV	313	•	-12.6%	-45
Juvenne	Misdemeanor	DM	51		+2.0%	+1
	Traffic	Т	45	▼	-23.7%	-14
	Felony	DF	33		+175.0%	+21
	Motion - Protective Order	MP	13	A	+1,200.0%	+12
	Paternity	PT	12		+71.4%	+5
	Temporary Detention Order	TD	9		+125.0%	+5
	Child In Need of Services	CS	7	•	-22.2%	-2
	Abuse and Neglect	AN	5		-44.4%	-4
	Truancy	TR	4	\leftrightarrow		-
	Capias	CA	3	A	+200.0%	+2
	Emergency Custody Order	EC	3		+50.0%	+1
	Non-Family Abuse Protective Order	AP	3	▲	-	+3
	Show Cause	SC	3	▼	-50.0%	-3
	Permanency Planning	PH	2	A	-	+2
	Remand Custody	RC	2	▲	+100.0%	+1
	Civil Violation	CI	1	▲	-	+1
	Foster Care Review	FC	1	▼	-66.7%	-2
	Other	ОТ	1		-	+1
	Remand Visitation	RV	1	\Leftrightarrow		-
	Status	ST	1		-	+1
	Terminate Parental Rights	ТР	0	•	-100.0%	-2
	Total		513	▼	-3.0%	-16
	GRAND TOTAL		1,098	•	-6.4%	-75

Filings by Major Case Category**

Category	Summary	Change	% Change	Absolute Change
Adult Criminal	216		-17.9%	-47
Child Dependency	8		-42.9%	-6
Child in Need of Services/Supervision	11	▼	-26.7%	-4
Custody and Visitation	325		-11.0%	-40
Delinquency	90		+34.3%	+23
Juvenile Miscellaneous	1		-	+1
New to Workload Study	1		-	+1

* Compared to same time period as previous year

** Case Type Categories are defined in the 2017 Virginia Judicial Workload Assessment


The data reported reflect the case management system. The case types reported may not necessitate judicial involvement. 3/5/2025 1:02:45PM

Prince Edward

District: 10 FIPS: 147

	Prince Edward District: 10 FIPS: 14		
117		-14.0%	-19
82	A	+26.2%	+17
202		+6.9%	+13
45	•	-23.7%	-14
1,098	•	-6.4%	-75
	2023 thru December 2023) 117 82 202 45	117 ▲ 82 ▲ 202 ▲ 45 ▼	2023 thru December 2023) District: 10 117 ▲ -14.0% 82 ▲ +26.2% 202 ▲ +6.9% 45 ▼ -23.7%

January 2024 thru December 2024 Filings (Compared to January 2023 thru December 2023)



Filings by Division & Code

Division	Case Type Description	Code	Summary	Change	% Change	Absolute Change
Adult	Misdemeanor	СМ	107		+46.6%	+34
Auun	Civil Support	VS	93	A	+22.4%	+17
	Show Cause	SC	83	A	+3.8%	+3
	Other	ОТ	78	A	+20.0%	+13
	Felony	CF	38		+153.3%	+23
	Family Abuse - Protective Order	FP	29	•	-3.3%	- 1
	Capias	CA	22		-21.4%	- (
	Motion - Protective Order	MP	5	\Leftrightarrow		
	Remand Support	RS	4		+33.3%	+
	Non-Family Abuse Protective Order	AP	3	A	+50.0%	+
	Bond Forfeiture	BF	0	•	-100.0%	- '
	Protective Order	PC	0	•	-100.0%	- 1
	Restricted License for Non-Support	SL	0	•	-100.0%	-1
	Total		462		21.6%	+82
uvenile	Custody Visitation	CV	186	•	-25.6%	-64
uvenne	Show Cause	SC	75	A	+23.0%	+14
	Truancy	TR	31		+158.3%	+19
	Misdemeanor	DM	30	A	+11.1%	+
	Felony	DF	12	A	+9.1%	+
	Remand Custody	RC	12		+9.1%	+ '
	Foster Care Review	FC	4	▲	+100.0%	+2
	Paternity	PT	4	•	-20.0%	- "
	Special Immigrant Juvenile Status	SI	4		-	+4
	Terminate Parental Rights	TP	4		-	+4
	Traffic	Т	4	•	-60.0%	-(
	Child In Need of Services	CS	2	•	-33.3%	
	Non-Family Abuse Protective Order	AP	2	\Leftrightarrow		
	Permanency Planning	PH	2	•	-80.0%	-8
	Remand Visitation	RV	2		-	+
	Temporary Detention Order	TD	2	\Leftrightarrow		
	Voluntary Continuing Services and Support		2	•	-50.0%	-
	Emergency Custody Order	EC	1			+
	Initial Foster Care	IF	1		_	+
	Status	ST	1		_	+
Abuse and Neglect Motion - Protective Or		AN	0	-	-100.0%	- "
		MP	0	V	-100.0%	-3
	Other	OT	0	T	-100.0%	-2
	Qualified Residential Treatment	QR	0	• • •	-100.0%	-4
	Relief of Custody	CR	0	÷.	-100.0%	
	Total	CK		• • • • • • • • • • • • • • • • • • •	-100.0%	-40
	GRAND TOTAL		843	•	5.2%	+42

Filings by Major Case Category**

Category	Summary	Change	% Change	Absolute Change
Adult Criminal	215	▼	+18.1%	+33
Child Dependency	13		-40.9%	-9
Child in Need of Services/Supervision	33		+120.0%	+18

* Compared to same time period as previous year

** Case Type Categories are defined in the 2017 Virginia Judicial Workload Assessment

The data reported reflect the case management system. The case types reported may not necessitate judicial involvement. 3/5/2025 1:02:45PM

District: 11

January 2024 thru December 2024 Filings (Compared to January 2023 thru December 2023)

Amelia District: 11 FIPS: 007

GRAND TOTAL	843	A	5.2%	+42
Traffic	4	▼	-60.0%	-6
Support	128		+37.6%	+35
Protective Orders	39	▼.	-7.1%	-3
Other	99	A	+19.3%	+16
New to Workload Study	4	A	-	+4
Juvenile Miscellaneous	1		-	+1
Delinquency	117		+18.2%	+18
Custody and Visitation	190	▼	-25.5%	-65

* Compared to same time period as previous year

** Case Type Categories are defined in the 2017 Virginia Judicial Workload Assessment

January 2024 thru December 2024 Filings (Compared to January 2023 thru December 2023)



Filings by Division & Code

Division	Case Type Description	Code	Summary	Change	% Change	Absolute Change
Adult	Misdemeanor	CM	234	▼	-13.7%	-37
Addit	Other	ОТ	199	•	-2.0%	-2
	Show Cause	SC	193	A	+46.2%	+61
	Civil Support	VS	179	•	-7.7%	-15
	Felony	CF	114		+48.1%	+37
	Capias	CA	65	A	+20.4%	+11
	Family Abuse - Protective Order	FP	62	•	-18.4%	-14
	Non-Family Abuse Protective Order	AP	7	•	-22.2%	-2
	Motion - Protective Order	MP	5	•	-61.5%	- 8
	Criminal Support	CS	1		-	+
	Restricted License for Non-Support	SL	0		-100.0%	- '
	Total		1,059	A	2.8%	+29
Juvenile	Custody Visitation	CV	529	▼	-12.1%	-73
Javenne	Misdemeanor	DM	134	A	+32.7%	+33
	Traffic	Т	67	•	-17.3%	-14
	Abuse and Neglect	AN	36		+111.8%	+1
	Foster Care Review	FC	28	A	+154.5%	+1
	Permanency Planning	PH	24		+14.3%	+
	Felony	DF	17	▼	-68.5%	-3
	Initial Foster Care	IF	14	A	+133.3%	+
	Terminate Parental Rights	TP	14	•	-12.5%	-1
	Paternity	PT	10	•	-54.5%	-1
	Emergency Custody Order	EC	7	A	+600.0%	+
	Temporary Detention Order	TD	7	\Leftrightarrow		
	Child In Need of Services	CS	5	•	-50.0%	-
	Show Cause	SC	5	•	-50.0%	-
	Other	ОТ	4		+300.0%	+
	Truancy	TR	4		+300.0%	+
	Capias	CA	3	•	-50.0%	-
	Non-Family Abuse Protective Order	AP	1	▼	-50.0%	-
	Relief of Custody	CR	1	\Leftrightarrow		
	Restricted Operators License	RL	1		-	+
	Special Immigrant Juvenile Status	SI	1	•	-50.0%	-
Vol	Voluntary Continuing Services and Support	Agreen VA	1		-	+
	Civil Violation	CI	0	•	-100.0%	-7
	Emancipation	EP	0	▼	-100.0%	- '
	Status	ST	0	•	-100.0%	- '
	Violation Family Abuse Protective Order	PS	0		-100.0%	- '
	Total		913	•	-6.6%	-64
	GRAND TOTAL		1,972	•	-1.7%	-35

Filings by Major Case Category**

Category	Summary	Change	% Change	Absolute Change
Adult Criminal	524		+11.3%	+53
Child Dependency	118	A	+63.9%	+46
Child in Need of Services/Supervision	9		-18.2%	-2
Custody and Visitation	539	▼	-13.6%	-85

* Compared to same time period as previous year

** Case Type Categories are defined in the 2017 Virginia Judicial Workload Assessment

The data reported reflect the case management system. The case types reported may not necessitate judicial involvement. 3/5/2025 1:02:45PM

Dinwiddie

District: 11 FIPS: 053

CPSS - JCMS CASELOAD STATISTICS OF THE JUVENILE & DOMESTIC RELATIONS DISTRICT COURTS January 2024 thru December 2024 Filings (Compared to January 2023 thru December 2023)		Dinwiddie District: 11 FIPS: 053		
Delinquency	159	•	-7.6%	-13
Juvenile Miscellaneous	0	•	-100.0%	-2
New to Workload Study	1	•	-75.0%	-3
Other	217		+2.4%	+5
Protective Orders	75	▼	-25.0%	-25
Support	262		+1.6%	+4
Traffic	68	A	-16.0%	-13
GRAND TOTAL	1,972	•	-1.7%	-35

* Compared to same time period as previous year

** Case Type Categories are defined in the 2017 Virginia Judicial Workload Assessment

January 2024 thru December 2024 Filings (Compared to January 2023 thru December 2023)



Filings by Division & Code

	GRAND TOTAL		921	•	-6.3%	
	Total		409	•	-16.5%	
	Terminate Parental Rights	TP	0	•	-100.0%	
	Qualified Residential Treatment	QR	0	•	-100.0%	
	Permanency Planning	PH	0	—	-100.0%	
	Status	ST	1		-75.0%	
	Remand Visitation	RV	1		-30.0%	
	Remand Custody	RC	1	•	-87.5% -50.0%	
	Other Paternity	OT PT	1	•	-85.7% -87.5%	
	Non-Family Abuse Protective Order	AP	1		-66.7%	
	Temporary Detention Order	TD	2	\Leftrightarrow	CC 70/	
	Initial Foster Care	IF	2		+100.0%	
	Civil Violation	CI	2	•	-33.3%	
	Foster Care Review	FC	3		-57.1%	
	Voluntary Continuing Services and Support		4	▼	-42.9%	
	Child In Need of Services	CS	4		+100.0%	
	Motion - Protective Order	MP	5		+400.0%	
	Felony	DF	7	•	-56.3%	
	Traffic	Т	14	•	-48.1%	
	Abuse and Neglect	AN	21		+50.0%	
	Truancy	TR	22		+15.8%	
	Show Cause	SC	46		+64.3%	
avenne	Misdemeanor	DM	47	•	-21.7%	
uvenile	Custody Visitation	CV	224	•	-14.2%	
	Total		512		3.9%	
	Criminal Support	CS	0	▼	-100.0%	
	Protective Order	PC	1		-	
	Emergency Substantial Risk Order	SR	1		-	
	Remand Support	RS	2		-	
	Non-Family Abuse Protective Order	AP	2	A	+100.0%	
	Violation of Protective Order	PV	3	-	-66.7%	
	Motion - Protective Order	MP	8		+60.0%	
	Family Abuse - Protective Order	FP	20	V	-36.4%	
	Felony	CF	28		-3.4%	
	Capias	CA	35		-10.0%	
	Civil Support	VS	92 89	•	-16.8%	
	Show Cause	SC	94		+37.3%	
Adult	Other	OT	136 94	-	-6.0%	
	Misdemeanor	CM	120	•	+29.5%	

Filings by Major Case Category**

Category	Summary	Change	% Change	Absolute Change
	-	5	5	5
Adult Criminal	247		+14.4%	+31
Child Dependency	30	▼	-36.2%	-17
Child in Need of Services/Supervision	26		+23.8%	+5
Custody and Visitation	225	•	-16.4%	-44

* Compared to same time period as previous year

** Case Type Categories are defined in the 2017 Virginia Judicial Workload Assessment

The data reported reflect the case management system. The case types reported may not necessitate judicial involvement. 3/5/2025 1:02:45PM

Nottoway

District: 11 FIPS: 135

CPSS - JCMS CASELOAD STATISTICS OF THE JUVENILE & DOMESTIC RELATIONS DISTRICT COURTS January 2024 thru December 2024 Filings (Compared to January 2023 thru December 2023)		No District: 11	ottoway FIPS: 135	
Delinquency	100	•	-3.8%	-4
Juvenile Miscellaneous	1	A	-75.0%	-3
New to Workload Study	3			0
Other	101	A	-9.0%	-10
Protective Orders	37	A	-14.0%	-6
Support	137	•	-0.7%	-1
Traffic	14	•	-48.1%	-13
GRAND TOTAL	921	•	-6.3%	-62

* Compared to same time period as previous year

** Case Type Categories are defined in the 2017 Virginia Judicial Workload Assessment

January 2024 thru December 2024 Filings (Compared to January 2023 thru December 2023)





Filings by Division & Code

Absolute Change	% Change	Change	Summary	Code	Case Type Description	Division
+135	+26.0%		654	СМ	Misdemeanor	Adult
+62	+13.3%		528	ОТ	Other	Adult
+136	+57.6%	A	372	VS	Civil Support	
-46	-22.8%	▼	156	SC	Show Cause	
+13	+9.2%	▲	154	CF	Felony	
-8	-5.4%	A	141	CA	Capias	
+8	+7.9%		109	FP	Family Abuse - Protective Order	
-2	-28.6%	▼	10	MP	Motion - Protective Order	
-1	-12.5%	▼	7	PV	Violation of Protective Order	
+2	+100.0%		4	AP	Non-Family Abuse Protective Order	
-8	-80.0%	•	2	BF	Bond Forfeiture	
+2	-		2	PC	Protective Order	
-1	-50.0%	▼	1	SL	Restricted License for Non-Support	
-1	-100.0%	•	0	RS	Remand Support	
+289	15.6%		2,140		Total	
+6	+1.0%		610	CV	Custody Visitation	Juvenile
-33	-23.1%	•	110	MC	Mental Commitment	Juvenne
		\Leftrightarrow	96	DM	Misdemeanor	
-2	-3.0%	•	64	DF	Felony	
-21	-44.7%	•	26	Т	Traffic	
+17	+242.9%		24	PH	Permanency Planning	
+9	+64.3%		23	SC	Show Cause	
-16	-47.1%	•	18	AN	Abuse and Neglect	
+1	+5.9%		18	TR	Truancy	
3-	-34.8%	•	15	FC	Foster Care Review	
-4	-23.5%	•	13	PT	Paternity	
+2	+20.0%		12	TD	Temporary Detention Order	
-7	-41.2%	•	10	IF	Initial Foster Care	
+4	+80.0%		9	EC	Emergency Custody Order	
+5	+250.0%		7	OT	Other	
+4	+133.3%		7	ST	Status	
-6	-50.0%	•		AP	Non-Family Abuse Protective Order	
-2	-25.0%	÷.	6	SI	Special Immigrant Juvenile Status	
-6	-50.0%	•	6	TP	Terminate Parental Rights	
+2	+100.0%		6 4	CS	Child In Need of Services	
τZ	+100.076			FP	Family Abuse - Protective Order	
+1	+100.0%	↓	2		Voluntary Continuing Services and Support	
+1	+100.076		2	CA		
	-		1		Capias Civil Violetion	
+1	-	A		CI	Civil Violation	
+1	-			EP	Emancipation Baliaf of Custodu	
-2	-66.7%	<u> </u>	1	CR	Relief of Custody	
-1	-100.0%	_	0	QR	Qualified Residential Treatment	
- 7	-100.0%	_	0	RC	Remand Custody	
-4	-100.0%		0	RV	Remand Visitation	
-65	-5.6%	•	1,092		Total	
+224	7.4%		3,232		GRAND TOTAL	

* Compared to same time period as previous year

** Case Type Categories are defined in the 2017 Virginia Judicial Workload Assessment

January 2024 thru December 2024 Filings (Compared to January 2023 thru December 2023)

Petersburg


District: 11 FIPS: 730

Filings by Major Case Category**				
Category	Summary	Change	% Change	Absolute Change
Adult Criminal	1,029		+13.2%	+120
Child Dependency	76		-22.4%	-22
Child in Need of Services/Supervision	23		+15.0%	+3
Custody and Visitation	623	▼	+0.3%	+2
Delinquency	183		+4.6%	+8
Juvenile Miscellaneous	8		+166.7%	+5
New to Workload Study	7		-12.5%	-1
Other	666		+4.4%	+28
Protective Orders	131			0
Support	460		+28.5%	+102
Traffic	26	•	-44.7%	-21
GRAND TOTAL	3,232		7.4%	+224

* Compared to same time period as previous year

January 2024 thru December 2024 Filings (Compared to January 2023 thru December 2023)

Powhatan District: 11 FIPS: 145



Filings by Division & Code

Division	Case Type Description	Code	Summary	Change	% Change	Absolute Change
Adult	Show Cause	SC	117		-1.7%	-2
Auun	Civil Support	VS	116	•	-1.7%	-2
	Misdemeanor	CM	105	▼	-13.9%	-17
	Other	ОТ	93	▲	+9.4%	+8
	Family Abuse - Protective Order	FP	52	▲	+30.0%	+12
	Felony	CF	46	▲	+91.7%	+22
	Capias	CA	29	A	+11.5%	+3
	Remand Support	RS	9	▼	-25.0%	-3
	Motion - Protective Order	MP	6	▼	-45.5%	-5
	Non-Family Abuse Protective Order	AP	3	▼	-40.0%	-2
	Violation Family Abuse Protective Order	PS	1		-	+1
	Violation of Protective Order	PV	1	\Leftrightarrow		-
	Total		578		2.7%	+15
Juvenile	Custody Visitation	CV	331		+17.0%	+48
Juvenne	Misdemeanor	DM	50		+42.9%	+15
	Traffic	Т	29		+3.6%	+1
	Felony	DF	28	▲	+47.4%	+9
	Show Cause	SC	24	▼	-36.8%	-14
	Child In Need of Services	CS	9	▲	+50.0%	+3
	Civil Violation	CI	8		-	+8
	Truancy	TR	8		+14.3%	+1
	Remand Custody	RC	7	▼	-50.0%	-7
	Remand Visitation	RV	7	▼	-46.2%	-6
	Abuse and Neglect	AN	5	▼	-50.0%	-5
	Permanency Planning	PH	5		+66.7%	+2
	Non-Family Abuse Protective Order	AP	4		+100.0%	+2
	Other	ОТ	4		+300.0%	+3
	Status	ST	4		+100.0%	+2
	Foster Care Review	FC	3	▼	-50.0%	-3
	Temporary Detention Order	TD	2		-	+2
	Family Abuse - Protective Order	FP	1	A	-	+1
	Initial Foster Care	IF	1	•	-50.0%	-1
	Motion - Protective Order	MP	1		-	+1
	Voluntary Continuing Services and Support	Agreen VA	1		-	+1
	Capias	CA	0	•	-100.0%	-1
	Paternity	PT	0	•	-100.0%	-1
	Qualified Residential Treatment	QR	0		-100.0%	-2
	Total		532		12.5%	+59
	GRAND TOTAL		1,110		7.1%	+74

Filings by Major Case Category**

Category	Summary	Change	% Change	Absolute Change
Adult Criminal	247		+0.8%	+2
Child Dependency	15	A	-34.8%	-8
Child in Need of Services/Supervision	17		+30.8%	+4
Custody and Visitation	331	▼	+16.5%	+47
Delinquency	102	▼	+9.7%	+9

* Compared to same time period as previous year

** Case Type Categories are defined in the 2017 Virginia Judicial Workload Assessment

January 2024 thru December 2024 Filings (Compared to January 2023 thru December 2023)

Powhatan District: 11 FIPS: 145

Juvenile Miscellaneous	4		+100.0%	+2
New to Workload Study	8		-	+8
Other	122	A	-2.4%	-3
Protective Orders	67		+15.5%	+9
Support	168		+1.8%	+3
Traffic	29		+3.6%	+1
GRAND TOTAL	1,110		7.1%	+74

* Compared to same time period as previous year

** Case Type Categories are defined in the 2017 Virginia Judicial Workload Assessment

January 2024 thru December 2024 Filings (Compared to January 2023 thru December 2023)



Filings by Division & Code

Division	Case Type Description	Code	Summary	Change	% Change	Absolute Change
Adult	Civil Support	VS	2,115	▼	-3.6%	-79
Auur	Misdemeanor	СМ	1,995	▼	-5.3%	-111
	Show Cause	SC	1,752	▼	-6.3%	-117
	Other	ΟΤ	1,481	▼	+4.4%	+62
	Family Abuse - Protective Order	FP	855	▼	-6.9%	-63
	Felony	CF	663		+6.6%	+41
	Capias	CA	476	▼	+9.9%	+43
	Remand Support	RS	149	▼	-25.5%	-51
	Motion - Protective Order	MP	111	▼	-28.8%	-45
	Violation of Protective Order	PV	66	A	+22.2%	+12
	Non-Family Abuse Protective Order	AP	47	A	+27.0%	+10
	Protective Order	PC	1		-	+1
	Criminal Support	CS	0	▼	-100.0%	-1
	Return of Desposit (Bondsman)	RD	0	▼	-100.0%	-1
	Violation Family Abuse Protective Order	PS	0	•	-100.0%	-3
	Total	-	9,711	•	-3.0%	-302
Juvenile	Custody Visitation	CV	5,684	▼	-10.4%	-659
Juvenne	Misdemeanor	DM	1,218	▼	-13.4%	-189
	Traffic	Т	547	▼	-22.4%	-158
	Felony	DF	462	•	-3.5%	-17
	Remand Custody	RC	212	▼	-45.8%	-179
	Remand Visitation	RV	206	▼	-30.4%	-90
	Special Immigrant Juvenile Status	SI	134		+21.8%	+24
	Status	ST	105	▼	-42.6%	-78
	Permanency Planning	PH	75		+7.1%	+5
	Foster Care Review	FC	60		+22.4%	+11
	Child In Need of Services	CS	55	•	-12.7%	-8
	Abuse and Neglect	AN	51	V	-3.8%	-2
	Paternity	PT	51	•	-28.2%	-20
	Terminate Parental Rights	TP	44	Å	+25.7%	+9
	Non-Family Abuse Protective Order	AP	41		+10.8%	+4
	Temporary Detention Order	TD	35	•	-37.5%	-21
	Initial Foster Care	IF	24	· · · · · · · · · · · · · · · · · · ·	-41.5%	-17
	Truancy	TR	18	· · · · · · · · · · · · · · · · · · ·	-30.8%	-8
	Show Cause	SC	17	▼	+41.7%	+5
	Emergency Custody Order	EC	15	•	-25.0%	-5
	Family Abuse - Protective Order	FP	13	, in the second se	+225.0%	+9
	Voluntary Continuing Services and Support Agreen		11		+37.5%	+3
	Relief of Custody	CR	8	-	-57.9%	-11
	Civil Violation	CI	6		-14.3%	-1
	Motion - Protective Order	MP	_	· · · · · · · · · · · · · · · · · · ·	-40.0%	-4
	Child at Risk	RI	6	×	-40.070	-4 +4
	Capias	CA	4	\Leftrightarrow	-	τ4
	Other	OT	1		-90.0%	-9
	Emancipation	EP			-100.0%	-9
	Juvenile Support	JS	0		-100.0%	-1
	Qualified Residential Treatment	QR	0	• • • • •	-100.0%	
	Total	QK	9,104	• • • • • • • • • • • • • • • • • • •	-100.0% -13.4%	-3 -1,407
		_				
	GRAND TOTAL		18,815	•	-8.3%	-1,709

* Compared to same time period as previous year

** Case Type Categories are defined in the 2017 Virginia Judicial Workload Assessment

The data reported reflect the case management system. The case types reported may not necessitate judicial involvement. 3/5/2025 1:02:45PM

Chesterfield

District: 12 FIPS: 041

January 2024 thru December 2024 Filings (Compared to January 2023 thru December 2023)

District: 12 FIPS: 041

Filings by Major Case Category**

Category	Summary	Change	% Change	Absolute Change
Adult Criminal	4,258		-1.6%	-70
Child Dependency	277	A	-0.4%	-1
Child in Need of Services/Supervision	73	▼	-18.9%	-17
Custody and Visitation	5,735	•	-10.6%	-679
Delinquency	1,698		-10.5%	-200
Juvenile Miscellaneous	105	▼	-42.9%	-79
New to Workload Study	140		+19.7%	+23
Other	2,099	•	-12.3%	-294
Protective Orders	1,073	A	-7.7%	-89
Support	2,810	•	-4.9%	-145
Traffic	547	•	-22.4%	-158
GRAND TOTAL	18,815	▼	-8.3%	-1,709

* Compared to same time period as previous year

January 2024 thru December 2024 Filings (Compared to January 2023 thru December 2023)



Filings by Division & Code

	GRAND TOTAL		1,363	▼	-20.0%	-3
	Total		613	•	-27.6%	-2
	Voluntary Continuing Services and Suppor		0	• •	-100.0%	
	Special Immigrant Juvenile Status	SI	0	• •	-100.0%	
	Qualified Residential Treatment	QR	0	•	-100.0%	
	Capias	CA	0	• • •	-100.0%	
	Remand Custody Abuse and Neglect	RC AN	I	• • •	-66.7% -100.0%	
	Relief of Custody	CR	1	+	-	
	Initial Foster Care	IF	1	•	-90.0%	
	Remand Visitation	RV	2	\leftrightarrow	00.00/	
	Family Abuse - Protective Order	FP	2	A	-	
	Paternity	PT	3	A	+50.0%	
	Emergency Custody Order	EC	3		+50.0%	
	Child In Need of Services	CS	3	•	-50.0%	
	Temporary Detention Order	TD	4	•	-33.3%	
	Permanency Planning	PH	4	•	-60.0%	
	Other	ОТ	5		-	
	Non-Family Abuse Protective Order	AP	6	\Leftrightarrow		
	Foster Care Review	FC	7	▼	-56.3%	
	Terminate Parental Rights	ТР	8	•	-57.9%	
	Show Cause	SC	10		+150.0%	
	Truancy	TR	16		+14.3%	
	Traffic	т	24	•	-57.9%	
	Status	ST	24	<u> </u>	-42.9%	
	Felony	DF	31	▼	-27.9%	
uvenile	Misdemeanor	DM	89	• •	-46.4%	
•	Custody Visitation	CV	369	•	-11.7%	
	Total		750	V	-12.5%	
	Restricted License for Non-Support	SL	0	•	-100.0%	
	Remand Support	RS	<u>-</u> 1	\leftrightarrow	11.070	
	Non-Family Abuse Protective Order	AP	2	• •	-77.8%	
	Motion - Protective Order	MP	7	-	-41.7%	
	Capias	CA	69 56	×	-23.5% -6.7%	
	Family Abuse - Protective Order Felony	CF	80 69	<u> </u>	-23.3%	
	Show Cause	SC FP	103		-11.2% +35.6%	
	Civil Support	VS	126		-10.6%	
	Other Civil Support	OT	139	•	-10.3%	
Adult	Misdemeanor	CM	167	•	-21.6%	
Division	Case Type Description		Summary	Change	% Change	Absolute Ch

Filings by Major Case Category**

Category	Summary	Change	% Change	Absolute Change
Adult Criminal	344	▼	-22.2%	-98
Child Dependency	21		-70.4%	-50
Child in Need of Services/Supervision	28		+33.3%	+7
Custody and Visitation	372	A	-11.4%	-48

* Compared to same time period as previous year

** Case Type Categories are defined in the 2017 Virginia Judicial Workload Assessment

The data reported reflect the case management system. The case types reported may not necessitate judicial involvement. 3/5/2025 1:02:45PM

Colonial Heights District: 12 FIPS: 570

CPSS - JCMS CASELOAD STATISTICS OF THE JUVENILE & DON January 2024 thru December 2024 Filings (Compared to January 2		Colonial Heights District: 12 FIPS: 570		
Delinquency	121	•	-44.0%	-95
Juvenile Miscellaneous	24	A	-42.9%	-18
New to Workload Study	0	•	-100.0%	-1
Other	155	A	-8.3%	-14
Protective Orders	97		+12.8%	+11
Support	177		-1.1%	-2
Traffic	24	•	-57.9%	-33
GRAND TOTAL	1,363	▼	-20.0%	-341

* Compared to same time period as previous year

** Case Type Categories are defined in the 2017 Virginia Judicial Workload Assessment

January 2024 thru December 2024 Filings (Compared to January 2023 thru December 2023)



Filings by Division & Code

Division	Case Type Description	Code	Summary	Change	% Change	Absolute Change
Adult	Other	ОТ	1,632		+3.1%	+49
Auun	Misdemeanor	CM	1,566	A	+2.8%	+42
	Show Cause	SC	1,307		+4.1%	+51
	Civil Support	VS	942	•	-11.8%	-126
	Capias	CA	607	•	-6.6%	-43
	Family Abuse - Protective Order	FP	539		+0.6%	+3
	Felony	CF	418		+4.2%	+17
	Non-Family Abuse Protective Order	AP	33		+32.0%	+8
	Motion - Protective Order	MP	19	•	-5.0%	-1
	Remand Support	RS	8		+700.0%	+7
	Violation of Protective Order	PV	7	A	+40.0%	+2
	Restricted License for Non-Support	SL	6		+100.0%	+3
	Criminal Support	CS	1	A	-	+1
	Emergency Custody Order	EC	1	A	-	+1
	Total		7,086		0.2%	+14
luvonilo	Custody Visitation	CV	3,459	▼	-5.6%	-207
Juvenile	Misdemeanor	DM	565	•	-3.4%	-20
	Felony	DF	253	▼	-32.0%	-119
	Foster Care Review	FC	233		+30.9%	+55
	Paternity	PT	233	•	-27.4%	-88
	Permanency Planning	PH	213	.	+29.9%	+49
	Abuse and Neglect	AN	141		+19.5%	+23
	Special Immigrant Juvenile Status	SI	136		+15.3%	+18
	Traffic	Т	114	•	-1.7%	-2
	Initial Foster Care	IF	95	L L L L L L L L L L L L L L L L L L L	+37.7%	+26
	Terminate Parental Rights	TP	80		+56.9%	+29
	Temporary Detention Order	TD	59		+73.5%	+25
	Mental Commitment	MC	41	•	-16.3%	-8
	Status	ST	41		-6.8%	-3
	Show Cause	SC	31	Ŧ	+10.7%	+3
	Truancy	TR	31	•	+34.8%	+8
	Child In Need of Services	CS	22	-	-33.3%	-11
	Voluntary Continuing Services and Suppor		17	. ↓	-15.0%	-3
	Remand Custody	RC	15		+650.0%	+13
	Non-Family Abuse Protective Order	AP	15	-	-38.9%	-7
	Remand Visitation	RV			-50.9%	+11
	Other	OT	11		+900.0%	+11
		CR	10	-	-47.1%	-8
	Relief of Custody		9			-o +3
	Emergency Custody Order	EC	7	A	+75.0%	+3
	Family Abuse - Protective Order Motion - Protective Order	FP	6		+100.0%	
		MP	4		-	+4
	Civil Violation	CI	1	\leftrightarrow		-
	Entrustment	ET	1	_	-	+1
	Juvenile Support	JS	1		-50.0%	-1
	Qualified Residential Treatment	QR	<u> </u>		-100.0% - 3.4%	-6 -203
	Total		5,840			
	GRAND TOTAL		12,926	•	-1.4%	-189

* Compared to same time period as previous year

** Case Type Categories are defined in the 2017 Virginia Judicial Workload Assessment

The data reported reflect the case management system. The case types reported may not necessitate judicial involvement. 3/5/2025 1:02:45PM

FIPS: 760

District: 13

January 2024 thru December 2024 Filings (Compared to January 2023 thru December 2023)


Richmond District: 13 FIPS: 760

Filings by Major Case Category**				
Category	Summary	Change	% Change	Absolute Change
Adult Criminal	3,089		+1.3%	+40
Child Dependency	789		+26.6%	+166
Child in Need of Services/Supervision	54	▼	-6.9%	-4
Custody and Visitation	3,692	•	-7.4%	-295
Delinquency	848	•	-13.7%	-135
Juvenile Miscellaneous	44	A	-2.2%	-1
New to Workload Study	137		+15.1%	+18
Other	1,781		+6.5%	+108
Protective Orders	612		+1.7%	+10
Support	1,766		-5.1%	-94
Traffic	114	•	-1.7%	-2
GRAND TOTAL	12,926	•	-1.4%	-189

* Compared to same time period as previous year

January 2024 thru December 2024 Filings (Compared to January 2023 thru December 2023)

Henrico District: 14 FIPS: 087



Filings by Division & Code

Division	Case Type Description	Code	Summary	Change	% Change	Absolute Change
Adult	Show Cause	SC	1,934	<u> </u>	+20.6%	+330
Adult	Civil Support	VS	1,816	A	+42.8%	+544
	Misdemeanor	CM	1,634	▼	-6.7%	-118
	Other	ОТ	1,091		+1.7%	+18
	Capias	CA	862		+3.5%	+29
	Family Abuse - Protective Order	FP	664	•	-5.5%	-39
	Felony	CF	658		-8.0%	-57
	Motion - Protective Order	MP	116	•	-2.5%	-3
	Remand Support	RS	70		+169.2%	+44
	Violation of Protective Order	PV	40	-	-20.0%	-10
	Non-Family Abuse Protective Order	AP	27	• •	-30.8%	-12
	Restricted License for Non-Support	SL	14		+55.6%	+5
	Protective Order	PC			+33.0%	+3
		CS	3	-	-100.0%	+3
	Criminal Support		0			
	Temporary Detention Order	TD	0	•	-100.0%	-1
	Total	· · ·	8,929		8.9%	+731
Juvenile	Custody Visitation	CV	5,673		+34.7%	+1,460
Juvenne	Misdemeanor	DM	1,099		+13.8%	+133
	Traffic	Т	549	•	-3.2%	-18
	Felony	DF	343	•	-2.0%	-7
	Abuse and Neglect	AN	151		+54.1%	+53
	Foster Care Review	FC	135		+18.4%	+21
	Permanency Planning	PH	135		+45.2%	+42
	Paternity	PT	134		+57.6%	+49
	Show Cause	SC	131	v	+44.0%	+40
	Special Immigrant Juvenile Status	SI	130	•	+71.1%	+54
	Initial Foster Care	IF	105	—	+78.0%	+46
	Status	ST	72		+38.5%	+20
	Child In Need of Services	CS	62	-	-21.5%	-17
	Remand Visitation	RV			+262.5%	+42
			58			
	Remand Custody	RC	53	<u> </u>	+278.6%	+39
	Temporary Detention Order	TD	47	•	-32.9%	-23
	Terminate Parental Rights	TP	42	▲	+13.5%	+5
	Capias	CA	37		+60.9%	+14
	Non-Family Abuse Protective Order	AP	35	•	-14.6%	-6
	Truancy	TR	10		+400.0%	+8
	Relief of Custody	CR	9		+125.0%	+5
	Voluntary Continuing Services and Support	Agreen VA	7	•	-22.2%	-2
	Family Abuse - Protective Order	FP	6		+100.0%	+3
	Mental Commitment	MC	6	▼	-53.8%	-7
	Other	ОТ	6	▼	-40.0%	-4
	Motion - Protective Order	MP	5		+66.7%	+2
	Emancipation	EP	4		-	+4
	Entrustment	ET	3		-	+3
	Civil Violation	CI	2	\Leftrightarrow		-
	Emergency Custody Order	EC	2	•	-71.4%	-5
	Violation Family Abuse Protective Order	PS	1		-	+1
	Child at Risk	RI	0	•	-100.0%	-2
	Total		9,052		27.5%	+1,953
			,			-

* Compared to same time period as previous year

** Case Type Categories are defined in the 2017 Virginia Judicial Workload Assessment

January 2024 thru December 2024 Filings (Compared to January 2023 thru December 2023)


Filings by Major Case Category**

Category	Summary	Change	% Change	Absolute Change
Adult Criminal	3,628		-3.3%	-125
Child Dependency	587		+41.1%	+171
Child in Need of Services/Supervision	72		-13.3%	-11
Custody and Visitation	5,807		+35.1%	+1,509
Delinquency	1,611		+12.8%	+183
Juvenile Miscellaneous	76		+43.4%	+23
New to Workload Study	132		+69.2%	+54
Other	1,333		+8.5%	+104
Protective Orders	853	A	-6.1%	-55
Support	3,333		+34.2%	+849
Traffic	549	•	-3.2%	-18
GRAND TOTAL	17,981		17.5%	+2,684

* Compared to same time period as previous year

January 2024 thru December 2024 Filings (Compared to January 2023 thru December 2023)

Caroline District: 15 FIPS: 033



Filings by Division & Code

	GRAND TOTAL		2,298		4.2%	+
	Total		1,053		0.5%	
	Terminate Parental Rights	ТР	Ő	▼	-100.0%	
	Protective Order	PC	0 0	 ▼	-100.0%	
	Permanency Planning	PH	0	•	-100.0%	
	Mental Commitment	MC	0	•	-100.0%	
	Entrustment	ET	2	-	-100.0%	
	Voluntary Continuing Services and Support Ag		2	↔ ▲	+100.0%	
	Capias Family Abuse - Protective Order	CA FP	2		+100.0%	
	Relief of Custody	CR	3		+50.0%	
	Abuse and Neglect	AN	3	A	+50.0%	
	Status	ST	4		-50.0%	
	Initial Foster Care	IF	4		-20.0%	
	Civil Violation	CI	4		+300.0%	
	Foster Care Review	FC	5	•	-44.4%	
	Emergency Custody Order	EC	5	\Leftrightarrow		
	Temporary Detention Order	TD	7	•	-22.2%	
	Special Immigrant Juvenile Status	SI	7		+250.0%	
	Other	ОТ	8	•	-20.0%	
	Truancy	TR	9	•	-25.0%	
	Show Cause	SC	9	A	+28.6%	
	Non-Family Abuse Protective Order	AP	13	•	-23.5%	
	Remand Visitation	RV	18	▲	+1,700.0%	
	Remand Custody	RC	18		+1,700.0%	
	Paternity	PT	19	•	-20.8%	
	Child In Need of Services	CS	25		+38.9%	
	Traffic	т	27	•	-51.8%	
	Felony	DF	31	•	-18.4%	
uvenile	Misdemeanor	DM	51	•	-25.0%	
wonile	Custody Visitation	CV	777		+5.7%	
	Total		1,245		7.6%	
	Violation Family Abuse Protective Order	PS	1	Å		
	Restricted License for Non-Support	SL	1	•	-50.0%	
	Violation of Protective Order	PV	7	• •	-12.5%	
	Non-Family Abuse Protective Order	AP	8	-	-46.7%	
	Remand Support	RS	13		+550.0%	
	Motion - Protective Order	MP	15	•	-34.8%	
	Capias	CA	83		+43.1%	
	Felony	CF	105 102	• • •	-34.8%	
	Family Abuse - Protective Order	FP	170	-	+75.3% -34.8%	
	Other	OT	216	A	+16.8%	
	Civil Support Show Cause	VS SC	259		+9.3% +16.8%	
Adult	Misdemeanor Civil Summart	CM	265		+0.8%	
		-				

* Compared to same time period as previous year

** Case Type Categories are defined in the 2017 Virginia Judicial Workload Assessment

January 2024 thru December 2024 Filings (Compared to January 2023 thru December 2023)

Caroline District: 15 FIPS: 033

Filings by Major Case Category**				
Category	Summary	Change	% Change	Absolute Change
Adult Criminal	499		+7.8%	+36
Child Dependency	17	•	-45.2%	-14
Child in Need of Services/Supervision	37		+23.3%	+7
Custody and Visitation	796	▼	+4.9%	+37
Delinquency	90	•	-21.7%	-25
Juvenile Miscellaneous	4	•	-50.0%	-4
New to Workload Study	11		+266.7%	+8
Other	239		+89.7%	+113
Protective Orders	143	•	-34.4%	-75
Support	435		+9.8%	+39
Traffic	27	•	-51.8%	-29
GRAND TOTAL	2,298		4.2%	+93

* Compared to same time period as previous year

January 2024 thru December 2024 Filings (Compared to January 2023 thru December 2023)



2024 Overall GRA	ND TOTAL	Distribution of Caseload			Chang	le*	Percentage (%) of Case	load	
734	+132 21.9%	Adult Juvenile	442 292	60% 40%	34.8% ▲ 6.6% ▲	+114 +18	Adult Juvenile	<u>2023</u> 54.5% 45.5%	<u>2024</u> 60.2% 39.8%
2024 2023	- ↑	GRAND TOTAL	734	100%	21.9% ▲	+132	GRAND TOTAL	100%	100%

Filings by Division & Code

Division	Case Type Description	Code	Summary	Change	% Change	Absolute Change
Adult	Show Cause	SC	127		+202.4%	+85
Aduit	Misdemeanor	CM	112	A	+24.4%	+22
	Civil Support	VS	73	•	-1.4%	-1
	Other	ОТ	72		+30.9%	+17
	Felony	CF	27	•	-3.6%	-1
	Family Abuse - Protective Order	FP	16	•	-40.7%	-11
	Capias	CA	8	▼	+14.3%	+1
	Motion - Protective Order	MP	6	A	+50.0%	+2
	Non-Family Abuse Protective Order	AP	1	A	-	+1
	Restricted License for Non-Support	SL	0	•	-100.0%	-1
	Total		442		34.8%	+114
Juvenile	Custody Visitation	CV	137		+7.9%	+10
Juvenne	Show Cause	SC	65	A	+712.5%	+57
	Traffic	Т	32	•	-27.3%	-12
	Misdemeanor	DM	29		+3.6%	+1
	Felony	DF	8	•	-11.1%	-1
	Foster Care Review	FC	4	\Leftrightarrow		-
	Mental Commitment	MC	4	A	+33.3%	+1
	Paternity	РТ	3	•	-25.0%	-1
	Abuse and Neglect	AN	2	•	-60.0%	-3
	Permanency Planning	PH	2		-80.0%	-8
	Status	ST	2	•	-90.5%	-19
	Voluntary Continuing Services and Supp	0	2	A	-	+2
	Child In Need of Services	CS	1	A	-	+1
	Emergency Custody Order	EC	1	A	-	+1
	Child at Risk	RI	0	•	-100.0%	-3
	Civil Violation	CI	0		-100.0%	-1
	Initial Foster Care	IF	0	•	-100.0%	-1
	Motion - Protective Order	MP	0	•	-100.0%	-1
	Terminate Parental Rights	ТР	0	•	-100.0%	-5
	Total		292		6.6%	+18
	GRAND TOTAL		734		21.9%	+132

Filings by Major Case Category**

Category	Summary	Change	% Change	Absolute Change
Adult Criminal	250		+67.8%	+101
Child Dependency	10	A	-64.3%	-18
Child in Need of Services/Supervision	1		-	+1
Custody and Visitation	140	▼	+6.9%	+9
Delinquency	102	A	+126.7%	+57
Juvenile Miscellaneous	2	•	-90.5%	-19
New to Workload Study	0	▼	-100.0%	-1
Other	77		+32.8%	+19
Protective Orders	23	A	-28.1%	-9
Support	97	▼	+4.3%	+4
Traffic	32	•	-27.3%	-12

* Compared to same time period as previous year

** Case Type Categories are defined in the 2017 Virginia Judicial Workload Assessment

CPSS - JCMS CASELOAD STATISTICS OF THE JUVENILE & DOM January 2024 thru December 2024 Filings (Compared to January 2		T COURTS	District: 15	Essex FIPS: 057
GRAND TOTAL	734		21.9%	+132

* Compared to same time period as previous year

** Case Type Categories are defined in the 2017 Virginia Judicial Workload Assessment

January 2024 thru December 2024 Filings (Compared to January 2023 thru December 2023)

2024 Overall GRAND TOTAL Distribution of Caseload Change* Percentage (%) of Caseload <u>2023</u> 43.3% 2024 +139 50% 2,442 Adult 1,228 23.2% 🔺 +231 Adult 50.3% 6.0% -9<u>2</u> <u>1,214</u> 50% -7.0% 🔻 Juvenile Juvenile 56.7% <u>49.7%</u> 2024 **GRAND TOTAL** 2,442 100% 6.0% 🔺 +139 **GRAND TOTAL** 100% 100% I 2023

Filings by Division & Code

Division	Case Type Description	Code	Summary	Change	% Change	Absolute Change
Adult	Misdemeanor	СМ	325		+57.0%	+118
Auun	Other	ОТ	217		+25.4%	+44
	Civil Support	VS	206	•	-9.6%	-22
	Show Cause	SC	190		+21.8%	+34
	Felony	CF	105		+78.0%	+46
	Family Abuse - Protective Order	FP	101		+42.3%	+30
	Capias	CA	50	•	-23.1%	-15
	Motion - Protective Order	MP	15	•	-11.8%	-2
	Violation of Protective Order	PV	8		+33.3%	+2
	Non-Family Abuse Protective Order	AP	7	▼	-12.5%	-1
	Remand Support	RS	4	•	-20.0%	-1
	Restricted License for Non-Support	SL	0	•	-100.0%	-2
	Total		1,228		23.2%	+231
Juvenile	Custody Visitation	CV	644	•	-12.5%	-92
Juvenne	Misdemeanor	DM	149	A	+28.4%	+33
	Felony	DF	54		+5.9%	+3
	Traffic	Т	52	•	-40.9%	-36
	Foster Care Review	FC	44	A	+91.3%	+21
	Permanency Planning	PH	37	A	+131.3%	+21
	Abuse and Neglect	AN	36	•	-7.7%	-3
	Mental Commitment	MC	33	•	-28.3%	-13
	Terminate Parental Rights	ТР	29		+123.1%	+16
	Initial Foster Care	IF	26		+23.8%	+5
	Paternity	PT	17	•	-62.2%	-28
	Status	ST	13	•	-18.8%	-3
	Emergency Custody Order	EC	11	\leftrightarrow		-
	Child In Need of Services	CS	10		+11.1%	+1
	Remand Visitation	RV	10	•	-23.1%	-3
	Remand Custody	RC	8	•	-27.3%	-3
	Relief of Custody	CR	7		+250.0%	+5
	Special Immigrant Juvenile Status	SI	7		-	+7
	Truancy	TR	5	•	-44.4%	-4
	Civil Violation	CI	4		+300.0%	+3
	Motion - Protective Order	MP	4		+100.0%	+2
	Non-Family Abuse Protective Order	AP	4	•	-42.9%	-3
	Show Cause	SC	3	•	-66.7%	-6
	Temporary Detention Order	TD	3	•	-57.1%	-4
	Capias	CA	1	•	-66.7%	-2
	Entrustment	ET	1	•	-50.0%	-1
	Family Abuse - Protective Order	FP	1		-	+1
	Restoration of Parental Rights	RR	1	•	-50.0%	-1
	Child at Risk	RI	0	•	-100.0%	-1
	Other	ОТ	Ō	•	-100.0%	-3
	Qualified Residential Treatment	QR	Õ	•	-100.0%	-2
	Voluntary Continuing Services and Suppor		Õ	•	-100.0%	-2
	Total		1,214	•	-7.0%	-92
	GRAND TOTAL		2,442		6.0%	+139

* Compared to same time period as previous year

** Case Type Categories are defined in the 2017 Virginia Judicial Workload Assessment

The data reported reflect the case management system. The case types reported may not necessitate judicial involvement. 3/5/2025 1:02:45PM

Fredericksburg

District: 15 FIPS: 630

January 2024 thru December 2024 Filings (Compared to January 2023 thru December 2023)

Fredericksburg

District: 15 FIPS: 630

Filings by Major Case Category**				
Category	Summary	Change	% Change	Absolute Change
Adult Criminal	616		+37.2%	+167
Child Dependency	180		+48.8%	+59
Child in Need of Services/Supervision	15	•	-21.1%	-4
Custody and Visitation	661	•	-15.4%	-120
Delinquency	207	▼	+16.3%	+29
Juvenile Miscellaneous	13	•	-18.8%	-3
New to Workload Study	11		+1,000.0%	+10
Other	287	▼	+5.9%	+16
Protective Orders	132		+25.7%	+27
Support	268	•	-2.2%	-6
Traffic	52	•	-40.9%	-36
GRAND TOTAL	2,442	A	6.0%	+139

* Compared to same time period as previous year

January 2024 thru December 2024 Filings (Compared to January 2023 thru December 2023)



Filings by Division & Code

Show Cause SC 371 + 15.6% Other OT 297 -16.8% Family Abuse - Protective Order PP 190 -4.5% Folony C4 100 -25.4% Again CA 100 -25.4% Nation - Protective Order MP 40 -66.7% Wation of Protective Order MP 41 -56.3% Wation Formily Abuse Protective Order PV 14 -56.3% Violation family Abuse Protective Order PS 2 -2 -2 Violation Family Abuse Protective Order PS 2 -2 -2 Violation Family Abuse Protective Order PS 2 -2 -2 Violation Family Abuse Protective Order PS 2 -2 -2 Catody Vistation CV 1,293 -6.6% -2 Mickeneanor T 1,47 -0.7% -2 Foory PF 57 -2.65% -2 Permaneory Planing PH	Division	Case Type Description	Code	Summary	Change	% Change	Absolute Change
Miscellation Cim 377 -5.55 -5.55 -5.55 -5.55 -5.55 -5.55 -5.55 -5.55 -5.55 -5.55 -5.55 -5.55 -5.55 -5.55 -5.55 -5.55 -5.55 -5.55 -5.55 -5.53 -5.53 -5.53 -5.53 -5.53 -5.53 -5.53 -5.53 conting the protective Order PP CPU Totel PS CPU Protective Order PP P CPU Protective Order P	Adult	Civil Support	VS	441		+1.4%	+6
Other OT 297 Image - Foldective Order FP Family Abuse - Protective Order FP 190 Image - A55 Capias CA 100 Image - 22.4% Capias CA 100 Image - 22.4% Non-Family Abuse Protective Order AP 40 Image - 46.6% Violation of Protective Order PP 25 Image - 2.1% Violation of Protective Order PP 14 Image - 2.63% Remard Support BS 11 Image - 175.0% Violation Family Abuse Protective Order PS 2 Image - 1 Total 1996 Image - 4.2% Image - 1 Felory DM 173 Image - 1 Foster Care Review FC 60 Image - 2.7% Foster Care Review FC 60 Image - 2.7% Permanency Planning PH 42 Image - 13.3% Traffic T 147 -0.7% Pelory DE 57 -26.6% Permanen	Auun	Misdemeanor	CM	377	•	-5.8%	-23
Other OT 297 Image Addition of the a		Show Cause	SC	371	A	+15.6%	+5(
Family Abuse - Protective Order PP 190 4.5% relony CF 127 -1237 -124% Capias CA 100 -25.4% -25.4% Non-Family Abuse Protective Order AP 40 -66.7% -21.9% Violation of Protective Order PV 14 +175.5% Violation of Protective Order PS 1 +175.5% Violation of Protective Order PS 2 - -		Other	ОТ		▼	-16.8%	-60
Felony CF 127 Capias CA 100 -25.4% Non-Family Abuse Protective Order AP 40 -66.7% -21.9% Violation of Protective Order PP 25 -21.9% Violation of Protective Order PP -21.9% Violation Family Abuse Protective Order PS - -1 -1 -1 -1 -21.9% Violation Family Abuse Protective Order PS - -1 -1		Family Abuse - Protective Order	FP		•	-4.5%	-0
Non-Family Abuse Protective Order AP 40 +66.7% - Motion - Protective Order PV 14 -56.3% - Violation of Protective Order PS 1 +175.0% - Violation Family Abuse Protective Order PS 2 - - Remard Support SL 1 - - Total 1,996 -4.2% - Uvenile Custody Visitation Cv 1,293 -6.6% Misdemeanor DM 173 -13.3% - Folor Taffic T 147 -0.7% Folor Castody Visitation Cv 1,293 -6.6% Misdemeanor DM 173 -13.3% - Folor DF 57 -26.9% - Felony DF 7 -60.3% - Taffic T 147 -0.0% -			CF		•	-12.4%	-18
Non-Family Abuse Protective Order AP 40 +66.7% - Woiton - Protective Order PV 14 -56.3% - Woitation of Protective Order PS 2 - - Violation Family Abuse Protective Order PS 2 - - Remand Support St 1 - - - Violation Family Abuse Protective Order PS 2 - - - Total 1.996 -4.2% - - - Uvenile Custody Visitation Cv 1.293 -6.6% - Taffic T 147 -0.7% - - - Foter Care Review FC 60 +22.7% -		Capias	CA	100	▼	-25.4%	-34
Motion - Protective Order MP 25 - 21.9% Violation of Protective Order PV 14 - 56.3% Remand Support RS 11 + 175.0% Violation Family Abuse Protective Order PS 2 - Extricted License for Non-Support L - - Total 1.996 - 4.2% - Uvenile Custody Visitation CV 1.293 - 6.6% Misdemeanor DM 173 - 13.9% - Trafic T 147 - 0.7% - Felony DF 57 - 26.9% - Permanency Planning PH 42 + 13.5% - Child In Need of Services CS 27 + 60.3% - Show Cause SC 27 + 60.3% - Remand Vistation RV 18 + 200.0% - Non-Family Abuse Protective Order AP 20 - 13.0% - Paternity Remand Vis		Non-Family Abuse Protective Order	AP	40		+66.7%	+16
Remand Support RS 11 + 175.0% Violation Family Abuse Protective Order PS 2 - Total 1,996 - - Custody Visitation CV 1,293 - - Total 1,996 - - - Uvenile Custody Visitation CV 1,293 - - Traffic T 147 - - - - Felony DF 57 -		Motion - Protective Order	MP		•	-21.9%	-
Remand Support PIS 11 + +175.0% Violation Family Abuse Protective Order PIS 1 - Total 1,996 - 4.2.% Custody Visitation Custody Visitation CV 1,233 - 6.6% Misdemeanor DM 173 - 13.9% Traffic T 147 - 0.7% Foster Care Review FC 60 4.27.7% Felony DF 57 2.65.9% Permanency Planning PH 42 4.13.5% Child In Need of Services CS 27 4.00.0% Show Cause SC 27 4.00.0% - Remand Visitation RV 18 4.200.0% - Non-Family Abuse Protective Order AP 20 4.33.3% - Paternity PT 9 -60.9% - - Voluntary Continuing Services and Support Agreen VA 9 4.125.0% - - Paternity PT 9 -60.9% - - - - Volun		Violation of Protective Order	PV	14	▼	-56.3%	-18
Restricted License for Non-Support SL 1 - Total 1,996 < -4.2%		Remand Support	RS			+175.0%	+ 7
Restricted License for Non-Support SL 1 - Total 1,996 < -4.2%		Violation Family Abuse Protective Order	PS			-	+2
Total 1,996 -4.2% uvenile Custody Visitation CV 1,293 -6.6% Misdemeanor DM 173 -133% Taffic T 147 -0.7% -0.7% Foster Care Review FC 60 4 +27.7% - Felony DF 57 -2.65% - Child In Need of Services CS 27 +80.0% - Child In Need of Services CS 27 -60.3% - Non-Family Abuse Protective Order AP 20 -13.0% - Non-Family Abuse Protective Order AP 20 -13.0% - Remand Visitation RV 18 4-200.0% - Initial Foster Care IF 12 433.3% - Voluntary Continuing Services and Support Agreent VA 9 4-125.0% - Capias CA 8 4+14.3% - Trancy TR 8 55.6% - - Other OT 6 4200.0% -			SL	1	A	-	+
Misdemeanor DM 173 -13.9% Traffic T 147 -0.7% Foster Care Review FC 60 4.27.7% Felony DF 57 -26.9% Permanency Planning PH 42 4.13.5% Child In Need of Services CS 27 4.80.0% Show Cause SC 27 4.60.3% Terminate Parental Rights TP 25 4.2400.0% Non-Family Abuse Protective Order AP 20 -13.0% Remand Visitation RV 18 4.200.0% - Initial Foster Care IF 12 4.433.3% - Paternity PT 9 4.60.9% - Voluntary Continuing Services and Support Agreen VA 8 4.14.3% Trancy TR 8 4.55.6% - Other OT 6 4.20.0% - Family Abuse Protective Order FP 5 4.400.0% -				1,996	•	-4.2%	-87
Misdemeanor DM 173 -139% Traffic T 147 -0.7% Foster Care Review FC 60 4-27.7% Felony DF 57 -26.9% Permanency Planning PH 42 +13.5% Child In Need of Services CS 27 4.80.0% Show Cause SC 27 4.60.3% Terminate Parental Rights TP 25 4.2400.0% Non-Family Abuse Protective Order AP 20 -13.0% Remand Visitation RV 18 4.200.0% - Initial Foster Care IF 12 4.33.3% - Voluntary Continuing Services and Support Agreer VA 8 4.14.3% Truancy TR 8 -155.6% - Other OT 6 4.200.0% - Abuse and Neglect AN 5 -84.8% - Entrustment ET 5 4.466.7% - Family	wonilo	Custody Visitation	CV	1,293	•	-6.6%	-92
Traffic T 147 -0.7% Foster Care Review FC 60 +27.7% Felony DF 57 -26.9% Permanency Planning PH 42 +13.5% Child In Need of Services CS 27 +80.0% Show Cause SC 27 +60.3% Terminate Parental Rights TP 25 +2.400.0% Non-Family Abuse Protective Order AP 20 -13.0% Remand Custody RC 18 +200.0% - Remand Custody RC 18 +200.0% - Initial Foster Care IF 12 +33.3% - Patemity PT 9 -60.9% - Voluntary Continuing Services and Support Agreent VA 9 +112.50% - Capias CA 8 +14.3% - Truancy TR 8 55.6% - Other OT 6 +200.0% - Abuse and Neglect AN 5 -44.8% - Entrustment <td>ivenne</td> <td></td> <td>DM</td> <td></td> <td>•</td> <td></td> <td>-28</td>	ivenne		DM		•		-28
Foster Care Review FC 60 ▲ +27.7% Felony DF 57 < -26.9%					•		- '
Felony DF 57 -26.9% Permanency Planning PH 42 13.5% Child In Need of Services CS 27 480.0% 5how Cause SC 27 60.3% Terminate Parental Rights TP 25 42.400.0% - 60.3% Remand Custody RC 18 4200.0% - -<!--</td--><td></td><td>Foster Care Review</td><td>FC</td><td></td><td></td><td></td><td>+13</td>		Foster Care Review	FC				+13
Permanency Planning PH 42 ▲ +13.5% Child In Need of Services CS 27 ▲ +80.0% Show Cause SC 27 ▼ -60.3% Terminate Parental Rights TP 25 ▲ +2,400.0% Non-Family Abuse Protective Order AP 20 ▼ -13.0% Remand Custody RC 18 ▲ +200.0% • Initial Foster Care IF 12 ▲ +33.3% • Paternity PT 9 ✓ -60.9% • • Voluntary Continuing Services and Support Agreent VA 9 ▲ +125.0% •<			DF		•		-2
Child In Need of Services CS 27 ▲ +80.0% Sec Show Cause SC 27 ✓ -60.3% Sec Terminate Parental Rights TP 25 ↓ +24.00.0% Sec Non-Family Abuse Protective Order AP 20 ✓ -13.0% Sec Remand Custody RC 18 ▲ +200.0% Sec Sec Remand Visitation RV 18 ▲ +200.0% Sec Sec Initial Foster Care FF 12 ▲ +33.3% Sec Sec Voluntary Continuing Services and Support Agreer VA 9 ▲ +125.0% Sec Sec Capias CA 8 ▲ +14.3% Sec Se			PH				+ !
Show Cause SC 27 -60.3% Terminate Parental Rights TP 25 +2,400.0% - Non-Family Abuse Protective Order AP 20 -13.0% - Remand Custody RC 18 +200.0% - Initial Foster Care IF 12 +33.3% Patemity PT 9 -60.9% Voluntary Continuing Services and Support Agreent VA 9 +125.0% Capias CA 8 +14.3% Truancy TR 8 -55.6% Other OT 6 +200.0% Abuse and Neglect AN 5 -84.8% Entrustment ET 5 +66.7% Family Abuse - Protective Order FP 5 +400.0% Termyoray Detention Order TD 5 +25.0% Status ST 3 -75.0% Relief of Custody CR 2 <			CS				+12
Terminate Parental RightsTP25+2,400.0%Non-Family Abuse Protective OrderAP20-13.0%Remand CustodyRC18+200.0%Remand VisitationRV18+200.0%Initial Foster CareIF12+33.3%PatemityPT9-60.9%Voluntary Continuing Services and Support Agreer VA9+125.0%CapiasCA8+14.3%TruancyTR8-55.6%OtherOT6+200.0%Abuse and NeglectAN5-84.8%EntrustmentET5+400.0%Temporary Detention OrderTD5+25.0%StatusST3-75.0%Relief of CustodyCR2-Motion - Protective OrderMP1-66.7%Protective OrderPP1-Motion - Protective OrderMP1-65.7%Protective OrderPC1-Special Immigrant Juvenile StatusST3-Civil ViolationCI0Civil ViolationCI0Civil ViolationCI0Civil ViolationCI0Civil ViolationCI0Civil ViolationCI0Civil ViolationCI0Civil ViolationCI0		Show Cause			•		-4
Non-Family Abuse Protective OrderAP20-13.0%Remand CustodyRC18+200.0%-Remand VisitationRV18+200.0%-Initial Foster CareIF12+33.3%-PaternityPT9< 60.9%		Terminate Parental Rights					+24
Remand CustodyRC18+200.0%Remand VisitationRV18+200.0%Initial Foster CareIF12+33.3%PaternityPT9-60.9%Voluntary Continuing Services and Support Agreent VA9+1125.0%CapiasCA8+14.3%TruancyTR8-55.6%OtherOT64Abuse and NeglectAN54EntrustmentET54Family Abuse - Protective OrderFP54Family Abuse - Protective OrderFP1*Family Abuse - Protective OrderFP1*Family Abuse - Protective OrderFP1*Family Abuse - Protective OrderMP1*Family Abuse - Protective OrderMP1*Family Abuse - Protective OrderMP1*FrancipationEP1*Motion - Protective OrderPC1*Protective OrderPC1-Special Immigrant Juvenile StatusSI1*-50.0%Civil ViolationCI0*-100.0%Emerge			AP		•		-3
Remand VisitationRV18+ 200.0%Initial Foster CareIF12+ 33.3%PaternityPT9- 60.9%Voluntary Continuing Services and Support Agreer VA9+ 125.0%CapiasCA8+ 14.3%TruancyTR8- 55.6%OtherOT6+ 200.0%Abuse and NeglectAN5- 84.8%EntrustmentET54 +66.7%Family Abuse - Protective OrderFP54 +400.0%Temporary Detention OrderTD54 +25.0%StatusST3-75.0%Relief of CustodyCR2-Motion - Protective OrderMP1-66.7%Protective OrderPC1-Special Immigrant Juvenile StatusSI1-Special Immigrant Juvenile StatusSI1-Civil ViolationCI0-1100.0%Emergency Custody OrderEC0-100.0%Qualified Residential TreatmentQRTotal1,988-7.4%-							+12
Initial Foster CareIF12▲+33.3%PaternityPT9▼-60.9%Voluntary Continuing Services and Support AgreerrVA9▲+125.0%CapiasCA8▲+14.3%TruancyTR8▼-55.6%OtherOT6▲+200.0%Abuse and NeglectAN5▼-84.8%EntrustmentET5▲+66.7%Family Abuse - Protective OrderFP5▲+400.0%Temporary Detention OrderTD5▲+25.0%StatusST3▼-75.0%Relief of CustodyCR2ΦEmancipationEP1ΦMotion - Protective OrderPC14Protective OrderPC14Motion - Protective OrderPC14Givi ViolationCI0▼-100.0%Civi ViolationCI0▼-100.0%Civi ViolationCI0▼-100.0%Cualified Residential TreatmentQR0▼-100.0%Civi ViolationCI0▼-7.4%-			RV				+12
PaternityPT9-60.9%Voluntary Continuing Services and Support Agreer VA9+125.0%CapiasCA8+14.3%TruancyTR8-55.6%OtherOT6+200.0%Abuse and NeglectAN5-84.8%EntrustmentET54Family Abuse - Protective OrderFP54Family Abuse - Protective OrderFP54Family Abuse - Protective OrderFP54Family Abuse - Protective OrderFP54Femporary Detention OrderTD54StatusST3<7.75.0%							+3
Voluntary Continuing Services and Support Agreerr VA9A+125.0%CapiasCA8A+14.3%TruancyTR8-55.6%OtherOT6A+200.0%Abuse and NeglectAN5-84.8%EntrustmentET5A+66.7%Family Abuse - Protective OrderFP5A+400.0%Temporary Detention OrderTD5A+25.0%StatusST3< -75.0%			PT				-14
CapiasCA8+ 14.3%TruancyTR8-55.6%OtherOT6+ 200.0%Abuse and NeglectAN5-84.8%EntrustmentET54Family Abuse - Protective OrderFP54Temporary Detention OrderFD54StatusST3V-75.0%Relief of CustodyCR2+EmancipationEP1+Motion - Protective OrderPC1-Special Immigrant Juvenile StatusSI1V-66.7%Civil ViolationCI0V-100.0%Emergency Custody OrderEC0V-100.0%Civil Generating TreatmentQRV-7.4%-			areen VA				+ !
TruancyTR8-55.6%OtherOT6+200.0%Abuse and NeglectAN5-84.8%EntrustmentET5+66.7%Family Abuse - Protective OrderFP5+400.0%Temporary Detention OrderTD5+25.0%StatusST3<75.0%			-				+
OtherOT6+ 200.0%Abuse and NeglectAN5- 84.8%EntrustmentET5+ 66.7%Family Abuse - Protective OrderFP5+ 400.0%Temporary Detention OrderTD5+ 25.0%StatusST3-75.0%Relief of CustodyCR2-EmancipationEP1-Motion - Protective OrderMP1-Protective OrderPC1-Special Immigrant Juvenile StatusSI1-50.0%Civil ViolationCI0-100.0%Emergency Custody OrderEC0-100.0%Qualified Residential TreatmentQR-100.0%Total1,988-7.4%-							-1(
Abuse and NeglectAN584.8%EntrustmentET5+66.7%Family Abuse - Protective OrderFP5+400.0%Temporary Detention OrderTD5+25.0%StatusST3-75.0%Relief of CustodyCR2+EmancipationEP1+Motion - Protective OrderMP1-Protective OrderPC1-Special Immigrant Juvenile StatusSI1-50.0%Civil ViolationCI0-100.0%Emergency Custody OrderEC0-100.0%Qualified Residential TreatmentQR-100.0%-Total1,988-7.4%-		-					+4
EntrustmentET5+66.7%Family Abuse - Protective OrderFP5+400.0%Temporary Detention OrderTD5+25.0%StatusST3-75.0%Relief of CustodyCR2-EmancipationEP1-Motion - Protective OrderMP1-66.7%Protective OrderPC1-Special Immigrant Juvenile StatusSI1-50.0%Civil ViolationCI0100.0%Emergency Custody OrderEC0-100.0%Qualified Residential TreatmentQR-100.0%Total1,988-7.4%-							-28
Family Abuse - Protective Order FP 5 +400.0% Temporary Detention Order TD Status Status Relief of Custody CR Protective Order Motion - Protective Order Protective Order Protective Order Special Immigrant Juvenile Status SI Civil Violation CI CI Civil Violation CI Total Total Total Total Total Total Total Total Total Total Total Total Total Total Total Total Total Total Total Total Total 		-			A		+2
Temporary Detention OrderTD5 $+25.0\%$ StatusST3 -75.0% Relief of CustodyCR2EmancipationEP1Motion - Protective OrderMP1Protective OrderPC1Special Immigrant Juvenile StatusSI1Special Immigrant Juvenile StatusSI1Emergency Custody OrderEC0 -100.0% Emergency Custody OrderEC0 -100.0% Total1,988 -7.4% -7.4%							+4
StatusST3-75.0%Relief of CustodyCR2 \leftrightarrow EmancipationEP1 \leftrightarrow Motion - Protective OrderMP1Protective OrderPC1 \blacktriangle Special Immigrant Juvenile StatusSI1Civil ViolationCI0Emergency Custody OrderEC0Qualified Residential TreatmentQRTotal1,988-7.4%-							+
Relief of CustodyCR2							_(
EmancipationEP1Motion - Protective OrderMP1Protective OrderPC1Special Immigrant Juvenile StatusSI1Civil ViolationCI0Emergency Custody OrderEC0Qualified Residential TreatmentQRTotal1,988-7.4%					\Leftrightarrow		
Motion - Protective Order MP 1 -66.7% Protective Order PC 1 - Special Immigrant Juvenile Status SI 1 -50.0% Civil Violation CI 0 -100.0% Emergency Custody Order EC 0 -100.0% Qualified Residential Treatment QR 0 -100.0% Total 1,988 -7.4% -		-		1	\Leftrightarrow		
Protective Order PC 1 A - Special Immigrant Juvenile Status SI 1 ▼ -50.0% Civil Violation CI 0 ▼ -100.0% Emergency Custody Order EC 0 ▼ -100.0% Qualified Residential Treatment QR 0 ▼ -7.4% -*				1	•	-66.7%	-2
Special Immigrant Juvenile Status SI 1 ▼ -50.0% Civil Violation CI 0 ▼ -100.0% Emergency Custody Order EC 0 ▼ -100.0% Qualified Residential Treatment QR 0 ▼ -100.0% Total 1,988 ▼ -7.4% -*				1			+ '
Civil ViolationCI0-100.0%Emergency Custody OrderEC0-100.0%Qualified Residential TreatmentQR0-100.0%Total1,988-7.4%				1	-	-50.0%	-
Emergency Custody Order EC 0 ▼ -100.0% Qualified Residential Treatment QR 0 ▼ -100.0% Total 1,988 ▼ -7.4% -*				0	•		-3
Qualified Residential Treatment QR O ▼ -100.0% Total 1,988 ▼ -7.4% -7				0	· · · · ·		-2
Total 1,988 • -7.4%				0	•		-2
			<u>Z.,</u>	1.988	· · ·		-158
		GRAND TOTAL		3,984	•	-5.8%	-245

* Compared to same time period as previous year

** Case Type Categories are defined in the 2017 Virginia Judicial Workload Assessment

The data reported reflect the case management system. The case types reported may not necessitate judicial involvement. 3/5/2025 1:02:45PM

FIPS: 085

District: 15


January 2024 thru December 2024 Filings (Compared to January 2023 thru December 2023)

Hanover District: 15 FIPS: 085

Filings by Major Case Category**				
Category	Summary	Change	% Change	Absolute Change
Adult Criminal	776		-8.1%	-68
Child Dependency	160		+15.9%	+22
Child in Need of Services/Supervision	39	•	-15.2%	-7
Custody and Visitation	1,302	•	-7.5%	-106
Delinquency	262		-23.2%	-79
Juvenile Miscellaneous	4	•	-69.2%	-9
New to Workload Study	1	•	-80.0%	-4
Other	355		-6.8%	-26
Protective Orders	281		-0.4%	-1
Support	657		+5.5%	+34
Traffic	147	•	-0.7%	-1
GRAND TOTAL	3,984	•	-5.8%	-245

* Compared to same time period as previous year

January 2024 thru December 2024 Filings (Compared to January 2023 thru December 2023)



Filings by Division & Code

Division	Case Type Description	Code	Summary	Change	% Change	Absolute Change
Adult	Civil Support	VS	138	▼	-28.1%	-54
Adult	Show Cause	SC	129		+55.4%	+46
	Misdemeanor	СМ	104	•	-13.3%	-16
	Other	ОТ	97		+7.8%	+7
	Felony	CF	83		+76.6%	+36
	Family Abuse - Protective Order	FP	57		+42.5%	+17
	Capias	CA	18		-40.0%	-12
	Motion - Protective Order	MP	15	A	+25.0%	+3
	Remand Support	RS	10		+25.0%	+2
	Non-Family Abuse Protective Order	AP	6		+200.0%	+4
	Violation of Protective Order	PV	3	•	-25.0%	-1
	Restricted License for Non-Support	SL	1		-	+1
	Total		661		5.3%	+33
uvenile	Custody Visitation	CV	556		+18.3%	+86
avenne	Misdemeanor	DM	122		+64.9%	+48
	Traffic	Т	50	▼	-5.7%	-3
	Felony	DF	20	▼	-55.6%	-25
	Abuse and Neglect	AN	17		+142.9%	+10
	Paternity	PT	16	▼	-61.0%	-25
	Permanency Planning	PH	16		+77.8%	+7
	Truancy	TR	15	A	+66.7%	+6
	Child In Need of Services	CS	13		+44.4%	+4
	Remand Visitation	RV	13		+30.0%	+3
	Remand Custody	RC	12		+20.0%	+2
	Civil Violation	CI	11	▼	-38.9%	-7
	Voluntary Continuing Services and Support Agreen	VA	9		+350.0%	+7
	Non-Family Abuse Protective Order	AP	7	•	-36.4%	-4
	Terminate Parental Rights	ТР	6		+500.0%	+5
	Initial Foster Care	IF	5	\Leftrightarrow		-
	Status	ST	5		+66.7%	+2
	Foster Care Review	FC	4	▼	-20.0%	-1
	Capias	CA	3		-	+3
	Other	ΟΤ	3	•	-70.0%	-7
	Motion - Protective Order	MP	2		+100.0%	+1
	Special Immigrant Juvenile Status	SI	2		-	+2
	Juvenile Support	JS	1	A	-	+1
	Show Cause	SC	1	•	-83.3%	-5
	Temporary Detention Order	TD	1	•	-90.9%	-10
	Emergency Custody Order	EC	0	•	-100.0%	-1
	Relief of Custody	CR	0	▼	-100.0%	-2
	Total		910		11.9%	+97
	GRAND TOTAL		1,571		9.0%	+130

Filings by Major Case Category**

Category	Summary	Change	% Change	Absolute Change
Adult Criminal	298		+8.4%	+23
Child Dependency	57		+83.9%	+26

* Compared to same time period as previous year

** Case Type Categories are defined in the 2017 Virginia Judicial Workload Assessment

The data reported reflect the case management system. The case types reported may not necessitate judicial involvement. 3/5/2025 1:02:45PM

FIPS: 099

District: 15

January 2024 thru December 2024 Filings (Compared to January 2023 thru December 2023)

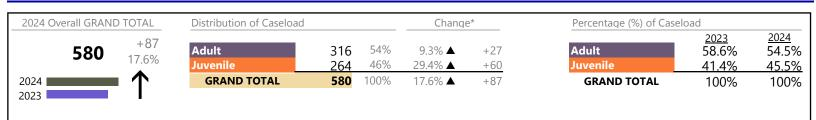
King George District: 15 FIPS: 099

GRAND TOTAL	1,571		9.0%	+130
Traffic	50	•	-5.7%	-3
Support	179		-10.9%	-22
Protective Orders	87		+31.8%	+21
Other	136		-2.9%	-4
New to Workload Study	13		-27.8%	-5
Juvenile Miscellaneous	5		+66.7%	+2
Delinquency	146		+17.7%	+22
Custody and Visitation	572	▼	+11.9%	+61
Child in Need of Services/Supervision	28		+47.4%	+9

* Compared to same time period as previous year

January 2024 thru December 2024 Filings (Compared to January 2023 thru December 2023)

Lancaster District: 15 FIPS: 103



Filings by Division & Code

Division	Case Type Description	Code	Summary	Change	% Change	Absolute Change
Adult	Misdemeanor	CM	74		+10.4%	+7
Adult	Civil Support	VS	60		+5.3%	+3
	Other	ОТ	59	▼	+15.7%	+8
	Show Cause	SC	58		+45.0%	+18
	Capias	CA	19	•	-20.8%	-5
	Felony	CF	19	•	-9.5%	-2
	Family Abuse - Protective Order	FP	15	•	-16.7%	-3
	Non-Family Abuse Protective Order	AP	4	•	-50.0%	-4
	Motion - Protective Order	MP	3		+50.0%	+1
	Remand Support	RS	2		-	+2
	Criminal Support	CS	1		-	+1
	Restricted License for Non-Support	SL	1		-	+1
	Violation of Protective Order	PV	1	A	-	+1
	Violation Family Abuse Protective Order	PS	0		-100.0%	-1
	Total		316	<u> </u>	9.3%	+27
Juvenile	Custody Visitation	CV	112	•	-5.9%	-7
Juvenne	Misdemeanor	DM	75		+97.4%	+37
	Truancy	TR	14		+600.0%	+12
	Traffic	Т	12	•	-55.6%	-15
	Child In Need of Services	CS	11		+266.7%	+8
	Felony	DF	9		+125.0%	+5
	Paternity	PT	7		+600.0%	+6
	Remand Custody	RC	7	A	+250.0%	+5
	Remand Visitation	RV	7		+250.0%	+5
	Abuse and Neglect	AN	2		-	+2
	Show Cause	SC	2		-	+2
	Temporary Detention Order	TD	2		+100.0%	+1
	Emancipation	EP	1		-	+1
	Foster Care Review	FC	1		-66.7%	-2
	Non-Family Abuse Protective Order	AP	1		-	+1
	Terminate Parental Rights	TP	1		-	+1
	Status	ST	0		-100.0%	-1
	Voluntary Continuing Services and Suppor	rt Agreen VA	0		-100.0%	-1
	Total		264		29.4%	+60
	GRAND TOTAL		580		17.6%	+87

Filings by Major Case Category**

Category	Summary	Change	% Change	Absolute Change
Adult Criminal	149		+11.2%	+15
Child Dependency	4			0
Child in Need of Services/Supervision	26		+420.0%	+21
Custody and Visitation	119		-0.8%	-1
Delinquency	85	A	+102.4%	+43
Juvenile Miscellaneous	1			0
Other	77		+37.5%	+21
Protective Orders	23		-17.9%	-5

* Compared to same time period as previous year

** Case Type Categories are defined in the 2017 Virginia Judicial Workload Assessment

CPSS - JCMS CASELOAD STATISTICS OF THE JUVENILE & DOMESTIC RELATIONS DISTRICT COURTS				ancaster
January 2024 thru December 2024 Filings (Compared to January 2023 thru December 2023)				FIPS: 103
Support	84	▲	+10.5%	+8
Traffic	12	▼	-55.6%	-15
GRAND TOTAL	580	A	17.6%	+87


* Compared to same time period as previous year

** Case Type Categories are defined in the 2017 Virginia Judicial Workload Assessment

January 2024 thru December 2024 Filings (Compared to January 2023 thru December 2023)

Northumberland

District: 15 FIPS: 133



Filings by Division & Code

Division	Case Type Description	Code	Summary	Change	% Change	Absolute Change
	Misdemeanor	СМ	87	•	-6.5%	-6
Adult	Show Cause	SC	67		+67.5%	+27
	Other	OT	50	A	-12.3%	-7
	Civil Support	VS	48		+37.1%	+13
	Family Abuse - Protective Order	FP	19	•	-26.9%	-7
	Felony	CF	18	•	-25.0%	-6
	Capias	CA	15	▼	-16.7%	-3
	Motion - Protective Order	MP	4	▼	-50.0%	-4
	Non-Family Abuse Protective Order	AP	3		+50.0%	+1
	Violation of Protective Order	PV	2	▼	-50.0%	-2
	Remand Support	RS	0	•	-100.0%	-3
	Violation Family Abuse Protective Order	PS	0		-100.0%	-1
	Total		313		0.6%	+2
Juvenile	Custody Visitation	CV	152	A	+10.1%	+14
Juvenne	Misdemeanor	DM	42		+82.6%	+19
	Child In Need of Services	CS	16		+100.0%	+8
	Felony	DF	16		+128.6%	+9
	Truancy	TR	14		+100.0%	+7
	Traffic	Т	8	•	-46.7%	-7
	Foster Care Review	FC	4		+100.0%	+2
	Terminate Parental Rights	TP	4		-	+4
	Paternity	PT	3	•	-40.0%	-2
	Other	ОТ	2		-	+2
	Abuse and Neglect	AN	1	\leftrightarrow		-
	Initial Foster Care	IF	1		-	+1
	Non-Family Abuse Protective Order	AP	1	\leftrightarrow		-
	Show Cause	SC	1		-75.0%	-3
	Status	ST	1		-50.0%	-1
	Temporary Detention Order	TD	1	\leftrightarrow		-
	Capias	CA	0		-100.0%	-1
	Remand Custody	RC	0		-100.0%	-5
	Remand Visitation	RV	0	•	-100.0%	-4
	Total		267		19.2%	+43
	GRAND TOTAL		580		8.4%	+45

Filings by Major Case Category**

Category	Summary	Change	% Change	Absolute Change
Adult Criminal	166	▼	+3.8%	+6
Child Dependency	10	A	+233.3%	+7
Child in Need of Services/Supervision	30	A	+100.0%	+15
Custody and Visitation	155	▼	+8.4%	+12
Delinquency	59	A	+68.6%	+24
Juvenile Miscellaneous	1	A	-50.0%	-1
Other	53		-24.3%	-17
Protective Orders	27	•	-27.0%	-10
Support	71	▼	+29.1%	+16

* Compared to same time period as previous year

** Case Type Categories are defined in the 2017 Virginia Judicial Workload Assessment

January 2024 thru December 2024 Filings (Compared to January 2023 thru December 2023)

Northumberland

District: 15 FIPS: 133

Traffic	8	▼	-46.7%	-7
GRAND TOTAL	580		8.4%	+45

* Compared to same time period as previous year

** Case Type Categories are defined in the 2017 Virginia Judicial Workload Assessment

January 2024 thru December 2024 Filings (Compared to January 2023 thru December 2023)

Richmond County

District: 15 FIPS: 159



Filings by Division & Code

Division	Case Type Description	Code	Summary	Change	% Change	Absolute Change
Adult	Misdemeanor	CM	45		+9.8%	+4
Auun	Civil Support	VS	34	•	-15.0%	-6
	Other	ОТ	29	•	-29.3%	-12
	Show Cause	SC	29		+52.6%	+10
	Family Abuse - Protective Order	FP	18		+80.0%	+8
	Felony	CF	16		+128.6%	+9
	Capias	CA	15		+150.0%	+9
	Bond Forfeiture	BF	1		-	+1
	Non-Family Abuse Protective Order	AP	1		-	+1
	Restricted License for Non-Support	SL	1		-	+1
	Motion - Protective Order	MP	0	•	-100.0%	-2
	Violation Family Abuse Protective Order	PS	0	•	-100.0%	-1
	Total		189		13.2%	+22
Juvenile	Custody Visitation	CV	87	•	-28.7%	-35
Juvenne	Misdemeanor	DM	18		+100.0%	+9
	Traffic	Т	14	•	-26.3%	-5
	Child In Need of Services	CS	4	•	-33.3%	-2
	Show Cause	SC	4		-20.0%	-1
	Felony	DF	3	\Leftrightarrow		-
	Foster Care Review	FC	3	A	+200.0%	+2
	Status	ST	3	•	-75.0%	-9
	Truancy	TR	2	\leftrightarrow		-
	Abuse and Neglect	AN	1		-	+1
	Capias	CA	1	\leftrightarrow		-
	Non-Family Abuse Protective Order	AP	0	•	-100.0%	-1
	Paternity	PT	0	•	-100.0%	-8
	Permanency Planning	PH	0	▼	-100.0%	-5
	Terminate Parental Rights	TP	0		-100.0%	-2
	Total		140	•	-28.6%	-56
	GRAND TOTAL		329	•	-9.4%	-34

Filings by Major Case Category**

Category	Summary	Change	% Change	Absolute Change
Adult Criminal	96		+45.5%	+30
Child Dependency	4	A	-50.0%	-4
Child in Need of Services/Supervision	7	•	-22.2%	-2
Custody and Visitation	87	▼	-33.1%	-43
Delinquency	25		+47.1%	+8
Juvenile Miscellaneous	3	•	-75.0%	-9
Other	29	▼	-29.3%	-12
Protective Orders	19		+46.2%	+6
Support	45		-6.3%	-3
Traffic	14	•	-26.3%	-5
GRAND TOTAL	329	•	-9.4%	-34

* Compared to same time period as previous year

** Case Type Categories are defined in the 2017 Virginia Judicial Workload Assessment

 * Compared to same time period as previous year

** Case Type Categories are defined in the 2017 Virginia Judicial Workload Assessment

January 2024 thru December 2024 Filings (Compared to January 2023 thru December 2023)

2024 Overall GRAND TOTAL Distribution of Caseload Change* Percentage (%) of Caseload <u>2023</u> 49.1% 2024 +674 53% 53.3% 8,930 Adult 4,761 17.5% 🔺 +708Adult 8.2% 47% -0.8% 🔻 50.9% Juvenile 4,169 -34 Juvenile <u>46.7%</u> 2024 **GRAND TOTAL** 8,930 100% 8.2% 🔺 +674 **GRAND TOTAL** 100% 100% I 2023

Filings by Division & Code

Division	Case Type Description	Code	Summary	Change	% Change	Absolute Change
Adult	Civil Support	VS	1,052		+26.6%	+221
Auun	Show Cause	SC	1,025		+20.0%	+171
	Misdemeanor	СМ	819		+17.8%	+124
	Other	ΟΤ	724	▼	+14.4%	+91
	Family Abuse - Protective Order	FP	365		+23.7%	+70
	Felony	CF	361		+2.0%	+7
	Capias	CA	171		+0.6%	+1
	Motion - Protective Order	MP	89		+41.3%	+26
	Remand Support	RS	85		+16.4%	+12
	Non-Family Abuse Protective Order	AP	33		-26.7%	-12
	Violation of Protective Order	PV	25	•	-10.7%	-3
	Restricted License for Non-Support	SL	8		+300.0%	+6
	Criminal Support	CS	2		-71.4%	-5
	Protective Order	PC	2		-	+2
	Violation Family Abuse Protective Order	PS	0	•	-100.0%	-3
	Total		4,761		17.5%	+708
Juvenile	Custody Visitation	CV	2,714		+0.4%	+11
Javenne	Misdemeanor	DM	353	•	-12.8%	-52
	Felony	DF	160		+40.4%	+46
	Remand Custody	RC	131		+19.1%	+21
	Remand Visitation	RV	128		+15.3%	+17
	Paternity	PT	121		+33.0%	+30
	Traffic	Т	100	•	-16.7%	-20
	Foster Care Review	FC	56		-31.7%	-26
	Permanency Planning	PH	38		+15.2%	+5
	Non-Family Abuse Protective Order	AP	37	•	-47.1%	-33
	Special Immigrant Juvenile Status	SI	37		+1,750.0%	+35
	Child In Need of Services	CS	36		+56.5%	+13
	Truancy	TR	36		+20.0%	+6
	Show Cause	SC	33	•	-38.9%	-21
	Status	ST	28	\Leftrightarrow		-
	Abuse and Neglect	AN	27	•	-50.0%	-27
	Voluntary Continuing Services and Support Agreen	r VA	27	\Leftrightarrow		-
	Child at Risk	RI	24	\Leftrightarrow		-
	Temporary Detention Order	TD	17	•	-43.3%	-13
	Initial Foster Care	IF	15	•	-31.8%	-7
	Terminate Parental Rights	ТР	15	•	-16.7%	-3
	Other	ОТ	11	•	-42.1%	-8
	Emergency Custody Order	EC	6	\Leftrightarrow		-
	Entrustment	ET	5		-	+5
	Relief of Custody	CR	5	•	-66.7%	-10
	Motion - Protective Order	MP	4	▼	-20.0%	-1
	Capias	CA	2	•	-33.3%	-1
	Violation Family Abuse Protective Order	PS	2		-	+2
	Family Abuse - Protective Order	FP	1	\Leftrightarrow		-
	Qualified Residential Treatment	QR	0	▼	-100.0%	-3
	Total		4,169	•	-0.8%	-34
	GRAND TOTAL		8,930		8.2%	+674

* Compared to same time period as previous year

** Case Type Categories are defined in the 2017 Virginia Judicial Workload Assessment

The data reported reflect the case management system. The case types reported may not necessitate judicial involvement. 3/5/2025 1:02:45PM

District: 15 FIPS: 177

January 2024 thru December 2024 Filings (Compared to January 2023 thru December 2023)

Spotsylvania

District: 15 FIPS: 177


Filings by Major Case Category**				
Category	Summary	Change	% Change	Absolute Change
Adult Criminal	1,785		+14.3%	+224
Child Dependency	212		-23.7%	-66
Child in Need of Services/Supervision	73		+35.2%	+19
Custody and Visitation	2,835		+1.5%	+41
Delinquency	549		-4.5%	-26
Juvenile Miscellaneous	28	•	-3.4%	-1
New to Workload Study	37		+1,750.0%	+35
Other	1,102	▼	+12.3%	+121
Protective Orders	529	▼	+10.4%	+50
Support	1,680		+21.5%	+297
Traffic	100	•	-16.7%	-20
GRAND TOTAL	8,930		8.2%	+674

* Compared to same time period as previous year

January 2024 thru December 2024 Filings (Compared to January 2023 thru December 2023)







Filings by Division & Code

Division	Case Type Description	Code	Summary	Change	% Change	Absolute Change
Adult	Misdemeanor	CM	1,004		+6.4%	+60
Addit	Civil Support	VS	884	▼	-0.3%	-3
	Other	OT	856		+21.9%	+154
	Show Cause	SC	592		-1.5%	-9
	Felony	CF	429		+16.9%	+62
	Family Abuse - Protective Order	FP	288		+11.2%	+29
	Capias	CA	282	A	-4.1%	-12
	Non-Family Abuse Protective Order	AP	34		+6.3%	+2
	Remand Support	RS	25		+31.6%	+6
	Motion - Protective Order	MP	23		+53.3%	+8
	Violation of Protective Order	PV	10	•	-47.4%	-9
	Violation Family Abuse Protective Order	PS	5		+150.0%	+3
	Criminal Support	CS	3	•	-25.0%	-1
	Emergency Custody Order	EC	2		-	+2
	Restricted License for Non-Support	SL	1	•	-83.3%	-5
	Total		4,438	A	6.9%	+287
uvenile	Custody Visitation	CV	2,450	•	-4.0%	-101
uvenne	Misdemeanor	DM	446	▼	-2.6%	-12
	Paternity	PT	422	•	-6.2%	-28
	Traffic	Т	173	•	-17.2%	-36
	Felony	DF	172		+16.2%	+24
	Status	ST	59		-11.9%	-8
	Foster Care Review	FC	52		+44.4%	+16
	Show Cause	SC	50		+117.4%	+27
	Permanency Planning	PH	48	•	-4.0%	-2
	Special Immigrant Juvenile Status	SI	48		+182.4%	+31
	Civil Violation	CI	31		+14.8%	+4
	Remand Visitation	RV	31	▼	-6.1%	-2
	Remand Custody	RC	29	•	-12.1%	-4
	Initial Foster Care	IF	28		+21.7%	+5
	Other	OT	24		+60.0%	+9
	Temporary Detention Order	TD	24		+4.3%	+1
	Abuse and Neglect	AN	22	—	-37.1%	-13
	Non-Family Abuse Protective Order	AP	21		+320.0%	+16
	Child In Need of Services	CS	20		-47.4%	-18
	Truancy	TR	20	•	+33.3%	+5
	Capias	CA	17	-	-41.4%	-12
	Terminate Parental Rights	TP	17	•	-29.2%	-7
	Emergency Custody Order	EC	6	▼	-60.0%	-9
	Child at Risk	RI	3			+3
	Entrustment	ET	2	-	+50.0%	+1
	Motion - Protective Order	MP	2		- 50.070	+3
	Relief of Custody	CR	5	\Leftrightarrow		-
	Voluntary Continuing Services and Support A		1	\leftrightarrow		_
	Emancipation	EP		▼	-100.0%	-2
	Family Abuse - Protective Order	FP	0	•	-100.0%	-2
	Violation Family Abuse Protective Order	PS	0	•	-100.0%	-0
	Total	гJ	4,221	•	-100.0%	-116
	GRAND TOTAL		8,659		2.0%	+171
				A	1 1 1 0/	1 1 / 1

* Compared to same time period as previous year

** Case Type Categories are defined in the 2017 Virginia Judicial Workload Assessment

January 2024 thru December 2024 Filings (Compared to January 2023 thru December 2023)

Filings by Major Case Category**


Category	Summary	Change	% Change	Absolute Change
Adult Criminal	2,135		+4.5%	+92
Child Dependency	175		+1.7%	+3
Child in Need of Services/Supervision	48		-14.3%	-8
Custody and Visitation	2,872	•	-4.3%	-129
Delinquency	677	▼	+3.2%	+21
Juvenile Miscellaneous	59	A	-14.5%	-10
New to Workload Study	79		+79.5%	+35
Other	997		+18.7%	+157
Protective Orders	369		+16.4%	+52
Support	1,075	•	-0.6%	-6
Traffic	173	▼	-17.2%	-36
GRAND TOTAL	8,659	A	2.0%	+171

* Compared to same time period as previous year

January 2024 thru December 2024 Filings (Compared to January 2023 thru December 2023)

Westmoreland

District: 15 FIPS: 193



Filings by Division & Code

Division	Case Type Description	Code	Summary	Change	% Change	Absolute Change
Adult	Show Cause	SC	175		+33.6%	+44
Addit	Civil Support	VS	146		+9.8%	+13
	Misdemeanor	CM	137	•	-21.7%	-38
	Other	ОТ	135		+15.4%	+18
	Family Abuse - Protective Order	FP	66	▲	+20.0%	+11
	Felony	CF	45	A	+28.6%	+10
	Capias	CA	24		+9.1%	+2
	Motion - Protective Order	MP	13	▼	-7.1%	-1
	Non-Family Abuse Protective Order	AP	4	•	-33.3%	-2
	Remand Support	RS	3	•	-75.0%	-9
	Violation of Protective Order	PV	3	\Leftrightarrow		-
	Restricted License for Non-Support	SL	1	•	-50.0%	-1
	Violation Family Abuse Protective Order	PS	0		-100.0%	-1
	Total		752		6.5%	+46
Juvenile	Custody Visitation	CV	504		+31.3%	+120
Juvenne	Misdemeanor	DM	53	▲	+3.9%	+2
	Traffic	Т	26	A	+100.0%	+13
	Child In Need of Services	CS	23		+27.8%	+5
	Paternity	PT	15	▲	+25.0%	+3
	Abuse and Neglect	AN	13		+1,200.0%	+12
	Truancy	TR	13	▼	-7.1%	-1
	Child at Risk	RI	11		-	+11
	Foster Care Review	FC	10	A	+66.7%	+4
	Remand Custody	RC	9	▼	-40.0%	-6
	Remand Visitation	RV	9	▼	-30.8%	-4
	Felony	DF	8		+300.0%	+6
	Permanency Planning	PH	8	▼	-11.1%	-1
	Show Cause	SC	7	•	-86.3%	-44
	Initial Foster Care	IF	3		+50.0%	+1
	Emergency Custody Order	EC	2		+100.0%	+1
	Motion - Protective Order	MP	2	•	-50.0%	-2
	Non-Family Abuse Protective Order	AP	2	•	-50.0%	-2
	Other	ОТ	2	▼	-33.3%	-1
	Status	ST	2	•	-33.3%	-1
	Temporary Detention Order	TD	2	•	-60.0%	-3
	Civil Violation	CI	- 1	\Leftrightarrow		-
	Terminate Parental Rights	ТР	1	\Leftrightarrow		-
	Voluntary Continuing Services and Support	Agreen VA	1	•	-80.0%	-4
	Relief of Custody	CR	0 0	▼	-100.0%	-1
	Total		727		17.4%	+108
	GRAND TOTAL		1,479		11.6%	+154

Filings by Major Case Category**

Category	Summary	Change	% Change	Absolute Change
Adult Criminal	327	•	-1.2%	-4
Child Dependency	47		+88.0%	+22
Child in Need of Services/Supervision	36		+12.5%	+4

* Compared to same time period as previous year

** Case Type Categories are defined in the 2017 Virginia Judicial Workload Assessment

January 2024 thru December 2024 Filings (Compared to January 2023 thru December 2023)

Westmoreland District: 15 FIPS: 193

Custody and Visitation	519		+31.1%	+123
Delinquency	68		-34.6%	-36
Juvenile Miscellaneous	2	▼	-33.3%	-1
New to Workload Study	1	\Leftrightarrow		0
Other	162	▼	-2.4%	-4
Protective Orders	87	▼	+4.8%	+4
Support	204		+19.3%	+33
Traffic	26	A	+100.0%	+13
GRAND TOTAL	1,479	A	11.6%	+154


* Compared to same time period as previous year

** Case Type Categories are defined in the 2017 Virginia Judicial Workload Assessment

January 2024 thru December 2024 Filings (Compared to January 2023 thru December 2023)

Albemarle

District: 16 FIPS: 003



Filings by Division & Code

	GRAND TOTAL		3,570		5.7%	+19
	Total		1,780		2.2%	+3
	Qualified Residential Treatment	QR	0	▼	-100.0%	
	Civil Violation	CI	1		-75.0%	
	Child at Risk	RI	ے 1		-	-
	Family Abuse - Protective Order Restoration of Parental Rights	FP RR	2		-	+
	Voluntary Continuing Services and Support Ag	5	6 5	\Leftrightarrow		
	Show Cause	SC	6		+200.0%	4
	Other	ОТ	6			
	Relief of Custody	CR	8		+60.0%	
	Emergency Custody Order	EC	9	•	-18.2%	
	Status	ST	12	A	-7.7%	
	Remand Visitation	RV	12	•	-78.2%	
	Remand Custody	RC	12	•	-78.2%	
	Temporary Detention Order	TD	14	•	-17.6%	
	Non-Family Abuse Protective Order	AP	17		+88.9%	
	Terminate Parental Rights	TP	19	•	-9.5%	
	Truancy	TR	25	•	+150.0%	+
	Child In Need of Services	CS	28	•	-3.8%	
	Special Immigrant Juvenile Status Paternity	SI PT	51 28		+13.3% +12.0%	
	Motion - Protective Order	MP	56	A	+211.1%	-
	Felony	DF	58	•	-6.5%	
	Initial Foster Care	IF	59		+103.4%	-
	Foster Care Review	FC	68		+9.7%	
	Permanency Planning	PH	72	•	-4.0%	
	Abuse and Neglect	AN	91	•	-3.2%	
	Traffic	Т	130	•	-7.8%	
uvenne	Misdemeanor	DM	143		+20.2%	
uvenile	Custody Visitation	CV	844		+1.6%	
	Total		1,790		9.3%	+ '
	Restricted License for Non-Support	SL	0	▼	-100.0%	
	Violation Family Abuse Protective Order	PS	1	\Leftrightarrow		
	Remand Support	RS	7	•	-87.0%	
	Non-Family Abuse Protective Order	AP	19		-82.2%	
	Violation of Protective Order	PV	21	• •	-25.0%	
	Capias Motion - Protective Order	MP	77 34	•	-27.4%	
	Felony	CF CA	100	•	-7.4% -27.4%	
	Family Abuse - Protective Order	FP	133		+82.2%	
	Civil Support	VS	251		+1.2%	
	Other	OT	319	A	+26.1%	-
	Show Cause	SC	400		+37.9%	+ '
Adult	Misdemeanor	CM	428		+37.2%	+

* Compared to same time period as previous year

** Case Type Categories are defined in the 2017 Virginia Judicial Workload Assessment

January 2024 thru December 2024 Filings (Compared to January 2023 thru December 2023)

Albemarle District: 16 FIPS: 003

Filings by Major Case Category**				
Category	Summary	Change	% Change	Absolute Change
Adult Criminal	886		+21.2%	+155
Child Dependency	324		+10.6%	+31
Child in Need of Services/Supervision	50		+38.9%	+14
Custody and Visitation	872	A	+1.9%	+16
Delinquency	207		+13.1%	+24
Juvenile Miscellaneous	12	▼	-14.3%	-2
New to Workload Study	52	▼	+6.1%	+3
Other	381	A	-15.3%	-69
Protective Orders	264		+0.4%	+1
Support	392	▼	+8.0%	+29
Traffic	130	▼	-7.8%	-11
GRAND TOTAL	3,570		5.7%	+191

* Compared to same time period as previous year

January 2024 thru December 2024 Filings (Compared to January 2023 thru December 2023)

2024 Overall GRAND TOTAL Distribution of Caseload Change* Percentage (%) of Caseload 2024 <u>2023</u> -64 63% 1,852 Adult 1,159 1.8% 🔺 +21 Adult 59.4% 62.6% -3.3% 37% -10.9% 🔻 -85 Juvenile 693 Juvenile 40.6% <u>37.4%</u> 2024 **GRAND TOTAL** 1,852 100% -3.3% 🔻 -64 **GRAND TOTAL** 100% 100% 2023

Filings by Division & Code

Division	Case Type Description	Code	Summary	Change	% Change	Absolute Change
Adult	Show Cause	SC	300		+46.3%	+95
Addit	Misdemeanor	CM	251		+2.4%	+6
	Other	ОТ	219	▼	-23.4%	-67
	Civil Support	VS	144		+28.6%	+32
	Capias	CA	105	•	-2.8%	-3
	Felony	CF	59		+1.7%	+1
	Family Abuse - Protective Order	FP	49		-26.9%	-18
	Motion - Protective Order	MP	16		+6.7%	+1
	Violation of Protective Order	PV	13	\Leftrightarrow		-
	Remand Support	RS	2	▼	-81.8%	-9
	Non-Family Abuse Protective Order	AP	1	▼	-93.8%	-15
	Restricted License for Non-Support	SL	0	▼	-100.0%	-2
	Total		1,159		1.8%	+21
Juvenile	Custody Visitation	CV	255	•	-26.7%	-93
Juvenne	Misdemeanor	DM	68		-22.7%	-20
	Abuse and Neglect	AN	63		+43.2%	+19
	Initial Foster Care	IF	52		+225.0%	+36
	Foster Care Review	FC	41		+41.4%	+12
	Permanency Planning	PH	36		+12.5%	+4
	Traffic	Т	34	•	-15.0%	-6
	Felony	DF	31	▼	-13.9%	-5
	Terminate Parental Rights	ТР	26		+550.0%	+22
	Special Immigrant Juvenile Status	SI	17		+112.5%	+9
	Paternity	PT	12	▼	-33.3%	-6
	Truancy	TR	9		+200.0%	+6
	Motion - Protective Order	MP	8		+33.3%	+2
	Temporary Detention Order	TD	8	▼	-76.5%	-26
	Emergency Custody Order	EC	6	•	-50.0%	-6
	Non-Family Abuse Protective Order	AP	5	•	-54.5%	-6
	Voluntary Continuing Services and Suppo	ort Agreen VA	5		+25.0%	+1
	Child In Need of Services	CS	4	•	-55.6%	-5
	Show Cause	SC	4	\Leftrightarrow		-
	Other	ОТ	3		-66.7%	-6
	Family Abuse - Protective Order	FP	2		+100.0%	+1
	Relief of Custody	CR	2	•	-50.0%	-2
	Status	ST	2	▼	-77.8%	-7
	Remand Custody	RC	0	•	-100.0%	-5
	Remand Visitation	RV	Ő	•	-100.0%	-4
	Total		693	•	-10.9%	-85
	GRAND TOTAL		1,852	•	-3.3%	-64

Filings by Major Case Category**

Category	Summary	Change	% Change	Absolute Change
Adult Criminal	571		+8.8%	+46
Child Dependency	225		+69.2%	+92
Child in Need of Services/Supervision	13		+8.3%	+ 1
Custody and Visitation	267	•	-27.0%	-99

* Compared to same time period as previous year

** Case Type Categories are defined in the 2017 Virginia Judicial Workload Assessment

The data reported reflect the case management system. The case types reported may not necessitate judicial involvement. 3/5/2025 1:02:45PM

Charlottesville

FIPS: 540

District: 16

January 2024 thru December 2024 Filings (Compared to January 2023 thru December 2023)

Charlottesville District: 16 FIPS: 540

103	•	-19.5%	-25
3	A	-66.7%	-6
17		+112.5%	+9
237	•	-34.3%	-124
81	•	-30.2%	-35
301	▼	+38.1%	+83
34	•	-15.0%	-6
1,852	▼	-3.3%	-64
	3 17 237 81 301 34	3 ▲ 177 ▲ 2377 ▼ 81 ▼ 301 ▼ 34 ▼	3 -66.7% 17 $+112.5\%$ 237 -34.3% 81 -30.2% 301 $+38.1\%$ 34 -15.0%

* Compared to same time period as previous year

** Case Type Categories are defined in the 2017 Virginia Judicial Workload Assessment

January 2024 thru December 2024 Filings (Compared to January 2023 thru December 2023)



Filings by Division & Code

Division	Case Type Description	Code	Summary	Change	% Change	Absolute Change
Adult	Show Cause	SC	506		-9.3%	-52
Auun	Civil Support	VS	345		+0.6%	+2
	Misdemeanor	CM	275	•	-14.9%	-48
	Other	ОТ	185	•	-2.1%	-2
	Family Abuse - Protective Order	FP	128	A	+2.4%	+3
	Capias	CA	102	▼	+3.0%	+3
	Felony	CF	81	•	-17.3%	-17
	Motion - Protective Order	MP	48	A	+11.6%	+ [
	Remand Support	RS	15	\Leftrightarrow		
	Violation of Protective Order	PV	13	A	+8.3%	+
	Non-Family Abuse Protective Order	AP	10		+25.0%	+2
	Restricted License for Non-Support	SL	6	▼	-14.3%	- '
	Return of Desposit (Bondsman)	RD	0	•	-100.0%	- 1
	Violation Family Abuse Protective Order	PS	0	▼	-100.0%	-2
	Total		1,714	▼	-6.0%	-109
Juvenile	Custody Visitation	CV	982	•	-7.0%	-74
	Misdemeanor	DM	185		+8.8%	+15
	Traffic	Т	94		-3.1%	-3
	Felony	DF	87		+117.5%	+47
	Special Immigrant Juvenile Status	SI	59		+90.3%	+28
	Child In Need of Services	CS	31	•	-11.4%	-4
	Show Cause	SC	26		+85.7%	+12
	Remand Custody	RC	21	•	-19.2%	-!
	Remand Visitation	RV	21	▼	-19.2%	- [
	Paternity	PT	17	\Leftrightarrow		
	Permanency Planning	PH	17	▼	-10.5%	-2
	Child at Risk	RI	11		+57.1%	+4
	Non-Family Abuse Protective Order	AP	11	▼	-59.3%	-16
	Abuse and Neglect	AN	10	A	+11.1%	+ '
	Temporary Detention Order	TD	8	▼	-27.3%	-3
	Civil Violation	CI	7	•	-36.4%	-4
	Foster Care Review	FC	6	•	-62.5%	-1(
	Initial Foster Care	IF	6		+20.0%	+ 1
	Truancy	TR	6	•	-53.8%	- 7
	Status	ST	5	•	-64.3%	-9
	Family Abuse - Protective Order	FP	4		-	+2
	Motion - Protective Order	MP	4	V	-50.0%	-2
	Capias	CA	3		+50.0%	+
	Other	ОТ	3	▼	-62.5%	_ [
	Emergency Custody Order	EC	2	•	-33.3%	- 1
	Relief of Custody	CR	2	•	-66.7%	
	Terminate Parental Rights	TP	2	\Leftrightarrow	0011.70	
	Entrustment	ET	1	\leftrightarrow		
	Voluntary Continuing Services and Support A		1	•	-75.0%	-3
	Emancipation	EP	Ň	▼ ▼	-100.0%	-2
	Violation of Protective Order	PV	0	• •	-100.0%	-2
	Total		1,632	• •	-3.1%	-52
	GRAND TOTAL		3,346	▼	-4.6%	-161

* Compared to same time period as previous year

** Case Type Categories are defined in the 2017 Virginia Judicial Workload Assessment

The data reported reflect the case management system. The case types reported may not necessitate judicial involvement. 3/5/2025 1:02:45PM

FIPS: 047

District: 16

January 2024 thru December 2024 Filings (Compared to January 2023 thru December 2023)

Culpeper District: 16 FIPS: 047

Filings by Major Case Category**				
Category	Summary	Change	% Change	Absolute Change
Adult Criminal	784	•	-16.9%	-159
Child Dependency	56	•	-18.8%	-13
Child in Need of Services/Supervision	56		+1.8%	+1
Custody and Visitation	999	•	-6.9%	-74
Delinquency	282		+26.5%	+59
Juvenile Miscellaneous	5	•	-68.8%	-11
New to Workload Study	66		+57.1%	+24
Other	255	•	-8.6%	-24
Protective Orders	205	A	-2.8%	-6
Support	544		+9.0%	+45
Traffic	94	•	-3.1%	-3
GRAND TOTAL	3,346	▼	-4.6%	-161

* Compared to same time period as previous year

January 2024 thru December 2024 Filings (Compared to January 2023 thru December 2023)

Fluvanna District: 16 FIPS: 065



Filings by Division & Code

Division	Case Type Description	Code	Summary	Change	% Change	Absolute Change
	Show Cause	SC	192		+65.5%	+76
Adult	Civil Support	VS	125		+28.9%	+28
	Other	ОТ	87		+24.3%	+17
	Misdemeanor	СМ	74		+7.2%	+5
	Felony	CF	54		+45.9%	+17
	Family Abuse - Protective Order	FP	36	•	-2.7%	-1
	Capias	CA	29	▼	+38.1%	+8
	Remand Support	RS	21		+31.3%	+5
	Motion - Protective Order	MP	15		+25.0%	+3
	Violation of Protective Order	PV	4	\Leftrightarrow		-
	Bond Forfeiture	BF	1		_	+1
	Non-Family Abuse Protective Order	AP	1	•	-92.9%	-13
	Protective Order	PC	0	· · · · · · · · · · · · · · · · · · ·	-100.0%	-2
	Total		639		29.1%	+144
Juvenile	Custody Visitation	CV	332	•	-14.9%	-58
Juvenne	Misdemeanor	DM	44	•	-26.7%	-16
	Traffic	Т	35	▼	-31.4%	-16
	Permanency Planning	PH	31	A	+244.4%	+22
	Remand Custody	RC	18		+12.5%	+2
	Remand Visitation	RV	18		+100.0%	+9
	Foster Care Review	FC	14	▼	-17.6%	-3
	Child In Need of Services	CS	11	•	-8.3%	-1
	Truancy	TR	10		+100.0%	+5
	Initial Foster Care	IF	8	▼	-20.0%	-2
	Non-Family Abuse Protective Order	AP	8	•	-11.1%	-1
	Abuse and Neglect	AN	7	•	-66.7%	-14
	Show Cause	SC	6		+500.0%	+5
	Voluntary Continuing Services and Support Agreen		6		+200.0%	+4
	Temporary Detention Order	TD	5	\Leftrightarrow	2001070	_
	Other	ОТ	4		+100.0%	+2
	Paternity	PT	4		+300.0%	+3
	Felony	DF	3	•	-82.4%	-14
	Civil Violation	CI	1	$\stackrel{\bullet}{\Leftrightarrow}$	02.170	-
	Family Abuse - Protective Order	FP	1		_	+1
	Relief of Custody	CR	1	\leftrightarrow		-
	Special Immigrant Juvenile Status	SI	1		_	+1
	Emergency Custody Order	EC	0	•	-100.0%	-2
	Motion - Protective Order	MP	0	•	-100.0%	-1
	Status	ST	0	The second se	-100.0%	-2
	Terminate Parental Rights	TP	0	•	-100.0%	-2
	Total		568	• •	-100.0%	-78
	GRAND TOTAL		1,207	A	5.8%	+66

Filings by Major Case Category**

Category	Summary	Change	% Change	Absolute Change
Adult Criminal	274		+24.5%	+54
Child Dependency	67	A	+8.1%	+5

* Compared to same time period as previous year

** Case Type Categories are defined in the 2017 Virginia Judicial Workload Assessment

January 2024 thru December 2024 Filings (Compared to January 2023 thru December 2023)

Fluvanna District: 16 FIPS: 065

Child in Need of Services/Supervision	21		+23.5%	+4
Custody and Visitation	336		-14.1%	-55
Delinquency	53	A	-32.1%	-25
Juvenile Miscellaneous	0	•	-100.0%	-2
New to Workload Study	2		+100.0%	+1
Other	153	A	+27.5%	+33
Protective Orders	61	A	-16.4%	-12
Support	205		+62.7%	+79
Traffic	35	•	-31.4%	-16
GRAND TOTAL	1,207	A	5.8%	+66

* Compared to same time period as previous year

January 2024 thru December 2024 Filings (Compared to January 2023 thru December 2023)



Filings by Division & Code

Division	Case Type Description	Code	Summary	Change	% Change	Absolute Change
Adult	Show Cause	SC	68		+70.0%	+28
Auun	Other	ОТ	63	•	-3.1%	-2
	Misdemeanor	CM	62	•	-36.7%	-36
	Civil Support	VS	44	•	-8.3%	-4
	Family Abuse - Protective Order	FP	22		+69.2%	+9
	Felony	CF	20	•	-4.8%	-1
	Capias	CA	10	•	-41.2%	-7
	Violation of Protective Order	PV	4	•	-66.7%	-8
	Remand Support	RS	1	•	-85.7%	-6
	Motion - Protective Order	MP	0		-100.0%	-2
	Violation Family Abuse Protective Order	PS	0	•	-100.0%	-6
	Total		294	•	-10.6%	-35
Juvenile	Custody Visitation	CV	174	▼	-27.8%	-67
Juvenne	Misdemeanor	DM	96	•	-4.0%	-4
	Traffic	Т	89	A	+9.9%	+8
	Felony	DF	14	•	-22.2%	-4
	Permanency Planning	PH	11		+37.5%	+3
	Status	ST	9		+200.0%	+6
	Abuse and Neglect	AN	6	•	-33.3%	-3
	Motion - Protective Order	MP	5		-	+5
	Capias	CA	4		+100.0%	+2
	Emergency Custody Order	EC	3	A	+200.0%	+2
	Remand Custody	RC	3	•	-75.0%	-9
	Remand Visitation	RV	3		-72.7%	-8
	Voluntary Continuing Services and Support A	-	3	A	+200.0%	+2
	Child In Need of Services	CS	2	•	-71.4%	-5
	Foster Care Review	FC	2	•	-66.7%	-4
	Initial Foster Care	IF	2	•	-60.0%	-3
	Other	ОТ	2	A	-	+2
	Special Immigrant Juvenile Status	SI	2		-	+2
	Civil Violation	CI	1		-	+1
	Non-Family Abuse Protective Order	AP	1	\Leftrightarrow		-
	Child at Risk	RI	0		-100.0%	-1
	Family Abuse - Protective Order	FP	0	•	-100.0%	-1
	Paternity	PT	0	•	-100.0%	-1
	Show Cause	SC	0	•	-100.0%	-1
	Temporary Detention Order	TD	0	•	-100.0%	-2
	Truancy	TR	0		-100.0%	-2
	Total		432	•	-16.0%	-82
	GRAND TOTAL		726	▼	-13.9%	-117

Filings by Major Case Category**

Category	Summary	Change	% Change	Absolute Change
Adult Criminal	144	•	-21.7%	-40
Child Dependency	24	•	-20.0%	-6
Child in Need of Services/Supervision	2	•	-80.0%	-8
Custody and Visitation	174	•	-28.4%	-69

* Compared to same time period as previous year

** Case Type Categories are defined in the 2017 Virginia Judicial Workload Assessment

The data reported reflect the case management system. The case types reported may not necessitate judicial involvement. 3/5/2025 1:02:45PM

Goochland

FIPS: 075

District: 16

January 2024 thru December 2024 Filings (Compared to January 2023 thru December 2023)

Goochland District: 16 FIPS: 075

Delinquency	114		-4.2%	-5
Juvenile Miscellaneous	9		+200.0%	+6
New to Workload Study	3		-	+3
Other	75		-23.5%	-23
Protective Orders	28		+64.7%	+11
Support	64		+10.3%	+6
Traffic	89		+9.9%	+8
GRAND TOTAL	726	▼	-13.9%	-117

* Compared to same time period as previous year

** Case Type Categories are defined in the 2017 Virginia Judicial Workload Assessment

January 2024 thru December 2024 Filings (Compared to January 2023 thru December 2023)



Filings by Division & Code

Division	Case Type Description	Code	Summary	Change	% Change	Absolute Change
Adult	Show Cause	SC	159		+50.0%	+53
Auun	Civil Support	VS	114	•	-5.0%	-6
	Misdemeanor	CM	105		+38.2%	+29
	Other	ОТ	88	▼	+8.6%	+7
	Family Abuse - Protective Order	FP	59	•	-4.8%	-3
	Capias	CA	26		+62.5%	+10
	Felony	CF	23	▼	-23.3%	-7
	Motion - Protective Order	MP	12	•	-36.8%	-7
	Violation of Protective Order	PV	10	•	-80.8%	-42
	Non-Family Abuse Protective Order	AP	5		+150.0%	+3
	Remand Support	RS	2	\leftrightarrow	100.070	
	Total	110	603		6.5%	+37
luvonilo	Custody Visitation	CV	345	▼	-9.0%	-34
Juvenile	Traffic	т	48	•	-15.8%	-9
	Misdemeanor	DM	47	▼	-7.8%	-4
	Felony	DF	29		+61.1%	+11
	Foster Care Review	FC	23		+64.3%	+9
	Non-Family Abuse Protective Order	AP	18		+157.1%	+11
	Abuse and Neglect	AN	15	•	-31.8%	-7
	Permanency Planning	PH	14	•	-62.2%	-23
	Special Immigrant Juvenile Status	SI	10		+100.0%	+5
	Entrustment	ET	9	•	-57.1%	-12
	Show Cause	SC	9			+9
	Child In Need of Services	CS	8	—	-33.3%	-4
	Initial Foster Care	IF	8	•	-20.0%	-2
	Paternity	PT	8		+33.3%	+2
	Motion - Protective Order	MP	6 6		+200.0%	+4
		TR			+66.7%	+4
	Truancy Voluntary Continuing Services and Suppor		5		+66.7%	
	Other	-	5			+2 +2
		ОТ	4		+100.0%	
	Status Civil Malatian	ST	3		+50.0%	+1
	Civil Violation	CI	2	\Leftrightarrow	F0.00/	-
	Remand Custody	RC	2		-50.0%	-2
	Remand Visitation	RV	2	_	-50.0%	-2
	Terminate Parental Rights	TP	2		-96.0%	-48
	Capias	CA	1		-	+1
	Child at Risk	RI	1	_	-87.5%	-7
	Emergency Custody Order	EC	1	•	-66.7%	-2
	Family Abuse - Protective Order	FP	1	\Leftrightarrow		-
	Temporary Detention Order	TD	1	•	-75.0%	-3
	Qualified Residential Treatment	QR	0	•	-100.0%	-1
	Total		627	•	-13.9%	-101
	GRAND TOTAL		1,230	•	-4.9%	-64

* Compared to same time period as previous year

** Case Type Categories are defined in the 2017 Virginia Judicial Workload Assessment

January 2024 thru December 2024 Filings (Compared to January 2023 thru December 2023)

Greene

Filings by Major Case Category**				
Category	Summary	Change	% Change	Absolute Change
Adult Criminal	253			0
Child Dependency	77	•	-53.6%	-89
Child in Need of Services/Supervision	13	A	-13.3%	-2
Custody and Visitation	353		-8.3%	-32
Delinquency	86		+24.6%	+17
Juvenile Miscellaneous	3		+50.0%	+1
New to Workload Study	12		+71.4%	+5
Other	100	▼		0
Protective Orders	101		+8.6%	+8
Support	184		+25.2%	+37
Traffic	48	•	-15.8%	-9
GRAND TOTAL	1,230	•	-4.9%	-64

* Compared to same time period as previous year

January 2024 thru December 2024 Filings (Compared to January 2023 thru December 2023)



Filings by Division & Code

		C 1	_			
Division	Case Type Description	Code	Summary	Change	% Change	Absolute Change
Adult	Misdemeanor	CM	301		+49.8%	+100
	Show Cause	SC	278		+71.6%	+116
	Other	ОТ	267	▼	+10.3%	+25
	Civil Support	VS	170		-9.6%	-18
	Felony	CF	98	•	-32.9%	-48
	Family Abuse - Protective Order	FP	68		+11.5%	+7
	Capias	CA	59		+5.4%	+3
	Violation of Protective Order	PV	30		+36.4%	+8
	Motion - Protective Order	MP	17		+41.7%	+5
	Remand Support	RS	10	▼	-16.7%	-2
	Non-Family Abuse Protective Order	AP	4	•	-66.7%	-8
	Restricted License for Non-Support	SL	4	A	-	+4
	Bond Forfeiture	BF	0 0	•	-100.0%	-3
	Total		1,306		16.9%	+189
Juvenile	Custody Visitation	CV	684	•	-17.0%	-140
Juvenne	Traffic	Т	91		+54.2%	+32
	Misdemeanor	DM	64		+14.3%	+8
	Permanency Planning	PH	23		+76.9%	+10
	Felony	DF	22		+10.0%	+2
	Remand Custody	RC	19		+18.8%	+3
	Remand Visitation	RV	19		+18.8%	+3
	Motion - Protective Order	MP	16		+100.0%	+8
	Paternity	PT	16		+33.3%	+4
	Abuse and Neglect	AN	14	-	-22.2%	-4
	Child In Need of Services	CS	14	•	-28.6%	-4
	Civil Violation	CI	10		+11.1%	+1
	Foster Care Review	FC		-	-16.7%	-2
			10		+50.0%	+3
	Temporary Detention Order	TD	9		+50.0%	+3
	Non-Family Abuse Protective Order	AP	8	\Leftrightarrow	50.00/	-
	Initial Foster Care	IF	5	•	-58.3%	-7
	Terminate Parental Rights	ТР	5	\Leftrightarrow		-
	Show Cause	SC	4		+33.3%	+1
	Voluntary Continuing Services and Suppo	-	4	\Leftrightarrow		-
	Capias	CA	3	A	+200.0%	+2
	Emergency Custody Order	EC	3		-	+3
	Entrustment	ET	3		-	+3
	Other	ОТ	3	\Leftrightarrow		-
	Truancy	TR	3	▼	-80.0%	-12
	Status	ST	1	▼	-75.0%	-3
	Family Abuse - Protective Order	FP	0	•	-100.0%	-2
	Relief of Custody	CR	0	•	-100.0%	-1
	Total		1,049	•	-8.1%	-92
	GRAND TOTAL		2,355		4.3%	+97

* Compared to same time period as previous year

** Case Type Categories are defined in the 2017 Virginia Judicial Workload Assessment

The data reported reflect the case management system. The case types reported may not necessitate judicial involvement. 3/5/2025 1:02:45PM

Louisa

District: 16 FIPS: 109

January 2024 thru December 2024 Filings (Compared to January 2023 thru December 2023)


Louisa

Filings by Major Case Category**				
Category	Summary	Change	% Change	Absolute Change
Adult Criminal	606	▼	+18.4%	+94
Child Dependency	64		-1.5%	-1
Child in Need of Services/Supervision	13	▼	-55.2%	-16
Custody and Visitation	700		-16.3%	-136
Delinquency	93		+16.3%	+13
Juvenile Miscellaneous	1	▼	-75.0%	-3
New to Workload Study	10		+11.1%	+1
Other	330		+11.9%	+35
Protective Orders	113	▼	+9.7%	+10
Support	334		+25.6%	+68
Traffic	91		+54.2%	+32
GRAND TOTAL	2,355		4.3%	+97

* Compared to same time period as previous year

January 2024 thru December 2024 Filings (Compared to January 2023 thru December 2023)

Madison District: 16 FIPS: 113



Filings by Division & Code

Division	Case Type Description	Code	Summary	Change	% Change	Absolute Change
Adult	Show Cause	SC	101		+20.2%	+17
Adult	Civil Support	VS	73		+40.4%	+21
	Misdemeanor	CM	61		+13.0%	+7
	Other	ОТ	34	▼	-30.6%	-15
	Family Abuse - Protective Order	FP	23	▼	-32.4%	-11
	Felony	CF	23		+35.3%	+6
	Capias	CA	11		-35.3%	-6
	Motion - Protective Order	MP	7	•	-12.5%	-1
	Non-Family Abuse Protective Order	AP	4	•	-50.0%	-4
	Violation of Protective Order	PV	4	▼	-20.0%	-1
	Total		341	A	4.0%	+13
Juvenile	Custody Visitation	CV	245	•	-3.2%	-8
Juvenne	Misdemeanor	DM	34	A	+47.8%	+11
	Initial Foster Care	IF	29		+222.2%	+20
	Abuse and Neglect	AN	26		+73.3%	+11
	Permanency Planning	PH	22		+37.5%	+6
	Terminate Parental Rights	ТР	13		+550.0%	+11
	Foster Care Review	FC	10	\Leftrightarrow		-
	Traffic	Т	10	•	-37.5%	-6
	Paternity	PT	9		+125.0%	+5
	Child In Need of Services	CS	7		+75.0%	+3
	Civil Violation	CI	6		-	+6
	Entrustment	ET	6		-	+6
	Felony	DF	4	•	-33.3%	-2
	Motion - Protective Order	MP	4		+100.0%	+2
	Status	ST	3	•	-66.7%	-6
	Family Abuse - Protective Order	FP	1		-	+1
	Mental Commitment	MC	1		-	+1
	Emancipation	EP	0	▼	-100.0%	-1
	Non-Family Abuse Protective Order	AP	0	•	-100.0%	-9
	Relief of Custody	CR	0	•	-100.0%	-1
	Show Cause	SC	0	▼	-100.0%	-2
	Truancy	TR	0	•	-100.0%	-1
	Voluntary Continuing Services and Suppo	ort Agreen VA	0	▼	-100.0%	-2
	Total		430		11.7%	+45
	GRAND TOTAL		771		8.1%	+58

Filings by Major Case Category**

Category	Summary	Change	% Change	Absolute Change
Adult Criminal	128	▼	-19.0%	-30
Child Dependency	106		+92.7%	+51
Child in Need of Services/Supervision	7	$\mathbf{\nabla}$		0
Custody and Visitation	254		-1.2%	-3
Delinquency	38		+31.0%	+9
Juvenile Miscellaneous	3	▼	-70.0%	-7
New to Workload Study	6		-	+6

* Compared to same time period as previous year

** Case Type Categories are defined in the 2017 Virginia Judicial Workload Assessment

CPSS - JCMS CASELOAD STATISTICS OF THE JUVENILE & DOM January 2024 thru December 2024 Filings (Compared to January 2	Madisor District: 16 FIPS: 113			
Other	35		-28.6%	-14
Protective Orders	39		-36.1%	-22
Support	145		+104.2%	+74
Traffic	10	•	-37.5%	-6
GRAND TOTAL	771		8.1%	+58

January 2024 thru December 2024 Filings (Compared to January 2023 thru December 2023)



Filings by Division & Code

<u> </u>						
Division	Case Type Description	Code	Summary	Change	% Change	Absolute Change
Adult	Show Cause	SC	273		+4.2%	+11
Auun	Civil Support	VS	261		+9.2%	+22
	Misdemeanor	CM	189	▼	-12.5%	-27
	Other	ОТ	149	▼	-25.1%	-50
	Family Abuse - Protective Order	FP	98		+7.7%	+7
	Felony	CF	69		+40.8%	+20
	Capias	CA	63		+21.2%	+11
	Motion - Protective Order	MP	14	•	-6.7%	-1
	Non-Family Abuse Protective Order	AP	12	•	-7.7%	-1
	Remand Support	RS	9	▼	-30.8%	-4
	Violation of Protective Order	PV	8	A	+60.0%	+3
	Bond Forfeiture	BF	1	•	-50.0%	-1
	Restricted License for Non-Support	SL	1	▼	-50.0%	-1
	Return of Desposit (Bondsman)	RD	1		-	+1
	Protective Order	PC	Ó	•	-100.0%	-1
	Total		1,148	•	-0.9%	-11
Juvenile	Custody Visitation	CV	701	•	-4.8%	-35
Javenne	Misdemeanor	DM	72		+18.0%	+11
	Permanency Planning	PH	30	•	-31.8%	-14
	Status	ST	30	A	+15.4%	+4
	Child In Need of Services	CS	29	▼	-3.3%	-1
	Traffic	Т	28		+55.6%	+10
	Felony	DF	27	•	-52.6%	-30
	Foster Care Review	FC	22	A	+57.1%	+8
	Voluntary Continuing Services and Support Agree	n VA	17	A	+112.5%	+9
	Terminate Parental Rights	ТР	14		+133.3%	+8
	Paternity	PT	13		+62.5%	+5
	Truancy	TR	13		+8.3%	+1
	Remand Custody	RC	10	•	-41.2%	-7
	Remand Visitation	RV	10	•	-41.2%	-7
	Civil Violation	CI	9	\Leftrightarrow		_
	Initial Foster Care	IF	9	•	-25.0%	-3
	Abuse and Neglect	AN	7	•	-56.3%	-9
	Other	ОТ	7		+75.0%	+3
	Temporary Detention Order	TD	6	-	-62.5%	-10
	Capias	CA	2		02.570	+2
	Emergency Custody Order	EC	2	—	+100.0%	+1
	Motion - Protective Order	MP	2	-	-33.3%	-1
	Non-Family Abuse Protective Order	AP		÷	-83.3%	-10
	Special Immigrant Juvenile Status	SI	2		-03.370	+2
	Emancipation	EP	2		-	+2
			1	_	-100.0%	-2
	Family Abuse - Protective Order	FP	0			
	Qualified Residential Treatment Total	QR	0 1,065	•	-100.0% - 6.2%	-6 -70
	GRAND TOTAL		2,213	▼	-3.5%	-81

* Compared to same time period as previous year

** Case Type Categories are defined in the 2017 Virginia Judicial Workload Assessment


January 2024 thru December 2024 Filings (Compared to January 2023 thru December 2023)

Filings by Major Case Category**				
Category	Summary	Change	% Change	Absolute Change
Adult Criminal	504	•	-1.0%	-5
Child Dependency	99	A	-6.6%	-7
Child in Need of Services/Supervision	42			0
Custody and Visitation	714		-4.0%	-30
Delinquency	101		-14.4%	-17
Juvenile Miscellaneous	31		+19.2%	+5
New to Workload Study	11		+22.2%	+2
Other	194		-27.3%	-73
Protective Orders	128	•	-5.9%	-8
Support	361		+13.2%	+42
Traffic	28		+55.6%	+10
GRAND TOTAL	2,213	•	-3.5%	-81

* Compared to same time period as previous year

January 2024 thru December 2024 Filings (Compared to January 2023 thru December 2023)

Arlington District: 17 FIPS: 013



Filings by Division & Code

Division	Case Type Description	Code	Summary	Change	% Change	Absolute Change
Adult	Misdemeanor	CM	528		+1.9%	+10
Addit	Civil Support	VS	425		+9.3%	+36
	Show Cause	SC	316	A	+7.5%	+22
	Other	ОТ	308	▼	-9.1%	-31
	Felony	CF	263		+53.8%	+92
	Family Abuse - Protective Order	FP	144	▼	-10.6%	-17
	Capias	CA	121	▼	-42.1%	-88
	Motion - Protective Order	MP	22	▲	+266.7%	+16
	Non-Family Abuse Protective Order	AP	9	A	+12.5%	+1
	Violation of Protective Order	PV	3		-	+3
	Protective Order	PC	1		-	+1
	Emergency Custody Order	EC	0	•	-100.0%	-1
	Restricted License for Non-Support	SL	0	▼	-100.0%	-3
	Violation Family Abuse Protective Order	PS	0	▼	-100.0%	-1
	Total		2,140		1.9%	+40
uvenile	Custody Visitation	CV	838		+0.4%	+3
avenne	Misdemeanor	DM	366		+10.6%	+35
	Felony	DF	262	A	+50.6%	+88
	Civil Violation	CI	212	\Leftrightarrow		-
	Status	ST	122	•	-66.1%	-238
	Abuse and Neglect	AN	107	\Leftrightarrow		
	Traffic	Т	80		+3.9%	+3
	Show Cause	SC	73	•	-27.0%	-27
	Truancy	TR	72	A	+67.4%	+29
	Child In Need of Services	CS	59		+37.2%	+16
	Special Immigrant Juvenile Status	SI	56		+1,766.7%	+53
	Paternity	PT	54		+100.0%	+27
	Non-Family Abuse Protective Order	AP	50	A	+100.0%	+25
	Permanency Planning	PH	47		+42.4%	+14
	Foster Care Review	FC	37	▼	-7.5%	-3
	Initial Foster Care	IF	29		+16.0%	+4
	Terminate Parental Rights	ТР	21	A	+90.9%	+10
	Capias	CA	11	▼	-26.7%	-4
	Voluntary Continuing Services and Support	t Agreen VA	7		+133.3%	+4
	Entrustment	ET	6		+200.0%	+4
	Motion - Protective Order	MP	4	▼	-33.3%	-2
	Temporary Detention Order	TD	2	•	-88.2%	-15
	Emancipation	EP	1	A	-	+1
	Emergency Custody Order	EC	1	•	-66.7%	-2
	Family Abuse - Protective Order	FP	1		-	+1
	Mental Commitment	MC	1		-	+1
	Relief of Custody	CR	1		-	+1
	Other	OT	0	T	-100.0%	-2
	Remand Custody	RC	0	· · · · ·	-100.0%	-1
	Total		2,520		1.0%	+25
	GRAND TOTAL		4,660	▲	1.4%	+65
	GKAND TUTAL		4,000		1.4%	+05

* Compared to same time period as previous year

** Case Type Categories are defined in the 2017 Virginia Judicial Workload Assessment

January 2024 thru December 2024 Filings (Compared to January 2023 thru December 2023)

Arlington District: 17 FIPS: 013

Filings by Major Case Category**				
Category	Summary	Change	% Change	Absolute Change
Adult Criminal	1,087		-0.9%	-10
Child Dependency	255		+15.4%	+34
Child in Need of Services/Supervision	143		+44.4%	+44
Custody and Visitation	892		+3.5%	+30
Delinquency	700		+15.3%	+93
Juvenile Miscellaneous	123	A	-65.8%	-237
New to Workload Study	268		+24.7%	+53
Other	312	A	-14.0%	-51
Protective Orders	230		+11.7%	+24
Support	570	▼	+16.8%	+82
Traffic	80		+3.9%	+3
GRAND TOTAL	4,660		1.4%	+65

* Compared to same time period as previous year

January 2024 thru December 2024 Filings (Compared to January 2023 thru December 2023)



Filings by Division & Code

Division	Case Type Description	Code	Summary	Change	% Change	Absolute Change
Adult	Other	ОТ	14		+55.6%	+5
Auun	Misdemeanor	CM	13		+18.2%	+2
	Family Abuse - Protective Order	FP	6		+500.0%	+5
	Civil Support	VS	3	▼	-80.0%	-12
	Felony	CF	2	▼	-83.3%	-10
	Motion - Protective Order	MP	2		-	+2
	Show Cause	SC	2	▼	-80.0%	-8
	Capias	CA	1	▼	-83.3%	-5
	Non-Family Abuse Protective Order	AP	1		-	+1
	Total		44	▼	-31.3%	-20
Juvenile	Custody Visitation	CV	15	•	-11.8%	-2
Juvenne	Misdemeanor	DM	14	▼	-6.7%	-1
	Traffic	Т	14		+27.3%	+3
	Abuse and Neglect	AN	9		+200.0%	+6
	Status	ST	9	▼	-10.0%	-1
	Felony	DF	6	▼	-14.3%	-1
	Special Immigrant Juvenile Status	SI	2	▼	-33.3%	-1
	Child In Need of Services	CS	1	\Leftrightarrow		-
	Foster Care Review	FC	1		-	+1
	Paternity	PT	1		-	+1
	Truancy	TR	1	\Leftrightarrow		-
	Voluntary Continuing Services and Supp	oort Agreen VA	1		-	+1
	Non-Family Abuse Protective Order	AP	0	\checkmark	-100.0%	-2
	Permanency Planning	PH	0	▼	-100.0%	-1
	Total		74		4.2%	+3
	GRAND TOTAL		118	•	-12.6%	-17

Filings by Major Case Category**

Category	Summary	Change	% Change	Absolute Change
Adult Criminal	18	▼	-52.6%	-20
Child Dependency	11		+175.0%	+7
Child in Need of Services/Supervision	2	\Leftrightarrow		0
Custody and Visitation	16		-5.9%	-1
Delinquency	20	•	-9.1%	-2
Juvenile Miscellaneous	9	•	-10.0%	-1
New to Workload Study	2	•	-33.3%	-1
Other	14		+55.6%	+5
Protective Orders	9		+200.0%	+6
Support	3	•	-81.3%	-13
Traffic	14	A	+27.3%	+3
GRAND TOTAL	118	•	-12.6%	-17

* Compared to same time period as previous year

** Case Type Categories are defined in the 2017 Virginia Judicial Workload Assessment

The data reported reflect the case management system. The case types reported may not necessitate judicial involvement. 3/5/2025 1:02:45PM

FIPS: 610

District: 17

January 2024 thru December 2024 Filings (Compared to January 2023 thru December 2023)



Filings by Division & Code

Division	Case Type Description	Code	Summary	Change	% Change	Absolute Change
Adult	Other	ОТ	508	•	-16.7%	-102
Auun	Misdemeanor	CM	490	•	-18.1%	-108
	Civil Support	VS	424		+15.5%	+57
	Family Abuse - Protective Order	FP	186	A	+15.5%	+25
	Felony	CF	146	•	-13.6%	-23
	Show Cause	SC	115	•	-8.7%	-11
	Capias	CA	85	▼	-24.8%	-28
	Protective Order	PC	24	•	-44.2%	-19
	Bond Forfeiture	BF	18		-	+18
	Motion - Protective Order	MP	14	\Leftrightarrow		
	Violation of Protective Order	PV	8	•	-42.9%	-(
	Non-Family Abuse Protective Order	AP	7	•	-41.7%	-!
	Remand Support	RS	2		+100.0%	+
	Restricted License for Non-Support	SL	2	•	-33.3%	- *
	Total	01	2,029	· · ·	-9.1%	-202
1 • 1 .	Custody Visitation	CV	983	•	-13.4%	-152
Juvenile	Misdemeanor	DM	289		+10.7%	+28
	Status	ST	167	-	-28.6%	-67
		DF		T	-19.0%	-3(
	Felony		128			
	Traffic Democratic Discussion	T	56	A	+3.7%	+2
	Permanency Planning	PH	50		+16.3%	+
	Paternity	PT	47		+67.9%	+19
	Motion - Protective Order	MP	44		+69.2%	+18
	Foster Care Review	FC	40		-31.0%	-18
	Other	ОТ	37		+60.9%	+14
	Non-Family Abuse Protective Order	AP	29		+26.1%	+ (
	Abuse and Neglect	AN	26		-58.7%	-3
	Special Immigrant Juvenile Status	SI	21		+90.9%	+10
	Terminate Parental Rights	TP	20	A	+100.0%	+10
	Truancy	TR	20		-31.0%	-9
	Initial Foster Care	IF	17	•	-29.2%	-
	Temporary Detention Order	TD	17	•	-5.6%	- '
	Show Cause	SC	12		+100.0%	+ (
	Voluntary Continuing Services and Suppor	rt Agreen VA	10		+100.0%	+ [
	Emergency Custody Order	EC	9	•	-43.8%	-
	Civil Violation	CI	8	•	-33.3%	-4
	Child In Need of Services	CS	3		+50.0%	+ '
	Entrustment	ET	2	•	-33.3%	-
	Family Abuse - Protective Order	FP	2			+2
	Mental Commitment	MC	2			+2
	Protective Order	PC	2	\leftrightarrow		12
	Relief of Custody	CR		▼ ▼	-60.0%	- 5
		EP	2	\Leftrightarrow	-00.076	-0
	Emancipation				100.00/	
	Capias	CA	0		-100.0%	-1
	Juvenile Support	JS	0		-100.0%	- 1
	Qualified Residential Treatment	QR	0	•	-100.0%	-3
	Remand Custody	RC	0	_	-100.0%	-2
	Remand Visitation	RV	0	•	-100.0%	-2
	Total		2,044	•	-9.5%	-215
			4,073	•	-9.3%	-417

* Compared to same time period as previous year

** Case Type Categories are defined in the 2017 Virginia Judicial Workload Assessment

The data reported reflect the case management system. The case types reported may not necessitate judicial involvement. 3/5/2025 1:02:45PM

FIPS: 510

District: 18

January 2024 thru December 2024 Filings (Compared to January 2023 thru December 2023)

District: 18 FIPS: 510

Filings by Major Case Category**

Category Summary Change % Change Absolute Change Adult Criminal 844 4 -15.6% -156 Child Dependency 167 ✓ -22.0% -47 Child in Need of Services/Supervision 25 4 -24.2% -8 Custody and Visitation 1,030 4 -11.4% -133 Delinquency 429 4 +0.7% +3 Juvenile Miscellaneous 168 ✓ -28.5% -67 New to Workload Study 29 4 +14.4% -97 Protective Orders 282 4 +19.5% +46 Support 468 ✓ +7.8% +34 Traffic 56 4 +3.7% +2					
Child Dependency167 \checkmark -22.0% -47 Child in Need of Services/Supervision25 \land -24.2% -8 Custody and Visitation1,030 \land -11.4% -133 Delinquency429 \checkmark $+0.7\%$ $+3$ Juvenile Miscellaneous168 \checkmark -28.5% -67 New to Workload Study29 \checkmark $+26.1\%$ $+6$ Other575 \land -14.4% -97 Protective Orders282 \checkmark $+19.5\%$ $+46$ Support468 \checkmark $+7.8\%$ $+34$ Traffic56 \checkmark $+3.7\%$ $+2$	Category	Summary	Change	% Change	Absolute Change
Child in Need of Services/Supervision25 \land -24.2% -8 Custody and Visitation1,030 \land -11.4% -133 Delinquency429 \land $+0.7\%$ $+3$ Juvenile Miscellaneous168 \checkmark -28.5% -67 New to Workload Study29 \checkmark $+26.1\%$ $+6$ Other575 \checkmark -14.4% -97 Protective Orders282 \checkmark $+19.5\%$ $+46$ Support468 \checkmark $+7.8\%$ $+34$ Traffic56 \checkmark $+3.7\%$ $+2$	Adult Criminal	844		-15.6%	-156
Custody and Visitation1,030 \checkmark -11.4%-133Delinquency429 \checkmark +0.7%+3Juvenile Miscellaneous168 \checkmark -28.5%-67New to Workload Study29 \checkmark +26.1%+6Other575 \checkmark -14.4%-97Protective Orders282 \checkmark +19.5%+46Support468 \checkmark +7.8%+34Traffic56 \checkmark +3.7%+2	Child Dependency	167	•	-22.0%	-47
Delinquency 429 \checkmark $+0.7\%$ $+3$ Juvenile Miscellaneous168 \checkmark -28.5% -67 New to Workload Study29 \checkmark $+26.1\%$ $+6$ Other575 \checkmark -14.4% -97 Protective Orders282 \checkmark $+19.5\%$ $+46$ Support468 \checkmark $+7.8\%$ $+34$ Traffic56 \checkmark $+3.7\%$ $+2$	Child in Need of Services/Supervision	25		-24.2%	-8
Juvenile Miscellaneous168 \checkmark -28.5%-67New to Workload Study29 \blacktriangle +26.1%+6Other575 \blacktriangle -14.4%-97Protective Orders282 \checkmark +19.5%+46Support468 \checkmark +7.8%+34Traffic56 \bigstar +3.7%+2	Custody and Visitation	1,030		-11.4%	-133
New to Workload Study29 $+26.1\%$ $+6$ Other575 -14.4% -97 Protective Orders282 $+19.5\%$ $+46$ Support468 \vee $+7.8\%$ $+34$ Traffic56 \wedge $+3.7\%$ $+2$	Delinquency	429		+0.7%	+3
Other 575 -14.4% -97 Protective Orders 282 +19.5% +46 Support 468 +7.8% +34 Traffic 56 +3.7% +2 	Juvenile Miscellaneous	168	▼	-28.5%	-67
Protective Orders 282 ▲ +19.5% +46 Support 468 ▼ +7.8% +34 Traffic 56 ▲ +3.7% +2	New to Workload Study	29		+26.1%	+6
Support 468 ▼ +7.8% +34 Traffic 56 ▲ +3.7% +2	Other	575		-14.4%	-97
Traffic 56 ▲ +3.7% +2	Protective Orders	282		+19.5%	+46
	Support	468	▼	+7.8%	+34
GRAND TOTAL 4,073 -9.3% -417	Traffic	56		+3.7%	+2
	GRAND TOTAL	4,073	▼	-9.3%	-417

* Compared to same time period as previous year

January 2024 thru December 2024 Filings (Compared to January 2023 thru December 2023)



Filings by Division & Code

Division	Case Type Description	Code	Summary	Change	% Change	Absolute Change
	Misdemeanor	СМ	2,994	▼	-0.1%	-4
Adult	Civil Support	VS	2,240	•	-10.6%	-265
	Other	ОТ	2,128	•	-31.4%	-972
	Felony	CF	1,232		+13.9%	+150
	Show Cause	SC	1,223	•	-4.8%	-62
	Family Abuse - Protective Order	FP	1,138		+5.0%	+54
	Capias	CA	482	•	-17.2%	-100
	Protective Order	PC	59	•	+13.5%	+7
	Remand Support	RS	55	-	-14.1%	_(
	Non-Family Abuse Protective Order	AP	44		-10.2%	_
	Violation of Protective Order	PV	15	• •	-34.8%	-8
	Violation Family Abuse Protective Order	PS			+50.0%	+2
	Motion - Protective Order	MP	6		-25.0%	+2
		CS	3		-23.0%	+
	Criminal Support				-	
	Restricted License for Non-Support	SL	1	_	-	+ .
	Bond Forfeiture	BF	0		-100.0%	-19
	Total		11,621	•	-9.6%	-1,230
luvenile	Custody Visitation	CV	5,663	•	-5.9%	-355
avenie	Status	ST	1,743	•	-17.5%	-37(
	Misdemeanor	DM	1,578	▼	-7.8%	-133
	Traffic	Т	1,114	▼	-7.6%	-97
	Felony	DF	819	A	+0.6%	+ [
	Special Immigrant Juvenile Status	SI	503		+62.3%	+193
	Temporary Detention Order	TD	266		+21.5%	+47
	Paternity	PT	253	A	+16.6%	+36
	Abuse and Neglect	AN	209	•	-5.0%	-11
	Permanency Planning	PH	173	▲	+13.8%	+21
	Show Cause	SC	164	•	-5.2%	
	Foster Care Review	FC	160	•	+10.3%	+15
	Capias	CA	120	-	-24.1%	-38
	Initial Foster Care	IF	103		+17.0%	+15
	Remand Custody	RC	70	A	+27.3%	+15
	Remand Visitation	RV	69		+27.8%	+15
	Non-Family Abuse Protective Order	AP	62	•	-24.4%	-2(
	Terminate Parental Rights	TP	60		-13.0%	_0
	Civil Violation	CI	46		-39.5%	-3(
	Truancy	TR	34	•	-51.4%	-36
	Voluntary Continuing Services and Support A	green VA	30	A	+20.0%	+ [
	Emergency Custody Order	EC	27	•	-15.6%	- 5
	Other	OT	11	A	+57.1%	+2
	Child In Need of Services	CS	10	▼	-52.4%	-11
	Family Abuse - Protective Order	FP	7	▼	-58.8%	-10
	Motion - Protective Order	MP	5	•	-50.0%	-5
	Entrustment	ET	4	\Leftrightarrow		
	Emancipation	EP	3	•	-40.0%	-2
	Violation Family Abuse Protective Order	PS	2			+3
	Protective Order	PC	2	-	-84.6%	-11
	Child at Risk	RI		•	-100.0%	- 1 - 1
			0			
	Qualified Residential Treatment Relief of Custody	QR CR	0	<u> </u>	-100.0% -100.0%	-2 -1
				•		

* Compared to same time period as previous year

** Case Type Categories are defined in the 2017 Virginia Judicial Workload Assessment

The data reported reflect the case management system. The case types reported may not necessitate judicial involvement. 3/5/2025 1:02:45PM

Fairfax

January 2024 thru December 2024 Filings (Compared to January 2023 thru December 2023)

Fairfax District: 19 FIPS: 059

	Summary	Change	% Change	Absolute Change
GRAND TOTAL	24,932	•	-7.5%	-2,007
	-			
Filings by Major Case Category**				
Category	Summary	Change	% Change	Absolute Change
Adult Criminal	5,325	•	-1.1%	-60
Child Dependency	739	▼	+4.5%	+32
Child in Need of Services/Supervision	51	•	-49.5%	-50
Custody and Visitation	5,926	•	-5.2%	-326
Delinquency	2,669	A	-6.1%	-173
Juvenile Miscellaneous	1,746	▼	-17.6%	-372
New to Workload Study	549		+42.2%	+163
Other	2,626	A	-25.6%	-905
Protective Orders	1,259	▼	+1.0%	+13
Support	2,928		-7.5%	-237
Traffic	1,114	•	-7.6%	-92
GRAND TOTAL	24,932	•	-7.5%	-2,007

January 2024 thru December 2024 Filings (Compared to January 2023 thru December 2023)



Filings by Division & Code

Division	Case Type Description	Code	Summary	Change	% Change	Absolute Chang
Adult	Civil Support	VS	251	•	-13.7%	-40
Auun	Misdemeanor	CM	219	•	-12.0%	-3
	Show Cause	SC	201		+22.6%	+3
	Other	ОТ	112	▼	-24.8%	-3
	Family Abuse - Protective Order	FP	100		+1.0%	+
	Felony	CF	62	•	-44.1%	-4
	Capias	CA	57	▼	+7.5%	+
	Motion - Protective Order	MP	34	•	-2.9%	-
	Remand Support	RS	27		+125.0%	+1
	Violation of Protective Order	PV	9		+350.0%	+
	Non-Family Abuse Protective Order	AP	2	•	-75.0%	-
	Protective Order	PC	1		-	+
	Criminal Support	CS	0	▼	-100.0%	-
	Total		1,075	▼	-8.4%	-9
Juvenile	Custody Visitation	CV	849	\Leftrightarrow		
	Misdemeanor	DM	167	▼	-6.2%	-1
	Traffic	Т	112	•	-20.6%	-2
	Abuse and Neglect	AN	41	A	+17.1%	+
	Felony	DF	37	•	-47.1%	-3
	Motion - Protective Order	MP	34		+183.3%	+2
	Remand Custody	RC	32		+68.4%	+1
	Foster Care Review	FC	31	A	+55.0%	+1
	Remand Visitation	RV	31		+55.0%	+1
	Initial Foster Care	IF	21		+75.0%	+
	Child In Need of Services	CS	11	\Leftrightarrow		
	Permanency Planning	PH	10	•	-64.3%	-1
	Status	ST	9	▼	-10.0%	-
	Other	ОТ	8		+166.7%	+
	Truancy	TR	8	•	-11.1%	-
	Civil Violation	CI	7	•	-12.5%	-
	Terminate Parental Rights	TP	7	•	-75.0%	-2
	Non-Family Abuse Protective Order	AP	6	\leftrightarrow		_
	Voluntary Continuing Services and Suppor		6		+500.0%	+
	Relief of Custody	CR	5		+400.0%	+
	Child at Risk	RI	4		-	+
	Entrustment	ET	4	—	-50.0%	-
	Family Abuse - Protective Order	FP	3	•		+
	Temporary Detention Order	TD	3	-	-50.0%	-
	Paternity	PT	2	• •	-75.0%	-
	Emergency Custody Order	EC	<u>د</u> 1	• •	-50.0%	-
	Show Cause	SC	1	\leftrightarrow	50.070	
	Violation of Protective Order	PV	י 1	▲	-	+
	Capias	CA	0	-	-100.0%	-
	Emancipation	EP	0	•	-100.0%	-
	Juvenile Support	JS	0	—	-100.0%	-
	Mental Commitment		Ű	•		-
		MC	0		-100.0%	
	Qualified Residential Treatment Total	QR	0 1,451	•	-100.0% - 2.7%	-4
				· .		
	GRAND TOTAL		2,526	▼	-5.2%	-139

* Compared to same time period as previous year

** Case Type Categories are defined in the 2017 Virginia Judicial Workload Assessment

The data reported reflect the case management system. The case types reported may not necessitate judicial involvement. 3/5/2025 1:02:45PM

District: 20

January 2024 thru December 2024 Filings (Compared to January 2023 thru December 2023)


Filings by Major Case Category**

Adult Criminal468-10.0%Child Dependency129-3.7%Child in Need of Services/Supervision19-5.0%Custody and Visitation851-0.7%Delinquency206-17.6%Juvenile Miscellaneous9-18.2%New to Workload Study7-12.5%Other214+0.9%Protective Orders179+11.9%Support332-5.7%Traffic112-20.6%					
Child Dependency129 \land -3.7% Child in Need of Services/Supervision19 \checkmark -5.0% Custody and Visitation851 \checkmark -0.7% Delinquency206 \land -17.6% Juvenile Miscellaneous9 \checkmark -18.2% New to Workload Study7 \checkmark -12.5% Other214 \land $+0.9\%$ Protective Orders179 \checkmark $+11.9\%$ Support332 \checkmark -5.7% Traffic112 \checkmark -20.6%	Category	Summary	Change	% Change	Absolute Change
Child in Need of Services/Supervision19 \checkmark -5.0%Custody and Visitation851 \checkmark -0.7%Delinquency206 \land -17.6%Juvenile Miscellaneous9 \checkmark -18.2%New to Workload Study7 \checkmark -12.5%Other214 \land +0.9%Protective Orders179 \checkmark +11.9%Support332 \checkmark -5.7%Traffic112 \checkmark -20.6%	Adult Criminal	468		-10.0%	-52
Custody and Visitation851 \checkmark -0.7%Delinquency206 \land -17.6%Juvenile Miscellaneous9 \checkmark -18.2%New to Workload Study7 \checkmark -12.5%Other214 \land +0.9%Protective Orders179 \checkmark +11.9%Support332 \checkmark -5.7%Traffic112 \checkmark -20.6%	Child Dependency	129		-3.7%	-5
Delinquency206 \land -17.6%Juvenile Miscellaneous9 \checkmark -18.2%New to Workload Study7 \checkmark -12.5%Other214 \land +0.9%Protective Orders179 \checkmark +11.9%Support332 \checkmark -5.7%Traffic112 \checkmark -20.6%	Child in Need of Services/Supervision	19	▼	-5.0%	-1
Juvenile Miscellaneous9 \checkmark -18.2%New to Workload Study7 \checkmark -12.5%Other214 \blacktriangle +0.9%Protective Orders179 \checkmark +11.9%Support332 \checkmark -5.7%Traffic112 \checkmark -20.6%	Custody and Visitation	851	•	-0.7%	-6
New to Workload Study7 -12.5% Other214 \wedge $+0.9\%$ Protective Orders179 $+11.9\%$ Support332 \checkmark -5.7% Traffic112 \checkmark -20.6%	Delinquency	206	A	-17.6%	-44
Other 214 \checkmark $+0.9\%$ Protective Orders179 \checkmark $+11.9\%$ Support332 \checkmark -5.7% Traffic112 \checkmark -20.6%	Juvenile Miscellaneous	9	•	-18.2%	-2
Protective Orders 179 +11.9% - Support 332 -5.7% Traffic 112 -20.6%	New to Workload Study	7	•	-12.5%	-1
Support 332 -5.7% Traffic 112 -20.6%	Other	214		+0.9%	+2
Traffic 112 -20.6%	Protective Orders	179		+11.9%	+19
	Support	332	•	-5.7%	-20
GRAND TOTAL 2,526 - 5.2% -1	Traffic	112	▼	-20.6%	-29
	GRAND TOTAL	2,526	•	-5.2%	-139

* Compared to same time period as previous year

January 2024 thru December 2024 Filings (Compared to January 2023 thru December 2023)

Loudoun District: 20 FIPS: 107



Filings by Division & Code

Division	Case Type Description	Code	Summary	Change	% Change	Absolute Change
Adult	Misdemeanor	СМ	744	•	-9.3%	-76
Auun	Civil Support	VS	524	•	-9.7%	-56
	Show Cause	SC	505	▲	+9.3%	+43
	Other	ОТ	496	▼	-11.1%	-62
	Family Abuse - Protective Order	FP	288	•	-16.3%	-56
	Felony	CF	285		+0.4%	+1
	Capias	CA	206		+9.0%	+17
	Motion - Protective Order	MP	58		+11.5%	+6
	Violation of Protective Order	PV	46	▲	+187.5%	+30
	Remand Support	RS	25	▼	-51.9%	-27
	Non-Family Abuse Protective Order	AP	7	•	-30.0%	-3
	Restricted License for Non-Support	SL	2		+100.0%	+1
	Violation Family Abuse Protective Order	PS	1		-	+1
	Total		3,187	•	-5.4%	-181
Juvenile	Custody Visitation	CV	1,610		+7.0%	+106
Javenne	Misdemeanor	DM	712		+30.6%	+167
	Traffic	Т	667	•	-10.9%	-82
	Felony	DF	209		+22.9%	+39
	Mental Commitment	MC	48		+50.0%	+16
	Temporary Detention Order	TD	44	•	-2.2%	-1
	Foster Care Review	FC	42		+68.0%	+17
	Terminate Parental Rights	TP	38		+192.3%	+25
	Permanency Planning	PH	32	▼	-8.6%	-3
	Status	ST	31	A	+6.9%	+2
	Remand Visitation	RV	29	•	-31.0%	-13
	Remand Custody	RC	28	▼	-33.3%	-14
	Abuse and Neglect	AN	26	▼	-10.3%	-3
	Initial Foster Care	IF	26		+160.0%	+16
	Paternity	PT	26		+18.2%	+4
	Show Cause	SC	20	\Leftrightarrow		-
	Truancy	TR	20	▲	+150.0%	+12
	Emergency Custody Order	EC	16	\Leftrightarrow		-
	Motion - Protective Order	MP	16		+100.0%	+8
	Non-Family Abuse Protective Order	AP	15	•	-40.0%	-10
	Child In Need of Services	CS	14		+133.3%	+8
	Capias	CA	6	▼	-57.1%	-8
	Voluntary Continuing Services and Support	Agreen VA	3	\Leftrightarrow		-
	Civil Violation	CI	2	•	-71.4%	-5
	Child at Risk	RI	1		-	+1
	Family Abuse - Protective Order	FP	1	\Leftrightarrow		-
	Other	ОТ	1	•	-66.7%	-2
	Relief of Custody	CR	1	▼	-50.0%	-1
	Entrustment	ET	0	▼	-100.0%	-4
	Qualified Residential Treatment	QR	Ő	•	-100.0%	-4
	Total	-	3,684	A	7.9%	+271
	GRAND TOTAL		6,871		1.3%	+90

* Compared to same time period as previous year

** Case Type Categories are defined in the 2017 Virginia Judicial Workload Assessment

January 2024 thru December 2024 Filings (Compared to January 2023 thru December 2023)

Loudoun District: 20 FIPS: 107

Filings by Major Case Category**				
Category	Summary	Change	% Change	Absolute Change
Adult Criminal	1,595		-1.7%	-27
Child Dependency	169		+35.2%	+44
Child in Need of Services/Supervision	34		+142.9%	+20
Custody and Visitation	1,636		+7.2%	+110
Delinquency	947	▼	+26.4%	+198
Juvenile Miscellaneous	31		+6.9%	+2
New to Workload Study	2	▼	-71.4%	-5
Other	687	▼	-13.0%	-103
Protective Orders	385		-12.5%	-55
Support	718		-1.6%	-12
Traffic	667	•	-10.9%	-82
GRAND TOTAL	6,871		1.3%	+90

* Compared to same time period as previous year

56%

100%

177

314

January 2024 thru December 2024 Filings (Compared to January 2023 thru December 2023)

Juvenile

GRAND TOTAL



+3

+2

Juvenile

GRAND TOTAL

1.7%

0.6% 🔺

Filings by Division & Code

314

2024

2023

-						
Division	Case Type Description	Code	Summary	Change	% Change	Absolute Change
Adult	Misdemeanor	СМ	31	•	-24.4%	-10
Auun	Civil Support	VS	30		+57.9%	+11
	Felony	CF	22	•	-12.0%	-3
	Other	ОТ	20	•	-25.9%	-7
	Show Cause	SC	16		+166.7%	+10
	Family Abuse - Protective Order	FP	8	•	-11.1%	-1
	Capias	CA	4			-
	Remand Support	RS	3	A	+50.0%	+1
	Motion - Protective Order	MP	2	A	-	+2
	Violation of Protective Order	PV	1	\Leftrightarrow		-
	Non-Family Abuse Protective Order	AP	0	•	-100.0%	-3
	Protective Order	PC	0	•	-100.0%	-1
	Total		137	•	-0.7%	-1
Juvenile	Custody Visitation	CV	86	•	-19.6%	-21
Juvenne	Traffic	Т	35		+59.1%	+13
	Misdemeanor	DM	24	•	-20.0%	-6
	Remand Custody	RC	6		+200.0%	+4
	Remand Visitation	RV	6		+200.0%	+4
	Child In Need of Services	CS	5	A	-	+5
	Felony	DF	4	\Leftrightarrow		-
	Initial Foster Care	IF	3		-	+3
	Child at Risk	RI	2	A	-	+2
	Non-Family Abuse Protective Order	AP	2	A	-	+2
	Capias	CA	1		-	+1
	Foster Care Review	FC	1	\leftrightarrow		-
	Paternity	PT	1	A	-	+1
	Status	ST	1	A	-50.0%	-1
	Civil Violation	CI	0	•	-100.0%	-1
	Show Cause	SC	0	•	-100.0%	-1
	Special Immigrant Juvenile Status	SI	0	•	-100.0%	-2
	Total		177	A	1.7%	+3
	GRAND TOTAL		314		0.6%	+2

Filings by Major Case Category**

Category	Summary	Change	% Change	Absolute Change
Adult Criminal	67	•	-13.0%	-10
Child Dependency	6		+500.0%	+5
Child in Need of Services/Supervision	5		-	+5
Custody and Visitation	87		-18.7%	-20
Delinquency	29		-17.1%	-6
Juvenile Miscellaneous	1		-50.0%	-1
New to Workload Study	0	•	-100.0%	-3
Other	35		+6.1%	+2
Protective Orders	12			0
Support	37		+85.0%	+17
Traffic	35		+59.1%	+13

* Compared to same time period as previous year

** Case Type Categories are defined in the 2017 Virginia Judicial Workload Assessment

The data reported reflect the case management system. The case types reported may not necessitate judicial involvement. 3/5/2025 1:02:45PM

Rappahannock

<u>56.4%</u>

100%

55.8%

100%

CPSS - JCMS CASELOAD STATISTICS OF THE JUVENILE & DOMESTIC RELATIONS DISTRICT C	JURTS
---	-------

January 2024 thru December 2024 Filings (Compared to January 2023 thru December 2023)

GRAND TOTAL	314		0.6%	+2

* Compared to same time period as previous year

January 2024 thru December 2024 Filings (Compared to January 2023 thru December 2023)



Filings by Division & Code

Division Adult	Case Type Description Civil Support Show Cause Misdemeanor Other Family Abuse - Protective Order Felony Capias	Code VS SC CM OT FP	Summary 412 399 315 246	Change V A	% Change -14.5% +52.9%	Absolute Change -70 +138
Adult	Show Cause Misdemeanor Other Family Abuse - Protective Order Felony Capias	SC CM OT FP	399 315		+52.9%	
Addit	Misdemeanor Other Family Abuse - Protective Order Felony Capias	CM OT FP	315			+138
	Other Family Abuse - Protective Order Felony Capias	OT FP		▼		
	Family Abuse - Protective Order Felony Capias	FP	246		-15.3%	-57
	Felony Capias				-13.4%	-38
	Capias	CE	120	•	-25.9%	-42
		CF	109	•	-28.8%	-44
		CA	100		-21.3%	-27
	Motion - Protective Order	MP	30		+7.1%	+2
	Violation of Protective Order	PV	11		+22.2%	+2
	Protective Order	PC	8		-27.3%	-3
	Restricted License for Non-Support	SL	7		-	+7
	Non-Family Abuse Protective Order	AP	6		+50.0%	+2
	Remand Support	RS	5		+150.0%	+3
	Bond Forfeiture	BF	2		-	+2
	Total		1,770	•	-6.6%	-125
luvenile	Custody Visitation	CV	1,261	▼	-3.5%	-46
avenne	Misdemeanor	DM	116	A	+5.5%	+6
	Abuse and Neglect	AN	77		-1.3%	-1
	Permanency Planning	PH	68		+30.8%	+16
	Paternity	PT	63	\Leftrightarrow		-
	Foster Care Review	FC	62		+24.0%	+12
	Status	ST	60	•	-6.3%	-4
	Traffic	Т	60		+11.1%	+6
	Initial Foster Care	IF	37	\Leftrightarrow		-
	Temporary Detention Order	TD	34		+161.5%	+21
	Felony	DF	23		+4.5%	+1
	Terminate Parental Rights	TP	20		+25.0%	+4
	Remand Custody	RC	11	A	+175.0%	+7
	Remand Visitation	RV	11		+175.0%	+7
	Emergency Custody Order	EC	8		+100.0%	+4
	Special Immigrant Juvenile Status	SI	8		+166.7%	+5
	Relief of Custody	CR	4	•	-76.5%	-13
	Capias	CA	3		-	+3
	Child at Risk	RI	2		+100.0%	+1
	Juvenile Support	JS	2		-	+2
	Show Cause	SC	2		-	+2
	Child In Need of Services	CS	1	•	-50.0%	-1
	Emancipation	EP	1		-	+1
	Family Abuse - Protective Order	FP	1	A	-	+1
	Mental Commitment	MC	1	\leftrightarrow		-
	Motion - Protective Order	MP	1	•	-87.5%	-7
	Non-Family Abuse Protective Order	AP	1	•	-80.0%	-4
	Other	ОТ	1	•	-50.0%	-1
	Qualified Residential Treatment	QR	0	•	-100.0%	-1
	Voluntary Continuing Services and Support		õ	•	-100.0%	-2
	Total		1,939	A	1.0%	+19
	GRAND TOTAL		3,709	•	-2.8%	-106

* Compared to same time period as previous year

** Case Type Categories are defined in the 2017 Virginia Judicial Workload Assessment

January 2024 thru December 2024 Filings (Compared to January 2023 thru December 2023)

Filings by Major Case Category**				
Category	Summary	Change	% Change	Absolute Change
Adult Criminal	719		-13.1%	-108
Child Dependency	270	▼	+6.3%	+16
Child in Need of Services/Supervision	1	▼	-50.0%	-1
Custody and Visitation	1,324	•	-3.4%	-46
Delinquency	144		+9.1%	+12
Juvenile Miscellaneous	61		-4.7%	-3
New to Workload Study	8		+166.7%	+5
Other	317		+1.0%	+3
Protective Orders	159		-23.2%	-48
Support	646		+9.9%	+58
Traffic	60		+11.1%	+6
GRAND TOTAL	3,709	•	-2.8%	-106

* Compared to same time period as previous year

January 2024 thru December 2024 Filings (Compared to January 2023 thru December 2023)



Filings by Division & Code

	GRAND TOTAL		1,127	▼	-12.8%	-166
	Total		506	•	-13.7%	-80
	Terminate Parental Rights	ТР	0	V	-100.0%	
	Special Immigrant Juvenile Status	SI	0	•	-100.0%	-1
	Qualified Residential Treatment	QR	0	•	-100.0%	
	Voluntary Continuing Services and Support		1		- -50.0%	+
	Child In Need of Services Status	CS ST	1	•	-50.0%	-
	Relief of Custody	CR	3		-25.0%	-
	Motion - Protective Order	MP	3	_		+
	Initial Foster Care	IF	3		+50.0%	+
	Foster Care Review	FC	3	•	-40.0%	-
	Civil Violation	CI	3	\Leftrightarrow		
	Capias	CA	3		+50.0%	+
	Abuse and Neglect	AN	5	•	-64.3%	-
	Remand Custody	RC	7	•	-36.4%	-
	Child at Risk	RI	7	▼	-46.2%	-
	Truancy	TR	8	•	-27.3%	-
	Remand Visitation	RV	9	•	-10.0%	-
	Paternity	PT	11		+10.0%	+
	Emergency Custody Order	EC	11	A	+120.0%	+
	Permanency Planning	PH	12	\leftrightarrow		
	Temporary Detention Order	TD	13		+44.4%	+
	Felony	DF	29		+20.8%	+
	Traffic	Т	31		+3.3%	4
Juvenile	Misdemeanor	DM	50	•	-7.4%	-(
	Custody Visitation	CV	292	•	-18.9%	-6
	Total	110	621	¥	-12.2%	-8
	Remand Support	RS	0	•	-100.0%	-
	Non-Family Abuse Protective Order	AP	0	•	-100.0%	+
	Restricted License for Non-Support Protective Order	SL PC	3		+50.0%	+
	Violation of Protective Order	PV	5	A	+25.0%	+
	Motion - Protective Order	MP	5		+25.0%	+
	Capias	CA	20		-53.5%	-2
	Family Abuse - Protective Order	FP	29	•	-19.4%	
	Felony	CF	37	•	-35.1%	-2
	Other	ОТ	95		+4.4%	+
	Civil Support	VS	132	•	-35.9%	-7
Addit	Misdemeanor	CM	133	A	+8.1%	+1
Adult	Show Cause	SC	161		+16.7%	+2
Division	Case Type Description		Summary	Change	% Change	Absolute Chan

Filings by Major Case Category**

Category	Summary	Change	% Change	Absolute Change
Adult Criminal	260		-15.3%	-47
Child Dependency	34	▼	-37.0%	-20
Child in Need of Services/Supervision	9	•	-30.8%	-4

* Compared to same time period as previous year

** Case Type Categories are defined in the 2017 Virginia Judicial Workload Assessment

The data reported reflect the case management system. The case types reported may not necessitate judicial involvement. 3/5/2025 1:02:45PM

District: 21 FIPS: 690

January 2024 thru December 2024 Filings (Compared to January 2023 thru December 2023)

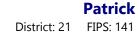
Martinsville District: 21 FIPS: 690

Custody and Visitation	303	•	-18.1%	-67
Delinquency	82		+2.5%	+2
Juvenile Miscellaneous	1		-	+1
New to Workload Study	3	•	-25.0%	-1
Other	135		+6.3%	+8
Protective Orders	37	A	-11.9%	-5
Support	232	•	-12.8%	-34
Traffic	31		+3.3%	+1
GRAND TOTAL	1,127	•	-12.8%	-166

* Compared to same time period as previous year

** Case Type Categories are defined in the 2017 Virginia Judicial Workload Assessment

January 2024 thru December 2024 Filings (Compared to January 2023 thru December 2023)



2024 Overall GRANI	D TOTAL	Distribution of Caseload	ł		Chang	e*	Percentage (%) of Case	load	
1,353	+266 24.5%	Adult Juvenile	585 768	43% 57%	38.0% ▲ 15.8% ▲	+161 +105	Adult Juvenile	<u>2023</u> 39.0% 61.0%	<u>2024</u> 43.2% 56.8%
2024 2023	• ↑	GRAND TOTAL	1,353	100%	24.5% ▲	+266	GRAND TOTAL	100%	100%

Filings by Division & Code

Division	Case Type Description	Code	Summary	Change	% Change	Absolute Change
Adult	Civil Support	VS	137		+39.8%	+39
Addit	Misdemeanor	CM	121		+36.0%	+32
	Show Cause	SC	121		+98.4%	+60
	Other	ОТ	63		+57.5%	+23
	Felony	CF	54		+25.6%	+11
	Family Abuse - Protective Order	FP	49	•	-2.0%	-1
	Motion - Protective Order	MP	17		+30.8%	+4
	Capias	CA	14	▼	-26.3%	-5
	Remand Support	RS	8		+60.0%	+3
	Non-Family Abuse Protective Order	AP	1	▼	-75.0%	-3
	Restricted License for Non-Support	SL	0	▼	-100.0%	-2
	Total	, ,	585		38.0%	+161
Juvenile	Custody Visitation	CV	418		+8.3%	+32
Juvenne	Abuse and Neglect	AN	77	•	-6.1%	-5
	Permanency Planning	PH	61		+144.0%	+36
	Misdemeanor	DM	35		+52.2%	+12
	Foster Care Review	FC	29	A	+20.8%	+5
	Terminate Parental Rights	TP	27		+575.0%	+23
	Initial Foster Care	IF	22	▼	-4.3%	-1
	Remand Custody	RC	19		+35.7%	+5
	Remand Visitation	RV	18		+50.0%	+6
	Traffic	Т	17	•	-15.0%	-3
	Paternity	PT	15	▼	-21.1%	-4
	Felony	DF	12		-29.4%	-5
	Motion - Protective Order	MP	5		+150.0%	+3
	Child In Need of Services	CS	2		+100.0%	+1
	Non-Family Abuse Protective Order	AP	2	\Leftrightarrow		-
	Show Cause	SC	2		-	+2
	Temporary Detention Order	TD	2	\Leftrightarrow		-
	Voluntary Continuing Services and Suppor	t Agreen VA	2		-	+2
	Capias	CA	1		-	+1
	Emergency Custody Order	EC	1	•	-50.0%	-1
	Status	ST	1	▼	-50.0%	-1
	Child at Risk	RI	0	•	-100.0%	-1
	Family Abuse - Protective Order	FP	0	•	-100.0%	-1
	Relief of Custody	CR	0	•	-100.0%	-1
	Total		768		15.8%	+105
	GRAND TOTAL		1,353		24.5%	+266

Filings by Major Case Category**

Category	Summary	Change	% Change	Absolute Change
Adult Criminal	275		+41.0%	+80
Child Dependency	218	A	+36.3%	+58
Child in Need of Services/Supervision	2		+100.0%	+1
Custody and Visitation	433	▼	+6.9%	+28
Delinquency	50	A	+25.0%	+10
Juvenile Miscellaneous	1	•	-50.0%	-1

* Compared to same time period as previous year

** Case Type Categories are defined in the 2017 Virginia Judicial Workload Assessment

CPSS - JCMS CASELOAD STATISTICS OF THE JUVENILE & DOM January 2024 thru December 2024 Filings (Compared to January 2	District: 21	Patrick FIPS: 141		
Other	111		+48.0%	+36
Protective Orders	74		+2.8%	+2
Support	172		+47.0%	+55
Traffic	17	•	-15.0%	-3
GRAND TOTAL	1,353		24.5%	+266

* Compared to same time period as previous year

** Case Type Categories are defined in the 2017 Virginia Judicial Workload Assessment

January 2024 thru December 2024 Filings (Compared to January 2023 thru December 2023)



Filings by Division & Code

	GRAND TOTAL		3,894	▼	-0.9%	-
	Total		1,231		1.1%	+
	Relief of Custody	CR	0	• •	-100.0%	
	Special Immigrant Juvenile Status	SI	1	• •	-50.0%	
	Family Abuse - Protective Order	EP FP	1	▲ ▼	-50.0%	
	Emergency Custody Order Emancipation	EC EP	2	•	-60.0%	
	Entrustment	ET	3		+200.0%	
	Civil Violation	CI	5	A	+400.0%	
	Voluntary Continuing Services and Support	•	6		+20.0%	
	Temporary Detention Order	TD	6	•	-25.0%	
	Other	ОТ	7		-	
	Mental Commitment	MC	7	•	-30.0%	
	Terminate Parental Rights	ТР	8		+60.0%	
	Non-Family Abuse Protective Order	AP	12		+50.0%	
	Initial Foster Care	IF	15		+25.0%	
	Child In Need of Services	CS	16	•	-5.9%	
	Traffic	Т	21	•	-19.2%	
	Abuse and Neglect	AN	21		+200.0%	
	Paternity	PT	23		+27.8%	
	Foster Care Review	FC	27	A	+8.0%	
	Permanency Planning	PH	31	•	-13.9%	
	Status	ST	66		-10.8%	
	Truancy	TR	96	• •	-5.0%	
	Felony	DF	106	• •	-0.9%	
uvenile	Misdemeanor	DM	210	-	-5.0%	
	Custody Visitation	CV	2,003 540		+2.7%	
	Total	JL	2,663		-1.8%	
	Restricted License for Non-Support	SL	0	•	-100.0%	
	Remand Support	RS	4			
	Motion - Protective Order Violation of Protective Order	MP PV	7	\leftrightarrow		
	Non-Family Abuse Protective Order	AP	12	♦	-25.0%	
	Family Abuse - Protective Order	FP	132		-1.5%	
	Felony	CF	155		+14.0%	
	Civil Support	VS	314	•	-12.0%	
	Capias	CA	376	•	-2.1%	
	Show Cause	SC	410		+1.0%	
/ a a l	Other	ОТ	566	A	+1.1%	
Adult	Misdemeanor	CM	686	•	-2.7%	
Division	Case Type Description		Summary	Change	% Change	Absolute Ch

Filings by Major Case Category**

Category	Summary	Change	% Change	Absolute Change
Adult Criminal	1,505	•	-5.2%	-82
Child Dependency	111		+20.7%	+19
Child in Need of Services/Supervision	112	▼	-5.1%	-6
Custody and Visitation	563		+3.5%	+19

* Compared to same time period as previous year

** Case Type Categories are defined in the 2017 Virginia Judicial Workload Assessment

The data reported reflect the case management system. The case types reported may not necessitate judicial involvement. 3/5/2025 1:02:45PM

Danville

District: 22 FIPS: 590

CPSS - JCMS CASELOAD STATISTICS OF THE JUVENILE & DOMESTIC RELATIONS DISTRICT COURTS January 2024 thru December 2024 Filings (Compared to January 2023 thru December 2023)		District: 22	Danville FIPS: 590	
Delinquency	316	•	-3.7%	-12
Juvenile Miscellaneous	67		-9.5%	-7
New to Workload Study	6		+100.0%	+3
Other	589		+1.0%	+6
Protective Orders	164	▼	-1.8%	-3
Support	440		+8.1%	+33
Traffic	21	▼	-19.2%	-5
GRAND TOTAL	3,894	•	-0.9%	-35

* Compared to same time period as previous year

** Case Type Categories are defined in the 2017 Virginia Judicial Workload Assessment

January 2024 thru December 2024 Filings (Compared to January 2023 thru December 2023)



District: 22 FIPS: 067



Filings by Division & Code

Division	Case Type Description	Code	Summary	Change	% Change	Absolute Change
Adult	Civil Support	VS	366	•	-3.9%	-15
Auun	Misdemeanor	CM	362	A	+29.7%	+83
	Show Cause	SC	302		+66.9%	+121
	Other	ОТ	256	▼	-4.8%	-13
	Family Abuse - Protective Order	FP	121		+23.5%	+23
	Felony	CF	65		+25.0%	+13
	Capias	CA	64		+1.6%	+1
	Non-Family Abuse Protective Order	AP	28	•	-64.6%	-51
	Motion - Protective Order	MP	16	•	-42.9%	-12
	Violation of Protective Order	PV	14		+180.0%	+9
	Remand Support	RS	6	•	-70.0%	-14
	Restricted License for Non-Support	SL	2		+100.0%	+1
	Bond Forfeiture	BF	0	—	-100.0%	-1
	Total		1,602		10.0%	+145
Juvenile	Custody Visitation	CV	1,087	•	-16.4%	-213
Juvenne	Misdemeanor	DM	233	•	-30.0%	-100
	Abuse and Neglect	AN	161		+5.2%	+8
	Felony	DF	99		+115.2%	+53
	Permanency Planning	PH	60		+50.0%	+20
	Motion - Protective Order	MP	59		+25.5%	+12
	Traffic	Т	56	•	-9.7%	-6
	Status	ST	50		-45.1%	-41
	Foster Care Review	FC	46	•	-28.1%	-18
	Remand Visitation	RV	36		-48.6%	-34
	Remand Custody	RC	34	· · · · · · · · · · · · · · · · · · ·	-59.0%	-49
	Child In Need of Services	CS	27	· · · · · · · · · · · · · · · · · · ·	-53.4%	-31
	Initial Foster Care	IF	23	•	-32.4%	-11
	Paternity	PT	16	•	-42.9%	-12
	Truancy	TR		• • •	-42.9%	-12
	Relief of Custody	CR	16 13		+333.3%	+10
	Entrustment	ET			+33.3%	
	Terminate Parental Rights	TP	8		-38.5%	+2 -5
	5		8		+300.0%	 +3
	Civil Violation	CI	4	_		+3 -4
	Non-Family Abuse Protective Order	AP	4		-50.0%	
	Voluntary Continuing Services and Suppo	-	2	•	-66.7%	-4
	Capias	CA	1	\Leftrightarrow		-
	Special Immigrant Juvenile Status	SI	1	<u> </u>	-	+1
	Emergency Custody Order	EC	0	_	-100.0%	-2
	Mental Commitment	MC	0	•	-100.0%	-1
	Qualified Residential Treatment	QR	0	•	-100.0%	-5
	Temporary Detention Order	TD	0	•	-100.0%	-1
	Total		2,044	•	-17.7%	-440
	GRAND TOTAL		3,646	•	-7.5%	-295

* Compared to same time period as previous year

** Case Type Categories are defined in the 2017 Virginia Judicial Workload Assessment

January 2024 thru December 2024 Filings (Compared to January 2023 thru December 2023)

Franklin County

District: 22 FIPS: 067

Filings by Major Case Category**				
Category	Summary	Change	% Change	Absolute Change
Adult Criminal	608		+16.7%	+87
Child Dependency	321		-0.9%	-3
Child in Need of Services/Supervision	43	•	-50.0%	-43
Custody and Visitation	1,103	•	-16.9%	-225
Delinquency	333		-12.4%	-47
Juvenile Miscellaneous	50	•	-45.1%	-41
New to Workload Study	5		+400.0%	+4
Other	332	•	-25.6%	-114
Protective Orders	228	•	-12.3%	-32
Support	567		+28.3%	+125
Traffic	56	•	-9.7%	-6
GRAND TOTAL	3,646	•	-7.5%	-295

* Compared to same time period as previous year

January 2024 thru December 2024 Filings (Compared to January 2023 thru December 2023)

2024 Overall GRAND TOTAL Distribution of Caseload Change* Percentage (%) of Caseload <u>2023</u> 43.2% 2024 +111 48% 3,670 Adult 1,770 15.2% 🔺 +233 Adult 48.2% 3.1% -122 52% -6.0% 🔻 Juvenile 1,900 Juvenile 56.8% <u>51.8%</u> 2024 **GRAND TOTAL** 3,670 100% 3.1% 🔺 +111 **GRAND TOTAL** 100% 100% 2023

Filings by Division & Code

Division	Case Type Description	Code	Summary	Change	% Change	Absolute Change
A	Civil Support	VS	478		+19.2%	+77
Adult	Misdemeanor	CM	420		+5.3%	+21
	Other	ОТ	304		+8.6%	+24
	Show Cause	SC	265		+39.5%	+75
	Family Abuse - Protective Order	FP	129	•	-14.0%	-21
	Felony	CF	58		+11.5%	+6
	Capias	CA	57		+54.1%	+20
	Motion - Protective Order	MP	18	•	-5.3%	-1
	Violation of Protective Order	PV	18		+500.0%	+15
	Non-Family Abuse Protective Order	AP	15		+650.0%	+13
	Violation Family Abuse Protective Order	PS	4		-	+4
	Remand Support	RS	2	•	-50.0%	-2
	Restricted License for Non-Support	SL	2		-	+2
	Total		1,770		15.2%	+233
luvonilo	Custody Visitation	CV	1,192	•	-13.4%	-185
Juvenile	Misdemeanor	DM	140		+14.8%	+18
	Abuse and Neglect	AN	91		+78.4%	+40
	Felony	DF	60		+81.8%	+27
	Permanency Planning	PH	54	•	-6.9%	-4
	Traffic	т	49	•	-58.1%	-68
	Initial Foster Care	IF	43		+138.9%	+25
	Foster Care Review	FC	39		+30.0%	+9
	Child at Risk	RI	36		+24.1%	+7
	Child In Need of Services	CS	34	▼	-26.1%	-12
	Voluntary Continuing Services and Support A	Agreen VA	34		+100.0%	+17
	Paternity	PT	27		+28.6%	+6
	Status	ST	24	▼	+50.0%	+8
	Temporary Detention Order	TD	18		+28.6%	+4
	Relief of Custody	CR	11		+266.7%	+8
	Truancy	TR	11	•	-26.7%	-4
	Non-Family Abuse Protective Order	AP	10		+11.1%	+1
	Terminate Parental Rights	TP	10	\leftrightarrow		-
	Emergency Custody Order	EC	5		+25.0%	+1
	Entrustment	ET	4		-	+4
	Emancipation	EP	2		-	+2
	Motion - Protective Order	MP	2	•	-80.0%	-8
	Civil Violation	CI	1	•	-66.7%	-2
	Family Abuse - Protective Order	FP	1	T	-50.0%	-1
	Other	ОТ	1	.	-	+1
	Special Immigrant Juvenile Status	SI	1		-	+1
	Qualified Residential Treatment	QR	0	-	-100.0%	-7
	Remand Custody	RC	0	· · · · · · · · · · · · · · · · · · ·	-100.0%	-3
	Remand Visitation	RV	Ő	•	-100.0%	-3
	Show Cause	SC	0	•	-100.0%	-4
	Total		1,900	• •	-6.0%	-122
	GRAND TOTAL		3,670		3.1%	+111

* Compared to same time period as previous year

** Case Type Categories are defined in the 2017 Virginia Judicial Workload Assessment

The data reported reflect the case management system. The case types reported may not necessitate judicial involvement. 3/5/2025 1:02:45PM

Pittsylvania

District: 22 FIPS: 143

January 2024 thru December 2024 Filings (Compared to January 2023 thru December 2023)

Pittsylvania District: 22 FIPS: 143

Filings by Major Case Category**				
Category	Summary	Change	% Change	Absolute Change
Adult Criminal	769		+17.2%	+113
Child Dependency	322	A	+44.4%	+99
Child in Need of Services/Supervision	45	▼	-26.2%	-16
Custody and Visitation	1,219	A	-12.8%	-179
Delinquency	200	▼	+25.8%	+41
Juvenile Miscellaneous	26		+62.5%	+10
New to Workload Study	2	A	-33.3%	-1
Other	330		+7.1%	+22
Protective Orders	175	A	-8.9%	-17
Support	533		+25.1%	+107
Traffic	49	•	-58.1%	-68
GRAND TOTAL	3,670		3.1%	+111

* Compared to same time period as previous year

January 2024 thru December 2024 Filings (Compared to January 2023 thru December 2023)



Filings by Division & Code

Division	Case Type Description	Code	Summary	Change	% Change	Absolute Change
Adult	Misdemeanor	СМ	1,191	•	-7.8%	-101
Addit	Show Cause	SC	904	A	+74.2%	+385
	Civil Support	VS	857	•	-3.2%	-28
	Other	ОТ	840	•	-10.7%	-101
	Family Abuse - Protective Order	FP	416	•	-12.1%	-57
	Felony	CF	193	A	+10.9%	+19
	Motion - Protective Order	MP	55		+41.0%	+16
	Non-Family Abuse Protective Order	AP	35	•	-43.5%	-2
	Capias	CA	31	•	-32.6%	-1
	Violation of Protective Order	PV	26	•	-7.1%	-2
	Remand Support	RS	19	•	-24.0%	- (
	Restricted License for Non-Support	SL	6	A	+200.0%	+2
	Bond Forfeiture	BF	2	•	-33.3%	- ^
	Emergency Custody Order	EC	0	•	-100.0%	- 1
	Total		4,575		1.9%	+85
venile	Custody Visitation	CV	2,636	•	-10.9%	-321
venie	Misdemeanor	DM	480		+22.1%	+87
	Permanency Planning	PH	246	•	-8.6%	-23
	Abuse and Neglect	AN	227	•	-24.8%	-75
	Foster Care Review	FC	195	A	+24.2%	+38
	Traffic	Т	179		+15.5%	+24
	Truancy	TR	168	▲	+28.2%	+37
	Felony	DF	115	•	-0.9%	- "
	Terminate Parental Rights	TP	114	•	-23.5%	-35
	Temporary Detention Order	TD	111		+29.1%	+25
	Initial Foster Care	IF	106	▼	-4.5%	- [
	Status	ST	100		+376.2%	+79
	Motion - Protective Order	MP	86	•	-29.5%	-36
	Special Immigrant Juvenile Status	SI	68		+112.5%	+36
	Mental Commitment	MC	61	▼	-10.3%	- 7
	Paternity	PT	47		+2.2%	+ 1
	Remand Custody	RC	43		+79.2%	+19
	Relief of Custody	CR	33		+200.0%	+22
	Remand Visitation	RV	33		+50.0%	+11
	Entrustment	ET	30		+87.5%	+14
	Child In Need of Services	CS	22		+29.4%	+5
	Non-Family Abuse Protective Order	AP	22	•	-62.1%	-36
	Emergency Custody Order	EC	21		+200.0%	+14
	Voluntary Continuing Services and Support Agree		19		+5.6%	+
	Capias	CA	11	T	+22.2%	+2
	Family Abuse - Protective Order	FP	5		+25.0%	+1
	Other	ОТ	2		. 23.070	
 	Restoration of Parental Rights	RR	2		_	+2
	Civil Violation	CI	1		_	+ 1
	Restricted Operators License	RL	1	-	-50.0%	-1
	Child at Risk	RI	0	•	-100.0%	-2
	Emancipation	EP	0	• •	-100.0%	-2
	Juvenile Support	JS	0	V	-100.0%	
	Qualified Residential Treatment	QR	0	•	-100.0%	-9
			U			-1
	Show Cause	SC	\cap	•	-100.0%	- 1

* Compared to same time period as previous year

** Case Type Categories are defined in the 2017 Virginia Judicial Workload Assessment

The data reported reflect the case management system. The case types reported may not necessitate judicial involvement. 3/5/2025 1:02:45PM

District: 23 FIPS: 770

January 2024 thru December 2024 Filings (Compared to January 2023 thru December 2023)


Roanoke District: 23 FIPS: 770

	Summary	Change	% Change	Absolute Change
GRAND TOTAL	9,759	▼	-0.5%	-53
Filings by Major Case Category**				
Category	Summary	Change	% Change	Absolute Change
Adult Criminal	1,739	•	-4.2%	-76
Child Dependency	970		-7.1%	-74
Child in Need of Services/Supervision	190		+28.4%	+42
Custody and Visitation	2,683	•	-10.7%	-321
Delinquency	606	▼	+17.0%	+88
Juvenile Miscellaneous	102		+308.0%	+77
New to Workload Study	69		+115.6%	+37
Other	1,130		-3.9%	-46
Protective Orders	619	•	-18.3%	-139
Support	1,471		+29.6%	+336
Traffic	180	▼	+14.6%	+23
GRAND TOTAL	9,759	•	-0.5%	-53

January 2024 thru December 2024 Filings (Compared to January 2023 thru December 2023)

Roanoke County

District: 23 FIPS: 161



Filings by Division & Code

	GRAND TOTAL		4,697		6.0%	+264
	Total		2,668		10.3%	+25
	Remand Visitation	RV	0	•	-100.0%	-
	Qualified Residential Treatment	QR	0 0	▼	-100.0%	-
	Other	OT	0	V	-100.0%	-
	Emancipation	EP	0	•	-100.0%	-
	Family Abuse - Protective Order	FP	1	•	-50.0%	-+
	Capias Emergency Custody Order	CA EC	2	•	-50.0% -50.0%	-
	Entrustment	ET	3		-40.0%	
	Civil Violation	CI	3		-40.0%	
	Relief of Custody	CR	10	_	-33.3%	
	Temporary Detention Order	TD	13	•	-43.5%	-1
	Special Immigrant Juvenile Status	SI	15		+400.0%	+ 1
	Paternity	PT	20		+5.3%	+
	Non-Family Abuse Protective Order	AP	25		+19.0%	+
	Terminate Parental Rights	TP	28		+16.7%	+
	Child In Need of Services	CS	29		+190.0%	+1
	Motion - Protective Order	MP	37	▼	-7.5%	
	Voluntary Continuing Services and Support		40		+33.3%	+
	Truancy	TR	44		+10.0%	-
	Initial Foster Care	IF	50		+28.2%	+ 1
	Remand Custody	RC	51		+6.3%	-
	Foster Care Review	FC	56		-20.2%	
	Permanency Planning Felony	DF	84 56	•	-13.4% -28.2%	-
	Status Bermanency Blanning	ST PH	105	•	-11.0% -13.4%	- - -
	Abuse and Neglect	AN	122	•	-25.6%	-
	Traffic	Т	147	<u> </u>	-7.5%	-
	Misdemeanor	DM	279	•	-5.4%	-
uvenile	Custody Visitation	CV	1,447		+29.7%	+3
	Total		2,029		0.7%	+
	Protective Order	PC	0		-100.0%	
	Restricted License for Non-Support	SL	2		-	-
	Violation of Protective Order	PV	6	\Leftrightarrow		
	Non-Family Abuse Protective Order	AP	25		+31.6%	
	Motion - Protective Order	MP	26		+136.4%	+
	Capias	CA	35		+2.9%	
	Remand Support	RS	62	Å	+106.7%	+
	Felony	CF	89		-23.3%	-
	Family Abuse - Protective Order	FP	200	•	+7.0%	+
	Other	ОТ	301	-	-23.6%	-1
	Show Cause	SC	395		+65.3%	+1
Adult	Civil Support	VS	455 433		+8.8%	-12
	Misdemeanor	CM	455	▼	-21.6%	1

* Compared to same time period as previous year

** Case Type Categories are defined in the 2017 Virginia Judicial Workload Assessment

January 2024 thru December 2024 Filings (Compared to January 2023 thru December 2023)

Roanoke County District: 23 FIPS: 161

Summary	Change	% Change	Absolute Change
788	•	-12.0%	-107
393	•	-8.6%	-37
73		+46.0%	+23
1,467	A	+29.3%	+332
337	•	-10.6%	-40
105	A	-13.2%	-16
18		+125.0%	+10
428	•	-14.6%	-73
314		+12.9%	+36
627		+30.9%	+148
147	•	-7.5%	-12
4,697		6.0%	+264
	788 393 73 1,467 337 105 18 428 314 627 147	788 ▼ 393 ▼ 73 ▲ 1,467 ▲ 337 ▼ 105 ▲ 428 ▼ 314 ▲ 627 ▲ 147 ▼	788 -12.0% 393 -8.6% 73 +46.0% 1,467 +29.3% 337 -10.6% 105 -13.2% 18 +125.0% 428 -14.6% 314 +12.9% 627 +30.9% 147 -7.5%

* Compared to same time period as previous year

January 2024 thru December 2024 Filings (Compared to January 2023 thru December 2023)



Filings by Division & Code

Division	Case Type Description	Code	Summary	Change	% Change	Absolute Change
Adult	Misdemeanor	СМ	206	•	-15.9%	-39
Adun	Civil Support	VS	155	•	-1.9%	-3
	Show Cause	SC	129		+38.7%	+36
	Other	ОТ	116	▼	-10.8%	-14
	Felony	CF	65		+30.0%	+15
	Family Abuse - Protective Order	FP	56		+5.7%	+3
	Capias	CA	40	▼	+25.0%	+8
	Remand Support	RS	9	•	-30.8%	-4
	Non-Family Abuse Protective Order	AP	4		+33.3%	+1
	Motion - Protective Order	MP	3	▼	-57.1%	-4
	Violation of Protective Order	PV	1	•	-75.0%	-3
	Bond Forfeiture	BF	0	•	-100.0%	-1
	Protective Order	PC	0	▼	-100.0%	-1
	Total		784	•	-0.8%	-6
Juvenile	Custody Visitation	CV	359	•	-0.3%	-1
Juvenne	Misdemeanor	DM	143	▼	-10.6%	-17
	Traffic	Т	73	▼	-31.8%	-34
	Abuse and Neglect	AN	60		+13.2%	+7
	Felony	DF	40	▲	+53.8%	+14
	Status	ST	39		+5.4%	+2
	Mental Commitment	MC	35	▼	-34.0%	-18
	Permanency Planning	PH	31	•	-3.1%	-1
	Foster Care Review	FC	27		+42.1%	+8
	Initial Foster Care	IF	21		+23.5%	+4
	Remand Custody	RC	16	•	-30.4%	-7
	Remand Visitation	RV	16	▼	-30.4%	-7
	Motion - Protective Order	MP	13	▼	-23.5%	-4
	Temporary Detention Order	TD	12	\Leftrightarrow		-
	Voluntary Continuing Services and Support Agreem	VA	12	•	-25.0%	-4
	Paternity	PT	4	▼	-20.0%	-1
	Non-Family Abuse Protective Order	AP	3	\Leftrightarrow		-
	Emergency Custody Order	EC	2	•	-71.4%	-5
	Relief of Custody	CR	2		+100.0%	+1
	Child In Need of Services	CS	1	A	-	+1
	Civil Violation	CI	1		-	+1
	Other	ОТ	1	▼	-75.0%	-3
	Emancipation	EP	0	•	-100.0%	-1
	Entrustment	ET	0	•	-100.0%	-9
	Qualified Residential Treatment	QR	0	▼	-100.0%	-2
	Show Cause	SC	0	•	-100.0%	
	Special Immigrant Juvenile Status	SI	Ō	•	-100.0%	-2 -2
	Terminate Parental Rights	ТР	Ő	•	-100.0%	-2
	Truancy	TR	Õ	•	-100.0%	-3
	Total		911	•	-8.5%	-85
	GRAND TOTAL		1,695	•	-5.1%	-91

* Compared to same time period as previous year

** Case Type Categories are defined in the 2017 Virginia Judicial Workload Assessment

The data reported reflect the case management system. The case types reported may not necessitate judicial involvement. 3/5/2025 1:02:45PM

District: 23 FIPS: 775

Salem

January 2024 thru December 2024 Filings (Compared to January 2023 thru December 2023)

Filings by Major Case Category**				
Category	Summary	Change	% Change	Absolute Change
Adult Criminal	387	•	-2.5%	-10
Child Dependency	153	▼	+1.3%	+2
Child in Need of Services/Supervision	1	A	-66.7%	-2
Custody and Visitation	363	•	-0.5%	-2
Delinquency	183	•	-2.7%	-5
Juvenile Miscellaneous	39	▼	+2.6%	+1
New to Workload Study	1		-50.0%	-1
Other	207	•	-21.9%	-58
Protective Orders	79	•	-4.8%	-4
Support	209	▼	+11.8%	+22
Traffic	73	•	-31.8%	-34
GRAND TOTAL	1,695	•	-5.1%	-91

* Compared to same time period as previous year

January 2024 thru December 2024 Filings (Compared to January 2023 thru December 2023)



Filings by Division & Code

			-			
Division	Case Type Description	Code	Summary	Change	% Change	Absolute Change
Adult	Civil Support	VS	219		-9.1%	-22
Addit	Show Cause	SC	217		+5.9%	+12
	Misdemeanor	CM	203	•	-20.1%	-51
	Other	ОТ	170	•	-17.1%	-35
	Felony	CF	117		+50.0%	+39
	Family Abuse - Protective Order	FP	99	•	-8.3%	-9
	Capias	CA	42		+23.5%	+8
	Motion - Protective Order	MP	33	•	-21.4%	-9
	Violation of Protective Order	PV	19	\Leftrightarrow		-
	Non-Family Abuse Protective Order	AP	7	•	-12.5%	-1
	Remand Support	RS	7		+600.0%	+6
	Restricted License for Non-Support	SL	2		+100.0%	+1
	Total		1,135	▼	-5.1%	-61
uvenile	Custody Visitation	CV	703		+0.7%	+5
uvenne	Misdemeanor	DM	82	\Leftrightarrow		-
	Traffic	Т	80	A	+25.0%	+16
	Abuse and Neglect	AN	33	•	-53.5%	-38
	Truancy	TR	30	A	+50.0%	+10
	Paternity	PT	28	•	-9.7%	-3
	Child In Need of Services	CS	21	A	+250.0%	+15
	Temporary Detention Order	TD	20		+122.2%	+11
	Remand Custody	RC	16	A	+45.5%	+5
	Remand Visitation	RV	16		-	+16
	Felony	DF	15	•	-40.0%	-10
	Foster Care Review	FC	15	•	-42.3%	-11
	Permanency Planning	PH	15	•	-6.3%	-1
	Non-Family Abuse Protective Order	AP	12		+71.4%	+5
	Entrustment	ET	9		+350.0%	+7
	Initial Foster Care	IF	7	•	-12.5%	-1
	Status	ST	7		-50.0%	-7
	Other	ОТ	5		+150.0%	+3
	Relief of Custody	CR	4		+100.0%	+2
	Motion - Protective Order	MP	3	•	-72.7%	-8
	Voluntary Continuing Services and Suppor	t Aareen VA	3		-	+3
	Special Immigrant Juvenile Status	SI	1		-	+1
	Terminate Parental Rights	ТР	1	•	-83.3%	-5
	Child at Risk	RI	0	•	-100.0%	-2
	Emancipation	EP	0	•	-100.0%	-1
	Emergency Custody Order	EC	0	· · · · · · · · · · · · · · · · · · ·	-100.0%	-4
	Total		1,126	A	0.7%	+8
	GRAND TOTAL		2,261	•	-2.3%	-53

Filings by Major Case Category**

Category	Summary	Change	% Change	Absolute Change
Adult Criminal	507		-6.3%	-34
Child Dependency	87		-34.6%	-46
Child in Need of Services/Supervision	51	▲	+96.2%	+25

* Compared to same time period as previous year

** Case Type Categories are defined in the 2017 Virginia Judicial Workload Assessment

The data reported reflect the case management system. The case types reported may not necessitate judicial involvement. 3/5/2025 1:02:45PM

FIPS: 009

District: 24

January 2024 thru December 2024 Filings (Compared to January 2023 thru December 2023)

Amherst District: 24 FIPS: 009

Custody and Visitation	731	▼	+0.3%	+2
Delinquency	97	•	-9.3%	-10
Juvenile Miscellaneous	7	A	-53.3%	-8
New to Workload Study	1	A	-	+ 1
Other	234		+0.9%	+2
Protective Orders	154	▼	-12.5%	-22
Support	312	A	+7.2%	+21
Traffic	80		+25.0%	+16
GRAND TOTAL	2,261	▼	-2.3%	-53

* Compared to same time period as previous year

** Case Type Categories are defined in the 2017 Virginia Judicial Workload Assessment

January 2024 thru December 2024 Filings (Compared to January 2023 thru December 2023)



Filings by Division & Code

Division	Case Type Description	Code	Summary	Change	% Change	Absolute Change
Adult	Civil Support	VS	465	▼	-10.6%	-55
Auun	Show Cause	SC	416		+23.8%	+80
	Misdemeanor	CM	359	•	-18.0%	-79
	Other	ОТ	224	A	-17.6%	-48
	Family Abuse - Protective Order	FP	171	•	-10.0%	-19
	Felony	CF	99	•	-53.1%	-112
	Capias	CA	67	•	-24.7%	-22
	Motion - Protective Order	MP	64	A	+93.9%	+31
	Remand Support	RS	52	▼	-21.2%	-14
	Violation of Protective Order	PV	18	•	-37.9%	-11
	Non-Family Abuse Protective Order	AP	7	•	-36.4%	-2
	Restricted License for Non-Support	SL	2	▼	-33.3%	- 1
	Violation Family Abuse Protective Order	PS	2		-	+2
	Total		1,946	•	-11.5%	-252
uvenile	Custody Visitation	CV	1,321	•	-14.2%	-218
uvenne	Abuse and Neglect	AN	107	•	-37.8%	-65
	Truancy	TR	96		+3.2%	+3
	Remand Custody	RC	91	•	-20.9%	-24
	Misdemeanor	DM	88	•	-24.8%	-29
	Remand Visitation	RV	87	•	-22.3%	-25
	Status	ST	87		+10.1%	+ 8
	Foster Care Review	FC	76	•	-1.3%	- '
	Motion - Protective Order	MP	70	A	+29.6%	+16
	Permanency Planning	PH	64	A	+25.5%	+13
	Traffic	Т	53	•	-27.4%	-2(
	Entrustment	ET	28	A	+133.3%	+16
	Felony	DF	27	▼	-30.8%	-12
	Voluntary Continuing Services and Support A	Agreen VA	27	A	+8.0%	+2
	Paternity	PT	26	•	-10.3%	-3
	Initial Foster Care	IF	25	▼	-34.2%	-13
	Terminate Parental Rights	TP	25	\Leftrightarrow		
	Non-Family Abuse Protective Order	AP	21	A	+200.0%	+14
	Child In Need of Services	CS	18	•	-28.0%	
	Temporary Detention Order	TD	18		+63.6%	+.
	Relief of Custody	CR	16	A	+23.1%	+3
	Emergency Custody Order	EC	5		+150.0%	+
	Other	ОТ	5		+66.7%	+
	Show Cause	SC	4			
	Emancipation	EP	2		-	+2
	Juvenile Support	JS	1	\Leftrightarrow		
	Capias	CA	0	•	-100.0%	- 1
	Civil Violation	CI	Ő	•	-100.0%	-3
	Family Abuse - Protective Order	FP	Ő	•	-100.0%	- "
	Qualified Residential Treatment	QR	0	•	-100.0%	- 1
	Special Immigrant Juvenile Status	SI	0		-100.0%	-2
	Total		2,388	• •	-12.3%	-336
	GRAND TOTAL		4,334	•	-11.9%	-588

* Compared to same time period as previous year

** Case Type Categories are defined in the 2017 Virginia Judicial Workload Assessment

The data reported reflect the case management system. The case types reported may not necessitate judicial involvement. 3/5/2025 1:02:45PM

District: 24 FIPS: 019

January 2024 thru December 2024 Filings (Compared to January 2023 thru December 2023)

Bedford District: 24 FIPS: 019

Filings by Major Case Category**				
Category	Summary	Change	% Change	Absolute Change
Adult Criminal	795		-21.3%	-215
Child Dependency	368		-11.1%	-46
Child in Need of Services/Supervision	114	▼	-5.8%	-7
Custody and Visitation	1,347	▼	-14.1%	-221
Delinquency	119		-24.7%	-39
Juvenile Miscellaneous	89		+12.7%	+10
New to Workload Study	0	▼	-100.0%	-5
Other	482		-17.0%	-99
Protective Orders	333		+12.5%	+37
Support	634		+2.8%	+17
Traffic	53	•	-27.4%	-20
GRAND TOTAL	4,334	▼	-11.9%	-588

* Compared to same time period as previous year

January 2024 thru December 2024 Filings (Compared to January 2023 thru December 2023)



Filings by Division & Code

Division	Case Type Description	Code	Summary	Change	% Change	Absolute Change
Adult	Civil Support	VS	435	▼	-8.4%	-40
Auun	Show Cause	SC	296		+31.6%	+71
	Other	ОТ	270		+3.4%	+9
	Misdemeanor	CM	266	•	-19.9%	-66
	Family Abuse - Protective Order	FP	136	•	-12.8%	-20
	Felony	CF	89	•	-1.1%	-1
	Capias	CA	68	•	-2.9%	-2
	Motion - Protective Order	MP	21	A	+5.0%	+1
	Non-Family Abuse Protective Order	AP	5	•	-61.5%	-8
	Remand Support	RS	2	A	-	+2
	Restricted License for Non-Support	SL	0	▼	-100.0%	-2
	Total		1,588	•	-3.4%	-56
Juvenile	Custody Visitation	CV	1,074		+13.7%	+129
	Misdemeanor	DM	138	•	-7.4%	-11
	Traffic	Т	87		+40.3%	+25
	Abuse and Neglect	AN	64		+14.3%	+8
	Status	ST	41	•	-30.5%	-18
	Terminate Parental Rights	TP	38		+90.0%	+18
	Foster Care Review	FC	36		+12.5%	+4
	Permanency Planning	PH	33		+94.1%	+16
	Truancy	TR	31		+3.3%	+1
	Initial Foster Care	IF	29	A	+45.0%	+9
	Felony	DF	26	\Leftrightarrow		-
	Motion - Protective Order	MP	24		+26.3%	+5
	Child In Need of Services	CS	15	•	-11.8%	-2
	Paternity	PT	15	▼	-37.5%	-9
	Non-Family Abuse Protective Order	AP	12		+20.0%	+2
	Temporary Detention Order	TD	9	•	-55.0%	-11
	Remand Custody	RC	7	A	-	+7
	Remand Visitation	RV	6		-	+6
	Relief of Custody	CR	5	▲	-	+5
	Civil Violation	CI	3	\Leftrightarrow		-
	Other	OT	3		-	+3
	Special Immigrant Juvenile Status	SI	2		-	+2
	Voluntary Continuing Services and Suppor	t Agreen VA	2		-	+2
	Emergency Custody Order	EC	1	•	-75.0%	-3
	Qualified Residential Treatment	QR	0	▼	-100.0%	-1
	Total		1,701		12.4%	+187
	GRAND TOTAL		3,289		4.1%	+131

Filings by Major Case Category**

Category	Summary	Change	% Change	Absolute Change
Adult Criminal	587	•	-6.4%	-40
Child Dependency	207		+41.8%	+61
Child in Need of Services/Supervision	46	▼	-2.1%	-1
Custody and Visitation	1,089	▼	+12.4%	+120
Delinquency	164	•	-6.3%	-11

* Compared to same time period as previous year

** Case Type Categories are defined in the 2017 Virginia Judicial Workload Assessment

The data reported reflect the case management system. The case types reported may not necessitate judicial involvement. 3/5/2025 1:02:45PM

Campbell

District: 24 FIPS: 031

January 2024 thru December 2024 Filings (Compared to January 2023 thru December 2023)


Campbell District: 24 FIPS: 031

Juvenile Miscellaneous	41	•	-30.5%	-18
New to Workload Study	5		+66.7%	+2
Other	298	A	+4.6%	+13
Protective Orders	198	▼.	-9.2%	-20
Support	567	\blacksquare		0
Traffic	87		+40.3%	+25
GRAND TOTAL	3,289	A	4.1%	+131

* Compared to same time period as previous year

** Case Type Categories are defined in the 2017 Virginia Judicial Workload Assessment

January 2024 thru December 2024 Filings (Compared to January 2023 thru December 2023)



Filings by Division & Code

Division	Case Type Description	Code	Summary	Change	% Change	Absolute Change
Adult	Misdemeanor	CM	869		+17.4%	+129
Auun	Other	ОТ	646		+7.7%	+46
	Show Cause	SC	643	A	+35.4%	+168
	Civil Support	VS	536	A	+9.2%	+45
	Felony	CF	307	•	-6.7%	-22
	Family Abuse - Protective Order	FP	229	•	-8.4%	-21
	Capias	CA	165		-7.8%	-14
	Motion - Protective Order	MP	59		+25.5%	+12
	Remand Support	RS	11	A	+57.1%	+4
	Non-Family Abuse Protective Order	AP	9	•	-50.0%	-9
	Restricted License for Non-Support	SL	5	A	-	+5
	Protective Order	PC	0	•	-100.0%	-3
	Violation of Protective Order	PV	0		-100.0%	-1
	Total		3,479		10.8%	+339
Juvenile	Custody Visitation	CV	1,300	•	-10.0%	-144
Juvenne	Misdemeanor	DM	363		+26.0%	+75
	Permanency Planning	PH	174	•	-13.0%	-26
	Foster Care Review	FC	156		+20.0%	+26
	Terminate Parental Rights	ТР	129	•	-29.5%	-54
	Abuse and Neglect	AN	128	•	-28.5%	-51
	Traffic	Т	81	A	+9.5%	+7
	Initial Foster Care	IF	77	A	+32.8%	+19
	Felony	DF	69	•	-49.6%	-68
	Paternity	РТ	68	A	+15.3%	+9
	Truancy	TR	65	•	-16.7%	-13
	Mental Commitment	MC	64	•	-21.0%	-17
	Entrustment	ET	62	A	+17.0%	+9
	Temporary Detention Order	TD	53		+6.0%	+3
	Emergency Custody Order	EC	52	•	-11.9%	-7
	Child at Risk	RI	42		+40.0%	+12
	Child In Need of Services	CS	30	•	-9.1%	-3
	Remand Custody	RC	25		+38.9%	+7
	Non-Family Abuse Protective Order	AP	18	A	+20.0%	+3
	Other	ОТ	18	•	-25.0%	-6
	Voluntary Continuing Services and Suppo	rt Agreen VA	18		+28.6%	+4
	Motion - Protective Order	MP	14	A	+7.7%	+1
	Remand Visitation	RV	13	A	+62.5%	+5
	Special Immigrant Juvenile Status	SI	12	A	+20.0%	+2
	Status	ST	12	▼	-78.2%	-43
	Family Abuse - Protective Order	FP	1		-	+1
	Protective Order	PC	1		-	+1
	Capias	CA	0	•	-100.0%	-1
	Civil Violation	CI	0	•	-100.0%	-3
	Qualified Residential Treatment	QR	0	•	-100.0%	-4
	Show Cause	SC	0	▼	-100.0%	-5
	Total		3,045	•	-7.9%	-261
	GRAND TOTAL		6,524		1.2%	+78

* Compared to same time period as previous year

** Case Type Categories are defined in the 2017 Virginia Judicial Workload Assessment

The data reported reflect the case management system. The case types reported may not necessitate judicial involvement. 3/5/2025 1:02:45PM

District: 24 FIPS: 680

January 2024 thru December 2024 Filings (Compared to January 2023 thru December 2023)

Lynchburg District: 24 FIPS: 680

Filings by Major Case Category**				
Category	Summary	Change	% Change	Absolute Change
Adult Criminal	1,751	▼	+8.6%	+139
Child Dependency	786	•	-7.6%	-65
Child in Need of Services/Supervision	95	•	-15.2%	-17
Custody and Visitation	1,368		-9.0%	-135
Delinquency	433		+0.7%	+3
Juvenile Miscellaneous	12	•	-78.2%	-43
New to Workload Study	12	•	-7.7%	-1
Other	882		+4.1%	+35
Protective Orders	330	A	-3.8%	-13
Support	774		+27.7%	+168
Traffic	81		+9.5%	+7
GRAND TOTAL	6,524		1.2%	+78

* Compared to same time period as previous year

January 2024 thru December 2024 Filings (Compared to January 2023 thru December 2023)



Filings by Division & Code

Division	Case Type Description	Code	Summary	Change	% Change	Absolute Change
Adult	Misdemeanor	CM	232		+10.0%	+21
Adult	Show Cause	SC	108		+17.4%	+16
	Civil Support	VS	85	•	-9.6%	-9
	Other	ОТ	65	▼	-40.9%	-45
	Capias	CA	32		+45.5%	+10
	Felony	CF	26	•	-80.6%	-108
	Family Abuse - Protective Order	FP	25	▼	-30.6%	-11
	Violation of Protective Order	PV	12		+71.4%	+5
	Motion - Protective Order	MP	10		+66.7%	+4
	Non-Family Abuse Protective Order	AP	2		+100.0%	+1
	Protective Order	PC	1	\Leftrightarrow		
	Remand Support	RS	0	•	-100.0%	-2
	Total		598	•	-16.5%	-118
Juvenile	Custody Visitation	CV	215		+16.2%	+30
Juvenne	Misdemeanor	DM	47		+2.2%	+1
	Terminate Parental Rights	ТР	24		+50.0%	+8
	Traffic	Т	21	•	-8.7%	-2
	Truancy	TR	19	▼	-5.0%	-1
	Felony	DF	18		+350.0%	+14
	Motion - Protective Order	MP	15		+400.0%	+12
	Abuse and Neglect	AN	13		+18.2%	+2
	Permanency Planning	PH	12	•	-60.0%	-18
	Status	ST	10		+42.9%	+3
	Foster Care Review	FC	8	▼	-33.3%	-2
	Entrustment	ET	6	•	-25.0%	-2
	Initial Foster Care	IF	6		+20.0%	+1
	Paternity	РТ	5		+150.0%	+3
	Child In Need of Services	CS	4	•	-42.9%	-3
	Child at Risk	RI	3		+200.0%	+2
	Civil Violation	CI	3		+200.0%	+2
	Special Immigrant Juvenile Status	SI	3		- 200.070	+3
	Voluntary Continuing Services and Support		2		_	+2
	Mental Commitment	MC	1	—	_	+1
	Other	OT	1		_	+1
	Relief of Custody	CR	1	•	-66.7%	-2
	Restricted Operators License	RL	1	•	-66.7%	-2
	Temporary Detention Order	TD	1	•	-66.7%	-2
	Emergency Custody Order	EC	0	• •	-100.0%	-1
	Non-Family Abuse Protective Order	AP	0	V	-100.0%	- 1
	Qualified Residential Treatment	QR	0	•	-100.0%	-1
	Remand Custody	RC	0	• • •	-100.0%	-3
	Remand Visitation	RV	0	•	-100.0%	-3
	Total	KV	439	_	10.0%	+40
	GRAND TOTAL		1,037	•	-7.0%	-78

* Compared to same time period as previous year

** Case Type Categories are defined in the 2017 Virginia Judicial Workload Assessment

The data reported reflect the case management system. The case types reported may not necessitate judicial involvement. 3/5/2025 1:02:45PM

District: 24 FIPS: 125


January 2024 thru December 2024 Filings (Compared to January 2023 thru December 2023)

Filings by Major Case Category**				
Category	Summary	Change	% Change	Absolute Change
Adult Criminal	370		-16.7%	-74
Child Dependency	75		-13.8%	-12
Child in Need of Services/Supervision	23	▼	-14.8%	-4
Custody and Visitation	220		+17.6%	+33
Delinquency	65		+30.0%	+15
Juvenile Miscellaneous	10		+42.9%	+3
New to Workload Study	6		+500.0%	+5
Other	68	A	-44.3%	-54
Protective Orders	52		+10.6%	+5
Support	126		+7.7%	+9
Traffic	22	•	-15.4%	-4
GRAND TOTAL	1,037	•	-7.0%	-78

* Compared to same time period as previous year

January 2024 thru December 2024 Filings (Compared to January 2023 thru December 2023)

Alleghany District: 25 FIPS: 005



Filings by Division & Code

Division	Case Type Description	Code	Summary	Change	% Change	Absolute Change
Adult	Misdemeanor	СМ	202		+1.0%	+2
Addit	Other	ОТ	179	▲	+9.8%	+16
	Show Cause	SC	147	A	+23.5%	+28
	Civil Support	VS	131	▼	-17.1%	-27
	Felony	CF	81	•	-17.3%	-17
	Family Abuse - Protective Order	FP	60		+11.1%	+6
	Capias	CA	28	▼	-17.6%	-6
	Violation of Protective Order	PV	14		+27.3%	+3
	Motion - Protective Order	MP	13		+85.7%	+6
	Remand Support	RS	8	▼	-46.7%	-7
	Non-Family Abuse Protective Order	AP	5	•	-16.7%	-1
	Restricted License for Non-Support	SL	2		+100.0%	+1
	Protective Order	PC	1	A	-	+1
	Violation Family Abuse Protective Order	PS	1		-	+1
	Total		872	A	0.7%	+6
Juvenile	Custody Visitation	CV	386	▼	-10.2%	-44
Juvenne	Abuse and Neglect	AN	75		+435.7%	+61
	Status	ST	57		+29.5%	+13
	Misdemeanor	DM	54		+74.2%	+23
	Traffic	Т	44		+29.4%	+10
	Initial Foster Care	IF	19	A	+1,800.0%	+18
	Truancy	TR	17	•	-29.2%	-7
	Foster Care Review	FC	16		+128.6%	+9
	Child In Need of Services	CS	15	\Leftrightarrow		-
	Motion - Protective Order	MP	14	▼	-12.5%	-2
	Remand Custody	RC	12	•	-53.8%	-14
	Felony	DF	9	▼	-60.9%	-14
	Non-Family Abuse Protective Order	AP	9	•	-18.2%	-2
	Paternity	PT	8		+14.3%	+1
	Permanency Planning	PH	7	▼	-68.2%	-15
	Temporary Detention Order	TD	6	•	-14.3%	-1
	Emergency Custody Order	EC	4	\Leftrightarrow		-
	Other	ОТ	4	▼	-69.2%	-9
	Relief of Custody	CR	3		+200.0%	+2
	Emancipation	EP	2		-	+2
	Remand Visitation	RV	2		-	+2
	Show Cause	SC	2	•	-71.4%	-5
	Capias	CA	1		-	+1
	Civil Violation	CI	1	\Leftrightarrow		-
	Voluntary Continuing Services and Suppo		1	\Leftrightarrow		-
	Family Abuse - Protective Order	FP	0	•	-100.0%	-3
	Juvenile Support	JS	Õ	•	-100.0%	-1
	Qualified Residential Treatment	QR	0	· · · · · · · · · · · · · · · · · · ·	-100.0%	-1
	Terminate Parental Rights	TP	0	· · · · · · · · · · · · · · · · · · ·	-100.0%	-9
	Total		768		2.0%	+15
	GRAND TOTAL		1,640	_	1.3%	+21
	GRAND I UTAL		1,040	A	1.370	+21

* Compared to same time period as previous year

** Case Type Categories are defined in the 2017 Virginia Judicial Workload Assessment

January 2024 thru December 2024 Filings (Compared to January 2023 thru December 2023)

Alleghany District: 25 FIPS: 005

Filings by Major Case Category**				
Category	Summary	Change	% Change	Absolute Change
Adult Criminal	410		-2.8%	-12
Child Dependency	121		+116.1%	+65
Child in Need of Services/Supervision	32	•	-22.0%	-9
Custody and Visitation	395		-9.6%	-42
Delinquency	65	▼	+10.2%	+6
Juvenile Miscellaneous	59		+34.1%	+15
New to Workload Study	1	\Leftrightarrow		0
Other	215		-5.7%	-13
Protective Orders	101	▼	+4.1%	+4
Support	197		-1.5%	-3
Traffic	44		+29.4%	+10
GRAND TOTAL	1,640		1.3%	+21

* Compared to same time period as previous year

January 2024 thru December 2024 Filings (Compared to January 2023 thru December 2023)





Filings by Division & Code

	GRAND TOTAL		4,359	•	-6.6%	-31
	Total		2,355	•	-9.2%	-23
	Qualified Residential Treatment	QR	0		-100.0%	
	Relief of Custody	CR	1	▼	-50.0%	-
Other Restoration of Parental Ri Capias	Emancipation	EP	1	\leftrightarrow		
		CA	۲ ۲	\leftrightarrow	-	÷
		RR	2		-33.3%	+
	Special Immigrant Juvenile Status	SI OT	4	•	-33.3% -33.3%	-
	Family Abuse - Protective Order	FP	4	•	-	+
	Show Cause	SC	5	•	-37.5%	-
	Civil Violation	CI	5	_	+150.0%	+
	Non-Family Abuse Protective Order	AP	8	•	-33.3%	
	Status	ST	9	•	-40.0%	
	Paternity	PT	15	▼	-6.3%	-
	Voluntary Continuing Services and Support Agree		18		+50.0%	+
	Child In Need of Services	CS	21	•	-8.7%	
	Terminate Parental Rights	TP	22	•	-38.9%	-1
	Initial Foster Care	IF	23	•	-14.8%	
	Motion - Protective Order	MP	27	•	-38.6%	- 1
	Emergency Custody Order	EC	31	•	-13.9%	
	Temporary Detention Order	TD	33	Å	+13.8%	-
	Permanency Planning	PH	34	•	-24.4%	
	Truancy	TR	37	• • •	-10.4%	
	Felony	DF	43	•	-24.0%	-,
	Remand Custody Foster Care Review	RC FC	93 91	•	-60.8% -24.8%	-1- -
	Remand Visitation	RV	94		-60.3%	-1
	Abuse and Neglect	AN	102	_	+54.5%	+
	Traffic	Т	154		+25.2%	+
	Misdemeanor	DM	249		+13.7%	+
uvenile	Custody Visitation	CV	1,226	A	+3.6%	+-
	Total		2,004	•	-3.4%	-7
	Restricted License for Non-Support	SL	2		-66.7%	
	Violation of Protective Order	PV	3	•	-66.7%	
	Non-Family Abuse Protective Order	AP	24	A	+100.0%	+ '
	Motion - Protective Order	MP	34	•	-5.6%	
	Remand Support	RS	60	•	-61.0%	-(
	Felony	CF	139		+9.4%	+
	Capias	CA	140		+5.3%	
	Family Abuse - Protective Order	FP	164	•	-17.2%	-
	Other	OT	262		-9.0%	-
	Civil Support	VS	339	•	-13.3%	-!
Adult	Show Cause Misdemeanor	SC CM	461 376		+36.4% -1.8%	+12
		~~	101		20 40/	

* Compared to same time period as previous year

** Case Type Categories are defined in the 2017 Virginia Judicial Workload Assessment

January 2024 thru December 2024 Filings (Compared to January 2023 thru December 2023)

Augusta District: 25 FIPS: 015

Filings by Major Case Category**				
Category	Summary	Change	% Change	Absolute Change
Adult Criminal	838	•	-2.1%	-18
Child Dependency	291	▼	-7.0%	-22
Child in Need of Services/Supervision	58	▼	-4.9%	-3
Custody and Visitation	1,241	▼	+3.5%	+42
Delinquency	298	▼	+8.0%	+22
Juvenile Miscellaneous	11		-31.3%	-5
New to Workload Study	9		+12.5%	+ 1
Other	576		-41.5%	-408
Protective Orders	261	A	-13.6%	-41
Support	622		+17.1%	+91
Traffic	154		+25.2%	+31
GRAND TOTAL	4,359	•	-6.6%	-310

* Compared to same time period as previous year

January 2024 thru December 2024 Filings (Compared to January 2023 thru December 2023)



Filings by Division & Code

Division	Case Type Description	Code	Summary	Change	% Change	Absolute Change
Adult	Felony	CF	42		+740.0%	+37
Auun	Misdemeanor	CM	30		+76.5%	+13
	Other	ОТ	21		+110.0%	+11
	Civil Support	VS	18		+5.9%	+1
	Show Cause	SC	13		+333.3%	+10
	Family Abuse - Protective Order	FP	9	A	+125.0%	+5
	Capias	CA	4	A	+33.3%	+1
	Motion - Protective Order	MP	2	A	+100.0%	+1
	Remand Support	RS	2	•	-50.0%	-2
	Violation Family Abuse Protective Order	PS	0	•	-100.0%	-1
	Total		141	A	116.9%	+76
Juvenile	Custody Visitation	CV	68		+9.7%	+6
Juvenne	Traffic	Т	22	•	-26.7%	-8
	Abuse and Neglect	AN	8		+166.7%	+5
	Civil Violation	CI	4	A	+300.0%	+3
	Misdemeanor	DM	3	•	-70.0%	-7
	Child In Need of Services	CS	1	•	-50.0%	-1
	Emergency Custody Order	EC	1	•	-50.0%	-1
	Motion - Protective Order	MP	1		-	+1
	Other	ОТ	1	A	-	+1
	Paternity	PT	1	\Leftrightarrow		-
	Felony	DF	0	•	-100.0%	-2
	Non-Family Abuse Protective Order	AP	0	•	-100.0%	-5
	Remand Custody	RC	0	•	-100.0%	-10
	Remand Visitation	RV	0	•	-100.0%	-4
	Status	ST	0	•	-100.0%	-4
	Truancy	TR	0	•	-100.0%	-1
	Total		110	•	-19.7%	-27
	GRAND TOTAL		251		24.3%	+49

Filings by Major Case Category**

Summary	Change	% Change	Absolute Change
80		+207.7%	+54
8	A	+166.7%	+5
1	•	-66.7%	-2
69	A	+9.5%	+6
3	•	-75.0%	-9
0	•	-100.0%	-4
4		+300.0%	+3
25	A	-16.7%	-5
12	A	+20.0%	+2
27		+35.0%	+7
22	•	-26.7%	-8
251	A	24.3%	+49
	80 8 1 69 3 0 4 25 12 27 22	80 ▲ 8 ▲ 1 ▼ 69 ▲ 3 ▼ 0 ▼ 4 ▲ 25 ▲ 12 ▲ 27 ▲ 22 ▼	$\begin{array}{c c c c c c c c c c c c c c c c c c c $

* Compared to same time period as previous year

** Case Type Categories are defined in the 2017 Virginia Judicial Workload Assessment

The data reported reflect the case management system. The case types reported may not necessitate judicial involvement. 3/5/2025 1:02:45PM


Bath

* Compared to same time period as previous year

** Case Type Categories are defined in the 2017 Virginia Judicial Workload Assessment

January 2024 thru December 2024 Filings (Compared to January 2023 thru December 2023)





Filings by Division & Code

Division	Case Type Description	Code	Summary	Change	% Change	Absolute Change
Adult	Misdemeanor	СМ	149	•	-15.3%	-27
Auun	Other	ОТ	127	•	-5.2%	-7
	Civil Support	VS	123	•	-9.6%	-13
	Show Cause	SC	80			-
	Family Abuse - Protective Order	FP	44	▼	-10.2%	-5
	Felony	CF	42	▼	-8.7%	-4
	Remand Support	RS	32		+88.2%	+15
	Motion - Protective Order	MP	18	•	-10.0%	-2
	Non-Family Abuse Protective Order	AP	12	A	+50.0%	+4
	Capias	CA	10		-47.4%	-9
	Protective Order	PC	1	A	-	+1
	Criminal Support	CS	0	•	-100.0%	-2
	Total		638	•	-7.1%	-49
uvenile	Custody Visitation	CV	293	•	-6.7%	-21
avenne	Traffic	Т	80		-10.1%	-9
	Misdemeanor	DM	70	▼	-6.7%	-5
	Remand Custody	RC	69		+165.4%	+43
	Remand Visitation	RV	59		+227.8%	+41
	Abuse and Neglect	AN	23		+27.8%	+5
	Felony	DF	17	▼	-19.0%	-4
	Child In Need of Services	CS	14		+180.0%	+9
	Emergency Custody Order	EC	8		+300.0%	+6
	Permanency Planning	PH	8		+33.3%	+2
	Civil Violation	CI	6	▼	-71.4%	-15
	Motion - Protective Order	MP	5	A	+66.7%	+2
	Status	ST	5			-
	Foster Care Review	FC	4	▼	-33.3%	-2
	Temporary Detention Order	TD	4	A	+300.0%	+3
	Truancy	TR	4	▼	-33.3%	-2
	Family Abuse - Protective Order	FP	3	A	+200.0%	+2
	Initial Foster Care	IF	3	A	+200.0%	+2
	Mental Commitment	MC	2	\Leftrightarrow		-
	Non-Family Abuse Protective Order	AP	2	▼	-33.3%	-1
	Restoration of Parental Rights	RR	2	A	-	+2
	Voluntary Continuing Services and Suppor	t Agreen VA	2		-	+2
	Paternity	PT	1	▼	-66.7%	-2
	Terminate Parental Rights	ТР	1	\Leftrightarrow		-
	Relief of Custody	CR	0	•	-100.0%	-1
	Show Cause	SC	0	•	-100.0%	-6
	Total		685	A	8.0%	+51
	GRAND TOTAL		1,323		0.2%	+2

Filings by Major Case Category**

Category	Summary	Change	% Change	Absolute Change
Adult Criminal	237		-12.2%	-33
Child Dependency	41	A	+24.2%	+8
Child in Need of Services/Supervision	18		+63.6%	+7

* Compared to same time period as previous year

** Case Type Categories are defined in the 2017 Virginia Judicial Workload Assessment

January 2024 thru December 2024 Filings (Compared to January 2023 thru December 2023)

Botetourt District: 25 FIPS: 023

Custody and Visitation	294	•	-7.3%	-23
Delinquency	87	•	-14.7%	-15
Juvenile Miscellaneous	5			0
New to Workload Study	6	•	-71.4%	-15
Other	303		+51.5%	+103
Protective Orders	84			0
Support	168	•	-11.1%	-21
Traffic	80	•	-10.1%	-9
GRAND TOTAL	1,323		0.2%	+2


* Compared to same time period as previous year

** Case Type Categories are defined in the 2017 Virginia Judicial Workload Assessment

January 2024 thru December 2024 Filings (Compared to January 2023 thru December 2023)

Buena Vista

District: 25 FIPS: 530



Filings by Division & Code

Division	Case Type Description	Code	Summary	Change	% Change	Absolute Change
Adult	Misdemeanor	СМ	77		+30.5%	+18
Adult	Civil Support	VS	60		+71.4%	+25
	Other	ОТ	51		-19.0%	-12
	Show Cause	SC	46		+187.5%	+30
	Family Abuse - Protective Order	FP	24		+4.3%	+1
	Felony	CF	15	▼	-46.4%	-13
	Motion - Protective Order	MP	5		+25.0%	+1
	Remand Support	RS	3		+50.0%	+1
	Capias	CA	2	•	-60.0%	-3
	Non-Family Abuse Protective Order	AP	0		-100.0%	-3
	Total		283	A	18.9%	+45
Juvenile	Custody Visitation	CV	116		+0.9%	+1
Juvenne	Misdemeanor	DM	27		+350.0%	+21
	Permanency Planning	PH	20		+300.0%	+15
	Truancy	TR	16		+23.1%	+3
	Abuse and Neglect	AN	13	•	-18.8%	-3
	Foster Care Review	FC	9	▼	-10.0%	-1
	Initial Foster Care	IF	9	•	-10.0%	-1
	Motion - Protective Order	MP	8		+300.0%	+6
	Remand Custody	RC	7		+250.0%	+5
	Child In Need of Services	CS	6		+500.0%	+5
	Felony	DF	6		-	+6
	Civil Violation	CI	5	•	-28.6%	-2
	Status	ST	4		+300.0%	+3
	Traffic	Т	4	•	-20.0%	-1
	Remand Visitation	RV	3		+200.0%	+2
	Non-Family Abuse Protective Order	AP	2	A	-	+2
	Temporary Detention Order	TD	2		-	+2
	Child at Risk	RI	1		-	+1
	Emancipation	EP	11		-	+1
	Emergency Custody Order	EC	1		-	+1
	Other	ОТ	1	\Leftrightarrow		-
	Show Cause	SC	1		-	+1
	Voluntary Continuing Services and Suppor	t Agreen VA	1	•	-50.0%	-1
	Paternity	PT	0	•	-100.0%	-2
	Total		263	A	32.2%	+64
	GRAND TOTAL		546		24.9%	+109

Filings by Major Case Category**

Summary	Change	% Change	Absolute Change
111		+16.8%	+16
53		+23.3%	+10
23		+64.3%	+9
116	•	-0.9%	-1
33		+450.0%	+27
5		+400.0%	+4
5	•	-28.6%	-2
	111 53 23 116	111 ▲ 53 ▲ 23 ▲ 116 ▼	$ \begin{array}{c ccccccccccccccccccccccccccccccccccc$

* Compared to same time period as previous year

** Case Type Categories are defined in the 2017 Virginia Judicial Workload Assessment

January 2024 thru December 2024 Filings (Compared to January 2023 thru December 2023)

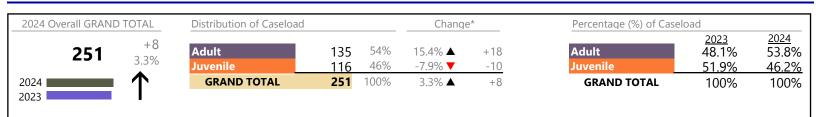
Buena Vista District: 25 FIPS: 530

Other	68		-1.4%	-1
Protective Orders	39	A	+21.9%	+7
Support	89		+85.4%	+41
Traffic	4	•	-20.0%	-1
GRAND TOTAL	546		24.9%	+109

* Compared to same time period as previous year

** Case Type Categories are defined in the 2017 Virginia Judicial Workload Assessment

January 2024 thru December 2024 Filings (Compared to January 2023 thru December 2023)



Filings by Division & Code

Division	Case Type Description	Code	Summary	Change	% Change	Absolute Change
Adult	Civil Support	VS	32		+68.4%	+13
Adult	Misdemeanor	CM	25	•	-13.8%	-4
	Show Cause	SC	23	A	+53.3%	+8
	Other	ОТ	20	A	-28.6%	-8
	Felony	CF	15	▲	+87.5%	+7
	Family Abuse - Protective Order	FP	7	▼	-12.5%	-1
	Motion - Protective Order	MP	6		+20.0%	+1
	Non-Family Abuse Protective Order	AP	3	▼	-25.0%	-1
	Remand Support	RS	2	A	+100.0%	+1
	Capias	CA	1		-	+1
	Violation Family Abuse Protective Order	PS	1		-	+1
	Total		135		15.4%	+18
Juvenile	Custody Visitation	CV	44	•	-44.3%	-35
Juvenne	Traffic	Т	12	A	+100.0%	+6
	Misdemeanor	DM	11	A	+57.1%	+4
	Remand Custody	RC	9	▲	+800.0%	+8
	Foster Care Review	FC	8	A	+60.0%	+3
	Initial Foster Care	IF	7	A	+600.0%	+6
	Remand Visitation	RV	7	A	+600.0%	+6
	Abuse and Neglect	AN	4	\Leftrightarrow		-
	Permanency Planning	PH	4		+100.0%	+2
	Temporary Detention Order	TD	2		-	+2
	Truancy	TR	2	▼	-50.0%	-2
	Felony	DF	1	▼	-80.0%	-4
	Motion - Protective Order	MP	1	•	-75.0%	-3
	Non-Family Abuse Protective Order	AP	1		-	+1
	Show Cause	SC	1	▼	-50.0%	-1
	Terminate Parental Rights	ТР	1	▲	-	+1
	Voluntary Continuing Services and Suppor	t Agreen VA	1	\Leftrightarrow		-
	Child In Need of Services	CS	0	▼	-100.0%	-2
	Entrustment	ET	0	•	-100.0%	-1
	Qualified Residential Treatment	QR	0	V	-100.0%	-1
	Total		116	•	-7.9%	-10
	GRAND TOTAL		251		3.3%	+8

Filings by Major Case Category**

Category	Summary	Change	% Change	Absolute Change
Adult Criminal	51	A		0
Child Dependency	25		+66.7%	+10
Child in Need of Services/Supervision	2	•	-66.7%	-4
Custody and Visitation	44	•	-44.3%	-35
Delinquency	13	•	-7.1%	-1
Other	40		+29.0%	+9
Protective Orders	18		-14.3%	-3
Support	46		+130.0%	+26
Traffic	12		+100.0%	+6

* Compared to same time period as previous year

** Case Type Categories are defined in the 2017 Virginia Judicial Workload Assessment

The data reported reflect the case management system. The case types reported may not necessitate judicial involvement. 3/5/2025 1:02:45PM

Craig

CPSS - JCMS CASELOAD STATISTICS OF THE JUVENILE & DOMESTIC RELATIONS DISTRICT COURTS January 2024 thru December 2024 Filings (Compared to January 2023 thru December 2023)				Craig FIPS: 045
GRAND TOTAL	251		3.3%	+8

* Compared to same time period as previous year

** Case Type Categories are defined in the 2017 Virginia Judicial Workload Assessment

January 2024 thru December 2024 Filings (Compared to January 2023 thru December 2023)



Filings by Division & Code

Division	Case Type Description	Code	Summary	Change	% Change	Absolute Change
Adult	Felony	CF	11		+266.7%	+8
Auun	Misdemeanor	CM	11	▼	-57.7%	-15
	Non-Family Abuse Protective Order	AP	5		+400.0%	+4
	Other	ОТ	4	A	-42.9%	-3
	Show Cause	SC	4		+100.0%	+2
	Civil Support	VS	2	▼	-33.3%	-1
	Remand Support	RS	2		-	+2
	Capias	CA	1	•	-80.0%	-4
	Family Abuse - Protective Order	FP	1		-80.0%	-4
	Total		41	•	-21.2%	-11
Juvenile	Custody Visitation	CV	15	▼	-44.4%	-12
Juvenne	Traffic	Т	15		+150.0%	+9
	Misdemeanor	DM	4	•	-63.6%	-7
	Remand Custody	RC	4		-	+4
	Remand Visitation	RV	4		-	+4
	Abuse and Neglect	AN	3	▼	-40.0%	-2
	Paternity	PT	3		-	+3
	Felony	DF	1		-	+1
	Foster Care Review	FC	0	•	-100.0%	-1
	Initial Foster Care	IF	0	•	-100.0%	-1
	Total		49	•	-3.9%	-2
	GRAND TOTAL			•	-12.6%	-13

Filings by Major Case Category**

Category	Summary	Change	% Change	Absolute Change
Adult Criminal	24		-25.0%	-8
Child Dependency	3	•	-57.1%	-4
Custody and Visitation	18		-33.3%	-9
Delinquency	5		-54.5%	-6
Other	14		+100.0%	+7
Protective Orders	6			0
Support	5	•	-28.6%	-2
Traffic	15		+150.0%	+9
GRAND TOTAL	90	▼	-12.6%	-13

* Compared to same time period as previous year

** Case Type Categories are defined in the 2017 Virginia Judicial Workload Assessment

The data reported reflect the case management system. The case types reported may not necessitate judicial involvement. 3/5/2025 1:02:45PM

District: 25 FIPS: 091

January 2024 thru December 2024 Filings (Compared to January 2023 thru December 2023)

2024 Overall GRAND TOTAL Distribution of Caseload Change* Percentage (%) of Caseload <u>2024</u> 57.0% <u>2023</u> +225 57% 1,487 Adult 847 37.5% 🔺 +231 Adult 48.8% 17.8% Juvenile 43% -0.9% 🔻 640 -6 Juvenile 51.2% <u>43.0%</u> 2024 **GRAND TOTAL** 1,487 100% 17.8% 🔺 +225 **GRAND TOTAL** 100% 100% 2023

Filings by Division & Code

Division	Case Type Description	Code	Summary	Change	% Change	Absolute Change
	Misdemeanor	CM	170		+28.8%	+38
Adult	Civil Support	VS	164		+39.0%	+46
	Show Cause	SC	141		+107.4%	+73
	Other	OT	129		+1.6%	+2
	Felony	CF	125		+86.6%	+58
	Family Abuse - Protective Order	FP	58		+1.8%	+ 1
	Capias	CA	22		+4.8%	+ 1
	Motion - Protective Order	MP	14		+27.3%	+3
	Non-Family Abuse Protective Order	AP	12		+200.0%	+ {
	Remand Support	RS	5	—	-28.6%	-2
	Violation of Protective Order	PV	5		+66.7%	+2
	Violation Family Abuse Protective Order	PS	2		+100.0%	+ 1
	Total		847		37.5%	+231
Juvenile	Custody Visitation	CV	369	A	+7.6%	+26
Juvenne	Misdemeanor	DM	76	\Leftrightarrow		
	Traffic	Т	34	▼	-2.9%	- 1
	Truancy	TR	24	▼	-35.1%	-13
	Felony	DF	22		+100.0%	+11
	Abuse and Neglect	AN	19	▼	-32.1%	
	Permanency Planning	PH	14		+16.7%	+2
	Motion - Protective Order	MP	13		+44.4%	+4
	Status	ST	10		+66.7%	+4
	Paternity	PT	9	•	-35.7%	-!
	Show Cause	SC	9	▼	-18.2%	-2
	Foster Care Review	FC	7		+16.7%	+
	Initial Foster Care	IF	7	▼	-12.5%	-1
	Non-Family Abuse Protective Order	AP	5	▼	-28.6%	-2
	Child In Need of Services	CS	3	•	-57.1%	-4
	Emergency Custody Order	EC	3		-	+3
	Relief of Custody	CR	3	▼	-62.5%	-1
	Remand Custody	RC	3	•	-57.1%	-4
	Temporary Detention Order	TD	3	▼	-25.0%	-1
	Civil Violation	CI	2	▼	-60.0%	-3
	Family Abuse - Protective Order	FP	2		-	+2
	Remand Visitation	RV	2	•	-71.4%	-
	Other	ОТ	1		-	+
	Child at Risk	RI	0	•	-100.0%	- '
	Emancipation	EP	Ō	▼	-100.0%	- '
	Qualified Residential Treatment	QR	Ő	▼	-100.0%	-2
	Special Immigrant Juvenile Status	SI	Ő	•	-100.0%	-
	Total		640	•	-0.9%	- (
	GRAND TOTAL		1,487		17.8%	+225

Filings by Major Case Category**

Category	Summary	Change	% Change	Absolute Change
Adult Criminal	403		+53.2%	+140
Child Dependency	50	•	-23.1%	-15

* Compared to same time period as previous year

** Case Type Categories are defined in the 2017 Virginia Judicial Workload Assessment

The data reported reflect the case management system. The case types reported may not necessitate judicial involvement. 3/5/2025 1:02:45PM

Rockbridge

District: 25 FIPS: 163

January 2024 thru December 2024 Filings (Compared to January 2023 thru December 2023)

Rockbridge District: 25 FIPS: 163

		17.8%	+225
34	•	-2.9%	-1
226		+53.7%	+79
104		+18.2%	+16
146	A	-3.9%	-6
2	•	-66.7%	-4
10	A	+42.9%	+3
107		+10.3%	+10
378	▼	+5.9%	+21
27	•	-40.0%	-18
	378 107 10 2 146 104 226	378 ▼ 107 ▲ 10 ▲ 2 ▼ 146 ▲ 104 ▲ 226 ▲	378 $+5.9%$ 107 $+10.3%$ 10 $+42.9%$ 2 $-66.7%$ 146 $-3.9%$ 104 $+18.2%$ 226 $+53.7%$

* Compared to same time period as previous year

** Case Type Categories are defined in the 2017 Virginia Judicial Workload Assessment

January 2024 thru December 2024 Filings (Compared to January 2023 thru December 2023)



Filings by Division & Code

Division	Case Type Description	Code	Summary	Change	% Change	Absolute Change
Adult	Show Cause	SC	263		+80.1%	+117
Addit	Misdemeanor	CM	188	•	-29.9%	-80
	Felony	CF	169	•	-18.8%	-39
	Civil Support	VS	151	\Leftrightarrow		-
	Other	ОТ	114	▼	-24.5%	-37
	Family Abuse - Protective Order	FP	92	•	-2.1%	-2
	Capias	CA	82	A	+2.5%	+2
	Remand Support	RS	17	A	+13.3%	+2
	Motion - Protective Order	MP	12	•	-42.9%	-9
	Violation of Protective Order	PV	8	A	+166.7%	+5
	Non-Family Abuse Protective Order	AP	4	A	+100.0%	+2
	Restricted License for Non-Support	SL	4	A	+100.0%	+2
	Criminal Support	CS	0	•	-100.0%	-1
	Total	· · ·	1,104	•	-3.3%	-38
Juvenile	Custody Visitation	CV	436	•	-14.8%	-76
	Misdemeanor	DM	133	A	+70.5%	+55
	Abuse and Neglect	AN	57	A	+14.0%	+7
	Foster Care Review	FC	52		+18.2%	+8
	Felony	DF	48	A	+108.7%	+25
	Mental Commitment	MC	48	•	-30.4%	-21
	Traffic	Т	48		+6.7%	+3
	Initial Foster Care	IF	26		+136.4%	+15
	Remand Custody	RC	24		+20.0%	+4
	Remand Visitation	RV	22		+10.0%	+2
	Permanency Planning	PH	21	A	+23.5%	+4
	Child In Need of Services	CS	14	A	+40.0%	+4
	Paternity	PT	14	A	+100.0%	+7
	Temporary Detention Order	TD	13	•	-18.8%	-3
	Terminate Parental Rights	TP	12	\Leftrightarrow		-
	Motion - Protective Order	MP	11	\Leftrightarrow		-
	Truancy	TR	7	▼	-50.0%	-7
	Emergency Custody Order	EC	6	\Leftrightarrow		-
	Non-Family Abuse Protective Order	AP	6	•	-25.0%	-2
	Special Immigrant Juvenile Status	SI	4	•	-20.0%	-1
	Show Cause	SC	3	A	-	+3
	Status	ST	3		+50.0%	+1
	Civil Violation	CI	1		-	+1
	Voluntary Continuing Services and Suppo	rt Agreen VA	1	▼	-66.7%	-2
	Total		1,010		2.7%	+27
	GRAND TOTAL		2,114	•	-0.5%	-11

Filings by Major Case Category**

Category	Summary	Change	% Change	Absolute Change
Adult Criminal	552		-15.1%	-98
Child Dependency	169	A	+23.4%	+32
Child in Need of Services/Supervision	21	•	-12.5%	-3
Custody and Visitation	450		-13.3%	-69

* Compared to same time period as previous year

** Case Type Categories are defined in the 2017 Virginia Judicial Workload Assessment

The data reported reflect the case management system. The case types reported may not necessitate judicial involvement. 3/5/2025 1:02:45PM

Staunton

FIPS: 790


District: 25

CPSS - JCMS CASELOAD STATISTICS OF THE JUVENILE & DOMESTIC RELATIONS DISTRICT COURTS Staunton January 2024 thru December 2024 Filings (Compared to January 2023 thru December 2023) District: 25 FIPS: 790 184 Delinquency +82.2% +83 3 Juvenile Miscellaneous ▲ +50.0% +1 5 New to Workload Study 0 Other 244 ▼ -17.8% -53 125 **Protective Orders** -8.1% -11 Support 313 +49.8% +104 Traffic 48 +6.7% +3 2,114 ▼ -11 GRAND TOTAL -0.5%

* Compared to same time period as previous year

** Case Type Categories are defined in the 2017 Virginia Judicial Workload Assessment

January 2024 thru December 2024 Filings (Compared to January 2023 thru December 2023)



Filings by Division & Code

2 5						
Division	Case Type Description	Code	Summary	Change	% Change	Absolute Change
Adult	Show Cause	SC	292		+62.2%	+112
Aduit	Civil Support	VS	238		+12.8%	+27
	Misdemeanor	CM	169	•	-1.7%	-3
	Other	ОТ	141	•	-7.8%	-12
	Capias	CA	129	A	+34.4%	+33
	Family Abuse - Protective Order	FP	82	A	+24.2%	+16
	Felony	CF	62	•	-27.9%	-24
	Remand Support	RS	20	A	+66.7%	+8
	Motion - Protective Order	MP	13	•	-51.9%	-14
	Non-Family Abuse Protective Order	AP	9		+200.0%	+6
	Restricted License for Non-Support	SL	5		+66.7%	+2
	Violation of Protective Order	PV	1		-	+1
	Total		1,161		15.1%	+152
Juvenile	Custody Visitation	CV	457	•	-14.4%	-77
Juvenne	Foster Care Review	FC	63	▼	-1.6%	-1
	Misdemeanor	DM	58	•	-27.5%	-22
	Permanency Planning	PH	35	▼	-10.3%	-4
	Remand Custody	RC	34		+61.9%	+13
	Remand Visitation	RV	34		+61.9%	+13
	Traffic	Т	24		+14.3%	+3
	Temporary Detention Order	TD	23		+53.3%	+8
	Abuse and Neglect	AN	20	▼	-20.0%	-5
	Truancy	TR	17	•	-19.0%	-4
	Felony	DF	16	•	-50.0%	-16
	Initial Foster Care	IF	15	\Leftrightarrow		-
	Terminate Parental Rights	TP	14	•	-26.3%	-5
	Paternity	PT	12	▼	-7.7%	-1
	Show Cause	SC	9	▼	+28.6%	+2
	Child In Need of Services	CS	8	•	-33.3%	-4
	Voluntary Continuing Services and Suppor	t Agreen VA	6		+20.0%	+1
	Motion - Protective Order	MP	5	•	-77.3%	-17
	Emergency Custody Order	EC	4	\Leftrightarrow		-
	Non-Family Abuse Protective Order	AP	4	▼	-42.9%	-3
	Status	ST	2		+100.0%	+1
	Child at Risk	RI	Ō	•	-100.0%	-11
	Other	ОТ	Ő	▼	-100.0%	-2
	Total	8	860	•	-13.2%	-131
	GRAND TOTAL		2,021		1.1%	+21

Filings by Major Case Category**

Category	Summary	Change	% Change	Absolute Change
Adult Criminal	471		+3.1%	+14
Child Dependency	153	•	-14.0%	-25
Child in Need of Services/Supervision	25	•	-26.5%	-9
Custody and Visitation	469	•	-14.3%	-78
Delinquency	83	•	-29.7%	-35
Juvenile Miscellaneous	2		+100.0%	+ 1

* Compared to same time period as previous year

** Case Type Categories are defined in the 2017 Virginia Judicial Workload Assessment

The data reported reflect the case management system. The case types reported may not necessitate judicial involvement. 3/5/2025 1:02:45PM

District: 25 FIPS: 820

January 2024 thru December 2024 Filings (Compared to January 2023 thru December 2023)

Waynesboro District: 25 FIPS: 820

Other	256		+12.3%	+28
Protective Orders	113	A	-9.6%	-12
Support	425		+46.0%	+134
Traffic	24		+14.3%	+3
GRAND TOTAL	2,021		1.1%	+21

January 2024 thru December 2024 Filings (Compared to January 2023 thru December 2023)



Filings by Division & Code

Division	Case Type Description	Code	Summary	Change	% Change	Absolute Change
Adult	Show Cause	SC	43	▼	-10.4%	-5
Aduit	Civil Support	VS	41	•	-21.2%	-11
	Misdemeanor	CM	39	A	+5.4%	+2
	Other	ОТ	31	•	-20.5%	-8
	Capias	CA	9		+50.0%	+3
	Felony	CF	9		+50.0%	+3
	Remand Support	RS	9		+125.0%	+5
	Family Abuse - Protective Order	FP	8	•	-50.0%	-8
	Motion - Protective Order	MP	6		+500.0%	+5
	Violation of Protective Order	PV	2		-	+2
	Non-Family Abuse Protective Order	AP	1		-	+1
	Total		198	•	-5.3%	-11
Juvenile	Custody Visitation	CV	133	•	-16.9%	-27
Juvenne	Misdemeanor	DM	29		+31.8%	+7
	Traffic	Т	20		+100.0%	+10
	Remand Custody	RC	14		+100.0%	+7
	Remand Visitation	RV	14	A	+100.0%	+7
	Abuse and Neglect	AN	11		+22.2%	+2
	Civil Violation	CI	11	\Leftrightarrow		-
	Paternity	PT	8	•	-20.0%	-2
	Permanency Planning	PH	8	A	+300.0%	+6
	Status	ST	8		+33.3%	+2
	Foster Care Review	FC	6	A	+20.0%	+1
	Emergency Custody Order	EC	5	\Leftrightarrow		-
	Motion - Protective Order	MP	5		+150.0%	+3
	Temporary Detention Order	TD	5	A	+25.0%	+1
	Initial Foster Care	IF	3		+200.0%	+2
	Special Immigrant Juvenile Status	SI	2	\Leftrightarrow		-
	Capias	CA	1	\Leftrightarrow		-
	Entrustment	ET	1		-	+1
	Felony	DF	1	•	-50.0%	-1
	Mental Commitment	MC	1		-	+1
	Non-Family Abuse Protective Order	AP	1	A	-	+1
	Other	ОТ	1		-	+1
	Show Cause	SC	1	•	-66.7%	-2
	Truancy	TR	1	\Leftrightarrow		-
	Terminate Parental Rights	ТР	0	▼	-100.0%	-4
	Total		290		5.8%	+16
	GRAND TOTAL		488		1.0%	+5

Filings by Major Case Category**

Category	Summary	Change	% Change	Absolute Change
Adult Criminal	86		+7.5%	+6
Child Dependency	29	A	+38.1%	+8
Child in Need of Services/Supervision	1	\Leftrightarrow		0
Custody and Visitation	141	▼	-17.1%	-29
Delinquency	32	▼	+14.3%	+4

* Compared to same time period as previous year

** Case Type Categories are defined in the 2017 Virginia Judicial Workload Assessment

CPSS - JCMS CASELOAD STATISTICS OF THE JUVENILE & DOM		Clarke		
January 2024 thru December 2024 Filings (Compared to January 2	023 thru December 2023)		District: 26	FIPS: 043
Juvenile Miscellaneous	8		+33.3%	+2
New to Workload Study	13	\Leftrightarrow		0
Other	80		+21.2%	+14
Protective Orders	21		+10.5%	+2
Support	57		-17.4%	-12
Traffic	20		+100.0%	+10
GRAND TOTAL	488		1.0%	+5

* Compared to same time period as previous year

** Case Type Categories are defined in the 2017 Virginia Judicial Workload Assessment

January 2024 thru December 2024 Filings (Compared to January 2023 thru December 2023)



Filings by Division & Code

2023

Division	Case Type Description	Code	Summary	Change	% Change	Absolute Change
Adult	Misdemeanor	СМ	400		+29.4%	+91
Addit	Civil Support	VS	371	•	-5.4%	-21
	Show Cause	SC	367	▼	+0.5%	+2
	Other	ОТ	239		+3.9%	+9
	Family Abuse - Protective Order	FP	138	A	+6.2%	+8
	Felony	CF	66		+11.9%	+7
	Capias	CA	61	•	-34.4%	-32
	Remand Support	RS	48	•	-11.1%	-6
	Violation of Protective Order	PV	14	•	-6.7%	-1
	Motion - Protective Order	MP	13	▲	+18.2%	+2
	Non-Family Abuse Protective Order	AP	6	•	-14.3%	-1
	Protective Order	PC	4	•	-42.9%	-3
	Restricted License for Non-Support	SL	1	La construction de la constructi	-	+1
	Violation Family Abuse Protective Order	PS	1	\Leftrightarrow		-
	Total		1,729		3.3%	+56
Juvenile	Custody Visitation	CV	1,256	▼	-6.6%	-89
uverme	Misdemeanor	DM	228		+20.0%	+38
	Traffic	т	121	A	+19.8%	+20
	Remand Visitation	RV	83	•	-6.7%	-6
	Remand Custody	RC	81	•	-2.4%	-2
	Paternity	РТ	42		+7.7%	+3
	Felony	DF	40		+29.0%	+9
	Status	ST	32	•	-17.9%	-7
	Foster Care Review	FC	30	▼	-23.1%	-9
	Abuse and Neglect	AN	26	•	-50.0%	-26
	Special Immigrant Juvenile Status	SI	24	\Leftrightarrow		
	Truancy	TR	22	•	-35.3%	-12
	Permanency Planning	PH	20	•	-35.5%	-11
	Motion - Protective Order	MP	18	\leftrightarrow	00.070	-
	Initial Foster Care	IF	15		+15.4%	+2
	Civil Violation	CI	13		+85.7%	+6
	Terminate Parental Rights	TP	12		+9.1%	+1
	Temporary Detention Order	TD	8	—	-52.9%	-9
	Emergency Custody Order	EC	7	• •	-30.0%	-3
	Non-Family Abuse Protective Order	AP	7	• •	-53.3%	-8
	Family Abuse - Protective Order	FP	4		+100.0%	+2
	Other	OT	4	-	-42.9%	-3
	Child In Need of Services	CS	4		-75.0%	-3
	Show Cause	SC	1		-75.0%	 +1
			1	•	-66.7%	
	Voluntary Continuing Services and Support Agree Child at Risk		1			-2
		RI	0	<u> </u>	-100.0%	-1
	Emancipation	EP	0		-100.0%	-1
	Qualified Residential Treatment	QR	<u>()</u>	•	-100.0% - 5.1%	-3
	Total		2,096			-113
	GRAND TOTAL		3,825	▼	-1.5%	-57

* Compared to same time period as previous year

** Case Type Categories are defined in the 2017 Virginia Judicial Workload Assessment

The data reported reflect the case management system. The case types reported may not necessitate judicial involvement. 3/5/2025 1:02:45PM

Frederick

District: 26 FIPS: 069

January 2024 thru December 2024 Filings (Compared to January 2023 thru December 2023)

Frederick District: 26 FIPS: 069

Filings by Major Case Category**				
Category	Summary	Change	% Change	Absolute Change
Adult Criminal	828	▼	+11.6%	+86
Child Dependency	104	•	-32.0%	-49
Child in Need of Services/Supervision	23	▼	-39.5%	-15
Custody and Visitation	1,298		-6.2%	-86
Delinquency	269	A	+21.7%	+48
Juvenile Miscellaneous	32	▼	-20.0%	-8
New to Workload Study	37		+19.4%	+6
Other	470		-4.1%	-20
Protective Orders	186		+1.6%	+3
Support	457		-8.4%	-42
Traffic	121		+19.8%	+20
GRAND TOTAL	3,825	•	-1.5%	-57

* Compared to same time period as previous year

January 2024 thru December 2024 Filings (Compared to January 2023 thru December 2023)



Filings by Division & Code

Division	Case Type Description	Code	Summary	Change	% Change	Absolute Change
Adult	Misdemeanor	СМ	191		+24.0%	+37
Auun	Civil Support	VS	125	▼	-3.1%	-4
	Show Cause	SC	124	•	-15.6%	-23
	Other	ОТ	113	A	-1.7%	-2
	Family Abuse - Protective Order	FP	63	•	-20.3%	-16
	Felony	CF	60	•	-4.8%	-3
	Capias	CA	39	•	-39.1%	-25
	Motion - Protective Order	MP	13	•	-43.5%	-10
	Non-Family Abuse Protective Order	AP	3	•	-50.0%	-3
	Remand Support	RS	3		+50.0%	+1
	Restricted License for Non-Support	SL	1		-	+1
	Violation of Protective Order	PV	1		-	+1
	Total		736	•	-5.9%	-46
Juvenile	Custody Visitation	CV	532	•	-14.3%	-89
Juvenne	Misdemeanor	DM	54	▼	-30.8%	-24
	Traffic	Т	49	•	-43.7%	-38
	Status	ST	38	A	+2.7%	+1
	Permanency Planning	PH	30	•	-11.8%	-4
	Foster Care Review	FC	23	•	-8.0%	-2
	Initial Foster Care	IF	13		+8.3%	+1
	Show Cause	SC	13	•	-7.1%	-1
	Abuse and Neglect	AN	11	•	-31.3%	-5
	Paternity	PT	10	•	-28.6%	-4
	Truancy	TR	10		+150.0%	+6
	Felony	DF	9		+12.5%	+1
	Terminate Parental Rights	ТР	8	•	-50.0%	-8
	Non-Family Abuse Protective Order	AP	7	▼	-22.2%	-2
	Motion - Protective Order	MP	6		+50.0%	+2
	Capias	CA	5		-	+5
	Remand Custody	RC	5		-	+5
	Remand Visitation	RV	5		-	+5
	Voluntary Continuing Services and Support A	green VA	5		+25.0%	+1
	Child In Need of Services	CS	4	▼	-20.0%	-1
	Other	ОТ	3	•	-25.0%	-1
	Emergency Custody Order	EC	2	•	-33.3%	-1
	Entrustment	ET	2		-	+2
	Family Abuse - Protective Order	FP	1		-	+1
	Special Immigrant Juvenile Status	SI	1		-	+1
	Temporary Detention Order	TD	1		-	+1
	Emancipation	EP	0	•	-100.0%	-1
	Qualified Residential Treatment	QR	0	•	-100.0%	-2
	Relief of Custody	CR	0 0	•	-100.0%	-2
	Total		847	•	-15.3%	-153
	GRAND TOTAL		1,583	•	-11.2%	-199

* Compared to same time period as previous year

** Case Type Categories are defined in the 2017 Virginia Judicial Workload Assessment

The data reported reflect the case management system. The case types reported may not necessitate judicial involvement. 3/5/2025 1:02:45PM

Page

January 2024 thru December 2024 Filings (Compared to January 2023 thru December 2023)


Filings by Major Case Category**				
Category	Summary	Change	% Change	Absolute Change
Adult Criminal	368		-0.3%	-1
Child Dependency	92	A	-17.1%	-19
Child in Need of Services/Supervision	14		+55.6%	+5
Custody and Visitation	542	•	-14.6%	-93
Delinquency	81		-19.0%	-19
Juvenile Miscellaneous	38	\blacksquare		0
New to Workload Study	1	A	-	+ 1
Other	132		+6.5%	+8
Protective Orders	93	A	-23.1%	-28
Support	173		-8.0%	-15
Traffic	49	•	-43.7%	-38
GRAND TOTAL	1,583	▼	-11.2%	-199

* Compared to same time period as previous year

January 2024 thru December 2024 Filings (Compared to January 2023 thru December 2023)

Rockingham

District: 26 FIPS: 165



Filings by Division & Code

Division	Case Type Description	Code	Summary	Change	% Change	Absolute Change
Adult	Misdemeanor	CM	614	•	-9.8%	-67
Addit	Civil Support	VS	574	A	+7.7%	+41
	Show Cause	SC	550	A	+39.2%	+155
	Other	ΟΤ	412		-0.5%	-2
	Felony	CF	273	•	-8.4%	-25
	Family Abuse - Protective Order	FP	264	▼	-2.2%	-6
	Capias	CA	152	▼	-6.2%	-10
	Motion - Protective Order	MP	28	•	-30.0%	-12
	Remand Support	RS	25	•	-24.2%	-8
	Non-Family Abuse Protective Order	AP	15		+25.0%	+3
	Violation of Protective Order	PV	14	•	-51.7%	-15
	Violation Family Abuse Protective Order	PS	8	A	+300.0%	+6
	Bond Forfeiture	BF	1	\Leftrightarrow		_
	Return of Desposit (Bondsman)	RD	1		-	+1
	Restricted License for Non-Support	SL	0	•	-100.0%	-6
	Total		2,931		1.9%	+55
		CV			-0.6%	-10
Juvenile	Custody Visitation		1,557			
	Misdemeanor	DM	419		-0.9%	-4
	Traffic	Т	301	_	-7.4%	-24
	Abuse and Neglect	AN	236	•	-10.9%	-29
	Motion - Protective Order	MP	137		+59.3%	+51
	Permanency Planning	PH	134		+0.8%	+1
	Felony	DF	97	A	+34.7%	+25
	Foster Care Review	FC	90		+8.4%	+7
	Initial Foster Care	IF	70		+89.2%	+33
	Special Immigrant Juvenile Status	SI	69		+4.5%	+3
	Paternity	PT	67		+15.5%	+9
	Terminate Parental Rights	TP	55		+12.2%	+6
	Entrustment	ET	52		+100.0%	+26
	Remand Custody	RC	50	▼	-27.5%	-19
	Truancy	TR	47	▲	+2.2%	+1
	Remand Visitation	RV	46	▼	-31.3%	-21
	Show Cause	SC	38	▼	-13.6%	-6
	Status	ST	27	•	-18.2%	-6
	Non-Family Abuse Protective Order	AP	23		+76.9%	+10
	Voluntary Continuing Services and Support Agree		20		+42.9%	+6
	Child In Need of Services	CS	18		+5.9%	+1
	Civil Violation	CI	11	•	-47.6%	-10
	Temporary Detention Order	TD	7	T	-12.5%	-1
	Capias	CA	5		+150.0%	+3
	Other	ОТ	5	-	+150.0%	+3
	Relief of Custody	CR	5	-	-66.7%	-10
	Emergency Custody Order	EC	4	•	-20.0%	-1
		FP	4		-20.076	
	Family Abuse - Protective Order Mental Commitment	MC	1	$\stackrel{\blacktriangle}{\leftrightarrow}$	-	+1
			1		100.00/	-
	Juvenile Support	JS	0	_	-100.0%	-1
	Qualified Residential Treatment	QR	0	<u> </u>	-100.0%	-11
	Restoration of Parental Rights Total	RR	0	•	-100.0% 0.9%	-1 + 32
	Lotal		· · · · · · · · · · · · · · · · · · ·		0.9%	T 4.7
	Total	_	5,592		0.070	192

* Compared to same time period as previous year

** Case Type Categories are defined in the 2017 Virginia Judicial Workload Assessment

January 2024 thru December 2024 Filings (Compared to January 2023 thru December 2023)

District: 26 FIPS: 165

Filings by Major Case Category**

Category	Summary	Change	% Change	Absolute Change
Adult Criminal	1,305		-4.7%	-65
Child Dependency	662		+4.6%	+29
Child in Need of Services/Supervision	70	•	-7.9%	-6
Custody and Visitation	1,624		-0.1%	-1
Delinquency	554		+4.9%	+26
Juvenile Miscellaneous	27	•	-18.2%	-6
New to Workload Study	80	•	-8.0%	-7
Other	551	A	-8.2%	-49
Protective Orders	468	A	+11.2%	+47
Support	881	▼	+19.4%	+143
Traffic	301	▼	-7.4%	-24
GRAND TOTAL	6,523		1.4%	+87

* Compared to same time period as previous year

January 2024 thru December 2024 Filings (Compared to January 2023 thru December 2023)



Filings by Division & Code

Division	Case Type Description	Code	Summary	Change	% Change	Absolute Change
	Show Cause	SC	242		-19.3%	-58
Adult	Civil Support	VS	237		+9.7%	+21
	Misdemeanor	CM	233		-10.4%	-27
	Other	OT	165	•	-13.2%	-25
	Felony	CF	148		+34.5%	+38
	Family Abuse - Protective Order	FP	84	-	-7.7%	-7
	Capias	CA	70		-17.6%	-15
	Motion - Protective Order	MP	25		+13.6%	+3
	Remand Support	RS	12	-	-14.3%	-2
	Non-Family Abuse Protective Order	AP	11	V	-8.3%	-1
	Violation of Protective Order	PV	9		+125.0%	+5
	Restricted License for Non-Support	SL		\leftrightarrow	+125.0%	+3
		EC	4			+3
	Emergency Custody Order	EC	4 242	_	-5.0%	-65
	Total Custody Visitation	CV	1,243 923	¥	-4.0%	-38
uvenile	Misdemeanor	DM	153	•	-12.6%	-22
	Show Cause	SC	56		+1.8%	+1
	Traffic	T	51	-	-10.5%	-6
	Status	ST			-28.1%	-16
	Felony	DF	41 39		+77.3%	+17
	Remand Custody				+77.5%	+17
	Remand Visitation	RC	33		+3.1%	+ 1
		RV	33			
	Abuse and Neglect	AN	32		+28.0%	+7
	Truancy	TR	32	•	-8.6%	-3 +5
	Permanency Planning	PH	29		+20.8%	
	Child In Need of Services	CS	28	<u> </u>	-36.4%	-16
	Paternity	PT	23		-11.5%	-3
	Motion - Protective Order	MP	14	<u> </u>	+133.3%	+8
	Foster Care Review	FC	12	•	-29.4%	-5
	Non-Family Abuse Protective Order	AP	12		+500.0%	+10
	Initial Foster Care	IF	7	•	-22.2%	-2
	Special Immigrant Juvenile Status	SI	7	•	-12.5%	-1
	Temporary Detention Order	TD	6	•	-40.0%	-2
	Terminate Parental Rights	TP	6		+500.0%	+ 5
	Civil Violation	CI	4	•	-76.5%	-13
	Other	ОТ	4		-	+4
	Relief of Custody	CR	4		+33.3%	+ 1
	Emergency Custody Order	EC	3		+50.0%	+ 1
	Entrustment	ET	2		-66.7%	-2
	Voluntary Continuing Services and Suppor	t Agreen VA	2	•	-33.3%	-1
	Capias	CA	1	A	-	+1
	Child at Risk	RI	1	A	-	+1
	Emancipation	EP	1		-	+1
	Juvenile Support	JS	0	▼	-100.0%	- 1
	Qualified Residential Treatment	QR	0	▼	-100.0%	-2
	Restoration of Parental Rights	RR	0	▼	-100.0%	-1
	Total		1,559	•	-4.5%	-74
	-					

* Compared to same time period as previous year

** Case Type Categories are defined in the 2017 Virginia Judicial Workload Assessment

The data reported reflect the case management system. The case types reported may not necessitate judicial involvement. 3/5/2025 1:02:45PM

Shenandoah

FIPS: 171

District: 26

January 2024 thru December 2024 Filings (Compared to January 2023 thru December 2023)

Shenandoah


District: 26 FIPS: 171

Filings by Major Case Category**				
Category	Summary	Change	% Change	Absolute Change
Adult Criminal	621		-11.0%	-77
Child Dependency	95		+5.6%	+5
Child in Need of Services/Supervision	74		-15.9%	-14
Custody and Visitation	946	•	-4.2%	-41
Delinquency	235	A	-3.3%	-8
Juvenile Miscellaneous	42		-26.3%	-15
New to Workload Study	11	•	-56.0%	-14
Other	259		-7.8%	-22
Protective Orders	146		+9.8%	+13
Support	322		+14.2%	+40
Traffic	51	•	-10.5%	-6
GRAND TOTAL	2,802	V	-4.7%	-139

* Compared to same time period as previous year

January 2024 thru December 2024 Filings (Compared to January 2023 thru December 2023)

District: 26 FIPS: 187



Filings by Division & Code

Division	Case Type Description	Code	Summary	Change	% Change	Absolute Change
Adult	Civil Support	VS	217		+2.4%	+5
Addit	Misdemeanor	CM	217		+17.9%	+33
	Show Cause	SC	208		-1.4%	-3
	Felony	CF	169		+30.0%	+39
	Other	ОТ	160		-3.6%	-6
	Family Abuse - Protective Order	FP	91	•	-1.1%	-1
	Capias	CA	76		+26.7%	+16
	Motion - Protective Order	MP	19		+11.8%	+2
	Remand Support	RS	17	•	-34.6%	-9
	Violation of Protective Order	PV	14		+100.0%	+7
	Non-Family Abuse Protective Order	AP	5	\Leftrightarrow		-
	Restricted License for Non-Support	SL	3		-	+3
	Bond Forfeiture	BF	1	\Leftrightarrow		-
	Total		1,197		7.7%	+86
	Custody Visitation	CV	790	•	-10.1%	-89
Juvenile	Misdemeanor	DM	262		+43.2%	+79
	Permanency Planning	PH	72		+323.5%	+55
	Traffic	Т	67		+26.4%	+14
	Status	ST	58	T	+52.6%	+20
	Remand Custody	RC	47		-16.1%	-9
	Remand Visitation	RV	46	• •	-25.8%	-16
	Truancy	TR	36	Å	+9.1%	+3
	Show Cause	SC	30		+87.5%	+14
	Paternity	PT	28	-	-6.7%	-2
	Terminate Parental Rights	TP	20	•	+1,100.0%	+22
	Foster Care Review	FC	24		-32.4%	-11
	Initial Foster Care	IF	23	÷.	-32.3%	-10
		DF		•	-50.0%	
	Felony		14			-14
	Non-Family Abuse Protective Order	AP	14	_	+16.7%	+2
	Abuse and Neglect	AN	12	•	-58.6%	-17
	Child In Need of Services	CS	8		+33.3%	+2
	Temporary Detention Order	TD	7		+40.0%	+2
	Emergency Custody Order	EC	5	\Leftrightarrow	22.20(-
	Relief of Custody	CR	4		+33.3%	+1
	Special Immigrant Juvenile Status	SI	4	\Leftrightarrow		-
	Civil Violation	CI	2		-81.8%	-9
	Voluntary Continuing Services and Support Agreer		2	•	-33.3%	-1
	Capias	CA	1	•	-50.0%	-1
	Child at Risk	RI	11	\Leftrightarrow		-
	Motion - Protective Order	MP	1	•	-90.9%	-10
	Other	ОТ	1		-	+1
	Qualified Residential Treatment	QR	0	▼	-100.0%	-1
	Total		1,580		1.6%	+25
	GRAND TOTAL		2,777		4.2%	+111

* Compared to same time period as previous year

** Case Type Categories are defined in the 2017 Virginia Judicial Workload Assessment

January 2024 thru December 2024 Filings (Compared to January 2023 thru December 2023)

District: 26 FIPS: 187

Warren

Filings by Major Case Category**				
Category	Summary	Change	% Change	Absolute Change
Adult Criminal	584		+10.4%	+55
Child Dependency	159	A	+31.4%	+38
Child in Need of Services/Supervision	44		+12.8%	+5
Custody and Visitation	818	▼	-10.0%	-91
Delinquency	307	A	+34.1%	+78
Juvenile Miscellaneous	58	▼	+52.6%	+20
New to Workload Study	6	▼	-60.0%	-9
Other	283	A	-11.6%	-37
Protective Orders	130	▼	-5.1%	-7
Support	321		+16.3%	+45
Traffic	67		+26.4%	+14
GRAND TOTAL	2,777	A	4.2%	+111

* Compared to same time period as previous year

January 2024 thru December 2024 Filings (Compared to January 2023 thru December 2023)



Filings by Division & Code

Division	Case Type Description	Code	Summary	Change	% Change	Absolute Change
Adult	Misdemeanor	СМ	289	A	+20.9%	+50
	Other	ОТ	209		+11.2%	+21
	Show Cause	SC	169		-11.1%	-21
	Civil Support	VS	161	A	+13.4%	+19
	Felony	CF	78		+21.9%	+14
	Family Abuse - Protective Order	FP	60	▼	-23.1%	-18
	Capias	CA	51		-26.1%	-18
	Protective Order	PC	17	▼	-32.0%	-8
	Violation of Protective Order	PV	14		+27.3%	+3
	Motion - Protective Order	MP	9	▼	-10.0%	-1
	Remand Support	RS	8		+33.3%	+2
	Non-Family Abuse Protective Order	AP	2	▼	-71.4%	-5
	Restricted License for Non-Support	SL	2		-	+2
	Violation Family Abuse Protective Order	PS	0	▼	-100.0%	-1
	Total		1,069		3.8%	+39
Juvenile	Custody Visitation	CV	565	•	-11.6%	-74
Juvenne	Misdemeanor	DM	209		+15.5%	+28
	Traffic	Т	55	▼	-11.3%	-7
	Abuse and Neglect	AN	51		+2.0%	+1
	Felony	DF	45	A	+21.6%	+8
	Status	ST	31		+55.0%	+11
	Permanency Planning	PH	24		+50.0%	+8
	Truancy	TR	24	•	-4.0%	-1
	Foster Care Review	FC	22	▼	-21.4%	-6
	Special Immigrant Juvenile Status	SI	19	•	-29.6%	-8
	Civil Violation	CI	16		+77.8%	+7
	Paternity	PT	16	T	-68.6%	-35
	Emergency Custody Order	EC	13	· · · · · · · · · · · · · · · · · · ·	-13.3%	-2
	Initial Foster Care	IF	13	•	-23.5%	-4
	Temporary Detention Order	TD	12	· · · · · · · · · · · · · · · · · · ·	-14.3%	-2
	Terminate Parental Rights	TP	10		-28.6%	-4
	Motion - Protective Order	MP	9	· · · · · · · · · · · · · · · · · · ·	-52.6%	-10
	Remand Custody	RC	9	Å	+28.6%	+2
	Remand Visitation	RV	9		+28.6%	+2
	Child In Need of Services	CS	4		120.070	+4
	Non-Family Abuse Protective Order	AP	4	-	-75.0%	-12
	Show Cause	SC	4		-73.076	-12
	Voluntary Continuing Services and Support Agree				+100.0%	+4
		OT	4			+2
	Other		3	A	+200.0%	
	Capias	CA	1	<u> </u>	-	+1
	Entrustment	ET	0	•	-100.0% - 6.9%	-2
	Total		1,172			-87
	GRAND TOTAL		2,241	•	-2.1%	-48

* Compared to same time period as previous year

** Case Type Categories are defined in the 2017 Virginia Judicial Workload Assessment

The data reported reflect the case management system. The case types reported may not necessitate judicial involvement. 3/5/2025 1:02:45PM

FIPS: 840

District: 26

January 2024 thru December 2024 Filings (Compared to January 2023 thru December 2023)

Winchester

District: 26 FIPS: 840

Filings by Major Case Category**				
Category	Summary	Change	% Change	Absolute Change
Adult Criminal	556	▼	-0.2%	-1
Child Dependency	124	•	-3.9%	-5
Child in Need of Services/Supervision	28		+12.0%	+3
Custody and Visitation	581	▼	-15.8%	-109
Delinquency	259		+18.8%	+41
Juvenile Miscellaneous	31		+55.0%	+11
New to Workload Study	35		-2.8%	-1
Other	263		+10.5%	+25
Protective Orders	84	▼	-35.4%	-46
Support	225		+22.3%	+41
Traffic	55	•	-11.3%	-7
GRAND TOTAL	2,241	•	-2.1%	-48

* Compared to same time period as previous year

January 2024 thru December 2024 Filings (Compared to January 2023 thru December 2023)



Filings by Division & Code

Division	Case Type Description	Code	Summary	Change	% Change	Absolute Change
Adult	Misdemeanor	CM	35		+45.8%	+11
Auun	Civil Support	VS	21		+61.5%	+8
	Felony	CF	20	•	-23.1%	-6
	Other	ОТ	16	•	-36.0%	-9
	Show Cause	SC	13		-18.8%	-3
	Family Abuse - Protective Order	FP	7	▼	-53.3%	-8
	Capias	CA	2		+100.0%	+1
	Motion - Protective Order	MP	2		-	+2
	Bond Forfeiture	BF	1	\Leftrightarrow		-
	Non-Family Abuse Protective Order	AP	1		-	+1
	Restricted License for Non-Support	SL	1		-	+1
	Total		119	•	-1.7%	-2
Juvenile	Custody Visitation	CV	76		+5.6%	+4
Juvenne	Misdemeanor	DM	9	A	+80.0%	+4
	Status	ST	7	A	+600.0%	+6
	Abuse and Neglect	AN	5	\Leftrightarrow		-
	Motion - Protective Order	MP	4	A	-	+4
	Felony	DF	3	▼	-62.5%	-5
	Initial Foster Care	IF	3		+200.0%	+2
	Traffic	Т	3	▼	-81.3%	-13
	Permanency Planning	PH	2	\Leftrightarrow		-
	Show Cause	SC	2		-	+2
	Voluntary Continuing Services and Suppo	ort Agreen VA	2	A	-	+2
	Foster Care Review	FC	1	▼	-75.0%	-3
	Entrustment	ET	0	•	-100.0%	-1
	Paternity	PT	0	•	-100.0%	-1
	Qualified Residential Treatment	QR	0	▼	-100.0%	-1
	Temporary Detention Order	TD	0	•	-100.0%	-3
	Terminate Parental Rights	ТР	0	•	-100.0%	-1
	Total		117	•	-3.3%	-4
			236		-2.5%	-6

Filings by Major Case Category**

Summary	Change	% Change	Absolute Change
67		+19.6%	+11
13	A	-13.3%	-2
2		-	+2
76	▼	+4.1%	+3
12		-7.7%	-1
7		+600.0%	+6
16	•	-42.9%	-12
14	A	-6.7%	-1
26		+4.0%	+1
3	▼	-81.3%	-13
236	•	-2.5%	-6
	67 13 2 76 12 7 16 14 26 3	67 ▲ 13 ▲ 2 ▲ 76 ▼ 12 ▲ 7 ▲ 16 ▼ 14 ▲ 26 ▲ 3 ▼	$\begin{array}{c c c c c c c c c c c c c c c c c c c $

* Compared to same time period as previous year

** Case Type Categories are defined in the 2017 Virginia Judicial Workload Assessment

The data reported reflect the case management system. The case types reported may not necessitate judicial involvement. 3/5/2025 1:02:45PM

District: 27

* Compared to same time period as previous year

** Case Type Categories are defined in the 2017 Virginia Judicial Workload Assessment

January 2024 thru December 2024 Filings (Compared to January 2023 thru December 2023)



Filings by Division & Code

Division	Case Type Description	Code	Summary	Change	% Change	Absolute Change
Adult	Show Cause	SC	147		+5.0%	+7
Auun	Misdemeanor	CM	140	•	-23.5%	-43
	Other	ОТ	123	▼	-21.7%	-34
	Civil Support	VS	120		-4.8%	-6
	Family Abuse - Protective Order	FP	66	•	-22.4%	-19
	Felony	CF	63		+80.0%	+28
	Capias	CA	50		-28.6%	-20
	Motion - Protective Order	MP	6	•	-50.0%	-6
	Remand Support	RS	5	•	-86.8%	-33
	Violation of Protective Order	PV	5		-64.3%	-9
	Non-Family Abuse Protective Order	AP	4	▼	-42.9%	-3
	Restricted License for Non-Support	SL	0	•	-100.0%	-1
	Total		729	•	-16.0%	-139
Juvenile	Custody Visitation	CV	576	•	-2.0%	-12
	Misdemeanor	DM	63		+31.3%	+15
	Traffic	Т	63		-20.3%	-16
	Motion - Protective Order	MP	45		+45.2%	+14
	Abuse and Neglect	AN	44		+238.5%	+31
	Permanency Planning	PH	25	•	-34.2%	-13
	Status	ST	25	•	-35.9%	-14
	Foster Care Review	FC	24		-27.3%	-9
	Terminate Parental Rights	ТР	15		+275.0%	+11
	Initial Foster Care	IF	14		+100.0%	+7
	Paternity	PT	13	•	-27.8%	-5
	Relief of Custody	CR	11		+83.3%	+5
	Remand Custody	RC	10	•	-85.9%	-61
	Remand Visitation	RV	10	•	-84.4%	-54
	Felony	DF	9	•	-40.0%	-6
	Truancy	TR	7		+75.0%	+3
	Temporary Detention Order	TD	5	•	-50.0%	-5
	Voluntary Continuing Services and Support		4	\Leftrightarrow		-
	Other	ОТ	3		-	+3
	Show Cause	SC	2	\Leftrightarrow		-
	Emergency Custody Order	EC	1	\Leftrightarrow		-
	Entrustment	ET	1	•	-66.7%	-2
	Family Abuse - Protective Order	FP	1	A	-	+1
	Non-Family Abuse Protective Order	AP	1	\Leftrightarrow		-
	Capias	CA	0	•	-100.0%	-1
	Child In Need of Services	CS	0		-100.0%	-1
	Civil Violation	CI	0	▼	-100.0%	-1
	Emancipation	EP	0	•	-100.0%	-1
	Qualified Residential Treatment	QR	0		-100.0%	-6
	Special Immigrant Juvenile Status	SI	0	•	-100.0%	-2
	Total		972	•	-10.9%	-119
	GRAND TOTAL		1,701	•	-13.2%	-258

* Compared to same time period as previous year

** Case Type Categories are defined in the 2017 Virginia Judicial Workload Assessment

The data reported reflect the case management system. The case types reported may not necessitate judicial involvement. 3/5/2025 1:02:45PM

District: 27


January 2024 thru December 2024 Filings (Compared to January 2023 thru December 2023)

Filings by Major Case Category**				
Category	Summary	Change	% Change	Absolute Change
Adult Criminal	337	•	-19.2%	-80
Child Dependency	138		+21.1%	+24
Child in Need of Services/Supervision	7	▼	+40.0%	+2
Custody and Visitation	589	•	-2.8%	-17
Delinquency	74	▼	+12.1%	+8
Juvenile Miscellaneous	25	▼	-37.5%	-15
New to Workload Study	0	•	-100.0%	-3
Other	157	A	-54.0%	-184
Protective Orders	123	A	-9.6%	-13
Support	188		+23.7%	+36
Traffic	63	•	-20.3%	-16
GRAND TOTAL	1,701	•	-13.2%	-258

* Compared to same time period as previous year

January 2024 thru December 2024 Filings (Compared to January 2023 thru December 2023)





Filings by Division & Code

Division	Coso Tumo Description	Codo	Contractor	Character	0/ 61	Alexalute Chara
Division	Case Type Description	Code	Summary	Change	% Change	Absolute Change
Adult	Civil Support	VS	58		+5.5%	+3
	Misdemeanor	CM	58	A	+3.6%	+2
	Other	ОТ	57	A	+3.6%	+2
	Show Cause	SC	42	▲	+7.7%	+3
	Felony	CF	23	<u> </u>	+187.5%	+15
	Family Abuse - Protective Order	FP	21	•	-16.0%	-4
	Motion - Protective Order	MP	13	•	+8.3%	+1
	Remand Support	RS	8		-27.3%	-3 -2
	Capias	CA			-66.7%	-2
	Non-Family Abuse Protective Order	AP	0	•	-100.0%	
	Total		281		4.9%	+13
Juvenile	Custody Visitation	CV	252		+7.2%	+17
	Traffic	Т	46		+84.0%	+21
	Misdemeanor	DM	27		+17.4%	+4
	Abuse and Neglect	AN	22		-12.0%	-3
	Remand Custody	RC	19		+5.6%	+1
	Remand Visitation	RV	19	A	+5.6%	+1
	Motion - Protective Order	MP	18	▲	+157.1%	+11
	Felony	DF	14		+600.0%	+12
	Terminate Parental Rights	TP	12	_	+200.0%	+8
	Foster Care Review	FC	9		-30.8%	-4
	Permanency Planning	PH	9	<u> </u>	-40.0%	-6
	Initial Foster Care	IF	5	•	-28.6%	-2
	Temporary Detention Order	TD	5	A	+25.0%	+1
	Special Immigrant Juvenile Status	SI	4		-	+4
	Status	ST	4	•	-73.3%	-11
	Emergency Custody Order	EC	3	•	-	+3 -2
	Paternity	PT	2		-50.0%	
	Civil Violation	CI	1		-80.0%	-4
	Entrustment	ET	1		-	+1
	Non-Family Abuse Protective Order	AP	1	\leftrightarrow		-
	Other Delief of Costado	OT	1	\Leftrightarrow		-
	Relief of Custody	CR	1	•	100.00(+1
	Emancipation	EP	0		-100.0%	-1
	Qualified Residential Treatment	QR	0	<u> </u>	-100.0%	-1
	Show Cause	SC	0		-100.0%	-1
	Truancy		0		-100.0%	
	Voluntary Continuing Services and Suppo		0	▼	-100.0% 10.2%	-4
	Total		475			+44
	GRAND TOTAL		756		8.2%	+57

Filings by Major Case Category**

Category	Summary	Change	% Change	Absolute Change
Adult Criminal	98		+2.1%	+2
Child Dependency	59	A	-14.5%	-10
Child in Need of Services/Supervision	0	•	-100.0%	-2
Custody and Visitation	254	•	+6.3%	+15

* Compared to same time period as previous year

** Case Type Categories are defined in the 2017 Virginia Judicial Workload Assessment

CPSS - JCMS CASELOAD STATISTICS OF THE JUVENILE & DOMESTIC RELATIONS DISTRICT COURTS January 2024 thru December 2024 Filings (Compared to January 2023 thru December 2023)			District: 27	Floyd FIPS: 063
Delinquency	41		+57.7%	+15
Juvenile Miscellaneous	4	•	-75.0%	-12
New to Workload Study	5			0
Other	112		+4.7%	+5
Protective Orders	53	A	+8.2%	+4
Support	84	A	+29.2%	+19
Traffic	46	A	+84.0%	+21
GRAND TOTAL	756		8.2%	+57

* Compared to same time period as previous year

** Case Type Categories are defined in the 2017 Virginia Judicial Workload Assessment

January 2024 thru December 2024 Filings (Compared to January 2023 thru December 2023)



Filings by Division & Code

Division	Case Type Description	Code	Summary	Change	% Change	Absolute Change
	Other	OT	50mmary 74	change	+13.8%	Absolute Change
Adult	Misdemeanor	CM	66		-32.7%	-32
	Civil Support	VS	63		+70.3%	+26
	Show Cause	SC	57	—	+3.6%	+2
	Felony	CF	28	•	-3.4%	- 1
	Family Abuse - Protective Order	FP	18	• •	-18.2%	-2
	Capias	CA	8	V	-66.7%	-16
	Violation of Protective Order	PV	4	\Leftrightarrow	00.770	
	Non-Family Abuse Protective Order	AP	3		_	+3
	Emergency Custody Order	EC	2	—	_	+2
	Motion - Protective Order	MP	2	-	-80.0%	-8
	Protective Order	PC	1			+1
	Total		326	—	-5.2%	-18
Juvenile	Custody Visitation	CV	168	A	+23.5%	+32
Juvenne	Misdemeanor	DM	56		+51.4%	+19
	Permanency Planning	PH	33		+26.9%	+7
	Abuse and Neglect	AN	30		+57.9%	+11
	Terminate Parental Rights	ТР	27	A	+170.0%	+17
	Traffic	Т	16	•	-42.9%	-12
	Foster Care Review	FC	13	•	-53.6%	-15
	Motion - Protective Order	MP	11	\Leftrightarrow		
	Initial Foster Care	IF	8	•	-42.9%	-6
	Temporary Detention Order	TD	6		+200.0%	+4
	Voluntary Continuing Services and Support	Agreen VA	5	A	+150.0%	+3
	Child In Need of Services	CS	4	A	-	+4
	Felony	DF	4		+300.0%	+3
	Non-Family Abuse Protective Order	AP	4	A	-	+4
	Paternity	PT	4		+100.0%	+2
	Truancy	TR	3	A	+50.0%	+1
	Emergency Custody Order	EC	2	A	-	+2
	Special Immigrant Juvenile Status	SI	2		+100.0%	+ 1
	Other	ОТ	1	A	-	+
	Relief of Custody	CR	1	\Leftrightarrow		
	Civil Violation	CI	0	•	-100.0%	-2
	Emancipation	EP	0	•	-100.0%	- 1
	Qualified Residential Treatment	QR	0	•	-100.0%	-2
	Show Cause	SC	0	•	-100.0%	-3
	Status	ST	0	•	-100.0%	-2
	Total		398		19.9%	+66
	GRAND TOTAL		724		7.1%	+48

Filings by Major Case Category**

Category	Summary	Change	% Change	Absolute Change
Adult Criminal	130		-32.6%	-63
Child Dependency	117		+14.7%	+15
Child in Need of Services/Supervision	7		+250.0%	+5
Custody and Visitation	172		+24.6%	+34

* Compared to same time period as previous year

** Case Type Categories are defined in the 2017 Virginia Judicial Workload Assessment

The data reported reflect the case management system. The case types reported may not necessitate judicial involvement. 3/5/2025 1:02:45PM

District: 27


CPSS - JCMS CASELOAD STATISTICS OF THE JUVENILE & DOMESTIC RELATIONS DISTRICT COURTS January 2024 thru December 2024 Filings (Compared to January 2023 thru December 2023)			District: 27	Galax FIPS: 640
Delinquency	60		+46.3%	+19
Juvenile Miscellaneous	0	▼	-100.0%	-3
New to Workload Study	2	⇔	-60.0%	-3
Other	85		+26.9%	+18
Protective Orders	38	A	-11.6%	-5
Support	97		+79.6%	+43
Traffic	16	•	-42.9%	-12
GRAND TOTAL	724		7.1%	+48

* Compared to same time period as previous year

** Case Type Categories are defined in the 2017 Virginia Judicial Workload Assessment

January 2024 thru December 2024 Filings (Compared to January 2023 thru December 2023)

Giles District: 27 FIPS: 071



Filings by Division & Code

Division	Case Type Description	Code	Summary	Change	% Change	Absolute Change
Adult	Show Cause	SC	126		+40.0%	+36
Adult	Civil Support	VS	109	A	+26.7%	+23
	Misdemeanor	CM	73	•	-12.0%	-10
	Other	ОТ	66	A	+20.0%	+11
	Family Abuse - Protective Order	FP	42	•	-14.3%	-7
	Capias	CA	25	A	+56.3%	+9
	Felony	CF	20		-9.1%	-2
	Motion - Protective Order	MP	9	•	-43.8%	-7
	Violation of Protective Order	PV	7	•	-41.7%	-5
	Non-Family Abuse Protective Order	AP	4	A	+100.0%	+2
	Remand Support	RS	3	•	-62.5%	-5
	Bond Forfeiture	BF	1		-	+1
	Violation Family Abuse Protective Order	PS	0	•	-100.0%	-2
	Total		485		10.0%	+44
Juvenile	Custody Visitation	CV	538	•	-3.6%	-20
	Motion - Protective Order	MP	40		+566.7%	+34
	Misdemeanor	DM	28		+16.7%	+4
	Traffic	Т	28		+16.7%	+4
	Permanency Planning	PH	20		+42.9%	+6
	Abuse and Neglect	AN	15		+7.1%	+1
	Felony	DF	14		+40.0%	+4
	Remand Custody	RC	13		-13.3%	-2
	Remand Visitation	RV	12	•	-25.0%	-4
	Relief of Custody	CR	10		+233.3%	+7
	Initial Foster Care	IF	9	_	-10.0%	-1
	Paternity	PT	9	_	-30.8%	-4
	Foster Care Review	FC	8		-46.7%	-7
	Temporary Detention Order	TD	6	<u> </u>	+20.0%	+1
	Terminate Parental Rights	TP	6	•	-33.3%	-3
	Truancy Child Is Need of Consistent	TR	5	A	+25.0%	+1
	Child In Need of Services	CS	4		+33.3%	+1
	Entrustment	ET	4	A	+300.0%	+3
	Non-Family Abuse Protective Order	AP OT	4		+100.0%	+2
	Other Valuaters Continuing Consists and Suprem		4		+300.0%	+3
	Voluntary Continuing Services and Support Family Abuse - Protective Order		2	•	-33.3%	-1
	-	FP	1		-	+1
	Show Cause	SC ST	1	↔	-87.5%	-7
	Status	EC		•	-07.5%	-7 -2
	Emergency Custody Order Qualified Residential Treatment		0	•	-100.0%	-2
	Total	QR	782		<u>-100.0%</u>	+18
	GRAND TOTAL		1,267		5.1%	+62

Filings by Major Case Category**

Category	Summary	Change	% Change	Absolute Change
Adult Criminal	186	A		0
Child Dependency	74		+2.8%	+2

* Compared to same time period as previous year

** Case Type Categories are defined in the 2017 Virginia Judicial Workload Assessment


CPSS - JCMS CASELOAD STATISTICS OF THE JUVENILE & DOMESTIC RELATIONS DISTRICT COURTS January 2024 thru December 2024 Filings (Compared to January 2023 thru December 2023)			District: 27	Giles FIPS: 071
Child in Need of Services/Supervision	9		+28.6%	+2
Custody and Visitation	547	▼	-4.2%	-24
Delinquency	43	A	+22.9%	+8
Juvenile Miscellaneous	2	A	-75.0%	-6
Other	103		+1.0%	+1
Protective Orders	100		+33.3%	+25
Support	175	A	+40.0%	+50
Traffic	28		+16.7%	+4
GRAND TOTAL	1,267		5.1%	+62

* Compared to same time period as previous year

** Case Type Categories are defined in the 2017 Virginia Judicial Workload Assessment

January 2024 thru December 2024 Filings (Compared to January 2023 thru December 2023)

Grayson District: 27 FIPS: 077



Filings by Division & Code

Division	Case Type Description	Code	Summary	Change	% Change	Absolute Change
Adult	Misdemeanor	CM	92	▼	-11.5%	-12
Auun	Show Cause	SC	82		+41.4%	+24
	Civil Support	VS	70	•	-9.1%	-7
	Other	ОТ	64		+220.0%	+44
	Family Abuse - Protective Order	FP	33	•	-61.2%	-52
	Capias	CA	25		+66.7%	+10
	Felony	CF	23	▼	-20.7%	-6
	Remand Support	RS	4		+300.0%	+3
	Violation of Protective Order	PV	4		+300.0%	+3
	Motion - Protective Order	MP	3	▼	-57.1%	-4
	Protective Order	PC	3		+200.0%	+2
	Non-Family Abuse Protective Order	AP	2	•	-33.3%	-1
	Violation Family Abuse Protective Order	PS	1		-	+1
	Bond Forfeiture	BF	0	•	-100.0%	-1
	Total		406	A	1.0%	+4
Juvenile	Custody Visitation	CV	299		+34.7%	+77
Juvenne	Misdemeanor	DM	30	▼	-21.1%	-8
	Permanency Planning	PH	20		+66.7%	+8
	Initial Foster Care	IF	18		+5.9%	+1
	Foster Care Review	FC	17		+70.0%	+7
	Abuse and Neglect	AN	14	▼	-36.4%	-8
	Traffic	Т	12	•	-42.9%	-9
	Felony	DF	9	•	-10.0%	-1
	Motion - Protective Order	MP	7		+600.0%	+6
	Remand Custody	RC	7		+133.3%	+4
	Paternity	PT	5	A	+66.7%	+2
	Terminate Parental Rights	ТР	5	▼	-37.5%	-3
	Civil Violation	CI	4	▼	-20.0%	-1
	Child In Need of Services	CS	3	\Leftrightarrow		-
	Non-Family Abuse Protective Order	AP	3		-	+3
	Status	ST	2		-50.0%	-2
	Temporary Detention Order	TD	2	•	-33.3%	-1
	Capias	CA	1		-	+1
	Emergency Custody Order	EC	1	\Leftrightarrow		_
	Family Abuse - Protective Order	FP	1		-	+1
	Juvenile Support	JS	1		-	+1
	Mental Commitment	MC	1		-	+1
	Protective Order	PC	1		-	+1
	Relief of Custody	CR	1	\Leftrightarrow		-
	Remand Visitation	RV	1	A	_	+1
	Show Cause	SC	1		-	+1
	Special Immigrant Juvenile Status	SI	1	-	_	+1
	Voluntary Continuing Services and Support		1	—	_	+1
	Truancy	TR	0		-100.0%	-1
	Total		468		21.6%	+83
			874		11.1%	+87
	GRAND TOTAL		V / /		11110/	10/

* Compared to same time period as previous year

** Case Type Categories are defined in the 2017 Virginia Judicial Workload Assessment

January 2024 thru December 2024 Filings (Compared to January 2023 thru December 2023)

Grayson District: 27 FIPS: 077


Filings by Major Case Category**				
Category	Summary	Change	% Change	Absolute Change
Adult Criminal	201		+7.5%	+14
Child Dependency	76		+8.6%	+6
Child in Need of Services/Supervision	3	•	-25.0%	-1
Custody and Visitation	304		+35.1%	+79
Delinquency	42		-12.5%	-6
Juvenile Miscellaneous	2	A	-50.0%	-2
New to Workload Study	5			0
Other	80		+185.7%	+52
Protective Orders	49	A	-49.0%	-47
Support	100		+1.0%	+1
Traffic	12	•	-42.9%	-9
GRAND TOTAL	874		11.1%	+87

* Compared to same time period as previous year

January 2024 thru December 2024 Filings (Compared to January 2023 thru December 2023)

Montgomery

District: 27 FIPS: 121



Filings by Division & Code

Division	Cons Trues Description	Carla			04.61	
Division	Case Type Description	Code	Summary	Change	% Change	Absolute Change
Adult	Misdemeanor	CM	467		-2.7%	-13
	Other Show Cause	OT SC	376	•	+9.6% +24.0%	+33
	Show Cause	VS	331		+24.0% -0.6%	+64 -2
	Civil Support	CF	309		-0.6%	+62
	Felony	FP	207		+42.0%	
	Family Abuse - Protective Order		156		+23.6%	+30
	Capias Demand Support	CA RS	41		+35.0%	-18 +7
	Remand Support Motion - Protective Order	MP	27		+35.0%	+7
	Non-Family Abuse Protective Order	AP	19		+46.2%	
			18			+14
	Violation of Protective Order Bond Forfeiture	PV	12		+140.0%	+7
		BF SL	2		-83.3%	+2 -5
	Restricted License for Non-Support	5L	4.000			
	Total		1,966		10.5%	+187
Juvenile	Custody Visitation	CV	959		+12.3%	+105
Javenne	Misdemeanor	DM	207		+1.0%	+2
	Felony	DF	110		+2.8%	+3
	Traffic	Т	82	A	+6.5%	+5
	Remand Custody	RC	80		+90.5%	+38
	Abuse and Neglect	AN	69		+35.3%	+18
	Motion - Protective Order	MP	68		+83.8%	+31
	Remand Visitation	RV	28		+27.3%	+6
	Paternity	PT	23		+187.5%	+15
	Truancy	TR	22		-4.3%	-1
	Non-Family Abuse Protective Order	AP	18		+63.6%	+7
	Temporary Detention Order	TD	16	•	-50.0%	-16
	Initial Foster Care	IF	14		+40.0%	+4
	Civil Violation	CI	13	▼	-13.3%	-2
	Foster Care Review	FC	13	▼	-35.0%	-7
	Permanency Planning	PH	12		+20.0%	+2
	Status	ST	11		+10.0%	+1
	Emergency Custody Order	EC	10	•	-41.2%	-7
	Child In Need of Services	CS	9		+28.6%	+2
	Show Cause	SC	6	A	-64.7%	-11
	Other	ОТ	4	▼	-20.0%	-1
	Special Immigrant Juvenile Status	SI	4	\Leftrightarrow		-
	Terminate Parental Rights	ТР	4	▼	-75.0%	-12
	Voluntary Continuing Services and Support A	green VA	4	▼	-20.0%	-1
	Entrustment	ET	2		-	+2
	Juvenile Support	JS	2		-	+2
	Relief of Custody	CR	2	▼	-77.8%	-7
	Capias	CA	1		-	+1
	Emancipation	EP	1	\Leftrightarrow		-
	Mental Commitment	MC	0	▼	-100.0%	-2
	Total		1,794		1 0.9 %	+177
	GRAND TOTAL		3,760		10.7%	+364

* Compared to same time period as previous year

** Case Type Categories are defined in the 2017 Virginia Judicial Workload Assessment

January 2024 thru December 2024 Filings (Compared to January 2023 thru December 2023)

Montgomery

District: 27 FIPS: 121

Filings by Major Case Category**							
Category	Summary	Change	% Change	Absolute Change			
Adult Criminal	892		+2.2%	+19			
Child Dependency	120	A	-0.8%	-1			
Child in Need of Services/Supervision	32		+6.7%	+2			
Custody and Visitation	982		+13.9%	+120			
Delinquency	323	A	-1.8%	-6			
Juvenile Miscellaneous	12		+9.1%	+1			
New to Workload Study	17	•	-10.5%	-2			
Other	541	▼	+12.0%	+58			
Protective Orders	279		+46.1%	+88			
Support	480		+20.0%	+80			
Traffic	82		+6.5%	+5			
GRAND TOTAL	3,760	A	10.7%	+364			

* Compared to same time period as previous year

January 2024 thru December 2024 Filings (Compared to January 2023 thru December 2023)



Filings by Division & Code

Division	Case Type Description	Code	Summary	Change	% Change	Absolute Change
Adult	Show Cause	SC	274		+24.0%	+53
	Civil Support	VS	260		+19.3%	+42
	Other	ОТ	224	A	-19.1%	-53
	Misdemeanor	CM	223	•	-7.9%	-19
	Felony	CF	165		+43.5%	+5(
	Family Abuse - Protective Order	FP	108	•	-2.7%	-3
	Capias	CA	57	\Leftrightarrow		
	Motion - Protective Order	MP	23	\Leftrightarrow		
	Violation of Protective Order	PV	21	•	-30.0%	-0
	Non-Family Abuse Protective Order	AP	4		+33.3%	+1
	Criminal Support	CS	1		-	+ ^
	Remand Support	RS	1	•	-75.0%	-3
	Total		1,361	A	4.6%	+60
Juvenile	Custody Visitation	CV	727	•	-1.0%	-7
uvenne	Misdemeanor	DM	124	▼	-20.5%	-32
	Traffic	Т	42		+16.7%	+6
	Truancy	TR	25	•	-26.5%	-9
	Child at Risk	RI	23	•	-8.0%	-2
	Foster Care Review	FC	22	▼	-12.0%	-3
	Permanency Planning	PH	22	▼	-46.3%	-19
	Initial Foster Care	IF	20		+11.1%	+2
	Abuse and Neglect	AN	19		+72.7%	+8
	Felony	DF	15	-	-16.7%	-3
	Paternity	PT	15	\Leftrightarrow	10.770	
	Terminate Parental Rights	TP	15		+25.0%	+3
	Motion - Protective Order	MP	14	•	-46.2%	-12
	Voluntary Continuing Services and Suppor				+600.0%	+12
	Child In Need of Services	CS	14		+33.3%	+ 12
			8	•		
	Non-Family Abuse Protective Order	AP	8	•	-63.6%	-14
	Temporary Detention Order	TD	7		-65.0%	-13
	Civil Violation	CI	3	•	-40.0%	-2
	Entrustment	ET	3	A	+50.0%	+1
	Family Abuse - Protective Order	FP	3	_	+50.0%	+1
	Other	ОТ	3	_	-62.5%	-5
	Status	ST	3	•	-25.0%	-1
	Capias	CA	2	A	-	+2
	Emancipation	EP	2	\Leftrightarrow		
	Emergency Custody Order	EC	2	•	-75.0%	-6
	Show Cause	SC	2		-60.0%	-3
	Relief of Custody	CR	1	•	-75.0%	-3
	Remand Custody	RC	1	•	-75.0%	-3
	Remand Visitation	RV	1	•	-75.0%	-3
	Mental Commitment	MC	0	•	-100.0%	-1
	Qualified Residential Treatment	QR	0		-100.0%	-3
	Total		1,146	•	-8.5%	-107
	GRAND TOTAL		2,507	•	-1.8%	-47

* Compared to same time period as previous year

** Case Type Categories are defined in the 2017 Virginia Judicial Workload Assessment

The data reported reflect the case management system. The case types reported may not necessitate judicial involvement. 3/5/2025 1:02:45PM

District: 27 FIPS: 155

January 2024 thru December 2024 Filings (Compared to January 2023 thru December 2023)


Pulaski

Filings by Major Case Category**				
Category	Summary	Change	% Change	Absolute Change
Adult Criminal	593	•	-0.3%	-2
Child Dependency	139		-2.8%	-4
Child in Need of Services/Supervision	33		-17.5%	-7
Custody and Visitation	742	•	-0.9%	-7
Delinquency	143		-20.1%	-36
Juvenile Miscellaneous	5	•	-16.7%	-1
New to Workload Study	3	•	-40.0%	-2
Other	239	•	-26.7%	-87
Protective Orders	160	•	-14.4%	-27
Support	408		+41.7%	+120
Traffic	42	A	+16.7%	+6
GRAND TOTAL	2,507	•	-1.8%	-47

* Compared to same time period as previous year

January 2024 thru December 2024 Filings (Compared to January 2023 thru December 2023)

Radford District: 27 FIPS: 750



Filings by Division & Code

Division	Case Type Description	Code	Summary	Change	% Change	Absolute Change
Adult	Misdemeanor	CM	122		+18.4%	+19
Auun	Other	ОТ	98		+44.1%	+30
	Civil Support	VS	83	A	+13.7%	+10
	Show Cause	SC	79		+58.0%	+29
	Family Abuse - Protective Order	FP	38		+11.8%	+4
	Felony	CF	17	\Leftrightarrow		-
	Motion - Protective Order	MP	7	•	-12.5%	-1
	Capias	CA	5	•	-44.4%	-4
	Remand Support	RS	3	A	+200.0%	+2
	Restricted License for Non-Support	SL	3		-	+3
	Non-Family Abuse Protective Order	AP	2	\Leftrightarrow		-
	Violation of Protective Order	PV	2	•	-77.8%	-7
	Bond Forfeiture	BF	1		-	+1
	Total		460		23.0%	+86
luvenile	Custody Visitation	CV	382		+11.0%	+38
avenine	Misdemeanor	DM	59		+78.8%	+26
	Felony	DF	30	A	+114.3%	+16
	Abuse and Neglect	AN	25		+25.0%	+5
	Foster Care Review	FC	13	•	-13.3%	-2
	Motion - Protective Order	MP	12	▼	-47.8%	-11
	Temporary Detention Order	TD	12		+200.0%	+8
	Truancy	TR	11	\Leftrightarrow		-
	Paternity	PT	9	\Leftrightarrow		-
	Traffic	Т	9	A	+50.0%	+3
	Initial Foster Care	IF	8	A	+100.0%	+4
	Remand Custody	RC	6	•	-25.0%	-2
	Civil Violation	CI	5	•	-68.8%	-11
	Permanency Planning	PH	5	•	-37.5%	-3
	Status	ST	5		+400.0%	+4
	Emergency Custody Order	EC	4		_	+4
	Other	ОТ	3		-	+3
	Terminate Parental Rights	ТР	3	•	-40.0%	-2
	Entrustment	ET	2		+100.0%	+1
	Relief of Custody	CR	2		+100.0%	+1
	Remand Visitation	RV	2	•	-75.0%	-6
	Voluntary Continuing Services and Support		2	\Leftrightarrow	1 3.070	-
	Emancipation	EP	1	\Leftrightarrow		_
	Non-Family Abuse Protective Order	AP	1	•	-50.0%	-1
	Child In Need of Services	CS	0		-100.0%	-3
	Family Abuse - Protective Order	FP	0	•	-100.0%	-1
	Show Cause	SC		•	-100.0%	-1
	Special Immigrant Juvenile Status	SI	0	.	-100.0%	-1
	Total	31	611	_	<u> </u>	+69
	GRAND TOTAL		1,071		16.9%	+155

* Compared to same time period as previous year

** Case Type Categories are defined in the 2017 Virginia Judicial Workload Assessment

January 2024 thru December 2024 Filings (Compared to January 2023 thru December 2023)

District: 27 FIPS: 750

Radford

Filings by Major Case Category**				
Category	Summary	Change	% Change	Absolute Change
Adult Criminal	192		+10.3%	+18
Child Dependency	60		+7.1%	+4
Child in Need of Services/Supervision	11	•	-21.4%	-3
Custody and Visitation	391		+10.8%	+38
Delinquency	89		+85.4%	+41
Juvenile Miscellaneous	6		+200.0%	+4
New to Workload Study	5	•	-70.6%	-12
Other	128		+43.8%	+39
Protective Orders	60	•	-14.3%	-10
Support	120		+37.9%	+33
Traffic	9		+50.0%	+3
GRAND TOTAL	1,071		16.9%	+155

* Compared to same time period as previous year

January 2024 thru December 2024 Filings (Compared to January 2023 thru December 2023)



Filings by Division & Code

Division	Case Type Description	Code	Summary	Change	% Change	Absolute Change
Adult	Misdemeanor	СМ	275		+10.4%	+26
Adult	Other	ОТ	254		+28.9%	+57
	Civil Support	VS	206		+18.4%	+32
	Show Cause	SC	174		-2.2%	-4
	Felony	CF	94		+14.6%	+12
	Family Abuse - Protective Order	FP	86	•	-6.5%	-6
	Violation of Protective Order	PV	41	 ▲	+115.8%	+22
	Capias	CA	15	—	-42.3%	-11
	Motion - Protective Order	MP	9	•	-40.0%	-6
	Remand Support	RS	6	.	+200.0%	+4
	Non-Family Abuse Protective Order	AP	3		-40.0%	-2
	Total		1,163		<u>11.9%</u>	+124
	Custody Visitation	CV	780	•	-5.9%	-49
Juvenile	Misdemeanor	DM	93		+2.2%	+2
	Abuse and Neglect	AN	59	—	-7.8%	-5
	Status	ST	52		+6.1%	+3
	Traffic	Т	51		-31.1%	-23
	Permanency Planning	PH	40	Å	+122.2%	+22
	Felony	DF	38		+533.3%	+32
	Foster Care Review	FC	28	-	-20.0%	-7
	Terminate Parental Rights	TP	18	Å	+350.0%	+14
	Paternity	PT	16	\Leftrightarrow	+330.076	+ 14
	Initial Foster Care	IF	15		-55.9%	-19
	Remand Custody	RC	15	Å	+150.0%	+9
	Temporary Detention Order	TD	13		+18.2%	+2
	Motion - Protective Order	MP				+2
		TR	9	-	+80.0% -57.1%	-12
	Truancy		9			
	Emergency Custody Order	EC	7	•	+16.7%	+1
	Non-Family Abuse Protective Order	AP	6	· · · · ·	-25.0%	-2
	Child In Need of Services	CS	4	\leftrightarrow	75.00/	-
	Show Cause	SC	3	<u> </u>	-75.0%	-9
	Entrustment	ET	2	<u> </u>	-33.3%	-1
	Voluntary Continuing Services and Support		2	V	-60.0%	-3
	Family Abuse - Protective Order	FP	1		-	+1
	Other	ОТ	1	•	-50.0%	-1
	Relief of Custody	CR	1	•	-80.0%	-4
	Restoration of Parental Rights	RR	1		-	+1
	Child at Risk	RI	0	•	-100.0%	-8
	Emancipation	EP	0	•	-100.0%	-1
	Mental Commitment	MC	0	•	-100.0%	-4
	Qualified Residential Treatment	QR	0	•	-100.0%	-1
	Total		1,264	•	-4.4%	-58
	GRAND TOTAL		2,427	A	2.8%	+66

* Compared to same time period as previous year

** Case Type Categories are defined in the 2017 Virginia Judicial Workload Assessment

The data reported reflect the case management system. The case types reported may not necessitate judicial involvement. 3/5/2025 1:02:45PM

Wythe

District: 27 FIPS: 197

January 2024 thru December 2024 Filings (Compared to January 2023 thru December 2023)

Filings by Major Case Category**				
Category	Summary	Change	% Change	Absolute Change
Adult Criminal	512		+5.8%	+28
Child Dependency	165		-6.8%	-12
Child in Need of Services/Supervision	14		-44.0%	-11
Custody and Visitation	796	•	-5.8%	-49
Delinquency	133		+22.0%	+24
Juvenile Miscellaneous	52	▼	+4.0%	+2
Other	297		+30.3%	+69
Protective Orders	114		-8.8%	-11
Support	293		+20.1%	+49
Traffic	51	•	-31.1%	-23
GRAND TOTAL	2,427		2.8%	+66

* Compared to same time period as previous year

January 2024 thru December 2024 Filings (Compared to January 2023 thru December 2023)

District: 28 FIPS: 520

2024 Overall GRAND TOTAL Distribution of Caseload		Change*		Percentage (%) of Caseload					
1,931	+105 5.8%	Adult Juvenile	979 952	51% 49%	6.9% ▲ 4.6% ▲	+63 +42	Adult Juvenile	<u>2023</u> 50.2% 49.8%	<u>2024</u> 50.7% 49.3%
2024 2023	• ↑	GRAND TOTAL	1,931	100%	5.8% 🔺	+105	GRAND TOTAL	100%	100%

Filings by Division & Code

Division	Case Type Description	Code	Summary	Change	% Change	Absolute Change
Adult	Misdemeanor	СМ	331		+25.4%	+67
Adun	Other	ОТ	158	•	-22.5%	-46
	Show Cause	SC	149		+36.7%	+40
	Civil Support	VS	83	▼	-2.4%	-2
	Felony	CF	83		+5.1%	+4
	Capias	CA	61	A	-19.7%	-15
	Family Abuse - Protective Order	FP	57	▼	-20.8%	-15
	Remand Support	RS	24		+118.2%	+13
	Violation of Protective Order	PV	17		+750.0%	+15
	Motion - Protective Order	MP	12		+200.0%	+8
	Emergency Custody Order	EC	1		-	+1
	Non-Family Abuse Protective Order	AP	1	•	-80.0%	-4
	Protective Order	PC	1	▼	-75.0%	-3
	Violation Family Abuse Protective Order	PS	1			+1
	Restricted License for Non-Support	SL	0	•	-100.0%	-1
	Total		979		6.9%	+63
	Custody Visitation	CV	436	•	-1.6%	-7
venile	Status	ST	92		+10.8%	+9
	Misdemeanor	DM	81		+19.1%	+13
	Traffic	Т	51		+50.0%	+17
	Foster Care Review	FC	48	T	-2.0%	-1
	Remand Custody	RC	41	Å	+173.3%	+26
	Felony	DF	40		+90.5%	+19
	Remand Visitation	RV	39		+160.0%	+24
	Permanency Planning	PH	31	-	-40.4%	-21
	Initial Foster Care	IF	26		+100.0%	+13
	Paternity	PT	14	-	-51.7%	-15
	Abuse and Neglect	AN	14	•	-51.9%	-14
	Entrustment	ET			-31.370	+7
		TR	7		- 16 70/	
	Truancy Voluntary Continuing Services and Support		7		+16.7%	+1
	Voluntary Continuing Services and Support	-	6		+20.0%	+1
	Non-Family Abuse Protective Order	AP	5	•	-54.5%	-6
	Temporary Detention Order	TD	5		+400.0%	+4
	Terminate Parental Rights	TP	3		-86.4%	-19
	Civil Violation	CI	2	•	-50.0%	-2
	Capias	CA	1		-	+1
	Child at Risk	RI	1		-	+1
	Child In Need of Services	CS	1	•	-50.0%	-1
	Emergency Custody Order	EC	1		-	+1
	Other	ОТ	1	•	-66.7%	-2
	Family Abuse - Protective Order	FP	0	•	-100.0%	-5
	Qualified Residential Treatment	QR	0	▼	-100.0%	-2
	Total		952		4.6%	+42
	GRAND TOTAL		1,931		5.8%	+105

* Compared to same time period as previous year

** Case Type Categories are defined in the 2017 Virginia Judicial Workload Assessment


January 2024 thru December 2024 Filings (Compared to January 2023 thru December 2023)

Bristol

Filings by Major Case Category**				
Category	Summary	Change	% Change	Absolute Change
Adult Criminal	554		+7.4%	+38
Child Dependency	135	A	-20.6%	-35
Child in Need of Services/Supervision	8	\blacksquare		0
Custody and Visitation	450	•	-4.7%	-22
Delinquency	122	A	+37.1%	+33
Juvenile Miscellaneous	92	A	+10.8%	+9
New to Workload Study	2	•	-50.0%	-2
Other	270		+8.4%	+21
Protective Orders	75	•	-22.7%	-22
Support	172		+65.4%	+68
Traffic	51		+50.0%	+17
GRAND TOTAL	1,931		5.8%	+105

* Compared to same time period as previous year

January 2024 thru December 2024 Filings (Compared to January 2023 thru December 2023)



Filings by Division & Code

Division	Case Type Description	Code	Summary	Change	% Change	Absolute Change
Adult	Show Cause	SC	583		+29.8%	+134
Addit	Misdemeanor	CM	328		+11.6%	+34
	Other	ОТ	291	A	+19.8%	+48
	Civil Support	VS	209		+9.4%	+18
	Capias	CA	146		+18.7%	+23
	Family Abuse - Protective Order	FP	86	▼	-15.7%	-16
	Felony	CF	84	▲	+1.2%	+1
	Remand Support	RS	24	•	-20.0%	-6
	Motion - Protective Order	MP	11	•	-42.1%	-8
	Violation of Protective Order	PV	8	▼	-50.0%	-8
	Non-Family Abuse Protective Order	AP	3	•	-25.0%	-1
	Protective Order	PC	0	•	-100.0%	-1
	Total		1,773		14.0%	+218
Juvenile	Custody Visitation	CV	858	•	-14.8%	-149
Juvenne	Status	ST	186		+23.2%	+35
	Misdemeanor	DM	147		+26.7%	+31
	Permanency Planning	PH	48		+100.0%	+24
	Traffic	Т	44		+18.9%	+7
	Paternity	PT	43		+16.2%	+6
	Remand Custody	RC	39	•	-18.8%	-9
	Remand Visitation	RV	39	T	-18.8%	-9
	Motion - Protective Order	MP	33	T	-34.0%	-17
	Felony	DF	32		+113.3%	+17
	Foster Care Review	FC	32	•	-36.0%	-18
	Abuse and Neglect	AN	28	· · · ·	-44.0%	-22
	Terminate Parental Rights	TP	20		+233.3%	+14
	Temporary Detention Order	TD	12	—	+20.0%	+2
	Show Cause	SC	12		-16.7%	-2
	Initial Foster Care	IF	8	• •	-60.0%	-12
	Truancy	TR		•	+33.3%	+2
	Non-Family Abuse Protective Order	AP	8		+55.5%	+2
	Relief of Custody	CR		\leftrightarrow	+ 50.0 %	+2
		EC	4		-40.0%	-2
	Emergency Custody Order		3	•		
	Entrustment	ET	3	<u> </u>	+50.0%	+1
	Child In Need of Services	CS	1	<u> </u>	-50.0%	-1
	Emancipation	EP	0		-100.0%	-1
	Family Abuse - Protective Order	FP	0	_	-100.0%	-3
	Mental Commitment	MC	0	_	-100.0%	-1
	Other	ОТ	0	•	-100.0%	-1
	Qualified Residential Treatment	QR	0	•	-100.0%	-1
	Voluntary Continuing Services and Support	Agreen VA	0		-100.0%	-1
	Total		1,604		-6.3%	-108
	GRAND TOTAL		3,377		3.4%	+110

* Compared to same time period as previous year

** Case Type Categories are defined in the 2017 Virginia Judicial Workload Assessment

January 2024 thru December 2024 Filings (Compared to January 2023 thru December 2023)

Filings by Major Case Category**				
Category	Summary	Change	% Change	Absolute Change
Adult Criminal	1,032	▼	+18.6%	+162
Child Dependency	143		-9.5%	-15
Child in Need of Services/Supervision	9	▼	+12.5%	+1
Custody and Visitation	901		-13.7%	-143
Delinquency	189		+32.2%	+46
Juvenile Miscellaneous	186	▼	+22.4%	+34
Other	408	▼	+5.7%	+22
Protective Orders	139	•	-23.6%	-43
Support	326		+13.6%	+39
Traffic	44		+18.9%	+7
GRAND TOTAL	3,377		3.4%	+110

* Compared to same time period as previous year

January 2024 thru December 2024 Filings (Compared to January 2023 thru December 2023)



Filings by Division & Code

Division	Case Type Description	Code	Summary	Change	% Change	Absolute Change
Adult	Misdemeanor	СМ	394	▼	-10.5%	-46
Adun	Other	ОТ	297		-20.6%	-77
	Felony	CF	206		+4.6%	+9
	Show Cause	SC	192	A	+17.8%	+29
	Civil Support	VS	157	•	-7.6%	-13
	Family Abuse - Protective Order	FP	139	•	-4.8%	-7
	Capias	CA	93	A	-27.3%	-35
	Motion - Protective Order	MP	38	A	+11.8%	+4
	Violation of Protective Order	PV	31		+106.7%	+16
	Remand Support	RS	15	A	+50.0%	+5
	Bond Forfeiture	BF	4	•	-20.0%	-1
	Protective Order	PC	3	A	+200.0%	+2
	Restricted License for Non-Support	SL	2	\Leftrightarrow		-
	Non-Family Abuse Protective Order	AP	0	•	-100.0%	-6
	Total		1,571	•	-7.1%	-120
Juvenile	Custody Visitation	CV	837	▼	-21.3%	-226
Javenne	Permanency Planning	PH	110		+32.5%	+27
	Status	ST	93		+72.2%	+39
	Traffic	Т	78	▼	-1.3%	-1
	Foster Care Review	FC	70		+2.9%	+2
	Misdemeanor	DM	69	•	-11.5%	-9
	Remand Visitation	RV	68	•	-2.9%	-2
	Remand Custody	RC	64	•	-7.2%	-5
	Felony	DF	59	▼	-3.3%	-2
	Abuse and Neglect	AN	56	A	+16.7%	+8
	Initial Foster Care	IF	42		+2.4%	+1
	Terminate Parental Rights	TP	37	▲	+37.0%	+10
	Paternity	PT	29		+31.8%	+7
	Truancy	TR	13		+30.0%	+3
	Motion - Protective Order	MP	11	▼	-26.7%	-4
	Non-Family Abuse Protective Order	AP	9	\Leftrightarrow		-
	Temporary Detention Order	TD	9	•	-25.0%	-3
	Voluntary Continuing Services and Suppo		8	\Leftrightarrow		-
	Other	ОТ	6	•	-14.3%	-1
	Emergency Custody Order	EC	5		+25.0%	+1
	Relief of Custody	CR	4	▼	-63.6%	-7
	Child In Need of Services	CS	3		-	+3
	Civil Violation	CI	2	A	-	+2
	Entrustment	ET	2	•	-66.7%	-4
	Qualified Residential Treatment	QR	0	•	-100.0%	-6
	Total	X ¹	1,684	V	-9.0%	-167
	GRAND TOTAL		3,255	•	-8.1%	-287

Filings by Major Case Category**

Category	Summary	Change	% Change	Absolute Change
Adult Criminal	868		-6.5%	-60
Child Dependency	329	▼	+10.4%	+31

* Compared to same time period as previous year

** Case Type Categories are defined in the 2017 Virginia Judicial Workload Assessment

The data reported reflect the case management system. The case types reported may not necessitate judicial involvement. 3/5/2025 1:02:45PM

Washington

District: 28 FIPS: 191

January 2024 thru December 2024 Filings (Compared to January 2023 thru December 2023)

Washington District: 28 FIPS: 191

Child in Need of Services/Supervision	16		+60.0%	+6
Custody and Visitation	866	A	-20.2%	-219
Delinquency	128	•	-7.9%	-11
Juvenile Miscellaneous	93		+72.2%	+39
New to Workload Study	2		-	+2
Other	464	A	-15.0%	-82
Protective Orders	197	•	-6.2%	-13
Support	214		+10.9%	+21
Traffic	78	▼	-1.3%	-1
GRAND TOTAL	3,255	▼	-8.1%	-287

* Compared to same time period as previous year

January 2024 thru December 2024 Filings (Compared to January 2023 thru December 2023)



Filings by Division & Code

Division	Case Type Description	Code	Summary	Change	% Change	Absolute Change
Adult	Show Cause	SC	201		+21.8%	+36
Adult	Other	ОТ	176	•	-10.2%	-20
	Misdemeanor	CM	122	•	-15.3%	-22
	Civil Support	VS	72	▼	-25.8%	-25
	Capias	CA	51	•	-34.6%	-27
	Family Abuse - Protective Order	FP	39	•	-20.4%	-10
	Felony	CF	23	▼	-56.6%	-30
	Motion - Protective Order	MP	6	•	-25.0%	-2
	Non-Family Abuse Protective Order	AP	6		+20.0%	+1
	Remand Support	RS	5	▼	-37.5%	-3
	Bond Forfeiture	BF	3	•	-62.5%	-5
	Restricted License for Non-Support	SL	3		+50.0%	+1
	Violation of Protective Order	PV	1	—	-50.0%	-1
	Total		708		-13.1%	-107
luuranila	Custody Visitation	CV	467	•	-11.2%	-59
Juvenile	Permanency Planning	PH	57	T	-42.4%	-42
	Foster Care Review	FC	46	•	-19.3%	-11
	Child at Risk	RI	45	La construction de la constructi	+164.7%	+28
	Terminate Parental Rights	TP	40		+25.0%	+8
	Abuse and Neglect	AN	32		+28.0%	+7
	Initial Foster Care	IF	32	—	+10.3%	+3
	Truancy	TR	30	•	-44.4%	-24
	Motion - Protective Order	MP	28		+1,300.0%	+26
	Misdemeanor	DM	20		+ 1,300.0%	+20
	Traffic	T	13	-	-66.7%	-26
	Entrustment	ET			+233.3%	-20
			10	A		
	Child In Need of Services	CS	9		+28.6%	+2
	Status	ST	8	•	-27.3%	-3
	Voluntary Continuing Services and Support Agreen		8		+300.0%	+6
	Non-Family Abuse Protective Order	AP	7		-12.5%	-1
	Paternity	PT	6	•	-40.0%	-4
	Remand Custody	RC	6	•	-45.5%	-5
	Remand Visitation	RV	6		-53.8%	-7
	Civil Violation	CI	3	A	-	+3
	Felony	DF	3	▼	-57.1%	-4
	Relief of Custody	CR	3	\Leftrightarrow		-
	Emancipation	EP	2		+100.0%	+1
	Show Cause	SC	2		-	+2
	Capias	CA	1		-	+1
	Temporary Detention Order	TD	1	\Leftrightarrow		-
	Family Abuse - Protective Order	FP	0	•	-100.0%	-2
	Other	ОТ	Ő	▼	-100.0%	-3
	Total		885	•	-9.8%	-96
	GRAND TOTAL		1,593	•	-11.3%	-203

* Compared to same time period as previous year

** Case Type Categories are defined in the 2017 Virginia Judicial Workload Assessment

The data reported reflect the case management system. The case types reported may not necessitate judicial involvement. 3/5/2025 1:02:45PM

FIPS: 027

District: 29

January 2024 thru December 2024 Filings (Compared to January 2023 thru December 2023)

Buchanan District: 29 FIPS: 027

Filings by Major Case Category**				
Category	Summary	Change	% Change	Absolute Change
Adult Criminal	350	•	-10.7%	-42
Child Dependency	273		+2.2%	+6
Child in Need of Services/Supervision	39	▼	-36.1%	-22
Custody and Visitation	473	•	-11.8%	-63
Delinquency	26			0
Juvenile Miscellaneous	10	A	-16.7%	-2
New to Workload Study	3		-	+3
Other	194	•	-16.4%	-38
Protective Orders	86		+16.2%	+12
Support	126		-19.7%	-31
Traffic	13	▼	-66.7%	-26
GRAND TOTAL	1,593	•	-11.3%	-203

* Compared to same time period as previous year

January 2024 thru December 2024 Filings (Compared to January 2023 thru December 2023)



Filings by Division & Code

Division	Case Type Description	Code	Summary	Change	% Change	Absolute Change
Adult	Misdemeanor	CM	96		+7.9%	+7
Auun	Show Cause	SC	89	•	-1.1%	-1
	Other	ОТ	88	▼	+2.3%	+2
	Civil Support	VS	76	▼	-36.1%	-43
	Family Abuse - Protective Order	FP	41	•	-16.3%	-8
	Capias	CA	35	•	-28.6%	-14
	Felony	CF	23	A	+64.3%	+9
	Motion - Protective Order	MP	6		+20.0%	+1
	Bond Forfeiture	BF	1		-	+
	Non-Family Abuse Protective Order	AP	1	\Leftrightarrow		
	Protective Order	PC	1		-	+ 1
	Remand Support	RS	1	•	-50.0%	-1
	Violation of Protective Order	PV	1		_	+ 1
	Total		459	•	-8.9%	-45
Juvenile	Custody Visitation	CV	361	•	-21.7%	-100
Juvenne	Misdemeanor	DM	48	A	+9.1%	+4
	Felony	DF	28		+211.1%	+19
	Permanency Planning	PH	16	▼	-61.0%	-25
	Truancy	TR	12		+71.4%	+ [
	Child In Need of Services	CS	10	•	-9.1%	- 1
	Entrustment	ET	9		+12.5%	+1
	Initial Foster Care	IF	9	•	-10.0%	-1
	Status	ST	9	•		
	Foster Care Review	FC	6	•	-50.0%	-6
	Paternity	PT	6	\leftrightarrow	001070	
	Terminate Parental Rights	TP	6		+20.0%	+1
	Traffic	Т	4	—	-78.9%	-15
	Abuse and Neglect	AN	3	•	-50.0%	
	Child at Risk	RI	3			+3
	Voluntary Continuing Services and Suppor		3		_	+3
	Motion - Protective Order	MP	1	\Leftrightarrow		
	Other	OT	1			
	Relief of Custody	CR	1	•	-50.0%	- 1
	Show Cause	SC	1	•	-66.7%	-2
	Capias	CA	0	• •	-100.0%	- 1
	Civil Violation	CI	0	V	-100.0%	-
		EC		•	-100.0%	-2
	Emergency Custody Order	MC	0	• • • • • • • • • • • • • • • • • • •	-100.0%	-2
	Mental Commitment		0	•		
	Non-Family Abuse Protective Order	AP	0		-100.0%	- 1
	Qualified Residential Treatment	QR	0	<u> </u>	-100.0%	-1
	Remand Custody	RC	0	_	-100.0%	-1
	Temporary Detention Order	TD	0		-100.0%	-1
	Total		537	•	-19.1%	-127
	GRAND TOTAL		996	▼	-14.7%	-172

* Compared to same time period as previous year

** Case Type Categories are defined in the 2017 Virginia Judicial Workload Assessment

The data reported reflect the case management system. The case types reported may not necessitate judicial involvement. 3/5/2025 1:02:45PM

FIPS: 051

District: 29

January 2024 thru December 2024 Filings (Compared to January 2023 thru December 2023)


Dickenson District: 29 FIPS: 051

Filings by Major Case Category**				
Category	Summary	Change	% Change	Absolute Change
Adult Criminal	206		+3.5%	+7
Child Dependency	56		-34.1%	-29
Child in Need of Services/Supervision	22	▼	+15.8%	+3
Custody and Visitation	367	•	-21.4%	-100
Delinquency	77		+37.5%	+21
Juvenile Miscellaneous	9	▼	-10.0%	-1
New to Workload Study	0	•	-100.0%	-1
Other	90	A	-3.2%	-3
Protective Orders	49	▼	-14.0%	-8
Support	116	•	-28.4%	-46
Traffic	4	•	-78.9%	-15
GRAND TOTAL	996	•	-14.7%	-172

* Compared to same time period as previous year

January 2024 thru December 2024 Filings (Compared to January 2023 thru December 2023)

District: 29 FIPS: 167



Filings by Division & Code

Division	Case Type Description	Code	Summary	Change	% Change	Absolute Change
	Show Cause	SC	416		-22.2%	-119
Adult	Misdemeanor	CM	263		+34.9%	+68
	Other	OT	217	•		-
	Felony	CF	132		+277.1%	+97
	Civil Support	VS	114	•	-22.4%	-33
	Family Abuse - Protective Order	FP	71	•	-9.0%	-7
	Capias	CA	62		+14.8%	+8
	Remand Support	RS	26		+13.0%	+3
	Motion - Protective Order	MP	20		+53.8%	+7
	Violation of Protective Order	PV	10		+66.7%	+4
	Bond Forfeiture	BF	8	•	-38.5%	-5
	Non-Family Abuse Protective Order	AP	7		+16.7%	+1
	Total		1,346	A	1.8%	+24
Juvenile	Custody Visitation	CV	460	•	-5.5%	-27
Juvenne	Misdemeanor	DM	84		+75.0%	+36
	Permanency Planning	PH	64	•	-36.0%	-36
	Foster Care Review	FC	60		+71.4%	+25
	Abuse and Neglect	AN	54		+80.0%	+24
	Traffic	Т	37		+48.0%	+12
	Initial Foster Care	IF	35		+59.1%	+13
	Entrustment	ET	33		+153.8%	+20
	Terminate Parental Rights	ТР	31	A	+158.3%	+19
	Remand Custody	RC	29	\Leftrightarrow		-
	Remand Visitation	RV	29		+7.4%	+2
	Motion - Protective Order	MP	17	•	-26.1%	-6
	Truancy	TR	16	•	-33.3%	-8
	Relief of Custody	CR	8		+300.0%	+6
	Temporary Detention Order	TD	8		+166.7%	+5
	Status	ST	7	•	-12.5%	-1
	Child In Need of Services	CS	6	A	+100.0%	+3
	Felony	DF	5	•	-64.3%	-9
	Paternity	PT	5	•	-50.0%	-5
	Other	ОТ	4	A	+100.0%	+2
	Voluntary Continuing Services and Support	Agreen VA	4	•	-20.0%	-1
	Show Cause	SC	3	A	-50.0%	-3
	Emergency Custody Order	EC	2	▼	-50.0%	-2
	Mental Commitment	MC	2	A	-	+2
	Non-Family Abuse Protective Order	AP	2	•	-33.3%	-1
	Capias	CA	1	\Leftrightarrow		-
	Child at Risk	RI	0	•	-100.0%	-1
	Civil Violation	CI	0	•	-100.0%	-4
	Qualified Residential Treatment	QR	0		-100.0%	-1
	Total	-	1,006		6.8%	+64
	GRAND TOTAL		2,352		3.9%	+88

* Compared to same time period as previous year

** Case Type Categories are defined in the 2017 Virginia Judicial Workload Assessment

January 2024 thru December 2024 Filings (Compared to January 2023 thru December 2023)

Russell

Filings by Major Case Category**				
Category	Summary	Change	% Change	Absolute Change
Adult Criminal	754		-0.3%	-2
Child Dependency	289		+30.8%	+68
Child in Need of Services/Supervision	22	•	-31.3%	-10
Custody and Visitation	465	•	-6.4%	-32
Delinquency	93		+45.3%	+29
Juvenile Miscellaneous	7	•	-12.5%	-1
New to Workload Study	0	•	-100.0%	-4
Other	317		+3.9%	+12
Protective Orders	117	A	-4.9%	-6
Support	251		+9.6%	+22
Traffic	37		+48.0%	+12
GRAND TOTAL	2,352		3.9%	+88

* Compared to same time period as previous year

January 2024 thru December 2024 Filings (Compared to January 2023 thru December 2023)



Filings by Division & Code

Division	Case Type Description	Code	Summary	Change	% Change	Absolute Change
۸.J.J.	Misdemeanor	СМ	423		+18.2%	+65
Adult	Other	OT	342		-3.7%	-13
	Show Cause	SC	271	A	-4.9%	-14
	Civil Support	VS	196	▼	-7.5%	-16
	Felony	CF	130	▼	-9.7%	-14
	Family Abuse - Protective Order	FP	100	•	-4.8%	-5
	Capias	CA	91	•	-8.1%	8-
	Motion - Protective Order	MP	22		+10.0%	+2
	Remand Support	RS	13		+30.0%	+3
	Non-Family Abuse Protective Order	AP	8		+14.3%	+1
	Restricted License for Non-Support	SL	2		-	+2
	Violation Family Abuse Protective Order	PS	1	_ _	-	+ 1
	Total		1,599		0.3%	+4
luvenile	Custody Visitation	CV	832	•	-11.8%	-111
uvenne	Motion - Protective Order	MP	85	▼	-5.6%	-5
	Misdemeanor	DM	72	•	-18.2%	-16
	Traffic	Т	64		+12.3%	+7
	Abuse and Neglect	AN	61	▼	-47.9%	-56
	Remand Custody	RC	42		+23.5%	+8
	Permanency Planning	PH	40	•	-35.5%	-22
	Foster Care Review	FC	35		+66.7%	+14
	Terminate Parental Rights	ТР	26		+4.0%	+1
	Status	ST	23		+4.5%	+1
	Initial Foster Care	IF	22	•	-21.4%	-6
	Felony	DF	17	•	-66.7%	-34
	Truancy	TR	16	•	-5.9%	-1
	Paternity	PT	15	•	-40.0%	-10
	Other	ОТ	9	La contra	+28.6%	+2
	Show Cause	SC	9	T	+50.0%	+3
	Voluntary Continuing Services and Support A		7		+16.7%	+1
	Relief of Custody	CR	5	\leftrightarrow	10.770	
	Child In Need of Services	CS	4	•	-50.0%	-4
	Entrustment	ET	4	V	-78.9%	-15
	Non-Family Abuse Protective Order	AP	3	• • •	-76.9%	-1(
	Temporary Detention Order	TD	3	• •	-70.0%	- 10
	Child at Risk	RI	2		-70.070	+2
	Emergency Custody Order	EC	ے 1		-83.3%	+2
	Family Abuse - Protective Order	FP	1	♦	-05.570	-
	Juvenile Support	JS	1	A		+ -
	Mental Commitment	MC	1		-50.0%	-1
	Civil Violation		1		-100.0%	
		CI	0			
	Protective Order	PC	0		-100.0%	-1
	Qualified Residential Treatment Total	QR	1,400	▼ ▼	-100.0% - 16.0%	-1 -266
	GRAND TOTAL		2,999	•	-8.0%	-262

* Compared to same time period as previous year

** Case Type Categories are defined in the 2017 Virginia Judicial Workload Assessment

The data reported reflect the case management system. The case types reported may not necessitate judicial involvement. 3/5/2025 1:02:45PM

FIPS: 185

District: 29

January 2024 thru December 2024 Filings (Compared to January 2023 thru December 2023)

Tazewell District: 29 FIPS: 185

Filings by Major Case Category**				
Category	Summary	Change	% Change	Absolute Change
Adult Criminal	812		+0.2%	+2
Child Dependency	202	A	-28.9%	-82
Child in Need of Services/Supervision	20	▼	-23.1%	-6
Custody and Visitation	847	•	-12.5%	-121
Delinquency	98	•	-32.4%	-47
Juvenile Miscellaneous	23		+4.5%	+1
New to Workload Study	0	•	-100.0%	-1
Other	411	•	-3.1%	-13
Protective Orders	219	▼	-7.2%	-17
Support	303	A	+5.2%	+15
Traffic	64		+12.3%	+7
GRAND TOTAL	2,999	•	-8.0%	-262

* Compared to same time period as previous year

January 2024 thru December 2024 Filings (Compared to January 2023 thru December 2023)



Filings by Division & Code

Division	Core Turne Description	Code	<u> </u>	CI.	0/ 61	
Division	Case Type Description	Code	Summary	Change	% Change	Absolute Change
Adult	Other	ОТ	181		+4.0%	+7
	Show Cause	SC	161	_	-6.4%	-11
	Misdemeanor	CM	158	_	-23.7%	-49
	Civil Support	VS	92		-2.1%	-2
	Capias	CA	72		+63.6%	+28
	Family Abuse - Protective Order	FP	65	•	-21.7%	-18
	Felony	CF	29		+38.1%	+8
	Remand Support	RS	20		+17.6%	+3
	Non-Family Abuse Protective Order	AP	15		+50.0%	+5
	Motion - Protective Order	MP	11	▼	-8.3%	-1
	Protective Order	PC	1	\Leftrightarrow		-
	Restricted License for Non-Support	SL	1	•	-50.0%	-1
	Return of Desposit (Bondsman)	RD	1	A	-	+1
	Bond Forfeiture	BF	0	•	-100.0%	-2
	Total		807	•	-3.8%	-32
luvenile	Custody Visitation	CV	337	▼	-21.1%	-90
uvenne	Permanency Planning	PH	64	•	-7.2%	-5
	Foster Care Review	FC	61		+69.4%	+25
	Traffic	Т	58	\Leftrightarrow		-
	Abuse and Neglect	AN	52	•	-13.3%	-8
	Misdemeanor	DM	51	•	-12.1%	-7
	Remand Custody	RC	31		+10.7%	+3
	Initial Foster Care	IF	29	\leftrightarrow		-
	Terminate Parental Rights	ТР	23	•	-42.5%	-17
	Truancy	TR	21	· · · · · · · · · · · · · · · · · · ·	-22.2%	-6
	Remand Visitation	RV	12		+50.0%	+4
	Felony	DF	9	-	-35.7%	-5
	Show Cause	SC	8		+60.0%	+3
	Non-Family Abuse Protective Order	AP	0		+250.0%	+5
		PT	1		+16.7%	+1
	Paternity Baliaf of Custodu		7			
	Relief of Custody	CR	6		+200.0%	+4
	Other Child In Named of Consistent	OT	5	A	+66.7%	+2
	Child In Need of Services	CS	4	\leftrightarrow		-
	Entrustment	ET	4		-	+4
	Voluntary Continuing Services and Support	-	4		-	+4
	Status	ST	3	▲	-62.5%	-5
	Emergency Custody Order	EC	2	\Leftrightarrow		-
	Restoration of Parental Rights	RR	2		-	+2
	Child at Risk	RI	1	\Leftrightarrow		-
	Emancipation	EP	1		-	+1
	Temporary Detention Order	TD	1	▼	-50.0%	-1
	Capias	CA	0		-100.0%	-1
	Civil Violation	CI	0	•	-100.0%	-1
	Family Abuse - Protective Order	FP	0	•	-100.0%	-1
	Qualified Residential Treatment	QR	Ō	▼	-100.0%	-2
	Total		803	•	-10.2%	-91
			1,610	•	-7.1%	

* Compared to same time period as previous year

** Case Type Categories are defined in the 2017 Virginia Judicial Workload Assessment

The data reported reflect the case management system. The case types reported may not necessitate judicial involvement. 3/5/2025 1:02:45PM

Lee

January 2024 thru December 2024 Filings (Compared to January 2023 thru December 2023)

Lee

Filings by Major Case Category**				
Category	Summary	Change	% Change	Absolute Change
Adult Criminal	297	•	-15.9%	-56
Child Dependency	244		+2.1%	+5
Child in Need of Services/Supervision	29		-6.5%	-2
Custody and Visitation	344	•	-20.6%	-89
Delinquency	64	•	-17.9%	-14
Juvenile Miscellaneous	4		-50.0%	-4
New to Workload Study	0	•	-100.0%	-1
Other	255		+9.0%	+21
Protective Orders	98		-9.3%	-10
Support	217		+14.2%	+27
Traffic	58	\Leftrightarrow		0
GRAND TOTAL	1,610	▼	-7.1%	-123

* Compared to same time period as previous year

January 2024 thru December 2024 Filings (Compared to January 2023 thru December 2023)



Filings by Division & Code

Division	Case Type Description	Code	Summary	Change	% Change	Absolute Change
Adult	Other	ОТ	117		+39.3%	+33
Audit	Misdemeanor	CM	101	•	-37.7%	-61
	Show Cause	SC	86	A	+28.4%	+19
	Civil Support	VS	83		+72.9%	+35
	Felony	CF	51	•	-30.1%	-22
	Family Abuse - Protective Order	FP	39	•	-20.4%	-10
	Capias	CA	32	•	-22.0%	-9
	Remand Support	RS	11	•	-35.3%	-6
	Motion - Protective Order	MP	9	•	-10.0%	-1
	Non-Family Abuse Protective Order	AP	3	▼	-57.1%	-4
	Restricted License for Non-Support	SL	0	▼	-100.0%	-1
	Total		532	•	-4.8%	-27
luvenile	Custody Visitation	CV	340		+3.0%	+10
	Misdemeanor	DM	157		+46.7%	+50
	Traffic	Т	93	A	+31.0%	+22
	Permanency Planning	PH	40	A	+2.6%	+1
	Foster Care Review	FC	28	▼	-6.7%	-2
	Terminate Parental Rights	TP	24		+84.6%	+11
	Truancy	TR	23	A	+35.3%	+6
	Remand Custody	RC	21	•	-25.0%	-7
	Remand Visitation	RV	21	•	-25.0%	-7
	Abuse and Neglect	AN	15	•	-40.0%	-10
	Initial Foster Care	IF	15	•	-44.4%	-12
	Felony	DF	12	•	-64.7%	-22
	Paternity	PT	11		+120.0%	+6
	Child In Need of Services	CS	10	▼	-23.1%	-3
	Entrustment	ET	4		-	+4
	Voluntary Continuing Services and Suppor	rt Agreen VA	4		+33.3%	+1
	Capias	CA	2			-
	Non-Family Abuse Protective Order	AP	2	▼	-33.3%	-1
	Civil Violation	CI	1	▼	-50.0%	-1
	Emergency Custody Order	EC	1	\Leftrightarrow		-
	Show Cause	SC	1	\Leftrightarrow		-
	Temporary Detention Order	TD	1	\Leftrightarrow		-
	Other	ОТ	0	•	-100.0%	-2
	Relief of Custody	CR	0	▼	-100.0%	-3
	Status	ST	Ő	•	-100.0%	-7
	Total		826		4.3%	+34
	GRAND TOTAL		1,358		0.5%	+7

Filings by Major Case Category**

Category	Summary	Change	% Change	Absolute Change
Adult Criminal	220	•	-29.7%	-93
Child Dependency	130		-7.1%	-10
Child in Need of Services/Supervision	33		+10.0%	+3
Custody and Visitation	352		+5.1%	+17
Delinquency	171	▼	+18.8%	+27

* Compared to same time period as previous year

** Case Type Categories are defined in the 2017 Virginia Judicial Workload Assessment

The data reported reflect the case management system. The case types reported may not necessitate judicial involvement. 3/5/2025 1:02:45PM

Scott

January 2024 thru December 2024 Filings (Compared to January 2023 thru December 2023)

Scott District: 30 FIPS: 169


▲ ▼ ▲	+6.8% -23.2% +68.4% +31.0%	+11 -16 +54 +22
▲ ▼ ▲	-23.2%	-16
▲ ▼		
	+6.8%	+11
•	-50.0%	-1
•	-100.0%	-7
	•	

* Compared to same time period as previous year

** Case Type Categories are defined in the 2017 Virginia Judicial Workload Assessment

January 2024 thru December 2024 Filings (Compared to January 2023 thru December 2023)





Filings by Division & Code

	GRAND TOTAL		3,737		6.4%	+22
	Total		1,878		1.2%	+2
	Emancipation	EP	0		-100.0%	
	Motion - Protective Order Remand Visitation	MP RV	1		-	-
	Civil Violation	CI	1	▲	-	
	Family Abuse - Protective Order	FP	2	A	-	-
	Paternity	PT	3		-	
	Capias	CA	3		+200.0%	
	Voluntary Continuing Services and Support Agree		5	•	-28.6%	
	Show Cause	SC	5	A	-16.7%	
	Child In Need of Services	CS	5		+25.0%	
	Status	ST	10	A	-75.6%	
	Other	ОТ	12	A	+1,100.0%	-
	Relief of Custody	CR	15		+114.3%	
	Child at Risk	RI	17	•	-59.5%	
	Entrustment	ET	20		+81.8%	
	Traffic	т	32	•	-28.9%	
	Non-Family Abuse Protective Order	AP	34		+277.8%	
	Initial Foster Care	IF	38	•	-26.9%	
	Felony	DF	40		+185.7%	
	Terminate Parental Rights	TP	52		+18.2%	
	Truancy	TR	53		+32.5%	
	Abuse and Neglect	AN	56	-	-11.1%	
	Permanency Planning	PH	68 61		+19.6%	
	Misdemeanor Foster Care Review	DM FC	137	V	-8.7% -5.6%	
uvenile	Custody Visitation	CV	1,207		+1.2%	
	Total		1,859		12.3%	+
	Protective Order	PC	0	_	-100.0%	
	Restricted License for Non-Support	SL	1	▼ ▼	-50.0%	
	Remand Support	RS	3	\leftrightarrow	E0.00/	
	Non-Family Abuse Protective Order	AP	21	•	-16.0%	
	Motion - Protective Order	MP	24	_	-33.3%	
	Capias	CA	96		+10.3%	
	Felony	CF	153		+45.7%	
	Family Abuse - Protective Order	FP	185		+34.1%	
	Civil Support	VS	241		+18.1%	
	Show Cause	SC	301		+36.2%	
Addit	Other	ОТ	393	•	-2.2%	
Adult	Misdemeanor	CM	441		+2.1%	
Division	Case Type Description	Code	Summary	Change	% Change	Absolute Cha

Filings by Major Case Category**

Category	Summary	Change	% Change	Absolute Change
Adult Criminal	835	▼	+9.7%	+74
Child Dependency	332		-4.9%	-17
Child in Need of Services/Supervision	60		+36.4%	+16

* Compared to same time period as previous year

** Case Type Categories are defined in the 2017 Virginia Judicial Workload Assessment

January 2024 thru December 2024 Filings (Compared to January 2023 thru December 2023)

Wise District: 30 FIPS: 195

GRAND TOTAL	3,737	A	6.4%	+226
Traffic	32	▼	-28.9%	-13
Support	398	A	+36.8%	+107
Protective Orders	267		+28.4%	+59
Other	409		+0.7%	+3
New to Workload Study	1		-	+1
Juvenile Miscellaneous	10	A	-76.7%	-33
Delinquency	183	A	+7.0%	+12
Custody and Visitation	1,210	A	+1.4%	+17

* Compared to same time period as previous year

January 2024 thru December 2024 Filings (Compared to January 2023 thru December 2023)

Prince William

District: 31 FIPS: 153

2024 Overall GRANE	D TOTAL	Distribution of Caseloa	nd		Change*		Percentage (%) of Caseload		
18,636	+359 2.0%	Adult Juvenile	9,663 8,973	52% 48%	1.3% ▲ 2.6% ▲	+128 +231	Adult Juvenile	<u>2023</u> 52.2% 47.8%	<u>2024</u> 51.9% 48.1%
2024 2023	↑	GRAND TOTAL	18,636	100%	2.0% 🔺	+359	GRAND TOTAL	100%	100%

Filings by Division & Code

Division	Case Type Description	Code	Summary	Change	% Change	Absolute Change
Adult	Misdemeanor	СМ	2,669		+3.4%	+88
Addit	Other	ОТ	1,821	▼	-7.4%	-146
	Civil Support	VS	1,472		+0.3%	+5
	Show Cause	SC	1,293		+10.6%	+124
	Felony	CF	818	•	-1.7%	-14
	Capias	CA	698	▼	+6.4%	+42
	Family Abuse - Protective Order	FP	678		+5.0%	+32
	Remand Support	RS	61	•	-4.7%	-3
	Non-Family Abuse Protective Order	AP	49		+44.1%	+15
	Motion - Protective Order	MP	46	•	-30.3%	-20
	Violation of Protective Order	PV	34		+6.3%	+2
	Protective Order	PC	19		+72.7%	+8
	Restricted License for Non-Support	SL	5		+25.0%	+1
	Bond Forfeiture	BF	0	•	-100.0%	-2
	Criminal Support	CS	0	•	-100.0%	-3
	Violation Family Abuse Protective Order	PS	Ő	▼	-100.0%	-1
	Total		9,663		1.3%	+128
Juvenile	Custody Visitation	CV	4,512	▼	-2.8%	-130
Juvenne	Misdemeanor	DM	1,746		+21.3%	+306
	Traffic	Т	1,013		+16.6%	+144
	Felony	DF	478	▼	-13.2%	-73
	Abuse and Neglect	AN	158		+35.0%	+41
	Status	ST	136	▼	+32.0%	+33
	Motion - Protective Order	MP	132	▼	-24.6%	-43
	Remand Custody	RC	103	•	-3.7%	-4
	Remand Visitation	RV	100	•	-5.7%	-6
	Truancy	TR	99	▼	-35.7%	-55
	Permanency Planning	PH	88		+14.3%	+11
	Non-Family Abuse Protective Order	AP	86		+104.8%	+44
	Paternity	РТ	78	▼	-12.4%	-11
	Foster Care Review	FC	66	•	-8.3%	-6
	Child In Need of Services	CS	54	· · ·	-6.9%	-4
	Initial Foster Care	IF	47	Å	+11.9%	+5
	Terminate Parental Rights	ТР	28	-	-30.0%	-12
	Voluntary Continuing Services and Support Agreem		12	• •	-7.7%	-12
	Show Cause	SC		Å	-1.1/0	+6
	Family Abuse - Protective Order	FP	6 5		+150.0%	+3
	Other	OT			-61.5%	c + 3-
			5 4			-2
	Temporary Detention Order	TD	7		-50.0%	
	Violation Family Abuse Protective Order	PS	4		+300.0%	+3
	Child at Risk	RI	3	_	+200.0%	+2
Mental Commitment		MC	3	•	-62.5%	-5
	Capias	CA	2	\Leftrightarrow	100.00/	-
	Emancipation	EP	2	A	+100.0%	+1
	Emergency Custody Order	EC	1		-	+1
	Juvenile Support	JS	1		-	+1
	Violation of Protective Order	PV	1		-	+1
	Civil Violation	CI	0	•	-100.0%	-3
	Entrustment	ET	0	•	-100.0%	-3
	Qualified Residential Treatment	QR	0	•	-100.0%	-2
	Relief of Custody	CR	0	•	-100.0%	-1

* Compared to same time period as previous year

** Case Type Categories are defined in the 2017 Virginia Judicial Workload Assessment

January 2024 thru December 2024 Filings (Compared to January 2023 thru December 2023)

Prince William

District: 31 FIPS: 153

		Summary	Change	% Change	Absolute Change
Juvenile	Total	8,973		2.6%	+231
	GRAND TOTAL	18,636		2.0%	+359


Filings by Major Case Category**

Category	Summary	Change	% Change	Absolute Change
Adult Criminal	5,161	▼	+4.0%	+198
Child Dependency	402	▼	+9.2%	+34
Child in Need of Services/Supervision	157		-25.9%	-55
Custody and Visitation	4,590	•	-3.0%	-141
Delinquency	2,233		+12.0%	+239
Juvenile Miscellaneous	139		+33.7%	+35
New to Workload Study	0	•	-100.0%	-3
Other	2,097	A	-7.7%	-176
Protective Orders	996		+3.2%	+31
Support	1,848		+3.0%	+53
Traffic	1,013		+16.6%	+144
GRAND TOTAL	18,636		2.0%	+359

* Compared to same time period as previous year

January 2024 thru December 2024 Filings (Compared to January 2023 thru December 2023)

Accomack District: 32 FIPS: 001



Filings by Division & Code

Division	Case Type Description	Code	Summary	Change	% Change	Absolute Change
Adult	Misdemeanor	CM	194	A	+4.3%	+8
Addit	Other	ОТ	146	•	-3.3%	-5
	Show Cause	SC	127	A	+9.5%	+11
	Civil Support	VS	121		+3.4%	+4
	Felony	CF	62	A	+34.8%	+16
	Family Abuse - Protective Order	FP	54	A	+1.9%	+
	Capias	CA	31	▼	-32.6%	-1!
	Non-Family Abuse Protective Order	AP	5	•	-61.5%	-8
	Remand Support	RS	3	A	-	+3
	Motion - Protective Order	MP	1	▼	-75.0%	-3
	Total		744		1.6%	+ 12
luvenile	Custody Visitation	CV	492		+29.1%	+111
avenne	Misdemeanor	DM	90		+12.5%	+1(
	Traffic	Т	64	A	+56.1%	+23
	Felony	DF	28		+33.3%	+
	Permanency Planning	PH	14		+180.0%	+
	Abuse and Neglect	AN	12	•	-42.9%	-
	Other	OT	11	A	+266.7%	+8
	Foster Care Review	FC	10		+66.7%	+4
	Status	ST	10	▼	-83.1%	-49
	Terminate Parental Rights	ТР	10		+233.3%	+
	Truancy	TR	10		+233.3%	+ 7
	Paternity	PT	8	A	+33.3%	+2
	Remand Visitation	RV	8		+100.0%	+-
	Initial Foster Care	IF	7	•	-22.2%	-7
	Remand Custody	RC	7		+75.0%	+3
	Temporary Detention Order	TD	7	\Leftrightarrow		
	Emergency Custody Order	EC	2		-	+2
	Family Abuse - Protective Order	FP	2	A	-	+2
	Non-Family Abuse Protective Order	AP	2	•	-60.0%	-3
	Relief of Custody	CR	2	•	-33.3%	- "
	Special Immigrant Juvenile Status	SI	2	•	-60.0%	-3
	Show Cause	SC	- 1		-50.0%	- '
	Voluntary Continuing Services and Support	t Agreen VA	1	\Leftrightarrow		
	Child In Need of Services	CS	0	•	-100.0%	
	Emancipation	EP	0 0	•	-100.0%	
	Total		800		19.2%	+129
	GRAND TOTAL		1,544		10.0%	+141

Filings by Major Case Category**

Category	Summary	Change	% Change	Absolute Change
Adult Criminal	365	▼	+0.6%	+2
Child Dependency	56		+16.7%	+8
Child in Need of Services/Supervision	11		+175.0%	+7
Custody and Visitation	500		+29.2%	+113
Delinquency	118	▼	+14.6%	+15
Juvenile Miscellaneous	10	•	-83.3%	-50

* Compared to same time period as previous year

** Case Type Categories are defined in the 2017 Virginia Judicial Workload Assessment

January 2024 thru December 2024 Filings (Compared to January 2023 thru December 2023)

Accomack District: 32 FIPS: 001

New to Workload Study	2	▼	-60.0%	-3
Other	184	A	+8.9%	+15
Protective Orders	64		-14.7%	-11
Support	170		+14.9%	+22
Traffic	64		+56.1%	+23
GRAND TOTAL	1,544	A	10.0%	+141


* Compared to same time period as previous year

** Case Type Categories are defined in the 2017 Virginia Judicial Workload Assessment

January 2024 thru December 2024 Filings (Compared to January 2023 thru December 2023)

Northampton

District: 32 FIPS: 131



Filings by Division & Code

Total		360 691		10.1% 12.5%	+33 +77
				40 40/	
Other	OT	0	•	-100.0%	-3
Family Abuse - Protective Order	FP	0	•	-100.0%	-1
Temporary Detention Order	TD	1	•	-50.0%	-1
	SI	1		-	+1
Mental Commitment	MC	1		-	+1
	PT	2	•	-60.0%	-3
		2	\leftrightarrow	51.170	-
		-	•		-4
		-	•		-2
					-2
		/ 	_	20 60/	+7 -2
		10	•	-37.5%	-6
			_		+3
					+11
	Т				+6
Misdemeanor	DM	80	•	-1.2%	-1
Custody Visitation	CV	167		+24.6%	+33
Total		331		15.3%	+44
Non-Family Abuse Protective Order	AP	0	▼	-100.0%	-5
Remand Support	RS	1	•	-75.0%	-3
Motion - Protective Order	MP	2	•	-60.0%	-3
Capias	CA		•	-16.7%	-2
	CF				+2
					+6
			—		+13
	÷ ·				+5
					+8
Micdemeaner	CM			1 21 E0/	+23
	Motion - Protective Order Remand Support Non-Family Abuse Protective Order Total Custody Visitation Misdemeanor Traffic Abuse and Neglect Felony Truancy Child In Need of Services Remand Custody Remand Custody Remand Visitation Foster Care Review Status Initial Foster Care Paternity Mental Commitment Special Immigrant Juvenile Status Temporary Detention Order Family Abuse - Protective Order	MisdemeanorCMOtherOTCivil SupportVSShow CauseSCFamily Abuse - Protective OrderFPFelonyCFCapiasCAMotion - Protective OrderMPRemand SupportRSNon-Family Abuse Protective OrderAPTotalCustody VisitationCVMisdemeanorDMTrafficTAbuse and NeglectANFelonyCSRemand CustodyRCRemand VisitationRVFoster Care ReviewFCStatusSTInitial Foster CareIFPaternityPTMental CommitmentMCSpecial Immigrant Juvenile StatusSITemporary Detention OrderFDFamily Abuse - Protective OrderFP	MisdemeanorCM96OtherOT78Civil SupportVS55Show CauseSC45Family Abuse - Protective OrderFP22FelonyCF22CapiasCA10Motion - Protective OrderMP2Remand SupportRS1Non-Family Abuse Protective OrderAP0Total331Custody VisitationCV167MisdemeanorDM80TrafficT47Abuse and NeglectAN14FelonyDF12TruancyTR10Child In Need of ServicesCS7Remand CustodyRC5Remand VisitationRV5Foster Care ReviewFC3StatusST3Initial Foster CareIF2Mental CommitmentMC1Special Immigrant Juvenile StatusSI1Temporary Detention OrderTD1Family Abuse - Protective OrderFP0	MisdemeanorCM96OtherOT78Civil SupportVS55Show CauseSC45Family Abuse - Protective OrderFP22FelonyCF22CapiasCA10Motion - Protective OrderMP2Remand SupportRS1Non-Family Abuse Protective OrderAP0Total331▲Custody VisitationCV167MisdemeanorDM80TrafficT47Abuse and NeglectAN14FelonyDF12Child In Need of ServicesCS7CostodyRC5▼Remand CustodyRC5▼Remand CustodyRC5▼Remand CustodyRC5▼Remand UsitationRV5▼Remand CustodyRC5▼Remand CustodyRC5▼Remand CustodyRC5▼Remand UsitationRV5▼Foster Care ReviewFC3▼Initial Foster CareIF2●PaternityPT2▼Mental CommitmentMC1▲Special Immigrant Juvenile StatusSI1▲Special Inmigrant Juvenile StatusSI1▲Femorary Detention OrderTD1▼Family Abuse - Protective OrderFP <td< td=""><td>MisdemeanorCM96$+$ 31.5%OtherOT78$+$ 111.4%Civil SupportVS55$+$ 10.0%Show CauseSC45$+$ 40.6%Family Abuse - Protective OrderFP22$+$ 37.5%FelonyCF22$+$ 10.0%CapiasCA10$-$ 16.7%Motion - Protective OrderMP2$-$ 60.0%Remand SupportRS1$-$ 75.0%Non-Family Abuse Protective OrderAP0$-$ 100.0%Total3314 15.3%Custody VisitationCV167$+$ 24.6%MisdemeanorDM80$-$ -1.2%TrafficT47$+$ 14.6%Abuse and NeglectAN14$+$ 366.7%FelonyDF12$+$ 33.3%TruancyTR10$-$ 37.5%Child In Need of ServicesCS7$-$ 28.6%Remand CustodyRC5$-$ 28.6%Foster Care ReviewFC3$-$ 28.6%Family Abuse - Protective OrderFP0$-$ 100.0%Mental CommitmentMC1$-$ -Special Immigrant Juvenile StatusSI1</td></td<>	MisdemeanorCM96 $+$ 31.5%OtherOT78 $+$ 111.4%Civil SupportVS55 $+$ 10.0%Show CauseSC45 $+$ 40.6%Family Abuse - Protective OrderFP22 $+$ 37.5%FelonyCF22 $+$ 10.0%CapiasCA10 $-$ 16.7%Motion - Protective OrderMP2 $-$ 60.0%Remand SupportRS1 $-$ 75.0%Non-Family Abuse Protective OrderAP0 $-$ 100.0%Total 3314 15.3%Custody VisitationCV167 $+$ 24.6%MisdemeanorDM80 $-$ -1.2%TrafficT47 $+$ 14.6%Abuse and NeglectAN14 $+$ 366.7%FelonyDF12 $+$ 33.3%TruancyTR10 $-$ 37.5%Child In Need of ServicesCS7 $-$ 28.6%Remand CustodyRC5 $-$ 28.6%Foster Care ReviewFC3 $-$ 28.6%Family Abuse - Protective OrderFP0 $-$ 100.0%Mental CommitmentMC1 $-$ -Special Immigrant Juvenile StatusSI1

Filings by Major Case Category**

Category	Summary	Change	% Change	Absolute Change
Adult Criminal	155		+19.2%	+25
Child Dependency	19		+35.7%	+5
Child in Need of Services/Supervision	17		+6.3%	+1
Custody and Visitation	169	▼	+21.6%	+30
Delinquency	92		+2.2%	+2
Juvenile Miscellaneous	3	▼	-57.1%	-4
New to Workload Study	1		-	+1
Other	91	A	-2.2%	-2
Protective Orders	24	▼	-11.1%	-3
Support	73		+28.1%	+16
Traffic	47	A	+14.6%	+6

* Compared to same time period as previous year

** Case Type Categories are defined in the 2017 Virginia Judicial Workload Assessment

CPSS - JCMS CASELOAD STATISTICS OF THE JUVENILE & DOMESTIC RELATIONS DISTRICT C	JURTS
---	-------

January 2024 thru December 2024 Filings (Compared to January 2023 thru December 2023)

District: 32 FIPS: 131

GRAND TOTAL 691 ▲ 12.5% +77

* Compared to same time period as previous year

** Case Type Categories are defined in the 2017 Virginia Judicial Workload Assessment