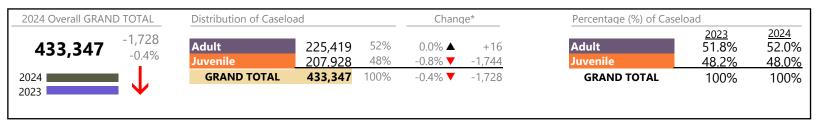
Virginia

January 2024 thru December 2024 Dispositions (Compared to January 2023 thru December 2023)



#### **Dispositions by Division & Code**

Division	Case Type Description	Code	Summary	Change	% Change	Absolute Change
Adult	Misdemeanor	CM	50,905	<b>A</b>	+1.2%	+624
Aduit	Civil Support	VS	39,906	<b>A</b>	+0.2%	+88
	Show Cause	SC	39,288	<b>A</b>	+4.8%	+1,799
	Other	OT	38,349	▼	-3.6%	-1,438
	Family Abuse - Protective Order	FP	16,958	▼	0.0%	-5
	Felony	CF	16,500	<b>A</b>	+5.7%	+895
	Capias	CA	14,915	▼	-6.8%	-1,086
	Remand Support	RS	3,240	▼	-19.8%	-800
	Motion - Protective Order	MP	2,289	▼	-1.5%	-34
	Non-Family Abuse Protective Order	AP	1,431	▼	-4.7%	-71
	Violation of Protective Order	PV	1,086	<b>A</b>	+4.7%	+49
	Protective Order	PC	187	▼	-6.5%	-13
	Restricted License for Non-Support	SL	187	<b>A</b>	+14.7%	+24
	Bond Forfeiture	BF	74	<b>V</b>	-28.2%	-29
	Violation Family Abuse Protective Order	PS	67	<b>A</b>	+31.4%	+16
	Criminal Support	CS	16	▼	-42.9%	-12
	Emergency Custody Order	EC	9	<b>A</b>	+350.0%	+7
	Return of Desposit (Bondsman)	RD	8	<b>A</b>	+300.0%	+6
	Emergency Substantial Risk Order	SR	2	▼	-50.0%	-2
	Mental Commitment	MC	1	$\leftrightarrow$		_
	Temporary Detention Order	TD	1	▼	-66.7%	-2
	Total		225,419	<b>A</b>	0.0%	+16
luvenile	Custody Visitation	CV	114,216	▼	-4.1%	-4,831
Juvenile	Misdemeanor	DM	22,344	<b>A</b>	+16.8%	+3,207
	Traffic	T	10,786	▼	-0.2%	-27
	Felony	DF	8,034	<b>A</b>	+9.8%	+716
	Status	ST	5,222	▼	-7.1%	-398
	Abuse and Neglect	AN	5,154	▼	-6.1%	-332
	Remand Custody	RC	4,619	▼	-18.4%	-1,041
	Permanency Planning	PH	4,232	<b>A</b>	+4.4%	+179
	Remand Visitation	RV	4,168	<b>V</b>	-18.6%	-950
	Foster Care Review	FC	3,889	<b>A</b>	+3.7%	+140
	Paternity	PT	3,611	▼	-2.2%	-83
	Truancy	TR	2,617	<b>A</b>	+15.3%	+348
	Initial Foster Care	IF	2,281	<b>A</b>	+11.2%	+229
	Motion - Protective Order	MP	1,966	<b>A</b>	+7.2%	+132
	Terminate Parental Rights	TP	1,805	<b>V</b>	-0.6%	-10
	Show Cause	SC	1,687	<b>A</b>	+16.7%	+242
			1,615	<b>A</b>	+6.4%	+97
	Non-Family Abuse Protective Order	AP				
	Non-Family Abuse Protective Order Special Immigrant Juvenile Status	AP SI	1 479	<b>A</b>	+54.5%	+522
	Special Immigrant Juvenile Status	SI	1,479	<b>A</b>	+54.5%	+522 -166
	Special Immigrant Juvenile Status Temporary Detention Order	SI TD	1,479 1,466	<b>A Y A</b>	-10.2%	-166
	Special Immigrant Juvenile Status Temporary Detention Order Child In Need of Services	SI TD CS	1,479 1,466 1,325	<b>V</b>	-10.2% +10.0%	-166 +120
	Special Immigrant Juvenile Status Temporary Detention Order Child In Need of Services Civil Violation	SI TD CS CI	1,479 1,466 1,325 908	<b>A A V</b>	-10.2% +10.0% +14.1%	-166 +120 +112
	Special Immigrant Juvenile Status Temporary Detention Order Child In Need of Services Civil Violation Mental Commitment	SI TD CS CI MC	1,479 1,466 1,325 908 876	<b>V</b>	-10.2% +10.0% +14.1% -6.5%	-166 +120 +112 -61
	Special Immigrant Juvenile Status Temporary Detention Order Child In Need of Services Civil Violation Mental Commitment Voluntary Continuing Services and Support Agreem	SI TD CS CI MC	1,479 1,466 1,325 908 876 642	<b>V</b>	-10.2% +10.0% +14.1% -6.5% +18.5%	-166 +120 +112 -61 +100
	Special Immigrant Juvenile Status Temporary Detention Order Child In Need of Services Civil Violation Mental Commitment Voluntary Continuing Services and Support Agreem Other	SI TD CS CI MC VA OT	1,479 1,466 1,325 908 876 642 623	<b>V</b>	-10.2% +10.0% +14.1% -6.5% +18.5% +13.9%	-166 +120 +112 -61 +100 +76
	Special Immigrant Juvenile Status Temporary Detention Order Child In Need of Services Civil Violation Mental Commitment Voluntary Continuing Services and Support Agreem Other Emergency Custody Order	SI TD CS CI MC VA OT EC	1,479 1,466 1,325 908 876 642 623 615	<b>V</b>	-10.2% +10.0% +14.1% -6.5% +18.5% +13.9% -14.7%	-166 +120 +112 -61 +100 +76 -106
	Special Immigrant Juvenile Status Temporary Detention Order Child In Need of Services Civil Violation Mental Commitment Voluntary Continuing Services and Support Agreem Other Emergency Custody Order Entrustment	SI TD CS CI MC VA OT EC ET	1,479 1,466 1,325 908 876 642 623 615 401	<b>V</b>	-10.2% +10.0% +14.1% -6.5% +18.5% +13.9% -14.7% +33.7%	-166 +120 +112 -61 +100 +76 -106 +101
	Special Immigrant Juvenile Status Temporary Detention Order Child In Need of Services Civil Violation Mental Commitment Voluntary Continuing Services and Support Agreem Other Emergency Custody Order Entrustment Capias	SI TD CS CI MC VA OT EC ET	1,479 1,466 1,325 908 876 642 623 615 401 397	<b>X A Y A Y A Y A</b>	-10.2% +10.0% +14.1% -6.5% +18.5% +13.9% -14.7% +33.7% -0.8%	-166 +120 +112 -61 +100 +76 -106 +101
	Special Immigrant Juvenile Status Temporary Detention Order Child In Need of Services Civil Violation Mental Commitment Voluntary Continuing Services and Support Agreem Other Emergency Custody Order Entrustment	SI TD CS CI MC VA OT EC ET	1,479 1,466 1,325 908 876 642 623 615 401	<b>V</b>	-10.2% +10.0% +14.1% -6.5% +18.5% +13.9% -14.7% +33.7%	-166 +120 +112 -61 +100 +76 -106 +101

<sup>\*</sup> Compared to same time period as previous year

<sup>\*\*</sup> Case Type Categories are defined in the 2017 Virginia Judicial Workload Assessment

The data reported reflect the case management system. The case types reported may not necessitate judicial involvement.



January 2024 thru December 2024 Dispositions (Compared to January 2023 thru December 2023)

			Summary	Change	% Change	Absolute Change
Juvenile	Family Abuse - Protective Order	FP	201	<b>A</b>	+41.5%	+59
Juvenne	Emancipation	EP	46	▼	-20.7%	-12
	Juvenile Support	JS	17	<b>A</b>	+70.0%	+7
	Restoration of Parental Rights	RR	14	<b>A</b>	+180.0%	+9
	Violation Family Abuse Protective Order	PS	13	<b>A</b>	+160.0%	+8
	Protective Order	PC	6	▼	-64.7%	-11
	Qualified Residential Treatment	QR	4	▼	-97.5%	-153
	Restricted Operators License	RL	3	▼	-40.0%	-2
	Violation of Protective Order	PV	3	▼	-40.0%	-2
	Total		207,928	▼	-0.8%	-1,744
	GRAND TOTAL		433,347	▼	-0.4%	-1,728

# **Dispositions by Major Case Category\*\***

Category	Summary	Change	% Change	Absolute Change
Adult Criminal	106,003	<b>A</b>	+0.7%	+739
Child Dependency	19,051	▼	+1.6%	+294
Child in Need of Services/Supervision	4,112	<b>A</b>	+13.7%	+495
Custody and Visitation	117,844	▼	-4.0%	-4,913
Delinquency	32,297	<b>A</b>	+14.7%	+4,129
Juvenile Miscellaneous	5,280	<b>A</b>	-7.1%	-402
New to Workload Study	2,389	<b>A</b>	+36.0%	+632
Other	53,977	<b>A</b>	-7.7%	-4,474
Protective Orders	24,460	<b>A</b>	+0.7%	+178
Support	57,145	<b>A</b>	+2.9%	+1,623
Traffic	10,789	▼	-0.3%	-29
GRAND TOTAL	433,347	▼	-0.4%	-1,728


<sup>\*</sup> Compared to same time period as previous year

<sup>\*\*</sup> Case Type Categories are defined in the 2017 Virginia Judicial Workload Assessment

Chesapeake

January 2024 thru December 2024 Dispositions (Compared to January 2023 thru December 2023)

District: 1 FIPS: 550



## **Dispositions by Division & Code**

Division	Case Type Description	Code	Summary	Change	% Change	Absolute Change
Adult	Misdemeanor	CM	1,941	<b>A</b>	+7.4%	+134
Adult	Show Cause	SC	1,547	▼	-2.9%	-47
	Civil Support	VS	1,457	▼	-2.1%	-32
	Other	OT	1,227	▼	+8.8%	+99
	Felony	CF	530	<b>A</b>	+7.7%	+38
	Remand Support	RS	498	<b>A</b>	+10.9%	+49
	Capias	CA	486	▼	-9.3%	-50
	Family Abuse - Protective Order	FP	483	▼	-10.1%	-54
	Non-Family Abuse Protective Order	AP	169	<b>A</b>	+33.1%	+42
	Motion - Protective Order	MP	71	▼	-9.0%	-7
	Violation Family Abuse Protective Order	PS	21	<b>A</b>	-	+21
	Violation of Protective Order	PV	17	▼	-32.0%	-8
	Restricted License for Non-Support	SL	4	<b>A</b>	+300.0%	+3
	Protective Order	PC	0	▼	-100.0%	-1
	Total		8,451	<b>A</b>	2.3%	+187
Juvenile	Custody Visitation	CV	4,509	▼	-10.7%	-538
Javenne	Remand Custody	RC	421	<b>A</b>	+5.8%	+23
	Misdemeanor	DM	375	<b>A</b>	+12.6%	+42
	Felony	DF	264	<b>A</b>	+3.9%	+10
	Remand Visitation	RV	251	<b>A</b>	+7.3%	+17
	Traffic	T	122	<b>A</b>	+28.4%	+27
	Truancy	TR	109	<b>A</b>	+10.1%	+10
	Non-Family Abuse Protective Order	AP	108	<b>A</b>	+16.1%	+15
	Paternity	PT	78	▼	-34.5%	-41
	Other	OT	42	<b>A</b>	+2.4%	+1
	Show Cause	SC	40	<b>A</b>	+21.2%	+7
	Permanency Planning	PH	39	▼	-20.4%	-10
	Abuse and Neglect	AN	34	▼	-20.9%	-9
	Mental Commitment	MC	27	<b>_</b>	+58.8%	+10
	Foster Care Review	FC	26	<b>V</b>	-27.8%	-10
	Temporary Detention Order	TD	24	<b>A</b>	+14.3%	+3
	Child In Need of Services	CS	19	<u> </u>	+46.2%	+6
	Motion - Protective Order	MP	19		-9.5%	-2
	Emergency Custody Order	EC	17	_	-51.4%	-18
	Status	ST	16	▼	+23.1%	+3
	Initial Foster Care	IF	15	•	-31.8%	-7
	Relief of Custody	CR	12	<b>A</b>	+140.0%	+7
	Special Immigrant Juvenile Status	SI	11	_	+22.2%	+2
	Terminate Parental Rights	TP	10	•	-41.2%	-7
	Entrustment	ET A sure and MA	8	<b>A</b>	-	+8
	Voluntary Continuing Services and Support	•	6	_	+20.0%	+1
	Civil Violation	CI	5	<b>*</b>	-28.6%	-2
	Violation Family Abuse Protective Order	PS	2		75.00/	+2
	Family Abuse - Protective Order	FP	1	<b>.</b>	-75.0%	-3
	HIVEDIA SIDDOT	JS	T	<b>A</b>	-	+1
	Juvenile Support		^	_	100 00/	4
	Capias	CA	0 6 611	<u> </u>	-100.0% -6.4%	-1 -452
			6,611 15,062	*	-100.0% - <b>6.4%</b> -1.7%	-1 - <b>453</b> -266

<sup>\*</sup> Compared to same time period as previous year

<sup>\*\*</sup> Case Type Categories are defined in the 2017 Virginia Judicial Workload Assessment

The data reported reflect the case management system. The case types reported may not necessitate judicial involvement.

January 2024 thru December 2024 Dispositions (Compared to January 2023 thru December 2023)

**Chesapeake**District: 1 FIPS: 550

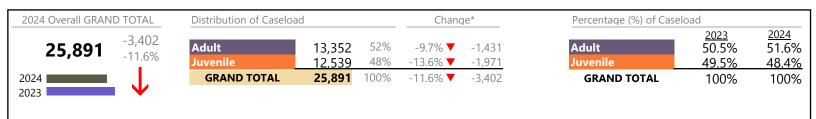
Dispositions by Major Case Category**				
Category	Summary	Change	% Change	Absolute Change
Adult Criminal	4,053	<b>A</b>	+2.8%	+110
Child Dependency	150	<b>A</b>	-15.3%	-27
Child in Need of Services/Supervision	131	<b>A</b>	+12.9%	+15
Custody and Visitation	4,587	▼	-11.2%	-580
Delinquency	678	<b>A</b>	+10.1%	+62
Juvenile Miscellaneous	16	▼	+23.1%	+3
New to Workload Study	16	▼		0
Other	2,507	<b>A</b>	+7.9%	+184
Protective Orders	851	▼	-1.0%	-9
Support	1,951	<b>A</b>	-2.5%	-51
Traffic	122	<b>A</b>	+28.4%	+27
GRAND TOTAL	15,062	▼	-1.7%	-266

<sup>\*</sup> Compared to same time period as previous year

<sup>\*\*</sup> Case Type Categories are defined in the 2017 Virginia Judicial Workload Assessment

January 2024 thru December 2024 Dispositions (Compared to January 2023 thru December 2023)

Virginia Beach
District: 2 FIPS: 810



## **Dispositions by Division & Code**

Division	Case Type Description	Code	Summary	Change	% Change	Absolute Change
A -114	Misdemeanor	CM	2,743	▼	-7.3%	-216
Adult	Civil Support	VS	2,529	<b>V</b>	-11.1%	-316
	Show Cause	SC	2,460	À	+6.9%	+158
	Other	OT	2,196	<del>-</del>	-13.3%	-337
	Family Abuse - Protective Order	FP	928	<b>A</b>	+0.9%	+8
	Remand Support	RS	809	_	-42.3%	-592
	Capias	CA	748	À	-25.1%	-250
	Felony	CF	680	_	+14.5%	+86
	Motion - Protective Order	MP	137	_	+18.1%	+21
	Non-Family Abuse Protective Order	AP	57	<del>-</del>	-23.0%	-17
	Violation of Protective Order	PV	45	·	+125.0%	+25
	Bond Forfeiture	BF	10	<b>₹</b>	-16.7%	-2
	Restricted License for Non-Support	SL	6	Å	+100.0%	+3
	Return of Desposit (Bondsman)	RD	3		1 100.070	+3
	Mental Commitment	MC		$\leftrightarrow$		13
	Criminal Support	CS	1 0	<b>~</b>	-100.0%	-1
	Protective Order	PC	0	<b>▼</b>	-100.0%	-3
		PS	0	¥	-100.0%	-5 -1
	Violation Family Abuse Protective Order  Total	P3	13,352	▼	-100.0% - <b>9.7%</b>	-1,431
	Custody Visitation	CV	· · · · · · · · · · · · · · · · · · ·		-10.9%	-783
Juvenile	Remand Visitation		6,429			-703 -701
		RV	1,184	<b>▼</b>	-37.2% -37.3%	-701 -695
	Remand Custody	RC	1,170		+15.3%	
	Misdemeanor	DM	1,049	<u> </u>		+139
	Traffic	T	506		-4.3%	-23
	Felony	DF	404	<b>V</b>	-4.7%	-20
	Motion - Protective Order	MP	333	<b>.</b>	+0.3%	+1
	Abuse and Neglect	AN	332	<u> </u>	+15.3%	+44
	Paternity	PT	162	<b>A</b>	+47.3%	+52
	Permanency Planning	PH	154	<b>A</b>	+8.5%	+12
	Foster Care Review	FC	134	<b>A</b>	+5.5%	+7
	Status	ST	106	<b>A</b>	-5.4%	-6
	Non-Family Abuse Protective Order	AP	104	<b>A</b>	+15.6%	+14
	Show Cause	SC	99	<b>A</b>	+30.3%	+23
	Initial Foster Care	IF	87	<b>A</b>	+6.1%	+5
	Terminate Parental Rights	TP	62	▼	-22.5%	-18
	Truancy	TR	54	<b>A</b>	+100.0%	+27
	Civil Violation	CI	37	▼	-9.8%	-4
	Other	OT	24	▼	-22.6%	-7
	Child In Need of Services	CS	22	▼	-8.3%	-2
	Special Immigrant Juvenile Status	SI	16	<b>A</b>	+128.6%	+9
	Relief of Custody	CR	13	$\Leftrightarrow$		-
	Capias	CA	11	▼	-66.7%	-22
	Family Abuse - Protective Order	FP	11	<b>A</b>	+37.5%	+3
	Voluntary Continuing Services and Support Agree	r VA	10	▼	-52.4%	-11
	Entrustment	ET	9	$\Leftrightarrow$		-
	Mental Commitment	MC	8	▼	-38.5%	-5
	Emancipation	EP	5	▼	-16.7%	-1
	Temporary Detention Order	TD	2	▼	-71.4%	-5
	Juvenile Support	JS	1	<b>A</b>	-	+1
	Violation Family Abuse Protective Order	PS	1	<u></u>	-50.0%	-1

<sup>\*</sup> Compared to same time period as previous year

<sup>\*\*</sup> Case Type Categories are defined in the 2017 Virginia Judicial Workload Assessment

The data reported reflect the case management system. The case types reported may not necessitate judicial involvement.

January 2024 thru December 2024 Dispositions (Compared to January 2023 thru December 2023)

**GRAND TOTAL** 

Virginia Beach
District: 2 FIPS: 810

-11.6%

			Summary	Change	% Change	Absolute Change
Juvenile	Qualified Residential Treatment	QR	0	▼	-100.0%	-1
Juvernie	Violation of Protective Order	PV	0	▼	-100.0%	-1
	Total		12,539	▼	-13.6%	-1,971
	GRAND TOTAL		25,891	▼	-11.6%	-3,402
Para de la contraction de la c						
Dispositions by IV	lajor Case Category**					
Category			Summary	Change	% Change	<b>Absolute Change</b>
Adult Criminal			5,977	▼	-4.2%	-261
Child Depender	ncy		801	▼	+5.0%	+38
Child in Need o	f Services/Supervision		99	<b>A</b>	+59.7%	+37
Custody and Vis	sitation		6,591	<u> </u>	-10.0%	-731
Delinquency			1,541	▼	+7.4%	+106
Juvenile Miscell	aneous		111	<b>A</b>	-5.9%	-7
New to Workloa	ad Study		53	<b>A</b>	+10.4%	+5
Other	-		5,397	<b>A</b>	-30.3%	-2,341
Protective Orde	ers		1,570	<b>A</b>	+1.9%	+30
Support			3,245	<b>A</b>	-7.3%	-255

506

25,891

The data reported reflect the case management system. The case types reported may not necessitate judicial involvement.

Traffic

 $<sup>\</sup>ensuremath{^{*}}$  Compared to same time period as previous year

<sup>\*\*</sup> Case Type Categories are defined in the 2017 Virginia Judicial Workload Assessment

Portsmouth

January 2024 thru December 2024 Dispositions (Compared to January 2023 thru December 2023)

District: 3 FIPS: 740



# **Dispositions by Division & Code**

Division	Case Type Description	Code	Summary	Change	% Change	Absolute Change
Adult	Show Cause	SC	1,277	<b>A</b>	+5.2%	+63
Aduit	Misdemeanor	CM	1,239	▼	-8.9%	-121
	Other	ОТ	1,009	<b>_</b>	-5.6%	-60
	Civil Support	VS	991	▼	-2.7%	-27
	Capias	CA	470	<b>A</b>	+8.8%	+38
	Family Abuse - Protective Order	FP	380	<b>A</b>	+18.8%	+60
	Felony	CF	261	▼	-41.1%	-182
	Non-Family Abuse Protective Order	AP	79	▼	-14.1%	-13
	Remand Support	RS	66	▼	-14.3%	-11
	Motion - Protective Order	MP	47	▼	-25.4%	-16
	Restricted License for Non-Support	SL	7	<b>A</b>	+16.7%	+1
	Violation of Protective Order	PV	5	<b>A</b>	+25.0%	+1
	Bond Forfeiture	BF	1	<b>A</b>	_	+1
	Return of Desposit (Bondsman)	RD	1	<b>A</b>	-	+1
	Protective Order	PC	0	▼	-100.0%	-2
	Total		5,833	▼	-4.4%	-267
Juvenile	Custody Visitation	CV	2,518	▼	-2.7%	-70
Juvernie	Misdemeanor	DM	289	<b>A</b>	+30.8%	+68
	Felony	DF	136	▼	-15.0%	-24
	Paternity	PT	114	<b>A</b>	+6.5%	+7
	Remand Custody	RC	90	▼	-18.2%	-20
	Remand Visitation	RV	90	▼	-18.2%	-20
	Status	ST	48	<b>A</b>	+29.7%	+11
	Non-Family Abuse Protective Order	AP	47	<b>A</b>	+9.3%	+4
	Traffic	Т	39	▼	-2.5%	-1
	Permanency Planning	PH	21	<b>A</b>	+10.5%	+2
	Emergency Custody Order	EC	19	<b>A</b>	+46.2%	+6
	Terminate Parental Rights	TP	19	<b>A</b>	-	+19
	Show Cause	SC	18	▼	+63.6%	+7
	Family Abuse - Protective Order	FP	16	<b>A</b>	+300.0%	+12
	Foster Care Review	FC	11	▼	-21.4%	-3
	Initial Foster Care	IF	10	<b>A</b>	+42.9%	+3
	Temporary Detention Order	TD	7	<b>A</b>	+16.7%	+1
	Abuse and Neglect	AN	6	<b>A</b>	+100.0%	+3
	Child In Need of Services	CS	6	$\Leftrightarrow$		-
	Civil Violation	CI	6	<b>A</b>	+20.0%	+1
	Mental Commitment	MC	5	▼	-28.6%	-2
	Voluntary Continuing Services and Suppo	rt Agreen VA	3	▼	-25.0%	-1
	Motion - Protective Order	MP	2	$\leftrightarrow$		-
	Other	OT	2	▼	-60.0%	-3
	Relief of Custody	CR	1	▼	-50.0%	-1
	Juvenile Support	JS	0	▼	-100.0%	-1
	Truancy	TR	0	▼	-100.0%	-1
	Total		3,523	▼	-0.1%	-3
	GRAND TOTAL		9,356	▼	-2.8%	-270

<sup>\*</sup> Compared to same time period as previous year

<sup>\*\*</sup> Case Type Categories are defined in the 2017 Virginia Judicial Workload Assessment

The data reported reflect the case management system. The case types reported may not necessitate judicial involvement.

January 2024 thru December 2024 Dispositions (Compared to January 2023 thru December 2023)

Portsmouth

District: 3 F	IPS: 740
---------------	----------

Dispositions by Major Case Category**				
Category	Summary	Change	% Change	Absolute Change
Adult Criminal	2,805	<b>A</b>	-6.9%	-207
Child Dependency	71	<b>A</b>	+44.9%	+22
Child in Need of Services/Supervision	6	▼	-25.0%	-2
Custody and Visitation	2,632	<b>A</b>	-2.3%	-63
Delinquency	443	<b>A</b>	+13.3%	+52
Juvenile Miscellaneous	48	<b>A</b>	+29.7%	+11
New to Workload Study	6	<b>A</b>	+20.0%	+1
Other	1,289	<b>A</b>	-7.7%	-108
Protective Orders	571	<b>A</b>	+9.0%	+47
Support	1,446	▼	-1.5%	-22
Traffic	39	▼	-2.5%	-1
GRAND TOTAL	9,356	<b>V</b>	-2.8%	-270

<sup>\*</sup> Compared to same time period as previous year


<sup>\*\*</sup> Case Type Categories are defined in the 2017 Virginia Judicial Workload Assessment

The data reported reflect the case management system. The case types reported may not necessitate judicial involvement.

Norfolk

January 2024 thru December 2024 Dispositions (Compared to January 2023 thru December 2023)

District: 4 FIPS: 710



## **Dispositions by Division & Code**

Division	Case Type Description	Code	Summary	Change	% Change	Absolute Change
	_	CM	2,698		+12.6%	+302
Adult	Other	OT	2,272	Ā	+14.6%	+289
	Civil Support	VS	1,767	_	+10.2%	+163
	Show Cause	SC	1,479	<b>A</b>	+16.5%	+210
	Capias	CA	763	▼	+5.2%	+38
	Family Abuse - Protective Order	FP	697	<b>A</b>	+3.6%	+24
	Felony	CF	489	▼	-22.1%	-139
	Remand Support	RS	77	$\leftrightarrow$		-
	Non-Family Abuse Protective Order	AP	51	▼	-8.9%	-5
		MP	42	▼	-20.8%	-11
	Protective Order	PC	20	<b>A</b>	+122.2%	+11
	Violation of Protective Order	PV	19	▼	-29.6%	-8
	Violation Family Abuse Protective Order	PS	1	<b>A</b>	_	+1
	Bond Forfeiture	BF	0	▼	-100.0%	-4
	Total		10,375	<b>A</b>	9.2%	+871
Juvenile	Custody Visitation	CV	3,967	<b>A</b>	+2.4%	+94
Javenne	Misdemeanor	DM	548	<b>A</b>	+3.4%	+18
	Felony	DF	344	▼	-19.6%	-84
	Abuse and Neglect	AN	305	▼	-24.5%	-99
	Permanency Planning	PH	207	<b>A</b>	+5.6%	+11
	Mental Commitment	MC	172	<b>A</b>	+16.2%	+24
	Foster Care Review	FC	159	<b>A</b>	+20.5%	+27
	Paternity	PT	151	<b>A</b>	+11.0%	+15
	Status	ST	140	<b>A</b>	-20.0%	-35
	Non-Family Abuse Protective Order	AP	137	<b>A</b>	+45.7%	+43
	Initial Foster Care	IF	111	<b>A</b>	+5.7%	+6
	Remand Visitation	RV	106	▼	-6.2%	-7
	Remand Custody	RC	104	▼	-8.0%	-9
	Other	ОТ	98	<b>A</b>	+66.1%	+39
	Traffic	Т	85	▼	-15.0%	-15
	Terminate Parental Rights	TP	65	<b>A</b>	+30.0%	+15
	Show Cause	SC	64	<b>A</b>	+42.2%	+19
		MP	43	<b>A</b>	+43.3%	+13
	Emergency Custody Order	EC	41	<b>A</b>	+57.7%	+15
	Child In Need of Services	CS	38	<b>A</b>	+100.0%	+19
	Relief of Custody	CR	37	<b>A</b>	+8.8%	+3
	Temporary Detention Order	TD	31	<b>A</b>	+14.8%	+4
	Family Abuse - Protective Order	FP	11	<u> </u>	+37.5%	+3
	Voluntary Continuing Services and Support Agreem		11	▼	-15.4%	-2
	Special Immigrant Juvenile Status	SI	10	<b>A</b>	+900.0%	+9
	Truancy	TR	4	<u> </u>	-	+4
	Emancipation	EP	3 2	▼	-25.0%	-1
	Capias	CA	2	$\leftrightarrow$		-
	Juvenile Support	JS	1		4 607	+1
	Total		6,995	<b>A</b>	1.9%	+130
	GRAND TOTAL		17,370	<b>A</b>	6.1%	+1,001

<sup>\*</sup> Compared to same time period as previous year

<sup>\*\*</sup> Case Type Categories are defined in the 2017 Virginia Judicial Workload Assessment

January 2024 thru December 2024 Dispositions (Compared to January 2023 thru December 2023)

Norfolk
District: 4 FIPS: 710

Dispositions by Major Case Category**				
Category	Summary	Change	% Change	Absolute Change
Adult Criminal	4,829	<b>A</b>	+8.5%	+378
Child Dependency	895	<b>A</b>	-4.2%	-39
Child in Need of Services/Supervision	69	<b>A</b>	+81.6%	+31
Custody and Visitation	4,118	<b>A</b>	+2.7%	+109
Delinquency	931	<b>A</b>	-5.6%	-55
Juvenile Miscellaneous	143	▼	-20.1%	-36
New to Workload Study	10	<b>A</b>	+900.0%	+9
Other	2,901	<b>A</b>	+13.9%	+355
Protective Orders	981	<b>A</b>	+7.3%	+67
Support	2,408	<b>A</b>	+8.9%	+197
Traffic	85	▼	-15.0%	-15
GRAND TOTAL	17,370	<b>A</b>	6.1%	+1,001

<sup>\*</sup> Compared to same time period as previous year

<sup>\*\*</sup> Case Type Categories are defined in the 2017 Virginia Judicial Workload Assessment

2022)

Franklin City
District: 5 FIPS: 620

January 2024 thru December 2024 Dispositions (Compared to January 2023 thru December 2023)



# **Dispositions by Division & Code**

Division	Case Type Description	Code	Summary	Change	% Change	<b>Absolute Chang</b>
Adult	Misdemeanor	CM	172	<b>A</b>	+30.3%	+4
Addit	Other	ОТ	105	▼	+4.0%	+
	Show Cause	SC	73	▼	-14.1%	-1
	Civil Support	VS	55	▼	-40.2%	-3
	Felony	CF	53	<b>A</b>	+65.6%	+2
	Capias	CA	41	<b>A</b>	+10.8%	+
	Family Abuse - Protective Order	FP	20	▼	-16.7%	-
	Remand Support	RS	5	<b>A</b>	+150.0%	+
	Non-Family Abuse Protective Order	AP	2	<b>A</b>	+100.0%	+
	Violation of Protective Order	PV	2	<b>A</b>	-	+
	Motion - Protective Order	MP	1	▼	-80.0%	
	Violation Family Abuse Protective Order	PS	0	▼	-100.0%	-2
	Total	-	529	<b>A</b>	3.1%	+10
uvenile	Custody Visitation	CV	212	▼	-18.8%	-49
aveille	Misdemeanor	DM	64	▼	-9.9%	- 7
	Felony	DF	23	▼	-17.9%	-[
	Permanency Planning	PH	17	▼	-5.6%	_ *
	Foster Care Review	FC	16	<b>A</b>	+45.5%	+ [
	Abuse and Neglect	AN	14	▼	-17.6%	-3
	Status	ST	13	<b>A</b>	+116.7%	+ 7
	Truancy	TR	12	<b>A</b>	+500.0%	+1(
	Terminate Parental Rights	TP	8	<b>A</b>	+166.7%	+ [
	Traffic	T	7	▼	-65.0%	-13
	Remand Custody	RC	6	$\Leftrightarrow$		
	Remand Visitation	RV	6	<b>A</b>	+20.0%	+ ′
	Civil Violation	CI	4	<b>A</b>	+300.0%	+3
	Non-Family Abuse Protective Order	AP	4	<b>A</b>	+300.0%	+3
	Paternity	PT	4	$\Leftrightarrow$		
	Emergency Custody Order	EC	3	<b>A</b>	+50.0%	+ ^
	Show Cause	SC	3	<b>_</b>	-25.0%	
	Other	ОТ	2	<b>A</b>	-	+2
	Temporary Detention Order	TD	2	▼	-71.4%	_[_
	Child In Need of Services	CS	1	<b>A</b>	_	+ '
	Initial Foster Care	IF	1	▼	-66.7%	-2
	Mental Commitment	MC	1	<b>A</b>	-	+ 1
	Relief of Custody	CR	1	<b>A</b>	-	+
	Voluntary Continuing Services and Support	Agreen VA	1	$\Leftrightarrow$		
	Family Abuse - Protective Order	FP	Ô	▼	-100.0%	_^
	Motion - Protective Order	MP	Ö	<b>▼</b>	-100.0%	-4
	Qualified Residential Treatment	QR	Õ	<b>▼</b>	-100.0%	_^
	Total	,	425	▼	-10.9%	-52

#### **Dispositions by Major Case Category\*\***

Category	Summary	Change	% Change	<b>Absolute Change</b>
Adult Criminal	322	<b>A</b>	+20.1%	+54
Child Dependency	58	<b>A</b>	+7.4%	+4

<sup>\*</sup> Compared to same time period as previous year

3/5/2025 1:04:03PM

<sup>\*\*</sup> Case Type Categories are defined in the 2017 Virginia Judicial Workload Assessment

The data reported reflect the case management system. The case types reported may not necessitate judicial involvement.

January 2024 thru December 2024 Dispositions (Compared to January 2023 thru December 2023)

**Franklin City**District: 5 FIPS: 620


Child in Need of Services/Supervision	16	<b>A</b>	+700.0%	+14
Custody and Visitation	216	▼	-18.5%	-49
Delinquency	87	▼	-15.5%	-16
Juvenile Miscellaneous	13	<b>A</b>	+116.7%	+7
New to Workload Study	4	<b>A</b>	+300.0%	+3
Other	130	<b>A</b>	+5.7%	+7
Protective Orders	27	<b>A</b>	-25.0%	-9
Support	74	▼	-33.9%	-38
Traffic	7	▼	-65.0%	-13
GRAND TOTAL	954	▼	-3.6%	-36

<sup>\*</sup> Compared to same time period as previous year

<sup>\*\*</sup> Case Type Categories are defined in the 2017 Virginia Judicial Workload Assessment

January 2024 thru December 2024 Dispositions (Compared to January 2023 thru December 2023)

**Isle of Wight**District: 5 FIPS: 093



## **Dispositions by Division & Code**

Division	Case Type Description	Code	Summary	Change	% Change	Absolute Change
Adult	Misdemeanor	CM	238	<b>A</b>	+47.8%	+77
Aduit	Show Cause	SC	213	<b>A</b>	+13.9%	+26
	Civil Support	VS	185	▼	-9.8%	-20
	Other	ОТ	128	<b>A</b>	+5.8%	+7
	Family Abuse - Protective Order	FP	97	<b>A</b>	+42.6%	+29
	Felony	CF	76	<b>A</b>	+31.0%	+18
	Capias	CA	55	<b>A</b>	-21.4%	-15
	Remand Support	RS	32	<b>A</b>	+88.2%	+15
	Motion - Protective Order	MP	18	<b>A</b>	+80.0%	+8
	Non-Family Abuse Protective Order	AP	9	<b>A</b> .	+800.0%	+8
	Violation Family Abuse Protective Order	PS	3	<b>A</b>	-	+3
	Violation of Protective Order	PV	1	$\leftrightarrow$		_
	Protective Order	PC	0	▼	-100.0%	-1
	Total		1,055	<b>A</b>	17.2%	+155
Juvenile	Custody Visitation	CV	509	▼	-5.0%	-27
Javenne	Misdemeanor	DM	44	▼	-27.9%	-17
	Remand Custody	RC	44	<b>A</b>	+33.3%	+11
	Remand Visitation	RV	43	<b>A</b>	+30.3%	+10
	Traffic	Т	42	▼	-10.6%	-5
	Paternity	PT	23	<b>A</b>	+130.0%	+13
	Truancy	TR	16	<b>A</b>	+166.7%	+10
	Felony	DF	15	▼	-42.3%	-11
	Foster Care Review	FC	8	<b>A</b>	+100.0%	+4
	Show Cause	SC	7	<b>A</b>	+250.0%	+5
	Temporary Detention Order	TD	7	▼	-30.0%	-3
	Initial Foster Care	IF	6	<b>A</b>	+20.0%	+1
	Permanency Planning	PH	6	▼	-57.1%	-8
	Abuse and Neglect	AN	4	▼	-66.7%	-8
	Terminate Parental Rights	TP	4	$\Leftrightarrow$		-
	Voluntary Continuing Services and Support Ac	green VA	4	<b>A</b>	-	+4
	Emergency Custody Order	EC	3	<b>A</b>	+200.0%	+2
	Non-Family Abuse Protective Order	AP	3	<b>A</b>	+50.0%	+1
	Status	ST	3	▼	-66.7%	-6
	Capias	CA	2	$\Leftrightarrow$		-
	Family Abuse - Protective Order	FP	1	<b>A</b>	-	+1
	Relief of Custody	CR	1	▼	-50.0%	-1
	Child In Need of Services	CS	0	▼	-100.0%	-2
	Total		795	▼	-3.2%	-26
	GRAND TOTAL		1,850	<b>A</b>	7.5%	+129

#### **Dispositions by Major Case Category\*\***

Category	Summary	Change	% Change	<b>Absolute Change</b>
Adult Criminal	507	<b>A</b>	+22.2%	+92
Child Dependency	33	<b>A</b>	-19.5%	-8
Child in Need of Services/Supervision	17	<b>A</b>	+112.5%	+9
Custody and Visitation	532	<b>A</b>	-2.6%	-14
Delinquency	67	<b>A</b>	-26.4%	-24

<sup>\*</sup> Compared to same time period as previous year

<sup>\*\*</sup> Case Type Categories are defined in the 2017 Virginia Judicial Workload Assessment

The data reported reflect the case management system. The case types reported may not necessitate judicial involvement.

CPSS - JC	MS CASELOAD	STATISTICS OF TH	E JUVENILE & DOMESTIC REL	ATIONS DISTRICT COURTS
-----------	-------------	------------------	---------------------------	------------------------

January 2024 thru December 2024 Dispositions (Compared to January 2023 thru December 2023)

**Isle of Wight**District: 5 FIPS: 093

Juvenile Miscellaneous	3	▼	-66.7%	-6
Other	257	<b>A</b>	+19.5%	+42
Protective Orders	128	<b>A</b>	+58.0%	+47
Support	264	<b>_</b>	-1.5%	-4
Traffic	42	▼	-10.6%	-5
GRAND TOTAL	1,850	<b>A</b>	7.5%	+129

<sup>\*</sup> Compared to same time period as previous year

<sup>\*\*</sup> Case Type Categories are defined in the 2017 Virginia Judicial Workload Assessment

Southampton

District: 5 FIPS: 175

January 2024 thru December 2024 Dispositions (Compared to January 2023 thru December 2023)



# Dispositions by Division & Code

Misdemeanor							
Show Cause	Division	Case Type Description	Code	Summary	Change	% Change	<b>Absolute Change</b>
Show Cause   St.   89	Δdult				<b>A</b>		
Other         OT         85         ▼ -3.4%         -3.4%         -3.4%         -3.4%         -3.4%         -3.4%         -4.4         -3.1.0.8%         -4.4         -4.2         -3.3.3%         -16         -10.0%         -1.1         -3.3.3%         -16         -10.0%         -1.1         -10.0%         -1.1         -10.0%         -1.1         -10.0%         +1.1         -10.0%         +1.1         -10.0%         +1.1         -10.0%         +1.1         -10.0%         +1.2         -10.0%         +1.2         -10.0%         +1.2         -10.0%         +1.2         -10.0%         +1.2         -10.0%         +1.2         -10.0%         +1.2         -10.0%         +1.2         -10.0%         +1.2         -10.0%         +1.2         -10.0%         +1.2         -1.2         -2.2         -10.0%         +1.2         -1.2	Addit				▼		
Family Abuse - Protective Order		Civil Support	VS		▼		
Felony			OT		▼		
Capies			FP		▼	-10.8%	-4
Remand Support   RS   22		Felony	CF	32	▼		-16
Motion - Protective Order   MP			CA		<b>A</b>		-11
Non-Family Abuse Protective Order		Remand Support	RS	22	<b>A</b>	+100.0%	+11
Violation of Protective Order   PV   5   V   -28.6%   -22   Violation Family Abuse Protective Order   PS   1   V   -75.0%   -3   -3   Total   500   V   -9.1%   -50.00		Motion - Protective Order	MP	7	<b>A</b>	+600.0%	+6
Violation of Protective Order   PV   5   V   -28.6%   -2   Violation Family Abuse Protective Order   PS   1   V   -75.0%   -3   Total   500   V   -9.1%   -50.0		Non-Family Abuse Protective Order	AP	6	<b>A</b>	+100.0%	+3
Violation Family Abuse Protective Order		Violation of Protective Order	PV		▼	-28.6%	-2
Total			PS	1	▼	-75.0%	-3
Misdemeanor   DM   42			•	500	▼		
Remand Custody   RC	luvenile		CV	214	▼		
Remand Visitation   RV   41	Javenne	Misdemeanor	DM	42	<b>A</b>		
Traffic T 28		Remand Custody	RC	41	<b>A</b>		
Non-Family Abuse Protective Order   AP   7		Remand Visitation	RV	41	<b>A</b>	+215.4%	+28
Other         OT         7         ▲         +40.0%         +2           Temporary Detention Order         TD         7         ▲         +16.7%         +1           Abuse and Neglect         AN         5         ▼         -44.4%         -4           Emergency Custody Order         EC         5         ▲         +66.7%         +2           Felony         DF         4         ▼         -66.7%         -8           Paternity         PT         4         ▼         -20.0%         -1           Family Abuse - Protective Order         FP         3         ▲         -         -66.7%         -8           Foster Care Review         FC         3         ▲         -         -100.0%         +2           Status         ST         3         ▲         -         -43         +200.0%         +2           Status         ST         3         ▲         -         -43         +200.0%         +2           Status         ST         3         ▲         -         -         +3           Permanency Planning         PH         2         ▲         -         -         +2           Initial Foster Care         <		Traffic	Т	28	▼	-37.8%	-17
Other         OT         7         ▲         +40.0%         +2           Temporary Detention Order         TD         7         ▲         +16.7%         +1           Abuse and Neglect         AN         5         ▼         -44.4%         -4           Emergency Custody Order         EC         5         ▲         +66.7%         +2           Felony         DF         4         ▼         -66.7%         -8           Paternity         PT         4         ▼         -66.7%         -8           Paternity         PT         4         ▼         -20.0%         -1           Family Abuse - Protective Order         FP         3         A         -         -20.0%         -1           Family Abuse - Protective Order         FP         3         A         -         -20.0%         -1           Foster Care Review         FC         3         A         +200.0%         +2           Status         ST         3         A         -         +3           Permanency Planning         PH         2         A         -         +2           Initial Foster Care         IF         1         Y         -50.0%         -1		Non-Family Abuse Protective Order	AP	7	<b>A</b>	+75.0%	+3
Abuse and Neglect Emergency Custody Order EC 5 A +66.7% +2 Felony DF 4 V -66.7% -8 Paternity PT 4 V -20.0% -1 Family Abuse - Protective Order FP 3 A +3 Foster Care Review FC 3 A +200.0% +2 Status ST 3 A +3 Permanency Planning PH 2 Initial Foster Care IF Motion - Protective Order MP 1 V -50.0% -1 Restoration of Parental Rights RR 1 A - +1 Show Cause SC 1 Civil Violation CI Civil Violation CI Relief of Custody CR  0 V -100.0% -1 Total 420 A 0.2% +1			OT	7	<b>A</b>	+40.0%	+2
Emergency Custody Order Felony DF 4 V -66.7% Paternity PT 4 V -20.0% Paternity Family Abuse - Protective Order FP 3 Foster Care Review FC Status ST 3 A +200.0% F2 Status Permanency Planning PH 2 Initial Foster Care Motion - Protective Order MP 1 Restoration of Parental Rights RR 1 Child In Need of Services CS CS 0 V -100.0% -1 Civil Violation CI Relief of Custody CR 0 V -100.0% -1 Total  420 A 0.2% +1		Temporary Detention Order	TD	7	<b>A</b>	+16.7%	+1
Felony		Abuse and Neglect	AN	5	▼	-44.4%	-4
Felony Paternity PT 4 V -66.7% Paternity PT 4 V -20.0% -1 Family Abuse - Protective Order FP 3 Foster Care Review FC 3 Status ST 3 A +200.0% +2 Status Permanency Planning PH 2 Initial Foster Care IF Motion - Protective Order MP 1 V -50.0% -1 Restoration of Parental Rights RR 1 A - +1 Show Cause SC 1 Child In Need of Services CS 0 V -100.0% -1 Civil Violation CI Relief of Custody CR 0 V -100.0% -1 Total		Emergency Custody Order	EC	5	<b>A</b>	+66.7%	+2
Paternity       PT       4       ▼ -20.0%       -1         Family Abuse - Protective Order       FP       3       ▲ +3         Foster Care Review       FC       3       ▲ +200.0%       +2         Status       ST       3       ▲ +3         Permanency Planning       PH       2       ▲ +2         Initial Foster Care       IF       1       → - +2         Motion - Protective Order       MP       1       ▼ -50.0%       -1         Restoration of Parental Rights       RR       1       ▲ - + +1         Show Cause       SC       1       ▲ - + +1         Child In Need of Services       CS       0       ▼ -100.0%       -1         Civil Violation       CI       0       ▼ -100.0%       -2         Relief of Custody       CR       0       ▼ -100.0%       -1         Total       420       ▲ 0.2%       +1			DF		▼	-66.7%	-8
Foster Care Review			PT	4	▼	-20.0%	-1
Foster Care Review		Family Abuse - Protective Order	FP	3	<b>A</b>	_	+3
Status       ST       3       ▲       -       +3         Permanency Planning       PH       2       ▲       -       +2         Initial Foster Care       IF       1       ↔       -       -         Motion - Protective Order       MP       1       ▼       -50.0%       -1         Restoration of Parental Rights       RR       1       ▲       -       +1         Show Cause       SC       1       ▲       -       +1         Child In Need of Services       CS       0       ▼       -100.0%       -1         Civil Violation       CI       0       ▼       -100.0%       -2         Relief of Custody       CR       0       ▼       -100.0%       -1         Total       420       ▲       0.2%       +1			FC		<b>A</b>	+200.0%	
Permanency Planning       PH       2       ▲       -       +2         Initial Foster Care       IF       1       ↔       -       -         Motion - Protective Order       MP       1       ▼       -50.0%       -1         Restoration of Parental Rights       RR       1       ▲       -       +1         Show Cause       SC       1       ▲       -       +1         Child In Need of Services       CS       0       ▼       -100.0%       -1         Civil Violation       CI       0       ▼       -100.0%       -2         Relief of Custody       CR       0       ▼       -100.0%       -1         Total       420       ▲       0.2%       +1			ST		<b>A</b>	-	
Initial Foster Care		Permanency Planning	PH		<b>A</b>	-	
Motion - Protective Order       MP       1       ▼       -50.0%       -1         Restoration of Parental Rights       RR       1       ▲       -       +1         Show Cause       SC       1       ▲       -       +1         Child In Need of Services       CS       0       ▼       -100.0%       -1         Civil Violation       CI       0       ▼       -100.0%       -2         Relief of Custody       CR       0       ▼       -100.0%       -1         Total       420       ▲       0.2%       +1			IF	- 1	$\Leftrightarrow$		-
Restoration of Parental Rights       RR       1       ▲       -       +1         Show Cause       SC       1       ▲       -       +1         Child In Need of Services       CS       0       ▼       -100.0%       -1         Civil Violation       CI       0       ▼       -100.0%       -2         Relief of Custody       CR       0       ▼       -100.0%       -1         Total       420       ▲       0.2%       +1			MP	1	<b>V</b>	-50.0%	-1
Show Cause       SC       1       ▲       -       +1         Child In Need of Services       CS       0       ▼       -100.0%       -1         Civil Violation       CI       0       ▼       -100.0%       -2         Relief of Custody       CR       0       ▼       -100.0%       -1         Total       420       ▲       0.2%       +1				1	<b>A</b>	-	
Child In Need of Services         CS         0         ▼         -100.0%         -1           Civil Violation         CI         0         ▼         -100.0%         -2           Relief of Custody         CR         0         ▼         -100.0%         -1           Total         420         ▲         0.2%         +1				1	<b>A</b>	_	+1
Civil Violation         CI         0         ▼         -100.0%         -2           Relief of Custody         CR         0         ▼         -100.0%         -1           Total         420         ▲         0.2%         +1				Ò	▼	-100.0%	
Relief of Custody         CR         0         ▼         -100.0%         -1           Total         420         ▲         0.2%         +1				-	▼		
Total 420 ▲ 0.2% +1				-	· <b>▼</b>		
GRAND TOTAL 920 ▼ _5.1%/49							
		GRAND TOTAL		920		-5.1%	-49

# **Dispositions by Major Case Category\*\***

Category	Summary	Change	% Change	<b>Absolute Change</b>
Adult Criminal	234	▼	-19.3%	-56
Child Dependency	11	<b>A</b>	-8.3%	-1
Child in Need of Services/Supervision	0	▼	-100.0%	-1
Custody and Visitation	218	▼	-16.8%	-44
Delinquency	47	<b>A</b>	-7.8%	-4
Juvenile Miscellaneous	3	<b>A</b>	-	+3

<sup>\*</sup> Compared to same time period as previous year

<sup>\*\*</sup> Case Type Categories are defined in the 2017 Virginia Judicial Workload Assessment

The data reported reflect the case management system. The case types reported may not necessitate judicial involvement.

January 2024 thru December 2024 Dispositions (Compared to January 2023 thru December 2023)

**Southampton**District: 5 FIPS: 175

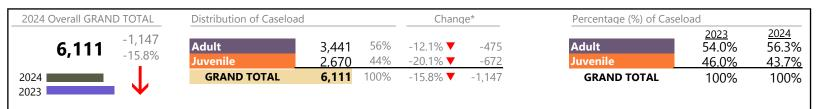
New to Workload Study	Ü	<b>V</b>	-100.0%	-2
Other	209	<b>A</b>	+50.4%	+70
Protective Orders	57	<b>A</b>	+21.3%	+10
Support	113	<b>_</b>	-5.8%	-7
Traffic	28	▼	-37.8%	-17
GRAND TOTAL	920		-5.1%	-49

<sup>\*</sup> Compared to same time period as previous year

<sup>\*\*</sup> Case Type Categories are defined in the 2017 Virginia Judicial Workload Assessment

January 2024 thru December 2024 Dispositions (Compared to January 2023 thru December 2023)

Suffolk District: 5 FIPS: 800



# **Dispositions by Division & Code**

Division	Case Type Description	Code	Summary	Change	% Change	Absolute Change
Adult	Show Cause	SC	768	▼	+0.3%	+2
Addit	Civil Support	VS	718	<b>A</b>	+0.1%	+1
	Misdemeanor	CM	628	▼	-10.5%	-74
	Other	OT	539	▼	-31.3%	-246
	Family Abuse - Protective Order	FP	278	<b>A</b>	+9.0%	+23
	Capias	CA	189	▼	-11.7%	-25
	Felony	CF	187	<b>A</b>	+4.5%	+8
	Remand Support	RS	92	▼	-63.5%	-160
	Motion - Protective Order	MP	24	<b>A</b>	+9.1%	+2
	Non-Family Abuse Protective Order	AP	8	▼	-65.2%	-15
	Restricted License for Non-Support	SL	6	<b>A</b>	+500.0%	+5
	Violation of Protective Order	PV	4		_	+4
	Total		3,441	▼	-12.1%	-475
Juvenile	Custody Visitation	CV	1,556	▼	-2.2%	-35
Javenne	Misdemeanor	DM	288	▼	-17.9%	-63
	Remand Visitation	RV	139	▼	-53.8%	-162
	Remand Custody	RC	136	▼	-55.7%	-171
	Felony	DF	120	▼	-34.8%	-64
	Status	ST	64	▼	-24.7%	-21
	Traffic	T	57	<b>A</b>	+9.6%	+5
	Paternity	PT	45	<b>A</b>	+9.8%	+4
	Non-Family Abuse Protective Order	AP	40	<b>A</b>	+29.0%	+9
	Emergency Custody Order	EC	38	▼	-68.3%	-82
	Temporary Detention Order	TD	34	▼	-73.4%	-94
	Foster Care Review	FC	31	<b>A</b>	+138.5%	+18
	Permanency Planning	PH	23	▼	-8.0%	-2
	Initial Foster Care	IF	18	<b>A</b>	+100.0%	+9
	Abuse and Neglect	AN	14	<b>A</b>	+40.0%	+4
	Terminate Parental Rights	TP	14	<b>A</b>	+27.3%	+3
	Other	OT	12	▼	-67.6%	-25
	Capias	CA	10	<b>A</b>	+42.9%	+3
	Relief of Custody	CR	10	<b>A</b>	+233.3%	+7
	Show Cause	SC	6	<b>A</b>	+100.0%	+3
	Mental Commitment	MC	5	▼	-50.0%	-5
	Voluntary Continuing Services and Support	t Agreen VA	4	▼	-50.0%	-4
	Family Abuse - Protective Order	FP	3	▼	-50.0%	-3
	Child In Need of Services	CS	2	<b>A</b>	+100.0%	+1
	Civil Violation	CI	1	<b>A</b>	-	+1
	Child at Risk	RI	0	▼	-100.0%	-6
	Motion - Protective Order	MP	0		-100.0%	-2
	Total		2,670	▼	-20.1%	-672
	GRAND TOTAL		6,111	▼	-15.8%	-1,147

#### **Dispositions by Major Case Category\*\***

Category	Summary	Change	% Change	Absolute Change
Adult Criminal	1,504	<b>A</b>	-3.0%	-46
Child Dependency	114	<b>A</b>	+34.1%	+29

<sup>\*</sup> Compared to same time period as previous year

<sup>\*\*</sup> Case Type Categories are defined in the 2017 Virginia Judicial Workload Assessment

The data reported reflect the case management system. The case types reported may not necessitate judicial involvement.

CPSS - JCMS CASELOAD STATISTICS OF THE JUVENILE & DOMESTIC RELATIONS DISTRICT COURTS
--

January 2024 thru December 2024 Dispositions (Compared to January 2023 thru December 2023)

District: 5 FIPS: 800

Child in Need of Services/Supervision	4	<b>A</b>	+300.0%	+3
Custody and Visitation	1,601	<b>A</b>	-1.9%	-31
Delinquency	422	<b>A</b>	-22.6%	-123
Juvenile Miscellaneous	64	▼	-24.7%	-21
New to Workload Study	1	<b>A</b>	-	+1
Other	995	▼	-48.7%	-945
Protective Orders	353	▼	+4.1%	+14
Support	996	<b>A</b>	-3.2%	-33
Traffic	57	<b>A</b>	+9.6%	+5
GRAND TOTAL	6,111	▼	-15.8%	-1,147


<sup>\*</sup> Compared to same time period as previous year

<sup>\*\*</sup> Case Type Categories are defined in the 2017 Virginia Judicial Workload Assessment

Brunswick

January 2024 thru December 2024 Dispositions (Compared to January 2023 thru December 2023)

District: 6 FIPS: 025



## **Dispositions by Division & Code**

Division	Cose Type Description	Code		Cl	0/ 61	Alecch to Chance
Division	Case Type Description		Summary	Change	% Change	Absolute Change
Adult	Misdemeanor	CM	119	<u> </u>	+67.6%	+48
	Civil Support	VS	93	<b>A</b>	+9.4%	+8
	Other	OT	91	<b>A</b>	+23.0%	+17
	Show Cause	SC	81	<b>A</b>	+9.5%	+7
	Capias	CA	39	<b>A</b>	+44.4%	+12
	Felony	CF	35	<u> </u>	+84.2%	+16
	Family Abuse - Protective Order	FP	33	<b>▼</b>	-19.5%	-8
	Non-Family Abuse Protective Order	AP	5	<u> </u>	-	+5
	Motion - Protective Order	MP	2	▼	-50.0%	-2
	Emergency Substantial Risk Order	SR	1	<b>A</b>	-	+1
	Remand Support	RS	1	▼	-80.0%	-4
	Restricted License for Non-Support	SL	1	<b>A</b>	-	+1
	Violation of Protective Order	PV	1	<b>A</b>	-	+1
	Protective Order	PC	0	▼	-100.0%	-1
	Total		502		25.2%	+101
Juvenile	Custody Visitation	CV	209	▼	-1.4%	-3
Ja v Cillic	Misdemeanor	DM	73	$\leftrightarrow$		-
	Traffic	Т	65	<b>A</b>	+25.0%	+13
	Abuse and Neglect	AN	33	<b>A</b>	+120.0%	+18
	Felony	DF	20	<b>A</b>	+150.0%	+12
	Non-Family Abuse Protective Order	AP	13	<b>A</b>	+550.0%	+11
	Foster Care Review	FC	8	<b>A</b>	+166.7%	+5
	Show Cause	SC	8	▼	+14.3%	+1
	Paternity	PT	7	<b>A</b>	+133.3%	+4
	Capias	CA	4	<b>A</b>	+300.0%	+3
	Civil Violation	CI	4	<b>A</b>	+100.0%	+2
	Remand Custody	RC	4	▼	-33.3%	-2
	Remand Visitation	RV	4	$\leftrightarrow$		-
	Permanency Planning	PH	3	▼	-25.0%	-1
	Emergency Custody Order	EC	2	<b>A</b>	-	+2
	Initial Foster Care	IF	2	▼	-50.0%	-2
	Terminate Parental Rights	TP	2	$\leftrightarrow$		-
	Child In Need of Services	CS	1	<b>A</b>	-	+1
	Child at Risk	RI	0	▼	-100.0%	-1
	Family Abuse - Protective Order	FP	0	▼	-100.0%	-1
	Other	OT	0	▼	-100.0%	-1
	Relief of Custody	CR	0	▼	-100.0%	-1
	Status	ST	0	▼	-100.0%	-1
	Total		462	<b>A</b>	14.6%	+59
	GRAND TOTAL		964	<b>A</b>	19.9%	+160

#### **Dispositions by Major Case Category\*\***

Category	Summary	Change	% Change	<b>Absolute Change</b>
Adult Criminal	216	<b>A</b>	+42.1%	+64
Child Dependency	48	<b>A</b>	+60.0%	+18
Child in Need of Services/Supervision	1	<b>A</b>		0
Custody and Visitation	216	<b>A</b>	+0.5%	+1

<sup>\*</sup> Compared to same time period as previous year

<sup>\*\*</sup> Case Type Categories are defined in the 2017 Virginia Judicial Workload Assessment

The data reported reflect the case management system. The case types reported may not necessitate judicial involvement.

CPSS - JCMS CASELOAD STATISTICS OF THE JUVENILE & DOMESTIC RELATIONS DISTRICT COL	RTS
---	-----

January 2024 thru December 2024 Dispositions (Compared to January 2023 thru December 2023)

Bru	ınswick
District: 6	FIPS: 025

GRAND TOTAL	964	<b>A</b>	19.9%	+160
Traffic	65	<b>A</b>	+25.0%	+13
Support	153	<b>A</b>	+22.4%	+28
Protective Orders	53	<b>A</b>	+10.4%	+5
Other	102	<b>A</b>	+13.3%	+12
New to Workload Study	5	<b>A</b>	+150.0%	+3
Juvenile Miscellaneous	0	▼	-100.0%	-1
Delinquency	105	<b>A</b>	+19.3%	+17

The data reported reflect the case management system. The case types reported may not necessitate judicial involvement.

3/5/2025 1:04:03PM

<sup>\*</sup> Compared to same time period as previous year

<sup>\*\*</sup> Case Type Categories are defined in the 2017 Virginia Judicial Workload Assessment

January 2024 thru December 2024 Dispositions (Compared to January 2023 thru December 2023)

**Emporia** District: 6 FIPS: 595

2024 Overall GRAND TOTAL Distribution of Caseload Change\* Percentage (%) of Caseload 2024 <u>2023</u> +758% Adult 11.1% ▲ Adult 58.0% 621 360 +36 52.8% 1.1% luvenile 42% -10.0% **▼** 47.2% 42.0% 261 Juvenile **GRAND TOTAL GRAND TOTAL** 2024 621 100% 1.1% ▲ +7100% 100% 2023

# **Dispositions by Division & Code**

Division	Case Type Description	Code	Summary	Change	% Change	Absolute Change
Adult	Misdemeanor	CM	98	<b>A</b>	+66.1%	+39
Aduit	Show Cause	SC	65	<b>A</b>	+1.6%	+1
	Other	ОТ	59	▼	+1.7%	+1
	Civil Support	VS	52	▼	-21.2%	-14
	Felony	CF	29	<b>A</b>	+20.8%	+5
	Capias	CA	27	▼	-3.6%	-1
	Family Abuse - Protective Order	FP	21	<b>A</b>	+5.0%	+1
	Non-Family Abuse Protective Order	AP	6	<b>A</b>	+200.0%	+4
	Motion - Protective Order	MP	2	<b>A</b>	-	+2
	Restricted License for Non-Support	SL	1	▼	-50.0%	-1
	Violation Family Abuse Protective Order	PS	0	▼	-100.0%	-1
	Total		360	<b>A</b>	11.1%	+36
Juvenile	Custody Visitation	CV	121	▼	-14.2%	-20
Juvenne	Misdemeanor	DM	40	▼	-27.3%	-15
	Terminate Parental Rights	TP	14	<b>A</b>	+366.7%	+11
	Felony	DF	13	<b>A</b>	+160.0%	+8
	Foster Care Review	FC	12	<b>A</b>	+140.0%	+7
	Traffic	T	12	▼	-50.0%	-12
	Status	ST	10	<b>A</b>	-	+10
	Paternity	PT	9	<b>A</b>	+12.5%	+1
	Permanency Planning	PH	8	▼	-27.3%	-3
	Abuse and Neglect	AN	7	▼	-36.4%	-4
	Initial Foster Care	IF	4	▼	-55.6%	-5
	Voluntary Continuing Services and Support	Agreen VA	3	$\Leftrightarrow$		-
	Capias	CA	2	$\leftrightarrow$		-
	Temporary Detention Order	TD	2	<b>A</b>	+100.0%	+1
	Child In Need of Services	CS	1	$\Leftrightarrow$		-
	Civil Violation	CI	1	<b>A</b>	-	+1
	Remand Custody	RC	1	<b>A</b>	-	+1
	Show Cause	SC	1	▼	-80.0%	-4
	Non-Family Abuse Protective Order	AP	0	▼	-100.0%	-2
	Special Immigrant Juvenile Status	SI	0	▼	-100.0%	-2
	Truancy	TR	00	▼	-100.0%	-2
	Total		261	▼	-10.0%	-29
	GRAND TOTAL		621	<b>A</b>	1.1%	+7

### **Dispositions by Major Case Category\*\***

Category	Summary	Change	% Change	Absolute Change
Adult Criminal	181	<b>A</b>	+39.2%	+51
Child Dependency	48	<b>A</b>	+14.3%	+6
Child in Need of Services/Supervision	1	▼	-66.7%	-2
Custody and Visitation	130	▼	-12.8%	-19
Delinquency	56	<b>A</b>	-16.4%	-11
Juvenile Miscellaneous	10	<b>A</b>	-	+10
New to Workload Study	1	<b>A</b>	-50.0%	-1
Other	62	<b>A</b>	+5.1%	+3

<sup>\*</sup> Compared to same time period as previous year

<sup>\*\*</sup> Case Type Categories are defined in the 2017 Virginia Judicial Workload Assessment

The data reported reflect the case management system. The case types reported may not necessitate judicial involvement.

CPSS - JCMS CASELOAD STATISTICS OF THE JUVENILE & DOMESTIC RELATIONS DISTRICT COURTS
--

January 2024 thru December 2024 Dispositions (Compared to January 2023 thru December 2023)

**Emporia**District: 6 FIPS: 595

Protective Orders	29	<b>A</b>	+20.8%	+5
Support	91	▼	-20.2%	-23
Traffic	12	▼	-50.0%	-12
GRAND TOTAL	621	<b>A</b>	1.1%	+7

3/5/2025 1:04:03PM


<sup>\*</sup> Compared to same time period as previous year

<sup>\*\*</sup> Case Type Categories are defined in the 2017 Virginia Judicial Workload Assessment

Greensville

January 2024 thru December 2024 Dispositions (Compared to January 2023 thru December 2023)

District: 6 FIPS: 081



## **Dispositions by Division & Code**

Division	Case Type Description	Code	Summary	Change	% Change	Absolute Change
Adult	Other	ОТ	59	<b>A</b>	+28.3%	+13
Addit	Show Cause	SC	57	<b>A</b>	+9.6%	+5
	Misdemeanor	CM	53	<b>A</b>	+55.9%	+19
	Civil Support	VS	52	<b>A</b>	+6.1%	+3
	Felony	CF	40	<b>A</b>	+471.4%	+33
	Capias	CA	24	▼	-36.8%	-14
	Family Abuse - Protective Order	FP	16	<b>A</b>	+60.0%	+6
	Remand Support	RS	1	<b>A</b>	-	+1
	Restricted License for Non-Support	SL	1	$\leftrightarrow$		-
	Non-Family Abuse Protective Order	AP	0	▼	-100.0%	-1
	Violation of Protective Order	PV	0	▼	-100.0%	-1
	Total		303	<b>A</b>	26.8%	+64
Juvenile	Custody Visitation	CV	118	▼	-13.2%	-18
Javenne	Misdemeanor	DM	51	<b>A</b>	+37.8%	+14
	Traffic	T	20	▼	-25.9%	-7
	Felony	DF	18	<b>A</b>	+63.6%	+7
	Foster Care Review	FC	15	▼	-11.8%	-2
	Emergency Custody Order	EC	7	▼	-46.2%	-6
	Abuse and Neglect	AN	6	<b>A</b>	+100.0%	+3
	Temporary Detention Order	TD	5	▼	-28.6%	-2
	Permanency Planning	PH	4	<b>A</b>	+33.3%	+1
	Status	ST	4	<b>A</b>	+100.0%	+2
	Remand Visitation	RV	3	<b>A</b>	-	+3
	Show Cause	SC	3	<b>A</b>	+200.0%	+2
	Child In Need of Services	CS	2	▼	-50.0%	-2
	Initial Foster Care	IF	2	$\Leftrightarrow$		-
	Non-Family Abuse Protective Order	AP	2	<b>A</b>	-	+2
	Paternity	PT	2	▼	-66.7%	-4
	Remand Custody	RC	2	<b>A</b>	-	+2
	Truancy	TR	1	<b>A</b>	-	+1
	Civil Violation	CI	0	▼	-100.0%	-1
	Qualified Residential Treatment	QR	0	▼	-100.0%	-1
	Terminate Parental Rights	TP	0	▼	-100.0%	-12
	Total		265	▼	-6.4%	-18

### **Dispositions by Major Case Category\*\***

Category	Summary	Change	% Change	Absolute Change
Adult Criminal	147	<b>A</b>	+44.1%	+45
Child Dependency	27	▼	-28.9%	-11
Child in Need of Services/Supervision	3	<b>A</b>	-25.0%	-1
Custody and Visitation	120	▼	-15.5%	-22
Delinquency	72	<b>A</b>	+46.9%	+23
Juvenile Miscellaneous	4	<b>A</b>	+100.0%	+2
New to Workload Study	0	▼	-100.0%	-1
Other	77	<b>A</b>	+16.7%	+11

<sup>\*</sup> Compared to same time period as previous year

<sup>\*\*</sup> Case Type Categories are defined in the 2017 Virginia Judicial Workload Assessment

The data reported reflect the case management system. The case types reported may not necessitate judicial involvement.

	CPSS -	<b>JCMS CASELOAD STAT</b>	ISTICS OF THE JUVENILE &	DOMESTIC RELATIONS DISTRICT COURTS
--	--------	---------------------------	--------------------------	------------------------------------

January 2024 thru December 2024 Dispositions (Compared to January 2023 thru December 2023)

**Greensville**District: 6 FIPS: 081

Protective Orders	18	<b>A</b>	+63.6%	+7
Support	80	▼		0
Traffic	20	▼	-25.9%	-7
GRAND TOTAL	568	<b>A</b>	8.8%	+46

3/5/2025 1:04:03PM

<sup>\*</sup> Compared to same time period as previous year

<sup>\*\*</sup> Case Type Categories are defined in the 2017 Virginia Judicial Workload Assessment

Hopewell

January 2024 thru December 2024 Dispositions (Compared to January 2023 thru December 2023)

District: 6 FIPS: 670



#### **Dispositions by Division & Code**

Dispositions by						
Division	Case Type Description	Code	Summary	Change	% Change	<b>Absolute Change</b>
Adult	Misdemeanor	CM	280	▼	-0.4%	-1
Addit	Show Cause	SC	231	▼	-8.0%	-20
	Civil Support	VS	227	<b>A</b>	+20.1%	+38
	Other	ОТ	142	▼	-14.5%	-24
	Family Abuse - Protective Order	FP	139	<b>A</b>	+6.1%	+8
	Capias	CA	109	<b>A</b>	+11.2%	+11
	Felony	CF	84	<b>A</b>	+15.1%	+11
	Motion - Protective Order	MP	21	<b>A</b>	+110.0%	+11
	Violation of Protective Order	PV	10	<b>A</b>	+100.0%	+5
	Non-Family Abuse Protective Order	AP	2	<u></u>	-71.4%	-5
	Violation Family Abuse Protective Order	PS	2	, <b>A</b>	7 1.170	+2
	Bond Forfeiture	BF	1	_	_	+1
	Restricted License for Non-Support	SL	1	$\Leftrightarrow$		-
	Emergency Substantial Risk Order	SR	0	▼	-100.0%	-4
	Protective Order	PC		Ť	-100.0%	-1
	Remand Support	RS	0	¥	-100.0%	-1 -2
	Total	К3			2.5%	+30
			1,249			
Juvenile	Custody Visitation	CV	603		-15.9%	-114
	Misdemeanor	DM	111	▼	-27.5%	-42
	Traffic	Т	68	<b>A</b>	+30.8%	+16
	Foster Care Review	FC	59	<b>A</b>	+13.5%	+7
	Felony	DF	56	<b>A</b>	+12.0%	+6
	Abuse and Neglect	AN	27	▼	-37.2%	-16
	Permanency Planning	PH	22	▼	-15.4%	-4
	Initial Foster Care	IF	17	$\leftrightarrow$		-
	Show Cause	SC	15	<b>A</b>	-11.8%	-2
	Non-Family Abuse Protective Order	AP	13	▼	-31.6%	-6
	Emergency Custody Order	EC	12	<b>A</b>	+9.1%	+1
	Paternity	PT	12	<b>A</b>	+100.0%	+6
	Status	ST	11	▼	-26.7%	-4
	Truancy	TR	11	▼	-21.4%	-3
	Temporary Detention Order	TD	9	<b>A</b>	+28.6%	+2
	Mental Commitment	MC	7	<b>A</b>	+75.0%	+3
	Terminate Parental Rights	TP	7	▼	-73.1%	-19
	Civil Violation	CI	5	<b>A</b>	+150.0%	+3
	Capias	CA	4	<b>A</b>	-	+4
	Relief of Custody	CR	4	<b>A</b>	+100.0%	+2
	Voluntary Continuing Services and Support Ag	green VA	4	<b>A</b>	+100.0%	+2
	Remand Custody	RC	2	▼	-33.3%	-1
	Remand Visitation	RV	2 2	▼	-33.3%	-1
	Other	ОТ	1	<b>A</b>	-	+1
	Child In Need of Services	CS	0	▼	-100.0%	-1
	Family Abuse - Protective Order	FP	0	▼	-100.0%	-2
	Motion - Protective Order	MP	0	▼	-100.0%	-3
	Qualified Residential Treatment	QR	Õ	▼	-100.0%	-3
	Special Immigrant Juvenile Status	SI	Õ	▼	-100.0%	-5
	Total		1,082	▼	-13.8%	-173
	GRAND TOTAL		2,331	▼	-5.8%	-143
			_,		0.0.0	. 10

<sup>\*</sup> Compared to same time period as previous year

<sup>\*\*</sup> Case Type Categories are defined in the 2017 Virginia Judicial Workload Assessment

January 2024 thru December 2024 Dispositions (Compared to January 2023 thru December 2023)

**Hopewell** District: 6 FIPS: 670


Dispositions by Major Case Category**				
Category	Summary	Change	% Change	Absolute Change
Adult Criminal	607	<b>A</b>	-0.3%	-2
Child Dependency	140	▼	-18.1%	-31
Child in Need of Services/Supervision	16	<b>A</b>	+6.7%	+1
Custody and Visitation	615	<b>A</b>	-14.9%	-108
Delinquency	181	<b>A</b>	-17.7%	-39
Juvenile Miscellaneous	12	<b>A</b>	-20.0%	-3
New to Workload Study	5	▼	-54.5%	-6
Other	174	▼	-11.2%	-22
Protective Orders	175	▼	+1.7%	+3
Support	338	<b>A</b>	+16.6%	+48
Traffic	68	<b>A</b>	+30.8%	+16
GRAND TOTAL	2,331	▼	-5.8%	-143

<sup>\*</sup> Compared to same time period as previous year

<sup>\*\*</sup> Case Type Categories are defined in the 2017 Virginia Judicial Workload Assessment

January 2024 thru December 2024 Dispositions (Compared to January 2023 thru December 2023)

Prince George
District: 6 FIPS: 149



#### **Dispositions by Division & Code**

Division	Case Type Description	Code	Summary	Change	% Change	Absolute Change
Adult	Misdemeanor	CM	263	<b>A</b>	+24.1%	+51
Adult	Other	OT	199	<b>A</b>	+74.6%	+85
	Civil Support	VS	180	▼	-9.5%	-19
	Family Abuse - Protective Order	FP	138	<b>A</b>	+35.3%	+36
	Show Cause	SC	126	<b>A</b>	+5.9%	+ 7
	Felony	CF	79	<b>A</b>	+6.8%	+ [
	Capias	CA	58	▼	-15.9%	-11
	Motion - Protective Order	MP	13	$\Leftrightarrow$		
	Non-Family Abuse Protective Order	AP	9	<b>A</b>	+125.0%	+ 5
	Remand Support	RS	3	<b>A</b>	-	+3
	Protective Order	PC	0	▼	-100.0%	-2
	Total		1,068	<b>A</b>	17.6%	+160
Juvenile	Custody Visitation	CV	584	<b>A</b>	+14.5%	+74
Javenne	Misdemeanor	DM	162	<b>A</b>	+58.8%	+60
	Felony	DF	73	<b>A</b>	+21.7%	+13
	Traffic	T	64	<b>A</b>	+25.5%	+13
	Non-Family Abuse Protective Order	AP	26	<b>A</b>	+18.2%	+4
	Civil Violation	CI	18	<b>A</b>	+38.5%	+ 5
	Show Cause	SC	17	<b>A</b>	+142.9%	+1(
	Foster Care Review	FC	14	<b>A</b>	+100.0%	+7
	Family Abuse - Protective Order	FP	12	<b>A</b>	+1,100.0%	+11
	Capias	CA	9	<b>A</b>	+50.0%	+3
	Paternity	PT	6	<b>A</b>	+50.0%	+2
	Terminate Parental Rights	TP	6	<b>A</b>	-	+(
	Remand Custody	RC	3	<b>A</b>	-	+3
	Abuse and Neglect	AN	2	▼	-81.8%	-9
	Initial Foster Care	IF	2	▼	-75.0%	-6
	Permanency Planning	PH	1	▼	-66.7%	-2
	Remand Visitation	RV	1	<b>A</b>	-	+1
	Special Immigrant Juvenile Status	SI	1	<b>A</b>	-	+1
	Status	ST	1	▼	-50.0%	-1
	Entrustment	ET	0	▼	-100.0%	-1
	Restoration of Parental Rights	RR	0	▼	-100.0%	-2
	Truancy	TR	0	▼	-100.0%	
	Total		1,002	<b>A</b>	23.6%	+191
	GRAND TOTAL		2,070	<b>A</b>	20.4%	+351

# **Dispositions by Major Case Category\*\***

Category	Summary	Change	% Change	Absolute Change
Adult Criminal	501	▼	+10.4%	+47
Child Dependency	25	<b>A</b>	-16.7%	-5
Child in Need of Services/Supervision	0	▼	-100.0%	-1
Custody and Visitation	590	<b>A</b>	+14.8%	+76
Delinquency	261	<b>A</b>	+49.1%	+86
Juvenile Miscellaneous	1	▼	-50.0%	-1
New to Workload Study	19	<b>A</b>	+46.2%	+6

<sup>\*</sup> Compared to same time period as previous year

<sup>\*\*</sup> Case Type Categories are defined in the 2017 Virginia Judicial Workload Assessment

The data reported reflect the case management system. The case types reported may not necessitate judicial involvement.

CPSS - JCMS CASELOAD STATISTICS OF THE JUVENILE & DOMESTIC RELATIONS DISTRICT COURTS
January 2024 thru December 2024 Dispositions (Compared to January 2023 thru December 2023)

**Prince George**District: 6 FIPS: 149

Other	206	<b>A</b>	+77.6%	+90
Protective Orders	198	<b>A</b>	+39.4%	+56
Support	205	▼	-7.2%	-16
Traffic	64	<b>A</b>	+25.5%	+13
GRAND TOTAL	2,070	<b>A</b>	20.4%	+351

<sup>\*</sup> Compared to same time period as previous year

<sup>\*\*</sup> Case Type Categories are defined in the 2017 Virginia Judicial Workload Assessment

January 2024 thru December 2024 Dispositions (Compared to January 2023 thru December 2023)

Surry
District: 6 FIPS: 181

2024 Overall GRAND TOTAL Distribution of Caseload Change\* Percentage (%) of Caseload 2023 65.2% 2024 +43 Adult 63% 16.5% ▲ Adult 62.8% 155 +22 21.1% Juvenile 37% 29.6% ▲ +21 34.8% 37.2% 92 Juvenile **GRAND TOTAL GRAND TOTAL** 2024 247 100% 21.1% 🔺 +43 100% 100% 2023

# Dispositions by Division & Code

Division	Case Type Description	Code	Summary	Change	% Change	<b>Absolute Change</b>
Adult	Civil Support	VS	43	<b>A</b>	+87.0%	+20
Adult	Misdemeanor	CM	31	▼	-16.2%	-6
	Other	OT	24	▼	-29.4%	-10
	Show Cause	SC	23	<b>A</b>	+64.3%	+9
	Family Abuse - Protective Order	FP	17	<b>A</b>	+54.5%	+6
	Capias	CA	10	<b>A</b>	+42.9%	+3
	Felony	CF	6	<b>A</b>	+20.0%	+1
	Motion - Protective Order	MP	1	$\leftrightarrow$		-
	Non-Family Abuse Protective Order	AP	0	▼	-100.0%	-1
	Total		155	<b>A</b>	16.5%	+22
Juvenile	Custody Visitation	CV	77	<b>A</b>	+37.5%	+21
Juvenne	Traffic	Т	4	▼	-50.0%	-4
	Paternity	PT	3	<b>A</b>	+50.0%	+1
	Foster Care Review	FC	2	<b>A</b>	+100.0%	+1
	Misdemeanor	DM	2	$\leftrightarrow$		-
	Non-Family Abuse Protective Order	AP	2	<b>A</b>	-	+2
	Abuse and Neglect	AN	1	<b>A</b>	-	+1
	Child In Need of Services	CS	1	<b>A</b>	-	+1
	Felony	DF	0	▼	-100.0%	-1
	Truancy	TR	0		-100.0%	-1
	Total		92	<b>A</b>	29.6%	+21
	GRAND TOTAL		247	<b>A</b>	21.1%	+43

# **Dispositions by Major Case Category\*\***

Category	Summary	Change	% Change	Absolute Change
Adult Criminal	52	<b>A</b>	+2.0%	+1
Child Dependency	3	<b>A</b>	+200.0%	+2
Child in Need of Services/Supervision	1			0
Custody and Visitation	80	<b>A</b>	+37.9%	+22
Delinquency	2	▼	-33.3%	-1
Other	24	▼	-29.4%	-10
Protective Orders	20	<b>A</b>	+53.8%	+7
Support	61	<b>A</b>	+74.3%	+26
Traffic	4	▼	-50.0%	-4
GRAND TOTAL	247	<b>A</b>	21.1%	+43

<sup>\*</sup> Compared to same time period as previous year

<sup>\*\*</sup> Case Type Categories are defined in the 2017 Virginia Judicial Workload Assessment

January 2024 thru December 2024 Dispositions (Compared to January 2023 thru December 2023)

Sussex

District: 6 FIPS: 183



## **Dispositions by Division & Code**

Division	Case Type Description	Code	Summary	Change	% Change	<b>Absolute Change</b>
Adult	Show Cause	SC	71	<b>A</b>	+9.2%	+6
Addit	Civil Support	VS	63	<b>A</b>	+12.5%	+7
	Misdemeanor	CM	63	▼	-31.5%	-29
	Other	OT	40	<b>A</b>	+233.3%	+28
	Family Abuse - Protective Order	FP	34	<b>A</b>	+9.7%	+3
	Felony	CF	26	▼	-29.7%	-11
	Capias	CA	11	▼	-65.6%	-21
	Motion - Protective Order	MP	1	▼	-66.7%	-2
	Restricted License for Non-Support	SL	0	▼	-100.0%	-1
	Total		309	▼	-6.1%	-20
Juvenile	Custody Visitation	CV	151	<b>A</b>	+45.2%	+47
Javenne	Traffic	T	56	<b>A</b>	+3.7%	+2
	Misdemeanor	DM	39	▼	-40.9%	-27
	Permanency Planning	PH	32	<b>A</b>	+966.7%	+29
	Foster Care Review	FC	22	▼	-60.0%	-33
	Felony	DF	20	<b>A</b>	+81.8%	+9
	Abuse and Neglect	AN	12	▼	-61.3%	-19
	Paternity	PT	4	<b>A</b>	-	+4
	Show Cause	SC	3	<b>A</b>	+200.0%	+2
	Status	ST	3	<b>A</b>	-50.0%	-3
	Child In Need of Services	CS	2	▼	-50.0%	-2
	Special Immigrant Juvenile Status	SI	2	<b>A</b>	-	+2
	Temporary Detention Order	TD	2	<b>A</b>	-	+2
	Capias	CA	1	<b>A</b>	-	+1
	Civil Violation	CI	1	$\leftrightarrow$		-
	Terminate Parental Rights	TP	1	▼	-66.7%	-2
	Emergency Custody Order	EC	0	▼	-100.0%	-1
	Family Abuse - Protective Order	FP	0	▼	-100.0%	-2
	Initial Foster Care	IF	0	▼	-100.0%	-7
	Non-Family Abuse Protective Order	AP	0	▼	-100.0%	-4
	Other	OT	0	▼	-100.0%	-1
	Remand Custody	RC	0	▼	-100.0%	-1
	Remand Visitation	RV	0	▼	-100.0%	-1
	Truancy	TR	0	▼	-100.0%	-2
	Total		351	▼	-2.0%	-7
	GRAND TOTAL		660	▼	-3.9%	-27

#### **Dispositions by Major Case Category\*\***

Category	Summary	Change	% Change	Absolute Change
Adult Criminal	153	▼	-16.4%	-30
Child Dependency	67	<b>A</b>	-32.3%	-32
Child in Need of Services/Supervision	3	<b>A</b>	-50.0%	-3
Custody and Visitation	155	<b>A</b>	+49.0%	+51
Delinquency	62	<b>A</b>	-20.5%	-16
Juvenile Miscellaneous	3	<b>A</b>	-50.0%	-3
New to Workload Study	3	<b>A</b>	+200.0%	+2
•				

<sup>\*</sup> Compared to same time period as previous year

<sup>\*\*</sup> Case Type Categories are defined in the 2017 Virginia Judicial Workload Assessment

The data reported reflect the case management system. The case types reported may not necessitate judicial involvement.

CPSS - JCMS CASELOAD STATISTICS OF THE JUVENILE & DOI January 2024 thru December 2024 Dispositions (Compared to January 2024 thru December 2024 Dispositions)	District: 6	Sussex FIPS: 183		
Other	42	<b>A</b>	+162.5%	+26
Protective Orders	35	▼	-12.5%	-5
Support	81	▼	-19.0%	-19
Traffic	56	<b>A</b>	+3.7%	+2
GRAND TOTAL	660	▼	-3.9%	-27


The data reported reflect the case management system. The case types reported may not necessitate judicial involvement.

3/5/2025 1:04:03PM

<sup>\*\*</sup> Case Type Categories are defined in the 2017 Virginia Judicial Workload Assessment \* Compared to same time period as previous year

January 2024 thru December 2024 Dispositions (Compared to January 2023 thru December 2023)

Newport News
District: 7 FIPS: 700



# Dispositions by Division & Code

Division	Case Type Description	Code	Summary	Change	% Change	Absolute Change
Adult	Misdemeanor	CM	2,446	<b>A</b>	+9.0%	+201
Addit	Other	ОТ	1,634	▼	+1.1%	+17
	Show Cause	SC	1,494	▼	+3.4%	+49
	Civil Support	VS	1,295	<b>A</b>	+11.7%	+136
	Felony	CF	894	<b>A</b>	+23.3%	+169
	Capias	CA	779	▼	-24.1%	-247
	Family Abuse - Protective Order	FP	602	<b>A</b>	+7.1%	+40
	Violation of Protective Order	PV	29	▼	-6.5%	-2
	Non-Family Abuse Protective Order	AP	28	▼	-3.4%	-1
	Motion - Protective Order	MP	22	▼	-12.0%	-3
	Remand Support	RS	18	▼	-14.3%	-3
	Bond Forfeiture	BF	3	$\Leftrightarrow$		-
	Restricted License for Non-Support	SL	3	$\leftrightarrow$		-
	Protective Order	PC	2	<b>A</b>	-	+2
	Temporary Detention Order	TD	0	▼	-100.0%	-1
	Total		9,249	<b>A</b>	4.0%	+357
Juvenile	Custody Visitation	CV	2,850	▼	-6.5%	-199
Juvernie	Misdemeanor	DM	740	<b>A</b>	+52.0%	+253
	Felony	DF	277	<b>A</b>	+16.9%	+40
	Civil Violation	CI	195	<b>A</b>	+103.1%	+99
	Truancy	TR	177	<b>A</b>	+8.6%	+14
	Mental Commitment	MC	169	<b>A</b>	+15.8%	+23
	Status	ST	141	▼	+42.4%	+42
	Traffic	T	116	<b>A</b>	+14.9%	+15
	Foster Care Review	FC	96	<b>A</b>	+29.7%	+22
	Non-Family Abuse Protective Order	AP	95	<b>A</b>	+82.7%	+43
	Abuse and Neglect	AN	88	<b>A</b>	+14.3%	+11
	Paternity	PT	82	▼	-7.9%	-7
	Permanency Planning	PH	77	<b>A</b>	+20.3%	+13
	Initial Foster Care	IF	67	<b>A</b>	+81.1%	+30
	Show Cause	SC	59	<b>A</b>	+31.1%	+14
	Child In Need of Services	CS	57	<b>A</b>	+39.0%	+16
	Terminate Parental Rights	TP	39	▼	-15.2%	-7
	Remand Custody	RC	32	▼	-20.0%	-8
	Other	OT	27	<b>A</b>	-6.9%	-2
	Special Immigrant Juvenile Status	SI	19	<b>A</b>	+375.0%	+15
	Voluntary Continuing Services and Support Agreen	VA	10	<b>A</b>	+100.0%	+5
	Family Abuse - Protective Order	FP	5	<b>A</b>	+25.0%	+1
	Temporary Detention Order	TD	5	▼	-85.3%	-29
	Emergency Custody Order	EC	2	▼	-89.5%	-17
	Capias	CA	1	<b>A</b>	-	+1
	Motion - Protective Order	MP	1	<b>A</b>	-	+1
	Remand Visitation	RV	1	<b>A</b>	-	+1
	Total		5,428	<b>A</b>	7.7%	+390
	GRAND TOTAL		14,677	<b>A</b>	5.4%	+747

<sup>\*</sup> Compared to same time period as previous year

<sup>\*\*</sup> Case Type Categories are defined in the 2017 Virginia Judicial Workload Assessment

The data reported reflect the case management system. The case types reported may not necessitate judicial involvement.

January 2024 thru December 2024 Dispositions (Compared to January 2023 thru December 2023)

Newport News
District: 7 FIPS: 700

Dispositions by Major Case Category**				
Category	Summary	Change	% Change	Absolute Change
Adult Criminal	5,189	<b>A</b>	+5.5%	+272
Child Dependency	377	<b>A</b>	+24.4%	+74
Child in Need of Services/Supervision	234	<b>A</b>	+14.7%	+30
Custody and Visitation	2,932	▼	-6.6%	-206
Delinquency	1,077	<b>A</b>	+40.1%	+308
Juvenile Miscellaneous	143	<b>A</b>	+44.4%	+44
New to Workload Study	214	<b>A</b>	+114.0%	+114
Other	1,886	<b>A</b>	-1.1%	-21
Protective Orders	753	<b>A</b>	+12.1%	+81
Support	1,756	▼	+2.1%	+36
Traffic	116	<b>A</b>	+14.9%	+15
GRAND TOTAL	14,677	<b>A</b>	5.4%	+747


<sup>\*</sup> Compared to same time period as previous year

<sup>\*\*</sup> Case Type Categories are defined in the 2017 Virginia Judicial Workload Assessment

Hampton

January 2024 thru December 2024 Dispositions (Compared to January 2023 thru December 2023)

District: 8 FIPS: 650



## **Dispositions by Division & Code**

Division	Case Type Description	Code	Summary	Change	% Change	Absolute Change
Adult	Misdemeanor	CM	1,326	<b>A</b>	+9.0%	+109
Adult	Show Cause	SC	1,241	▼	-2.1%	-26
	Other	ОТ	1,067	▼	-6.6%	-75
	Civil Support	VS	871	<b>A</b>	+3.3%	+28
	Capias	CA	554	▼	-7.8%	-47
	Family Abuse - Protective Order	FP	440	<b>A</b>	+2.6%	+11
	Felony	CF	372	<b>A</b>	+9.1%	+31
	Remand Support	RS	97	<b>A</b>	+54.0%	+34
	Motion - Protective Order	MP	21	<b>A</b>	+31.3%	+5
	Non-Family Abuse Protective Order	AP	21	<b>A</b>	+61.5%	+8
,	Violation of Protective Order	PV	20	▼	-16.7%	-4
	Restricted License for Non-Support	SL	7	<b>A</b>	+40.0%	+2
	Bond Forfeiture	BF	1	$\leftrightarrow$		-
	Criminal Support	CS	1	<b>A</b>	-	+1
	Return of Desposit (Bondsman)	RD	1	<b>A</b>	-	+1
	Total		6,040	<b>A</b>	1.3%	+78
	Custody Visitation	CV	2,898	<b>A</b>	+3.1%	+86
	Misdemeanor	DM	464	<b>A</b>	+18.7%	+73
	Felony	DF	201	<b>A</b>	+14.9%	+26
	Truancy	TR	159	<b>A</b>	+25.2%	+32
	Paternity	PT	134	<b>A</b>	+20.7%	+23
	Status	ST	131	▼	-22.0%	-37
	Remand Visitation	RV	127	<b>A</b>	+58.8%	+47
	Remand Custody	RC	125	<b>A</b>	+52.4%	+43
	Traffic	Т	80	<b>A</b>	+14.3%	+10
	Permanency Planning	PH	73	<b>A</b>	+14.1%	+9
	Foster Care Review	FC	68	<b>A</b>	+28.3%	+15
	Temporary Detention Order	TD	62	▼	-25.3%	-21
	Abuse and Neglect	AN	51	▼	-42.7%	-38
	Terminate Parental Rights	TP	47	<b>A</b>	+135.0%	+27
	Non-Family Abuse Protective Order	AP	35	$\leftrightarrow$		-
	Show Cause	SC	33	▼	+3.1%	+1
	Emergency Custody Order	EC	30	<b>A</b>	+87.5%	+14
	nitial Foster Care	IF	29	▼	-43.1%	-22
	Voluntary Continuing Services and Support Agree		29	<b>A</b>	+70.6%	+12
	Family Abuse - Protective Order	FP	20	<b>A</b>	+185.7%	+13
	Other	OT	16	<b>A</b>	+220.0%	+11
	Capias	CA	13	▼	-18.8%	-3
	Entrustment	ET	10	<b>A</b>	+150.0%	+6
	Civil Violation	CI	8	▼	-50.0%	-8
	Child In Need of Services	CS	5	•	-28.6%	-2
	Relief of Custody	CR	4	▼	-33.3%	-2
	Special Immigrant Juvenile Status	SI	3	<b>A</b>	+200.0%	+2
	Mental Commitment	MC	2	<b>A</b>	+100.0%	+1
	luvenile Support	JS	1		-	+1
	Emancipation	EP	0	•	-100.0%	-1
	Total		4,858		7.0%	+318
	GRAND TOTAL		10,898	<b>A</b>	3.8%	+396

<sup>\*</sup> Compared to same time period as previous year

<sup>\*\*</sup> Case Type Categories are defined in the 2017 Virginia Judicial Workload Assessment

The data reported reflect the case management system. The case types reported may not necessitate judicial involvement.

January 2024 thru December 2024 Dispositions (Compared to January 2023 thru December 2023)

**Hampton** District: 8 FIPS: 650

Dispositions by Major Case Category**				
Category	Summary	Change	% Change	Absolute Change
Adult Criminal	3,127	▼	+2.3%	+71
Child Dependency	311	<b>A</b>	+2.3%	+7
Child in Need of Services/Supervision	164	▼	+16.3%	+23
Custody and Visitation	3,032	<b>A</b>	+3.7%	+109
Delinquency	711	<b>A</b>	+17.1%	+104
Juvenile Miscellaneous	131	▼	-22.5%	-38
New to Workload Study	11	<b>A</b>	-35.3%	-6
Other	1,527	<b>A</b>	+3.7%	+55
Protective Orders	537	<b>A</b>	+7.4%	+37
Support	1,267	<b>A</b>	+1.9%	+24
Traffic	80	<b>A</b>	+14.3%	+10
GRAND TOTAL	10,898	<b>A</b>	3.8%	+396


<sup>\*</sup> Compared to same time period as previous year

<sup>\*\*</sup> Case Type Categories are defined in the 2017 Virginia Judicial Workload Assessment

**Charles City** 

January 2024 thru December 2024 Dispositions (Compared to January 2023 thru December 2023)

District: 9 FIPS: 036



## **Dispositions by Division & Code**

Division	Case Type Description	Code	Summary	Change	% Change	Absolute Change
			,	Change		
Adult	Other	OT	34		+41.7%	+10
	Civil Support Misdemeanor	VS CM	32	<u></u>	+33.3%	+ ö - 5
	Show Cause	SC	26	· ·	+36.8%	-5 +7
		FP SC	26	lack	+30.0%	+/
	Family Abuse - Protective Order	CA	17	<b>→</b>	20.00/	- -4
	Capias		9	<u> </u>	-30.8%	
	Felony	CF PV	1	<u> </u>	-69.6%	-16
	Violation of Protective Order		4	_	+300.0%	+3
	Bond Forfeiture	BF	1	•	-50.0%	-1
	Motion - Protective Order	MP	1	↔		-
	Remand Support	RS	1	↔	4.00/	
	Total		158		1.3%	+2
Juvenile	Custody Visitation	CV	85	<b>A</b>	+14.9%	+11
Juvenne	Abuse and Neglect	AN	12	<b>A</b>	+500.0%	+10
	Misdemeanor	DM	8	<b>A</b>	+166.7%	+5
	Motion - Protective Order	MP	4	<b>A</b>	-	+4
	Traffic	T	3	<b>A</b>	+200.0%	+2
	Child In Need of Services	CS	2	<b>A</b>	-	+2
	Paternity	PT	2	<b>A</b>	-	+2
	Show Cause	SC	2	<b>A</b>	-	+2
	Truancy	TR	2	<b>A</b>	+100.0%	+1
	Felony	DF	1	<b>A</b>	-	+1
	Child at Risk	RI	0	▼	-100.0%	-1
	Foster Care Review	FC	0	▼	-100.0%	-1
	Non-Family Abuse Protective Order	AP	0	▼	-100.0%	-2
	Remand Custody	RC	0	▼	-100.0%	-3
	Remand Visitation	RV	0	▼	-100.0%	-3
	Temporary Detention Order	TD	0	▼	-100.0%	-2
	Total		121	<b>A</b>	30.1%	+28
	GRAND TOTAL		279	<b>A</b>	12.0%	+30

#### **Dispositions by Major Case Category\*\***

Category	Summary	Change	% Change	Absolute Change
	(2		20.20/	1.0
Adult Criminal	63	<b>A</b>	-20.3%	-16
Child Dependency	12	<b>A</b>	+200.0%	+8
Child in Need of Services/Supervision	4	<b>A</b>	+300.0%	+3
Custody and Visitation	87	<b>A</b>	+17.6%	+13
Delinquency	11	<b>A</b>	+266.7%	+8
Other	35	<b>A</b>	+6.1%	+2
Protective Orders	22	<b>A</b>	+10.0%	+2
Support	42	<b>A</b>	+23.5%	+8
Traffic	3	<b>A</b>	+200.0%	+2
GRAND TOTAL	279	<b>A</b>	12.0%	+30

<sup>\*</sup> Compared to same time period as previous year


<sup>\*\*</sup> Case Type Categories are defined in the 2017 Virginia Judicial Workload Assessment

The data reported reflect the case management system. The case types reported may not necessitate judicial involvement.

Gloucester

January 2024 thru December 2024 Dispositions (Compared to January 2023 thru December 2023)

District: 9 FIPS: 073



# **Dispositions by Division & Code**

Division	Case Type Description	Code	Summary	Change	% Change	Absolute Change
Adult	Misdemeanor	CM	280	<b>A</b>	+6.9%	+18
Adult	Show Cause	SC	236	<b>A</b>	+10.8%	+23
	Other	ОТ	210	▼	-14.6%	-36
	Civil Support	VS	174	▼	-17.9%	-38
	Family Abuse - Protective Order	FP	96	▼	-20.7%	-25
	Felony	CF	54	▼	-11.5%	-7
	Capias	CA	42	▼	-49.4%	-41
	Remand Support	RS	29	<b>A</b>	+93.3%	+14
	Motion - Protective Order	MP	25	<b>A</b>	+8.7%	+2
	Violation of Protective Order	PV	22	<b>A</b>	+83.3%	+10
	Non-Family Abuse Protective Order	AP	7	<b>A</b>	+16.7%	+1
	Restricted License for Non-Support	SL	1	▼	-85.7%	-6
	Bond Forfeiture	BF	0	▼	-100.0%	-1
	Protective Order	PC	0	▼	-100.0%	-1
	Violation Family Abuse Protective Order	PS	0	▼	-100.0%	
	Total		1,176	▼	-7.0%	-88
Juvenile	Custody Visitation	CV	615	▼	-8.2%	-55
	Misdemeanor	DM	88	<b>A</b>	+10.0%	+8
	Remand Custody	RC	49	<b>A</b>	+145.0%	+29
	Remand Visitation	RV	46	<b>A</b>	+109.1%	+24
	Traffic	Т	42	▼	-2.3%	-1
	Status	ST	34	<b>A</b>	+30.8%	+8
	Motion - Protective Order	MP	14	<b>A</b>	+27.3%	+3
	Foster Care Review	FC	13	<b>A</b>	+8.3%	+1
	Temporary Detention Order	TD	10	<b>A</b>	+11.1%	+1
	Child In Need of Services	CS	9	<b>_</b>	+125.0%	+5
	Felony	DF	9	▼	-75.7%	-28
	Other	ОТ	9	<b>A</b>	+800.0%	+8
	Paternity	PT	9	<b>_</b>	+12.5%	+1
	Permanency Planning	PH	9	▼	-10.0%	-1
	Non-Family Abuse Protective Order	AP	6	<u> </u>	-33.3%	-3
	Abuse and Neglect	AN	5	▼	-50.0%	-5
	Initial Foster Care	IF	5		-28.6%	-2
	Show Cause	SC	4	▼	-60.0%	-6
	Truancy	TR	3	▼	-50.0%	-3
	Entrustment	ET	2		-	+2
	Terminate Parental Rights	TP	2		-77.8%	-7
	Civil Violation	CI	1	•	-85.7%	-6
	Emancipation	EP	1	<b>A</b>	-	+1
	Emergency Custody Order	EC	1	$\leftrightarrow$		-
	Relief of Custody	CR	1	<u> </u>		+1
	Voluntary Continuing Services and Support	Agreen VA	1		-50.0%	-1
	Total		988	▼	-2.6%	-26
	GRAND TOTAL		2,164	▼	-5.0%	-114

<sup>\*</sup> Compared to same time period as previous year

<sup>\*\*</sup> Case Type Categories are defined in the 2017 Virginia Judicial Workload Assessment

The data reported reflect the case management system. The case types reported may not necessitate judicial involvement.

January 2024 thru December 2024 Dispositions (Compared to January 2023 thru December 2023)

**Gloucester**District: 9 FIPS: 073


Dispositions by Major Case Category**				
Category	Summary	Change	% Change	Absolute Change
Adult Criminal	577	▼	-1.7%	-10
Child Dependency	38	<b>A</b>	-24.0%	-12
Child in Need of Services/Supervision	12	<b>A</b>	+20.0%	+2
Custody and Visitation	624	<b>A</b>	-8.0%	-54
Delinquency	101	▼	-20.5%	-26
Juvenile Miscellaneous	35	<b>A</b>	+34.6%	+9
New to Workload Study	1	▼	-85.7%	-6
Other	354	<b>A</b>	+12.7%	+40
Protective Orders	148	▼	-12.9%	-22
Support	232	▼	-12.8%	-34
Traffic	42	▼	-2.3%	-1
GRAND TOTAL	2.164	▼	-5.0%	-114

<sup>\*</sup> Compared to same time period as previous year

<sup>\*\*</sup> Case Type Categories are defined in the 2017 Virginia Judicial Workload Assessment

January 2024 thru December 2024 Dispositions (Compared to January 2023 thru December 2023)

King & Queen
District: 9 FIPS: 097



## **Dispositions by Division & Code**

	JIVISIOII & Code					
Division	Case Type Description	Code	Summary	Change	% Change	<b>Absolute Change</b>
Adult	Misdemeanor	CM	58	<b>A</b>	+1.8%	+1
Aduit	Other	ОТ	51	▼	-27.1%	-19
	Civil Support	VS	38	▼	-2.6%	-1
	Show Cause	SC	28	<b>A</b>	+47.4%	+9
	Family Abuse - Protective Order	FP	25	<b>A</b>	+4.2%	+1
	Capias	CA	13	<b>A</b>	+333.3%	+10
	Felony	CF	6	▼	-60.0%	-9
	Motion - Protective Order	MP	5	$\leftrightarrow$		-
	Violation of Protective Order	PV	3	▼	-50.0%	-3
	Non-Family Abuse Protective Order	AP	1	▼	-66.7%	-2
	Restricted License for Non-Support	SL	1	<b>A</b>	-	+1
	Total	-	229	▼	-5.0%	-12
Juvenile	Custody Visitation	CV	124	▼	-12.7%	-18
Javenne	Misdemeanor	DM	28	$\leftrightarrow$		-
	Traffic	T	18	▼	-64.7%	-33
	Abuse and Neglect	AN	15	<b>A</b>	+1,400.0%	+14
	Foster Care Review	FC	14	<b>A</b>	+600.0%	+12
	Non-Family Abuse Protective Order	AP	8	<b>A</b>	+166.7%	+5
	Paternity	PT	6	<b>A</b>	+100.0%	+3
	Permanency Planning	PH	5	<b>A</b>	-	+5
	Felony	DF	4	▼	-20.0%	-1
	Initial Foster Care	IF	4	<b>A</b>	+300.0%	+3
	Other	ОТ	3	<b>A</b>	-	+3
	Show Cause	SC	3	$\Leftrightarrow$		-
	Child In Need of Services	CS	2	<b>A</b>	+100.0%	+1
	Status	ST	2	<b>A</b>	-	+2
	Truancy	TR	2	▼	-33.3%	-1
	Special Immigrant Juvenile Status	SI	1	<b>A</b>	-	+1
	Civil Violation	CI	0	▼	-100.0%	-2
	Entrustment	ET	0	▼	-100.0%	-3
	Temporary Detention Order	TD	0	▼	-100.0%	-1
	Voluntary Continuing Services and Sup	port Agreen VA	0	▼	-100.0%	-1
	Total		239	▼	-4.4%	-11
	GRAND TOTAL		468	▼	-4.7%	-23

Category	Summary	Change	% Change	Absolute Change
Adult Criminal	95	<b>A</b>	+3.3%	+3
Child Dependency	38	<b>A</b>	+375.0%	+30
Child in Need of Services/Supervision	4	<b>A</b>		0
Custody and Visitation	130	<b>A</b>	-10.3%	-15
Delinquency	35	▼	-2.8%	-1
Juvenile Miscellaneous	2	<b>A</b>	-	+2
New to Workload Study	1	<b>A</b>	-50.0%	-1
Other	54	<b>A</b>	-23.9%	-17
Protective Orders	39	<b>A</b>	+11.4%	+4

<sup>\*</sup> Compared to same time period as previous year

<sup>\*\*</sup> Case Type Categories are defined in the 2017 Virginia Judicial Workload Assessment

The data reported reflect the case management system. The case types reported may not necessitate judicial involvement.

January 2024 thru December 2024 Dispositions (Compared to January 2023 thru December 2023)

King & Queen
District: 9 FIPS: 097


GRAND TOTAL	468	▼	-4.7%	-23
Traffic	18	▼	-64.7%	-33
Support	52	<b>A</b>	+10.6%	+5

<sup>\*</sup> Compared to same time period as previous year

<sup>\*\*</sup> Case Type Categories are defined in the 2017 Virginia Judicial Workload Assessment

January 2024 thru December 2024 Dispositions (Compared to January 2023 thru December 2023)

King William
District: 9 FIPS: 101



## **Dispositions by Division & Code**

Division	Case Type Description	Code	Summary	Change	% Change	Absolute Change
Adult	Other	ОТ	149	<b>A</b>	+52.0%	+51
Addit	Misdemeanor	CM	141	<b>A</b>	+19.5%	+23
	Show Cause	SC	107	<b>A</b>	+69.8%	+44
	Civil Support	VS	106	▼	-0.9%	-1
	Family Abuse - Protective Order	FP	64	<b>A</b>	+20.8%	+11
	Felony	CF	37	<b>A</b>	+94.7%	+18
	Capias	CA	34	▼	+6.3%	+2
	Motion - Protective Order	MP	10	$\leftrightarrow$		-
	Remand Support	RS	7	<b>A</b>	+133.3%	+4
	Violation of Protective Order	PV	5	$\leftrightarrow$		-
	Criminal Support	CS	2	<b>A</b>	-	+2
	Non-Family Abuse Protective Order	AP	2	▼	-77.8%	-7
	Protective Order	PC	0	▼	-100.0%	-1
	Restricted License for Non-Support	SL	0	▼	-100.0%	-1
	Total		664	<b>A</b>	27.9%	+145
Juvenile	Custody Visitation	CV	293	▼	-22.5%	-85
Javenne	Misdemeanor	DM	52	<b>A</b>	+2.0%	+1
	Traffic	Т	35	▼	-2.8%	-1
	Remand Custody	RC	10	<b>A</b>	+100.0%	+5
	Remand Visitation	RV	10	<b>A</b>	+400.0%	+8
	Truancy	TR	9	<b>A</b>	+80.0%	+4
	Paternity	PT	8	<b>A</b>	+100.0%	+4
	Felony	DF	7	$\Leftrightarrow$		-
	Show Cause	SC	6	$\Leftrightarrow$		-
	Terminate Parental Rights	TP	6	<b>A</b>	-	+6
	Foster Care Review	FC	4	▼	-20.0%	-1
	Non-Family Abuse Protective Order	AP	4	<b>A</b>	+100.0%	+2
	Child In Need of Services	CS	3	<b>A</b>	+50.0%	+1
	Status	ST	3	<b>A</b>	+50.0%	+1
	Abuse and Neglect	AN	1	▼	-50.0%	-1
	Emergency Custody Order	EC	1	<b>A</b>	-	+1
	Other	OT	1	<b>A</b>	-	+1
	Permanency Planning	PH	1	▼	-75.0%	-3
	Temporary Detention Order	TD	1	<b>A</b>	-	+1
	Civil Violation	CI	0	▼	-100.0%	-1
	Family Abuse - Protective Order	FP	0	▼	-100.0%	-2
	Initial Foster Care	IF	0	▼	-100.0%	-1
	Qualified Residential Treatment	QR	0	▼	-100.0%	-1
	Total		455	▼	-11.8%	-61
	GRAND TOTAL		1,119	<b>A</b>	8.1%	+84

Category	Summary	Change	% Change	<b>Absolute Change</b>
Adult Criminal	272	<b>A</b>	+20.9%	+47
Child Dependency	12	<b>A</b>	-7.7%	-1
Child in Need of Services/Supervision	12	<b>A</b>	+71.4%	+5
Custody and Visitation	301	<b>A</b>	-21.2%	-81

<sup>\*</sup> Compared to same time period as previous year

<sup>\*\*</sup> Case Type Categories are defined in the 2017 Virginia Judicial Workload Assessment

The data reported reflect the case management system. The case types reported may not necessitate judicial involvement.

CPSS - JCMS CASELOAD STATISTICS OF THE JUVENILE & DOMESTIC RELATIONS DISTRICT COURT
---

January 2024 thru December 2024 Dispositions (Compared to January 2023 thru December 2023)

**King William**District: 9 FIPS: 101

Delinquency	65	<b>A</b>	+1.6%	+1
Juvenile Miscellaneous	3	<b>A</b>	+50.0%	+1
New to Workload Study	0	▼	-100.0%	-1
Other	179	<b>A</b>	+65.7%	+71
Protective Orders	80	▼	+5.3%	+4
Support	160	<b>A</b>	+32.2%	+39
Traffic	35	▼	-2.8%	-1
GRAND TOTAL	1,119	<b>A</b>	8.1%	+84


<sup>\*</sup> Compared to same time period as previous year

<sup>\*\*</sup> Case Type Categories are defined in the 2017 Virginia Judicial Workload Assessment

Mathews

January 2024 thru December 2024 Dispositions (Compared to January 2023 thru December 2023)

District: 9 FIPS: 115



# **Dispositions by Division & Code**

Division	Case Type Description	Code	Summary	Change	% Change	Absolute Change
Adult	Misdemeanor	CM	52	<b>A</b>	+67.7%	+21
Addit	Civil Support	VS	37	▼	-27.5%	-14
	Other	OT	34	▼	-2.9%	-1
	Show Cause	SC	34	▼	-20.9%	-9
	Family Abuse - Protective Order	FP	16	<b>A</b>	+6.7%	+1
	Capias	CA	12	▼	-20.0%	-3
	Violation of Protective Order	PV	10	<b>A</b>	-	+10
	Felony	CF	7	▼	-30.0%	-3
	Motion - Protective Order	MP	3	<b>A</b>	+50.0%	+1
	Non-Family Abuse Protective Order	AP	1	$\Leftrightarrow$		-
	Restricted License for Non-Support	SL	1	<b>A</b>	-	+1
	Remand Support	RS	0	▼	-100.0%	-1
	Total	•	207	<b>A</b>	1.5%	+3
Juvenile	Custody Visitation	CV	137	▼	-8.1%	-12
Juvenile	Misdemeanor	DM	17	▼	-10.5%	-2
	Traffic	T	17	<b>A</b>	+70.0%	+7
	Abuse and Neglect	AN	16	▼	-11.1%	-2
	Status	ST	16	<b>A</b>	+300.0%	+12
	Felony	DF	9	<b>A</b>	+50.0%	+3
	Permanency Planning	PH	7	<b>A</b>	+250.0%	+5
	Initial Foster Care	IF	6	▼	-25.0%	-2
	Show Cause	SC	4	▼	-20.0%	-1
	Terminate Parental Rights	TP	4	<b>A</b>	-	+4
	Truancy	TR	3	▼	-66.7%	-6
	Foster Care Review	FC	2	▼	-71.4%	-5
	Capias	CA	1	<b>A</b>	_	+1
	Child In Need of Services	CS	1	▼	-75.0%	-3
	Emancipation	EP	1	<b>A</b>	-	+1
	Entrustment	ET	1	$\Leftrightarrow$		-
	Other	ОТ	i	<b>A</b>	_	+1
	Paternity	PT	1	▼	-50.0%	-1
	Civil Violation	CI	Ö	▼	-100.0%	-1
	Emergency Custody Order	EC	Ö	<b>▼</b>	-100.0%	-1
	Motion - Protective Order	MP	Ö	<b>V</b>	-100.0%	-2
	Remand Custody	RC	0	<b>V</b>	-100.0%	-2
	Remand Visitation	RV	0	<b>▼</b>	-100.0%	-2
	Temporary Detention Order	TD	0	<u> </u>	-100.0%	-1
	Voluntary Continuing Services and Suppor		0	<b>▼</b>	-100.0%	-1
	Total		244	▼	-3.9%	-10
	GRAND TOTAL		451	▼	-1.5%	-7

Category	Summary	Change	% Change	Absolute Change
Adult Criminal	109	<b>A</b>	+36.3%	+29
Child Dependency	36	<b>A</b>	-2.7%	-1
Child in Need of Services/Supervision	4	▼	-69.2%	-9
Custody and Visitation	138	▼	-8.6%	-13

<sup>\*</sup> Compared to same time period as previous year

<sup>\*\*</sup> Case Type Categories are defined in the 2017 Virginia Judicial Workload Assessment

The data reported reflect the case management system. The case types reported may not necessitate judicial involvement.

CPSS - JCMS CASELOAD STATISTICS OF THE JUVENILE & DOMESTIC RELATIONS DISTRICT COL	RTS
---	-----

January 2024 thru December 2024 Dispositions (Compared to January 2023 thru December 2023)

**Mathews**District: 9 FIPS: 115

Delinquency	31	<b>A</b>	+3.3%	+1
Juvenile Miscellaneous	17	<b>A</b>	+325.0%	+13
New to Workload Study	0	▼	-100.0%	-1
Other	35	<b>_</b>	-16.7%	-7
Protective Orders	20	▼		0
Support	44	<b>_</b>	-37.1%	-26
Traffic	17		+70.0%	+7
GRAND TOTAL	451		-1.5%	-7

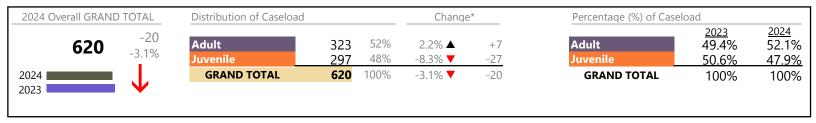
<sup>\*</sup> Compared to same time period as previous year

<sup>\*\*</sup> Case Type Categories are defined in the 2017 Virginia Judicial Workload Assessment

Middlesex

January 2024 thru December 2024 Dispositions (Compared to January 2023 thru December 2023)

District: 9 FIPS: 119



## **Dispositions by Division & Code**

District	Core Torre Description	6.3	_		0/ ==	
Division	Case Type Description	Code	Summary	Change	% Change	Absolute Change
Adult	Misdemeanor	CM	68	<u> </u>	+23.6%	+13
	Show Cause	SC	66		-2.9%	-2
	Other	ОТ	58	_	-10.8%	-7
	Civil Support	VS	31	▼	-34.0%	-16
	Felony	CF	27	<b>A</b>	+107.7%	+14
	Family Abuse - Protective Order	FP	24	▼	-7.7%	-2
	Capias	CA	20	▼	-13.0%	-3
	Violation of Protective Order	PV	14	<b>A</b>	+133.3%	+8
	Motion - Protective Order	MP	9	<b>A</b>	+80.0%	+4
	Non-Family Abuse Protective Order	AP	4	<b>A</b>	-	+4
	Remand Support	RS	2	▼	-33.3%	-1
	Restricted License for Non-Support	SL	0	▼	-100.0%	-4
	Temporary Detention Order	TD	0	▼	-100.0%	-1
	Total		323	<b>A</b>	2.2%	+7
Juvenile	Custody Visitation	CV	181	▼	-1.6%	-3
Javenne	Misdemeanor	DM	25	▼	-41.9%	-18
	Status	ST	18	<b>A</b>	+100.0%	+9
	Traffic	T	12	▼	-36.8%	-7
	Initial Foster Care	IF	8	<b>A</b>	+100.0%	+4
	Felony	DF	7	▼	-41.7%	-5
	Abuse and Neglect	AN	5	▼	-50.0%	-5
	Child In Need of Services	CS	5	<b>A</b>	+66.7%	+2
	Foster Care Review	FC	4	<b>A</b>	-	+4
	Permanency Planning	PH	4	<b>A</b>	_	+4
	Relief of Custody	CR	4	<b>A</b>	-	+4
	Truancy	TR	4	▼	-20.0%	-1
	Non-Family Abuse Protective Order	AP	3	<u> </u>		+3
	Paternity	PT	3	<u>−</u>	-57.1%	-4
	Remand Visitation	RV	3	<u> </u>	+200.0%	+2
	Other	OT	2	_	- 200.070	+2
	Remand Custody	RC	2		+100.0%	+1
	Show Cause	SC	2	-	-83.3%	-10
	Terminate Parental Rights	TP	2	<b>X</b>	05.570	+2
	Civil Violation	CI		<b>—</b>	-75.0%	-3
	Motion - Protective Order	MP		· ·	-80.0%	-4
			1	•		
	Temporary Detention Order	TD	I	<u> </u>	-75.0%	-3
	Child at Risk	RI	<u> </u>	<b>▼</b>	-100.0%	-1
	Total		297	<b>▼</b>	-8.3%	-27
	GRAND TOTAL		620	▼	-3.1%	-20

Category	Summary	Change	% Change	<b>Absolute Change</b>
Adult Criminal	180	<b>A</b>	+18.4%	+28
Child Dependency	27	<b>A</b>	+80.0%	+12
Child in Need of Services/Supervision	9	<b>A</b>	+12.5%	+1
Custody and Visitation	184	▼	-3.7%	-7
Delinquency	34	▼	-49.3%	-33

<sup>\*</sup> Compared to same time period as previous year

<sup>\*\*</sup> Case Type Categories are defined in the 2017 Virginia Judicial Workload Assessment

The data reported reflect the case management system. The case types reported may not necessitate judicial involvement.

CPSS - JCMS CASELOAD STATISTICS OF THE JUVENILE & DOMESTIC RELATIONS DISTRICT COURTS
January 2024 thru December 2024 Dispositions (Compared to January 2023 thru December 2023)

Middlesex

District: 9 FIPS: 119

GRAND TOTAL	620	▼	-3.1%	-20
Traffic	12	▼	-36.8%	-7
Support	46	▼	-28.1%	-18
Protective Orders	41	<b>A</b>	+13.9%	+5
Other	68	<b>A</b>	-9.3%	-7
New to Workload Study	1	▼	-75.0%	-3
Juvenile Miscellaneous	18	<b>A</b>	+100.0%	+9


<sup>\*</sup> Compared to same time period as previous year

<sup>\*\*</sup> Case Type Categories are defined in the 2017 Virginia Judicial Workload Assessment

New Kent

January 2024 thru December 2024 Dispositions (Compared to January 2023 thru December 2023)

District: 9 FIPS: 127



# **Dispositions by Division & Code**

Division	Case Type Description	Code	Summary	Change	% Change	Absolute Change
A .I .Ir	Misdemeanor	СМ	109	<b>▼</b>	-29.7%	-46
Adult	Civil Support	VS	108			-13
	Show Cause	SC	92		+70.4%	+38
	Other	ОТ	76		-1.3%	-1
	Family Abuse - Protective Order	FP	61		+19.6%	+10
	Felony	CF	41		-52.9%	-46
	Capias	CA	12		-74.5%	-35
	Motion - Protective Order	MP	7		-36.4%	-4
	Remand Support	RS	4		-33.3%	-2
	Violation of Protective Order	PV	4	•	-20.0%	-1
	Non-Family Abuse Protective Order	AP	2		+100.0%	+1
	Restricted License for Non-Support	SL	1		1 100.070	+1
	Violation Family Abuse Protective Order	PS	ľ		-100.0%	-1
	Total		517		-16.1%	-99
	Custody Visitation	CV			-8.9%	-36
Juvenile	Misdemeanor	DM	369 81		-0.9%	-36 -19
	Traffic	T			-43.1%	-31
		DF	41		+17.2%	
	Felony	PT	34		+17.2%	+5 +8
	Paternity Shaw Gaves	SC	14			
	Show Cause		10		+66.7%	+4
	Permanency Planning	PH	8		+33.3% -50.0%	+2 -8
	Status	ST	8			
	Temporary Detention Order	TD	5		+400.0%	+4
	Initial Foster Care	IF	4		+33.3%	+1
	Non-Family Abuse Protective Order	AP	4		-60.0%	-6
	Remand Custody	RC	4		-60.0%	-6
	Remand Visitation	RV	4		-60.0%	-6
	Terminate Parental Rights	TP	4		+300.0%	+3
	Abuse and Neglect	AN	3		-57.1%	-4
	Mental Commitment	MC	3	<u> </u>	+50.0%	+1
	Foster Care Review	FC	2		-33.3%	-1
	Motion - Protective Order	MP	2		-	+2
	Relief of Custody	CR	2		- 22.20/	+2
	Voluntary Continuing Services and Support Agreen		2		-33.3%	-1
	Child In Need of Services	CS	1	<b>▼</b>	-66.7%	-2
	Emergency Custody Order	EC		<b>A</b>	-	+1
	Entrustment	ET	1	<b>↔</b>	66.704	-
	Other	ОТ	1		-66.7%	-2
	Truancy	TR	1	<b>↔</b>	100.00/	-
	Capias	CA	C		-100.0%	-1
	Family Abuse - Protective Order	FP				
	Total		609	▼	-13.0%	-91
	GRAND TOTAL		1,126	▼	-14.4%	-190

<sup>\*</sup> Compared to same time period as previous year

<sup>\*\*</sup> Case Type Categories are defined in the 2017 Virginia Judicial Workload Assessment

The data reported reflect the case management system. The case types reported may not necessitate judicial involvement.

January 2024 thru December 2024 Dispositions (Compared to January 2023 thru December 2023)

**New Kent**District: 9 FIPS: 127


Dispositions by Major Case Category**				
Category	Summary	Change	% Change	Absolute Change
Adult Criminal	198	▼	-35.7%	-110
Child Dependency	26	<b>A</b>	+8.3%	+2
Child in Need of Services/Supervision	2	▼	-50.0%	-2
Custody and Visitation	383	<b>A</b>	-6.8%	-28
Delinquency	125	▼	-8.1%	-11
Juvenile Miscellaneous	8	▼	-50.0%	-8
Other	98	<b>A</b>	-10.1%	-11
Protective Orders	76	<b>A</b>	+2.7%	+2
Support	169	<b>A</b>	+4.3%	+7
Traffic	41		-43.1%	-31
GRAND TOTAL	1,126	▼	-14.4%	-190

<sup>\*</sup> Compared to same time period as previous year

<sup>\*\*</sup> Case Type Categories are defined in the 2017 Virginia Judicial Workload Assessment

January 2024 thru December 2024 Dispositions (Compared to January 2023 thru December 2023)

Williamsburg
District: 9 FIPS: 830



# **Dispositions by Division & Code**

Division	Case Type Description	Code	Summary	Change	% Change	Absolute Change
Adult	Misdemeanor	CM	557	<b>A</b>	+23.8%	+107
Adult	Show Cause	SC	494	<b>A</b>	+11.8%	+52
	Other	ОТ	394	<b>A</b>	-8.2%	-35
	Civil Support	VS	279	▼	-7.9%	-24
	Felony	CF	241	<b>A</b>	+53.5%	+84
	Capias	CA	194	<b>A</b>	+52.8%	+67
	Family Abuse - Protective Order	FP	115	$\leftrightarrow$		-
	Remand Support	RS	80	▼	-8.0%	-7
	Motion - Protective Order	MP	39	<b>A</b>	+143.8%	+23
	Violation of Protective Order	PV	25	•	+8.7%	+2
	Non-Family Abuse Protective Order	AP	5	$\leftrightarrow$		
	Bond Forfeiture	BF	2	▼	-33.3%	-1
	Restricted License for Non-Support	SL	2	▼	-33.3%	-1
	Return of Desposit (Bondsman)	RD	0	· •	-100.0%	-1
	Total	- KD	2,427	<u> </u>	12.3%	+266
	Custody Visitation	CV	891	<u> </u>	-23.7%	-276
Juvenile	Misdemeanor	DM	200	<u> </u>	+36.1%	+53
	Remand Custody	RC	127		+14.4%	+16
	Remand Visitation	RV	125	_	+7.8%	+9
	Show Cause	SC	91		+19.7%	+15
	Traffic	T	65	_	+47.7%	+21
	Status	ST		•	+17.5%	+21
		DF	47			+12
	Felony		41	<u> </u>	+41.4%	+ 12 -9
	Truancy	TR	36	<b>V</b>	-20.0%	
	Motion - Protective Order	MP	24	_	+20.0%	+4
	Paternity	PT	24	<b>.</b>	-22.6%	-7
	Permanency Planning	PH	23	<b>A</b>	+91.7%	+11
	Terminate Parental Rights	TP	21	<u> </u>	+200.0%	+14
	Abuse and Neglect	AN	19	<b>V</b>	-58.7%	-27
	Temporary Detention Order	TD	17	<b>A</b>	+70.0%	+7
	Special Immigrant Juvenile Status	SI	16	▼	-20.0%	-4
	Other	ОТ	12	$\Leftrightarrow$		-
	Foster Care Review	FC	8	▼	-66.7%	-16
	Initial Foster Care	IF	8	▼	-55.6%	-10
	Non-Family Abuse Protective Order	AP	7	▼	-58.8%	-10
	Civil Violation	CI	6	▼	-45.5%	-5
	Emergency Custody Order	EC	4	$\leftrightarrow$		-
	Capias	CA	2	▼	-60.0%	-3
	Voluntary Continuing Services and Suppo	rt Agreen VA	2	$\Leftrightarrow$		-
	Entrustment	ET	1	▼	-75.0%	-3
	Family Abuse - Protective Order	FP	1	$\leftrightarrow$		_
	Juvenile Support	JS	1	<b>A</b>	_	+1
	Violation of Protective Order	PV	1	<b>A</b>	_	+1
	Child In Need of Services	CS	Ö	▼	-100.0%	-3
	Total		1,820	▼	-10.0%	-202
	GRAND TOTAL		4,247	<b>A</b>	1.5%	+64

<sup>\*</sup> Compared to same time period as previous year

<sup>\*\*</sup> Case Type Categories are defined in the 2017 Virginia Judicial Workload Assessment

The data reported reflect the case management system. The case types reported may not necessitate judicial involvement.

January 2024 thru December 2024 Dispositions (Compared to January 2023 thru December 2023)

Williamsburg
District: 9 FIPS: 830

Dispositions by Major Case Category**				
Category	Summary	Change	% Change	Absolute Change
Adult Criminal	1,426	<b>A</b>	+29.4%	+324
Child Dependency	82	<b>A</b>	-27.4%	-31
Child in Need of Services/Supervision	36	▼	-25.0%	-12
Custody and Visitation	915	▼	-23.6%	-283
Delinquency	335	<b>A</b>	+30.4%	+78
Juvenile Miscellaneous	47	▼	+17.5%	+7
New to Workload Study	22	▼	-29.0%	-9
Other	759	<b>A</b>	-1.4%	-11
Protective Orders	191	<b>A</b>	+9.8%	+17
Support	369	<b>A</b>	-9.1%	-37
Traffic	65	<b>A</b>	+47.7%	+21
GRAND TOTAL	4,247		1.5%	+64

<sup>\*</sup> Compared to same time period as previous year


<sup>\*\*</sup> Case Type Categories are defined in the 2017 Virginia Judicial Workload Assessment

The data reported reflect the case management system. The case types reported may not necessitate judicial involvement.

January 2024 thru December 2024 Dispositions (Compared to January 2023 thru December 2023)

York

District: 9 FIPS: 199



# Dispositions by Division & Code

Division	Case Type Description	Code	Summary	Change	% Change	<b>Absolute Change</b>
Adult	Misdemeanor	CM	606	<b>A</b>	+45.7%	+190
Addit	Show Cause	SC	368	<b>A</b>	+51.4%	+125
	Civil Support	VS	328	<b>A</b>	+23.8%	+63
	Other	OT	312	<b>A</b>	-1.3%	-4
	Felony	CF	270	<b>A</b>	+23.3%	+51
	Family Abuse - Protective Order	FP	168	<b>A</b>	+8.4%	+13
	Capias	CA	114	<b>A</b>	+52.0%	+39
	Remand Support	RS	68	<b>A</b>	+15.3%	+9
	Motion - Protective Order	MP	30	<b>A</b>	+76.5%	+13
	Non-Family Abuse Protective Order	AP	17	<b>A</b>	+70.0%	+7
	Restricted License for Non-Support	SL	3	▼	-25.0%	-1
	Total		2,284		28.4%	+505
Juvenile	Custody Visitation	CV	996	<b>A</b>	+2.8%	+27
	Misdemeanor	DM	245	<u> </u>	+45.0%	+76
	Remand Custody	RC	93	<b>A</b>	+24.0%	+18
	Remand Visitation	RV	92	<b>A</b>	+33.3%	+23
	Traffic	T	86	$\leftrightarrow$	100.00/	-
	Felony	DF	73	<b>A</b>	+102.8%	+37
	Abuse and Neglect	AN	32	<b>A</b>	+220.0%	+22
	Truancy	TR	22	<b>A</b>	+4.8%	+1
	Non-Family Abuse Protective Order	AP	21	<b>A</b>	+320.0%	+16
	Foster Care Review	FC	20	<b>A</b>	+122.2%	+11
	Other	ОТ	18	<b>A</b>	+260.0%	+13
	Permanency Planning	PH	18	<b>A</b>	+5.9%	+1
	Show Cause	SC	13	<b>A</b>	+18.2%	+2
	Terminate Parental Rights	TP	12	<u> </u>	+100.0%	+6
	Paternity	PT	11	<u> </u>	-31.3%	-5
	Status	ST	9		-18.2%	-2
	Temporary Detention Order	TD	9	<u> </u>	+50.0%	+3
	Capias	CA	6	<u> </u>		+6
	Child In Need of Services	CS	4	<u> </u>	+33.3%	+1
	Civil Violation	CI	3	<b>.</b>	-62.5%	-5
	Emergency Custody Order	EC	3	<u> </u>	-	+3
	Entrustment	ET	3	<u> </u>	-	+3
	Initial Foster Care	IF	3	▼	-50.0%	-3
Mental Con Voluntary C		RI	2	<u> </u>	-33.3%	-1
	Family Abuse - Protective Order	FP	2	· ·	-71.4%	-5
	Mental Commitment	MC	2	<u> </u>	+100.0%	+1
	Voluntary Continuing Services and Support		2	<u> </u>	-	+2
	Juvenile Support	JS	1	<b>A</b>	-	+1
	Motion - Protective Order	MP	1		E0.00'	-
	Qualified Residential Treatment	QR	1		-50.0%	-1
	Emancipation	EP	0	<u> </u>	-100.0%	-2
	Special Immigrant Juvenile Status	SI	0	<b>∀</b>	-100.0%	-1
	Total		1,803		15.9%	+248
	GRAND TOTAL		4,087	<b>A</b>	22.6%	+753

<sup>\*</sup> Compared to same time period as previous year

<sup>\*\*</sup> Case Type Categories are defined in the 2017 Virginia Judicial Workload Assessment

January 2024 thru December 2024 Dispositions (Compared to January 2023 thru December 2023)

**York** District: 9 FIPS: 199

Dispositions by Major Case Category**				
Category	Summary	Change	% Change	Absolute Change
Adult Criminal	1,235	<b>A</b>	+36.3%	+329
Child Dependency	93	<b>A</b>	+75.5%	+40
Child in Need of Services/Supervision	27	<b>A</b>	+12.5%	+3
Custody and Visitation	1,007	▼	+2.2%	+22
Delinquency	336	<b>A</b>	+55.6%	+120
Juvenile Miscellaneous	9	▼	-30.8%	-4
New to Workload Study	3	▼	-66.7%	-6
Other	597	<b>A</b>	+12.4%	+66
Protective Orders	239	<b>A</b>	+22.6%	+44
Support	455	<b>A</b>	+44.0%	+139
Traffic	86	$\leftrightarrow$		0
GRAND TOTAL	4,087	<b>A</b>	22.6%	+753

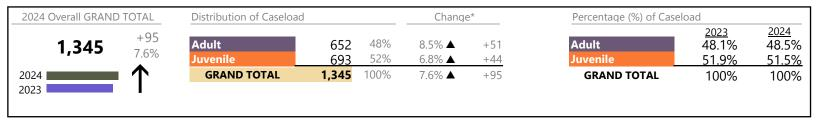
 $<sup>\</sup>ensuremath{^{*}}$  Compared to same time period as previous year

<sup>\*\*</sup> Case Type Categories are defined in the 2017 Virginia Judicial Workload Assessment

Appomattox

January 2024 thru December 2024 Dispositions (Compared to January 2023 thru December 2023)

District: 10 FIPS: 011



## **Dispositions by Division & Code**

Division	Case Type Description	Code	Summary	Change	% Change	Absolute Change
Adult	Misdemeanor	CM	139	<b>A</b>	+17.8%	+21
Addit	Other	OT	108	▼	-9.2%	-11
	Felony	CF	103	<b>A</b>	+83.9%	+4
	Civil Support	VS	102	▼	-8.9%	-10
	Show Cause	SC	82	▼	-10.9%	-1
	Family Abuse - Protective Order	FP	59	▼	-3.3%	-
	Capias	CA	30	<b>A</b>	+66.7%	+1
	Motion - Protective Order	MP	14	<b>A</b>	+16.7%	+
	Non-Family Abuse Protective Order	AP	8	<b>A</b>	+33.3%	+
	Violation of Protective Order	PV	4	<b>A</b>	+300.0%	+
	Remand Support	RS	3	$\leftrightarrow$		
	Restricted License for Non-Support	SL	0	▼	-100.0%	-
	Violation Family Abuse Protective Order	PS	0	▼	-100.0%	-
	Total		652	<b>A</b>	8.5%	+5
Juvenile	Custody Visitation	CV	343	▼	-0.6%	-;
Juvernie	Misdemeanor	DM	90	<b>A</b>	+69.8%	+3
	Truancy	TR	63	<b>A</b>	+10.5%	+
	Traffic	T	38	<b>A</b>	+5.6%	+
	Status	ST	34	<b>A</b>	+3,300.0%	+3.
	Felony	DF	17	▼	-29.2%	=
	Foster Care Review	FC	13	▼	-31.6%	-
	Permanency Planning	PH	13	▼	-27.8%	-
	Child In Need of Services	CS	10	▼	-23.1%	-
	Initial Foster Care	IF	10	$\leftrightarrow$		
	Remand Custody	RC	9	▼	-18.2%	-;
	Remand Visitation	RV	9	▼	-10.0%	-
	Non-Family Abuse Protective Order	AP	8	▼	-20.0%	-
	Abuse and Neglect	AN	7	▼	-46.2%	-(
	Paternity	PT	6	<b>A</b>	+100.0%	+
	Relief of Custody	CR	5	<b>A</b>	+66.7%	+
	Terminate Parental Rights	TP	5	$\leftrightarrow$		
	Temporary Detention Order	TD	4	▼	-20.0%	-
	Other	ОТ	3	<b>A</b>	_	+
	Family Abuse - Protective Order	FP	2	<b>A</b>	-	+
	Voluntary Continuing Services and Support	Agreen VA	2	▼	-50.0%	-:
C	Capias	CA	1	<b>A</b>	_	+
	Emergency Custody Order	EC	1	<b>A</b>	_	+
	Motion - Protective Order	MP	Ö	▼	-100.0%	-(
	Show Cause	SC	Ö	▼	-100.0%	
	Special Immigrant Juvenile Status	SI	Ŏ	▼	-100.0%	-7
	Total		693	<b>A</b>	6.8%	+44
GRAND TOTAL			1,345		7.6%	+95

### **Dispositions by Major Case Category\*\***

Category	Summary	Change	% Change	Absolute Change
Adult Criminal	319	<b>A</b>	+31.3%	+76
Child Dependency	55	▼	-23.6%	-17

<sup>\*</sup> Compared to same time period as previous year

3/5/2025 1:04:03PM

<sup>\*\*</sup> Case Type Categories are defined in the 2017 Virginia Judicial Workload Assessment

The data reported reflect the case management system. The case types reported may not necessitate judicial involvement.

January 2024 thru December 2024 Dispositions (Compared to January 2023 thru December 2023)

<b>Appomattox</b>						
District: 10	FIPS: 011					

73	▼	+4.3%	+3
349	<b>A</b>	+0.3%	+1
108	<b>A</b>	+38.5%	+30
34	<b>A</b>	+3,300.0%	+33
0	▼	-100.0%	-2
137	<b>A</b>	-7.4%	-11
91	<b>A</b>	-4.2%	-4
141	▼	-10.2%	-16
38	<b>A</b>	+5.6%	+2
1,345	<b>A</b>	7.6%	+95
	349 108 34 0 137 91 141 38	349 108 34 0 137 91 141 38	349

<sup>\*</sup> Compared to same time period as previous year

<sup>\*\*</sup> Case Type Categories are defined in the 2017 Virginia Judicial Workload Assessment

**Buckingham** District: 10 FIPS: 029

January 2024 thru December 2024 Dispositions (Compared to January 2023 thru December 2023)

2024 Overall GRAND TO	DTAL	Distribution of Caseload			Change	e*	Percentage (%) of Case	load	
935	+80	Adult Juvenile	524 411	56% 44%	13.9% ▲ 4.1% ▲	+64 +16	Adult Juvenile	<u>2023</u> 53.8% 46.2%	2024 56.0% 44.0%
2024 2023	$\uparrow$	GRAND TOTAL	935	100%	9.4% ▲	+80	GRAND TOTAL	100%	100%

## **Dispositions by Division & Code**

Division	Case Type Description	Code	Summary	Change	% Change	Absolute Change
Adult	Other	ОТ	115	<b>A</b>	+38.6%	+32
Addit	Misdemeanor	CM	104	<b>A</b>	+1.0%	+1
	Show Cause	SC	99	▼	-3.9%	-2
	Civil Support	VS	83	<b>A</b>	+2.5%	+2
	Family Abuse - Protective Order	FP	54	<b>A</b>	+50.0%	+18
	Felony	CF	37	<b>A</b>	+208.3%	+25
	Capias	CA	16	▼	-38.5%	-1(
	Motion - Protective Order	MP	6	<b>A</b>	+100.0%	+3
	Non-Family Abuse Protective Order	AP	3	<b>A</b>	+50.0%	+ 1
	Protective Order	PC	2	▼	-80.0%	-{
	Restricted License for Non-Support	SL	2	<b>A</b>	+100.0%	+1
	Violation of Protective Order	PV	2	<b>A</b>	-	+2
	Remand Support	RS	1	<b>A</b>	-	+1
	Total		524	<b>A</b>	13.9%	+64
Juvenile	Custody Visitation	CV	254	<b>A</b>	+0.8%	+2
Javenne	Traffic	T	47	<b>A</b>	+261.5%	+34
	Misdemeanor	DM	20	▼	-55.6%	-25
	Truancy	TR	19	$\Leftrightarrow$		-
	Felony	DF	15	▼	-16.7%	-3
	Foster Care Review	FC	12	<b>A</b>	+50.0%	+4
	Abuse and Neglect	AN	8	$\leftrightarrow$		-
	Show Cause	SC	7	<b>A</b>	+16.7%	+1
	Initial Foster Care	IF	6	<b>A</b>	+200.0%	+4
	Paternity	PT	6	<b>A</b>	+20.0%	+1
	Temporary Detention Order	TD	5	$\leftrightarrow$		-
	Remand Custody	RC	3	▼	-25.0%	-1
	Civil Violation	CI	2	<b>A</b>	-	+2
	Permanency Planning	PH	2	▼	-33.3%	-1
	Remand Visitation	RV	2	<b>A</b>	-	+2
	Child In Need of Services	CS	1	▼	-50.0%	-1
	Other	OT	1	<b>A</b>	-	+1
	Status	ST	1	<b>A</b>	-	+1
	Motion - Protective Order	MP	0	▼	-100.0%	-1
	Non-Family Abuse Protective Order	AP	0	▼	-100.0%	-1
	Relief of Custody	CR	Ŏ	▼	-100.0%	-1
	Terminate Parental Rights	TP	Ö	▼	-100.0%	-2
	Total	-	411	<b>A</b>	4.1%	+16
	_					

Category	Summary	Change	% Change	<b>Absolute Change</b>
Adult Criminal	213	<b>A</b>	+2.9%	+6
Child Dependency	28	<b>A</b>	+16.7%	+4
Child in Need of Services/Supervision	25	▼	-3.8%	-1
Custody and Visitation	260	<b>A</b>	+1.2%	+3
Delinquency	37	<b>A</b>	-42.2%	-27
Juvenile Miscellaneous	1	<b>A</b>	-	+1

<sup>\*</sup> Compared to same time period as previous year

<sup>\*\*</sup> Case Type Categories are defined in the 2017 Virginia Judicial Workload Assessment

The data reported reflect the case management system. The case types reported may not necessitate judicial involvement.

January 2024 thru December 2024 Dispositions (Compared to January 2023 thru December 2023)

**Buckingham**District: 10 FIPS: 029

	47	_	+201.5%	+34
Traffic	47		+261.5%	. 2.4
Support	132	<b>A</b>	+2.3%	+3
Protective Orders	63	$\leftrightarrow$	+46.5%	+20
Other	127	<b>A</b>	+38.0%	+35
New to Workload Study	2	<b>A</b>	-	+2


<sup>\*</sup> Compared to same time period as previous year

<sup>\*\*</sup> Case Type Categories are defined in the 2017 Virginia Judicial Workload Assessment

Charlotte

January 2024 thru December 2024 Dispositions (Compared to January 2023 thru December 2023)

District: 10 FIPS: 037



## **Dispositions by Division & Code**

D. 1.1.	See To a Board dies	C I .			0.01	
Division	71.	Code	Summary	Change	% Change	Absolute Change
Adult	Civil Support	VS	68	▼	-10.5%	-8
	Other	ОТ	65	▼	-9.7%	-7
	Show Cause	SC	56	<b>A</b>	+36.6%	+15
	Family Abuse - Protective Order	FP	48		+9.1%	+4
	Misdemeanor	CM	47	<u></u>	-57.3%	-63
	Felony	CF	15	▼	-37.5%	-9
	Capias	CA	9	▼	-35.7%	-5
		MP	8		== 00/	-
	Non-Family Abuse Protective Order	AP	2	▼	-75.0%	-6
	Violation Family Abuse Protective Order	PS	2	<b>A</b>	-	+2
	Violation of Protective Order	PV	1	$\leftrightarrow$		-
	Remand Support	RS	0		-100.0%	-1
	Total		321	▼	-19.5%	-78
Juvenile	Custody Visitation	CV	172	<b>A</b>	+1.2%	+2
Javenne		DM	30	<b>A</b>	+11.1%	+3
	Abuse and Neglect	AN	13	<b>A</b>	+225.0%	+9
	Traffic	Т	10	▼	-16.7%	-2
	Felony	DF	7	$\leftrightarrow$		_
	Initial Foster Care	IF	6	<b>A</b>	+200.0%	+4
	Motion - Protective Order	MP	6	<b>A</b>	-	+6
	Non-Family Abuse Protective Order	AP	6	<b>A</b>	+50.0%	+2
	Truancy	TR	6	<b>A</b>	+200.0%	+4
	Paternity	PT	5	▼	-28.6%	-2
	Permanency Planning	PH	4	▼	-42.9%	-3
	Relief of Custody	CR	4	<b>A</b>	+300.0%	+3
	Temporary Detention Order	TD	4	<b>A</b>	+100.0%	+2
	Child In Need of Services	CS	3	<b>A</b>	-	+3
	Other	OT	3	<b>A</b>	+200.0%	+2
	Voluntary Continuing Services and Support Agreem	VA	3	<b>A</b>	+200.0%	+2
	Foster Care Review	FC	2	▼	-77.8%	-7
	Status	ST	2	<b>A</b>	-	+2
	Terminate Parental Rights	TP	2	$\leftrightarrow$		-
	Emergency Custody Order	EC	1	$\Leftrightarrow$		-
	Civil Violation	CI	0	▼	-100.0%	-1
	Emancipation	EP	0	▼	-100.0%	-1
	Qualified Residential Treatment	QR	0	▼	-100.0%	-1
	Special Immigrant Juvenile Status	SI	0	▼	-100.0%	-1
	Total		289	<b>A</b>	9.9%	+26
	GRAND TOTAL		610	▼	-7.9%	-52

Category	Summary	Change	% Change	<b>Absolute Change</b>
Adult Criminal	116	<b>A</b>	-35.2%	-63
Child Dependency	34	<b>A</b>	+25.9%	+7
Child in Need of Services/Supervision	9	<b>A</b>	+350.0%	+7
Custody and Visitation	177	▼		0
Delinquency	37	<b>A</b>	+8.8%	+3

<sup>\*</sup> Compared to same time period as previous year

<sup>\*\*</sup> Case Type Categories are defined in the 2017 Virginia Judicial Workload Assessment

The data reported reflect the case management system. The case types reported may not necessitate judicial involvement.

January 2024 thru December 2024 Dispositions (Compared to January 2023 thru December 2023)

**Charlotte**District: 10 FIPS: 037

Juvenile Miscellaneous	2	<b>A</b>	+100.0%	+1
New to Workload Study	0	▼	-100.0%	-2
Other	73	<b>A</b>	-5.2%	-4
Protective Orders	70	<b>A</b>	+9.4%	+6
Support	82	<b>A</b>	-5.7%	-5
Traffic	10	▼	-16.7%	-2
GRAND TOTAL	610	▼	-7.9%	-52

3/5/2025 1:04:03PM


<sup>\*</sup> Compared to same time period as previous year

<sup>\*\*</sup> Case Type Categories are defined in the 2017 Virginia Judicial Workload Assessment

Cumberland

January 2024 thru December 2024 Dispositions (Compared to January 2023 thru December 2023)

District: 10 FIPS: 049



## **Dispositions by Division & Code**

Division	Case Type Description	Code	Summary	Change	% Change	Absolute Change
Adult	Civil Support	VS	55	▼	-8.3%	-5
Aduit	Show Cause	SC	53	▼	-27.4%	-20
	Other	ОТ	50	▼	-7.4%	-4
	Misdemeanor	CM	45	▼	-30.8%	-20
	Family Abuse - Protective Order	FP	35	<b>A</b>	+94.4%	+17
	Capias	CA	17	<b>A</b>	-34.6%	-9
	Felony	CF	12	$\Leftrightarrow$		-
	Motion - Protective Order	MP	6	<b>A</b>	+50.0%	+2
	Non-Family Abuse Protective Order	AP	6	<b>A</b>	+500.0%	+5
	Violation of Protective Order	PV	2	▼	-50.0%	-2
	Restricted License for Non-Support	SL	0	▼	-100.0%	-1
	Total		281	▼	-11.6%	-37
Juvenile	Custody Visitation	CV	139	▼	-9.7%	-15
Juvenne	Misdemeanor	DM	23	<b>A</b>	+155.6%	+14
	Traffic	T	19	▼	-32.1%	-9
	Motion - Protective Order	MP	13	<b>A</b>	+62.5%	+5
	Abuse and Neglect	AN	7	▼	-78.8%	-26
	Non-Family Abuse Protective Order	AP	5	<b>A</b>	-	+5
	Truancy	TR	4	<b>A</b>	+100.0%	+2
	Family Abuse - Protective Order	FP	2	<b>A</b>	-	+2
	Relief of Custody	CR	2	<b>A</b>	+100.0%	+1
	Remand Visitation	RV	2	<b>A</b>	-	+2
	Status	ST	2			-
	Child In Need of Services	CS	1	$\leftrightarrow$		-
	Emergency Custody Order	EC	1	<b>A</b>	-	+1
	Felony	DF	1	<b>A</b>	-	+1
	Paternity	PT	1	▼	-75.0%	-3
	Temporary Detention Order	TD	1	$\leftrightarrow$		-
	Civil Violation	CI	0	▼	-100.0%	-1
	Foster Care Review	FC	0	▼	-100.0%	-6
	Permanency Planning	PH	0	▼	-100.0%	-4
	Show Cause	SC	0	▼	-100.0%	-3
	Voluntary Continuing Services and Supp	ort Agreen VA	0	▼	-100.0%	-1
	Total		223	•	-13.6%	-35

### **Dispositions by Major Case Category\*\***

**GRAND TOTAL** 

Category	Summary	Change	% Change	Absolute Change
Adult Criminal	102	▼	-35.8%	-57
Child Dependency	9	▼	-80.0%	-36
Child in Need of Services/Supervision	5	<b>A</b>	+66.7%	+2
Custody and Visitation	140	▼	-11.4%	-18
Delinquency	24	<b>A</b>	+100.0%	+12
Juvenile Miscellaneous	2			0
New to Workload Study	0	▼	-100.0%	-1
Other	54	<b>A</b>	-1.8%	-1

504

-12.5%

-72

<sup>\*</sup> Compared to same time period as previous year

<sup>\*\*</sup> Case Type Categories are defined in the 2017 Virginia Judicial Workload Assessment

The data reported reflect the case management system. The case types reported may not necessitate judicial involvement.

January 2024 thru December 2024 Dispositions (Compared to January 2023 thru December 2023)

Cumberland
District: 10 FIPS: 049

Protective Orders	67	<b>A</b>	+116.1%	+36
Support	82			0
Traffic	19	▼	-32.1%	-9
GRAND TOTAL	504	•	-12.5%	-72


<sup>\*</sup> Compared to same time period as previous year

<sup>\*\*</sup> Case Type Categories are defined in the 2017 Virginia Judicial Workload Assessment

January 2024 thru December 2024 Dispositions (Compared to January 2023 thru December 2023)

Halifax

District: 10 FIPS: 083



# **Dispositions by Division & Code**

Adult       Misdemeanor       CM       271       ▼         Civil Support       VS       224       ▼         Other       OT       203       △         Show Cause       SC       185       ▼         Family Abuse - Protective Order       FP       100       △         Felony       CF       64       ▼         Capias       CA       52       ▼	-7.5% -22.5% -1.9% -33.2% +14.9% -4.5% -1.9% +160.0% +12.5%	-22 -65 -4 -92 +13 -3
Civil support       VS       224         Other       OT       203         Show Cause       SC       185         Family Abuse - Protective Order       FP       100         Felony       CF       64         Capias       CA       52	-1.9% -33.2% +14.9% -4.5% -1.9% +160.0%	-4 -92 +13 -3 -1
Show Cause  Family Abuse - Protective Order  Felony  Capias  SC  185  ▼  100  ▲  CA  52	-33.2% +14.9% -4.5% -1.9% +160.0%	-92 +13 -3 -1
Family Abuse - Protective Order FP 100	+14.9% -4.5% -1.9% +160.0%	+13 -3 -1
Felony CF 64 V Capias CA 52	-4.5% -1.9% +160.0%	-3 -1
Capias CA 52 ▼	-1.9% +160.0%	-1
	+160.0%	
Remand Support RS 13 ▲	+12.5%	+8
Non-Family Abuse Protective Order AP 9		+1
Violation Family Abuse Protective Order PS 5	-	+5
Motion - Protective Order MP 4 ↔		-
Violation of Protective Order PV 4 ▲	+33.3%	+1
Restricted License for Non-Support SL 3 ▼	-40.0%	-2
Criminal Support CS 0	-100.0%	-4
Total 1,137 ▼	-12.7%	-165
Juvenile Custody Visitation CV 494	+12.0%	+53
Wisdemeanor DM 98 ▼	-3.9%	-4
Traffic T 51 ▲	+6.3%	+3
Paternity PT 37	-11.9%	-5
Felony DF 36 ▼	-23.4%	-11
Motion - Protective Order MP 17 ▲	+41.7%	+5
Remand Custody RC 15	+66.7%	+6
Remand Visitation RV 15	+200.0%	+10
Voluntary Continuing Services and Support Agreem VA 15	+15.4%	+2
Temporary Detention Order TD 8	+14.3%	+1
Terminate Parental Rights TP 8 ▲	+166.7%	+5
Truancy TR 8	+100.0%	+4
Child In Need of Services CS 7	+600.0%	+6
Non-Family Abuse Protective Order AP 7	+16.7%	+1
Permanency Planning PH 7	-36.4%	-4
Civil Violation CI 6	-14.3%	-1
Emergency Custody Order EC 4	+100.0%	+2
Foster Care Review FC 4	-69.2%	-9
Other OT 4 ↔		-
Abuse and Neglect AN 3 ▼	-75.0%	-9
Capias CA 3	+200.0%	+2
Relief of Custody CR 3		-
Initial Foster Care IF 2	-	+2
Emancipation EP 1	-	+1
Family Abuse - Protective Order FP 1	-	+1
Qualified Residential Treatment QR 1 →		-
Child at Risk RI 0 ▼	-100.0%	-1
Show Cause SC 0 ▼	-100.0%	-2
Status ST 0 ▼	-100.0%	-7
Total 855 ▲	6.3%	+51
GRAND TOTAL 1,992 ▼	-5.4%	-114

<sup>\*</sup> Compared to same time period as previous year

<sup>\*\*</sup> Case Type Categories are defined in the 2017 Virginia Judicial Workload Assessment

January 2024 thru December 2024 Dispositions (Compared to January 2023 thru December 2023)

District: 10 FIPS: 083


Dispositions by Major Case Category**				
Category	Summary	Change	% Change	Absolute Change
Adult Criminal	517	<b>A</b>	-11.8%	-69
Child Dependency	43	<b>A</b>	-24.6%	-14
Child in Need of Services/Supervision	15	<b>A</b>	+200.0%	+10
Custody and Visitation	531	<b>A</b>	+9.9%	+48
Delinquency	137	<b>A</b>	-9.9%	-15
Juvenile Miscellaneous	1	<b>A</b>	-85.7%	-6
New to Workload Study	6	▼	-14.3%	-1
Other	262	<b>A</b>	+9.6%	+23
Protective Orders	138	<b>A</b>	+17.9%	+21
Support	291	▼	-28.1%	-114
Traffic	51	<b>A</b>	+6.3%	+3
GRAND TOTAL	1,992	▼	-5.4%	-114

<sup>\*</sup> Compared to same time period as previous year

<sup>\*\*</sup> Case Type Categories are defined in the 2017 Virginia Judicial Workload Assessment

**Lunenburg**District: 10 FIPS: 111

January 2024 thru December 2024 Dispositions (Compared to January 2023 thru December 2023)



## **Dispositions by Division & Code**

Division	Case Type Description	Code	Summary	Change	% Change	Absolute Change
A -114	Civil Support	VS	102	▼	-14.3%	-17
Adult	Misdemeanor	CM	97	<u> </u>	+32.9%	+24
	Other	OT	60	_	-14.3%	-10
	Show Cause	SC	53	<b>▼</b>	-41.1%	-37
	Family Abuse - Protective Order	FP	41	<b>A</b>	+32.3%	+10
	Capias	CA	15	<b>A</b>	-11.8%	-2
	Felony	CF	15	▼	-6.3%	- -1
	Violation of Protective Order	PV	6	<b>A</b>	-	+6
	Motion - Protective Order	MP	4	<b>A</b>	+33.3%	+1
	Non-Family Abuse Protective Order	AP	3	$\leftrightarrow$		-
	Total	-	396	▼	-6.2%	-26
Juvenile	Custody Visitation	CV	202	<b>A</b>	+8.0%	+15
Juvernie	Misdemeanor	DM	62	<b>A</b>	+67.6%	+25
	Traffic	T	14	<b>A</b>	+27.3%	+3
	Felony	DF	13	▼	-43.5%	-10
	Status	ST	11	<b>A</b>	+83.3%	+5
	Truancy	TR	8	▼	-50.0%	-8
	Abuse and Neglect	AN	7	▼	-30.0%	-3
	Permanency Planning	PH	7	<b>A</b>	+600.0%	+6
	Entrustment	ET	6	<b>A</b>	+500.0%	+5
	Paternity	PT	6	$\leftrightarrow$		-
	Child In Need of Services	CS	5	▼	-16.7%	-1
	Temporary Detention Order	TD	5	<b>A</b>	+66.7%	+2
	Foster Care Review	FC	4	▼	-55.6%	-5
	Non-Family Abuse Protective Order	AP	4	<b>A</b>	+33.3%	+1
	Civil Violation	CI	3	<b>A</b>	-	+3
	Terminate Parental Rights	TP	3	<b>A</b>	-	+3
	Show Cause	SC	2	<b>A</b>	-	+2
	Capias	CA	1	<b>A</b>	-	+1
	Family Abuse - Protective Order	FP	1	<b>A</b>	-	+1
	Initial Foster Care	IF	1	▼	-80.0%	-4
	Motion - Protective Order	MP	1	<b>A</b>	-	+1
	Voluntary Continuing Services and Suppor	t Agreen VA	1	$\Leftrightarrow$		-
	Other	ОТ	0	▼	-100.0%	-3
	Relief of Custody	CR	0	▼	-100.0%	-2
	Total		367	<b>A</b>	11.2%	+37
	GRAND TOTAL		763		1.5%	+11

Category	Summary	Change	% Change	<b>Absolute Change</b>
Adult Criminal	171	<b>A</b>	-1.7%	-3
Child Dependency	29	<b>A</b>		0
Child in Need of Services/Supervision	13	▼	-40.9%	-9
Custody and Visitation	208	<b>A</b>	+7.8%	+15
Delinquency	78	<b>A</b>	+30.0%	+18
Juvenile Miscellaneous	11	<b>A</b>	+83.3%	+5

<sup>\*</sup> Compared to same time period as previous year

<sup>\*\*</sup> Case Type Categories are defined in the 2017 Virginia Judicial Workload Assessment

The data reported reflect the case management system. The case types reported may not necessitate judicial involvement.

January 2024 thru December 2024 Dispositions (Compared to January 2023 thru December 2023)

**Lunenburg**District: 10 FIPS: 111

New to Workload Study	3	<b>A</b>	-	+3
Other	65	▼	-14.5%	-11
Protective Orders	54	<b>A</b>	+35.0%	+14
Support	117	<b>A</b>	-17.0%	-24
Traffic	14	<b>A</b>	+27.3%	+3
GRAND TOTAL	763	<b>A</b>	1.5%	+11

<sup>\*</sup> Compared to same time period as previous year

<sup>\*\*</sup> Case Type Categories are defined in the 2017 Virginia Judicial Workload Assessment

Mecklenburg
District: 10 FIPS: 117

January 2024 thru December 2024 Dispositions (Compared to January 2023 thru December 2023)



## **Dispositions by Division & Code**

Division	Case Type Description	Code	Summary	Change	% Change	Absolute Change
A -114	Civil Support	VS	226	<b>▼</b>	-8.1%	-20
Adult	Show Cause	SC	194	<b>A</b>	+7.8%	+14
	Misdemeanor	CM	164	▼	-15.5%	-30
	Other	ОТ	131	<b>A</b>	-19.1%	-31
	Family Abuse - Protective Order	FP	91	<b>A</b>	+8.3%	+7
	Felony	CF	74	<b>A</b>	+10.4%	+7
	Capias	CA	32	▼	-33.3%	-16
	Motion - Protective Order	MP	15	▼	-11.8%	-2
	Remand Support	RS	9	▼	-10.0%	-1
	Non-Family Abuse Protective Order	AP	7	<b>A</b>	+40.0%	+2
	Violation of Protective Order	PV	5	▼	-44.4%	-4
	Protective Order	PC	3	<b>A</b>	-	+3
	Restricted License for Non-Support	SL	1	▼	-50.0%	-1
	Violation Family Abuse Protective Order	PS	1	<b>A</b>	-	+1
	Bond Forfeiture	BF	0	▼	-100.0%	-2
	Criminal Support	CS	0		-100.0%	-1
	Total		953	<b>T</b>	-7.2%	-74
Juvenile	Custody Visitation	CV	461	▼	-13.7%	-73
	Misdemeanor	DM	140	<b>A</b>	+2.9%	+4
	Traffic	Т	71		+18.3%	+11
	Paternity	PT	65		+41.3%	+19
	Motion - Protective Order	MP	63	▼	-23.2%	-19
	Felony	DF	23	▼	-60.3%	-35
	Abuse and Neglect	AN	20		-37.5%	-12
	Remand Custody	RC	16	<b>V</b>	-15.8%	-3
	Remand Visitation	RV	16	<u> </u>	+23.1% -7.7%	+3 -1
	Permanency Planning	PH TR	12		+300.0%	- I + 9
	Truancy Child In Need of Services	CS	12	<b>-</b>	-21.4%	-3
	Status	ST	11 11	<b>,</b>	-59.3%	-16
	Terminate Parental Rights	TP	10	<b>▼</b>	-9.1%	-10
	Foster Care Review	FC	9	· ·	-35.7%	-5
	Initial Foster Care	IF	8	. · · · · · · · · · · · · · · · · · · ·	-50.0%	-8
	Emergency Custody Order	EC	4	<u> </u>	+300.0%	+3
	Temporary Detention Order	TD	4	_	-33.3%	-2
	Civil Violation	CI	2	·	-	+2
	Entrustment	ET	1		-75.0%	-3
	Non-Family Abuse Protective Order	AP	1	▼	-80.0%	-4
	Relief of Custody	CR	1	▼	-85.7%	-6
	Voluntary Continuing Services and Supp	ort Agreen VA	1	▼	-75.0%	-3
	Child at Risk	RI	0	▼	-100.0%	-1
	Other	ОТ	0	▼	-100.0%	-1
	Qualified Residential Treatment	QR	Ō	▼	-100.0%	-1
	Total		962	▼	-13.2%	-146
	GRAND TOTAL		1,915	▼	-10.3%	-220

<sup>\*</sup> Compared to same time period as previous year

<sup>\*\*</sup> Case Type Categories are defined in the 2017 Virginia Judicial Workload Assessment

The data reported reflect the case management system. The case types reported may not necessitate judicial involvement.

January 2024 thru December 2024 Dispositions (Compared to January 2023 thru December 2023)

**Mecklenburg**District: 10 FIPS: 117

Dispositions by Major Case Category**				
Category	Summary	Change	% Change	Absolute Change
Adult Criminal	393	<b>A</b>	-8.2%	-35
Child Dependency	62	▼	-39.8%	-41
Child in Need of Services/Supervision	23	<b>A</b>	+35.3%	+6
Custody and Visitation	526	<b>A</b>	-9.3%	-54
Delinquency	163	▼	-16.0%	-31
Juvenile Miscellaneous	11	▼	-59.3%	-16
New to Workload Study	2	<b>A</b>	-	+2
Other	180	<b>A</b>	-15.1%	-32
Protective Orders	177	▼	-8.3%	-16
Support	307	▼	-4.4%	-14
Traffic	71	<b>A</b>	+18.3%	+11
GRAND TOTAL	1,915	▼	-10.3%	-220

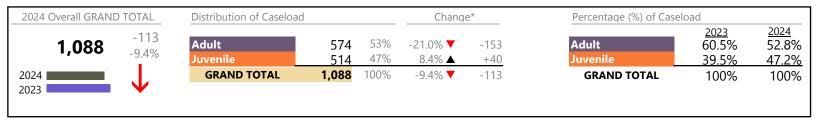
<sup>\*</sup> Compared to same time period as previous year

<sup>\*\*</sup> Case Type Categories are defined in the 2017 Virginia Judicial Workload Assessment

**Prince Edward** 

January 2024 thru December 2024 Dispositions (Compared to January 2023 thru December 2023)

District: 10 FIPS: 147



## **Dispositions by Division & Code**

Division	Case Type Description	Code	Summary	Change	% Change	Absolute Change
Adult	Civil Support	VS	130	▼	-27.8%	-50
Addit	Misdemeanor	CM	109	▼	-14.2%	-18
	Other	OT	101	▼	-21.7%	-28
	Show Cause	SC	100	▼	-40.1%	-67
	Family Abuse - Protective Order	FP	55	<b>A</b>	+19.6%	+9
	Felony	CF	32	<b>A</b>	+10.3%	+3
	Capias	CA	31	▼	-6.1%	-2
	Motion - Protective Order	MP	9	<b>A</b>	+12.5%	+1
	Non-Family Abuse Protective Order	AP	5	▼	-37.5%	-3
	Protective Order	PC	1	<b>A</b>	-	+1
	Restricted License for Non-Support	SL	1	<b>A</b>	-	+1
	Total		574	▼	-21.0%	-153
Juvenile	Custody Visitation	CV	331	<b>A</b>	+3.8%	+12
Juvenne	Misdemeanor	DM	55	<b>A</b>	+48.6%	+18
	Traffic	Т	46	▼	-13.2%	-7
	Felony	DF	12	▼	-36.8%	-7
	Paternity	PT	11	<b>A</b>	+37.5%	+3
	Child In Need of Services	CS	10	<b>A</b>	+233.3%	+7
	Motion - Protective Order	MP	10	<b>A</b>	+900.0%	+9
	Temporary Detention Order	TD	9	<b>A</b>	+125.0%	+5
	Abuse and Neglect	AN	6	▼	-40.0%	-4
	Truancy	TR	4	<b>A</b>	+33.3%	+1
	Capias	CA	3	<b>A</b>	+200.0%	+2
	Emergency Custody Order	EC	3	<b>A</b>	+50.0%	+1
	Show Cause	SC	3	▼	-25.0%	-1
	Non-Family Abuse Protective Order	AP	2	<b>A</b>	+100.0%	+1
	Permanency Planning	PH	2	<b>A</b>	-	+2
	Remand Custody	RC	2	<b>A</b>	+100.0%	+1
	Civil Violation	CI	1	<b>A</b>	-	+1
	Foster Care Review	FC	1	▼	-80.0%	-4
	Other	OT	1	<b>A</b>	-	+1
	Remand Visitation	RV	1	$\Leftrightarrow$		-
	Status	ST	1	<b>A</b>	-	+1
	Terminate Parental Rights	TP	0	▼	-100.0%	-2
	Total		514	<b>A</b>	8.4%	+40
	GRAND TOTAL		1,088	▼	-9.4%	-113

Summary	Change	% Change	Absolute Change
225	<b>A</b>	-17.0%	-46
9	<b>A</b>	-47.1%	-8
14	<b>A</b>	+75.0%	+6
342	<b>A</b>	+4.6%	+15
73	<b>A</b>	+23.7%	+14
1	<b>A</b>	-	+1
1	<b>A</b>	-	+1
	225 9 14 342	225 9 • • • • • • • • • • • • • • • • • • •	225

<sup>\*</sup> Compared to same time period as previous year

<sup>\*\*</sup> Case Type Categories are defined in the 2017 Virginia Judicial Workload Assessment

The data reported reflect the case management system. The case types reported may not necessitate judicial involvement.

CPSS - JCMS CASELOAD STATISTICS OF THE JUVENILE & DOMESTIC RELATIONS DISTRICT COU	RTS
January 2024 thru December 2024 Dispositions (Compared to January 2023 thru December 2023)	

Prince	<b>Edward</b>
District: 10	FIDC: 1/17

Other Protective Orders Support Traffic	117 81 179 46	A A Y	-14.6% +26.6% -32.5% -13.2%	-20 +17 -86 -7
GRAND TOTAL	1,088	▼	-9.4%	-113

<sup>\*</sup> Compared to same time period as previous year

<sup>\*\*</sup> Case Type Categories are defined in the 2017 Virginia Judicial Workload Assessment

January 2024 thru December 2024 Dispositions (Compared to January 2023 thru December 2023)

District: 11 FIPS: 007

Amelia

2024 Overall GRAND TOTAL Distribution of Caseload Change\* Percentage (%) of Caseload 2023 49.1% 2024 +94 Adult 54% 53.7% 851 Adult 457 22.8% +85 12.4% 46% 2.3% +9 50.9% Juvenile 394 Juvenile <u>46.3%</u> **GRAND TOTAL GRAND TOTAL** 2024 851 100% 12.4% ▲ +94 100% 100% 2023

# **Dispositions by Division & Code**

Division	Case Type Description	Code	Summary	Change	% Change	Absolute Change
Adult	Misdemeanor	CM	107	<b>A</b>	+62.1%	+41
Addit	Civil Support	VS	92	<b>A</b>	+21.1%	+16
	Show Cause	SC	85	<b>A</b>	+19.7%	+14
	Other	OT	78	<b>A</b>	+20.0%	+13
	Felony	CF	32	<b>A</b>	+146.2%	+19
	Family Abuse - Protective Order	FP	26	▼	-18.8%	-6
	Capias	CA	25	▼	-30.6%	-11
	Motion - Protective Order	MP	5	$\leftrightarrow$		-
	Remand Support	RS	4	<b>A</b>	+33.3%	+1
	Non-Family Abuse Protective Order	AP	3	<b>A</b>	+50.0%	+1
	Bond Forfeiture	BF	0	▼	-100.0%	-1
	Protective Order	PC	0	▼	-100.0%	-1
	Restricted License for Non-Support	SL	0		-100.0%	-1
	Total		457	<b>A</b>	22.8%	+85
Juvenile	Custody Visitation	CV	199	▼	-21.7%	-55
Javenne	Show Cause	SC	93	<b>A</b>	+220.7%	+64
	Misdemeanor	DM	26	<b>A</b>	+44.4%	+8
	Truancy	TR	26	<b>A</b>	+160.0%	+16
	Remand Custody	RC	12	<b>A</b>	+9.1%	+1
	Traffic	Т	6	▼	-62.5%	-10
	Felony	DF	5	▼	-16.7%	-1
	Foster Care Review	FC	4	<b>A</b>	+100.0%	+2
	Terminate Parental Rights	TP	4	<b>A</b>	-	+4
	Paternity	PT	3	▼	-50.0%	-3
	Child In Need of Services	CS	2	$\leftrightarrow$		-
	Non-Family Abuse Protective Order	AP	2	$\leftrightarrow$		-
	Permanency Planning	PH	2	▼	-81.8%	-9
	Remand Visitation	RV	2	<b>A</b>	-	+2
	Special Immigrant Juvenile Status	SI	2	<b>A</b>	-	+2
	Temporary Detention Order	TD	2	$\leftrightarrow$		-
	Voluntary Continuing Services and Supp		2	▼	-50.0%	-2
	Emergency Custody Order	EC	1	<b>A</b>	-	+1
	Initial Foster Care	IF	1		-	+1
	Abuse and Neglect	AN	0	▼	-100.0%	-1
	Capias	CA	0	▼	-100.0%	-1
	Motion - Protective Order	MP	0	▼	-100.0%	-3
	Other	ОТ	0	▼	-100.0%	-2
	Qualified Residential Treatment	QR	0	<u> </u>	-100.0%	-4
	Relief of Custody	CR	0	•	-100.0%	-1
	Total		394	<b>A</b>	2.3%	+9
	GRAND TOTAL		851	<b>A</b>	12.4%	+94

Category	Summary	Change	% Change	<b>Absolute Change</b>
Adult Criminal	232	<b>A</b>	+45.0%	+72
Child Dependency	13	<b>A</b>	-43.5%	-10
Child in Need of Services/Supervision	28	<b>A</b>	+133.3%	+16

<sup>\*</sup> Compared to same time period as previous year

<sup>\*\*</sup> Case Type Categories are defined in the 2017 Virginia Judicial Workload Assessment

The data reported reflect the case management system. The case types reported may not necessitate judicial involvement.

CPSS - JC	MS CASELOAD	STATISTICS OF T	HE JUVENILE & DOMESTIC	<b>RELATIONS DISTRICT COURTS</b>
-----------	-------------	-----------------	------------------------	----------------------------------

January 2024 thru December 2024 Dispositions (Compared to January 2023 thru December 2023)

**Amelia** District: 11 FIPS: 007

Custody and Visitation	202	▼	-22.3%	-58
Delinquency	124	<b>A</b>	+129.6%	+70
New to Workload Study	2	<b>A</b>	-	+2
Other	99	<b>A</b>	+19.3%	+16
Protective Orders	36	▼	-18.2%	-8
Support	109	▼	+3.8%	+4
Traffic	6	▼	-62.5%	-10
GRAND TOTAL	851	<b>A</b>	12.4%	+94


<sup>\*</sup> Compared to same time period as previous year

<sup>\*\*</sup> Case Type Categories are defined in the 2017 Virginia Judicial Workload Assessment

Dinwiddie

January 2024 thru December 2024 Dispositions (Compared to January 2023 thru December 2023)

District: 11 FIPS: 053



## **Dispositions by Division & Code**

Division	Case Type Description	Code	Summary	Change	% Change	Absolute Change
	Misdemeanor	CM	226	<b>▼</b>	-16.6%	-45
Adult	Other	OT	199	<u> </u>	-4.3%	-9
	Civil Support	VS	187	<b>*</b>	-5.1%	-10
	Show Cause	SC	174	<b>A</b>	+25.2%	+35
	Felony	CF	108	<b>A</b>	+33.3%	+27
	Capias	CA	74	<b>A</b>	+39.6%	+21
	Family Abuse - Protective Order	FP	66	▼	-13.2%	-10
	Non-Family Abuse Protective Order	AP	7	▼	-30.0%	-3
	Motion - Protective Order	MP	5	▼	-61.5%	-8
	Criminal Support	CS	1	<b>A</b>	-	+1
	Restricted License for Non-Support	SL	Ó	▼	-100.0%	-1
	Total		1,047	▼	-0.2%	-2
Juvenile	Custody Visitation	CV	531	▼	-3.8%	-21
Juverine	Misdemeanor	DM	133	<b>A</b>	+66.3%	+53
	Traffic	Т	65	▼	-15.6%	-12
	Felony	DF	38	▼	-22.4%	-11
	Abuse and Neglect	AN	27	<b>A</b>	+92.9%	+13
	Permanency Planning	PH	22	<b>A</b>	+4.8%	+1
	Foster Care Review	FC	21	<b>A</b>	+50.0%	+7
	Terminate Parental Rights	TP	18	<b>A</b>	+50.0%	+6
	Initial Foster Care	IF	14	<b>A</b>	+133.3%	+8
	Paternity	PT	12	▼	-29.4%	-5
	Child In Need of Services	CS	8	<b>A</b>	+60.0%	+3
	Emergency Custody Order	EC	7	<b>A</b>	+600.0%	+6
	Temporary Detention Order	TD	7	$\leftrightarrow$		-
	Show Cause	SC	5	▼	-50.0%	-5
	Capias	CA	4	▼	-20.0%	-1
	Other	ОТ	4	<b>A</b>	+300.0%	+3
	Non-Family Abuse Protective Order	AP	2	<b>A</b>	+100.0%	+1
	Truancy	TR	2	▼	-50.0%	-2
	Civil Violation	CI	1	$\leftrightarrow$		-
	Relief of Custody	CR	1	$\leftrightarrow$		-
	Restricted Operators License	RL	1	<b>A</b>	-	+1
	Special Immigrant Juvenile Status	SI	1	▼	-50.0%	-1
	Voluntary Continuing Services and Support Ag	reen VA	1	<b>A</b>	-	+1
	Emancipation	EP	0	▼	-100.0%	-1
	Status	ST	0	▼	-100.0%	-1
	Violation Family Abuse Protective Order	PS	0	▼	-100.0%	-1
	Total		925	<b>A</b>	4.8%	+42
	_		1,972		2.1%	+40

Category	Summary	Change	% Change	Absolute Change
				3
Adult Criminal	490	<b>A</b>	+2.5%	+12
Child Dependency	104	<b>A</b>	+52.9%	+36
Child in Need of Services/Supervision	10	<b>A</b>	+11.1%	+1
Custody and Visitation	543	▼	-4.6%	-26

<sup>\*</sup> Compared to same time period as previous year

<sup>\*\*</sup> Case Type Categories are defined in the 2017 Virginia Judicial Workload Assessment

The data reported reflect the case management system. The case types reported may not necessitate judicial involvement.

CPSS - JC	MS CASELOAD	STATISTICS OF T	HE JUVENILE & DOMESTIC	<b>RELATIONS DISTRICT COURTS</b>
-----------	-------------	-----------------	------------------------	----------------------------------

January 2024 thru December 2024 Dispositions (Compared to January 2023 thru December 2023)

	Di	nwiddie
District:	11	FIPS: 053

Delinquency	180	▼	+24.1%	+35
Juvenile Miscellaneous	0	▼	-100.0%	-2
New to Workload Study	2	▼	-33.3%	-1
Other	217			0
Protective Orders	80	▼	-20.0%	-20
Support	280	<b>A</b>	+6.1%	+16
Traffic	66	<b>A</b>	-14.3%	-11
GRAND TOTAL	1,972	<b>A</b>	2.1%	+40

The data reported reflect the case management system. The case types reported may not necessitate judicial involvement.

3/5/2025 1:04:03PM

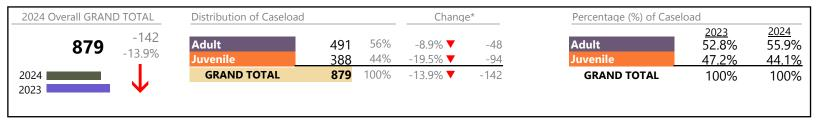
<sup>\*</sup> Compared to same time period as previous year

<sup>\*\*</sup> Case Type Categories are defined in the 2017 Virginia Judicial Workload Assessment

Nottoway

January 2024 thru December 2024 Dispositions (Compared to January 2023 thru December 2023)

District: 11 FIPS: 135



## **Dispositions by Division & Code**

Division	Case Type Description	Code	Summary	Change	% Change	Absolute Change
Adult	Misdemeanor	CM	101	▼	-7.3%	-8
Addit	Show Cause	SC	97	<b>A</b>	+7.8%	+7
	Other	OT	94	▼	-7.8%	-8
	Civil Support	VS	80	▼	-29.8%	-34
	Capias	CA	48	<b>A</b>	+9.1%	+4
	Felony	CF	33	<b>A</b>	+6.5%	+2
	Family Abuse - Protective Order	FP	21	▼	-36.4%	-12
	Motion - Protective Order	MP	8	<b>A</b>	+60.0%	+3
	Violation of Protective Order	PV	3	▼	-66.7%	-6
	Non-Family Abuse Protective Order	AP	2	<b>A</b>	+100.0%	+1
	Remand Support	RS	2	<b>A</b>	-	+2
	Emergency Substantial Risk Order	SR	1	<b>A</b>	_	+1
	Protective Order	PC	1	<b>A</b>	_	+1
	Criminal Support	CS	Ö	▼	-100.0%	-1
	Total		491	▼	-8.9%	-48
Juvenile	Custody Visitation	CV	201	▼	-25.3%	-68
Juvernie	Misdemeanor	DM	38	▼	-38.7%	-24
	Show Cause	SC	37	<b>A</b>	+32.1%	+9
	Abuse and Neglect	AN	29	<b>A</b>	+314.3%	+22
	Truancy	TR	22	<b>A</b>	+37.5%	+6
	Traffic	Т	16	▼	-33.3%	-8
	Felony	DF	9	▼	-40.0%	-6
	Civil Violation	CI	6	<b>A</b>	-	+6
	Motion - Protective Order	MP	5	<b>A</b>	+400.0%	+4
	Status	ST	4	<b>A</b>	+300.0%	+3
	Voluntary Continuing Services and Support Agreem	VA	4	▼	-42.9%	-3
	Foster Care Review	FC	3	▼	-57.1%	-4
	Paternity	PT	3	▼	-70.0%	-7
	Child In Need of Services	CS	2	▼	-33.3%	-1
	Initial Foster Care	IF	2	<b>A</b>	+100.0%	+1
	Temporary Detention Order	TD	2	$\leftrightarrow$		-
	Non-Family Abuse Protective Order	AP	1	▼	-66.7%	-2
	Other	ОТ	1	▼	-85.7%	-6
	Remand Custody	RC	1	▼	-50.0%	-1
	Remand Visitation	RV	i 1	<b>A</b>	-	+1
	Terminate Parental Rights	TP	1	▼	-80.0%	-4
	Permanency Planning	PH	Ö		-100.0%	-11
	Qualified Residential Treatment	QR	0	<b>▼</b>	-100.0%	-1
	Total		388	▼	-19.5%	-94

Category	Summary	Change	% Change	Absolute Change
Adult Criminal	228	<b>A</b>	-2.6%	-6
Child Dependency	39	<b>A</b>		0
Child in Need of Services/Supervision	24	<b>A</b>	+26.3%	+5
Custody and Visitation	204	▼	-26.9%	-75

<sup>\*</sup> Compared to same time period as previous year

<sup>\*\*</sup> Case Type Categories are defined in the 2017 Virginia Judicial Workload Assessment

The data reported reflect the case management system. The case types reported may not necessitate judicial involvement.

CPSS -	JCMS CASELOAD	STATISTICS OF 1	THE JUVENTIE &	DOMESTIC REL	ATIONS DISTRICT COURTS
CI 33	JCIVIS CASELOAD	JIAIIJIICJ OI	IIIL JOVLINILL Q	DOMESTIC KEL	ALIONS DISTINICE COOKIS

January 2024 thru December 2024 Dispositions (Compared to January 2023 thru December 2023)

**Nottoway**District: 11 FIPS: 135

Delinquency	84	▼	-20.0%	-21
Juvenile Miscellaneous	4	<b>A</b>	+300.0%	+3
New to Workload Study	7	<b>A</b>	-	+7
Other	101	<b>A</b>	-10.6%	-12
Protective Orders	37	<b>A</b>	-14.0%	-6
Support	135	▼	-17.7%	-29
Traffic	16		-33.3%	-8
GRAND TOTAL	879	▼	-13.9%	-142
4				

3/5/2025 1:04:03PM

<sup>\*</sup> Compared to same time period as previous year

<sup>\*\*</sup> Case Type Categories are defined in the 2017 Virginia Judicial Workload Assessment

Petersburg
District: 11 FIPS: 730

January 2024 thru December 2024 Dispositions (Compared to January 2023 thru December 2023)

2024 Overall GRAND TOTAL Distribution of Caseload Change\* Percentage (%) of Caseload 2024 67.0% 2023 65.1% +77Adult 67% 5.3% ▲ Adult 3,248 2,175 +110 2.4% Juvenile Juvenile 33% -3.0% **T** 34.9% 33.0% 1,073 -33 **GRAND TOTAL GRAND TOTAL** 3,248 100% 2.4% 🔺 +77100% 100% 2023

#### **Dispositions by Division & Code**

Division	Case Type Description	Code	Summary	Change	% Change	Absolute Change
A al14	Misdemeanor	CM	592	<b>A</b>	+7.8%	+43
Adult	Other	ОТ	531	<b>A</b>	+9.9%	+48
	Civil Support	VS	360	<b>A</b>	+53.2%	+125
	Show Cause	SC	234	▼	-16.7%	-47
	Capias	CA	182	▼	-19.5%	-44
	Felony	CF	140	▼	-9.1%	-14
	Family Abuse - Protective Order	FP	111	<b>A</b>	+11.0%	+11
		MP	9	▼	-35.7%	-5
	Violation of Protective Order	PV	7	▼	-12.5%	-1
	Bond Forfeiture	BF	3	▼	-66.7%	-6
	Non-Family Abuse Protective Order	AP	3	<b>A</b>	+200.0%	+2
	Protective Order	PC	2	<b>A</b>	-	+2
	Restricted License for Non-Support	SL	1	▼	-75.0%	-3
	Remand Support	RS	0	▼	-100.0%	-1
	Total		2,175	<b>A</b>	5.3%	+110
Juvenile	Custody Visitation	CV	597	▼	-1.3%	-8
Juvenne	Mental Commitment	MC	110	▼	-23.1%	-33
	Misdemeanor	DM	94	<b>A</b>	+27.0%	+20
	Felony	DF	63	<b>A</b>	+117.2%	+34
	Show Cause	SC	26	<b>A</b>	+116.7%	+14
	Traffic	T	26	▼	-46.9%	-23
	Permanency Planning	PH	24	<b>A</b>	+242.9%	+17
	Truancy	TR	23	<b>A</b>	+155.6%	+14
	Paternity	PT	18	▼	-25.0%	-6
	Foster Care Review	FC	15	▼	-34.8%	-8
	Temporary Detention Order	TD	12	<b>A</b>	+20.0%	+2
	Abuse and Neglect	AN	11		-68.6%	-24
	Initial Foster Care	IF	10	▼	-41.2%	-7
	Emergency Custody Order	EC	9	<u> </u>	+80.0%	+4
	Other	ОТ	7		+250.0%	+5
	Special Immigrant Juvenile Status	SI	6	▼	-25.0%	-2
	Status	ST	5	<b>A</b>	+25.0%	+1
	Child In Need of Services	CS	4	↔	CC 70/	-
	Terminate Parental Rights	TP	4		-66.7%	-8
	Non-Family Abuse Protective Order	AP	2	<b>V</b>	-87.5%	-14
	Voluntary Continuing Services and Support Agreem		2	<b>A</b>	+100.0%	+1 +1
	Capias Civil Violation	CA	1		-	+1
		EP	1	<b>A</b>	-	+1
	Emancipation Family Abuse - Protective Order	FP	I	<b>*</b>	-50.0%	-1
	Relief of Custody	CR	1	· ·	-66.7%	-2
	Qualified Residential Treatment	QR	0	¥	-100.0%	-1
	Remand Custody	RC	0	¥	-100.0%	-7
	Remand Visitation	RV	0	· ·	-100.0%	-4
	Total		1,073	▼	-3.0%	-33
	GRAND TOTAL					
	GKAND I DIAL		3,248	<b>A</b>	2.4%	+77

<sup>\*</sup> Compared to same time period as previous year

<sup>\*\*</sup> Case Type Categories are defined in the 2017 Virginia Judicial Workload Assessment

January 2024 thru December 2024 Dispositions (Compared to January 2023 thru December 2023)

**Petersburg**District: 11 FIPS: 730

Dispositions by Major Case Category**				
Category	Summary	Change	% Change	Absolute Change
Adult Criminal	992	<b>A</b>	-2.1%	-21
Child Dependency	67	▼	-32.3%	-32
Child in Need of Services/Supervision	29	<b>A</b>	+123.1%	+16
Custody and Visitation	615	▼	-2.2%	-14
Delinquency	182	<b>A</b>	+58.3%	+67
Juvenile Miscellaneous	6	<b>A</b>	+50.0%	+2
New to Workload Study	7	<b>A</b>	-12.5%	-1
Other	669	<b>A</b>	+2.1%	+14
Protective Orders	126	<b>A</b>	-5.3%	-7
Support	529	▼	+16.8%	+76
Traffic	26	▼	-46.9%	-23
GRAND TOTAL	3,248	<b>A</b>	2.4%	+77


<sup>\*</sup> Compared to same time period as previous year

<sup>\*\*</sup> Case Type Categories are defined in the 2017 Virginia Judicial Workload Assessment

Powhatan

January 2024 thru December 2024 Dispositions (Compared to January 2023 thru December 2023)

District: 11 FIPS: 145



## **Dispositions by Division & Code**

	GRAND TOTAL		1,102	<b>A</b>	13.7%	+133
	Total		480	<b>A</b>	8.6%	+38
	Paternity	PT	0	▼	-100.0%	-2
	Capias	CA	0	▼	-100.0%	-1
	Qualified Residential Treatment	QR	1	$\leftrightarrow$		-
	Initial Foster Care	IF	1	▼	-50.0%	-1
	Family Abuse - Protective Order	FP	1	_	-	+1
	Temporary Detention Order	TD	2	<u>.</u>	-	+2
	Foster Care Review	FC	3	_	-50.0%	-3
	Status	ST	4	$\leftrightarrow$	1 300.070	'`
	Other	OT	4 1	•	+300.0%	+3
	Non-Family Abuse Protective Order	AP	4	<b>A</b>	+100.0%	+
	Permanency Planning	PH	5 5	Ă	+25.0%	- 11
	Abuse and Neglect	AN	6	<b>A</b>	-66.7%	+ -1
	Truancy Civil Violation	TR CI	1	<b>Y</b>	-46.2%	+
	Remand Visitation	RV	/		-46.2%	-
	Remand Custody	RC	7		-46.2%	-
	Child In Need of Services	CS	9	<b>↔</b>	46.007	
	Felony	DF	13		+8.3%	+
	Show Cause	SC	17	<b>V</b>	-62.2%	-2
	Traffic	Т	26	▼	-7.1%	-
Javenne	Misdemeanor	DM	29	▼	-9.4%	-
Juvenile	Custody Visitation	CV	329	<b>A</b>	+37.7%	+9
	Total		622		18.0%	+9
	Violation of Protective Order	PV	1	$\leftrightarrow$		
	Violation Family Abuse Protective Order	PS	1	<b>A</b>	-	+
	Non-Family Abuse Protective Order	AP	3	▼	-40.0%	-
	Motion - Protective Order	MP	7	▼	-30.0%	-
	Remand Support	RS	9	▼	-25.0%	-
	Capias	CA	32	_	7 0,070	
	Felony	CF	42	_	+75.0%	+1
	Family Abuse - Protective Order	FP	52		+48.6%	+ 1
	Other	OT	91		+7.1%	+
	Civil Support	VS	124		+13.8%	+1
Adult	Misdemeanor	CM	125	<b>A</b>	+20.5%	+2
	Show Cause	SC	135	<b>A</b>	+20.5%	+2

Category	Summary	Change	% Change	Absolute Change
Adult Criminal	280	<b>A</b>	+25.6%	+57
Child Dependency	15	▼	-46.4%	-13
Child in Need of Services/Supervision	16	▼	-27.3%	-6
Custody and Visitation	329	▼	+36.5%	+88
Delinquency	59	▼	-34.4%	-31
Juvenile Miscellaneous	4	$\leftrightarrow$		0

<sup>\*</sup> Compared to same time period as previous year

<sup>\*\*</sup> Case Type Categories are defined in the 2017 Virginia Judicial Workload Assessment

The data reported reflect the case management system. The case types reported may not necessitate judicial involvement.

**Powhatan**District: 11 FIPS: 145

January 2024 thru Decen	ber 2024 Dispositions	(Compared to January	2023 thru December 2023)
-------------------------	-----------------------	----------------------	--------------------------

GRAND TOTAL	1,102	<b>A</b>	13.7%	+133
Traffic	26	▼	-7.1%	-2
Support	180	<b>A</b>	+14.6%	+23
Protective Orders	67	<b>A</b>	+28.8%	+15
Other	120	<b>A</b>	-3.2%	-4
New to Workload Study	6	<b>A</b>	-	+6

3/5/2025 1:04:03PM


<sup>\*</sup> Compared to same time period as previous year

<sup>\*\*</sup> Case Type Categories are defined in the 2017 Virginia Judicial Workload Assessment

Chesterfield

January 2024 thru December 2024 Dispositions (Compared to January 2023 thru December 2023)

District: 12 FIPS: 041



## **Dispositions by Division & Code**

Adult	Case Type Description Civil Support		Summary	Change	% Change	Absolute Change
Adult		VS	2,164	<b>A</b>	+1.6%	+35
		CM	2,104	<b>*</b>	-3.8%	-80
		SC	1,846	Ă	+5.2%	+91
		OT	1,483	₹	+4.4%	+62
		FP	864	_	-6.3%	-58
	,	CF	646	À	+9.5%	+56
	•	CA	559		+6.5%	+34
		RS	150		-25.4%	-51
		MP	111	<u> </u>	-30.6%	-49
		PV	66	<u>.</u>	+22.2%	+12
		AP	49	_	+44.1%	+15
		PC	1	_	- 11.170	+1
		RD	1	_	_	+1
	·	TD	1	_	_	+1
		CS	Ó	_	-100.0%	-2
		PS	0	. · · · · · · · · · · · · · · · · · · ·	-100.0%	-3
	Total		9,979	<u> </u>	0.7%	+65
1	-	CV	5,724	▼	-9.6%	-611
	,	DM	1,412	A	+13.1%	+164
	Traffic	Т	560	_	-18.4%	-126
		DF	466	<u> </u>	+4.5%	+20
	,	RC	211	<u>-</u>	-45.9%	-179
	•	RV	206	<b>▼</b>	-30.4%	-90
		SI	134	<u> </u>	+21.8%	+24
	, 3	ST	134	<u></u>	-17.3%	-28
		PT	66	<u> </u>	+4.8%	+3
		PH	56		-16.4%	-11
		FC	54	<u>.</u>	+12.5%	+6
		CS	53	_	-17.2%	-11
		AN	39	<b>A</b>	+11.4%	+4
		AP	38	$\leftrightarrow$		_
		TD	37	▼	-36.2%	-21
		TP	31	· · · · · · · · · · · · · · · · · · ·	-8.8%	-3
		IF	25	▼	-28.6%	-10
		TR	24	<b>A</b>	+60.0%	+9
		SC	18	$\leftrightarrow$	+80.0%	+8
		EC	17	▼	-15.0%	-3
		FP	12	<b>A</b>	+140.0%	+7
	Civil Violation	CI	11	<b>A</b>	+266.7%	+8
	Voluntary Continuing Services and Support Agreen	VA	11	<b>A</b>	+37.5%	+3
	, , , , , , , , , , , , , , , , , , , ,	MP	8	<b>A</b>	+33.3%	+2
		CR	7	▼	-70.8%	-17
		CA	1	$\leftrightarrow$		_
		ОТ	i	▼	-90.0%	-9
		EP	0	▼	-100.0%	-1
		JS	0	▼	-100.0%	-1
		QR	0	<b>▼</b>	-100.0%	-3
	Total		9,356	▼	-8.5%	-866

<sup>\*</sup> Compared to same time period as previous year

<sup>\*\*</sup> Case Type Categories are defined in the 2017 Virginia Judicial Workload Assessment

The data reported reflect the case management system. The case types reported may not necessitate judicial involvement.

January 2024 thru December 2024 Dispositions (Compared to January 2023 thru December 2023)

Chesterfield
District: 12 FIPS: 041

Category	Summary	Change	% Change	Absolute Change
Adult Criminal	4,404	<b>A</b>	+0.8%	+34
Child Dependency	223	▼	-12.2%	-31
Child in Need of Services/Supervision	77	▼	-3.8%	-3
Custody and Visitation	5,790	▼	-9.5%	-608
Delinquency	1,897	<b>A</b>	+11.3%	+193
Juvenile Miscellaneous	134	▼	-17.8%	-29
New to Workload Study	145	<b>A</b>	+28.3%	+32
Other	2,107	<b>A</b>	-12.1%	-289
Protective Orders	1,082	<b>A</b>	-7.1%	-83
Support	2,916	▼	+3.9%	+109
Traffic	560	▼	-18.4%	-126
GRAND TOTAL	19,335	▼	-4.0%	-801

<sup>\*</sup> Compared to same time period as previous year

<sup>\*\*</sup> Case Type Categories are defined in the 2017 Virginia Judicial Workload Assessment

January 2024 thru December 2024 Dispositions (Compared to January 2023 thru December 2023)

**Colonial Heights** District: 12 FIPS: 570

2024 Overall GRAND TOTAL Distribution of Caseload Change\* Percentage (%) of Caseload 2024 <u>2023</u> -211 Adult Adult 53% 52.8% 762 -12.3% **▼** -107 52.6% -12.8% Juvenile 47% -13.3% **T** -104 680 Juvenile 47.4% <u>47.2%</u> **GRAND TOTAL GRAND TOTAL** 2024 1,442 100% -12.8% **▼** -211 100% 100% 2023

### **Dispositions by Division & Code**

Division	Case Type Description	Code	Summary	Change	% Change	Absolute Change
Adult	Misdemeanor	CM	155	▼	-31.7%	-72
Addit	Civil Support	VS	140	<b>A</b>	+11.1%	+14
	Other	OT	139	<b>A</b>	-12.0%	-19
	Show Cause	SC	113	<b>A</b>	-4.2%	-
	Family Abuse - Protective Order	FP	85	<b>A</b>	+54.5%	+30
	Capias	CA	67			
	Felony	CF	53	▼	-43.0%	-4
	Motion - Protective Order	MP	7	▼	-41.7%	-
	Non-Family Abuse Protective Order	AP	2	▼	-81.8%	-
	Remand Support	RS	1	$\leftrightarrow$		
	Restricted License for Non-Support	SL	0	▼	-100.0%	
	Total		762	▼	-12.3%	-10
Juvenile	Custody Visitation	CV	423	<b>A</b>	+14.9%	+5
Javenne	Misdemeanor	DM	110	▼	-26.7%	-4
	Felony	DF	24	▼	-46.7%	-2
	Traffic	Т	23	▼	-62.9%	-3
	Status	ST	22	<b>A</b>	-52.2%	-2
	Truancy	TR	15	$\Leftrightarrow$		
	Terminate Parental Rights	TP	8	▼	-57.9%	-1
	Foster Care Review	FC	7	▼	-56.3%	-
	Show Cause	SC	7	<b>A</b>	+250.0%	+
	Non-Family Abuse Protective Order	AP	6	$\leftrightarrow$		
	Abuse and Neglect	AN	5	▼	-37.5%	-
	Other	OT	5	<b>A</b>	_	+
	Child In Need of Services	CS	4	<b>A</b>	+33.3%	+
	Permanency Planning	PH	4	▼	-60.0%	-
	Temporary Detention Order	TD	4	▼	-33.3%	-
	Emergency Custody Order	EC	3	<b>A</b>	+50.0%	+
	Paternity	PT	3	<b>A</b>	+50.0%	+
	Family Abuse - Protective Order	FP	2	<b>A</b>	-	+
	Remand Visitation	RV	2	$\leftrightarrow$		
	Capias	CA	1	▼	-80.0%	-
	Initial Foster Care	IF	1	▼	-90.0%	-
	Remand Custody	RC	1	▼	-66.7%	-
	Qualified Residential Treatment	QR	0	▼	-100.0%	-
	Special Immigrant Juvenile Status	SI	0	▼	-100.0%	-
	Voluntary Continuing Services and Suppor	t Agreen VA	0	▼	-100.0%	-
	Total		680	▼	-13.3%	-104
	GRAND TOTAL		1,442	▼	-12.8%	-21

#### **Dispositions by Major Case Category\*\***

Category	Summary	Change	% Change	Absolute Change
Adult Criminal	328	▼	-30.7%	-145
Child Dependency	25	▼	-62.1%	-41
Child in Need of Services/Supervision	23	<b>A</b>	+21.1%	+4
Custody and Visitation	426	<b>A</b>	+15.1%	+56
Delinquency	138	<b>A</b>	-31.3%	-63

<sup>\*</sup> Compared to same time period as previous year

<sup>\*\*</sup> Case Type Categories are defined in the 2017 Virginia Judicial Workload Assessment

The data reported reflect the case management system. The case types reported may not necessitate judicial involvement.

	DAD STATISTICS OF THE JUVENILE & DOMESTIC RELATIONS DISTRICT COURTS ecember 2024 Dispositions (Compared to January 2023 thru December 2023)  Colonial District: 12			
Juvenile Miscellaneous	22	<b>A</b>	-52.2%	-24
New to Workload Study	0	▼	-100.0%	-1
Other	155	<b>A</b>	-9.9%	-17
Protective Orders	102	<b>A</b>	+21.4%	+18

200

23

1,442

+25.8%

-62.9%

-12.8%

+41

-211

Support

**GRAND TOTAL** 


Traffic

3/5/2025 1:04:03PM Source: SCV-SQL-Information

Richmond

January 2024 thru December 2024 Dispositions (Compared to January 2023 thru December 2023)

District: 13 FIPS: 760



## **Dispositions by Division & Code**

Division	Case Type Description	Code	Summary	Change	% Change	Absolute Change
Adult	Other	ОТ	1,659	<b>A</b>	+6.3%	+98
Addit	Misdemeanor	CM	1,633	<b>A</b>	+4.9%	+76
	Show Cause	SC	1,519	▼	-2.8%	-43
	Civil Support	VS	1,006	▼	-9.9%	-111
	Capias	CA	839	▼	-8.5%	-78
	Family Abuse - Protective Order	FP	534	▼	-2.6%	-14
	Felony	CF	434	<b>A</b>	+8.0%	+32
	Non-Family Abuse Protective Order	AP	34	<b>A</b>	+36.0%	+9
	Motion - Protective Order	MP	19	▼	-13.6%	-3
	Remand Support	RS	7	<b>A</b>	+600.0%	+6
	Restricted License for Non-Support	SL	7	<b>A</b>	+250.0%	+5
	Violation of Protective Order	PV	7	<b>A</b>	+40.0%	+2
	Criminal Support	CS	1	<b>A</b>	-	+1
	Emergency Custody Order	EC	1	<b>A</b>	-	+1
	Violation Family Abuse Protective Order	PS	0		-100.0%	-1
	Total		7,700	▼	-0.3%	-20
Juvenile	Custody Visitation	CV	3,439	▼	-7.8%	-291
Javenne	Misdemeanor	DM	594	<b>A</b>	+20.7%	+102
	Felony	DF	314	<b>A</b>	+1.3%	+4
	Paternity	PT	270	▼	-14.6%	-46
	Foster Care Review	FC	226	<b>A</b>	+26.3%	+47
	Permanency Planning	PH	211	<b>A</b>	+31.9%	+51
	Abuse and Neglect	AN	138	<b>A</b>	+10.4%	+13
	Special Immigrant Juvenile Status	SI	132	<b>A</b>	+10.0%	+12
	Traffic	T	126	<b>A</b>	+21.2%	+22
	Initial Foster Care	IF	97	<b>A</b>	+49.2%	+32
	Temporary Detention Order	TD	59	<b>A</b>	+73.5%	+25
	Terminate Parental Rights	TP	56	▼	-5.1%	-3
	Status	ST	46	<b>A</b>	+43.8%	+14
	Mental Commitment	MC	41	▼	-12.8%	-6
	Truancy	TR	28	<b>A</b>	+47.4%	+9
	Child In Need of Services	CS	27	▼	-20.6%	-7
	Show Cause	SC	25	▼	-21.9%	-7
	Voluntary Continuing Services and Support	_	19	▼	-9.5%	-2
	Remand Custody	RC	15	<b>A</b>	+650.0%	+13
	Remand Visitation	RV	11	<b>A</b>	-	+11
	Non-Family Abuse Protective Order	AP	10	▼	-37.5%	-6
	Other	ОТ	10	<b>A</b>	_	+10
	Relief of Custody	CR	9	▼	-47.1%	-8
	Emergency Custody Order	EC	7	<b>A</b>	+75.0%	+3
	Family Abuse - Protective Order	FP	6	<b>A</b>	+100.0%	+3
	Motion - Protective Order	MP	4	<b>A</b>	-	+4
	Civil Violation	CI	2	<b>A</b>	-	+2
	Juvenile Support	JS	2	<b>A</b>	+100.0%	+1
	Qualified Residential Treatment	QR	11	▼	-85.7%	-6
	Capias	CA	0		-100.0%	-1
	Total		5,925	<b>V</b>	-0.1%	-5
	GRAND TOTAL		13,625	▼	-0.2%	-25

<sup>\*</sup> Compared to same time period as previous year

<sup>\*\*</sup> Case Type Categories are defined in the 2017 Virginia Judicial Workload Assessment

The data reported reflect the case management system. The case types reported may not necessitate judicial involvement.

January 2024 thru December 2024 Dispositions (Compared to January 2023 thru December 2023)

**GRAND TOTAL** 

**Richmond**District: 13 FIPS: 760

-25

-0.2%

**Dispositions by Major Case Category\*\*** Category Summary Change % Change **Absolute Change Adult Criminal** 3,294 +0.9% Child Dependency 757 +19.6% +124 Child in Need of Services/Supervision 55 -1.8% -1 **Custody and Visitation** 3,709 -8.3% -337 Delinquency 933 +12.1% +101 Juvenile Miscellaneous 49 +53.1% +17 134 New to Workload Study +11.7% +141,807 Other +9.6% +158 607 **Protective Orders** -1.1% -7 2,154 Support -145 -6.3% Traffic 126 ▲ +21.2% +22


13,625

<sup>\*</sup> Compared to same time period as previous year

<sup>\*\*</sup> Case Type Categories are defined in the 2017 Virginia Judicial Workload Assessment

January 2024 thru December 2024 Dispositions (Compared to January 2023 thru December 2023)

Henrico
District: 14 FIPS: 087



## **Dispositions by Division & Code**

Division	Case Type Description	Code	Summary	Change	% Change	<b>Absolute Chang</b>
Adult	Show Cause	SC	1,960	<b>A</b>	+14.8%	+25
Adult	Civil Support	VS	1,778	<b>A</b>	+40.1%	+50
	Misdemeanor	CM	1,582	▼	-12.5%	-22
	Other	ОТ	1,103	<b>A</b>	+2.6%	+2
	Capias	CA	1,076	<b>A</b>	+15.9%	+14
	Felony	CF	675	▼	-8.5%	-6
	Family Abuse - Protective Order	FP	654	▼	-6.8%	-4
	Motion - Protective Order	MP	110	▼	-9.1%	-1
	Remand Support	RS	70	<b>A</b>	+169.2%	+4
	Violation of Protective Order	PV	40	▼	-20.0%	_*
	Non-Family Abuse Protective Order	AP	29	<b>V</b>	-21.6%	
	Restricted License for Non-Support	SL	15	À	+114.3%	+
	Protective Order	PC	3	<u> </u>	- 111.570	-
	Criminal Support	CS	0	<u></u>	-100.0%	
	Temporary Detention Order	TD	0	· ·	-100.0%	
	Total	10	9,095	<u> </u>	7.4%	+62
Lucanila	Custody Visitation	CV	5,383	<b>A</b>	+19.8%	+88
Juvenile	Misdemeanor	DM	1,005	<b>A</b>	+13.4%	+11
	Traffic	T	564	<b>A</b>	+1.8%	+
	Felony	DF	351	_	+6.7%	+2
	Foster Care Review	FC	136	<u> </u>	+19.3%	+
	Permanency Planning	PH	136	_	+56.3%	+
	Show Cause	SC	127	₹	+62.8%	+-
	Abuse and Neglect	AN	125	Å	+26.3%	+
	Paternity	PT	124		+37.8%	+
	Special Immigrant Juvenile Status	SI	122	<u> </u>	+58.4%	+
	Initial Foster Care	IF	97	<b>-</b>	+59.0%	+
	Child In Need of Services	CS	70		+29.6%	+
	Status	ST	63	Ā	+40.0%	+
	Remand Visitation	RV	57		+256.3%	+
	Remand Custody	RC	53	<b>A</b>	+278.6%	+
					-32.9%	+
	Temporary Detention Order	TD	47	<b>V</b>		
	Terminate Parental Rights	TP	47	<b>A</b>	+95.8%	+
	Capias	CA	41	<u> </u>	+64.0%	+
	Non-Family Abuse Protective Order	AP	35	▼	-16.7%	
	Relief of Custody	CR	7	$\leftrightarrow$	422.20/	
	Truancy	TR	7	<u> </u>	+133.3%	
	Voluntary Continuing Services and Support A	-	7	<b>V</b>	-22.2%	
	Family Abuse - Protective Order	FP	6	<b>A</b>	+100.0%	
	Mental Commitment	MC	6	▼	-53.8%	
	Other	OT	6	▼	-40.0%	
	Motion - Protective Order	MP	5	<b>A</b>	+150.0%	
	Emancipation	EP	4	<b>A</b>	-	
	Civil Violation	CI	2	<b>A</b>	+100.0%	
	Emergency Custody Order	EC	2	▼	-66.7%	
	Violation Family Abuse Protective Order	PS	1	<b>A</b>	-	
	Child at Risk	RI	0	▼	-100.0%	
	Total		8,636	<b>A</b>	19.7%	+1,42
	GRAND TOTAL		17,731	<b>A</b>	13.0%	+2,04

<sup>\*</sup> Compared to same time period as previous year

<sup>\*\*</sup> Case Type Categories are defined in the 2017 Virginia Judicial Workload Assessment

The data reported reflect the case management system. The case types reported may not necessitate judicial involvement.

January 2024 thru December 2024 Dispositions (Compared to January 2023 thru December 2023)

Henrico
District: 14 FIPS: 087

**Dispositions by Major Case Category\*\*** 

Category	Summary	Change	% Change	Absolute Change
Adult Criminal	3,806	<b>A</b>	-2.6%	-101
Child Dependency	555	<b>A</b>	+37.7%	+152
Child in Need of Services/Supervision	77	<b>A</b>	+26.2%	+16
Custody and Visitation	5,507	<b>A</b>	+20.1%	+922
Delinquency	1,525	<b>A</b>	+16.1%	+211
Juvenile Miscellaneous	67	<b>A</b>	+45.7%	+21
New to Workload Study	124	<b>A</b>	+59.0%	+46
Other	1,344	<b>A</b>	+9.3%	+114
Protective Orders	839	<b>A</b>	-7.5%	-68
Support	3,323	<b>A</b>	+27.8%	+723
Traffic	564	<b>A</b>	+1.8%	+10
GRAND TOTAL	17.731	<b>A</b>	13.0%	+2,046


<sup>\*</sup> Compared to same time period as previous year

<sup>\*\*</sup> Case Type Categories are defined in the 2017 Virginia Judicial Workload Assessment

Caroline

January 2024 thru December 2024 Dispositions (Compared to January 2023 thru December 2023)

District: 15 FIPS: 033



# **Dispositions by Division & Code**

Division	Case Type Description	Code	Summary	Change	% Change	Absolute Change
Adult	Misdemeanor	CM	287	<b>A</b>	+20.6%	+49
Addit	Civil Support	VS	261	<b>A</b>	+6.5%	+16
	Show Cause	SC	211	<b>A</b>	+22.0%	+38
	Other	OT	171	<b>A</b>	+76.3%	+74
	Family Abuse - Protective Order	FP	99	▼	-40.4%	-67
	Felony	CF	94	<b>A</b>	+4.4%	+4
	Capias	CA	88	<b>A</b>	+51.7%	+30
	Motion - Protective Order	MP	16	▼	-30.4%	-7
	Remand Support	RS	13	<b>A</b>	+550.0%	+11
	Non-Family Abuse Protective Order	AP	10	▼	-16.7%	-2
	Violation of Protective Order	PV	7	<b>V</b>	-12.5%	-1
	Restricted License for Non-Support	SL	1	▼	-66.7%	-2
	Violation Family Abuse Protective Order	PS	1	<b>A</b>	-	+1
	Total		1,259	<u> </u>	12.9%	+144
Lucasila	Custody Visitation	CV	828	<b>A</b>	+9.5%	+72
Juvenile	Misdemeanor	DM	53	<b>A</b>	+23.3%	+10
	Traffic	Т	31	▼	-39.2%	-20
	Felony	DF	27	▼	-40.0%	-18
	Child In Need of Services	CS	19	<b>A</b>	+11.8%	+2
	Remand Custody	RC	18	_	+1,700.0%	+17
	Remand Visitation	RV	18	<b>_</b>	+1,700.0%	+17
	Paternity	PT	16	<u>-</u>	-36.0%	-9
	Non-Family Abuse Protective Order	AP	12	. ·	-29.4%	-5
	Truancy	TR	11	<b>.</b>	+266.7%	+8
	Other	ОТ	8	<b>—</b>	-20.0%	-2
	Show Cause	SC	7	Å	+16.7%	+1
	Special Immigrant Juvenile Status	SI		<b>-</b>	+250.0%	+5
		TD	7	<b>—</b>	-22.2%	-2
	Temporary Detention Order		7	× ·		
	Status	ST	6	_	-40.0%	-4
	Emergency Custody Order	EC	5	↔	4.4.407	-
	Foster Care Review	FC	5		-44.4%	-4
	Initial Foster Care	IF	4	<b>V</b>	-20.0%	-1
	Abuse and Neglect	AN	3		+50.0%	+1
	Civil Violation	CI	2	<b>A</b>	-	+2
	Family Abuse - Protective Order	FP	2	$\leftrightarrow$		-
	Relief of Custody	CR	2	▼	-50.0%	-2
	Voluntary Continuing Services and Support	Agreen VA	2	<b>A</b>	+100.0%	+1
	Capias	CA	1	▼	-50.0%	-1
	Permanency Planning	PH	1	<b>A</b>	-	+1
	Entrustment	ET	0	▼	-100.0%	-7
	Mental Commitment	MC	0	▼	-100.0%	-1
	Protective Order	PC	0	▼	-100.0%	-1
	Terminate Parental Rights	TP	0	▼	-100.0%	-4
	Total		1,095	<b>A</b>	5.4%	+56
	GRAND TOTAL		2,354	<b>A</b>	9.3%	+200

<sup>\*</sup> Compared to same time period as previous year

<sup>\*\*</sup> Case Type Categories are defined in the 2017 Virginia Judicial Workload Assessment

January 2024 thru December 2024 Dispositions (Compared to January 2023 thru December 2023)

Caroline
District: 15 FIPS: 033

Dispositions by Major Case Category**				
Category	Summary	Change	% Change	Absolute Change
Adult Criminal	517	<b>A</b>	+24.9%	+103
Child Dependency	17	<b>A</b>	-46.9%	-15
Child in Need of Services/Supervision	32	<b>A</b>	+60.0%	+12
Custody and Visitation	844	▼	+8.1%	+63
Delinquency	86	▼	-11.3%	-11
Juvenile Miscellaneous	6	<b>A</b>	-40.0%	-4
New to Workload Study	9	<b>A</b>	+350.0%	+7
Other	240	<b>A</b>	+90.5%	+114
Protective Orders	139	▼	-36.8%	-81
Support	433	▼	+8.0%	+32
Traffic	31	▼	-39.2%	-20
GRAND TOTAL	2 354		9 3%	+200

<sup>\*</sup> Compared to same time period as previous year

<sup>\*\*</sup> Case Type Categories are defined in the 2017 Virginia Judicial Workload Assessment

January 2024 thru December 2024 Dispositions (Compared to January 2023 thru December 2023)

District: 15 FIPS: 057

Essex



# **Dispositions by Division & Code**

	51V151011 & COUC					
Division	Case Type Description	Code	Summary	Change	% Change	<b>Absolute Change</b>
Adult	Misdemeanor	CM	118	<b>A</b>	+57.3%	+43
Addit	Show Cause	SC	85	<b>A</b>	+97.7%	+42
	Civil Support	VS	76	<b>A</b>	+1.3%	+1
	Other	OT	72	<b>A</b>	+30.9%	+17
	Felony	CF	29	$\leftrightarrow$		-
	Family Abuse - Protective Order	FP	18	▼	-37.9%	-11
	Capias	CA	12	<b>A</b>	+71.4%	+5
	Motion - Protective Order	MP	6	$\leftrightarrow$		-
	Non-Family Abuse Protective Order	AP	1	<b>A</b>	-	+1
	Restricted License for Non-Support	SL	0		-100.0%	-1
	Total		417	<b>A</b>	30.3%	+97
Juvenile	Custody Visitation	CV	146	<b>A</b>	+17.7%	+22
Javenne	Misdemeanor	DM	34	▼	-33.3%	-17
	Traffic	T	31	▼	-41.5%	-22
	Show Cause	SC	15	<b>A</b>	+275.0%	+11
	Felony	DF	10	<b>A</b>	+233.3%	+7
	Status	ST	9	▼	-25.0%	-3
	Mental Commitment	MC	4	<b>A</b>	+33.3%	+1
	Foster Care Review	FC	3	▼	-25.0%	-1
	Paternity	PT	3	▼	-40.0%	-2
	Abuse and Neglect	AN	2	▼	-66.7%	-4
	Permanency Planning	PH	2	▼	-80.0%	-8
	Voluntary Continuing Services and Suppor	rt Agreen VA	2	<b>A</b>	+100.0%	+1
	Child In Need of Services	CS	1	$\leftrightarrow$		-
	Emergency Custody Order	EC	1	<b>A</b>	-	+1
	Child at Risk	RI	0	▼	-100.0%	-3
	Civil Violation	CI	0	▼	-100.0%	-1
	Initial Foster Care	IF	0	▼	-100.0%	-1
	Motion - Protective Order	MP	0	▼	-100.0%	-1
	Terminate Parental Rights	TP	0		-100.0%	-5
	Total		263	▼	-8.7%	-25
	GRAND TOTAL		680	<b>A</b>	11.8%	+72

Summary	Change	% Change	<b>Absolute Change</b>
224	<b>A</b>	+63.5%	+87
9	▼	-70.0%	-21
1	$\Leftrightarrow$		0
149	▼	+15.5%	+20
59	<b>A</b>	+1.7%	+1
9	▼	-25.0%	-3
0	▼	-100.0%	-1
77	<b>A</b>	+32.8%	+19
25	<b>A</b>	-30.6%	-11
96	▼	+3.2%	+3
31	▼	-41.5%	-22
	224 9 1 149 59 9 0 77 25 96	224 9 1 9 1 149  59 9 0 77 25 96 ▼	224

<sup>\*</sup> Compared to same time period as previous year

<sup>\*\*</sup> Case Type Categories are defined in the 2017 Virginia Judicial Workload Assessment

The data reported reflect the case management system. The case types reported may not necessitate judicial involvement.

January 2024 thru December 2024 Dispositions (Compared to January 2023 thru December 2023)

District: 15 FIPS: 057

Essex


**GRAND TOTAL 680** ▲ 11.8% +72

\* Compared to same time period as previous year

\*\* Case Type Categories are defined in the 2017 Virginia Judicial Workload Assessment

January 2024 thru December 2024 Dispositions (Compared to January 2023 thru December 2023)

Fredericksburg
District: 15 FIPS: 630



## **Dispositions by Division & Code**

Division	Case Type Description	Code	Summary	Change	% Change	Absolute Change
Adult	Misdemeanor	CM	283	<b>A</b>	+26.3%	+59
Addit	Other	OT	215	<b>A</b>	+25.7%	+44
	Civil Support	VS	185	▼	-16.7%	-37
	Show Cause	SC	166	▼	-13.5%	-26
	Felony	CF	104	<b>A</b>	+76.3%	+45
	Family Abuse - Protective Order	FP	94	<b>A</b>	+38.2%	+26
	Capias	CA	53	▼	-28.4%	-21
	Motion - Protective Order	MP	13	▼	-31.6%	-6
	Non-Family Abuse Protective Order	AP	9	▼	-10.0%	-1
	Violation of Protective Order	PV	8	<b>A</b>	+33.3%	+2
	Remand Support	RS	4	▼	-20.0%	-1
	Restricted License for Non-Support	SL	0	▼	-100.0%	-3
	Total	-	1,134	<b>A</b>	7.7%	+81
Juvenile	Custody Visitation	CV	549	▼	-28.6%	-220
Juvernie	Misdemeanor	DM	140	<b>A</b>	+45.8%	+44
	Traffic	T	61	▼	-28.2%	-24
	Felony	DF	54	<b>A</b>	+217.6%	+37
	Foster Care Review	FC	43	<b>A</b>	+104.8%	+22
	Abuse and Neglect	AN	40	<b>A</b>	+48.1%	+13
	Permanency Planning	PH	34	<b>A</b>	+126.7%	+19
	Mental Commitment	MC	33	▼	-25.0%	-11
	Terminate Parental Rights	TP	29	<b>A</b>	+123.1%	+16
	Initial Foster Care	IF	24	<b>A</b>	+41.2%	+7
	Paternity	PT	21	▼	-40.0%	-14
	Status	ST	13	▼	-7.1%	-1
	Emergency Custody Order	EC	11	$\leftrightarrow$		_
	Child In Need of Services	CS	8	▼	-11.1%	-1
	Remand Custody	RC	8	<b>V</b>	-27.3%	-3
	Remand Visitation	RV	8	▼	-38.5%	-5
	Show Cause	SC	6	_	30.370	-
	Relief of Custody	CR	5	<b>A</b>	+150.0%	+3
	Special Immigrant Juvenile Status	SI	5	_	- 130.070	+5
	Non-Family Abuse Protective Order	AP	4	<u>−</u>	-50.0%	-4
	Truancy	TR	4	<b>V</b>	-60.0%	-6
	Civil Violation	CI	3	<u> </u>	+50.0%	+1
	Restoration of Parental Rights	RR	3	_	-	+3
	Temporary Detention Order	TD	3	_	-57.1%	-4
	Motion - Protective Order	MP	2	$\leftrightarrow$	311170	_
	Entrustment	ET	1	▼	-50.0%	-1
	Family Abuse - Protective Order	FP	1	<u>,</u>	50.070	+1
	Capias	CA	0	<b>-</b>	-100.0%	-3
	Child at Risk	RI	0	•	-100.0%	-1
	Other	OT	0	•	-100.0%	-3
	Qualified Residential Treatment	QR	0	·	-100.0%	-2
	Voluntary Continuing Services and Suppor		0	·	-100.0%	-2
	Total	trigited FA	1,113	<u> </u>	-10.7%	-134
	GRAND TOTAL		2,247	▼	-2.3%	-53

<sup>\*</sup> Compared to same time period as previous year

<sup>\*\*</sup> Case Type Categories are defined in the 2017 Virginia Judicial Workload Assessment

The data reported reflect the case management system. The case types reported may not necessitate judicial involvement.

January 2024 thru December 2024 Dispositions (Compared to January 2023 thru December 2023)

Fredericksburg
District: 15 FIPS: 630

Dispositions by Major Case Category**				
Category	Summary	Change	% Change	Absolute Change
Adult Criminal	561	<b>A</b>	+15.7%	+76
Child Dependency	176	<b>A</b>	+72.5%	+74
Child in Need of Services/Supervision	12	▼	-40.0%	-8
Custody and Visitation	570	▼	-29.1%	-234
Delinquency	200	<b>A</b>	+65.3%	+79
Juvenile Miscellaneous	13	▼	-7.1%	-1
New to Workload Study	8	<b>A</b>	+300.0%	+6
Other	285	<b>A</b>	+7.5%	+20
Protective Orders	123	<b>A</b>	+15.0%	+16
Support	238	▼	-19.3%	-57
Traffic	61	▼	-28.2%	-24
GRAND TOTAL	2,247	▼	-2.3%	-53


<sup>\*</sup> Compared to same time period as previous year

<sup>\*\*</sup> Case Type Categories are defined in the 2017 Virginia Judicial Workload Assessment

Hanover

January 2024 thru December 2024 Dispositions (Compared to January 2023 thru December 2023)

District: 15 FIPS: 085



# **Dispositions by Division & Code**

Division	Case Type Description	Code	Summary	Change	% Change	Absolute Change
Adult	Civil Support	VS	444	<b>A</b>	+4.7%	+20
Aduit	Misdemeanor	CM	374	▼	-6.0%	-24
	Show Cause	SC	350	<b>A</b>	+14.0%	+43
	Other	ОТ	295	▼	-17.6%	-63
	Family Abuse - Protective Order	FP	198	▼	-1.5%	-3
	Capias	CA	125	▼	-20.4%	-32
	Felony	CF	121	▼	-22.4%	-35
	Non-Family Abuse Protective Order	AP	37	<b>A</b>	+54.2%	+13
	Motion - Protective Order	MP	27	▼	-10.0%	-3
	Violation of Protective Order	PV	14	▼	-56.3%	-18
	Remand Support	RS	11	<b>A</b>	+175.0%	+7
	Violation Family Abuse Protective Order	PS	2	<b>A</b>	-	+2
	Total		1,998	▼	-4.4%	-93
Juvenile	Custody Visitation	CV	1,319	▼	-1.6%	-21
Javenne	Misdemeanor	DM	188	<b>A</b>	+9.9%	+17
	Traffic	T	160	<b>A</b>	+16.8%	+23
	Felony	DF	71	<b>A</b>	+57.8%	+26
	Foster Care Review	FC	44	<b>A</b>	+2.3%	+1
	Show Cause	SC	32	▼	-54.3%	-38
	Permanency Planning	PH	26	▼	-29.7%	-11
	Child In Need of Services	CS	22	<b>A</b>	+120.0%	+12
	Remand Custody	RC	18	<b>A</b>	+200.0%	+12
	Remand Visitation	RV	18	<b>A</b>	+200.0%	+12
	Paternity	PT	14	▼	-39.1%	-9
	Non-Family Abuse Protective Order	AP	13	▼	-45.8%	-11
	Status	ST	11	<b>A</b>	+83.3%	+5
	Initial Foster Care	IF	10	<b>A</b>	+11.1%	+1
	Abuse and Neglect	AN	9	▼	-65.4%	-17
	Capias	CA	9	▼	-10.0%	-1
	Voluntary Continuing Services and Support A	Agreen VA	9	<b>A</b>	+125.0%	+5
	Truancy	TR	7	▼	-36.4%	-4
	Other	ОТ	6	<b>A</b>	+200.0%	+4
	Family Abuse - Protective Order	FP	5	<b>A</b>	+400.0%	+4
	Temporary Detention Order	TD	5	<b>A</b>	+25.0%	+1
	Terminate Parental Rights	TP	4	<b>A</b>	+300.0%	+3
	Entrustment	ET	3	<b>A</b>	+200.0%	+2
	Civil Violation	CI	2	<b>A</b>	+100.0%	+1
	Emancipation	EP	1	$\leftrightarrow$		-
	Motion - Protective Order	MP	1	▼	-66.7%	-2
	Protective Order	PC	1	<b>A</b>	-	+1
	Relief of Custody	CR	1	▼	-50.0%	-1
	Special Immigrant Juvenile Status	SI	1	▼	-50.0%	-1
	Emergency Custody Order	EC	0	<b>V</b>	-100.0%	-2
	Qualified Residential Treatment	QR	Õ	▼	-100.0%	-2
	Total	-	2,010	<b>A</b>	0.5%	+10
	GRAND TOTAL		4,008	▼	-2.0%	-83

<sup>\*</sup> Compared to same time period as previous year

<sup>\*\*</sup> Case Type Categories are defined in the 2017 Virginia Judicial Workload Assessment

District: 15 FIPS: 085

Hanover

January 2024 thru December 2024 Dispositions (Compared to January 2023 thru December 2023)


Dispositions by Major Case Category**				
Category	Summary	Change	% Change	Absolute Change
Adult Criminal	757	<b>A</b>	-11.6%	-99
Child Dependency	106	<b>A</b>	-15.2%	-19
Child in Need of Services/Supervision	31	▼	-8.8%	-3
Custody and Visitation	1,333	▼	-2.2%	-30
Delinquency	299	<b>A</b>	+5.7%	+16
Juvenile Miscellaneous	12	<b>A</b>	+71.4%	+5
New to Workload Study	3	<b>A</b>		0
Other	353	<b>A</b>	-7.6%	-29
Protective Orders	281	<b>A</b>	-0.7%	-2
Support	673	▼	+8.9%	+55
Traffic	160	<b>A</b>	+16.8%	+23
GRAND TOTAL	4,008	▼	-2.0%	-83

<sup>\*</sup> Compared to same time period as previous year

<sup>\*\*</sup> Case Type Categories are defined in the 2017 Virginia Judicial Workload Assessment

January 2024 thru December 2024 Dispositions (Compared to January 2023 thru December 2023)

**King George**District: 15 FIPS: 099



## **Dispositions by Division & Code**

Division	Case Type Description	Code	Summary	Change	% Change	Absolute Change
Adult	Civil Support	VS	149	▼	-20.7%	-39
Addit	Misdemeanor	CM	108	▼	-19.4%	-26
	Show Cause	SC	104	<b>A</b>	+1.0%	+1
	Other	OT	92	<b>A</b>	+5.7%	+5
	Felony	CF	76	<b>A</b>	+85.4%	+35
	Family Abuse - Protective Order	FP	55	<b>A</b>	+25.0%	+11
	Capias	CA	29	<b>A</b>	+20.8%	+5
	Motion - Protective Order	MP	15	<b>A</b>	+25.0%	+3
	Remand Support	RS	10	<b>A</b>	+25.0%	+2
	Non-Family Abuse Protective Order	AP	5	<b>A</b>	+150.0%	+3
	Violation of Protective Order	PV	3	▼	-25.0%	-1
	Restricted License for Non-Support	SL	11		_	+1
	Total		647		0.0%	0
Juvenile	Custody Visitation	CV	506	<b>A</b>	+9.3%	+43
Javenne	Misdemeanor	DM	87	<b>A</b>	+40.3%	+25
	Traffic	T	39	▼	-40.0%	-26
	Felony	DF	35	<b>A</b>	+9.4%	+3
	Abuse and Neglect	AN	19	<b>A</b>	+280.0%	+14
	Paternity	PT	17	▼	-59.5%	-25
	Permanency Planning	PH	16	<b>A</b>	+128.6%	+9
	Remand Visitation	RV	13	<b>A</b>	+30.0%	+3
	Remand Custody	RC	12	<b>A</b>	+20.0%	+2
	Child In Need of Services	CS	11	<b>A</b>	+266.7%	+8
	Civil Violation	CI	11	▼	-45.0%	-9
	Truancy	TR	10	<b>A</b>	+100.0%	+5
	Voluntary Continuing Services and Suppor	t Agreen <b>VA</b>	8	<b>A</b>	+166.7%	+5
	Non-Family Abuse Protective Order	AP	7	▼	-30.0%	-3
	Initial Foster Care	IF	5	$\leftrightarrow$		-
	Terminate Parental Rights	TP	5	<b>A</b>	+400.0%	+4
	Foster Care Review	FC	4	▼	-20.0%	-1
	Status	ST	4	<b>A</b>	+100.0%	+2
	Capias	CA	2	<b>A</b>	-	+2
	Motion - Protective Order	MP	2	<b>A</b>	+100.0%	+1
	Other	OT	2	▼	-80.0%	-8
	Special Immigrant Juvenile Status	SI	2	<b>A</b>	-	+2
	Temporary Detention Order	TD	11	▼	-90.9%	-10
	Emergency Custody Order	EC	0	▼	-100.0%	-1
	Relief of Custody	CR	0	▼	-100.0%	-2
	Show Cause	SC	0	▼	-100.0%	-5
	Total		818	<b>A</b>	4.9%	+38
·	GRAND TOTAL		1,465		2.7%	+38

Category	Summary	Change	% Change	<b>Absolute Change</b>
Adult Criminal	294	<b>A</b>	+4.3%	+12
Child Dependency	57	<b>A</b>	+103.6%	+29
Child in Need of Services/Supervision	21	<b>A</b>	+162.5%	+13

<sup>\*</sup> Compared to same time period as previous year

<sup>\*\*</sup> Case Type Categories are defined in the 2017 Virginia Judicial Workload Assessment

The data reported reflect the case management system. The case types reported may not necessitate judicial involvement.

January 2024 thru December 2024 Dispositions (Compared to January 2023 thru December 2023)

**King George**District: 15 FIPS: 099

Custody and Visitation	523	▼	+3.6%	+18
Delinquency	124	<b>A</b>	+25.3%	+25
Juvenile Miscellaneous	4	<b>A</b>	+100.0%	+2
New to Workload Study	13	<b>_</b>	-35.0%	-7
Other	130	<b>A</b>	-5.1%	-7
Protective Orders	84	<b>A</b>	+21.7%	+15
Support	176	<b>_</b>	-17.0%	-36
Traffic	39	▼	-40.0%	-26
GRAND TOTAL	1,465	<b>A</b>	2.7%	+38


<sup>\*</sup> Compared to same time period as previous year

<sup>\*\*</sup> Case Type Categories are defined in the 2017 Virginia Judicial Workload Assessment

Lancaster

January 2024 thru December 2024 Dispositions (Compared to January 2023 thru December 2023)

District: 15 FIPS: 103



## **Dispositions by Division & Code**

Division	Case Type Description	Code	Summary	Change	% Change	Absolute Change
Adult	Misdemeanor	CM	71	▼	-2.7%	-2
Aduit	Show Cause	SC	62	<b>A</b>	+31.9%	+15
	Civil Support	VS	60	<b>A</b>	+22.4%	+11
	Other	OT	59	▼	+15.7%	+8
	Capias	CA	28	<b>A</b>	+47.4%	+9
	Felony	CF	17	▼	-43.3%	-13
	Family Abuse - Protective Order	FP	14	▼	-30.0%	-6
	Non-Family Abuse Protective Order	AP	5	▼	-28.6%	-2
	Motion - Protective Order	MP	4	<b>A</b>	+300.0%	+3
	Remand Support	RS	2	<b>A</b>	-	+2
	Criminal Support	CS	1	<b>A</b>	-	+1
	Restricted License for Non-Support	SL	1	<b>A</b>	-	+1
	Violation of Protective Order	PV	1	<b>A</b>	-	+1
	Violation Family Abuse Protective Order	PS	0	▼	-100.0%	-1
	Total		325	<b>A</b>	9.1%	+27
Juvenile	Custody Visitation	CV	108	▼	-4.4%	-5
Juvernie	Misdemeanor	DM	50	<b>A</b>	+72.4%	+21
	Traffic	T	14	▼	-60.0%	-21
	Remand Custody	RC	8	<b>A</b>	+300.0%	+6
	Remand Visitation	RV	8	<b>A</b>	+300.0%	+6
	Paternity	PT	7	<b>A</b>	+250.0%	+5
	Truancy	TR	6	<b>A</b>	+100.0%	+3
	Child In Need of Services	CS	5	$\leftrightarrow$		-
	Felony	DF	2	$\leftrightarrow$		-
	Temporary Detention Order	TD	2	<b>A</b>	+100.0%	+1
	Emancipation	EP	1	<b>A</b>	-	+1
	Foster Care Review	FC	1	▼	-66.7%	-2
	Non-Family Abuse Protective Order	AP	1	<b>A</b>	-	+1
	Terminate Parental Rights	TP	1	<b>A</b>	-	+1
	Show Cause	SC	0	▼	-100.0%	-1
	Status	ST	0	▼	-100.0%	-1
	Voluntary Continuing Services and Suppo	ort Agreen VA	0		-100.0%	-1
	Total		214	<b>A</b>	7.0%	+14
	GRAND TOTAL		539	<b>A</b>	8.2%	+41

Category	Summary	Change	% Change	Absolute Change
Adult Criminal	149	<b>A</b>	-2.0%	-3
Child Dependency	2	<b>A</b>	-50.0%	-2
Child in Need of Services/Supervision	11	$\leftrightarrow$	+22.2%	+2
Custody and Visitation	115			0
Delinquency	52	<b>A</b>	+67.7%	+21
Juvenile Miscellaneous	1			0
Other	79	<b>A</b>	+41.1%	+23
Protective Orders	24	<b>A</b>	-14.3%	-4
Support	92	<b>A</b>	+37.3%	+25

<sup>\*</sup> Compared to same time period as previous year

<sup>\*\*</sup> Case Type Categories are defined in the 2017 Virginia Judicial Workload Assessment

The data reported reflect the case management system. The case types reported may not necessitate judicial involvement.

January 2024 thru December 2024 Dispositions (Compared to January 2023 thru December 2023)

Lancaster
District: 15 FIPS: 103

Traffic	14	▼	-60.0%	-21
GRAND TOTAL	539	<b>A</b>	8.2%	+41


<sup>\*</sup> Compared to same time period as previous year

<sup>\*\*</sup> Case Type Categories are defined in the 2017 Virginia Judicial Workload Assessment

Northumberland

January 2024 thru December 2024 Dispositions (Compared to January 2023 thru December 2023)

District: 15 FIPS: 133



## **Dispositions by Division & Code**

Division	Case Type Description	Code	Summary	Change	% Change	Absolute Change
Adult	Misdemeanor	CM	86	<b>A</b>	+3.6%	+3
Addit	Other	OT	49	<b>A</b>	-18.3%	-11
	Show Cause	SC	49	<b>A</b>	+2.1%	+1
	Civil Support	VS	43	▼	-12.2%	-6
	Family Abuse - Protective Order	FP	22	▼	-4.3%	-1
	Felony	CF	19		-24.0%	-6
	Capias	CA	16	▼	-15.8%	-3
	Motion - Protective Order	MP	4	. ▼	-50.0%	-4
	Non-Family Abuse Protective Order	AP	3	<b>A</b>	+50.0%	+1
	Violation of Protective Order	PV	2		-50.0%	-2
	Remand Support	RS	C	▼	-100.0%	-3
	Violation Family Abuse Protective Order	PS	C		-100.0%	-3
	Total		293	▼	-10.4%	-34
Juvenile	Custody Visitation	CV	149		-5.7%	-9
Javenne	Misdemeanor	DM	27		+35.0%	+7
	Felony	DF	16		+166.7%	+10
	Truancy	TR	13			-
	Child In Need of Services	CS	12		-20.0%	-3
	Traffic	Т	8	▼	-50.0%	-8
	Foster Care Review	FC	4		+100.0%	+2
	Paternity	PT	4	▼	-42.9%	-3
	Show Cause	SC	4	. ▼	-42.9%	-3
	Terminate Parental Rights	TP	4		-	+4
	Other	OT	2	<b>A</b>	-	+2
	Abuse and Neglect	AN	1	$\leftrightarrow$		-
	Initial Foster Care	IF	1	<b>A</b>	-	+1
	Non-Family Abuse Protective Order	AP	1	$\leftrightarrow$		-
Capias		ST	1	$\leftrightarrow$		-
	Temporary Detention Order	TD	1	$\Leftrightarrow$		-
		CA	C		-100.0%	-1
	Remand Custody	RC	C	▼	-100.0%	-5
	Remand Visitation	RV		· · · · · · · · · · · · · · · · · · ·	-100.0%	-4
	Total		248	▼.	-3.9%	-10
	GRAND TOTAL		541	_	-7.5%	-44

Dispositions by major case category				
Category	Summary	Change	% Change	Absolute Change
Adult Criminal	150	▼	-5.7%	-9
Child Dependency	10	<b>A</b>	+233.3%	+7
Child in Need of Services/Supervision	25	▼	-16.7%	-5
Custody and Visitation	153	▼	-7.3%	-12
Delinquency	47	<b>A</b>	+46.9%	+15
Juvenile Miscellaneous	1	$\leftrightarrow$		0
Other	52	<b>A</b>	-28.8%	-21
Protective Orders	30	▼	-11.8%	-4
Support	65	▼	-9.7%	-7

<sup>\*</sup> Compared to same time period as previous year

<sup>\*\*</sup> Case Type Categories are defined in the 2017 Virginia Judicial Workload Assessment

The data reported reflect the case management system. The case types reported may not necessitate judicial involvement.

January 2024 thru December 2024 Dispositions (Compared to January 2023 thru December 2023)

Northumberland
District: 15 FIPS: 133

Traffic	8	▼	-50.0%	-8
GRAND TOTAL	541	•	-7.5%	-44

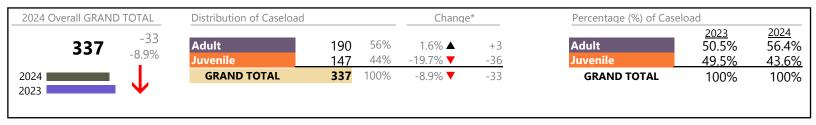
<sup>\*</sup> Compared to same time period as previous year

<sup>\*\*</sup> Case Type Categories are defined in the 2017 Virginia Judicial Workload Assessment

January 2024 thru December 2024 Dispositions (Compared to January 2023 thru December 2023)

**Richmond County** 

District: 15 FIPS: 159



# **Dispositions by Division & Code**

Division	Case Type Description	Code	Summary	Change	% Change	Absolute Change
Adult	Misdemeanor	CM	57	▼	-9.5%	-6
Aduit	Other	ОТ	29	▼	-27.5%	-11
	Civil Support	VS	28	▼	-28.2%	-11
	Show Cause	SC	23	<b>A</b>	+15.0%	+3
	Felony	CF	21	<b>A</b>	+250.0%	+15
	Capias	CA	16	<b>A</b>	+166.7%	+10
	Family Abuse - Protective Order	FP	13	<b>A</b>	+44.4%	+4
	Bond Forfeiture	BF	1	<b>A</b>	-	+1
	Non-Family Abuse Protective Order	AP	1	<b>A</b>	-	+1
	Restricted License for Non-Support	SL	1	<b>A</b>	-	+1
	Motion - Protective Order	MP	0	▼	-100.0%	-2
	Remand Support	RS	0	▼	-100.0%	-1
	Violation Family Abuse Protective Order	PS	0	▼	-100.0%	-1
	Total		190	<b>A</b>	1.6%	+3
Juvenile	Custody Visitation	CV	86	▼	-18.1%	-19
Juvernie	Misdemeanor	DM	20	<b>A</b>	+25.0%	+4
	Traffic	Т	15	▼	-31.8%	-7
	Child In Need of Services	CS	5	$\Leftrightarrow$		-
	Felony	DF	5	▼	-16.7%	-1
	Show Cause	SC	4	<b>A</b>	+33.3%	+1
	Status	ST	4	<b>A</b>	+100.0%	+2
	Truancy	TR	4	<b>A</b>	+300.0%	+3
	Foster Care Review	FC	3	<b>A</b>	+200.0%	+2
	Abuse and Neglect	AN	1	<b>A</b>	-	+1
	Capias	CA	0	▼	-100.0%	-2
	Non-Family Abuse Protective Order	AP	0	▼	-100.0%	-2
	Paternity	PT	0	▼	-100.0%	-11
	Permanency Planning	PH	0	▼	-100.0%	-5
	Terminate Parental Rights	TP	0	▼	-100.0%	-2
	Total		147	▼	-19.7%	-36
	GRAND TOTAL		337	▼	-8.9%	-33

Category	Summary	Change	% Change	Absolute Change
Adult Criminal	105	<b>A</b>	+25.0%	+21
Child Dependency	4	<b>A</b>	-50.0%	-4
Child in Need of Services/Supervision	11	<b>A</b>	+83.3%	+5
Custody and Visitation	86	▼	-25.9%	-30
Delinquency	27	$\blacksquare$		0
Juvenile Miscellaneous	4	<b>A</b>	+100.0%	+2
Other	29	▼	-29.3%	-12
Protective Orders	14	<b>A</b>	+7.7%	+1
Support	42	<b>A</b>	-17.6%	-9
Traffic	15	▼	-31.8%	-7
GRAND TOTAL	337	▼	-8.9%	-33

<sup>\*</sup> Compared to same time period as previous year

<sup>\*\*</sup> Case Type Categories are defined in the 2017 Virginia Judicial Workload Assessment

The data reported reflect the case management system. The case types reported may not necessitate judicial involvement.

January 2024 thru December 2024 Dispositions (Compared to January 2023 thru December 2023)

Richmond County
District: 15 FIPS: 159

\* Compared to same time period as previous year


\*\* Case Type Categories are defined in the 2017 Virginia Judicial Workload Assessment

The data reported reflect the case management system. The case types reported may not necessitate judicial involvement.

3/5/2025 1:04:03PM

**Spotsylvania**District: 15 FIPS: 177

January 2024 thru December 2024 Dispositions (Compared to January 2023 thru December 2023)



## **Dispositions by Division & Code**

Division	Case Type Description	Code	Summary	Change	% Change	Absolute Change
A -114	Civil Support	VS	979	<b>A</b>	+13.6%	+117
Adult	Show Cause	SC	926	_	+6.7%	+58
	Misdemeanor	CM	776	<b>A</b>	+14.1%	+96
	Other	ОТ	727	<b>A</b>	+14.8%	+94
	Felony	CF	393	<b>A</b>	+27.2%	+84
	Family Abuse - Protective Order	FP	359	<b>A</b>	+24.7%	+71
	Capias	CA	195	▼	-2.0%	-4
	Motion - Protective Order	MP	87	<b>A</b>	+38.1%	+24
	Remand Support	RS	85	<b>A</b>	+16.4%	+12
	Non-Family Abuse Protective Order	AP	37	▼	-7.5%	-3
	Violation of Protective Order	PV	25	▼	-13.8%	-4
	Restricted License for Non-Support	SL	8	<b>A</b>	+166.7%	+5
	Criminal Support	CS	5	▼	-37.5%	-3
	Protective Order	PC	2	<b>A</b>	-	+2
	Violation Family Abuse Protective Order	PS	0	▼	-100.0%	-3
	Total		4,604	<b>A</b>	13.5%	+546
Juvenile	Custody Visitation	CV	2,536	▼	-10.7%	-305
Javenne	Misdemeanor	DM	392	<b>A</b>	+25.2%	+79
	Felony	DF	139	<b>A</b>	+51.1%	+47
	Remand Custody	RC	131	<b>A</b>	+19.1%	+21
	Remand Visitation	RV	128	<b>A</b>	+15.3%	+17
	Paternity	PT	113	<b>A</b>	+18.9%	+18
	Traffic	Т	102	▼	-2.9%	-3
	Foster Care Review	FC	56	▼	-31.7%	-26
	Show Cause	SC	50	<b>A</b>	+13.6%	+6
	Non-Family Abuse Protective Order	AP	40	▼	-41.2%	-28
	Abuse and Neglect	AN	39	<b>V</b>	-13.3%	-6
	Permanency Planning	PH	38	<b>A</b>	+15.2%	+5
	Truancy	TR	36	<b>A</b>	+38.5%	+10
	Child In Need of Services	CS	31	<b>A</b>	+63.2%	+12
	Status	ST	30	<b>A</b>	+66.7%	+12
	Voluntary Continuing Services and Support Agreem		27		42.20/	-
	Temporary Detention Order	TD	17		-43.3%	-13
	Child at Risk	RI	16	▼.	-44.8%	-13
	Initial Foster Care	IF	15	▼	-31.8%	-7
	Terminate Parental Rights	TP	15	<b>V</b>	-28.6%	-6 . 12
	Special Immigrant Juvenile Status	SI	14	<u> </u>	+600.0%	+12
	Other	OT	11	<u> </u>	-42.1%	-8
	Relief of Custody	CR EC	7	$\leftrightarrow$	-46.2%	-6
	Emergency Custody Order Entrustment	ET	6			+5
	Motion - Protective Order	MP	5	<b>A</b>	+25.0%	+5
	Capias	CA	5	ightharpoons	+25.0%	+ 1
	Violation Family Abuse Protective Order	PS		<b>A</b>		+2
	Family Abuse - Protective Order	FP	2	_	-50.0%	-1
	Emancipation	EP	0	Ť	-100.0%	- I - 1
	Qualified Residential Treatment	QR	0	Ť	-100.0%	-3
	Total	γn	4,004	<u> </u>	-4.3%	-1 <b>79</b>
			·			
	GRAND TOTAL		8,608		4.5%	+367

<sup>\*</sup> Compared to same time period as previous year

3/5/2025 1:04:03PM

<sup>\*\*</sup> Case Type Categories are defined in the 2017 Virginia Judicial Workload Assessment

The data reported reflect the case management system. The case types reported may not necessitate judicial involvement.

January 2024 thru December 2024 Dispositions (Compared to January 2023 thru December 2023)

**Spotsylvania**District: 15 FIPS: 177

**Dispositions by Major Case Category\*\*** 

Category	Summary	Change	% Change	Absolute Change
Adult Criminal	1,762	<b>A</b>	+14.5%	+223
Child Dependency	218	<b>A</b>	-20.7%	-57
Child in Need of Services/Supervision	68	<b>A</b>	+47.8%	+22
Custody and Visitation	2,649	<b>A</b>	-9.8%	-287
Delinquency	584	<b>A</b>	+29.8%	+134
Juvenile Miscellaneous	30	▼	+50.0%	+10
New to Workload Study	14	<b>A</b>	+600.0%	+12
Other	1,105	<b>A</b>	+12.6%	+124
Protective Orders	529	▼	+13.8%	+64
Support	1,547	<b>A</b>	+8.8%	+125
Traffic	102	▼	-2.9%	-3
GRAND TOTAL	8,608	<b>A</b>	4.5%	+367


<sup>\*</sup> Compared to same time period as previous year

<sup>\*\*</sup> Case Type Categories are defined in the 2017 Virginia Judicial Workload Assessment

Stafford

January 2024 thru December 2024 Dispositions (Compared to January 2023 thru December 2023)

District: 15 FIPS: 179



## **Dispositions by Division & Code**

Adult	Misdemeanor Civil Support Other Show Cause Felony Capias Family Abuse - Protective Order	CM VS OT SC CF	982 877 858	*	-2.4% -2.0%	-24 -18
Adult	Other Show Cause Felony Capias	OT SC	877 858			
	Other Show Cause Felony Capias	SC	858	▼		
	Show Cause Felony Capias				+21.4%	+151
	Felony Capias	CF	601	▼	-4.5%	-28
	Capias	No.	459	<b>A</b>	+29.7%	+105
		CA	329	▼	-11.8%	-44
	I I AITHIY ADUSE - FIOLECTIVE OTAET	FP	298	<b>A</b>	+14.6%	+38
	Non-Family Abuse Protective Order	AP	39	<b>A</b>	+50.0%	+13
	Remand Support	RS	25	<b>A</b>	+31.6%	+6
	Motion - Protective Order	MP	23	<b>A</b>	+43.8%	+7
	Violation of Protective Order	PV	10	▼	-47.4%	-9
	Violation Family Abuse Protective Order	PS	5	<b>A</b>	+150.0%	+3
	Criminal Support	CS	2		-33.3%	-1
	Emergency Custody Order	EC	2	<b>A</b>	_	+2
	Restricted License for Non-Support	SL	2	_	-66.7%	-4
	Total		4,512	<u> </u>	4.6%	+197
Juvenile	Custody Visitation	CV	2,509	<b>A</b>	+0.7%	+17
Juvernie	Paternity	PT	439	▼	-1.3%	-6
	Misdemeanor	DM	430	<b>A</b>	+8.6%	+34
	Traffic	T	188	▼	-2.1%	-4
	Felony	DF	164	<b>A</b>	+7.2%	+11
	Status	ST	67	<b>A</b>	+21.8%	+12
	Foster Care Review	FC	54	<b>A</b>	+38.5%	+15
	Special Immigrant Juvenile Status	SI	48	<b>A</b>	+220.0%	+33
	Permanency Planning	PH	46	<b>A</b>	+7.0%	+3
	Show Cause	SC	41	<b>A</b>	+115.8%	+22
	Remand Visitation	RV	31	▼	-6.1%	-2
	Civil Violation	CI	30	<b>A</b>	+11.1%	+3
	Initial Foster Care	IF	30	<b>A</b>	+50.0%	+10
	Remand Custody	RC	29	▼	-12.1%	-4
	Child In Need of Services	CS	26	▼	-25.7%	-9
	Other	ОТ	24	<b>A</b>	+60.0%	+9
	Temporary Detention Order	TD	24	<b>A</b>	+4.3%	+1
	Abuse and Neglect	AN	23	<b>V</b>	-36.1%	-13
	Capias	CA	21	<b>V</b>	-40.0%	-14
	Non-Family Abuse Protective Order	AP	21	<b>A</b>	+250.0%	+15
	Terminate Parental Rights	TP	20	_	+17.6%	+3
	Truancy	TR	18	_	+200.0%	+12
	Emergency Custody Order	EC	6	_	-60.0%	-9
	Child at Risk	RI	3		-	+3
	Entrustment	ET	3		+50.0%	+1
	Motion - Protective Order	MP	3	_	- 30.070	+3
	Family Abuse - Protective Order	FP	2	<del>-</del>	-50.0%	-2
	Relief of Custody	CR	2		50.070	+2
	Juvenile Support	JS	<u> </u>	<b>1</b>		+1
	Voluntary Continuing Services and Support A		1	$\Leftrightarrow$		Τ1
	Emancipation	EP	1	<b>▼</b>	-100.0%	- -2
		QR	0			
	( )uplified Decidential Freetment					
	Qualified Residential Treatment Violation Family Abuse Protective Order	PS	0	¥	-100.0% -100.0%	-4 -1

<sup>\*</sup> Compared to same time period as previous year

<sup>\*\*</sup> Case Type Categories are defined in the 2017 Virginia Judicial Workload Assessment

The data reported reflect the case management system. The case types reported may not necessitate judicial involvement.

January 2024 thru December 2024 Dispositions (Compared to January 2023 thru December 2023)

**Stafford**District: 15 FIPS: 179

	Summary	Change	% Change	Absolute Change
GRAND TOTAL	8,816	<b>A</b>	4.0%	+337
Dispositions by Major Case Category**				
Category	Summary	Change	% Change	<b>Absolute Change</b>
Adult Criminal	2,183	<b>A</b>	-0.1%	-2
Child Dependency	182	<b>A</b>	+12.3%	+20
Child in Need of Services/Supervision	48	<b>A</b>	+11.6%	+5
Custody and Visitation	2,948	▼	+0.3%	+10
Delinquency	652	▼	+8.5%	+51
Juvenile Miscellaneous	67	<b>A</b>	+17.5%	+10
New to Workload Study	78	<b>A</b>	+85.7%	+36
Other	999	<b>A</b>	+18.2%	+154
Protective Orders	386	<b>A</b>	+23.7%	+74
Support	1,085	<b>A</b>	-1.5%	-17
Traffic	188	▼	-2.1%	-4
GRAND TOTAL	8,816	•	4.0%	+337

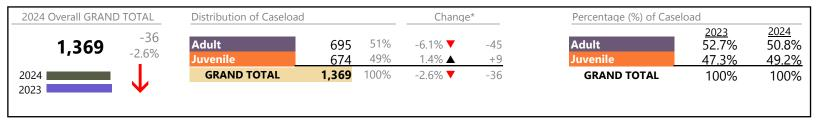
<sup>\*</sup> Compared to same time period as previous year

<sup>\*\*</sup> Case Type Categories are defined in the 2017 Virginia Judicial Workload Assessment

Westmoreland

January 2024 thru December 2024 Dispositions (Compared to January 2023 thru December 2023)

District: 15 FIPS: 193



## **Dispositions by Division & Code**

Total	Division	Case Type Description	Code	Summary	Change	% Change	Absolute Change
Other	Adult	Show Cause	SC	146	<b>A</b>	+0.7%	
Misdemeanor	Addit	Civil Support	VS	137	▼	-6.2%	-9
Family Abuse - Protective Order		Other	OT	135	<b>A</b>	+15.4%	+18
Felony		Misdemeanor	CM	114	▼	-34.9%	-61
Capias   Motion - Protective Order   MP   13   V -7.1%   -3		Family Abuse - Protective Order	FP	63	<b>A</b>	+10.5%	+6
Motion - Protective Order		Felony	CF		<b>A</b>		+22
Non-Family Abuse Protective Order		Capias	CA	27	▼	-10.0%	
Remand Support   RS   3   V   -75.0%   -99   Violation of Protective Order   PV   3   Violation of Protective Order   PV   3   Violation Family Abuse Protective Order   PS   D   V   -100.0%   -1   Total   S95   V   -6.1%   -45   Violation Family Abuse Protective Order   PS   D   V   -100.0%   -1   Total   S95   V   -6.1%   -45   Violation Family Abuse Protective Order   PS   D   V   -100.0%   -1   Violation Family Abuse Protective Order   PS   D   V   -6.1%   -45   Violation Family Abuse Protective Order   PS   D   V   -6.1%   -45   Violation Family Abuse Protective Order   PS   D   V   -6.1%   -45   Violation Family Abuse Protective Order   PS   D   V   -6.1%   -45   Violation Family Abuse and Neglect   AN   Paternity   PT   Ta   Ta   Ta   Ta   Ta   Ta   Ta		Motion - Protective Order	MP	13	▼	-7.1%	-1
Remand Support		Non-Family Abuse Protective Order	AP	3	▼	-70.0%	
Violation of Protective Order   PV   3		Remand Support	RS	3	▼	-75.0%	-9
Violation Family Abuse Protective Order		Violation of Protective Order	PV	3	$\leftrightarrow$		-
Violation Family Abuse Protective Order		Restricted License for Non-Support	SL	1	▼	-50.0%	-1
Total			PS	0	▼	-100.0%	-1
Misdemeanor   Show Cause   SC   28   V   -12.5%   -4			-	695	▼	-6.1%	-45
Show Cause   SC   28   Y   -12.5%   -4	luvenile	Custody Visitation	CV		▼		-16
Traffic         T         28         ▲         +64.7%         +11           Child In Need of Services         CS         15         ▲         +50.0%         +5           Truancy         TR         15         ▲         +36.4%         +4           Paternity         PT         13         Y         -35.0%         -7           Child at Risk         RI         11         ▲         -         +11           Abuse and Neglect         AN         9         ▲         -         +11           Abuse and Neglect         AN         9         ▲         -         +11           Abuse and Neglect         AN         9         A         -         +11           Abuse and Neglect         AN         9         A         -         -11           Abuse and Neglect         AN         9         A         -         -11           Abuse and Neglect         AN         9         A         -         -11           Abuse and Neglect         AN         9         A         -         -40.0%         -6           Remand Custody         RC         9         Y         -30.8%         -4         -4           Foste	Javenne	IVIISUEITIEATIOI	DM	61	<b>A</b>		+20
Child In Need of Services		Show Cause	SC	28	▼	-12.5%	-4
Child In Need of Services		Traffic	Т	28	<b>A</b>	+64.7%	+11
Truancy         TR         15         ▲ +36.4%         +4           Paternity         PT         13         ▼ -35.0%         -7           Child at Risk         RI         11         ▲ +11           Abuse and Neglect         AN         9         ▲ +9           Remand Custody         RC         9         ▼ -40.0%         -6           Remand Visitation         RV         9         ▼ -30.8%         -4           Foster Care Review         FC         7         ▲ +16.7%         +1           Permanency Planning         PH         5         ▼ -28.6%         -2           Motion - Protective Order         MP         4         ▲ +100.0%         +2           Initial Foster Care         IF         3         ▲ +50.0%         +1           Non-Family Abuse Protective Order         AP         3         ↔         -           Civil Violation         CI         2         ▲ +100.0%         +1           Emergency Custody Order         EC         2         ▲ +100.0%         +1           Other         OT         2         ▼ -60.0%         -3           Felony         DF         1         ▼ -83.3%         -5		Child In Need of Services	CS	15	<b>A</b>	+50.0%	+5
Child at Risk		Truancy	TR		<b>A</b>	+36.4%	+4
Child at Risk		Paternity	PT	13	▼	-35.0%	-7
Abuse and Neglect Remand Custody RC Remand Visitation RV 9 V -40.0% Remand Visitation RV 9 V -30.8% -4 Foster Care Review FC 7 A +16.7% +1 Permanency Planning PH 5 V -28.6% -2 Motion - Protective Order MP A +100.0% +2 Initial Foster Care IF Non-Family Abuse Protective Order AP Civil Violation CI Emergency Custody Order CI Emergency Custody Order Other Other OT CI		Child at Risk	RI	11	<b>A</b>	-	+11
Remand Custody       RC       9       ▼ -40.0%       -6         Remand Visitation       RV       9       ▼ -30.8%       -4         Foster Care Review       FC       7       ▲ +16.7%       +1         Permanency Planning       PH       5       ▼ -28.6%       -2         Motion - Protective Order       MP       4       ▲ +100.0%       +2         Initial Foster Care       IF       3       ▲ +50.0%       +1         Non-Family Abuse Protective Order       AP       3       →       -2         Civil Violation       CI       2       ▲ +50.0%       +1         Emergency Custody Order       EC       2       ▲ +100.0%       +1         Other       OT       2       ▼ -33.3%       -1         Temporary Detention Order       TD       2       ▼ -60.0%       -3         Felony       DF       1       ▼ -83.3%       -5         Voluntary Continuing Services and Support Agreen VA       1       ▼ -80.0%       -4         Capias       CA       0       ▼ -100.0%       -1         Relief of Custody       CR       0       ▼ -100.0%       -1         Terminate Parental Rights       TP       0 </td <td></td> <td>Abuse and Neglect</td> <td>AN</td> <td></td> <td><b>A</b></td> <td>-</td> <td>+9</td>		Abuse and Neglect	AN		<b>A</b>	-	+9
Remand Visitation       RV       9       ✓       -30.8%       -4         Foster Care Review       FC       7       ▲       +16.7%       +1         Permanency Planning       PH       5       ✓       -28.6%       -2         Motion - Protective Order       MP       4       ▲       +100.0%       +2         Initial Foster Care       IF       3       ▲       +50.0%       +1         Non-Family Abuse Protective Order       AP       3       →        +2         Emergancy Custody Order       CI       2       A       +100.0%       +1         Other       OT       2       ✓       -33.3%       -1         Temporary Detention Order       TD       2       ✓       -33.3%       -1         Felony       DF       1       ✓       -83.3%       -5         Voluntary Continuing Services and Support Agreer VA       1       ✓       -80.0%       -4         Capias       CA       0       ✓       -100.0%       -1         Relief of Custody       CR       0       ✓       -100.0%       -1         Status       ST       0       ✓       -100.0%       -1			RC		▼	-40.0%	-6
Foster Care Review		Remand Visitation	RV		▼	-30.8%	-4
Motion - Protective Order       MP       4       ▲       +100.0%       +2         Initial Foster Care       IF       3       ▲       +50.0%       +1         Non-Family Abuse Protective Order       AP       3       →          Civil Violation       CI       2       ▲       +100.0%       +1         Emergency Custody Order       EC       2       ▲       +100.0%       +1         Other       OT       2       ▼       -33.3%       -1         Temporary Detention Order       TD       2       ▼       -60.0%       -3         Felony       DF       1       ▼       -83.3%       -5         Voluntary Continuing Services and Support Agreen VA       1       ▼       -80.0%       -4         Capias       CA       0       ▼       -100.0%       -1         Relief of Custody       CR       0       ▼       -100.0%       -1         Status       ST       0       ▼       -100.0%       -3         Terminate Parental Rights       TP       0       ▼       -100.0%       -1         Total       674       ▲       1.4%       +9		Foster Care Review	FC		<b>A</b>	+16.7%	+1
Motion - Protective Order       MP       4       ▲       +100.0%       +2         Initial Foster Care       IF       3       ▲       +50.0%       +1         Non-Family Abuse Protective Order       AP       3       →          Civil Violation       CI       2       ▲        +2         Emergency Custody Order       EC       2       ▲       +100.0%       +1         Other       OT       2       ▼       -33.3%       -1         Temporary Detention Order       TD       2       ▼       -60.0%       -3         Felony       DF       1       ▼       -83.3%       -5         Voluntary Continuing Services and Support Agreen VA       1       ▼       -80.0%       -4         Capias       CA       0       ▼       -100.0%       -1         Relief of Custody       CR       0       ▼       -100.0%       -1         Status       ST       0       ▼       -100.0%       -3         Terminate Parental Rights       TP       0       ▼       -100.0%       -1         Total       674       ▲       1.4%       +9		Permanency Planning	PH	5	▼	-28.6%	-2
Initial Foster Care		• •	MP		<b>A</b>		
Non-Family Abuse Protective Order		Initial Foster Care	IF		<b>A</b>		
Civil Violation       CI       2       ▲       -       +22         Emergency Custody Order       EC       2       ▲       +100.0%       +1         Other       OT       2       ▼       -33.3%       -1         Temporary Detention Order       TD       2       ▼       -60.0%       -3         Felony       DF       1       ▼       -83.3%       -5         Voluntary Continuing Services and Support Agreen VA       1       ▼       -80.0%       -4         Capias       CA       0       ▼       -100.0%       -1         Relief of Custody       CR       0       ▼       -100.0%       -1         Status       ST       0       ▼       -100.0%       -3         Terminate Parental Rights       TP       0       ▼       -100.0%       -1         Total       674       ▲       1.4%       +9			AP		$\leftrightarrow$		-
Emergency Custody Order Other OT 2 V -33.3% -1 Temporary Detention Order TD 2 V -60.0% -3 Felony DF 1 V -83.3% -5 Voluntary Continuing Services and Support Agreem VA Capias CA 0 V -100.0% -1 Relief of Custody CR 0 V -100.0% -1 Status ST 0 V -100.0% -3 Terminate Parental Rights TP 0 V -100.0% -1 Total  674			CI		<b>A</b>	_	+2
Other         OT         2         ▼         -33.3%         -1           Temporary Detention Order         TD         2         ▼         -60.0%         -3           Felony         DF         1         ▼         -83.3%         -5           Voluntary Continuing Services and Support Agreen VA         1         ▼         -80.0%         -4           Capias         CA         0         ▼         -100.0%         -1           Relief of Custody         CR         0         ▼         -100.0%         -1           Status         ST         0         ▼         -100.0%         -3           Terminate Parental Rights         TP         0         ▼         -100.0%         -1           Total         674         ▲         1.4%         +9					_	+100.0%	
Temporary Detention Order         TD         2         ▼         -60.0%         -3           Felony         DF         1         ▼         -83.3%         -5           Voluntary Continuing Services and Support Agreer VA         1         ▼         -80.0%         -4           Capias         CA         0         ▼         -100.0%         -1           Relief of Custody         CR         0         ▼         -100.0%         -1           Status         ST         0         ▼         -100.0%         -3           Terminate Parental Rights         TP         0         ▼         -100.0%         -1           Total         674         ▲         1.4%         +9					<del>_</del>		
Felony       DF       1       ▼       -83.3%       -5         Voluntary Continuing Services and Support Agreem VA       1       ▼       -80.0%       -4         Capias       CA       0       ▼       -100.0%       -1         Relief of Custody       CR       0       ▼       -100.0%       -1         Status       ST       0       ▼       -100.0%       -3         Terminate Parental Rights       TP       0       ▼       -100.0%       -1         Total       674       ▲       1.4%       +9					· ▼		
Voluntary Continuing Services and Support Agreem VA       1       ▼       -80.0%       -4         Capias       CA       0       ▼       -100.0%       -1         Relief of Custody       CR       0       ▼       -100.0%       -1         Status       ST       0       ▼       -100.0%       -3         Terminate Parental Rights       TP       0       ▼       -100.0%       -1         Total       674       ▲       1.4%       +9				1	_		
Capias         CA         0         ▼         -100.0%         -1           Relief of Custody         CR         0         ▼         -100.0%         -1           Status         ST         0         ▼         -100.0%         -3           Terminate Parental Rights         TP         0         ▼         -100.0%         -1           Total         674         ▲         1.4%         +9				1	•		
Relief of Custody       CR       0       ▼       -100.0%       -1         Status       ST       0       ▼       -100.0%       -3         Terminate Parental Rights       TP       0       ▼       -100.0%       -1         Total       674       ▲       1.4%       +9			-	Ů			
Status         ST         0         ▼         -100.0%         -3           Terminate Parental Rights         TP         0         ▼         -100.0%         -1           Total         674         ▲         1.4%         +9					•		
Terminate Parental Rights         TP         0         ▼         -100.0%         -1           Total         674         ▲         1.4%         +9		•		-			
Total 674 ▲ 1.4% +9					•		
			ir_		<b>A</b>		
		GRAND TOTAL		1,369	<u> </u>	-2.6%	-36

Category	Summary	Change	% Change	Absolute Change
Adult Criminal	288	▼	-15.0%	-51
Child Dependency	36	<b>A</b>	+63.6%	+14

<sup>\*</sup> Compared to same time period as previous year

<sup>\*\*</sup> Case Type Categories are defined in the 2017 Virginia Judicial Workload Assessment

The data reported reflect the case management system. The case types reported may not necessitate judicial involvement.

January 2024 thru December 2024 Dispositions (Compared to January 2023 thru December 2023)

Westmoreland
District: 15 FIPS: 193

Child in Need of Services/Supervision	30	<b>A</b>	+42.9%	+9
Custody and Visitation	457	▼	-4.8%	-23
Delinquency	90	▼	+12.5%	+10
Juvenile Miscellaneous	0	▼	-100.0%	-3
New to Workload Study	2	<b>A</b>	-	+2
Other	162	▼	-2.4%	-4
Protective Orders	86	<b>A</b>		0
Support	190	▼	-0.5%	-1
Traffic	28	<b>A</b>	+64.7%	+11
GRAND TOTAL	1,369	▼	-2.6%	-36

The data reported reflect the case management system. The case types reported may not necessitate judicial involvement.

3/5/2025 1:04:03PM

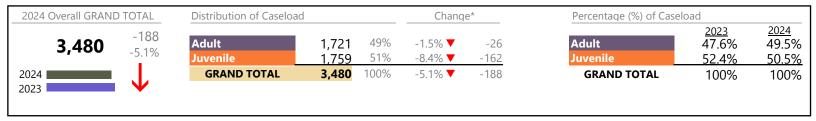
<sup>\*</sup> Compared to same time period as previous year

<sup>\*\*</sup> Case Type Categories are defined in the 2017 Virginia Judicial Workload Assessment

**Albemarle** 

January 2024 thru December 2024 Dispositions (Compared to January 2023 thru December 2023)

District: 16 FIPS: 003



## **Dispositions by Division & Code**

Division	Case Type Description	Code	Summary	Change	% Change	Absolute Change
Adult	Show Cause	SC	385	<b>A</b>	+13.9%	+47
Aduit	Misdemeanor	CM	379	<b>A</b>	+13.1%	+44
	Other	ОТ	318	<b>A</b>	+24.2%	+62
	Civil Support	VS	232	▼	-13.1%	-35
	Family Abuse - Protective Order	FP	130	<b>A</b>	+75.7%	+56
	Felony	CF	91	▼	-34.5%	-48
	Capias	CA	85	▼	-24.1%	-27
	Non-Family Abuse Protective Order	AP	37	▼	-57.5%	-50
	Motion - Protective Order	MP	35	▼	-35.2%	-19
	Violation of Protective Order	PV	21	▼	-25.0%	-7
	Remand Support	RS	7	▼	-87.3%	-48
	Violation Family Abuse Protective Order	PS	1	$\leftrightarrow$		-
	Restricted License for Non-Support	SL	0	▼	-100.0%	-1
	Total		1,721	▼	-1.5%	-26
Juvenile	Custody Visitation	CV	831	▼	-13.6%	-131
Juvernie	Misdemeanor	DM	144	<b>A</b>	+15.2%	+19
	Traffic	T	137	▼	-4.9%	-7
	Abuse and Neglect	AN	97	▼	-2.0%	-2
	Permanency Planning	PH	73	$\leftrightarrow$		-
	Foster Care Review	FC	69	<b>A</b>	+13.1%	+8
	Initial Foster Care	IF	59	<b>A</b>	+103.4%	+30
	Felony	DF	47	▼	-45.3%	-39
	Motion - Protective Order	MP	47	<b>A</b>	+62.1%	+18
	Special Immigrant Juvenile Status	SI	43	▼	-10.4%	-5
	Paternity	PT	28	<b>A</b>	+7.7%	+2
	Child In Need of Services	CS	25	<b>A</b>	+4.2%	+1
	Truancy	TR	22	<b>A</b>	+83.3%	+10
	Terminate Parental Rights	TP	20	<b>A</b>	+5.3%	+1
	Non-Family Abuse Protective Order	AP	18	<b>A</b>	+125.0%	+10
	Status	ST	15	<b>A</b>	+7.1%	+1
	Temporary Detention Order	TD	14	▼	-17.6%	-3
	Remand Custody	RC	12	▼	-78.2%	-43
	Remand Visitation	RV	11	▼	-80.0%	-44
	Relief of Custody	CR	10	<b>A</b>	+233.3%	+7
	Emergency Custody Order	EC	9	▼	-18.2%	-2
	Other	ОТ	6	$\blacksquare$		-
	Show Cause	SC	6	<b>A</b>	+50.0%	+2
	Voluntary Continuing Services and Support	Agreen VA	6	$\leftrightarrow$		-
	Family Abuse - Protective Order	FP	5	<b>A</b>	+400.0%	+4
	Civil Violation	CI	2	▼	-33.3%	-1
	Restoration of Parental Rights	RR	2		-	+2
	Child at Risk	RI	1	<b>A</b>	-	+1
	Qualified Residential Treatment	QR	0	▼	-100.0%	-1
	Total		1,759	▼	-8.4%	-162
	GRAND TOTAL		3,480	▼	-5.1%	-188

<sup>\*</sup> Compared to same time period as previous year

<sup>\*\*</sup> Case Type Categories are defined in the 2017 Virginia Judicial Workload Assessment

January 2024 thru December 2024 Dispositions (Compared to January 2023 thru December 2023)

**Albemarle**District: 16 FIPS: 003

Dispositions by Major Case Category**				
Category	Summary	Change	% Change	Absolute Change
Adult Criminal	837	▼	+4.5%	+36
Child Dependency	335	<b>A</b>	+15.1%	+44
Child in Need of Services/Supervision	47	<b>A</b>	+30.6%	+11
Custody and Visitation	859	▼	-13.1%	-129
Delinquency	197	<b>A</b>	-8.4%	-18
Juvenile Miscellaneous	15	$\blacksquare$		0
New to Workload Study	45	▼	-11.8%	-6
Other	379	<b>A</b>	-16.5%	-75
Protective Orders	272	<b>A</b>	+7.5%	+19
Support	357	▼	-15.0%	-63
Traffic	137	▼	-4.9%	-7
GRAND TOTAL	3,480	▼	-5.1%	-188

<sup>\*</sup> Compared to same time period as previous year

<sup>\*\*</sup> Case Type Categories are defined in the 2017 Virginia Judicial Workload Assessment

Charlottesville

January 2024 thru December 2024 Dispositions (Compared to January 2023 thru December 2023)

District: 16 FIPS: 540



## **Dispositions by Division & Code**

Division Case Type Description		Summary	Change	% Change	Absolute Change
Adult Show Cause	SC	287	<b>A</b>	+28.7%	+64
Misdemeanor	CM	252	▼	-0.4%	-1
Other	ОТ	219	▼	-23.7%	-68
Civil Support	VS	146	<b>A</b>	+27.0%	+31
Capias	CA	121	▼	+5.2%	+6
Family Abuse - Protective Order	FP	54	▼	-26.0%	-19
Felony	CF	49	▼	-19.7%	-12
Motion - Protective Order	MP	15	▼	-11.8%	-2
Violation of Protective Order	PV	13	$\leftrightarrow$		
Non-Family Abuse Protective Order	AP	4	▼	-66.7%	-8
Remand Support	RS	2	▼	-83.3%	-10
Restricted License for Non-Support	SL	0	▼	-100.0%	-2
Total		1,162	▼	-1.8%	-21
Custody Visitation	CV	268	▼	-28.3%	-106
uvenile Custody Visitation Misdemeanor	DM	95	$\Leftrightarrow$		-
Abuse and Neglect	AN	65	<b>A</b>	+47.7%	+21
Initial Foster Care	IF	51	<b>A</b>	+218.8%	+35
Foster Care Review	FC	41	<b>A</b>	+41.4%	+12
Traffic	Т	40	<b>V</b>	-2.4%	-1
Felony	DF	32	▼	-8.6%	-3
Permanency Planning	PH	30	▼	-6.3%	-2
Paternity	PT	15	<b>A</b>	+15.4%	+2
Special Immigrant Juvenile Status	SI	14	_	+40.0%	+4
Terminate Parental Rights	TP	14	_	+250.0%	+10
Temporary Detention Order	TD	8	<b>▼</b>	-76.5%	-26
Motion - Protective Order	MP	7	<b>A</b>	+16.7%	+1
Emergency Custody Order	EC	6	<u>−</u>	-50.0%	-6
Non-Family Abuse Protective Order	AP	5	<b>*</b>	-58.3%	-7
Truancy	TR	5	<b>A</b>	+150.0%	+3
Voluntary Continuing Services and Support		5	$\leftrightarrow$	. 130.070	-
Child In Need of Services	CS	4	_	-55.6%	-5
Show Cause	SC	4	<u> </u>	-20.0%	-1
Other	ОТ	3		-66.7%	-6
Family Abuse - Protective Order	FP	2	_	+100.0%	+1
Relief of Custody	CR	2	<del>-</del>	-50.0%	-2
Status	ST	2	. · · · · · · · · · · · · · · · · · · ·	-85.7%	-12
Remand Custody	RC	0	<u> </u>	-100.0%	-5
Remand Visitation	RV	0	Ť	-100.0%	-4
Total	17.8	718	<u> </u>	-11.9%	-97
GRAND TOTAL		1,880	▼	-5.9%	-118

### **Dispositions by Major Case Category\*\***

Category	Summary	Change	% Change	<b>Absolute Change</b>
Adult Criminal	579	<b>A</b>	+8.8%	+47
Child Dependency	208	<b>A</b>	+55.2%	+74
Child in Need of Services/Supervision	9	<b>A</b>	-18.2%	-2
Custody and Visitation	283	▼	-26.9%	-104

<sup>\*</sup> Compared to same time period as previous year

<sup>\*\*</sup> Case Type Categories are defined in the 2017 Virginia Judicial Workload Assessment

The data reported reflect the case management system. The case types reported may not necessitate judicial involvement.

CPSS - JCMS CASELOAD STATISTICS OF THE JUVENILE & DOMESTIC RELATIONS DISTRICT COURTS
January 2024 thru December 2024 Dispositions (Compared to January 2023 thru December 2023)


Charlot	ttesville
District: 16	FIPS: 540

Delinquency	131	▼	-3.0%	-4
Juvenile Miscellaneous	3	<b>A</b>	-78.6%	-11
New to Workload Study	14	<b>A</b>	+40.0%	+4
Other	237	▼	-34.7%	-126
Protective Orders	87	▼	-28.1%	-34
Support	289	▼	+15.6%	+39
Traffic	40	▼	-2.4%	-1
GRAND TOTAL	1,880	▼	-5.9%	-118

3/5/2025 1:04:03PM Source: SCV-SQL-Information

January 2024 thru December 2024 Dispositions (Compared to January 2023 thru December 2023)

Culpeper District: 16 FIPS: 047



## **Dispositions by Division & Code**

Division	Case Type Description	Code	Summary	Change	% Change	Absolute Change
Adult	Show Cause	SC	487	<b>A</b>	-18.8%	-113
Addit	Misdemeanor	CM	338	<b>A</b>	+0.3%	+1
	Civil Support	VS	333	▼	-6.2%	-22
	Other	ОТ	185	▼	-3.1%	-6
	Capias	CA	137	<b>A</b>	+17.1%	+20
	Family Abuse - Protective Order	FP	129	<u> </u>	+0.8%	+1
	Felony	CF	74	<b>V</b>	-34.5%	-39
	Motion - Protective Order	MP	47	<b>A</b>	+11.9%	+5
	Remand Support	RS	16	<b>A</b>	+6.7%	+1
	Violation of Protective Order	PV	13	<b>A</b>	+8.3%	+1
	Non-Family Abuse Protective Order	AP SL	11	<b>A</b>	+22.2% -14.3%	+2
	Restricted License for Non-Support Return of Desposit (Bondsman)	RD	6	<b>▼</b>	-14.3% -100.0%	-1 -1
	Violation Family Abuse Protective Order	PS	0	¥	-100.0%	-2
		F3_		<u> </u>	-7.9%	-153
	Total		1,776			
Juvenile	Custody Visitation	CV	967	<b>T</b>	-13.2%	-147
	Misdemeanor	DM	192	<u> </u>	+9.1%	+16
	Traffic	T	96	<b>V</b>	-2.0%	-2
	Felony	DF	72	<b>A</b>	+118.2%	+39
	Special Immigrant Juvenile Status Child In Need of Services	SI	58	<b>A</b>	+132.0%	+33
	Show Cause	CS SC	30	× ×	-6.3% +43.8%	-2 +7
	Remand Custody	RC	23 21	<b>~</b>	-19.2%	-5
	Remand Visitation	RV	21	¥	-19.2%	-5 -5
	Paternity	PT	19	↔	-19.270	-5
	Permanency Planning	PH	17	<b>▼</b>	-10.5%	-2
	Status	ST	11	. · · · · · · · · · · · · · · · · · · ·	-8.3%	-1
	Child at Risk	RI	10	<u> </u>	-9.1%	-1
	Civil Violation	CI	8	<b>*</b>	-27.3%	-3
	Non-Family Abuse Protective Order	AP	8	<b>▼</b>	-72.4%	-21
	Temporary Detention Order	TD	8	▼	-27.3%	-3
	Truancy	TR	7	▼	-36.4%	-4
	Abuse and Neglect	AN	6	▼	-33.3%	-3
	Foster Care Review	FC	6	▼	-62.5%	-10
	Initial Foster Care	IF	6	<b>A</b>	+20.0%	+1
	Motion - Protective Order	MP	6	▼	-14.3%	-1
	Capias	CA	3	<b>A</b>	+50.0%	+1
	Family Abuse - Protective Order	FP	3	<b>A</b>	+200.0%	+2
	Other	ОТ	3	▼	-62.5%	-5
	Relief of Custody	CR	3	▼	-50.0%	-3
	Emergency Custody Order	EC	2	▼	-33.3%	-1
	Terminate Parental Rights	TP	2	$\leftrightarrow$		-
	Emancipation	EP	1	$\leftrightarrow$		-
	Entrustment	ET	1	$\leftrightarrow$		-
	Voluntary Continuing Services and Support		1		-75.0%	-3
	Violation of Protective Order	PV	0		-100.0%	-4
	Total		1,611	<b>*</b>	-7.3%	-127
	GRAND TOTAL		3,387	▼	-7.6%	-280

<sup>\*</sup> Compared to same time period as previous year

<sup>\*\*</sup> Case Type Categories are defined in the 2017 Virginia Judicial Workload Assessment

January 2024 thru December 2024 Dispositions (Compared to January 2023 thru December 2023)

**Culpeper**District: 16 FIPS: 047

Dispositions by Major Case Category**				
Category	Summary	Change	% Change	Absolute Change
Adult Criminal	844	▼	-18.2%	-188
Child Dependency	52	▼	-28.8%	-21
Child in Need of Services/Supervision	51	<b>A</b>	-1.9%	-1
Custody and Visitation	986	▼	-13.0%	-147
Delinquency	276	<b>A</b>	+24.3%	+54
Juvenile Miscellaneous	12	▼	-7.7%	-1
New to Workload Study	66	<b>A</b>	+83.3%	+30
Other	256	▼	-8.9%	-25
Protective Orders	204	<b>A</b>	-5.6%	-12
Support	544	<b>A</b>	+6.5%	+33
Traffic	96	▼	-2.0%	-2
GRAND TOTAL	3,387	▼	-7.6%	-280


<sup>\*</sup> Compared to same time period as previous year

<sup>\*\*</sup> Case Type Categories are defined in the 2017 Virginia Judicial Workload Assessment

Fluvanna

January 2024 thru December 2024 Dispositions (Compared to January 2023 thru December 2023)

District: 16 FIPS: 065



## **Dispositions by Division & Code**

Division	Case Type Description	Code	Summary	Change	% Change	Absolute Change
Adult	Show Cause	SC	160	<b>A</b>	+49.5%	+53
Adult	Civil Support	VS	117	<b>A</b>	+15.8%	+16
	Other	ОТ	86	<b>A</b>	+22.9%	+16
	Misdemeanor	CM	82	<b>A</b>	+18.8%	+13
	Felony	CF	56	<b>A</b>	+75.0%	+24
	Family Abuse - Protective Order	FP	41	<b>A</b>	+20.6%	+7
	Capias	CA	26	▼		-
	Remand Support	RS	21	<b>A</b>	+31.3%	+5
	Motion - Protective Order	MP	14	<b>A</b>	+16.7%	+2
	Non-Family Abuse Protective Order	AP	5	▼	-61.5%	-8
	Violation of Protective Order	PV	4	$\leftrightarrow$		-
	Bond Forfeiture	BF	1	<b>A</b>	-	+1
	Protective Order	PC	0	▼	-100.0%	-2
	Total		613	<b>A</b>	26.1%	+127
Juvenile	Custody Visitation	CV	360	▼	-9.1%	-36
Juvernie	Misdemeanor	DM	49	<b>A</b>	+44.1%	+15
	Traffic	Т	32	▼	-33.3%	-16
	Permanency Planning	PH	31	<b>A</b>	+244.4%	+22
	Remand Custody	RC	18	<b>A</b>	+12.5%	+2
	Remand Visitation	RV	18	<b>A</b>	+100.0%	+9
	Foster Care Review	FC	14	▼	-17.6%	-3
	Felony	DF	13	<b>A</b>	+44.4%	+4
	Abuse and Neglect	AN	11	▼	-38.9%	-7
	Child In Need of Services	CS	8	▼	-11.1%	-1
	Initial Foster Care	IF	8	▼	-20.0%	-2
	Non-Family Abuse Protective Order	AP	8	▼	-11.1%	-1
	Truancy	TR	7	<b>A</b>	+75.0%	+3
	Voluntary Continuing Services and Suppo	ort Agreen VA	6	<b>A</b>	+200.0%	+4
	Temporary Detention Order	TD	5	$\leftrightarrow$		-
	Other	OT	4	<b>A</b>	+100.0%	+2
	Show Cause	SC	3	<b>A</b>	+200.0%	+2
	Paternity	PT	2	$\leftrightarrow$		-
	Relief of Custody	CR	1	$\Leftrightarrow$		-
	Capias	CA	0	▼	-100.0%	-1
	Emergency Custody Order	EC	0	▼	-100.0%	-2
	Motion - Protective Order	MP	0	▼	-100.0%	-1
	Terminate Parental Rights	TP	0	▼	-100.0%	-2
	Total		598	▼	-1.5%	-9
	GRAND TOTAL		1,211	<b>A</b>	10.8%	+118

## **Dispositions by Major Case Category\*\***

Category	Summary	Change	% Change	<b>Absolute Change</b>
Adult Criminal	281	<b>A</b>	+36.4%	+75
Child Dependency	71	<b>A</b>	+20.3%	+12
Child in Need of Services/Supervision	15	<b>A</b>	+15.4%	+2
Custody and Visitation	362	▼	-9.0%	-36
Delinquency	65	<b>A</b>	+44.4%	+20

<sup>\*</sup> Compared to same time period as previous year

<sup>\*\*</sup> Case Type Categories are defined in the 2017 Virginia Judicial Workload Assessment

The data reported reflect the case management system. The case types reported may not necessitate judicial involvement.

CPSS - JCMS CASELOAD STATISTICS OF THE JUVENILE & DOMESTIC RELATIONS DISTRICT COURTS
January 2024 thru December 2024 Dispositions (Compared to January 2023 thru December 2023)

**Fluvanna** District: 16 FIPS: 065

Other	152	<b>A</b>	+26.7%	+32
Protective Orders	68	▼	-1.4%	-1
Support	165	▼	+22.2%	+30
Traffic	32	▼	-33.3%	-16
GRAND TOTAL	1,211	<b>A</b>	10.8%	+118


<sup>\*</sup> Compared to same time period as previous year

<sup>\*\*</sup> Case Type Categories are defined in the 2017 Virginia Judicial Workload Assessment

Goochland

January 2024 thru December 2024 Dispositions (Compared to January 2023 thru December 2023)

District: 16 FIPS: 075



## **Dispositions by Division & Code**

Division	Case Type Description	Code	Summary	Change	% Change	<b>Absolute Chang</b>
Adult	Misdemeanor	CM	84	▼	-18.4%	-1
Addit	Other	OT	63	▼	-3.1%	-
	Show Cause	SC	43		-10.4%	-
	Civil Support	VS	41	▼	-12.8%	-
	Felony	CF	23	<b>A</b>	+109.1%	+1
	Family Abuse - Protective Order	FP	21	<b>A</b>	+23.5%	+
	Capias	CA	15	<b>A</b>	-11.8%	-
	Violation of Protective Order	PV	4	▼	-66.7%	-
	Remand Support	RS	1	▼	-85.7%	-
	Motion - Protective Order	MP	0	▼	-100.0%	-
	Violation Family Abuse Protective Order	PS	0	▼	-100.0%	-
	Total		295	▼	-11.9%	-4
uvenile	Custody Visitation	CV	191	▼	-8.6%	-1
uverme	Misdemeanor	DM	101	$\Leftrightarrow$		
	Traffic	T	87	<b>A</b>	+3.6%	+
	Felony	DF	23	<b>A</b>	+155.6%	+1
	Permanency Planning	PH	9		+50.0%	+
	Abuse and Neglect	AN	6	▼	-33.3%	-
	Motion - Protective Order	MP	5	<b>A</b>	-	+
	Capias	CA	4		-	+
	Status	ST	4	$\Leftrightarrow$		
	Emergency Custody Order	EC	3	<b>A</b>	+200.0%	+
	Remand Custody	RC	3	▼	-75.0%	-
	Remand Visitation	RV	3	▼	-72.7%	-
	Voluntary Continuing Services and Support A	green VA	3	<b>A</b>	+200.0%	+
	Child In Need of Services	CS	2	▼	-75.0%	-
	Civil Violation	CI	2	<b>A</b>	-	+
	Non-Family Abuse Protective Order	AP	2	<b>A</b>	-	+
	Other	ОТ	2	<b>A</b>	_	+
	Special Immigrant Juvenile Status	SI	2	<b>A</b>	-	+
	Truancy	TR	2	<b>A</b>	-	+
	Foster Care Review	FC	1	▼	-80.0%	-
Initial Fost Child at Ri Family Abı	Initial Foster Care	IF	1	▼	-80.0%	-
	Child at Risk	RI	Ö	▼	-100.0%	-
	Family Abuse - Protective Order	FP	Ö	▼	-100.0%	-
	Paternity	PT	Ő	· · · · · · · · · · · · · · · · · · ·	-100.0%	-
	Show Cause	SC	Ő	<b>▼</b>	-100.0%	-
	Temporary Detention Order	TD	0	▼	-100.0%	-
	Total	· · · · · · · · · · · · · · · · · · ·	456	▼	-3.2%	-1

### **Dispositions by Major Case Category\*\***

Category	Summary	Change	% Change	Absolute Change
Adult Criminal	152	▼	-18.3%	-34
Child Dependency	20	▼	-25.9%	-7
Child in Need of Services/Supervision	4	<b>A</b>	-55.6%	-5
Custody and Visitation	192	<b>A</b>	-8.6%	-18

<sup>\*</sup> Compared to same time period as previous year

<sup>\*\*</sup> Case Type Categories are defined in the 2017 Virginia Judicial Workload Assessment

The data reported reflect the case management system. The case types reported may not necessitate judicial involvement.

CPSS - JCMS CASELOAD STATISTICS OF THE JUVENILE & DOMESTIC RELATIONS DISTRICT COL	RTS
---	-----

January 2024 thru December 2024 Dispositions (Compared to January 2023 thru December 2023)

**Goochland**District: 16 FIPS: 075

127	<b>A</b>	+15.5%	+17
4	$\leftrightarrow$		0
4	<b>A</b>	-	+4
75	<b>A</b>	-23.5%	-23
28	<b>A</b>	+40.0%	+8
58	<b>A</b>		0
87	<b>A</b>	+3.6%	+3
751	▼	-6.8%	-55
	4 4 75 28 58 87	4 ↔ 4	4

<sup>\*</sup> Compared to same time period as previous year

<sup>\*\*</sup> Case Type Categories are defined in the 2017 Virginia Judicial Workload Assessment

January 2024 thru December 2024 Dispositions (Compared to January 2023 thru December 2023)

**Greene**District: 16 FIPS: 079

2024 Overall GRAND TOTAL Distribution of Caseload Change\* Percentage (%) of Caseload 2024 <u>2023</u> -51 Adult 49% Adult 48.7% 1,272 620 1.8% ▲ +11 46.0% -3.9% Juvenile 51% -8.7% **T** -62 54.0% 51.3% 652 Juvenile **GRAND TOTAL GRAND TOTAL** 2024 1,272 100% -3.9% **T** -51 100% 100% 2023

## **Dispositions by Division & Code**

Division	Case Type Description	Code	Summary	Change	% Change	Absolute Change
Adult	Show Cause	SC	149	<b>A</b>	+40.6%	+43
Addit	Civil Support	VS	116	▼	-1.7%	-2
	Misdemeanor	CM	116	▼	-5.7%	-7
	Other	OT	91	<b>A</b>	+13.8%	+11
	Family Abuse - Protective Order	FP	66	<b>A</b>	+17.9%	+10
	Capias	CA	29	<b>A</b>	+16.0%	+4
	Felony	CF	23	▼	-11.5%	-3
	Motion - Protective Order	MP	13	▼	-27.8%	-5
	Violation of Protective Order	PV	10	▼	-80.8%	-42
	Non-Family Abuse Protective Order	AP	5	<b>A</b>	+66.7%	+2
	Remand Support	RS	2	$\leftrightarrow$		-
	Total		620	<b>A</b>	1.8%	+11
Juvenile	Custody Visitation	CV	391	<b>A</b>	+6.3%	+23
Javenne	Traffic	Т	49	▼	-12.5%	-7
	Misdemeanor	DM	37	▼	-45.6%	-31
	Foster Care Review	FC	23	<b>A</b>	+35.3%	+6
	Abuse and Neglect	AN	18	$\Leftrightarrow$		-
	Non-Family Abuse Protective Order	AP	17		+183.3%	+11
	Permanency Planning	PH	17	▼	-50.0%	-17
	Child In Need of Services	CS	12	<b>A</b>	+33.3%	+3
	Special Immigrant Juvenile Status	SI	10		+100.0%	+5
	Entrustment	ET	9		-57.1%	-12
	Felony	DF	9		-30.8%	-4
	Initial Foster Care	IF	8	<b>V</b>	-20.0%	-2
	Paternity Show Cause	PT SC	8	<b>A</b>	+60.0%	+3
	Motion - Protective Order	MP	7	<b>A</b>	+200.0%	+7
	Status	ST	6 5	<b>A</b>	+200.0%	+4
	Voluntary Continuing Services and Support Agreem				+66.7%	+3
	Other	OT	5 4		+100.0%	+2
	Terminate Parental Rights	TP	4	•	-91.5%	-43
	Truancy	TR	3	↔	-91.370	-43
	Remand Custody	RC	2	▼	-50.0%	-2
	Remand Visitation	RV	2	· •	-50.0%	-2
	Capias	CA	1	À	50.070	+1
	Child at Risk	RI	1	<u>−</u>	-87.5%	-7
	Emergency Custody Order	EC	1	<b>▼</b>	-66.7%	-2
	Family Abuse - Protective Order	FP	1	$\Leftrightarrow$		-
	Relief of Custody	CR	1	<b>A</b>	_	+1
	Temporary Detention Order	TD	1	▼	-75.0%	-3
	Civil Violation	CI	0	▼	-100.0%	-2
	Qualified Residential Treatment	QR	0	▼	-100.0%	-1
	Total		652	▼	-8.7%	-62
	GRAND TOTAL		1,272	▼	-3.9%	-51

<sup>\*</sup> Compared to same time period as previous year

<sup>\*\*</sup> Case Type Categories are defined in the 2017 Virginia Judicial Workload Assessment

January 2024 thru December 2024 Dispositions (Compared to January 2023 thru December 2023)

**Greene**District: 16 FIPS: 079

Dispositions by Major Case Category**				
Category	Summary	Change	% Change	Absolute Change
Adult Criminal	267	▼	-11.0%	-33
Child Dependency	86	<b>A</b>	-45.9%	-73
Child in Need of Services/Supervision	15	<b>A</b>	+25.0%	+3
Custody and Visitation	399	<b>A</b>	+7.0%	+26
Delinquency	54	<b>A</b>	-33.3%	-27
Juvenile Miscellaneous	5	<b>A</b>	-	+5
New to Workload Study	10	$\leftrightarrow$	+42.9%	+3
Other	103	<b>A</b>	+4.0%	+4
Protective Orders	108	<b>A</b>	+25.6%	+22
Support	176	<b>A</b>	+17.3%	+26
Traffic	49	▼	-12.5%	-7
GRAND TOTAL	1,272	▼	-3.9%	-51


<sup>\*</sup> Compared to same time period as previous year

<sup>\*\*</sup> Case Type Categories are defined in the 2017 Virginia Judicial Workload Assessment

January 2024 thru December 2024 Dispositions (Compared to January 2023 thru December 2023)

Louisa

District: 16 FIPS: 109



## **Dispositions by Division & Code**

Division	Case Type Description	Code	Summary	Change	% Change	Absolute Change
Adult	Misdemeanor	CM	280	<b>A</b>	+23.9%	+54
Addit	Other	ОТ	269	▼	+9.8%	+24
	Show Cause	SC	196	<b>A</b>	+10.7%	+19
	Civil Support	VS	169	▼	-2.9%	-5
	Felony	CF	108	▼	-27.5%	-41
	Family Abuse - Protective Order	FP	73	<b>A</b>	+19.7%	+12
	Capias	CA	64	▼	-1.5%	-1
	Violation of Protective Order	PV	30	<b>A</b>	+36.4%	+8
	Motion - Protective Order	MP	15	<b>A</b>	+15.4%	+2
	Remand Support	RS	10	▼	-16.7%	-2
	Non-Family Abuse Protective Order	AP	4	▼	-69.2%	-9
	Restricted License for Non-Support	SL	4	<b>A</b>	-	+4
	Bond Forfeiture	BF	1	▼	-50.0%	-1
	Criminal Support	CS	0	▼	-100.0%	-1
	Total		1,223	<b>A</b>	5.4%	+63
Juvenile	Custody Visitation	CV	675	▼	-10.2%	-77
	Traffic	Т	97	<b>A</b>	+83.0%	+44
	Misdemeanor	DM	69	<b>A</b>	+4.5%	+3
	Permanency Planning	PH	23	<b>A</b>	+76.9%	+10
	Remand Custody	RC	19	<b>A</b>	+18.8%	+3
	Remand Visitation	RV	19	<b>A</b>	+18.8%	+3
	Felony	DF	18	▼	-18.2%	-4
	Paternity	PT	18	<b>A</b>	+100.0%	+9
	Child In Need of Services	CS	15	<b>A</b>	+66.7%	+6
	Abuse and Neglect	AN	10	▼	-52.4%	-11
	Civil Violation	CI	10	▼	-9.1%	-1
	Foster Care Review	FC	10	▼	-16.7%	-2
	Motion - Protective Order	MP	10	▼	-23.1%	-3
	Temporary Detention Order	TD	9	<b>A</b>	+50.0%	+3
	Truancy	TR	8	▼	-46.7%	-7
	Initial Foster Care	IF	5	▼	-58.3%	-7
	Non-Family Abuse Protective Order	AP	5	▼	-37.5%	-3
	Terminate Parental Rights	TP	5	$\leftrightarrow$		-
	Capias	CA	4	<b>A</b>	+300.0%	+3
	Show Cause	SC	4	<b>A</b>	+100.0%	+2
	Voluntary Continuing Services and Suppo		4	$\leftrightarrow$		-
	Emergency Custody Order	EC	3	<b>A</b>	-	+3
	Entrustment	ET	3	<b>A</b>	-	+3
	Other	OT	3	$\leftrightarrow$		-
	Status	ST	1	▼	-75.0%	-3
	Family Abuse - Protective Order	FP	0	▼	-100.0%	-2
	Relief of Custody	CR	0		-100.0%	-1
	Total		1,047	▼	-2.7%	-29
	GRAND TOTAL		2,270	<b>A</b> .	1.5%	+34

<sup>\*</sup> Compared to same time period as previous year

<sup>\*\*</sup> Case Type Categories are defined in the 2017 Virginia Judicial Workload Assessment

January 2024 thru December 2024 Dispositions (Compared to January 2023 thru December 2023)

Louisa
District: 16 FIPS: 109

Dispositions by Major Case Category**				
Category	Summary	Change	% Change	Absolute Change
Adult Criminal	567	▼	+2.9%	+16
Child Dependency	60	<b>A</b>	-11.8%	-8
Child in Need of Services/Supervision	23	<b>A</b>	-4.2%	-1
Custody and Visitation	693	<b>A</b>	-8.9%	-68
Delinquency	95	<b>A</b>	+4.4%	+4
Juvenile Miscellaneous	1	▼	-75.0%	-3
New to Workload Study	10	▼	-9.1%	-1
Other	332	<b>A</b>	+11.4%	+34
Protective Orders	107	▼	-2.7%	-3
Support	285	<b>A</b>	+7.5%	+20
Traffic	97	<b>A</b>	+83.0%	+44
GRAND TOTAL	2,270	<b>A</b>	1.5%	+34


<sup>\*</sup> Compared to same time period as previous year

<sup>\*\*</sup> Case Type Categories are defined in the 2017 Virginia Judicial Workload Assessment

Madison

January 2024 thru December 2024 Dispositions (Compared to January 2023 thru December 2023)

District: 16 FIPS: 113



# Dispositions by Division & Code

Division	Case Type Description	Code	Summary	Change	% Change	Absolute Change
Adult	Show Cause	SC	94	<b>A</b>	+8.0%	+7
Addit	Civil Support	VS	68	<b>A</b>	+13.3%	+8
	Misdemeanor	CM	61	<b>A</b>	+15.1%	+8
	Other	OT	34	▼	-30.6%	-15
	Family Abuse - Protective Order	FP	26	▼	-13.3%	-4
	Felony	CF	23	<b>A</b>	+43.8%	+7
	Capias	CA	15			-
	Motion - Protective Order	MP	6	▼	-25.0%	-2
	Non-Family Abuse Protective Order	AP	4	▼	-55.6%	-5
	Violation of Protective Order	PV	4	▼	-20.0%	-1
	Total		335	<b>A</b>	0.9%	+3
Juvenile	Custody Visitation	CV	253	<b>A</b>	+10.0%	+23
Juvenne	Misdemeanor	DM	39	<b>A</b>	+62.5%	+15
	Initial Foster Care	IF	29	<b>A</b>	+222.2%	+20
	Abuse and Neglect	AN	23	<b>A</b>	+27.8%	+5
	Permanency Planning	PH	23	<b>A</b>	+53.3%	+8
	Terminate Parental Rights	TP	13	<b>A</b>	+550.0%	+11
	Traffic	Т	12	▼	-14.3%	-2
	Foster Care Review	FC	11	<b>A</b>	+22.2%	+2
	Felony	DF	9	<b>A</b>	+50.0%	+3
	Child In Need of Services	CS	8	<b>A</b>	+700.0%	+7
	Paternity	PT	8	<b>A</b>	+100.0%	+4
	Civil Violation	CI	7	<b>A</b>	-	+7
	Entrustment	ET	5	<b>A</b>	-	+5
	Motion - Protective Order	MP	4	<b>A</b>	+100.0%	+2
	Status	ST	3	▼	-66.7%	-6
	Non-Family Abuse Protective Order	AP	2	▼	-71.4%	-5
	Family Abuse - Protective Order	FP	1	<b>A</b>	-	+1
	Mental Commitment	MC	1	<b>A</b>	-	+1
	Relief of Custody	CR	1	<b>A</b>	-	+1
	Emancipation	EP	0	▼	-100.0%	-1
	Show Cause	SC	0	▼	-100.0%	-2
	Truancy	TR	0	▼	-100.0%	-1
	Voluntary Continuing Services and Supp	ort Agreen VA	0	▼	-100.0%	-2
	Total		452	<b>A</b>	27.0%	+96
	GRAND TOTAL		787	<b>A</b>	14.4%	+99

#### **Dispositions by Major Case Category\*\***

Category	Summary	Change	% Change	<b>Absolute Change</b>
Adult Criminal	135	▼	-11.2%	-17
Child Dependency	105	<b>A</b>	+90.9%	+50
Child in Need of Services/Supervision	8	<b>A</b>	+100.0%	+4
Custody and Visitation	261	<b>A</b>	+11.5%	+27
Delinquency	48	<b>A</b>	+60.0%	+18
Juvenile Miscellaneous	3	▼	-70.0%	-7
New to Workload Study	7	<b>A</b>	-	+7
Juvenile Miscellaneous	48 3 7	* **		

<sup>\*</sup> Compared to same time period as previous year

<sup>\*\*</sup> Case Type Categories are defined in the 2017 Virginia Judicial Workload Assessment

The data reported reflect the case management system. The case types reported may not necessitate judicial involvement.

CPSS - JCMS CASELOAD STATISTICS OF THE JUVENILE & DOMESTIC RELATIONS DISTRICT COURTS
January 2024 thru December 2024 Dispositions (Compared to January 2023 thru December 2023)

Madison
District: 16 FIPS: 113

			District	. 10 111 3. 113
Other	35	<b>A</b>	-28.6%	-14
Protective Orders	43	<b>A</b>	-23.2%	-13
Support	130	<b>A</b>	+54.8%	+46
Traffic	12	▼	-14.3%	-2
GRAND TOTAL	787	<b>A</b>	14.4%	+99

<sup>\*</sup> Compared to same time period as previous year

<sup>\*\*</sup> Case Type Categories are defined in the 2017 Virginia Judicial Workload Assessment

January 2024 thru December 2024 Dispositions (Compared to January 2023 thru December 2023)

Orange
District: 16 FIPS: 137

2024 Overall GRAND TOTAL Distribution of Caseload Change\* Percentage (%) of Caseload 2024 -89 Adult 53% 2.6% ▲ Adult <del>49.5</del>% 52.8% 2,276 1,201 +30 -3.8% Juvenile Juvenile 1,075 47% -10.0% **▼** -119 50.5% <u>47.2%</u> **GRAND TOTAL GRAND TOTAL** 2024 2,276 100% -3.8% **T** -89 100% 100% 2023

### **Dispositions by Division & Code**

Division	Case Type Description	Code	Summary	Change	% Change	Absolute Change
Adult	Show Cause	SC	294	<b>A</b>	+9.7%	+26
Addit	Civil Support	VS	261	<b>A</b>	+6.5%	+16
	Misdemeanor	CM	206	▼	-1.9%	-4
	Other	OT	150	▼	-24.6%	-49
	Family Abuse - Protective Order	FP	104	<b>A</b>	+26.8%	+22
	Felony	CF	71	<b>A</b>	+69.0%	+29
	Capias	CA	68	▼	-11.7%	-9
		MP	16	<b>A</b>	+33.3%	+4
	Non-Family Abuse Protective Order	AP	12	▼	-7.7%	-1
	Remand Support	RS	9	▼	-30.8%	-4
	Violation of Protective Order	PV	8	<b>A</b>	+60.0%	+3
	Bond Forfeiture	BF	1	▼	-50.0%	-1
	Restricted License for Non-Support	SL	1		-50.0%	-1
	Protective Order	PC	0	<u> </u>	-100.0%	-1
	Total		1,201		2.6%	+30
Juvenile	Custody Visitation	CV	697	▼	-11.9%	-94
Javenne		DM	75	<b>A</b>	+19.0%	+12
	Felony	DF	41	▼	-10.9%	-5
	Child In Need of Services	CS	31	<b>A</b>	+3.3%	+1
	Permanency Planning	PH	30	▼	-31.8%	-14
	Traffic	Т	27	<b>A</b>	+8.0%	+2
	Status	ST	24	<b>A</b>	+14.3%	+3
	Foster Care Review	FC	22	<b>A</b>	+46.7%	+7
	Voluntary Continuing Services and Support Agreem		17	<b>A</b>	+88.9%	+8
	Terminate Parental Rights	TP	14	<b>A</b>	+75.0%	+6
	Civil Violation	CI	11	<u> </u>	+37.5%	+3
	Remand Visitation	RV	11		-35.3%	-6
	Truancy	TR	11		-31.3%	-5
	Paternity  Paternity	PT	10	▼	-16.7%	-2
	Remand Custody	RC	10	<b>*</b>	-41.2%	-7 -9
	Abuse and Neglect Initial Foster Care	AN IF	9		-50.0% -25.0%	-3
	Other	OT	9 7		+75.0%	+3
	Temporary Detention Order	TD	6	•	-62.5%	-10
	Non-Family Abuse Protective Order	AP	4	· ·	-63.6%	-7
	Emergency Custody Order	EC	2	,	+100.0%	+1
	<u> </u>	MP	2	<del>-</del>	-33.3%	-1
	Special Immigrant Juvenile Status	SI	2	À	-	+2
	Capias	CA	1		_	+1
	Emancipation	EP	1	_	_	+1
	Family Abuse - Protective Order	FP	1	$\leftrightarrow$		-
	•	QR	0	▼	-100.0%	-6
	Total		1,075	▼	-10.0%	-119
	GRAND TOTAL		2,276	▼	-3.8%	-89

<sup>\*</sup> Compared to same time period as previous year

<sup>\*\*</sup> Case Type Categories are defined in the 2017 Virginia Judicial Workload Assessment

January 2024 thru December 2024 Dispositions (Compared to January 2023 thru December 2023)

Orange
District: 16 FIPS: 137

Dispositions by Major Case Category**				
Category	Summary	Change	% Change	Absolute Change
Adult Criminal	548	▼	+7.0%	+36
Child Dependency	101	<b>A</b>	-9.8%	-11
Child in Need of Services/Supervision	42	▼	-8.7%	-4
Custody and Visitation	707	▼	-12.0%	-96
Delinquency	117	<b>A</b>	+7.3%	+8
Juvenile Miscellaneous	25	<b>A</b>	+19.0%	+4
New to Workload Study	13	<b>A</b>	+62.5%	+5
Other	195	▼	-27.0%	-72
Protective Orders	139	▼	+13.9%	+17
Support	362	▼	+6.5%	+22
Traffic	27	<b>A</b>	+8.0%	+2
GRAND TOTAL	2,276		-3.8%	-89


<sup>\*</sup> Compared to same time period as previous year

<sup>\*\*</sup> Case Type Categories are defined in the 2017 Virginia Judicial Workload Assessment

Arlington

January 2024 thru December 2024 Dispositions (Compared to January 2023 thru December 2023)

District: 17 FIPS: 013



## **Dispositions by Division & Code**

Division	Case Type Description	Code	Summary	Change	% Change	Absolute Change
A -114	Misdemeanor	CM	531	<b>A</b>	+10.4%	+50
Adult	Civil Support	VS	408	<b>V</b>	-3.8%	-16
	Show Cause	SC	337	<b>A</b>	+23.0%	+63
	Other	ОТ	306	▼	-9.5%	-32
	Felony	CF	224	<b>A</b>	+22.4%	+41
	Capias	CA	194	<b>A</b>	-5.8%	-12
	Family Abuse - Protective Order	FP	147	▼	-14.0%	-24
	Motion - Protective Order	MP	23	<b>A</b>	+360.0%	+18
	Non-Family Abuse Protective Order	AP	9	▼	-10.0%	-1
	Violation of Protective Order	PV	3	<b>A</b>	-	+3
	Protective Order	PC	1	<b>A</b>	-	+1
	Restricted License for Non-Support	SL	1	▼	-66.7%	-2
	Emergency Custody Order	EC	0	▼	-100.0%	-1
	Violation Family Abuse Protective Order	PS	0	▼	-100.0%	-2
	Total		2,184	<b>A</b>	4.1%	+86
Juvenile	Custody Visitation	CV	832	▼	-5.2%	-46
Juvenne	Misdemeanor	DM	346	<b>A</b>	+12.3%	+38
	Felony	DF	246	<b>A</b>	+95.2%	+120
	Civil Violation	CI	221	<b>A</b>	+20.8%	+38
	Status	ST	130	▼	-63.7%	-228
	Abuse and Neglect	AN	97	▼	-32.2%	-46
	Show Cause	SC	92	▼	+1.1%	+1
	Traffic	T	76	▼	-11.6%	-10
	Truancy	TR	66	<b>A</b>	+53.5%	+23
	Child In Need of Services	CS	55	<b>A</b>	+14.6%	+7
	Special Immigrant Juvenile Status	SI	54	<b>A</b>	+1,700.0%	+51
	Permanency Planning	PH	48	<b>A</b>	+33.3%	+12
	Non-Family Abuse Protective Order	AP	45	<b>A</b>	+104.5%	+23
	Paternity	PT	43	<b>A</b>	+38.7%	+12
	Foster Care Review	FC	36	▼	-7.7%	-3
	Initial Foster Care	IF	28	<b>A</b>	+16.7%	+4
	Terminate Parental Rights	TP	18	<b>A</b>	+125.0%	+10
	Capias	CA	10	▼	-50.0%	-10
	Voluntary Continuing Services and Suppo	_	7	<b>A</b>	+133.3%	+4
	Entrustment	ET	6	<b>A</b>	+200.0%	+4
	Motion - Protective Order	MP	3	▼	-40.0%	-2
	Temporary Detention Order	TD	2	▼	-86.7%	-13
	Emancipation	EP	1	<u> </u>	-	+1
	Emergency Custody Order	EC	1	<b>V</b>	-66.7%	-2
	Family Abuse - Protective Order	FP	1	<b>A</b>	-	+1
	Mental Commitment	MC	1	<b>A</b>	-	+1
	Relief of Custody	CR	1	<u> </u>	-	+1
	Remand Custody	RC	1	_	100.000	+1
	Other	OT	0	<u>*</u>	-100.0%	-2
	Qualified Residential Treatment	QR	0 407	<del></del>	-100.0%	<u>-1</u>
	Total		2,467	<b>▼</b>	-0.4%	-11
	GRAND TOTAL		4,651	<b>A</b>	1.6%	+75

<sup>\*</sup> Compared to same time period as previous year

<sup>\*\*</sup> Case Type Categories are defined in the 2017 Virginia Judicial Workload Assessment

January 2024 thru December 2024 Dispositions (Compared to January 2023 thru December 2023)

**Arlington**District: 17 FIPS: 013

**Dispositions by Major Case Category\*\*** Category Summary Change % Change **Absolute Change Adult Criminal** 1,137 +10.4% +107 Child Dependency 241 -5.9% -15 Child in Need of Services/Supervision 132 +21.1% +23 **Custody and Visitation** 875 -3.7% -34 Delinquency 683 +29.6% +156 Juvenile Miscellaneous 131 -63.4% -227 275 New to Workload Study +47.8% +89 311 Other -13.4% -48 228 **Protective Orders** ▲ +7.0% +15 562 Support +19 +3.5% Traffic 76 -11.6% -10 +75 **GRAND TOTAL** 4,651 1.6%


<sup>\*</sup> Compared to same time period as previous year

<sup>\*\*</sup> Case Type Categories are defined in the 2017 Virginia Judicial Workload Assessment

Falls Church

January 2024 thru December 2024 Dispositions (Compared to January 2023 thru December 2023)

District: 17 FIPS: 610



## **Dispositions by Division & Code**

Division	Case Type Description	Code	Summary	Change	% Change	Absolute Change
Adult	Misdemeanor	CM	14	$\leftrightarrow$		-
Addit	Other	ОТ	14	<b>A</b>	+55.6%	+5
	Felony	CF	11	<b>A</b>	+37.5%	+3
	Family Abuse - Protective Order	FP	7	<b>A</b>	-	+7
	Civil Support	VS	5	▼	-64.3%	-9
	Capias	CA	4	▼	-33.3%	-2
	Show Cause	SC	4	<b>A</b>	-63.6%	-7
	Motion - Protective Order	MP	2	<b>A</b>	-	+2
	Total		61	▼	-1.6%	-1
Juvenile	Misdemeanor	DM	14	▼	-22.2%	-4
Juvernie	Traffic	Т	11	▼	-15.4%	-2
	Abuse and Neglect	AN	10	<b>A</b>	+400.0%	+8
	Custody Visitation	CV	9	▼	-47.1%	-8
	Status	ST	9	▼	-25.0%	-3
	Felony	DF	6	<b>A</b>	+50.0%	+2
	Child In Need of Services	CS	1	$\leftrightarrow$		-
	Foster Care Review	FC	1	<b>A</b>	-	+1
	Paternity	PT	1	<b>A</b>	-	+1
	Special Immigrant Juvenile Status	SI	1	▼	-66.7%	-2
	Truancy	TR	1	$\leftrightarrow$		-
	Voluntary Continuing Services and Suppor	rt Agreen VA	1	<b>A</b>	-	+1
	Non-Family Abuse Protective Order	AP	0	▼	-100.0%	-3
	Permanency Planning	PH	0	▼	-100.0%	-1
	Total		65	<u> </u>	-13.3%	-10
	GRAND TOTAL		126	▼	-8.0%	-11

### **Dispositions by Major Case Category\*\***

Category	Summary	Change	% Change	Absolute Change
Adult Criminal	32	▼	-17.9%	-7
Child Dependency	12	<b>A</b>	+300.0%	+9
Child in Need of Services/Supervision	2	$\Leftrightarrow$		0
Custody and Visitation	10	<b>A</b>	-41.2%	-7
Delinquency	20	<b>A</b>	-9.1%	-2
Juvenile Miscellaneous	9	▼	-25.0%	-3
New to Workload Study	1	▼	-66.7%	-2
Other	14	<b>A</b>	+55.6%	+5
Protective Orders	9	<b>A</b>	+200.0%	+6
Support	6	<b>A</b>	-57.1%	-8
Traffic	11	▼	-15.4%	-2
GRAND TOTAL	126	▼	-8.0%	-11


<sup>\*</sup> Compared to same time period as previous year

<sup>\*\*</sup> Case Type Categories are defined in the 2017 Virginia Judicial Workload Assessment

Alexandria

January 2024 thru December 2024 Dispositions (Compared to January 2023 thru December 2023)

District: 18 FIPS: 510



## **Dispositions by Division & Code**

Division	Case Type Description	Code	Summary	Change	% Change	Absolute Change
Adult	Misdemeanor	CM	544	▼	-9.0%	-54
Addit	Other	OT	509	▼	-17.0%	-104
	Civil Support	VS	413	<b>A</b>	+5.6%	+2
	Family Abuse - Protective Order	FP	178	<b>A</b>	+15.6%	+24
	Felony	CF	157	▼	-2.5%	
	Show Cause	SC	132	▼	-1.5%	-
	Capias	CA	122	<b>A</b>	+0.8%	+
	Protective Order	PC	24	▼	-44.2%	-19
	Bond Forfeiture	BF	17	<b>A</b>	-	+1
	Motion - Protective Order	MP	15	<b>A</b>	+15.4%	+2
	Non-Family Abuse Protective Order	AP	8	▼	-20.0%	-7
	Violation of Protective Order	PV	8	▼	-42.9%	-(
	Remand Support	RS	2	$\leftrightarrow$		
	Restricted License for Non-Support	SL	2	▼	-33.3%	
	Total		2,131	▼	-5.6%	-120
uvenile	Custody Visitation	CV	972	▼	-15.6%	-179
a v Cillic	Misdemeanor	DM	281	<b>A</b>	+5.6%	+15
	Status	ST	166	▼	-29.7%	-70
	Felony	DF	134	▼	-6.9%	-10
	Traffic	Т	54	▼	-5.3%	-[
	Permanency Planning	PH	48	<b>A</b>	+11.6%	+:
	Motion - Protective Order	MP	46	<b>A</b>	+100.0%	+2
	Paternity	PT	42	<b>A</b>	+35.5%	+1
	Foster Care Review	FC	40	▼	-31.0%	-18
	Other	ОТ	37	<b>A</b>	+60.9%	+14
	Truancy	TR	27	<b>A</b>	+8.0%	+ 7
	Non-Family Abuse Protective Order	AP	25	<b>A</b>	+25.0%	+ [
	Special Immigrant Juvenile Status	SI	23	<b>A</b>	+155.6%	+14
	Abuse and Neglect	AN	22	▼	-61.4%	-3:
	Initial Foster Care	IF	17	▼	-29.2%	-7
	Temporary Detention Order	TD	17	▼	-5.6%	-
	Terminate Parental Rights	TP	17	<b>A</b>	+70.0%	+
	Show Cause	SC	11		+83.3%	+ !
	Civil Violation	CI	10	▼	-9.1%	-
	Voluntary Continuing Services and Suppor	-	10	<b>_</b>	+100.0%	+
	Emergency Custody Order	EC	9	▼	-43.8%	
	Child In Need of Services	CS	4	<b>A</b>	+100.0%	+
	Relief of Custody	CR	4	<b>A</b>	+100.0%	+
	Entrustment	ET	2	▼	-33.3%	-
	Family Abuse - Protective Order	FP	2	<b>A</b>	-	+
	Mental Commitment	MC	2	<b>A</b>	-	+
	Protective Order	PC	2	$\leftrightarrow$		
	Emancipation	EP	1	$\leftrightarrow$		
	Capias	CA	0	▼	-100.0%	-
	Juvenile Support	JS	0	▼	-100.0%	-
	Qualified Residential Treatment	QR	0	▼	-100.0%	-,
	Remand Custody	RC	0	▼	-100.0%	-2
	Remand Visitation	RV	0	▼	-100.0%	-2
	Total		2,025	▼	-10.1%	-227
	GRAND TOTAL		4,156	▼	-7.8%	-353

<sup>\*</sup> Compared to same time period as previous year

<sup>\*\*</sup> Case Type Categories are defined in the 2017 Virginia Judicial Workload Assessment

The data reported reflect the case management system. The case types reported may not necessitate judicial involvement.

**Alexandria** 

January 2024 thru December 2024 Dispositions (Compared to January 2023 thru December 2023)

District: 18 FIPS: 510

Dispositions	by	Major	Case	Category**
--------------	----	-------	------	------------

Category	Summary	Change	% Change	<b>Absolute Change</b>
Adult Criminal	949	<b>A</b>	-4.7%	-47
Child Dependency	160	<b>A</b>	-22.0%	-45
Child in Need of Services/Supervision	31	<b>A</b>	+6.9%	+2
Custody and Visitation	1,014	<b>A</b>	-14.2%	-168
Delinquency	428	<b>A</b>	+2.6%	+11
Juvenile Miscellaneous	167	▼	-29.5%	-70
New to Workload Study	33	<b>A</b>	+65.0%	+13
Other	576	<b>A</b>	-14.8%	-100
Protective Orders	274	<b>A</b>	+24.5%	+54
Support	470	$\blacksquare$		0
Traffic	54	▼	-5.3%	-3
GRAND TOTAL	4,156	▼	-7.8%	-353

<sup>\*</sup> Compared to same time period as previous year

<sup>\*\*</sup> Case Type Categories are defined in the 2017 Virginia Judicial Workload Assessment

January 2024 thru December 2024 Dispositions (Compared to January 2023 thru December 2023)

**Fairfax** District: 19 FIPS: 059

2024 Overall GRAND TOTAL Distribution of Caseload Change\* Percentage (%) of Caseload 2024 -1,625 25,230 47% Adult 49.9% 47.1% Adult 11,879 -11.4% **▼** -1,531 -6.1% 13,351 53% -0.7% **T** Juvenile 52.9% Juvenile 50.1% **GRAND TOTAL** 25,230 100% -6.1% **▼** -1,625 **GRAND TOTAL** 100% 100% 2023

## **Dispositions by Division & Code**

Division	Case Type Description	Code	Summary	Change	% Change	<b>Absolute Change</b>
A dult	Misdemeanor	CM	3,100	▼	-3.9%	-126
Adult	Civil Support	VS	2,231	▼	-14.4%	-375
	Other	ОТ	2,128	▼	-31.1%	-960
	Show Cause	SC	1,272	▼	-3.7%	-49
	Felony	CF	1,218	<b>A</b>	+16.8%	+175
	Family Abuse - Protective Order	FP	1,131	<b>A</b>	+4.7%	+51
	Capias	CA	611	▼	-26.5%	-220
	Protective Order	PC	60	<b>A</b>	+15.4%	+8
	Remand Support	RS	55	▼	-15.4%	-10
	Non-Family Abuse Protective Order	AP	46	▼	-4.2%	-2
	Violation of Protective Order	PV	15	▼	-31.8%	-7
	Violation Family Abuse Protective Order	PS	6	<b>A</b>	+50.0%	+2
	Motion - Protective Order	MP	3	▼	-25.0%	-1
	Bond Forfeiture	BF	1	▼	-95.0%	-19
	Criminal Support	CS	1	<b>A</b>	_	+1
	Restricted License for Non-Support	SL	1	<b>A</b>	_	+1
	Total	-	11,879	▼	-11.4%	-1,531
Juvenile	Custody Visitation	CV	5,603	▼	-6.5%	-392
Juvernie	Status	ST	1,778	▼	-15.2%	-318
	Misdemeanor	DM	1,588	<b>A</b>	+6.9%	+102
	Traffic	T	1,148	<b>A</b>	+9.9%	+103
	Felony	DF	859	<b>A</b>	+25.8%	+176
	Special Immigrant Juvenile Status	SI	479	<b>A</b>	+78.7%	+211
	Temporary Detention Order	TD	266	<b>A</b>	+20.9%	+46
	Paternity	PT	258	<b>A</b>	+6.2%	+15
	Abuse and Neglect	AN	201	▼	-6.5%	-14
	Show Cause	SC	176	▼	+0.6%	+1
	Permanency Planning	PH	161	<b>A</b>	+13.4%	+19
	Capias	CA	149	▼	-0.7%	-1
	Foster Care Review	FC	144	<b>A</b>	+13.4%	+17
	Initial Foster Care	IF	95	<b>A</b>	+17.3%	+14
	Remand Custody	RC	70	<b>A</b>	+25.0%	+14
	Remand Visitation	RV	69	<b>A</b>	+25.5%	+14
	Non-Family Abuse Protective Order	AP	62	▼	-25.3%	-21
	Civil Violation	CI	59	▼	-14.5%	-10
	Terminate Parental Rights	TP	47	▼	-23.0%	-14
	Truancy	TR	43	▼	-28.3%	-17
	Voluntary Continuing Services and Support A	Agreen <b>VA</b>	28	<b>A</b>	+12.0%	+3
	Emergency Custody Order	EC	27	▼	-15.6%	-5
	Other	ОТ	11	<b>A</b>	+57.1%	+4
	Child In Need of Services	CS	10	▼	-33.3%	-5
	Family Abuse - Protective Order	FP	6	▼	-66.7%	-12
	Motion - Protective Order	MP	4	▼	-60.0%	-6
	Emancipation	EP	3	▼	-57.1%	-4
	Violation Family Abuse Protective Order	PS	3	<b>A</b>	-	+3
	Protective Order	PC	2	▼	-84.6%	-11
	Entrustment	ET	1	▼	-66.7%	-2
	Relief of Custody	CR	1	$\Leftrightarrow$		_
	Child at Risk	RI	0	▼	-100.0%	-1
	Qualified Residential Treatment	QR	Ő	▼	-100.0%	-3
	Total		13,351	▼	-0.7%	-94
			-,			

<sup>\*</sup> Compared to same time period as previous year

<sup>\*\*</sup> Case Type Categories are defined in the 2017 Virginia Judicial Workload Assessment

January 2024 thru December 2024 Dispositions (Compared to January 2023 thru December 2023)

Fairfax
District: 19 FIPS: 059


	Summary	Change	% Change	<b>Absolute Change</b>
GRAND TOTAL	25,230	▼	-6.1%	-1,625
				· <del></del> ,
Dispositions by Major Case Category**				
Category	Summary	Change	% Change	<b>Absolute Change</b>
Adult Criminal	5,525	▼	-4.0%	-231
Child Dependency	678	▼	+2.9%	+19
Child in Need of Services/Supervision	61	▼	-27.4%	-23
Custody and Visitation	5,875	▼	-6.0%	-377
Delinquency	2,755	<b>A</b>	+10.9%	+271
Juvenile Miscellaneous	1,781	▼	-15.3%	-322
New to Workload Study	538	<b>A</b>	+59.6%	+201
Other	2,626	<b>A</b>	-25.5%	-897
Protective Orders	1,252	▼	+0.7%	+9
Support	2,991	<b>A</b>	-11.2%	-378
Traffic	1,148	<b>A</b>	+9.9%	+103
GRAND TOTAL	25,230	▼	-6.1%	-1,625

<sup>\*</sup> Compared to same time period as previous year

<sup>\*\*</sup> Case Type Categories are defined in the 2017 Virginia Judicial Workload Assessment

January 2024 thru December 2024 Dispositions (Compared to January 2023 thru December 2023)

**Fauquier** District: 20 FIPS: 061



## **Dispositions by Division & Code**

Division	Case Type Description	Code	Summary	Change	% Change	<b>Absolute Change</b>
Adult	Civil Support	VS	268	▼	-7.3%	-21
Addit	Misdemeanor	CM	228	▼	-20.3%	-58
	Show Cause	SC	214	<b>A</b>	+13.8%	+26
	Other	OT	116	▼	-19.4%	-28
	Family Abuse - Protective Order	FP	100	▼	-9.1%	-10
	Felony	CF	88	<b>A</b>	+3.5%	+3
	Capias	CA	64	<b>_</b>	-4.5%	-3
	Motion - Protective Order	MP	35	<b>A</b>	+6.1%	+2
	Remand Support	RS	28	<u> </u>	+133.3%	+16
	Violation of Protective Order	PV	9	_	+350.0%	+7
	Non-Family Abuse Protective Order	AP	3	<u>-</u>	-66.7%	-6
	Protective Order	PC	1	À	-	+1
	Restricted License for Non-Support	SL	1	<u> </u>	_	+1
	Criminal Support	CS	0	<b>~</b>	-100.0%	-1
				<u> </u>	-5.8%	
	Total		1,155			-71
Juvenile	Custody Visitation	CV	902	<b>A</b>	+19.3%	+146
Javenne	Misdemeanor	DM	164	<b>A</b>	+27.1%	+35
	Traffic	T	130	<b>A</b>	+0.8%	+1
	Abuse and Neglect	AN	57	<b>A</b>	+159.1%	+35
	Felony	DF	45	▼	-11.8%	-6
	Remand Custody	RC	34	<b>A</b>	+78.9%	+15
	Motion - Protective Order	MP	33	<b>A</b>	+200.0%	+22
	Remand Visitation	RV	33	<b>A</b>	+65.0%	+13
	Foster Care Review	FC	31	<b>A</b>	+55.0%	+11
	Initial Foster Care	IF	20	<b>A</b>	+66.7%	+8
	Terminate Parental Rights	TP	20	<b>A</b>	+25.0%	+4
	Permanency Planning	PH	15	▼	-34.8%	-8
	Child In Need of Services	CS	13	<b>A</b>	+30.0%	+3
	Other	OT	8	<b>A</b>	+166.7%	+5
	Status	ST	8	▼	-33.3%	-4
	Truancy	TR	8	▼	-11.1%	-1
	Entrustment	ET	6	$\leftrightarrow$		-
	Non-Family Abuse Protective Order	AP	6	▼	-14.3%	-1
	Voluntary Continuing Services and Support Agre		6	<b>A</b>	+500.0%	+5
	Civil Violation	CI	5	_	-50.0%	-5
	Paternity	PT	5	$\Leftrightarrow$	30.070	-
	Child at Risk	RI	4	<b>A</b>	_	+4
	Relief of Custody	CR	4	_	+300.0%	+3
	Family Abuse - Protective Order	FP	3	_	- 500.070	+3
	Temporary Detention Order	TD	3	_	-50.0%	-3
	Emergency Custody Order	EC	) 1	<u> </u>	-50.0%	-3 -1
	Show Cause	SC	1	↔	-30.0%	- [
			1			1
	Violation of Protective Order	PV		_	100.00/	+1
	Capias	CA	0	<u></u>	-100.0%	-1
	Emancipation	EP	0	<u> </u>	-100.0%	-1
	Juvenile Support	JS	0	<u></u>	-100.0%	-1
	Mental Commitment	MC	0		-100.0%	-1
	Qualified Residential Treatment	QR	0		-100.0%	-1
	Total		1,566	<b>A</b>	21.8%	+280
	GRAND TOTAL		2,721	<b>A</b>	8.3%	+209

<sup>\*</sup> Compared to same time period as previous year

<sup>\*\*</sup> Case Type Categories are defined in the 2017 Virginia Judicial Workload Assessment

The data reported reflect the case management system. The case types reported may not necessitate judicial involvement.

January 2024 thru December 2024 Dispositions (Compared to January 2023 thru December 2023)

**Fauquier** District: 20 FIPS: 061

**Dispositions by Major Case Category\*\*** 

Summary	Change	% Change	Absolute Change
521	<b>A</b>	-6.3%	-35
163	<b>A</b>	+59.8%	+61
21	<b>A</b>	+10.5%	+2
907	<b>A</b>	+19.2%	+146
211	<b>A</b>	+15.9%	+29
8	▼	-38.5%	-5
5	▼	-50.0%	-5
223	<b>A</b>	+7.7%	+16
180	<b>A</b>	+5.9%	+10
352	<b>A</b>	-3.0%	-11
130	<b>A</b>	+0.8%	+1
2,721	<b>A</b>	8.3%	+209
	21 907 211 8 5 223 180 352 130	163	163

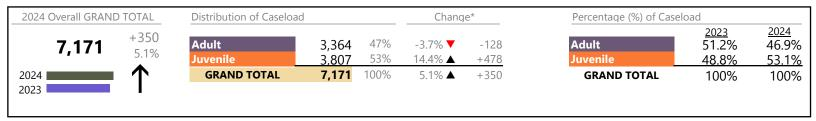
 $<sup>\</sup>ensuremath{^{*}}$  Compared to same time period as previous year

<sup>\*\*</sup> Case Type Categories are defined in the 2017 Virginia Judicial Workload Assessment

Loudoun

January 2024 thru December 2024 Dispositions (Compared to January 2023 thru December 2023)

District: 20 FIPS: 107



## **Dispositions by Division & Code**

Division	Case Type Description (	Code	Summary	Change	% Change	Absolute Change
		СМ	814	▼	-3.8%	-32
Adult	Civil Support	VS	557	· ▼	-8.2%	-50
	Show Cause	SC	524	<b>A</b>	+1.9%	+10
	Other	ОТ	498	▼	-10.6%	-59
	Felony	CF	321	<b>A</b>	+9.2%	+27
	Family Abuse - Protective Order	FP	299	▼	-12.6%	-43
	Capias	CA	210	▼	+6.6%	+13
	Motion - Protective Order	MP	60	<b>A</b>	+13.2%	+7
	Violation of Protective Order	PV	46		+187.5%	+30
	Remand Support	RS	25	▼	-52.8%	-28
	Non-Family Abuse Protective Order	AP	8	▼	-33.3%	-4
	Restricted License for Non-Support	SL	2	<b>A</b>	+100.0%	+1
	Total		3,364	▼	-3.7%	-128
Juvenile	Custody Visitation	CV	1,709	<b>A</b>	+8.5%	+134
Javenne		DM	705	<b>A</b>	+47.2%	+226
	Traffic	T	689	▼	-2.0%	-14
	Felony	DF	218	<b>A</b>	+53.5%	+76
		MC	48	<b>A</b>	+50.0%	+16
		TD	44	▼	-2.2%	-1
	Foster Care Review	FC	43	<b>A</b>	+79.2%	+19
	, 3	PH	32	▼	-8.6%	-3
	Status	ST	32	<b>A</b>	+23.1%	+6
	Terminate Parental Rights	TP	32	<b>A</b>	+146.2%	+19
	· · · · · · · · · · · · · · · · · · ·	AN	30	<b>A</b>	+25.0%	+6
	Remand Visitation	RV	29	▼	-31.0%	-13
	Remand Custody	RC	28	▼	-33.3%	-14
	Initial Foster Care	IF	26	<u> </u>	+160.0%	+16
	Paternity	PT	23	▼	-14.8%	-4
	Show Cause	SC	20	<b>A</b>	+5.3%	+1
	Truancy	TR	20	<b>A</b>	+566.7%	+17
		MP	19	<b>A</b>	+280.0%	+14
	Emergency Custody Order	EC	16	$\leftrightarrow$		-
	Child In Need of Services	CS	12		+71.4%	+5
	Non-Family Abuse Protective Order	AP	12	▼	-55.6%	-15
	Capias	CA	10	<b>V</b>	-9.1%	-1
	Voluntary Continuing Services and Support Agreem		4		+100.0%	+2
	Civil Violation	CI	2	▼	-71.4%	-5
	Relief of Custody	CR	2	<b>A</b>	+100.0%	+1
	Family Abuse - Protective Order	FP	1	↔	66 = 01	-
	Other	ОТ	1	▼	-66.7%	-2
	Entrustment	ET	0	▼	-100.0%	-4
	Qualified Residential Treatment	QR	0	<u> </u>	-100.0%	-4
	Total		3,807		14.4%	+478
	GRAND TOTAL		7,171	<b>A</b>	5.1%	+350

<sup>\*</sup> Compared to same time period as previous year

<sup>\*\*</sup> Case Type Categories are defined in the 2017 Virginia Judicial Workload Assessment

January 2024 thru December 2024 Dispositions (Compared to January 2023 thru December 2023)

**Loudoun**District: 20 FIPS: 107


Dispositions by Major Case Category**				
Category	Summary	Change	% Change	Absolute Change
Adult Criminal	1,717	<b>A</b>	+1.4%	+23
Child Dependency	169	<b>A</b>	+44.4%	+52
Child in Need of Services/Supervision	32	<b>A</b>	+220.0%	+22
Custody and Visitation	1,732	▼	+8.1%	+130
Delinquency	953	<b>A</b>	+46.4%	+302
Juvenile Miscellaneous	32	<b>A</b>	+23.1%	+6
New to Workload Study	2	▼	-71.4%	-5
Other	689	▼	-12.8%	-101
Protective Orders	399	<b>A</b>	-9.3%	-41
Support	757	<b>A</b>	-3.1%	-24
Traffic	689	▼	-2.0%	-14
GRAND TOTAL	7,171		5.1%	+350

<sup>\*</sup> Compared to same time period as previous year

<sup>\*\*</sup> Case Type Categories are defined in the 2017 Virginia Judicial Workload Assessment

January 2024 thru December 2024 Dispositions (Compared to January 2023 thru December 2023)

Rappahannock
District: 20 FIPS: 157



## **Dispositions by Division & Code**

Division	Case Type Description	Code	Summary	Change	% Change	Absolute Change
Adult	Civil Support	VS	29	<b>A</b>	+61.1%	+11
Adult	Misdemeanor	CM	26	▼	-36.6%	-15
	Felony	CF	17	▼	-19.0%	-4
	Other	OT	17	▼	-37.0%	-10
	Show Cause	SC	15	<b>A</b>	-21.1%	-4
	Family Abuse - Protective Order	FP	7	▼	-22.2%	-2
	Capias	CA	3	▼	-25.0%	-1
	Remand Support	RS	3	<b>A</b>	+50.0%	+1
	Motion - Protective Order	MP	2	<b>A</b>	-	+2
	Non-Family Abuse Protective Order	AP	1	▼	-50.0%	-1
	Violation of Protective Order	PV	1	$\leftrightarrow$		-
	Protective Order	PC	0	▼	-100.0%	-1
	Total		121	▼	-16.6%	-24
Juvenile	Custody Visitation	CV	90	▼	-17.4%	-19
Juvernie	Traffic	T	41	<b>A</b>	+173.3%	+26
	Misdemeanor	DM	35	<b>A</b>	+66.7%	+14
	Remand Custody	RC	6	<b>A</b>	+200.0%	+4
	Remand Visitation	RV	6	<b>A</b>	+200.0%	+4
	Felony	DF	3	▼	-25.0%	-1
	Initial Foster Care	IF	3	<b>A</b>	-	+3
	Child at Risk	RI	2	<b>A</b>	-	+2
	Child In Need of Services	CS	2	<b>A</b>	+100.0%	+1
	Status	ST	2			-
	Civil Violation	CI	1	<b>A</b>	-	+1
	Foster Care Review	FC	1	$\leftrightarrow$		-
	Non-Family Abuse Protective Order	AP	1	<b>A</b>	-	+1
	Show Cause	SC	0	▼	-100.0%	-1
	Special Immigrant Juvenile Status	SI	0	▼	-100.0%	-2
	Total		193	<b>A</b>	20.6%	+33
GRAND TOTAL						

# **Dispositions by Major Case Category\*\***

Summary	Change	% Change	Absolute Change
56	▼	-34.9%	-30
6	<b>A</b>	+500.0%	+5
2	<b>A</b>	+100.0%	+1
90	▼	-17.4%	-19
38	▼	+46.2%	+12
2	<b>A</b>		0
1	<b>A</b>	-50.0%	-1
32	<b>A</b>	-3.0%	-1
11	<b>A</b>		0
35	<b>A</b>	+84.2%	+16
41	<b>A</b>	+173.3%	+26
314	<b>A</b>	3.0%	+9
	56 6 2 90 38 2 1 32 11 35 41	56	56

<sup>\*</sup> Compared to same time period as previous year

<sup>\*\*</sup> Case Type Categories are defined in the 2017 Virginia Judicial Workload Assessment

The data reported reflect the case management system. The case types reported may not necessitate judicial involvement.

January 2024 thru December 2024 Dispositions (Compared to January 2023 thru December 2023)

Rappahannock
District: 20 FIPS: 157

<sup>\*</sup> Compared to same time period as previous year

January 2024 thru December 2024 Dispositions (Compared to January 2023 thru December 2023)

District: 21 FIPS: 089

2024 Overall GRAND TOTAL Distribution of Caseload Change\* Percentage (%) of Caseload 2023 51.1% 2024 -23 Adult 47% Adult 46.7% 3,927 1,835 -9.0% **T** -182 -0.6% Juvenile Juvenile 53.3% 2,092 53% 8.2% +159 48.9% **GRAND TOTAL GRAND TOTAL** 2024 3,927 100% -0.6% **T** -23 100% 100% 2023

## **Dispositions by Division & Code**

Misdemeanor	Division	Case Type Description	Code	Summary	Change	% Change	Absolute Change
Misdemeanor	۸ طبیا <del>د</del>	Civil Support	VS	425	▼	-20.3%	-108
Show Cause   SC   341   V	Adult		CM		<b>A</b>		+8
Other Capias         CA         142 V -14.3% -2.6         -16.3% -4.6         -16.2 V -1.1.4% -2.6         -16.3% -4.6         -16.2 M -2.6         -17.3% -1.2         -19.36         V -1.2.3% -1.2.3% -1.9         -19.2% -1.2.3% -1.9         -19.2% -1.2.3% -1.9         -19.2% -1.2.3% -1.9         -19.2% -1.2.3% -1.9         -19.2% -1.2.3% -1.9         -19.2% -1.2.3% -1.9         -19.2% -1.2.3% -1.9         -19.2% -1.2.3% -1.2         -19.2% -1.2         -19.2% -1.2         -19.2% -1.2         -19.2% -1.2         -19.2% -1.2         -19.2% -1.2         -19.2% -1.2         -19.2% -1.2         -19.2% -1.2         -19.2%		Show Cause	SC		▼	-9.8%	-37
Family Abuse - Protective Order		Other	OT		▼	-16.3%	-46
Felony			CA		▼	-1.4%	-2
Motion - Protective Order		Family Abuse - Protective Order	FP	136	▼	-12.3%	-19
Violation of Protective Order		Felony	CF		<b>A</b>	+1.6%	+2
Protective Order   PC   10   +		Motion - Protective Order	MP	28	$\leftrightarrow$		-
Non-Family Abuse Protective Order		Violation of Protective Order	PV	12	<b>A</b>	+33.3%	+3
Restricted License for Non-Support   RS   Remand Support   RS   RS   RS   RS   RS   RS   RS   R			PC	10	$\leftrightarrow$		-
Remand Support   RS   6			AP	7	<b>A</b>	+133.3%	+4
Total			SL	7	<b>A</b>	-	+7
Total			RS		<b>A</b>	+200.0%	+4
Custody Visitation		Bond Forfeiture	BF			-	+2
Misdemeanor Abuse and Neglect AN Abuse Alve Abuse Abuse Alve Abuse Abuse and Neglect An Abuse and Neglect An Abuse Alve Abuse		Total		1,835	▼	-9.0%	
Misterniearor	luvenile	Custody Visitation	CV	1,361	<b>A</b>		+2
Status	Javenne	Misdemeanor	DM	113	<b>A</b>		
Permanency Planning		Abuse and Neglect	AN		<b>A</b>		
Paternity			ST		<b>A</b>		+23
Traffic			PH		<b>A</b>		+16
Foster Care Review			PT		▼		-6
Felony			Т		<b>A</b>		+20
Initial Foster Care		Foster Care Review	FC		<b>A</b>		+12
Temporary Detention Order			DF		<b>A</b>	+43.3%	+13
Terminate Parental Rights   TP   25					$\leftrightarrow$		-
Remand Custody   RC   11					<b>A</b>		+22
Remand Visitation   RV   11							
Emergency Custody Order		•			<b>A</b>		
Relief of Custody   CR   9   V -40.0%   -6					<b>A</b>		
Special Immigrant Juvenile Status   SI							
Capias       CA       3       ▲       -       +3         Non-Family Abuse Protective Order       AP       3       →       -72.7%       -8         Truancy       TR       3       ▼       -72.7%       -8         Child In Need of Services       CS       2       ▼       -66.7%       -4         Juvenile Support       JS       2       ▲       -       +2         Motion - Protective Order       MP       2       ▼       -75.0%       -6         Emancipation       EP       1       ▲       -       +1         Family Abuse - Protective Order       FP       1       ▲       -       +1         Mental Commitment       MC       1       →       -       +1         Mental Commitment       MC       1       →       -       +1         Show Cause       SC       1       A       -       +1         Child at Risk       RI       0       ▼       -100.0%       -1         Qualified Residential Treatment       QR       0       ▼       -100.0%       -2         Total       2,092       A       8.2%       +159					▼		
Non-Family Abuse Protective Order   AP   3						+166.7%	
Truancy       TR       3       ▼       -72.7%       -8         Child In Need of Services       CS       2       ▼       -66.7%       -4         Juvenile Support       JS       2       ▲       -       +2         Motion - Protective Order       MP       2       ▼       -75.0%       -6         Emancipation       EP       1       ▲       -       +1         Family Abuse - Protective Order       FP       1       ▲       -       +1         Mental Commitment       MC       1       ♥       -       +1         Mental Commitment       MC       1       ▼       -50.0%       -1         Show Cause       SC       1       ▲       -       +1         Show Cause       SC       1       ▲       -       +1         Child at Risk       RI       0       ▼       -100.0%       -1         Qualified Residential Treatment       QR       0       ▼       -100.0%       -1         Voluntary Continuing Services and Support Agreen VA       0       ▼       -100.0%       -2         Total       2,092       ▲       8.2%       +159				3		-	+3
Child In Need of Services       CS       2       ▼       -66.7%       -4         Juvenile Support       JS       2       ▲        +2         Motion - Protective Order       MP       2       ▼       -75.0%       -6         Emancipation       EP       1       ▲       -       +1         Family Abuse - Protective Order       FP       1       ▲       -       +1         Mental Commitment       MC       1       ♥       -       +1         Mental Commitment       MC       1       ▼       -50.0%       -1         Show Cause       SC       1       ▲       -       +1         Child at Risk       RI       0       ▼       -100.0%       -1         Qualified Residential Treatment       QR       0       ▼       -100.0%       -1         Voluntary Continuing Services and Support Agreen VA       0       ▼       -100.0%       -2         Total       2,092       ▲       8.2%       +159							-
Juvenile Support   JS   2					•		
Motion - Protective Order         MP         2         ▼         -75.0%         -6           Emancipation         EP         1         ▲         -         +1           Family Abuse - Protective Order         FP         1         ▲         -         +1           Mental Commitment         MC         1         ♥         -         -         +1           Other         OT         1         ▼         -50.0%         -1           Show Cause         SC         1         ▲         -         +1           Child at Risk         RI         0         ▼         -100.0%         -1           Qualified Residential Treatment         QR         0         ▼         -100.0%         -1           Voluntary Continuing Services and Support Agreen VA         0         ▼         -100.0%         -2           Total         2,092         ▲         8.2%         +159				2	•	-66.7%	
Emancipation					<u> </u>	-	
Family Abuse - Protective Order       FP       1       ▲       -       +1         Mental Commitment       MC       1       ↔       -       -         Other       OT       1       ▼       -50.0%       -1         Show Cause       SC       1       ▲       -       +1         Child at Risk       RI       0       ▼       -100.0%       -1         Qualified Residential Treatment       QR       0       ▼       -100.0%       -1         Voluntary Continuing Services and Support Agreen VA       0       ▼       -100.0%       -2         Total       2,092       ▲       8.2%       +159					•	-/5.0%	
Mental Commitment         MC         1              ←             −50.0%             ←1				1	<b>A</b>	-	
Other         OT         1         ▼         -50.0%         -1           Show Cause         SC         1         ▲         -         +1           Child at Risk         RI         0         ▼         -100.0%         -1           Qualified Residential Treatment         QR         0         ▼         -100.0%         -1           Voluntary Continuing Services and Support Agreen VA         0         ▼         -100.0%         -2           Total         2,092         ▲         8.2%         +159				1	<b>A</b>	-	+1
Show Cause         SC         1         ▲         -         +1           Child at Risk         RI         0         ▼         -100.0%         -1           Qualified Residential Treatment         QR         0         ▼         -100.0%         -1           Voluntary Continuing Services and Support Agreen VA         0         ▼         -100.0%         -2           Total         2,092         ▲         8.2%         +159				1		50.00/	-
Child at Risk         RI         0         ▼         -100.0%         -1           Qualified Residential Treatment         QR         0         ▼         -100.0%         -1           Voluntary Continuing Services and Support Agreen VA         0         ▼         -100.0%         -2           Total         2,092         ▲         8.2%         +159				1	•	-50.0%	
Qualified Residential Treatment         QR         0         ▼         -100.0%         -1           Voluntary Continuing Services and Support Agreen VA         0         ▼         -100.0%         -2           Total         2,092         ▲         8.2%         +159				1		-	
Voluntary Continuing Services and Support Agreen VA     0     ▼     -100.0%     -2       Total     2,092     ▲     8.2%     +159				0	<u>*</u>		
Total <b>2,092</b> ▲ 8.2% +159				0	<b>▼</b>		
700			ort Agreen VA	0	<b>V</b>		
<i>GRAND TOTAL</i> 3,927 ▼ -0.6% -23		Total		2,092		8.2%	+159
		GRAND TOTAL		3,927	▼	-0.6%	-23

<sup>\*</sup> Compared to same time period as previous year

<sup>\*\*</sup> Case Type Categories are defined in the 2017 Virginia Judicial Workload Assessment

January 2024 thru December 2024 Dispositions (Compared to January 2023 thru December 2023)

Henry
District: 21 FIPS: 089

Dispositions by Major Case Category**				
Category	Summary	Change	% Change	Absolute Change
Adult Criminal	827	<b>A</b>	+2.9%	+23
Child Dependency	285	▼	+20.8%	+49
Child in Need of Services/Supervision	5	▼	-70.6%	-12
Custody and Visitation	1,425	▼	-0.3%	-4
Delinquency	160	<b>A</b>	+33.3%	+40
Juvenile Miscellaneous	70	<b>A</b>	+52.2%	+24
New to Workload Study	8	<b>A</b>	+166.7%	+5
Other	311	<b>A</b>	-0.6%	-2
Protective Orders	177	<b>A</b>	-10.2%	-20
Support	596	<b>A</b>	-19.7%	-146
Traffic	63	<b>A</b>	+46.5%	+20
GRAND TOTAL	3,927	▼	-0.6%	-23


<sup>\*</sup> Compared to same time period as previous year

<sup>\*\*</sup> Case Type Categories are defined in the 2017 Virginia Judicial Workload Assessment

Martinsville

January 2024 thru December 2024 Dispositions (Compared to January 2023 thru December 2023)

District: 21 FIPS: 690



## **Dispositions by Division & Code**

Division	Case Type Description	Code	Summary	Change	% Change	Absolute Change
Adult	Show Cause	SC	145	▼	-27.9%	-56
Aduit	Civil Support	VS	135	▼	-36.3%	-77
	Misdemeanor	CM	119	▼	-4.8%	-6
	Other	ОТ	97	<b>A</b>	+3.2%	+3
	Family Abuse - Protective Order	FP	31	▼	-18.4%	-7
	Capias	CA	25	▼	-55.4%	-31
	Felony	CF	21		-72.0%	-54
	Motion - Protective Order	MP	5	<b>A</b>	+25.0%	+1
	Violation of Protective Order	PV	5	<b>A</b>	+25.0%	+1
	Restricted License for Non-Support	SL	3		+50.0%	+1
	Protective Order	PC	1	<b>A</b>	-	+1
	Non-Family Abuse Protective Order	AP	0	▼	-100.0%	-2
	Remand Support	RS	0	▼	-100.0%	-1
	Total		587	▼	-27.9%	-227
Juvenile	Custody Visitation	CV	339	<b>A</b>	+6.6%	+21
Javenne	Misdemeanor	DM	62	<b>A</b>	+87.9%	+29
	Felony	DF	39	<b>A</b>	+225.0%	+27
	Traffic	Т	34	<b>A</b>	+13.3%	+4
	Child at Risk	RI	13	<b>A</b>	+8.3%	+1
	Paternity	PT	13	<b>A</b>	+62.5%	+5
	Temporary Detention Order	TD	13	<b>A</b>	+44.4%	+4
	Permanency Planning	PH	12	▼	-14.3%	-2
	Truancy	TR	12	<b>A</b>	+50.0%	+4
	Emergency Custody Order	EC	11	<b>A</b>	+120.0%	+6
	Remand Visitation	RV	9	▼	-10.0%	-1
	Abuse and Neglect	AN	7	▼	-36.4%	-4
	Remand Custody	RC	7	▼	-36.4%	-4
	Capias	CA	3	<b>A</b>	+50.0%	+1
	Foster Care Review	FC	3	▼	-40.0%	-2
	Initial Foster Care	IF	3	<b>A</b>	+50.0%	+1
	Motion - Protective Order	MP	3	<b>A</b>	-	+3
	Relief of Custody	CR	3	<b>V</b>	-25.0%	-1
	Child In Need of Services	CS	2	<b>A</b>	+100.0%	+1
	Civil Violation	CI	2	▼	-33.3%	-1
	Special Immigrant Juvenile Status	SI	1	<b>A</b>	-	+1
	Status	ST	1	<b>A</b>	-	+1
	Terminate Parental Rights	TP	1	<b>A</b>	-	+1
	Voluntary Continuing Services and Supp	_	1	▼	-50.0%	-1
	Qualified Residential Treatment	QR	0	<u>▼</u>	-100.0%	-1
	Total		594	<b>A</b>	18.6%	+93
	GRAND TOTAL		1,181	▼	-10.2%	-134
	·					

#### **Dispositions by Major Case Category\*\***

Category	Summary	Change	% Change	<b>Absolute Change</b>
Adult Criminal	236	<b>A</b>	-34.1%	-122
Child Dependency	43	<b>A</b>	-15.7%	-8
Child in Need of Services/Supervision	14	<b>A</b>	+55.6%	+5

<sup>\*</sup> Compared to same time period as previous year

<sup>\*\*</sup> Case Type Categories are defined in the 2017 Virginia Judicial Workload Assessment

The data reported reflect the case management system. The case types reported may not necessitate judicial involvement.

CPSS - JC	MS CASELOAD	STATISTICS OF TH	E JUVENILE & DOMESTIC REL	ATIONS DISTRICT COURTS
-----------	-------------	------------------	---------------------------	------------------------

January 2024 thru December 2024 Dispositions (Compared to January 2023 thru December 2023)

Martinsville
District: 21 FIPS: 690

Custody and Visitation	352	<b>A</b>	+8.0%	+26
Delinquency	104	<b>A</b>	+121.3%	+57
Juvenile Miscellaneous	1	<b>A</b>	-	+1
New to Workload Study	3	<b>A</b>		0
Other	137	<b>A</b>	+5.4%	+7
Protective Orders	39	<b>_</b>	-11.4%	-5
Support	218	▼	-31.2%	-99
Traffic	34	<b>A</b>	+13.3%	+4
GRAND TOTAL	1,181	▼	-10.2%	-134


<sup>\*</sup> Compared to same time period as previous year

<sup>\*\*</sup> Case Type Categories are defined in the 2017 Virginia Judicial Workload Assessment

January 2024 thru December 2024 Dispositions (Compared to January 2023 thru December 2023)

Patrick

District: 21 FIPS: 141



## **Dispositions by Division & Code**

Division	Case Type Description	Code	Summary	Change	% Change	<b>Absolute Change</b>
Adult	Civil Support	VS	128	<b>A</b>	+16.4%	+18
Adult	Misdemeanor	CM	117	<b>A</b>	+23.2%	+22
	Show Cause	SC	98	<b>A</b>	+32.4%	+24
	Other	ОТ	64	<b>A</b>	+60.0%	+24
	Felony	CF	63	<b>A</b>	+26.0%	+13
	Family Abuse - Protective Order	FP	51	▼	-1.9%	-1
	Motion - Protective Order	MP	16	<b>A</b>	+23.1%	+3
	Capias	CA	15	▼	-34.8%	-8
	Remand Support	RS	8	<b>A</b>	+60.0%	+3
	Non-Family Abuse Protective Order	AP	2	▼	-33.3%	-1
	Restricted License for Non-Support	SL	0	▼	-100.0%	-2
	Total		562	<b>A</b>	20.3%	+95
Juvenile	Custody Visitation	CV	427	<b>A</b>	+12.4%	+47
Juvernie	Abuse and Neglect	AN	90	<b>A</b>	+25.0%	+18
	Permanency Planning	PH	62	<b>A</b>	+72.2%	+26
	Foster Care Review	FC	30	<b>A</b>	+25.0%	+6
	Terminate Parental Rights	TP	25	<b>A</b>	+525.0%	+21
	Initial Foster Care	IF	22	▼	-4.3%	-1
	Remand Custody	RC	19	<b>A</b>	+35.7%	+5
	Misdemeanor	DM	18	<b>A</b>	+12.5%	+2
	Remand Visitation	RV	18	<b>A</b>	+50.0%	+6
	Traffic	T	18	<b>A</b>	+20.0%	+3
	Paternity	PT	15	▼	-21.1%	-4
	Motion - Protective Order	MP	5	<b>A</b>	+150.0%	+3
	Felony	DF	4	▼	-81.0%	-17
	Non-Family Abuse Protective Order	AP	3	$\Leftrightarrow$		-
	Child In Need of Services	CS	2	<b>A</b>	+100.0%	+1
	Status	ST	2	<b>A</b>	-	+2
	Temporary Detention Order	TD	2	$\leftrightarrow$		-
	Voluntary Continuing Services and Suppor		2	<b>A</b>	-	+2
	Capias	CA	1	<b>A</b>	-	+1
	Emergency Custody Order	EC	1	▼	-50.0%	-1
	Family Abuse - Protective Order	FP	1	<b>A</b>	-	+1
	Relief of Custody	CR	1	$\leftrightarrow$		-
	Show Cause	SC	1	<b>A</b>	-	+1
	Child at Risk	RI	0	▼	-100.0%	-1
	Truancy	TR	0	▼	-100.0%	-2
	Total		769	<b>A</b>	18.3%	+119
	GRAND TOTAL		1,331	<b>A</b>	19.2%	+214

## **Dispositions by Major Case Category\*\***

Category	Summary	Change	% Change	<b>Absolute Change</b>
Adult Criminal	262	<b>A</b>	+24.2%	+51
Child Dependency	232	<b>A</b>	+44.1%	+71
Child in Need of Services/Supervision	2	$\leftrightarrow$	-33.3%	-1
Custody and Visitation	442	▼	+10.8%	+43
Delinquency	24	<b>A</b>	-35.1%	-13

<sup>\*</sup> Compared to same time period as previous year

<sup>\*\*</sup> Case Type Categories are defined in the 2017 Virginia Judicial Workload Assessment

The data reported reflect the case management system. The case types reported may not necessitate judicial involvement.

January 2024 thru December 2024 Dispositions (Compared to January 2023 thru December 2023)

District: 21 FIPS: 141

**Patrick** 

Juvenile Miscellaneous	2	<b>A</b>	-	+2
Other	112	<b>A</b>	+49.3%	+37
Protective Orders	78	<b>A</b>	+6.8%	+5
Support	159	▼	+11.2%	+16
Traffic	18	<b>A</b>	+20.0%	+3
GRAND TOTAL	1,331	<b>A</b>	19.2%	+214

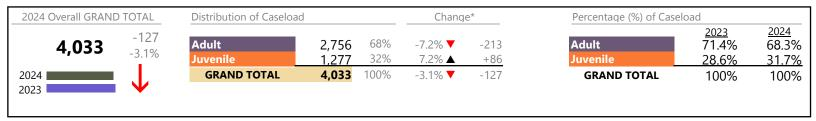
<sup>\*</sup> Compared to same time period as previous year

<sup>\*\*</sup> Case Type Categories are defined in the 2017 Virginia Judicial Workload Assessment

Danville

January 2024 thru December 2024 Dispositions (Compared to January 2023 thru December 2023)

District: 22 FIPS: 590



# **Dispositions by Division & Code**

Division	Case Type Description	Code	Summary	Change	% Change	Absolute Change
Adult	Misdemeanor	CM	673	▼	-11.1%	-84
Addit	Other	ОТ	568	<b>A</b>	+1.2%	+7
	Capias	CA	440	▼	-2.0%	-9
	Show Cause	SC	419	▼	-17.2%	-87
	Civil Support	VS	363	▼	-9.3%	-37
	Felony	CF	136	▼	-1.4%	-2
	Family Abuse - Protective Order	FP	135	<b>A</b>	+4.7%	+6
	Non-Family Abuse Protective Order	AP	10	▼	-37.5%	-6
	Motion - Protective Order	MP	7	$\leftrightarrow$		-
	Violation of Protective Order	PV	4	$\leftrightarrow$		
	Remand Support	RS	1	<b>A</b>	-	+1
	Restricted License for Non-Support	SL	0	▼	-100.0%	-2
	Total		2,756	▼	-7.2%	-213
Juvenile	Custody Visitation	CV	531	$\leftrightarrow$		-
Juvenne	Misdemeanor	DM	229	<b>A</b>	+1.3%	+3
	Felony	DF	121	<b>A</b>	+23.5%	+23
	Truancy	TR	113	<b>A</b>	+63.8%	+44
	Status	ST	75	▼	+1.4%	+1
	Permanency Planning	PH	31	▼	-13.9%	-5
	Foster Care Review	FC	26	<b>A</b>	+4.0%	+1
	Abuse and Neglect	AN	21	<b>A</b>	+600.0%	+18
	Paternity	PT	21	<b>A</b>	+5.0%	+1
	Traffic	Т	21	▼	-19.2%	-5
	Child In Need of Services	CS	16	<b>A</b>	+6.7%	+1
	Initial Foster Care	IF	15	<b>A</b>	+25.0%	+3
	Non-Family Abuse Protective Order	AP	13	<b>A</b>	+85.7%	+6
	Mental Commitment	MC	7	▼	-30.0%	-3
	Other	ОТ	7	<b>A</b>	-	+7
	Temporary Detention Order	TD	6	▼	-25.0%	-2
	Terminate Parental Rights	TP	6	▼	-53.8%	-7
	Voluntary Continuing Services and Suppor	rt Agreen VA	6	<b>A</b>	+20.0%	+1
	Civil Violation	CI	4	<b>A</b>	+33.3%	+1
	Entrustment	ET	3	<b>A</b>	+200.0%	+2
	Emergency Custody Order	EC	2	▼	-60.0%	-3
	Emancipation	EP	1	<b>A</b>	-	+1
	Family Abuse - Protective Order	FP	1	▼	-50.0%	-1
	Special Immigrant Juvenile Status	SI	1	$\Leftrightarrow$		-
	Relief of Custody	CR	Ö	▼	-100.0%	-1
	Total		1,277	<b>A</b>	7.2%	+86
	-					-127

### **Dispositions by Major Case Category\*\***

Category	Summary	Change	% Change	Absolute Change
Adult Criminal	1,546	▼	-10.1%	-174
Child Dependency	108	<b>A</b>	+12.5%	+12
Child in Need of Services/Supervision	129	<b>A</b>	+53.6%	+45
Custody and Visitation	552	<b>A</b>	+0.2%	+1

<sup>\*</sup> Compared to same time period as previous year

<sup>\*\*</sup> Case Type Categories are defined in the 2017 Virginia Judicial Workload Assessment

The data reported reflect the case management system. The case types reported may not necessitate judicial involvement.

January 2024 thru December 2024 Dispositions (Compared to January 2023 thru December 2023)

**Danville**District: 22 FIPS: 590

Delinquency	350	<b>A</b>	+8.0%	+26
Juvenile Miscellaneous	76	<b>A</b>	+2.7%	+2
New to Workload Study	5	<b>A</b>	+25.0%	+1
Other	591	<b>A</b>	+1.2%	+7
Protective Orders	166	<b>A</b>	+3.1%	+5
Support	489	▼	-8.8%	-47
Traffic	21	▼	-19.2%	-5
GRAND TOTAL	4,033	▼	-3.1%	-127

<sup>\*</sup> Compared to same time period as previous year

<sup>\*\*</sup> Case Type Categories are defined in the 2017 Virginia Judicial Workload Assessment

January 2024 thru December 2024 Dispositions (Compared to January 2023 thru December 2023)

Franklin County
District: 22 FIPS: 067



# **Dispositions by Division & Code**

Adult  Civil Support Misdemeanor Other Show Cause Family Abuse - Protective Order Capias Felony Non-Family Abuse Protective Order	VS CM OT SC FP CA CF AP MP PV RS SL BF	387 339 258 228 123 68 43 31 18 14 6 2 0 <b>1,517</b>	A	+9.0% +10.8% -4.1% +2.2% +29.5% -12.8% -23.2% -60.8% -33.3% +180.0% -71.4% +100.0% -100.0%	+32 +33 -11 +5 +28 -10 -13 -48 -9 +9 -15 +1
Misdemeanor Other Show Cause Family Abuse - Protective Order Capias Felony	OT SC FP CA CF AP MP PV RS SL BF	339 258 228 123 68 43 31 18 14 6 2	\ \ \ \ \ \ \ \ \ \ \ \ \ \ \ \ \ \ \	-4.1% +2.2% +29.5% -12.8% -23.2% -60.8% -33.3% +180.0% -71.4% +100.0% -100.0%	-11 +5 +28 -10 -13 -48 -9 +9 -15 +1
Show Cause Family Abuse - Protective Order Capias Felony	SC FP CA CF AP MP PV RS SL BF	258 228 123 68 43 31 18 14 6 2 0	<b>A V V A V A</b>	+2.2% +29.5% -12.8% -23.2% -60.8% -33.3% +180.0% -71.4% +100.0% -100.0%	+5 +28 -10 -13 -48 -9 +9 -15 +1
Family Abuse - Protective Order Capias Felony	FP CA CF AP MP PV RS SL BF	228 123 68 43 31 18 14 6 2 0	<b>A V V A V A</b>	+29.5% -12.8% -23.2% -60.8% -33.3% +180.0% -71.4% +100.0% -100.0%	+28 -10 -13 -48 -9 +9 -15 +1
Capias Felony	CA CF AP MP PV RS SL BF	123 68 43 31 18 14 6 2 0	\ \ \ \ \ \ \ \ \ \ \ \ \ \ \ \ \ \ \	-12.8% -23.2% -60.8% -33.3% +180.0% -71.4% +100.0% -100.0%	-10 -13 -48 -9 +9 -15 +1
Felony	CF AP MP PV RS SL BF	68 43 31 18 14 6 2 0	\ \ \ \ \ \ \ \ \ \ \ \ \ \ \ \ \ \ \	-23.2% -60.8% -33.3% +180.0% -71.4% +100.0% -100.0%	-13 -48 -9 +9 -15 +1
Felony	AP MP PV RS SL BF	43 31 18 14 6 2 0	\ \ \ \ \ \ \ \ \ \ \ \ \ \ \ \ \ \ \	-60.8% -33.3% +180.0% -71.4% +100.0% -100.0%	-48 -9 +9 -15 +1 -1
	MP PV RS SL BF	31 18 14 6 2 0 <b>1,517</b>	<b>X X X X X X X X X X</b>	-60.8% -33.3% +180.0% -71.4% +100.0% -100.0%	-9 +9 -15 +1 -1
	PV RS SL BF	18 14 6 2 0 <b>1,517</b>	<b>A V A</b>	+180.0% -71.4% +100.0% -100.0%	+9 -15 +1 -1
Motion - Protective Order	RS SL BF	14 6 2 0 <b>1,517</b>	<b>V</b>	-71.4% +100.0% -100.0%	-15 +1 -1
Violation of Protective Order	SL BF	6 2 0 <b>1,517</b>	<b>V</b>	+100.0% -100.0% <b>0.1%</b>	+1 -1
Remand Support	CV	2 0 <b>1,517</b>	<b>V</b>	+100.0% -100.0% <b>0.1%</b>	+1 -1
Restricted License for Non-Support	CV	0 <b>1,517</b>	<b>A</b>	-100.0% <b>0.1%</b>	
Bond Forfeiture		· · · · · · · · · · · · · · · · · · ·	· · · · · · · · · · · · · · · · · · ·		+1
Total		1 189			
Juvenile Custody Visitation	DM	1,100	<b>V</b>	-3.0%	-37
Misdemeanor		332	<b>A</b>	+17.7%	+50
Abuse and Neglect	AN	148	▼	-2.0%	-3
Status	ST	67	<b>A</b>	-17.3%	-14
Traffic	Т	62	▼	-1.6%	-1
Felony	DF	60	<b>A</b>	+1.7%	+1
Motion - Protective Order	MP	59	<b>A</b>	+18.0%	+9
Permanency Planning	PH	59	<b>A</b>	+25.5%	+12
Child In Need of Services	CS	48	▼	-9.4%	-5
Foster Care Review	FC	46	▼	-28.1%	-18
Remand Visitation	RV	36	<b>V</b>	-48.6%	-34
Remand Custody	RC	34	▼	-59.0%	-49
Truancy	TR	28	<b>▼</b>	-3.4%	-1
Initial Foster Care	IF	23	<b>▼</b>	-32.4%	-11
Paternity	PT	13	<b>▼</b>	-55.2%	-16
Relief of Custody	CR	13	<u> </u>	+550.0%	+11
Terminate Parental Rights	TP	11	<u>−</u>	-21.4%	-3
Entrustment	ET	7	<u> </u>	+16.7%	+1
Non-Family Abuse Protective Order	AP	5	<u>−</u>	-28.6%	-2
Civil Violation	CI	4	<u>.</u>	+33.3%	+1
Voluntary Continuing Services and Support Agre		2	_	-66.7%	-4
Capias	CA	1	▼	-50.0%	-1
Special Immigrant Juvenile Status	SI	1	À	-	+1
Emergency Custody Order	EC	0	<b>-</b>	-100.0%	-2
Mental Commitment	MC	0	. · · · · · · · · · · · · · · · · · · ·	-100.0%	-1
Qualified Residential Treatment	QR	0	<u> </u>	-100.0%	-5
Temporary Detention Order	TD	0	Ť	-100.0%	-1
Total	10	2,248	<u>▼</u>	-5.1%	-122
GRAND TOTAL		3,765		-3.1%	-121

<sup>\*</sup> Compared to same time period as previous year

<sup>\*\*</sup> Case Type Categories are defined in the 2017 Virginia Judicial Workload Assessment

January 2024 thru December 2024 Dispositions (Compared to January 2023 thru December 2023)

Franklin County
District: 22 FIPS: 067


Dispositions by Major Case Category**				
Category	Summary	Change	% Change	Absolute Change
Adult Criminal	559	<b>A</b>	-1.9%	-11
Child Dependency	309	<b>A</b>	-6.1%	-20
Child in Need of Services/Supervision	76	▼	-7.3%	-6
Custody and Visitation	1,202	▼	-4.2%	-53
Delinquency	393	▼	+14.6%	+50
Juvenile Miscellaneous	67	<b>A</b>	-17.3%	-14
New to Workload Study	5	<b>A</b>	+66.7%	+2
Other	334	▼	-25.3%	-113
Protective Orders	236	▼	-8.5%	-22
Support	522	<b>A</b>	+14.7%	+67
Traffic	62	▼	-1.6%	-1
GRAND TOTAL	3,765	▼	-3.1%	-121

<sup>\*</sup> Compared to same time period as previous year

<sup>\*\*</sup> Case Type Categories are defined in the 2017 Virginia Judicial Workload Assessment

**Pittsylvania**District: 22 FIPS: 143

January 2024 thru December 2024 Dispositions (Compared to January 2023 thru December 2023)



### **Dispositions by Division & Code**

Division	Case Type Description	Code	Summary	Change	% Change	Absolute Change
Adult	Civil Support	VS	458	<b>A</b>	+11.7%	+48
Addit	Misdemeanor	CM	415	▼	-2.8%	-12
	Other	ОТ	310	<b>A</b>	+10.3%	+29
	Show Cause	SC	270	<b>A</b>	+28.0%	+59
	Family Abuse - Protective Order	FP	137	▼	-5.5%	-8
	Capias	CA	66	<b>A</b>	+34.7%	+17
	Felony	CF	63	<b>A</b>	+10.5%	+6
	Motion - Protective Order	MP	20	<b>A</b>	+17.6%	+3
	Violation of Protective Order	PV	19	<b>A</b>	+533.3%	+16
	Non-Family Abuse Protective Order	AP	15	<b>A</b>	+650.0%	+13
	Violation Family Abuse Protective Order	PS	4	<b>A</b>	+300.0%	+3
	Remand Support	RS	2	▼	-50.0%	-2
	Restricted License for Non-Support	SL	2	<b>A</b>	-	+2
	Total		1,781	<b>A</b>	10.8%	+174
uvenile	Custody Visitation	CV	1,220	▼	-7.2%	-94
uverine	Misdemeanor	DM	108	▼	-8.5%	-10
	Abuse and Neglect	AN	82	<b>A</b>	+57.7%	+30
	Traffic	T	66	▼	-32.7%	-32
	Permanency Planning	PH	54	▼	-6.9%	-4
	Initial Foster Care	IF	43	<b>A</b>	+138.9%	+25
	Foster Care Review	FC	39	<b>A</b>	+18.2%	+6
	Child at Risk	RI	37	<b>A</b>	+32.1%	+9
	Child In Need of Services	CS	37	▼	-11.9%	-5
	Voluntary Continuing Services and Support A	areen VA	35	<b>A</b>	+150.0%	+21
	Felony	DF	30	<b>A</b>	+3.4%	+1
	Status	ST	27	▼	+68.8%	+11
	Paternity	PT	26	<u>.</u>	+36.8%	+7
	Temporary Detention Order	TD	18	_	+28.6%	+4
	Non-Family Abuse Protective Order	AP	12	_	+71.4%	+5
	Relief of Custody	CR	10	_	+233.3%	+7
	Terminate Parental Rights	TP	10	$\leftrightarrow$	1 233.370	-
	Truancy	TR	10	<b>▼</b>	-44.4%	-8
	Emergency Custody Order	EC	5	× ×	+25.0%	+1
	Entrustment	ET	4		+23.070	+4
	Emancipation	EP	2			+2
	Motion - Protective Order	MP		-	-80.0%	-8
	Civil Violation	CI	2		-66.7%	-2
		FP	1	· ·		-2 -1
	Family Abuse - Protective Order		1	•	-50.0%	
	Other Ouglified Residential Treatment	OT	I	_	100.00/	+1
	Qualified Residential Treatment	QR	0		-100.0%	-7
	Remand Custody	RC	0	<u>*</u>	-100.0%	-3
	Remand Visitation	RV	0		-100.0%	-3
	Show Cause Total	SC	0 <b>1,880</b>	▼ ▼	-100.0% <b>-2.4%</b>	-4 <b>-47</b>
			·			
	GRAND TOTAL		3,661	<b>A</b>	3.6%	+127

<sup>\*</sup> Compared to same time period as previous year

<sup>\*\*</sup> Case Type Categories are defined in the 2017 Virginia Judicial Workload Assessment

January 2024 thru December 2024 Dispositions (Compared to January 2023 thru December 2023)

**Pittsylvania**District: 22 FIPS: 143

Dispositions by Major Case Category**				
Category	Summary	Change	% Change	Absolute Change
Adult Criminal	790	<b>A</b>	+14.2%	+98
Child Dependency	314	<b>A</b>	+40.8%	+91
Child in Need of Services/Supervision	47	▼	-21.7%	-13
Custody and Visitation	1,246	<b>A</b>	-6.5%	-87
Delinquency	138	▼	-8.6%	-13
Juvenile Miscellaneous	29	<b>A</b>	+81.3%	+13
New to Workload Study	1	▼	-66.7%	-2
Other	336	<b>A</b>	+8.7%	+27
Protective Orders	187	<b>A</b>	+2.2%	+4
Support	507	<b>A</b>	+8.8%	+41
Traffic	66	▼	-32.7%	-32
GRAND TOTAL	3,661	<b>A</b>	3.6%	+127

<sup>\*</sup> Compared to same time period as previous year

<sup>\*\*</sup> Case Type Categories are defined in the 2017 Virginia Judicial Workload Assessment

Roanoke

January 2024 thru December 2024 Dispositions (Compared to January 2023 thru December 2023)

District: 23 FIPS: 770



### **Dispositions by Division & Code**

	Misdemeanor Civil Support Other Show Cause Family Abuse - Protective Order Felony Motion - Protective Order Capias	CM VS OT SC FP CF	1,244 871 843 752 418 204	<b>X A X Y</b>	-6.3% +2.7% -11.0% +21.3%	-83 +23 -104
F F F F F F F F	Other Show Cause Family Abuse - Protective Order Felony Motion - Protective Order Capias	OT SC FP CF	871 843 752 418	<b>A V A V</b>	+2.7% -11.0%	-104
C   S   F   F   T   T   T   T   T   T   T   T	Other Show Cause Family Abuse - Protective Order Felony Motion - Protective Order Capias	SC FP CF	843 752 418	<b>Y</b>	-11.0%	-104
F   F   F   E	Family Abuse - Protective Order Felony Motion - Protective Order Capias	FP CF	752 418	<b>A</b>		
F   F   F   E	Family Abuse - Protective Order Felony Motion - Protective Order Capias	CF	418	<b>V</b>		+132
F   F   E   E   E   E   E   E   E   E	Felony Motion - Protective Order Capias	CF			-14.9%	-73
1 1 1 F F E	Motion - Protective Order Capias			<b>A</b>	+20.0%	+34
(   1   F   F   E	Capias		53	_	+26.2%	+11
	Non-Family Abuse Protective Order	CA	37	_	-37.3%	-22
F F	NULLE ALTER ADDISE FIGURE TIVE UTGET	AP	34	<b>V</b>	-53.4%	-39
F F	Violation of Protective Order	PV	26	· · · · · · · · · · · · · · · · · · ·	-7.1%	-2
F E	Remand Support	RS	19	· ▼	-26.9%	-7
E	Restricted License for Non-Support	SL	6	À	+200.0%	+4
	Bond Forfeiture	BF	2	<b>-</b>	-33.3%	-1
		EC	0		-100.0%	-1
	Emergency Custody Order  Total	EC	4,509		-2.8%	-128
		CV	·	<u>·</u>	-16.8%	-527
	Custody Visitation		2,612			-52 <i>1</i> +86
ľ	Misdemeanor	DM	409	<u> </u>	+26.6%	
	Permanency Planning	PH	246	<u> </u>	-8.9%	-24
	Abuse and Neglect	AN	234	<b>▼</b>	-23.0%	-70
	Foster Care Review	FC	195	<u> </u>	+24.2%	+38
	Traffic	T	168	<b>A</b>	+27.3%	+36
	Truancy	TR	145	<b>A</b>	+35.5%	+38
Ini Te Sta	Temporary Detention Order	TD	111	<b>A</b>	+29.1%	+25
	Initial Foster Care	IF	106	▼	-6.2%	-7
	Terminate Parental Rights	TP	102	▼	-33.8%	-52
	Status	ST	97	<b>A</b>	+470.6%	+80
	Motion - Protective Order	MP	90	▼	-26.8%	-33
ſ	Felony	DF	88	▼	-10.2%	-10
	Mental Commitment	MC	62	▼	-7.5%	-5
	Special Immigrant Juvenile Status	SI	58	<b>A</b>	+100.0%	+29
	Remand Custody	RC	43	<b>A</b>	+79.2%	+19
	Paternity	PT	35	_	-41.7%	-25
	Remand Visitation	RV	33	À	+50.0%	+11
	Relief of Custody	CR	31	_	+158.3%	+19
	Entrustment	ET	30	_	+87.5%	+14
	Non-Family Abuse Protective Order	AP	22	-	-63.9%	-39
	Emergency Custody Order	EC	21	<u> </u>	+200.0%	+14
		CS		$\Leftrightarrow$	T200.070	T 14
	Child In Need of Services		20	₩	. F CO/	-
	Voluntary Continuing Services and Support Agreer		19	<u> </u>	+5.6%	+1
	Capias	CA	9	<u> </u>	+12.5%	+1
	Family Abuse - Protective Order	FP	6	<b>A</b>	+100.0%	+3
	Other	OT	2	<b>A</b>		-
	Restoration of Parental Rights	RR	2	<b>A</b>	-	+2
	Restricted Operators License	RL	1	▼	-50.0%	-1
	Child at Risk	RI	0	▼	-100.0%	-2
F	Emancipation	EP	0	▼	-100.0%	-4
J	Juvenile Support	JS	0	▼	-100.0%	-1
	Qualified Residential Treatment	QR	0	▼	-100.0%	-9
	Show Cause	SC	0	▼	-100.0%	-1

<sup>\*</sup> Compared to same time period as previous year

<sup>\*\*</sup> Case Type Categories are defined in the 2017 Virginia Judicial Workload Assessment

The data reported reflect the case management system. The case types reported may not necessitate judicial involvement.

January 2024 thru December 2024 Dispositions (Compared to January 2023 thru December 2023)

**Roanoke**District: 23 FIPS: 770

	Summary	Change	% Change	Absolute Change
GRAND TOTAL	9,506	▼	-5.2%	-522
Dispositions by Major Case Category**				
Category	Summary	Change	% Change	<b>Absolute Change</b>
Adult Criminal	1,800	▼	-4.5%	-84
Child Dependency	963	<b>A</b>	-8.7%	-92
Child in Need of Services/Supervision	165	<b>A</b>	+29.9%	+38
Custody and Visitation	2,648	<b>A</b>	-17.2%	-551
Delinquency	505	▼	+17.4%	+75
Juvenile Miscellaneous	99	<b>A</b>	+371.4%	+78
New to Workload Study	58	<b>A</b>	+100.0%	+29
Other	1,134	<b>A</b>	-4.1%	-48
Protective Orders	623	▼	-21.4%	-170
Support	1,342	<b>A</b>	+14.3%	+168
Traffic	169	▼	+26.1%	+35
GRAND TOTAL	9,506	•	-5.2%	-522


<sup>\*</sup> Compared to same time period as previous year

<sup>\*\*</sup> Case Type Categories are defined in the 2017 Virginia Judicial Workload Assessment

January 2024 thru December 2024 Dispositions (Compared to January 2023 thru December 2023)

Roanoke County

District: 23 FIPS: 161



### **Dispositions by Division & Code**

Division	Case Type Description	Code	Summary	Change	% Change	Absolute Change
Adult	Misdemeanor	CM	450	▼	-21.2%	-121
Aduit	Civil Support	VS	437	<b>A</b>	+2.3%	+10
	Show Cause	SC	353	<b>A</b>	+39.5%	+100
	Other	ОТ	302	▼	-23.7%	-94
	Family Abuse - Protective Order	FP	199	<b>A</b>	+3.6%	+7
	Felony	CF	85	▼	-29.8%	-36
	Remand Support	RS	63	<b>A</b>	+110.0%	+33
	Capias	CA	46	<b>A</b>	+31.4%	+11
	Non-Family Abuse Protective Order	AP	25	<b>A</b>	+38.9%	+7
	Motion - Protective Order	MP	24	<b>A</b>	+84.6%	+11
	Violation of Protective Order	PV	6	$\Leftrightarrow$		-
	Restricted License for Non-Support	SL	2	<b>A</b>	-	+2
	Protective Order	PC	0	▼	-100.0%	-1
	Total		1,992	▼	-3.4%	-71
Juvenile	Custody Visitation	CV	1,415	<b>A</b>	+19.8%	+234
Juvernie	Misdemeanor	DM	321	<b>A</b>	+55.8%	+115
	Traffic	T	160	<b>A</b>	+1.9%	+3
	Abuse and Neglect	AN	130	▼	-20.7%	-34
	Status	ST	115	<b>A</b>	+6.5%	+7
	Felony	DF	113	<b>A</b>	+156.8%	+69
	Permanency Planning	PH	84	▼	-13.4%	-13
	Foster Care Review	FC	56	<b>A</b>	+5.7%	+3
	Remand Custody	RC	51	<b>A</b>	+6.3%	+3
	Initial Foster Care	IF	49	<b>A</b>	+32.4%	+12
	Truancy	TR	44	<b>A</b>	+33.3%	+11
	Voluntary Continuing Services and Support	Agreen VA	39	<b>A</b>	+34.5%	+10
	Motion - Protective Order	MP	37	▼	-7.5%	-3
	Terminate Parental Rights	TP	37	<b>A</b>	+146.7%	+22
	Non-Family Abuse Protective Order	AP	30	<b>A</b>	+76.5%	+13
	Paternity	PT	19	▼	-24.0%	-6
	Child In Need of Services	CS	17	<b>A</b>	+112.5%	+9
	Temporary Detention Order	TD	13	▼	-43.5%	-10
	Special Immigrant Juvenile Status	SI	12	<b>A</b>	+300.0%	+9
	Relief of Custody	CR	8	▼	-42.9%	-6
	Civil Violation	CI	5	<b>A</b>	+25.0%	+1
	Entrustment	ET	3	▼	-40.0%	-2
	Capias	CA	1	▼	-80.0%	-4
	Emancipation	EP	1	▼	-50.0%	-1
	Emergency Custody Order	EC	1	▼	-50.0%	-1
	Family Abuse - Protective Order	FP	1	<b>A</b>	-	+1
	Show Cause	SC	1	$\Leftrightarrow$		-
	Other	ОТ	0	▼	-100.0%	-2
	Qualified Residential Treatment	QR	0	▼	-100.0%	-3
	Remand Visitation	RV	0	▼	-100.0%	-2
	Total		2,763	<b>A</b>	18.7%	+435
	GRAND TOTAL		4,755	<b>A</b>	8.3%	+364

<sup>\*</sup> Compared to same time period as previous year

<sup>\*\*</sup> Case Type Categories are defined in the 2017 Virginia Judicial Workload Assessment

The data reported reflect the case management system. The case types reported may not necessitate judicial involvement.

January 2024 thru December 2024 Dispositions (Compared to January 2023 thru December 2023)

Roanoke County
District: 23 FIPS: 161

Dispositions by Major Case Category**				
Category	Summary	Change	% Change	Absolute Change
Adult Criminal	783	▼	-11.3%	-100
Child Dependency	406	<b>A</b>	-2.6%	-11
Child in Need of Services/Supervision	61	<b>A</b>	+48.8%	+20
Custody and Visitation	1,434	▼	+18.9%	+228
Delinquency	436	<b>A</b>	+70.3%	+180
Juvenile Miscellaneous	116	<b>A</b>	+5.5%	+6
New to Workload Study	17	<b>A</b>	+142.9%	+10
Other	430	▼	-14.5%	-73
Protective Orders	316	<b>A</b>	+12.9%	+36
Support	596	<b>A</b>	+12.2%	+65
Traffic	160	<b>A</b>	+1.9%	+3
GRAND TOTAL	4,755	<b>A</b>	8.3%	+364


<sup>\*</sup> Compared to same time period as previous year

<sup>\*\*</sup> Case Type Categories are defined in the 2017 Virginia Judicial Workload Assessment

January 2024 thru December 2024 Dispositions (Compared to January 2023 thru December 2023)

Salem

District: 23 FIPS: 775



### **Dispositions by Division & Code**

Division	Case Type Description	Code	Summary	Change	% Change	Absolute Change
Adult	Misdemeanor	CM	230	▼	-6.9%	-17
Addit	Civil Support	VS	145	▼	-8.8%	-14
	Show Cause	SC	125	<b>A</b>	+5.9%	+7
	Other	OT	118	<b>A</b>	-8.5%	-11
	Family Abuse - Protective Order	FP	57	<b>A</b>	+5.6%	+3
	Felony	CF	55	▼	-9.8%	-6
	Capias	CA	40	▼	+29.0%	+9
	Remand Support	RS	9	▼	-30.8%	-4
	Non-Family Abuse Protective Order	AP	4	<b>A</b>	+33.3%	+1
	Motion - Protective Order	MP	3	▼	-62.5%	-5
	Violation of Protective Order	PV	1	▼	-75.0%	-3
	Bond Forfeiture	BF	0	▼	-100.0%	-1
	Protective Order	PC	0		-100.0%	-1
	Total		787	▼	-5.1%	-42
Juvenile	Custody Visitation	CV	295	▼	-22.6%	-86
Javenne	Misdemeanor	DM	143	▼	-7.7%	-12
	Traffic	Т	85	▼	-18.3%	-19
	Abuse and Neglect	AN	72	<b>A</b>	+46.9%	+23
	Status	ST	38	<b>A</b>	+58.3%	+14
	Mental Commitment	MC	35	▼	-34.0%	-18
	Permanency Planning	PH	31	▼	-3.1%	-1
	Foster Care Review	FC	27	<b>A</b>	+42.1%	+8
	Felony	DF	23	▼	-54.0%	-27
	Initial Foster Care	IF	22	<b>A</b>	+29.4%	+5
	Remand Custody	RC	15	▼	-34.8%	-8
	Remand Visitation	RV	15	▼	-34.8%	-8
	Motion - Protective Order	MP	13	▼	-35.0%	-7
	Voluntary Continuing Services and Sup	port Agreen VA	13	▼	-7.1%	-1
	Temporary Detention Order	TD	12	$\Leftrightarrow$		-
	Paternity	PT	4	▼	-42.9%	-3
	Non-Family Abuse Protective Order	AP	3	$\leftrightarrow$		-
	Emergency Custody Order	EC	2	▼	-71.4%	-5
	Relief of Custody	CR	2	<b>A</b>	+100.0%	+1
	Show Cause	SC	2	<b>A</b>	-	+2
	Truancy	TR	2	$\leftrightarrow$		-
	Child In Need of Services	CS	1	<b>A</b>	_	+1
	Civil Violation	CI	1	$\leftrightarrow$		-
	Other	ОТ	1	▼	-75.0%	-3
	Emancipation	EP	0	▼	-100.0%	-1
	Entrustment	ET	0	▼	-100.0%	-9
	Qualified Residential Treatment	QR	0	▼	-100.0%	
	Special Immigrant Juvenile Status	SI	0	▼	-100.0%	-2 -2
	Terminate Parental Rights	TP	0		-100.0%	-7
	Total		857	▼	-16.1%	-165
	GRAND TOTAL		1,644	▼	-11.2%	-207

<sup>\*</sup> Compared to same time period as previous year

<sup>\*\*</sup> Case Type Categories are defined in the 2017 Virginia Judicial Workload Assessment

January 2024 thru December 2024 Dispositions (Compared to January 2023 thru December 2023)

Salem
District: 23 FIPS: 775

**Dispositions by Major Case Category\*\*** Category Summary Change % Change **Absolute Change** 399 **Adult Criminal** -2.2% Child Dependency 167 +11.3% +17 Child in Need of Services/Supervision 3 +50.0% +1 **Custody and Visitation** 299 -22.9% -89 Delinquency 168 -18.0% -37 Juvenile Miscellaneous 38 +52.0% +13 New to Workload Study 1 -66.7% -2 207 Other -57 -21.6% 80 **Protective Orders** -9.1% -8 197 Support -17 -7.9% Traffic 85 -18.3% -19 -11.2% -207 **GRAND TOTAL** 1,644


<sup>\*</sup> Compared to same time period as previous year

<sup>\*\*</sup> Case Type Categories are defined in the 2017 Virginia Judicial Workload Assessment

Amherst

January 2024 thru December 2024 Dispositions (Compared to January 2023 thru December 2023)

District: 24 FIPS: 009



# **Dispositions by Division & Code**

Division	Case Type Description	Code	Summary	Change	% Change	Absolute Change
Adult	Misdemeanor	CM	224	▼	-5.1%	-12
Addit	Civil Support	VS	221	▼	-9.1%	-22
	Show Cause	SC	190	▼	-15.2%	-34
	Other	OT	173	▼	-16.0%	-33
	Felony	CF	130	<b>A</b>	+94.0%	+63
	Family Abuse - Protective Order	FP	104	▼	-7.1%	-8
	Capias	CA	44	<b>A</b>	+29.4%	+10
	Motion - Protective Order	MP	31	▼	-26.2%	-11
	Violation of Protective Order	PV	19	$\Leftrightarrow$		-
	Non-Family Abuse Protective Order	AP	8	<b>A</b>	+14.3%	+1
	Remand Support	RS	7	<b>A</b>	+600.0%	+6
	Restricted License for Non-Support	SL	3	<b>A</b>	+200.0%	+2
	Total		1,154	▼	-3.2%	-38
Juvenile	Custody Visitation	CV	660	▼	-6.9%	-49
Javenne	Misdemeanor	DM	67	▼	-19.3%	-16
	Traffic	Т	63	<b>A</b>	+10.5%	+6
	Abuse and Neglect	AN	31	▼	-59.2%	-45
	Paternity	PT	24	▼	-20.0%	-6
	Felony	DF	21	<b>A</b>	+10.5%	+2
	Truancy	TR	21	<b>A</b>	+5.0%	+1
	Temporary Detention Order	TD	20	<b>A</b>	+122.2%	+11
	Remand Custody	RC	16	<b>A</b>	+45.5%	+5
	Remand Visitation	RV	16	<b>A</b>	-	+16
	Foster Care Review	FC	15	▼	-42.3%	-11
	Permanency Planning	PH	15	▼	-6.3%	-1
	Non-Family Abuse Protective Order	AP	12	<b>A</b>	+9.1%	+1
	Child In Need of Services	CS	10	<b>A</b>	+150.0%	+6
	Status	ST	10	<b>A</b>	-37.5%	-6
	Entrustment	ET	9	<b>A</b>	+350.0%	+7
	Initial Foster Care	IF	7	▼	-12.5%	-1
	Motion - Protective Order	MP	5	▼	-50.0%	-5
	Other	OT	5	<b>A</b>	+150.0%	+3
	Relief of Custody	CR	3	<b>A</b>	+50.0%	+1
	Voluntary Continuing Services and Suppor	t Agreen <b>VA</b>	3	<b>A</b>	-	+3
	Special Immigrant Juvenile Status	SI	1	<b>A</b>	-	+1
	Terminate Parental Rights	TP	1	▼	-87.5%	-7
	Child at Risk	RI	0	▼	-100.0%	-2
	Emancipation	EP	0	▼	-100.0%	-1
	Emergency Custody Order	EC	0	▼	-100.0%	-4
	Total		1,035	▼	-8.1%	-91
	GRAND TOTAL		2,189	▼	-5.6%	-129

## **Dispositions by Major Case Category\*\***

Category	Summary	Change	% Change	<b>Absolute Change</b>
Adult Criminal	526	<b>A</b>	+2.5%	+13
Child Dependency	84	<b>A</b>	-40.0%	-56
Child in Need of Services/Supervision	31	<b>A</b>	+29.2%	+7

<sup>\*</sup> Compared to same time period as previous year

<sup>\*\*</sup> Case Type Categories are defined in the 2017 Virginia Judicial Workload Assessment

The data reported reflect the case management system. The case types reported may not necessitate judicial involvement.

January 2024 thru December 2024 Dispositions (Compared to January 2023 thru December 2023)

District: 24 FIPS: 009

Custody and Visitation	684	▼	-7.4%	-55
Delinquency	88	▼	-13.7%	-14
Juvenile Miscellaneous	10	▼	-41.2%	-7
New to Workload Study	1	<b>A</b>	-	+1
Other	237	<b>A</b>	+1.7%	+4
Protective Orders	160	▼	-12.1%	-22
Support	305	<b>A</b>	-1.9%	-6
Traffic	63	<b>A</b>	+10.5%	+6
GRAND TOTAL	2,189	▼	-5.6%	-129


<sup>\*</sup> Compared to same time period as previous year

<sup>\*\*</sup> Case Type Categories are defined in the 2017 Virginia Judicial Workload Assessment

Bedford

January 2024 thru December 2024 Dispositions (Compared to January 2023 thru December 2023)

District: 24 FIPS: 019



### **Dispositions by Division & Code**

Division	Case Type Description	Code	Summary	Change	% Change	Absolute Change
Adult	Civil Support	VS	503	▼	-0.4%	-2
Addit	Show Cause	SC	389	<b>A</b>	+8.7%	+31
	Misdemeanor	CM	326	▼	-29.7%	-138
	Other	OT	223	<b>A</b>	-18.0%	-49
	Family Abuse - Protective Order	FP	164	▼	-13.7%	-26
	Felony	CF	95	▼	-53.9%	-111
	Capias	CA	75	▼	-27.2%	-28
	Motion - Protective Order	MP	60	<b>A</b>	+87.5%	+28
	Remand Support	RS	52	▼	-21.2%	-14
	Violation of Protective Order	PV	18	▼	-37.9%	-11
	Non-Family Abuse Protective Order	AP	8	▼	-27.3%	-3
	Restricted License for Non-Support	SL	2	▼	-33.3%	-1
	Violation Family Abuse Protective Order	PS	11	<b>A</b>	_	+1
	Total		1,916	▼	-14.4%	-323
Juvenile	Custody Visitation	CV	1,453	▼	-1.0%	-14
Javenne	Abuse and Neglect	AN	99	▼	-45.9%	-84
	Remand Custody	RC	91	▼	-20.9%	-24
	Remand Visitation	RV	87	▼	-22.3%	-25
	Motion - Protective Order	MP	84	<b>A</b>	+127.0%	+47
	Misdemeanor	DM	81	▼	-42.1%	-59
	Status	ST	78	<b>A</b>	+20.0%	+13
	Foster Care Review	FC	76	▼	-1.3%	-1
	Permanency Planning	PH	63	<b>A</b>	+23.5%	+12
	Traffic	T	56	▼	-35.6%	-31
	Truancy	TR	51	<b>A</b>	+37.8%	+14
	Entrustment	ET	28	<b>A</b>	+75.0%	+12
	Voluntary Continuing Services and Support A	Agreen VA	27	<b>A</b>	+8.0%	+2
	Terminate Parental Rights	TP	26	$\leftrightarrow$		-
	Initial Foster Care	IF	25	▼	-34.2%	-13
	Paternity	PT	25	▼	-26.5%	-9
	Child In Need of Services	CS	24	<b>A</b>	+60.0%	+9
	Felony	DF	20	▼	-65.5%	-38
	Temporary Detention Order	TD	18	<b>A</b>	+63.6%	+7
	Non-Family Abuse Protective Order	AP	17	<b>A</b>	+142.9%	+10
	Relief of Custody	CR	13	$\Leftrightarrow$		-
	Emergency Custody Order	EC	5	<b>A</b>	+150.0%	+3
	Other	OT	5	<b>A</b>	+66.7%	+2
	Show Cause	SC	4	<b>A</b>	-20.0%	-1
	Emancipation	EP	2	<b>A</b>	-	+2
	Juvenile Support	JS	1	$\leftrightarrow$		-
	Capias	CA	0	▼	-100.0%	-1
	Civil Violation	CI	0	▼	-100.0%	-2
	Family Abuse - Protective Order	FP	0	▼	-100.0%	-1
	Qualified Residential Treatment	QR	0	▼	-100.0%	-1
	Restoration of Parental Rights	RR	0	▼	-100.0%	-1
	Special Immigrant Juvenile Status	SI	0	▼	-100.0%	-2
	Total		2,459	▼	-6.6%	-174
	GRAND TOTAL		4,375	▼	-10.2%	-497

<sup>\*</sup> Compared to same time period as previous year

<sup>\*\*</sup> Case Type Categories are defined in the 2017 Virginia Judicial Workload Assessment

January 2024 thru December 2024 Dispositions (Compared to January 2023 thru December 2023)

District: 24 FIPS: 019

Dispositions by Major Case Category**				
Category	Summary	Change	% Change	Absolute Change
Adult Criminal	735	<b>A</b>	-30.5%	-323
Child Dependency	357	▼	-17.0%	-73
Child in Need of Services/Supervision	76	<b>A</b>	+35.7%	+20
Custody and Visitation	1,478	▼	-1.5%	-23
Delinquency	104	▼	-48.0%	-96
Juvenile Miscellaneous	80	<b>A</b>	+23.1%	+15
New to Workload Study	0	▼	-100.0%	-4
Other	481	<b>A</b>	-17.4%	-101
Protective Orders	333	<b>A</b>	+19.8%	+55
Support	675	<b>A</b>	+10.5%	+64
Traffic	56	▼	-35.6%	-31
GRAND TOTAL	4.375		-10.2%	-497

 $<sup>\</sup>ensuremath{^{*}}$  Compared to same time period as previous year

<sup>\*\*</sup> Case Type Categories are defined in the 2017 Virginia Judicial Workload Assessment

January 2024 thru December 2024 Dispositions (Compared to January 2023 thru December 2023)

Campbell District: 24 FIPS: 031

2024 Overall GRAND TOTAL Distribution of Caseload Change\* Percentage (%) of Caseload 2024 <u>2023</u> +72Adult Adult 49% 3,261 1,594 -6.5% **T** -110 53.4% 48.9% 2.3% 51% 12.3% +182 Juvenile 1,667 Juvenile 46.6% 51.1% **GRAND TOTAL GRAND TOTAL** 2024 3,261 100% 2.3% +72 100% 100% 2023

# **Dispositions by Division & Code**

Division	Case Type Description	Code	Summary	Change	% Change	Absolute Change
Adult	Civil Support	VS	452	<b>A</b>	+0.7%	+3
Aduit	Misdemeanor	CM	279	▼	-19.8%	-69
	Show Cause	SC	275	<b>A</b>	+5.8%	+15
	Other	ОТ	272	<b>A</b>	+3.8%	+10
	Family Abuse - Protective Order	FP	130	▼	-19.8%	-32
	Felony	CF	79	▼	-21.8%	-22
	Capias	CA	78	▼	-10.3%	-9
	Motion - Protective Order	MP	21	$\leftrightarrow$		-
	Non-Family Abuse Protective Order	AP	6	▼	-50.0%	-6
	Remand Support	RS	2	<b>A</b>	-	+2
	Restricted License for Non-Support	SL	0	▼	-100.0%	-2
	Total		1,594	▼	-6.5%	-110
Juvenile	Custody Visitation	CV	1,072	<b>A</b>	+16.1%	+149
Juvernie	Misdemeanor	DM	140	<b>A</b>	+10.2%	+13
	Abuse and Neglect	AN	64	<b>A</b>	+8.5%	+5
	Traffic	Т	63	▼	-10.0%	-7
	Status	ST	39	▼	-33.9%	-20
	Foster Care Review	FC	36	<b>A</b>	+24.1%	+7
	Terminate Parental Rights	TP	36	<b>A</b>	+63.6%	+14
	Permanency Planning	PH	33	<b>A</b>	+94.1%	+16
	Truancy	TR	31	$\leftrightarrow$		
	Initial Foster Care	IF	29	<b>A</b>	+45.0%	+9
	Felony	DF	27	<b>A</b>	+8.0%	+2
	Motion - Protective Order	MP	24	$\leftrightarrow$		
	Non-Family Abuse Protective Order	AP	15	<b>A</b>	+87.5%	+7
	Paternity	PT	15	▼	-37.5%	-9
	Temporary Detention Order	TD	9	▼	-55.0%	-11
	Child In Need of Services	CS	8	▼	-57.9%	-11
	Remand Custody	RC	7	<b>A</b>	-	+7
	Remand Visitation	RV	6		_	+6
	Other	ОТ	3	<b>A</b>	-	+3
	Relief of Custody	CR	3	<b>A</b>	-	+3
	Civil Violation	CI	2	▼	-33.3%	-1
	Special Immigrant Juvenile Status	SI	2	<b>A</b>	-	+2
	Voluntary Continuing Services and Support		2	<b>A</b>	-	+2
	Emergency Custody Order	EC	1	▼	-75.0%	-3
	Qualified Residential Treatment	QR	0_	▼	-100.0%	-1
	Total		1,667	<b>A</b>	12.3%	+182
	GRAND TOTAL		3,261	<b>A</b>	2.3%	+72

# **Dispositions by Major Case Category\*\***

Category	Summary	Change	% Change	Absolute Change
Adult Criminal	606	▼	-12.2%	-84
Child Dependency	203	<b>A</b>	+37.2%	+55
Child in Need of Services/Supervision	39	▼	-22.0%	-11
Custody and Visitation	1,087	▼	+14.8%	+140
Delinquency	167	<b>A</b>	+9.9%	+15

<sup>\*</sup> Compared to same time period as previous year

<sup>\*\*</sup> Case Type Categories are defined in the 2017 Virginia Judicial Workload Assessment

The data reported reflect the case management system. The case types reported may not necessitate judicial involvement.

CPSS - JCMS CASELOAD STATISTICS OF THE JUVENILE & DOMESTIC RELATIONS DISTRICT COURT
---

January 2024 thru December 2024 Dispositions (Compared to January 2023 thru December 2023)

**Campbell**District: 24 FIPS: 031

Juvenile Miscellaneous	39	▼	-33.9%	-20
New to Workload Study	4	<b>A</b>	+33.3%	+1
Other	300	<b>A</b>	+4.9%	+14
Protective Orders	196	<b>A</b>	-13.7%	-31
Support	557	$\blacksquare$		0
Traffic	63	▼	-10.0%	-7
GRAND TOTAL	3,261	<b>A</b>	2.3%	+72

<sup>\*</sup> Compared to same time period as previous year

<sup>\*\*</sup> Case Type Categories are defined in the 2017 Virginia Judicial Workload Assessment

**Lynchburg** District: 24 FIPS: 680

January 2024 thru December 2024 Dispositions (Compared to January 2023 thru December 2023)



### **Dispositions by Division & Code**

Division	Case Type Description	Code	Summary	Change	% Change	Absolute Change
Adult	Misdemeanor	CM	806	▼	-8.2%	-72
Addit	Other	OT	648	<b>A</b>	+8.2%	+49
	Show Cause	SC	570	<b>A</b>	+8.6%	+45
	Civil Support	VS	559	<b>A</b>	+15.0%	+73
	Felony	CF	327	<b>A</b>	+9.4%	+28
	Family Abuse - Protective Order	FP	227	▼	-14.0%	-37
	Capias	CA	184	<b>A</b>	-23.7%	-57
	Motion - Protective Order	MP	59	<b>A</b>	+22.9%	+11
	Non-Family Abuse Protective Order	AP	12	▼	-14.3%	-2
	Remand Support	RS	11	<b>A</b>	+57.1%	+4
	Restricted License for Non-Support	SL	5	<b>A</b>	+400.0%	+4
	Protective Order	PC	0	▼	-100.0%	-3
	Violation of Protective Order	PV	0	▼	-100.0%	-1
	Total		3,408	<b>A</b>	1.2%	+42
Juvenile	Custody Visitation	CV	1,285	▼	-13.4%	-199
Javenne	Misdemeanor	DM	363	<b>A</b>	+29.6%	+83
	Permanency Planning	PH	176	▼	-10.7%	-21
	Foster Care Review	FC	155	<u> </u>	+14.0%	+19
	Abuse and Neglect	AN	150	▼	-31.5%	-69
	Terminate Parental Rights	TP	150	▼	-6.8%	-11
	Felony	DF	89	▼	-26.4%	-32
	Traffic	T	81	<b>A</b>	+32.8%	+20
	Truancy	TR	80	<b>A</b>	+19.4%	+13
	Initial Foster Care	IF	75	<b>A</b>	+27.1%	+16
	Entrustment	ET	73	<b>A</b>	+82.5%	+33
	Paternity	PT	68	▼	-13.9%	-11
	Mental Commitment	MC	64	▼	-21.0%	-17
	Temporary Detention Order	TD	53	<b>A</b>	+6.0%	+3
	Emergency Custody Order	EC	52	▼	-11.9%	-7
	Child at Risk	RI	42	<b>A</b>	+82.6%	+19
	Status	ST	40	▼	+48.1%	+13
	Child In Need of Services	CS	38	<b>A</b>	+26.7%	+8
	Remand Custody	RC	25	<b>A</b>	+38.9%	+7
	Other	ОТ	18	▼	-25.0%	-6
	Motion - Protective Order	MP	15	<b>A</b>	+36.4%	+4
	Non-Family Abuse Protective Order	AP	15	▼	-16.7%	-3
	Voluntary Continuing Services and Support	rt Agreen <b>VA</b>	15	<b>A</b>	+7.1%	+1
	Remand Visitation	RV	13	<b>A</b>	+62.5%	+5
	Special Immigrant Juvenile Status	SI	12	<b>A</b>	+20.0%	+2
	Civil Violation	CI	2	$\leftrightarrow$		-
	Family Abuse - Protective Order	FP	1	<b>A</b>	-	+1
	Protective Order	PC	1_	<b>A</b>	-	+1
	Capias	CA	0	▼	-100.0%	-1
	Qualified Residential Treatment	QR	0	▼	-100.0%	-4
	Show Cause	SC	0	▼	-100.0%	-1
	Total		3,151	▼	-4.1%	-134
	GRAND TOTAL		6,559	▼	-1.4%	-92

<sup>\*</sup> Compared to same time period as previous year

<sup>\*\*</sup> Case Type Categories are defined in the 2017 Virginia Judicial Workload Assessment

January 2024 thru December 2024 Dispositions (Compared to January 2023 thru December 2023)

**Lynchburg**District: 24 FIPS: 680

Dispositions by Major Case Category**				
Category	Summary	Change	% Change	Absolute Change
Adult Criminal	1,677	▼	-7.3%	-133
Child Dependency	836	<b>A</b>	-2.0%	-17
Child in Need of Services/Supervision	118	▼	+20.4%	+20
Custody and Visitation	1,353	▼	-13.4%	-210
Delinquency	453	<b>A</b>	+12.7%	+51
Juvenile Miscellaneous	40	▼	+48.1%	+13
New to Workload Study	14	<b>A</b>	+16.7%	+2
Other	884	<b>A</b>	+4.5%	+38
Protective Orders	329	<b>A</b>	-7.3%	-26
Support	774	<b>A</b>	+24.0%	+150
Traffic	81	<b>A</b>	+32.8%	+20
GRAND TOTAL	6,559	▼	-1.4%	-92

<sup>\*</sup> Compared to same time period as previous year

<sup>\*\*</sup> Case Type Categories are defined in the 2017 Virginia Judicial Workload Assessment

January 2024 thru December 2024 Dispositions (Compared to January 2023 thru December 2023)

District: 24 FIPS: 125

Nelson

2024 Overall GRAND TOTAL Distribution of Caseload Change\* Percentage (%) of Caseload 2024 <u>2023</u> -90 1,049 Adult 61% Adult 60.5% 635 -11.6% **T** -83 63.0% -7.9% Juvenile 39% -1.7% **▼** -7 Juvenile 37.0% 39.5% 414 **GRAND TOTAL GRAND TOTAL** 2024 1,049 100% -7.9% **T** -90 100% 100% 2023

### **Dispositions by Division & Code**

Division	Case Type Description	Code	Summary	Change	% Change	Absolute Change
Adult	Misdemeanor	CM	242	<b>A</b>	+15.8%	+33
Adult	Show Cause	SC	112	<b>A</b>	+15.5%	+15
	Civil Support	VS	90	<b>A</b>	+1.1%	+1
	Other	OT	65	▼	-41.4%	-46
	Capias	CA	36	<b>A</b>	+24.1%	+7
	Felony	CF	36	▼	-72.3%	-94
	Family Abuse - Protective Order	FP	29	▼	-17.1%	-6
	Violation of Protective Order	PV	12	<b>A</b>	+71.4%	+5
	Motion - Protective Order	MP	10	<b>A</b>	+42.9%	+3
	Non-Family Abuse Protective Order	AP	2	<b>A</b>	+100.0%	+1
	Protective Order	PC	1	$\leftrightarrow$		-
	Remand Support	RS	0		-100.0%	-2
	Total		635	▼	-11.6%	-83
Juvenile	Custody Visitation	CV	207	▼	-1.4%	-3
Javenne	Misdemeanor	DM	42	▼	-2.3%	-1
	Traffic	T	19	▼	-24.0%	-6
	Terminate Parental Rights	TP	18	<b>A</b>	+12.5%	+2
	Truancy	TR	18	▼	-10.0%	-2
	Abuse and Neglect	AN	14	▼	-12.5%	-2
	Status	ST	14	<b>A</b>	+250.0%	+10
	Motion - Protective Order	MP	13	<b>A</b>	+333.3%	+10
	Permanency Planning	PH	12	▼	-60.0%	-18
	Felony	DF	9	<b>A</b>	+80.0%	+4
	Foster Care Review	FC	8	▼	-33.3%	-4
	Child In Need of Services	CS	6	<b>A</b>	+100.0%	+3
	Entrustment	ET	6	▼	-25.0%	-2
	Initial Foster Care	IF	6	<b>A</b>	+20.0%	+1
	Paternity	PT	5	<b>A</b>	+400.0%	+4
	Child at Risk	RI	4	<b>A</b>	+300.0%	+3
	Civil Violation	CI	3	<b>A</b>	+200.0%	+2
	Special Immigrant Juvenile Status	SI	3	<b>A</b>	-	+3
	Voluntary Continuing Services and Suppo	rt Agreen <b>VA</b>	2	<b>A</b>	-	+2
	Mental Commitment	MC	1	<b>A</b>	-	+1
	Other	ОТ	1	<b>A</b>	-	+1
	Relief of Custody	CR	1	▼	-66.7%	-2
	Restricted Operators License	RL	1	▼	-66.7%	-2
	Temporary Detention Order	TD	1	▼	-66.7%	-2
	Emergency Custody Order	EC	0	▼	-100.0%	-1
	Non-Family Abuse Protective Order	AP	0	▼	-100.0%	-1
	Qualified Residential Treatment	QR	0	▼	-100.0%	-1
	Remand Custody	RC	0	▼	-100.0%	-3
	Remand Visitation	RV	0		-100.0%	-3
	Total		414	▼	-1.7%	-7
	GRAND TOTAL		1,049	▼	-7.9%	-90

<sup>\*</sup> Compared to same time period as previous year

<sup>\*\*</sup> Case Type Categories are defined in the 2017 Virginia Judicial Workload Assessment

January 2024 thru December 2024 Dispositions (Compared to January 2023 thru December 2023)

Nelson
District: 24 FIPS: 125

Dispositions by Major Case Category**				
Category	Summary	Change	% Change	Absolute Change
Adult Criminal	396	<b>A</b>	-11.4%	-51
Child Dependency	71	<b>A</b>	-22.8%	-21
Child in Need of Services/Supervision	24	<b>A</b>	+4.3%	+1
Custody and Visitation	212	<b>A</b>	+0.5%	+1
Delinquency	51	<b>A</b>	+6.3%	+3
Juvenile Miscellaneous	14	<b>A</b>	+250.0%	+10
New to Workload Study	6	<b>A</b>	+500.0%	+5
Other	68	<b>A</b>	-44.7%	-55
Protective Orders	54	<b>A</b>	+14.9%	+7
Support	133	<b>A</b>	+15.7%	+18
Traffic	20	▼	-28.6%	-8
GRAND TOTAL	1 049	▼	-7 9%	-90

<sup>\*</sup> Compared to same time period as previous year

<sup>\*\*</sup> Case Type Categories are defined in the 2017 Virginia Judicial Workload Assessment

**Alleghany**District: 25 FIPS: 005

January 2024 thru December 2024 Dispositions (Compared to January 2023 thru December 2023)



### **Dispositions by Division & Code**

Division	Case Type Description	Code	Summary	Change	% Change	Absolute Change
Adult	Misdemeanor	CM	201	▼	-0.5%	-1
Aduit	Other	ОТ	170	<b>A</b>	+8.3%	+13
	Show Cause	SC	144	<b>A</b>	+14.3%	+18
	Civil Support	VS	137	▼	-16.5%	-27
	Felony	CF	92	<b>A</b>	+8.2%	+7
	Family Abuse - Protective Order	FP	62	<b>A</b>	+6.9%	+4
	Capias	CA	30	▼	-31.8%	-14
	Motion - Protective Order	MP	12	<u> </u>	+71.4%	+5
	Violation of Protective Order	PV	12	<b>A</b>	+20.0%	+2
	Remand Support	RS	8	<b>_</b>	-46.7%	-7
	Non-Family Abuse Protective Order	AP	2	<u>.</u>	-66.7%	-4
	Restricted License for Non-Support	SL	2	À	+100.0%	+1
	Protective Order	PC	<u>د</u> 1	<b>-</b>	+ 100.076	+1
	Violation Family Abuse Protective Order	PS	1			+1
	Total	P3	874	<u> </u>	-0.1%	-1
luvenile	Custody Visitation	CV	426	<b>A</b>	+0.9%	+4
Juvenile	Abuse and Neglect	AN	73	<b>A</b>	+305.6%	+55
	Status	ST	54	_	+42.1%	+16
	Traffic	T	42	_ _	+31.3%	+10
	Misdemeanor	DM	37	_	+8.8%	+3
	Felony	DF	26	_	+333.3%	+20
	Truancy	TR	24	<b>▼</b>	-20.0%	-6
	Initial Foster Care	IF	19	<b>*</b>	+1,800.0%	+18
	Foster Care Review	FC	16	<b>A</b>	+128.6%	+9
	Child In Need of Services	CS	14		+55.6%	+5
	Motion - Protective Order	MP	14	<b>-</b>	-30.0%	-6
	Remand Custody				-53.8%	-14
		RC AP	12	<b>▼</b>	-18.2%	-14
	Non-Family Abuse Protective Order		9			
	Paternity	PT	7	<u></u>	+16.7%	+1
	Permanency Planning	PH	7		-68.2%	-15
	Temporary Detention Order	TD	6	▼	-14.3%	-1
	Emergency Custody Order	EC	4	$\leftrightarrow$		-
	Other	ОТ	4	▼	-69.2%	-9
	Relief of Custody	CR	3	<b>A</b>	+200.0%	+2
	Show Cause	SC	3	▼	-57.1%	-4
	Civil Violation	CI	2	<b>A</b>	-	+2
	Emancipation	EP	2	<b>A</b>	-	+2
	Remand Visitation	RV	2	<b>A</b>	-	+2
	Voluntary Continuing Services and Support	Agreen VA	1	$\Leftrightarrow$		-
	Family Abuse - Protective Order	FP	0	▼	-100.0%	-4
	Juvenile Support	JS	0	▼	-100.0%	-1
	Qualified Residential Treatment	QR	0	▼	-100.0%	-1
	Terminate Parental Rights	TP	0	▼	-100.0%	-9
	Total		807	<b>A</b>	10.5%	+77
	GRAND TOTAL		1,681	<b>A</b>	4.7%	+76

<sup>\*</sup> Compared to same time period as previous year

<sup>\*\*</sup> Case Type Categories are defined in the 2017 Virginia Judicial Workload Assessment

The data reported reflect the case management system. The case types reported may not necessitate judicial involvement.

January 2024 thru December 2024 Dispositions (Compared to January 2023 thru December 2023)

**Alleghany**District: 25 FIPS: 005

Dispositions by Major Case Category**				
Category	Summary	Change	% Change	Absolute Change
Adult Criminal	425	<b>A</b>	+1.7%	+7
Child Dependency	119	<b>A</b>	+98.3%	+59
Child in Need of Services/Supervision	39	▼	-4.9%	-2
Custody and Visitation	433	<b>A</b>	+1.2%	+5
Delinquency	65	<b>A</b>	+44.4%	+20
Juvenile Miscellaneous	56	<b>A</b>	+47.4%	+18
New to Workload Study	2	<b>A</b>	-	+2
Other	206	<b>A</b>	-7.2%	-16
Protective Orders	99	▼	-6.6%	-7
Support	195	▼	-9.3%	-20
Traffic	42	<b>A</b>	+31.3%	+10
GRAND TOTAL	1.681		4.7%	+76


<sup>\*</sup> Compared to same time period as previous year

<sup>\*\*</sup> Case Type Categories are defined in the 2017 Virginia Judicial Workload Assessment

Augusta

January 2024 thru December 2024 Dispositions (Compared to January 2023 thru December 2023)

District: 25 FIPS: 015



# **Dispositions by Division & Code**

Suvenile	Division	Case Type Description	Code	Summary	Change	% Change	Absolute Change
Miscentearing   CM   346	Adult	Show Cause	SC	405	<b>A</b>	+20.5%	+69
Other   Samily Abuse - Protective Order   FP   175	Addit	Misdemeanor	CM	346	▼	-18.6%	-79
Family Abuse - Protective Order		Civil Support	VS	339	▼	-15.3%	-61
Family Abuse - Protective Order		Other	OT		<b>_</b>	-8.4%	-24
Capias		Family Abuse - Protective Order	FP		▼	-12.1%	-24
Felony		Capias	CA		<b>A</b>	+2.2%	+3
Remand Support   RS   60   V   -61.5%     Motion - Protective Order   MP   33   V   -8.3%     Non-Family Abuse Protective Order   AP   25   A   +108.3%     Violation of Protective Order   PV   3   V   -66.7%     Total   1,918   V   -11.1%     Total   1,918   V   -11.1%     Custody Visitation   CV   1,292   A   +12.5%     Misdemeanor   DM   211   A   +2.9%     Traffic   T   120   V   -14.9%     Abuse and Neglect   AN   110   A   +26.4%     Remand Custody   RC   93   V   -60.0%     Remand Custody   RC   93   V   -60.0%     Foster Care Review   FC   91   V   -26.0%     Foster Care Review   FC   91   V   -26.0%     Felony   DF   42   V   -27.6%     Permanency Planning   PH   35   V   -20.5%     Trugncy   TR   54   A   +63.6%     Femporary Detention Order   TD   33   A   +13.8%     Emergency Custody Order   EC   31   V   -13.9%     Motion - Protective Order   MP   29   V   -38.3%     Initial Foster Care   IF   23   V   -14.8%     Child in Need of Services   CS   22   V   -18.5%     Terminate Parental Rights   TP   20   V   -44.4%     Paternity   Voluntary Continuing Services and Support Agreen VA   18   A   +5.9%     Voluntary Continuing Services and Support Agreen VA   18   A   +5.9%     Civil Violation   CI   6   A   -2.33.3%     Other			CF		▼	-17.5%	-27
Motion - Protective Order   MP   33   V -8.3%			RS		▼	-61.5%	-96
Non-Family Abuse Protective Order			MP		▼	-8.3%	-3
Violation of Protective Order   PV   3   V   -66.7%		Non-Family Abuse Protective Order	AP		<b>A</b>	+108.3%	+13
Restricted License for Non-Support			PV		▼	-66.7%	-6
Total			SL		▼		-4
Misdemeanor			-	1,918	▼		-239
Misdemeanor	luvonilo	Custody Visitation	CV	1,292	<b>A</b>	+12.5%	+144
Traffic         T         120         ▼ -14.9%           Abuse and Neglect         AN         110         ▲ +26.4%           Remand Visitation         RV         94         ▼ -60.0%           Remand Custody         RC         93         ▼ -60.3%           Foster Care Review         FC         91         ▼ -26.0%           Truancy         TR         54         ▲ +63.6%           Felony         DF         42         ▼ -27.6%           Permanency Planning         PH         35         ▼ -20.5%           Temporary Detention Order         TD         33         ▲ +13.8%           Emergency Custody Order         EC         31         ▼ -13.9%           Motion - Protective Order         MP         29         ▼ -38.3%           Initial Foster Care         IF         23         ▼ -14.8%           Child In Need of Services         CS         22         ▼ -18.5%           Terminate Parental Rights         TP         20         ▼ -44.4%           Paternity         PT         18         ▲ +5.9%           Voluntary Continuing Services and Support Agreen VA         18         ▲ +5.00%           Status         ST         12         ▼ -7.7%	Juvernie		DM		<b>A</b>	+2.9%	+6
Abuse and Neglect Remand Visitation RV 94 Remand Custody RC 93 V-60.0% Remand Custody RC 93 V-60.3% Foster Care Review FC 91 V-26.0% Truancy TR 54 A+63.6% Felony Permanency Planning PH 35 Temporary Detention Order TD 33 A+13.8% Emergency Custody Order EC 31 V-13.9% Motion - Protective Order MP 29 V-38.3% Initial Foster Care IF 23 V-14.8% Child In Need of Services CS 22 V-18.5% Terminate Parental Rights Paternity Voluntary Continuing Services and Support Agreen VA Status Non-Family Abuse Protective Order AP 10 Xin Albase A-20.0% Family Abuse - Protective Order FP 4 A-33.3% Other Relief of Custody CR Restoration of Parental Rights RR 2 A-33.3% Relief of Custody CR Restoration of Parental Rights RR 2 A-33.3% Capias Emancipation EP 10 Qualified Residential Treatment QR 0 V-100.0% -8.1% -8.1%		Traffic	T		▼		-21
Remand Visitation   RV   94   V   -60.0%   Remand Custody   RC   93   V   -60.3%   Foster Care Review   FC   91   V   -26.0%   Truancy   TR   54		Abuse and Neglect	AN		<b>A</b>	+26.4%	+23
Remand Custody   RC   93			RV		▼	-60.0%	-141
Foster Care Review FC 91			RC		▼		-141
Truancy			FC		▼		-32
Felony					•		+21
Permanency Planning							-16
Temporary Detention Order			PH		▼		-9
Emergency Custody Order   EC   31					•		+4
Motion - Protective Order					<b>V</b>		-5
Initial Foster Care					<b>▼</b>		-18
Child In Need of Services       CS       22       ▼       -18.5%         Terminate Parental Rights       TP       20       ▼       -44.4%         Paternity       PT       18       ▲       +5.9%         Voluntary Continuing Services and Support Agreen VA       18       ▲       +5.9%         Voluntary Continuing Services and Support Agreen VA       18       ▲       +5.9%         Status       ST       12       ▼       -7.7%         Non-Family Abuse Protective Order       AP       10       ▼       -37.5%         Civil Violation       CI       6       Φ         Show Cause       SC       6       A       +20.0%         Family Abuse - Protective Order       FP       4       A       -         Special Immigrant Juvenile Status       SI       4       ▼       -33.3%         Other       OT       2       A       -33.3%         Other       OT       2       A       -33.3%         Relief of Custody       CR       2       A       -         Restoration of Parental Rights       RR       2       A       -         Capias       CA       1       +         Emancipati					<b>▼</b>		-4
Terminate Parental Rights					<u> </u>		-5
Paternity Voluntary Continuing Services and Support Agreen VA Status Status Non-Family Abuse Protective Order AP Civil Violation CI Show Cause Family Abuse - Protective Order FP ASpecial Immigrant Juvenile Status Other CR Relief of Custody Restoration of Parental Rights RR Capias Emancipation Qualified Residential Treatment QR  Total  A +5.9% +50.0%  18 A +50.0%  -7.7%  18 A +50.0%  10 A -37.5%  10 Confidence A +20.0%  A -23.3%  Confidence A -33.3%  Confidence A -33.3%  Confidence A -33.3%  Confidence A -2 A -33.3%  Confidence A -2 Confidence A -2 Confidence A -30.0%  Confidence A -4 Confidence A -5 Confidence					_		-16
Voluntary Continuing Services and Support Agreem VA       18       ▲       +50.0%         Status       ST       12       ▼       -7.7%         Non-Family Abuse Protective Order       AP       10       ▼       -37.5%         Civil Violation       CI       6       Φ         Show Cause       SC       6       ▲       +20.0%         Family Abuse - Protective Order       FP       4       ▲       -         Special Immigrant Juvenile Status       SI       4       ▼       -33.3%         Other       OT       2       ▲       -33.3%         Relief of Custody       CR       2       Φ         Restoration of Parental Rights       RR       2       A       -         Capias       CA       1       Φ         Emancipation       EP       1       Φ         Qualified Residential Treatment       QR       0       ▼       -100.0%         Total       2,386       ▼       -8.1%       -					<u>.</u>		+1
Status							+6
Non-Family Abuse Protective Order		· · · · · · · · · · · · · · · · · · ·	_		_		-1
Civil Violation       CI       6       →       +20.0%         Show Cause       SC       6       →       +20.0%         Family Abuse - Protective Order       FP       4       →       -         Special Immigrant Juvenile Status       SI       4       ▼       -33.3%         Other       OT       2       →       -33.3%         Relief of Custody       CR       2       →         Restoration of Parental Rights       RR       2       →       -         Capias       CA       1       →         Emancipation       EP       1       →         Qualified Residential Treatment       QR       0       ▼       -100.0%         Total       2,386       ▼       -8.1%       -					· ·		-6
Show Cause						31.370	_
Family Abuse - Protective Order  Special Immigrant Juvenile Status Other Other Other Relief of Custody Restoration of Parental Rights Capias Emancipation Qualified Residential Treatment  Total  FP 4 4 7 -33.3% -33.3%  CR 2 4 -33.3%  CR 2 4 -33.3%  CR 2 4 -33.3%  CR 2 -30.0%  Capias CA 1 -0.00%  CA -100.0%  Total  Capias CA 1 -100.0%  CA -8.1%  CA -8.1%  CA -8.1%						±20.0%	+1
Special Immigrant Juvenile Status       SI       4       ▼       -33.3%         Other       OT       2       ▲       -33.3%         Relief of Custody       CR       2       →         Restoration of Parental Rights       RR       2       ▲       -         Capias       CA       1       →         Emancipation       EP       1       →         Qualified Residential Treatment       QR       0       ▼       -100.0%         Total       2,386       ▼       -8.1%       -					<b>7</b>	1 20.0 70	+4
Other         OT         2         ▲         -33.3%           Relief of Custody         CR         2         →           Restoration of Parental Rights         RR         2         ▲         -           Capias         CA         1         →           Emancipation         EP         1         →           Qualified Residential Treatment         QR         0         ▼         -100.0%           Total         2,386         ▼         -8.1%         -					-	_33 3%	-2
Relief of Custody       CR       2       →         Restoration of Parental Rights       RR       2       ▲       -         Capias       CA       1       →         Emancipation       EP       1       →         Qualified Residential Treatment       QR       0       ▼       -100.0%         Total       2,386       ▼       -8.1%       -				·			-1
Restoration of Parental Rights       RR       2       ▲       -         Capias       CA       1       ↔         Emancipation       EP       1       ↔         Qualified Residential Treatment       QR       0       ▼       -100.0%         Total       2,386       ▼       -8.1%       -					⇔	33.370	1
Capias       CA       1          ⊕        Emancipation       EP       1          ⊕        Qualified Residential Treatment       QR       0       ▼       -100.0%         -8.1%       -8.1%       -				_			+2
Emancipation         EP         1         →           Qualified Residential Treatment         QR         0         ▼         -100.0%           Total         2,386         ▼         -8.1%         -				1		-	+2
Qualified Residential Treatment         QR         0         ▼         -100.0%           Total         2,386         ▼         -8.1%         -				l 1			-
Total <b>2,386 ▼</b> -8.1% -				1		-100 09/	- A
			УК				-4 - <b>210</b>
		GRAND TOTAL		4,304	<u> </u>	-9.4%	-449

<sup>\*</sup> Compared to same time period as previous year

<sup>\*\*</sup> Case Type Categories are defined in the 2017 Virginia Judicial Workload Assessment

January 2024 thru December 2024 Dispositions (Compared to January 2023 thru December 2023)

Augusta
District: 25 FIPS: 015

Dispositions by Major Case Category**				
Category	Summary	Change	% Change	Absolute Change
Adult Criminal	792	▼	-14.2%	-131
Child Dependency	299	▼	-10.7%	-36
Child in Need of Services/Supervision	76	<b>A</b>	+26.7%	+16
Custody and Visitation	1,310	<b>A</b>	+12.4%	+145
Delinquency	260	▼	-3.3%	-9
Juvenile Miscellaneous	14			0
New to Workload Study	10	▼	-16.7%	-2
Other	577	<b>A</b>	-41.1%	-403
Protective Orders	276	<b>A</b>	-11.0%	-34
Support	570	▼	+4.8%	+26
Traffic	120	▼	-14.9%	-21
GRAND TOTAL	4,304		-9.4%	-449

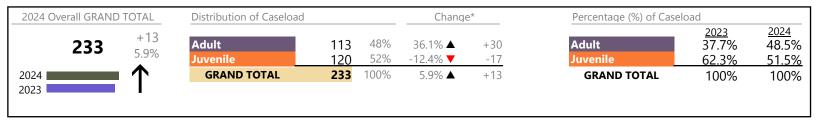
<sup>\*</sup> Compared to same time period as previous year

<sup>\*\*</sup> Case Type Categories are defined in the 2017 Virginia Judicial Workload Assessment

January 2024 thru December 2024 Dispositions (Compared to January 2023 thru December 2023)

Bath

District: 25 FIPS: 017



# **Dispositions by Division & Code**

Division	Case Type Description	Code	Summary	Change	% Change	Absolute Change
Adult	Felony	CF	24	<b>A</b>	+200.0%	+16
Addit	Misdemeanor	CM	24	▼	-20.0%	-6
	Civil Support	VS	22	<b>A</b>	+29.4%	+5
	Other	OT	17	<b>A</b>	+70.0%	+7
	Show Cause	SC	10	<b>A</b>	+66.7%	+4
	Family Abuse - Protective Order	FP	9	<b>A</b>	+125.0%	+5
	Capias	CA	3	<b>A</b>	+50.0%	+1
	Motion - Protective Order	MP	2	<b>A</b>	+100.0%	+1
	Remand Support	RS	2	▼	-50.0%	-2
	Violation Family Abuse Protective Order	PS	0	▼	-100.0%	-1
	Total		113	<b>A</b>	36.1%	+30
Juvenile	Custody Visitation	CV	77	<b>A</b>	+13.2%	+9
Juvenne	Traffic	Т	17	▼	-39.3%	-11
	Misdemeanor	DM	8	$\leftrightarrow$		-
	Abuse and Neglect	AN	7	<b>A</b>	+133.3%	+4
	Civil Violation	CI	4	<b>A</b>	+300.0%	+3
	Child In Need of Services	CS	3	<b>A</b>	-	+3
	Emergency Custody Order	EC	1	▼	-50.0%	-1
	Felony	DF	1	$\leftrightarrow$		-
	Motion - Protective Order	MP	1	<b>A</b>	-	+1
	Other	OT	1	<b>A</b>	-	+1
	Non-Family Abuse Protective Order	AP	0	▼	-100.0%	-5
	Paternity	PT	0	▼	-100.0%	-1
	Remand Custody	RC	0	▼	-100.0%	-10
	Remand Visitation	RV	0	▼	-100.0%	-4
	Status	ST	0	▼	-100.0%	-4
	Truancy	TR	0	<u> </u>	-100.0%	-2
	Total		120	▼	-12.4%	-17
	GRAND TOTAL		233	<b>A</b>	5.9%	+13

### **Dispositions by Major Case Category\*\***

Summary	Change	% Change	<b>Absolute Change</b>
55	<b>A</b>	+31.0%	+13
7	<b>A</b>	+133.3%	+4
3	<b>A</b>	+50.0%	+1
77	▼	+11.6%	+8
9	$\leftrightarrow$		0
0	▼	-100.0%	-4
4	<b>A</b>	+300.0%	+3
21	<b>A</b>	-30.0%	-9
12	<b>A</b>	+20.0%	+2
28	<b>A</b>	+27.3%	+6
17	▼	-39.3%	-11
233	<b>A</b>	5.9%	+13
	55 7 3 77 9 0 4 21 12 28 17	55	55

<sup>\*</sup> Compared to same time period as previous year

\*\* Case Type Categories are defined in the 2017 Virginia Judicial Workload Assessment


January 2024 thru December 2024 Dispositions (Compared to January 2023 thru December 2023)

**Bath** District: 25 FIPS: 017

Botetourt

January 2024 thru December 2024 Dispositions (Compared to January 2023 thru December 2023)

District: 25 FIPS: 023



# **Dispositions by Division & Code**

Division	Case Type Description	Code	Summary	Change	% Change	<b>Absolute Change</b>
Adult	Misdemeanor	CM	182	<b>A</b>	+30.0%	+42
Addit	Other	OT	130	▼	-0.8%	-1
	Civil Support	VS	126	▼	-10.0%	-14
	Show Cause	SC	64	▼	-33.3%	-32
	Family Abuse - Protective Order	FP	44	▼	-10.2%	-5
	Felony	CF	35	▼	-35.2%	-19
	Remand Support	RS	32	<b>A</b>	+100.0%	+16
	Motion - Protective Order	MP	17	▼	-15.0%	-3
	Non-Family Abuse Protective Order	AP	12	<b>A</b>	+50.0%	+4
	Capias	CA	10	▼	-50.0%	-10
	Protective Order	PC	1	<b>A</b>	-	+1
	Criminal Support	CS	0		-100.0%	-2
	Total		653	▼	-3.4%	-23
Juvenile	Custody Visitation	CV	283	<u> </u>	-6.6%	-20
	Traffic	T	82	<b>▼</b>	-15.5%	-15
	Remand Custody	RC	69	<u> </u>	+165.4%	+43
	Misdemeanor	DM	62	<b>*</b>	-24.4%	-20
	Remand Visitation	RV	58	<b>A</b>	+222.2%	+40
	Abuse and Neglect	AN	20	<b>A</b>	+17.6%	+3
	Child In Need of Services	CS	15	<u> </u>	+114.3%	+8
	Civil Violation	CI	15		-21.1%	-4
	Felony	DF	13	<b>T</b>	-45.8%	-11 +6
	Emergency Custody Order	EC PH	8	<b>A</b>	+300.0% +33.3%	+0
	Permanency Planning Motion - Protective Order	MP	8 6	<b>A</b>	+33.3%	+4
	Truancy	TR	6	<b>A</b>	+100.0%	+4
	Foster Care Review	FC	4	•	-20.0%	+3 -1
	Status	ST	4	× ×	+33.3%	+1
	Temporary Detention Order	TD	4		+300.0%	+3
	Family Abuse - Protective Order	FP	3	<b>A</b>	+200.0%	+2
	Initial Foster Care	IF	2		+100.0%	+1
	Mental Commitment	MC	2	$\leftrightarrow$	1 100.070	-
	Non-Family Abuse Protective Order	AP	2	<b>▼</b>	-33.3%	-1
	Restoration of Parental Rights	RR	2	À	-	+2
	Voluntary Continuing Services and Suppor		2	_	_	+2
	Relief of Custody	CR	1	_	_	+1
	Show Cause	SC	1	<u></u> ▼	-83.3%	-5
	Terminate Parental Rights	TP	1	$\leftrightarrow$	00.070	-
	Paternity	PT	0	▼	-100.0%	-3
	Special Immigrant Juvenile Status	SI	Ŏ	<b>V</b>	-100.0%	-1
	Total		673	<b>A</b>	6.3%	+40
	GRAND TOTAL		1,326	<b>A</b>	1.3%	+17

#### **Dispositions by Major Case Category\*\***

Category	Summary	Change	% Change	Absolute Change
Adult Criminal	254	<b>A</b>	+2.0%	+5
Child Dependency	38	<b>A</b>	+26.7%	+8

<sup>\*</sup> Compared to same time period as previous year

<sup>\*\*</sup> Case Type Categories are defined in the 2017 Virginia Judicial Workload Assessment

The data reported reflect the case management system. The case types reported may not necessitate judicial involvement.

January 2024 thru December 2024 Dispositions (Compared to January 2023 thru December 2023)

**Botetourt**District: 25 FIPS: 023

Child in Need of Services/Supervision	21	<b>A</b>	+110.0%	+11
Custody and Visitation	283	▼	-7.5%	-23
Delinquency	76	▼	-32.1%	-36
Juvenile Miscellaneous	4	<b>A</b>	+33.3%	+1
New to Workload Study	15	▼	-25.0%	-5
Other	305	<b>A</b>	+55.6%	+109
Protective Orders	84	<b>A</b>	+1.2%	+1
Support	164	▼	-19.2%	-39
Traffic	82	▼	-15.5%	-15
GRAND TOTAL	1,326	<b>A</b>	1.3%	+17

<sup>\*</sup> Compared to same time period as previous year

<sup>\*\*</sup> Case Type Categories are defined in the 2017 Virginia Judicial Workload Assessment


**Buena Vista** 

FIPS: 530

January 2024 thru December 2024 Dispositions (Compared to January 2023 thru December 2023)

2024 <u>2023</u> 52.3% 50.8%

District: 25



# **Dispositions by Division & Code**

Division	Cose Time Description	Code	6	Cl	0/ 61	Alexal to Classical
	Case Type Description		Summary	Change	% Change	Absolute Change
Adult	Civil Support	VS	60	<b>A</b>	+71.4%	+25
riddic	Misdemeanor	CM	60	▼	-4.8%	-3
	Other	OT	51	▼	-21.5%	-14
	Show Cause	SC	41	<b>A</b>	+215.4%	+28
	Family Abuse - Protective Order	FP	25	<b>A</b>	+13.6%	+3
	Felony	CF	18	▼	-25.0%	-6
	Capias	CA	5	<b>A</b>	+25.0%	+1
	Motion - Protective Order	MP	4	$\Leftrightarrow$		
	Remand Support	RS	3	<b>A</b>	+50.0%	+1
	Non-Family Abuse Protective Order	AP	0	▼	-100.0%	
	Total		267	<b>A</b>	13.6%	+32
Juvenile	Custody Visitation	CV	118	▼	-3.3%	-4
paveille	Permanency Planning	PH	18	<b>A</b>	+260.0%	+13
	Truancy	TR	17	<b>A</b>	+88.9%	+8
	Abuse and Neglect	AN	14	▼	-6.7%	-1
	Misdemeanor	DM	13	▼	-50.0%	-13
	Foster Care Review	FC	9	▼	-10.0%	-1
	Initial Foster Care	IF	9	▼	-10.0%	-1
	Motion - Protective Order	MP	8	<b>A</b>	+300.0%	+6
	Remand Custody	RC	7	<b>A</b>	+250.0%	+5
	Child In Need of Services	CS	6	<b>A</b>	+500.0%	+ 5
	Traffic	T	4	▼	-33.3%	-2
	Civil Violation	CI	3	▼	-57.1%	-4
	Remand Visitation	RV	3	<b>A</b>	+200.0%	+2
	Status	ST	3			
	Felony	DF	2	▼	-50.0%	-2
	Non-Family Abuse Protective Order	AP	2	<b>A</b>	_	+2
	Temporary Detention Order	TD	2	<b>A</b>	-	+2
	Child at Risk	RI	1	<b>A</b>	_	+1
Emand Emerg Other Show	Emancipation	EP	1	<b>A</b>	-	+1
	Emergency Custody Order	EC	1	<b>A</b>	-	+ 1
		OT	1	$\leftrightarrow$		
	Show Cause	SC	1	<b>A</b>	_	+1
	Voluntary Continuing Services and Suppo	rt Agreen VA	1	▼	-50.0%	-1
	Paternity	PT	Ö	▼	-100.0%	-2
	Total	-	244	<b>A</b>	7.0%	+16
	GRAND TOTAL		511		10.4%	+48

### **Dispositions by Major Case Category\*\***

Category	Summary	Change	% Change	Absolute Change
Adult Criminal	96	<b>A</b>	+2.1%	+2
Child Dependency	52	<b>A</b>	+23.8%	+10
Child in Need of Services/Supervision	24	<b>A</b>	+140.0%	+14
Custody and Visitation	118	▼	-4.8%	-6
Delinquency	15	▼	-50.0%	-15
Juvenile Miscellaneous	4	<b>A</b>	+33.3%	+1

<sup>\*</sup> Compared to same time period as previous year

<sup>\*\*</sup> Case Type Categories are defined in the 2017 Virginia Judicial Workload Assessment

The data reported reflect the case management system. The case types reported may not necessitate judicial involvement.

January 2024 thru December 2024 Dispositions (Compared to January 2023 thru December 2023)

**Buena Vista**District: 25 FIPS: 530

New to Workload Study	3	▼	-57.1%	-4
Other	68	<b>_</b>	-4.2%	-3
Protective Orders	39	<b>A</b>	+25.8%	+8
Support	88	<b>A</b>	+95.6%	+43
Traffic	4	▼	-33.3%	-2
GRAND TOTAL	511	<b>A</b>	10.4%	+48

<sup>\*</sup> Compared to same time period as previous year

<sup>\*\*</sup> Case Type Categories are defined in the 2017 Virginia Judicial Workload Assessment

January 2024 thru December 2024 Dispositions (Compared to January 2023 thru December 2023)

Craig
District: 25 FIPS: 045

2024 Overall GRAND TOTAL Distribution of Caseload Change\* Percentage (%) of Caseload 2024 57.6% <u>2023</u> -32 58% Adult 21.6% ▲ +25 Adult 141 41.9% -11.6% Juvenile 42% -35.4% **T** -57 104 Juvenile 58.1% <u>42.4%</u> **GRAND TOTAL GRAND TOTAL** 2024 | 245 100% -11.6% **T** -32 100% 100% 2023

### **Dispositions by Division & Code**

Division	Case Type Description	Code	Summary	Change	% Change	Absolute Change
Adult	Misdemeanor	CM	33	<b>A</b>	+43.5%	+10
Aduit	Civil Support	VS	31	<b>A</b>	+34.8%	+8
	Show Cause	SC	23	<b>A</b>	+27.8%	+5
	Other	ОТ	19	<b>_</b>	-32.1%	-9
	Felony	CF	15	<b>A</b>	+650.0%	+13
	Family Abuse - Protective Order	FP	7	▼	-30.0%	-3
	Motion - Protective Order	MP	6	<b>A</b>	+20.0%	+1
	Non-Family Abuse Protective Order	AP	4	<b>A</b>	+100.0%	+2
	Remand Support	RS	2	<b>A</b>	+100.0%	+1
	Violation Family Abuse Protective Order	PS	1	<b>A</b>	-	+1
	Capias	CA	0	▼	-100.0%	-4
	Total		141	<b>A</b>	21.6%	+25
Juvenile	Custody Visitation	CV	30	▼	-71.2%	-74
Javenne	Traffic	T	12	<b>A</b>	+100.0%	+6
	Remand Custody	RC	9	<b>A</b>	+800.0%	+8
	Foster Care Review	FC	8	<b>A</b>	+60.0%	+3
	Misdemeanor	DM	8	<b>A</b>	+33.3%	+2
	Initial Foster Care	IF	7	<b>A</b>	+600.0%	+6
	Remand Visitation	RV	7	<b>A</b>	+600.0%	+6
	Abuse and Neglect	AN	6	<b>A</b>	+200.0%	+4
	Permanency Planning	PH	4	▼	-20.0%	-1
	Truancy	TR	3	▼	-25.0%	-1
	Motion - Protective Order	MP	2	▼	-33.3%	-1
	Temporary Detention Order	TD	2	<b>A</b>	-	+2
	Felony	DF	1	▼	-66.7%	-2
	Non-Family Abuse Protective Order	AP	1	<b>A</b>	-	+1
	Show Cause	SC	1	▼	-50.0%	-1
	Status	ST	1	<b>A</b>	-	+1
	Terminate Parental Rights	TP	1	▼	-92.3%	-12
	Voluntary Continuing Services and Suppor	t Agreen <b>VA</b>	1	$\Leftrightarrow$		-
	Child In Need of Services	CS	0	▼	-100.0%	-2
	Entrustment	ET	0	▼	-100.0%	-1
	Qualified Residential Treatment	QR	0	▼	-100.0%	-1
	Total		104	▼	-35.4%	-57
						-

### **Dispositions by Major Case Category\*\***

**GRAND TOTAL** 

Category	Summary	Change	% Change	Absolute Change
Adult Criminal	61	<b>A</b>	+38.6%	+17
Child Dependency	27	<b>A</b>	-6.9%	-2
Child in Need of Services/Supervision	3	▼	-50.0%	-3
Custody and Visitation	30	▼	-71.2%	-74
Delinquency	10	▼	-9.1%	-1
Juvenile Miscellaneous	1	<b>A</b>	-	+1
Other	39	<b>A</b>	+25.8%	+8
Protective Orders	20			0

245

-11.6%

-32

<sup>\*</sup> Compared to same time period as previous year

<sup>\*\*</sup> Case Type Categories are defined in the 2017 Virginia Judicial Workload Assessment

The data reported reflect the case management system. The case types reported may not necessitate judicial involvement.

January 2024 thru December 2024 Dispositions (Compared to January 2023 thru December 2023)

Craig
District: 25 FIPS: 045

Support	42	<b>A</b>	+61.5%	+16
Traffic	12	<b>A</b>	+100.0%	+6
GRAND TOTAL	245	•	-11.6%	-32

The data reported reflect the case management system. The case types reported may not necessitate judicial involvement.


<sup>\*</sup> Compared to same time period as previous year

<sup>\*\*</sup> Case Type Categories are defined in the 2017 Virginia Judicial Workload Assessment

**Highland** 

January 2024 thru December 2024 Dispositions (Compared to January 2023 thru December 2023)

District: 25 FIPS: 091



### **Dispositions by Division & Code**

Division	Case Type Description	Code	Summary	Change	% Change	Absolute Change
Adult	Misdemeanor	CM	13	▼	-50.0%	-13
Addit	Felony	CF	9	<b>A</b>	+200.0%	+6
	Non-Family Abuse Protective Order	AP	5	<b>A</b>	+400.0%	+4
	Other	OT	4	<b>A</b>	-42.9%	-3
	Show Cause	SC	4	<b>A</b>	+100.0%	+2
	Capias	CA	2	▼	-50.0%	-2
	Civil Support	VS	2	▼	-60.0%	-3
	Remand Support	RS	2	<b>A</b>	-	+2
	Family Abuse - Protective Order	FP	1	▼	-80.0%	-4
	Total		42	▼	-20.8%	-11
Juvenile	Custody Visitation	CV	17	▼	-41.4%	-12
Juvernie	Traffic	Т	14	<b>A</b>	+250.0%	+10
	Misdemeanor	DM	4	▼	-50.0%	-4
	Remand Custody	RC	4	<b>A</b>	-	+4
	Remand Visitation	RV	4	<b>A</b>	-	+4
	Paternity	PT	3	<b>A</b>	-	+3
	Abuse and Neglect	AN	2	▼	-60.0%	-3
	Foster Care Review	FC	0	▼	-100.0%	-1
	Initial Foster Care	IF	0	▼	-100.0%	-1
	Total		48		0.0%	0
	GRAND TOTAL		90	▼	-10.9%	-11

### **Dispositions by Major Case Category\*\***


Category	Summary	Change	% Change	Absolute Change
Adult Criminal	24	<b>A</b>	-27.3%	-9
Child Dependency	2	▼	-71.4%	-5
Custody and Visitation	20	<b>A</b>	-31.0%	-9
Delinquency	4	▼	-50.0%	-4
Other	14	<b>A</b>	+100.0%	+7
Protective Orders	6			0
Support	6	<b>A</b>	-14.3%	-1
Traffic	14	<b>A</b>	+250.0%	+10
GRAND TOTAL	90	▼	-10.9%	-11

<sup>\*</sup> Compared to same time period as previous year

<sup>\*\*</sup> Case Type Categories are defined in the 2017 Virginia Judicial Workload Assessment

January 2024 thru December 2024 Dispositions (Compared to January 2023 thru December 2023)

**Rockbridge**District: 25 FIPS: 163



## **Dispositions by Division & Code**

Division	Case Type Description	Code	Summary	Change	% Change	Absolute Change
Adult	Misdemeanor	CM	175	<b>A</b>	+19.9%	+29
Adult	Civil Support	VS	149	<b>A</b>	+26.3%	+31
	Other	ОТ	126	<b>A</b>	-0.8%	-1
	Felony	CF	122	<b>A</b>	+121.8%	+67
	Show Cause	SC	99	<b>A</b>	+17.9%	+15
	Family Abuse - Protective Order	FP	62	$\leftrightarrow$		-
	Capias	CA	21	▼	-27.6%	-8
	Motion - Protective Order	MP	14	<b>A</b>	+27.3%	+3
	Non-Family Abuse Protective Order	AP	13	<b>A</b>	+225.0%	+9
	Remand Support	RS	5	▼	-37.5%	-3
	Violation of Protective Order	PV	5	<b>A</b>	+66.7%	+2
	Violation Family Abuse Protective Order	PS	2	<b>A</b>	+100.0%	+1
	Total		793	<b>A</b>	22.4%	+145
Juvenile	Custody Visitation	CV	366	▼	-2.7%	-10
Juvernie	Misdemeanor	DM	76	<b>A</b>	+35.7%	+20
	Traffic	Т	40	<b>A</b>	+60.0%	+15
	Truancy	TR	31	<b>A</b>	+19.2%	+5
	Abuse and Neglect	AN	21	▼	-30.0%	-9
	Motion - Protective Order	MP	15	<b>A</b>	+50.0%	+5
	Felony	DF	14	▼	-44.0%	-11
	Permanency Planning	PH	14	<b>A</b>	+16.7%	+2
	Show Cause	SC	12	<b>A</b>	+100.0%	+6
	Paternity	PT	10	▼	-16.7%	-2
	Status	ST	10	<b>A</b>	+66.7%	+4
	Foster Care Review	FC	7	<b>A</b>	+16.7%	+1
	Initial Foster Care	IF	7	▼	-12.5%	-1
	Child In Need of Services	CS	6	<b>A</b>	+50.0%	+2
	Non-Family Abuse Protective Order	AP	5	▼	-44.4%	-4
	Civil Violation	CI	4	▼	-33.3%	-2
	Emergency Custody Order	EC	3	<b>A</b>	-	+3
	Relief of Custody	CR	3	▼	-62.5%	-5
	Remand Custody	RC	3	▼	-57.1%	-4
	Temporary Detention Order	TD	3	▼	-25.0%	-1
	Family Abuse - Protective Order	FP	2	<b>A</b>	-	+2
	Remand Visitation	RV	2	▼	-71.4%	-5
	Other	OT	1	<b>A</b>	-	+1
	Child at Risk	RI	0	▼	-100.0%	-1
	Emancipation	EP	0	▼	-100.0%	-1
	Qualified Residential Treatment	QR	0		-100.0%	-2
	Special Immigrant Juvenile Status	SI	0	<u>▼</u>	-100.0%	-1
	Voluntary Continuing Services and Support	Agreen VA	0	<u> </u>	-100.0%	-1
	Total		655	<b>A</b>	0.9%	+6
	GRAND TOTAL		1,448	<b>A</b>	11.6%	+151

<sup>\*</sup> Compared to same time period as previous year

<sup>\*\*</sup> Case Type Categories are defined in the 2017 Virginia Judicial Workload Assessment

January 2024 thru December 2024 Dispositions (Compared to January 2023 thru December 2023)

**Rockbridge**District: 25 FIPS: 163

Dispositions by Major Case Category**				
Category	Summary	Change	% Change	Absolute Change
Adult Criminal	383	<b>A</b>	+33.9%	+97
Child Dependency	52	▼	-23.5%	-16
Child in Need of Services/Supervision	38	<b>A</b>	+26.7%	+8
Custody and Visitation	376	▼	-3.1%	-12
Delinquency	101	<b>A</b>	+16.1%	+14
Juvenile Miscellaneous	10	▼	+42.9%	+3
New to Workload Study	4	▼	-42.9%	-3
Other	143	<b>A</b>	-6.5%	-10
Protective Orders	111	<b>A</b>	+15.6%	+15
Support	190	<b>A</b>	+26.7%	+40
Traffic	40	<b>A</b>	+60.0%	+15
GRAND TOTAL	1,448	<b>A</b>	11.6%	+151


<sup>\*</sup> Compared to same time period as previous year

<sup>\*\*</sup> Case Type Categories are defined in the 2017 Virginia Judicial Workload Assessment

Staunton

January 2024 thru December 2024 Dispositions (Compared to January 2023 thru December 2023)

District: 25 FIPS: 790



## **Dispositions by Division & Code**

Division	Case Type Description	Code	Summary	Change	% Change	Absolute Chang
Adult	Show Cause	SC	248	<b>A</b>	+74.6%	+10
Addit	Misdemeanor	CM	238	▼	-11.5%	-3
	Felony	CF	189	▼	-21.9%	-5
Civil Support Other Family Abuse - Protective Capias	Civil Support	VS	148	▼	-5.7%	-
		OT	115	▼	-25.3%	-3
	Family Abuse - Protective Order	FP	92	▼	-4.2%	-
		CA	86	<b>A</b>	+10.3%	+
	Remand Support	RS	17	<b>A</b>	+13.3%	+
	Motion - Protective Order	MP	11	▼	-47.6%	-1
	Violation of Protective Order	PV	9	<b>A</b>	+200.0%	+
	Non-Family Abuse Protective Order	AP	4	<b>A</b>	+100.0%	+
	Restricted License for Non-Support	SL	4	<b>A</b>	+100.0%	+
	Criminal Support	CS	0		-100.0%	_
	Total		1,161	▼	-1.8%	-2
uvenile	Custody Visitation	CV	412	▼	-19.5%	-100
aveille	Abuse and Neglect	AN	83	<b>A</b>	+97.6%	+4
	Misdemeanor	DM	68	<b>A</b>	+19.3%	+1
	Foster Care Review	FC	52	<b>A</b>	+18.2%	+
	Mental Commitment	MC	48	▼	-30.4%	-2
	Traffic	T	37	▼	-35.1%	-2
	Initial Foster Care	IF	26	<b>A</b>	+136.4%	+1
	Remand Custody	RC	24	<b>A</b>	+26.3%	+
	Remand Visitation	RV	22	<b>A</b>	+29.4%	+
	Permanency Planning	PH	21	<b>A</b>	+23.5%	+
	Felony	DF	14	▼	-58.8%	-2
	Motion - Protective Order	MP	14	<b>A</b>	+27.3%	+
	Paternity	PT	13	<b>A</b>	+30.0%	+
	Temporary Detention Order	TD	13	▼	-18.8%	-
	Child In Need of Services	CS	12	<b>A</b>	+100.0%	+
	Terminate Parental Rights	TP	11	▼	-8.3%	-
	Non-Family Abuse Protective Order	AP	7	$\leftrightarrow$		
	Emergency Custody Order	EC	6	$\Leftrightarrow$		
ı	Truancy	TR	6	▼	-53.8%	_
	Special Immigrant Juvenile Status	SI	4	▼	-20.0%	-
	Show Cause	SC	2	<b>A</b>	-	+ )
	Status	ST	2	▼	-60.0%	-
	Voluntary Continuing Services and Support	Agreen VA	1	▼	-66.7%	-;
	Civil Violation	CI	0	▼	-100.0%	-{
	Total		898	▼	-8.0%	-78
						-99

#### **Dispositions by Major Case Category\*\***

Category	Summary	Change	% Change	<b>Absolute Change</b>
Adult Criminal	642	<b>A</b>	-5.2%	-35
Child Dependency	194	<b>A</b>	+50.4%	+65
Child in Need of Services/Supervision	18	<b>A</b>	-5.3%	-1
Custody and Visitation	425	<b>A</b>	-18.6%	-97

<sup>\*</sup> Compared to same time period as previous year

<sup>\*\*</sup> Case Type Categories are defined in the 2017 Virginia Judicial Workload Assessment

The data reported reflect the case management system. The case types reported may not necessitate judicial involvement.

CPSS - JCMS CASELOAD STATISTICS OF THE JUVENILE & DOMESTIC RELATIONS DISTRICT COURTS
January 2024 thru December 2024 Dispositions (Compared to January 2023 thru December 2023)

Staunton District: 25 FIPS: 790

Delinquency	84	<b>A</b>	-7.7%	-7
Juvenile Miscellaneous	2	▼	-60.0%	-3
New to Workload Study	4	▼	-50.0%	-4
Other	245	▼	-17.2%	-51
Protective Orders	128	<b>A</b>	-6.6%	-9
Support	280	<b>A</b>	+29.0%	+63
Traffic	37	▼	-35.1%	-20
GRAND TOTAL	2,059	▼	-4.6%	-99

The data reported reflect the case management system. The case types reported may not necessitate judicial involvement.


3/5/2025 1:04:03PM

<sup>\*</sup> Compared to same time period as previous year

<sup>\*\*</sup> Case Type Categories are defined in the 2017 Virginia Judicial Workload Assessment

**Waynesboro**District: 25 FIPS: 820

January 2024 thru December 2024 Dispositions (Compared to January 2023 thru December 2023)



## **Dispositions by Division & Code**

Division	Case Type Description	Code	Summary	Change	% Change	Absolute Change
Adult	Show Cause	SC	252	<b>A</b>	+30.6%	+5
Adult	Civil Support	VS	247	<b>A</b>	+17.1%	+36
	Misdemeanor	CM	153	▼	-19.9%	-3
	Other	OT	144	▼	-5.9%	-
	Capias	CA	120	<b>A</b>	+34.8%	+3
	Family Abuse - Protective Order	FP	78	<b>A</b>	+9.9%	+
	Felony	CF	76	<b>A</b>	+20.6%	+1
	Remand Support	RS	20	<b>A</b>	+66.7%	+
	Motion - Protective Order	MP	13	▼	-51.9%	-1
	Non-Family Abuse Protective Order	AP	12	<b>A</b>	+500.0%	+1
	Restricted License for Non-Support	SL	5	<b>A</b>	+66.7%	+
	Violation of Protective Order	PV	1	<b>A</b>	-	+
	Total		1,121	<b>A</b>	10.4%	+106
Juvenile	Custody Visitation	CV	469	▼	-14.6%	-80
Javenne	Misdemeanor	DM	92	<b>A</b>	+35.3%	+24
	Foster Care Review	FC	63	▼	-1.6%	-
	Felony	DF	56	<b>A</b>	+133.3%	+3
	Permanency Planning	PH	35	▼	-10.3%	-
	Remand Custody	RC	34	<b>A</b>	+61.9%	+1
	Remand Visitation	RV	34	<b>A</b>	+61.9%	+1
	Temporary Detention Order	TD	23	<b>A</b>	+53.3%	+
	Traffic	Т	23	<b>A</b>	+27.8%	+
	Abuse and Neglect	AN	21	▼	-40.0%	-1
	Truancy	TR	21	▼	-19.2%	-
	Initial Foster Care	IF	15	$\leftrightarrow$		
	Terminate Parental Rights	TP	14	▼	-44.0%	-1
	Paternity	PT	12	▼	-14.3%	-
	Child In Need of Services	CS	9	▼	-18.2%	-
	Show Cause	SC	8	$\leftrightarrow$	+60.0%	+
	Voluntary Continuing Services and Support	t Agreen VA	6	<b>A</b>	+20.0%	+
	Motion - Protective Order	MP	5	▼	-79.2%	-1
Emergency Custo	Emergency Custody Order	EC	4	$\leftrightarrow$		
	Non-Family Abuse Protective Order	AP	4	▼	-42.9%	-
	_	ST	3	▼		
	Child at Risk	RI	0	▼	-100.0%	-1
Other	Other	ОТ	0	▼	-100.0%	-;
	Total		951	▼	-5.5%	-5:
	GRAND TOTAL		2,072	<b>A</b>	2.5%	+5

#### **Dispositions by Major Case Category\*\***

Category	Summary	Change	% Change	Absolute Change
Adult Criminal	447	<b>A</b>	-2.0%	-9
Child Dependency	154	▼	-20.6%	-40
Child in Need of Services/Supervision	30	▼	-21.1%	-8
Custody and Visitation	481	▼	-14.6%	-82
Delinquency	156	<b>A</b>	+62.5%	+60
Juvenile Miscellaneous	3	$\blacksquare$		0

<sup>\*</sup> Compared to same time period as previous year

3/5/2025 1:04:03PM

<sup>\*\*</sup> Case Type Categories are defined in the 2017 Virginia Judicial Workload Assessment

The data reported reflect the case management system. The case types reported may not necessitate judicial involvement.

January 2024 thru December 2024 Dispositions (Compared to January 2023 thru December 2023)

**Waynesboro**District: 25 FIPS: 820

Other	259	<b>A</b>	+13.6%	+31
Protective Orders	112	<b>A</b>	-14.5%	-19
Support	407	<b>A</b>	+38.4%	+113
Traffic	23	<b>A</b>	+27.8%	+5
GRAND TOTAL	2,072	<b>A</b>	2.5%	+51


<sup>\*</sup> Compared to same time period as previous year

<sup>\*\*</sup> Case Type Categories are defined in the 2017 Virginia Judicial Workload Assessment

January 2024 thru December 2024 Dispositions (Compared to January 2023 thru December 2023)

Clarke

District: 26 FIPS: 043



# **Dispositions by Division & Code**

Division	Case Type Description	Code	Summary	Change	% Change	Absolute Change
Adult	Show Cause	SC	55	▼	+5.8%	+3
Addit	Civil Support	VS	43	▼	-14.0%	-7
	Misdemeanor	CM	42	<b>A</b>	+27.3%	+(
	Other	OT	31	▼	-20.5%	-8
	Capias	CA	15	<b>A</b>	+66.7%	+
	Family Abuse - Protective Order	FP	12	$\Leftrightarrow$		
	Remand Support	RS	9	<b>A</b>	+125.0%	+
	Motion - Protective Order	MP	6	<b>A</b>	+500.0%	+
	Felony	CF	5	$\Leftrightarrow$		
	Violation of Protective Order	PV	2	<b>A</b>	-	+
	Non-Family Abuse Protective Order	AP	1	$\leftrightarrow$		
	Total		221	<b>A</b>	7.3%	+1
Juvenile	Custody Visitation	CV	158	<b>A</b>	+14.5%	+2
	Misdemeanor	DM	36	<b>A</b>	+20.0%	+
	Traffic	Т	21	<b>A</b>	+200.0%	+1
	Civil Violation	CI	15	<b>A</b>	+50.0%	+
	Remand Custody	RC	14	<b>A</b>	+100.0%	+
	Remand Visitation	RV	14	<b>A</b>	+100.0%	+
	Abuse and Neglect	AN	10	<b>A</b>	+11.1%	+
	Paternity	PT	9	$\Leftrightarrow$		
	Permanency Planning	PH	8	<b>A</b>	+166.7%	+
	Status	ST	8	<b>A</b>	+60.0%	+
	Foster Care Review	FC	7	<b>A</b>	+75.0%	+
	Emergency Custody Order	EC	5	$\leftrightarrow$		
	Motion - Protective Order	MP	5	<b>A</b>	+150.0%	+
	Temporary Detention Order	TD	5	<b>A</b>	+25.0%	+
	Show Cause	SC	4	<b>A</b>	-	+
	Truancy	TR	4	<b>A</b>	-	+
	Felony	DF	3	<b>A</b>	+200.0%	+
	Initial Foster Care	IF	3	<b>A</b>	+200.0%	+
	Special Immigrant Juvenile Status	SI	2	$\leftrightarrow$		
	Capias	CA	1	$\Leftrightarrow$		
	Entrustment	ET	1_	<b>A</b>	-	+
	Mental Commitment	MC	1	<b>A</b>	-	+
	Non-Family Abuse Protective Order	AP	1	<b>A</b>	-	+
	Other	OT	1	<b>A</b>	-	+
	Terminate Parental Rights	TP	0	▼	-100.0%	-
	Total		336	<b>A</b>	33.9%	+8
	GRAND TOTAL		557	<b>A</b>	21.9%	+100

# **Dispositions by Major Case Category\*\***

Category	Summary	Change	% Change	<b>Absolute Change</b>
Adult Criminal	104	<b>A</b>	+38.7%	+29
Child Dependency	29	<b>A</b>	+26.1%	+6
Child in Need of Services/Supervision	4	<b>A</b>	-	+4
Custody and Visitation	167	<b>A</b>	+13.6%	+20
Delinquency	44	<b>A</b>	+37.5%	+12

<sup>\*</sup> Compared to same time period as previous year

<sup>\*\*</sup> Case Type Categories are defined in the 2017 Virginia Judicial Workload Assessment

The data reported reflect the case management system. The case types reported may not necessitate judicial involvement.

CPSS - JCMS CASELOAD STATISTICS OF THE JUVENILE & DOMESTIC RELATIONS DISTRICT COURTS January 2024 thru December 2024 Dispositions (Compared to January 2023 thru December 2023)				Clarke	
				FIPS: 043	
Juvenile Miscellaneous	8	<b>A</b>	+60.0%	+3	
New to Workload Study	17	<b>A</b>	+41.7%	+5	
Other	80	<b>A</b>	+21.2%	+14	
Protective Orders	25	<b>A</b>	+56.3%	+9	
Support	58	<b>A</b>	-21.6%	-16	
Traffic	21	<b>A</b>	+200.0%	+14	

557

21.9%

+100

CPSS - JCMS CASELOAD STATISTICS OF THE JUVENILE & DOMESTIC RELATIONS DISTRICT COURTS

**GRAND TOTAL** 


<sup>\*</sup> Compared to same time period as previous year

<sup>\*\*</sup> Case Type Categories are defined in the 2017 Virginia Judicial Workload Assessment

Frederick

January 2024 thru December 2024 Dispositions (Compared to January 2023 thru December 2023)

District: 26 FIPS: 069



# Dispositions by Division & Code

Division	Case Type Description	Code	Summary	Change	% Change	Absolute Change
Adult	Misdemeanor	CM	404	<b>A</b>	+19.2%	+65
Addit	Show Cause	SC	383	<b>A</b>	+6.1%	+22
	Civil Support	VS	357	▼	-9.4%	-37
	Other	ОТ	239	<b>A</b>	+3.5%	+8
	Capias	CA	141	<b>A</b>	+48.4%	+46
	Family Abuse - Protective Order	FP	131	▼	-5.1%	-7
	Felony	CF	68	<b>A</b>	+3.0%	+2
	Remand Support	RS	48	▼	-11.1%	-6
	Violation of Protective Order	PV	14	▼	-6.7%	-1
	Motion - Protective Order	MP	12	<b>A</b>	+9.1%	+1
	Non-Family Abuse Protective Order	AP	8	<b>A</b>	+33.3%	+2
	Protective Order	PC	4	▼	-42.9%	-3
	Restricted License for Non-Support	SL	11	<b>A</b>	-	+1
	Violation Family Abuse Protective Order	PS	1	$\leftrightarrow$		-
	Bond Forfeiture	BF	0		-100.0%	-1
	Total		1,811		5.4%	+92
Juvenile	Custody Visitation	CV	1,254	▼	-8.0%	-109
Javenne	Misdemeanor	DM	196	<b>A</b>	+16.0%	+27
	Traffic	T	118	<b>A</b>	+28.3%	+26
	Remand Visitation	RV	83	▼	-6.7%	-6
	Remand Custody	RC	81	▼	-2.4%	-2
	Felony	DF	47	<b>A</b>	+42.4%	+14
	Paternity	PT	45	<b>A</b>	+4.7%	+2
	Status	ST	32	▼	+3.2%	+1
	Abuse and Neglect	AN	30	▼	-43.4%	-23
	Foster Care Review	FC	30	▼	-23.1%	-9
	Special Immigrant Juvenile Status	SI	24	$\leftrightarrow$		-
	Truancy	TR	23	▼	-34.3%	-12
	Permanency Planning	PH	21	▼	-30.0%	-9
	Motion - Protective Order	MP	18	$\leftrightarrow$		-
	Initial Foster Care	IF	15	<b>A</b>	+15.4%	+2
	Terminate Parental Rights	TP	12	<b>A</b>	+9.1%	+1
	Non-Family Abuse Protective Order	AP	8	▼	-52.9%	-9
	Temporary Detention Order	TD	8	▼	-52.9%	-9
	Emergency Custody Order	EC	7	▼	-30.0%	-3
	Civil Violation	CI	5	▼	-37.5%	-3
	Family Abuse - Protective Order	FP	4	<b>A</b>	+100.0%	+2
	Other	ОТ	4	▼	-42.9%	-3
	Child In Need of Services	CS	1	▼	-66.7%	-2
	Show Cause	SC	1	<b>A</b>	-	+1
	Voluntary Continuing Services and Support	Agreen VA	1	▼	-66.7%	-2
	Child at Risk	RI	0	▼	-100.0%	-1
	Emancipation	EP	0	▼	-100.0%	-1
	Qualified Residential Treatment	QR	0	▼	-100.0%	-3
	Total		2,068	▼	-5.9%	-130
	GRAND TOTAL		3,879	▼	-1.0%	-38

<sup>\*</sup> Compared to same time period as previous year

<sup>\*\*</sup> Case Type Categories are defined in the 2017 Virginia Judicial Workload Assessment

January 2024 thru December 2024 Dispositions (Compared to January 2023 thru December 2023)

**Frederick**District: 26 FIPS: 069

Dispositions by Major Case Category**				
Category	Summary	Change	% Change	Absolute Change
Adult Criminal	884	▼	+16.0%	+122
Child Dependency	109	▼	-28.8%	-44
Child in Need of Services/Supervision	24	▼	-36.8%	-14
Custody and Visitation	1,299	▼	-7.6%	-107
Delinquency	244	<b>A</b>	+20.8%	+42
Juvenile Miscellaneous	32	▼		0
New to Workload Study	29	▼	-9.4%	-3
Other	470	<b>A</b>	-4.3%	-21
Protective Orders	181	<b>A</b>	-5.7%	-11
Support	489	<b>A</b>	-5.4%	-28
Traffic	118	<b>A</b>	+28.3%	+26
GRAND TOTAL	3,879	▼	-1.0%	-38

<sup>\*</sup> Compared to same time period as previous year

<sup>\*\*</sup> Case Type Categories are defined in the 2017 Virginia Judicial Workload Assessment

January 2024 thru December 2024 Dispositions (Compared to January 2023 thru December 2023)

Page District: 26 FIPS: 139



# Dispositions by Division & Code

Division	Case Type Description	Code	Summary	Change	% Change	Absolute Change
Adult	Misdemeanor	CM	146	▼	-5.8%	_9
Adult	Show Cause	SC	131	▼	-31.8%	-61
	Civil Support	VS	127	▼	-15.3%	-23
	Other	ОТ	118	<b>_</b>	-0.8%	-1
	Family Abuse - Protective Order	FP	65	▼	-23.5%	-20
	Capias	CA	58	▼	-25.6%	-2(
	Felony	CF	58	▼	-14.7%	-1(
	Motion - Protective Order	MP	13	▼	-43.5%	-1(
	Non-Family Abuse Protective Order	AP	3	▼	-40.0%	-2
	Remand Support	RS	3	<b>A</b>	+50.0%	+1
	Restricted License for Non-Support	SL	1	<u> </u>	-	+1
	Violation of Protective Order	PV	1	_	_	+1
	Total		724	▼	-17.4%	-153
Juvenile	Custody Visitation	CV	551	▼	-15.2%	-99
Juvernie	Misdemeanor	DM	74	▼	-11.9%	-10
	Traffic	T	54	▼	-34.1%	-28
	Status	ST	32	<b>A</b>	-20.0%	-8
	Permanency Planning	PH	30	▼	-11.8%	-2
	Foster Care Review	FC	23	<b>V</b>	-8.0%	-2
	Initial Foster Care	IF	13	<b>A</b>	+8.3%	+1
	Truancy	TR	12	_	+300.0%	+9
	Abuse and Neglect	AN	11	<u></u>	-38.9%	- 7
	Show Cause	SC	11	· ·	-21.4%	-3
	Felony	DF	9	<u>.</u>	+28.6%	+2
	Terminate Parental Rights	TP	8	_	-50.0%	-8
	Motion - Protective Order	MP	7	À	+133.3%	+4
	Paternity	PT	7	-	-50.0%	-7
		CA	5	Ă	+400.0%	+4
	Capias Child In Need of Services	CS		<b>-</b>	-16.7%	-1
			5	<u> </u>		
	Non-Family Abuse Protective Order	AP	5	<u> </u>	-44.4%	-2
	Remand Custody	RC	5	<b>A</b>	-	+5
	Remand Visitation	RV	5	<u> </u>	25.00/	+5
	Voluntary Continuing Services and Support Agree		5	<b>A</b>	+25.0%	+1
	Other	OT	4		22.22	
	Emergency Custody Order	EC	2	•	-33.3%	-1
	Entrustment	ET	2	<b>A</b>	-	+2
	Family Abuse - Protective Order	FP	1	<b>A</b>	-	+1
	Special Immigrant Juvenile Status	SI	1	<b>A</b>	-	+1
	Temporary Detention Order	TD	1	<b>A</b>	-	+1
	Child at Risk	RI	0	▼	-100.0%	-1
	Civil Violation	CI	0	▼	-100.0%	-1
	Emancipation	EP	0	▼	-100.0%	-1
	Qualified Residential Treatment	QR	0	▼	-100.0%	-2
	Relief of Custody	CR	0	▼	-100.0%	-2
	Total		883	▼	-14.8%	-153
	GRAND TOTAL		1,607	▼	-16.0%	-306

<sup>\*</sup> Compared to same time period as previous year

<sup>\*\*</sup> Case Type Categories are defined in the 2017 Virginia Judicial Workload Assessment

January 2024 thru December 2024 Dispositions (Compared to January 2023 thru December 2023)

Page District: 26 FIPS: 139

Dispositions by Major Case Category**				
Category	Summary	Change	% Change	Absolute Change
Adult Criminal	334	<b>A</b>	-21.8%	-93
Child Dependency	92	<b>A</b>	-19.3%	-22
Child in Need of Services/Supervision	17	<b>A</b>	+88.9%	+8
Custody and Visitation	558	▼	-16.0%	-106
Delinquency	99	<b>A</b>	-6.6%	-7
Juvenile Miscellaneous	32	<b>A</b>	-22.0%	-9
New to Workload Study	1	<b>A</b>		0
Other	138	<b>A</b>	+7.8%	+10
Protective Orders	94	<b>A</b>	-24.8%	-31
Support	188	<b>A</b>	-13.0%	-28
Traffic	54	▼	-34.1%	-28
GRAND TOTAL	1,607	▼	-16.0%	-306


<sup>\*</sup> Compared to same time period as previous year

<sup>\*\*</sup> Case Type Categories are defined in the 2017 Virginia Judicial Workload Assessment

Rockingham

January 2024 thru December 2024 Dispositions (Compared to January 2023 thru December 2023)

District: 26 FIPS: 165



## **Dispositions by Division & Code**

Division	Case Type Description	Code	Summary	Change	% Change	Absolute Change
A dult	Misdemeanor	СМ	663	<b>A</b>	+29.0%	+149
Adult	Civil Support	VS	593	<b>A</b>	+8.4%	+46
	Show Cause	SC	539	<b>A</b>	+37.2%	+146
	Other	ОТ	419	<b>A</b>	+1.5%	+6
	Felony	CF	277	<b>A</b>	+17.4%	+41
	Family Abuse - Protective Order	FP	265	<b>A</b>	+1.5%	+4
	Capias	CA	151	▼	-22.6%	-44
	Motion - Protective Order	MP	26	▼		-14
	Remand Support	RS	25	▼	-24.2%	-8
	Non-Family Abuse Protective Order	AP	16	<b>A</b>	+60.0%	+6
	Violation of Protective Order	PV	14	▼	-50.0%	-14
	Violation Family Abuse Protective Order	PS	2	$\leftrightarrow$		_
	Bond Forfeiture	BF	1	▼	-50.0%	-1
	Return of Desposit (Bondsman)	RD	1	<b>A</b>	-	+1
	Restricted License for Non-Support	SL	0	▼	-100.0%	-6
	Total		2,992	<b>A</b>	11.6%	+312
Juvenile	Custody Visitation	CV	1,674	<b>A</b>	+9.2%	+141
Juvernie	Misdemeanor	DM	405	▼	-6.5%	-28
	Traffic	T	309	▼	-10.4%	-36
	Abuse and Neglect	AN	270	<b>A</b>	+12.0%	+29
	Motion - Protective Order	MP	139	<b>A</b>	+33.7%	+35
	Permanency Planning	PH	135	<b>A</b>	+3.8%	+5
	Felony	DF	98	<b>A</b>	+96.0%	+48
	Foster Care Review	FC	90	<b>A</b>	+9.8%	+8
	Initial Foster Care	IF	70	<b>A</b>	+94.4%	+34
	Paternity	PT	64	<b>A</b>	+18.5%	+10
	Special Immigrant Juvenile Status	SI	64	<b>A</b>	+16.4%	+9
	Remand Custody	RC	50	▼	-27.5%	-19
	Remand Visitation	RV	46	▼	-31.3%	-21
	Show Cause	SC	42	<b>A</b>	+20.0%	+7
	Terminate Parental Rights	TP	40	▼	-23.1%	-12
	Truancy	TR	39	▼	-22.0%	-11
	Entrustment	ET	36	<b>A</b>	+38.5%	+10
	Status	ST	32	▼	+6.7%	+2
	Non-Family Abuse Protective Order	AP	22	<b>A</b>	+69.2%	+9
	Child In Need of Services	CS	21	<b>A</b>	+61.5%	+8
	Voluntary Continuing Services and Support Agreen		20	<b>A</b>	+42.9%	+6
	Civil Violation	CI	13	▼	-18.8%	-3
	Relief of Custody	CR	8	▼	-33.3%	-4
	Temporary Detention Order	TD	7	▼	-12.5%	-1
	Capias	CA	6	<b>A</b>	+100.0%	+3
	Other	OT	5	<b>A</b>	+150.0%	+3
	Emergency Custody Order	EC	4	▼	-20.0%	-1
	Family Abuse - Protective Order	FP	1	<b>A</b>	-	+1
	Mental Commitment	MC	1			-
	Juvenile Support	JS	0	▼	-100.0%	-1
	Qualified Residential Treatment	QR	0	<u> </u>	-100.0%	-11
	Restoration of Parental Rights	RR	0 744	<b>_</b>		-1
	Total		3,711			+219
	GRAND TOTAL		6,703	<b>A</b>	8.6%	+531

<sup>\*</sup> Compared to same time period as previous year

<sup>\*\*</sup> Case Type Categories are defined in the 2017 Virginia Judicial Workload Assessment

The data reported reflect the case management system. The case types reported may not necessitate judicial involvement.

January 2024 thru December 2024 Dispositions (Compared to January 2023 thru December 2023)

**Rockingham**District: 26 FIPS: 165

**Dispositions by Major Case Category\*\*** 

Category	Summary	Change	% Change	Absolute Change
Adult Criminal	1,368	▼	+19.6%	+224
Child Dependency	669	<b>A</b>	+10.8%	+65
Child in Need of Services/Supervision	71	<b>A</b>	+1.4%	+1
Custody and Visitation	1,738	<b>A</b>	+9.5%	+151
Delinquency	540	<b>A</b>	+5.1%	+26
Juvenile Miscellaneous	32	▼	+6.7%	+2
New to Workload Study	77	▼	+8.5%	+6
Other	558	<b>A</b>	-6.8%	-41
Protective Orders	469	<b>A</b>	+9.6%	+41
Support	872	▼	+11.8%	+92
Traffic	309	▼	-10.4%	-36
GRAND TOTAL	6.703	<b>A</b>	8.6%	+531


<sup>\*</sup> Compared to same time period as previous year

<sup>\*\*</sup> Case Type Categories are defined in the 2017 Virginia Judicial Workload Assessment

Shenandoah

January 2024 thru December 2024 Dispositions (Compared to January 2023 thru December 2023)

District: 26 FIPS: 171



# **Dispositions by Division & Code**

Division	Case Type Description	Code	Summary	Change	% Change	Absolute Change
Adult	Show Cause	SC	269	<b>A</b>	-0.7%	-2
Adult	Civil Support	VS	240	<b>A</b>	+12.7%	+27
	Misdemeanor	CM	237	▼	-18.8%	-55
	Other	OT	170	<b>A</b>	-11.0%	-21
	Felony	CF	151	<b>A</b>	+5.6%	+8
	Family Abuse - Protective Order	FP	83	▼	-13.5%	-13
	Capias	CA	78	<b>A</b>	-25.0%	-26
	Motion - Protective Order	MP	23	<b>A</b>	+4.5%	+1
	Remand Support	RS	12	▼	-14.3%	-2
	Non-Family Abuse Protective Order	AP	10	▼	-28.6%	-4
	Violation of Protective Order	PV	9	<b>A</b>	+125.0%	+5
	Restricted License for Non-Support	SL	4	$\leftrightarrow$		-
	Emergency Custody Order	EC	3		-	+3
	Total		1,289	▼	-5.8%	-79
Juvenile	Custody Visitation	CV	900	▼	-5.9%	-56
Javenne	Misdemeanor	DM	182	<b>A</b>	+41.1%	+53
	Status	ST	65	<b>A</b>	+41.3%	+19
	Show Cause	SC	56	<b>A</b>	+14.3%	+7
	Traffic	Т	54	<b>A</b>	+28.6%	+12
	Truancy	TR	35	•	-10.3%	-4
	Remand Custody	RC	33	<b>A</b>	+3.1%	+1
	Remand Visitation	RV	33	<u> </u>	+3.1%	+1
	Child In Need of Services	CS	32	<b>V</b>	-23.8%	-10
	Felony	DF	31	<b>A</b>	+34.8%	+8
	Permanency Planning	PH	29	<b>A</b>	+20.8%	+5
	Abuse and Neglect	AN	26	<u> </u>	+4.0%	+1 -7
	Paternity	PT	22	<b>▼</b>	-24.1% +200.0%	+10
	Motion - Protective Order Civil Violation	MP CI	15	-	-6.7%	+10
	Foster Care Review	FC	14 12		-33.3%	-1 -6
	Special Immigrant Juvenile Status	SI	10	Ă	+100.0%	+5
	Non-Family Abuse Protective Order	AP	9		+200.0%	+6
	Initial Foster Care	IF	7	<b>-</b>	-22.2%	-2
	Temporary Detention Order	TD	6	<b>.</b>	-40.0%	-4
	Terminate Parental Rights	TP	6	À	+500.0%	+5
	Other	ОТ	4	<b>7</b>	- 500.070	+4
	Relief of Custody	CR	4		+33.3%	+1
	Emergency Custody Order	EC	3	_	+50.0%	+1
	Entrustment	ET	2	<u>−</u>	-66.7%	-4
	Voluntary Continuing Services and Support A		2	· <b>▼</b>	-33.3%	-1
	Capias	CA	1	<b>A</b>	-	+1
	Child at Risk	RI	1	_	_	+1
	Emancipation	EP	1	_	-	+1
	Juvenile Support	JS	1	<b>A</b>	-	+1
	Qualified Residential Treatment	QR	Ö	▼	-100.0%	-2
	Restoration of Parental Rights	RR	Õ	<b>▼</b>	-100.0%	-1
	Total		1,596	<b>A</b>	2.9%	+45

<sup>\*</sup> Compared to same time period as previous year

<sup>\*\*</sup> Case Type Categories are defined in the 2017 Virginia Judicial Workload Assessment

The data reported reflect the case management system. The case types reported may not necessitate judicial involvement.

January 2024 thru December 2024 Dispositions (Compared to January 2023 thru December 2023)

**Shenandoah**District: 26 FIPS: 171

Dispositions by Major Case Category**				
Category	Summary	Change	% Change	Absolute Change
Adult Criminal	666	<b>A</b>	-10.7%	-80
Child Dependency	89	<b>A</b>	-2.2%	-2
Child in Need of Services/Supervision	82	<b>A</b>	-3.5%	-3
Custody and Visitation	922	▼	-6.4%	-63
Delinquency	255	<b>A</b>	+29.4%	+58
Juvenile Miscellaneous	66	<b>A</b>	+43.5%	+20
New to Workload Study	24	<b>A</b>	+20.0%	+4
Other	264	<b>A</b>	-6.4%	-18
Protective Orders	140	<b>A</b>		0
Support	323	<b>A</b>	+13.3%	+38
Traffic	54	<b>A</b>	+28.6%	+12
GRAND TOTAL	2,885	▼	-1.2%	-34


<sup>\*</sup> Compared to same time period as previous year

<sup>\*\*</sup> Case Type Categories are defined in the 2017 Virginia Judicial Workload Assessment

Warren

January 2024 thru December 2024 Dispositions (Compared to January 2023 thru December 2023)

District: 26 FIPS: 187



## **Dispositions by Division & Code**

Division	Case Type Description	Code	Summary	Change	% Change	Absolute Change
Adult	Misdemeanor	CM	248	<b>A</b>	+45.9%	+78
Addit	Civil Support	VS	206	▼	-9.3%	-21
	Other	OT	160	▼	-4.2%	-7
	Show Cause	SC	159	▼	-31.5%	-73
	Felony	CF	132	▼	-15.4%	-24
	Family Abuse - Protective Order	FP	91	▼	-4.2%	-4
	Capias	CA	71	▼	-10.1%	-8
	Motion - Protective Order	MP	19	<b>A</b>	+18.8%	+3
	Remand Support	RS	17	▼	-34.6%	-9
	Violation of Protective Order	PV	14	<b>A</b>	+100.0%	+7
	Non-Family Abuse Protective Order	AP	7	<b>A</b>	+16.7%	+1
	Restricted License for Non-Support	SL	3	<b>A</b>	-	+3
	Bond Forfeiture	BF	1	$\leftrightarrow$		-
	Total		1,128	▼	-4.6%	-54
Juvenile	Custody Visitation	CV	724	▼	-17.9%	-158
Javenne	Misdemeanor	DM	262	<b>A</b>	+85.8%	+121
	Permanency Planning	PH	75	<b>A</b>	+435.7%	+61
	Status	ST	70	<b>A</b>	+100.0%	+35
	Traffic	Т	70	<b>A</b>	+27.3%	+15
	Remand Custody	RC	47	▼	-16.1%	-9
	Remand Visitation	RV	46	▼	-25.8%	-16
	Truancy	TR	39	<b>A</b>	+34.5%	+10
	Paternity	PT	32	<b>A</b>	+10.3%	+3
	Felony	DF	31	<b>A</b>	+138.5%	+18
	Show Cause	SC	25	<b>A</b>	+19.0%	+4
	Terminate Parental Rights	TP	24	<b>A</b>	+1,100.0%	+22
	Foster Care Review	FC	23	▼	-32.4%	-11
	Initial Foster Care	IF	21	▼	-32.3%	-10
	Abuse and Neglect	AN	14	▼	-60.0%	-21
	Non-Family Abuse Protective Order	AP	14	<b>A</b>	+27.3%	+3
	Child In Need of Services	CS	9	<b>A</b>	+200.0%	+6
	Capias	CA	7	<b>A</b>	+40.0%	+2
	Temporary Detention Order	TD	7	<b>A</b>	+40.0%	+2
	Emergency Custody Order	EC	5	$\leftrightarrow$		-
	Civil Violation	CI	3	▼	-72.7%	-8
	Relief of Custody	CR	3	$\leftrightarrow$		-
	Special Immigrant Juvenile Status	SI	3	▼	-25.0%	-1
	Voluntary Continuing Services and Suppo		2	▼	-33.3%	-1
	Child at Risk	RI	1	↔		-
	Motion - Protective Order	MP	1	▼	-90.9%	-10
	Other	ОТ	1	<b>A</b>	-	+1
	Qualified Residential Treatment	QR	0		-100.0%	
	Total		1,559	<u> </u>	3.8%	+57
	GRAND TOTAL		2,687	<b>A</b>	0.1%	+3

<sup>\*</sup> Compared to same time period as previous year

<sup>\*\*</sup> Case Type Categories are defined in the 2017 Virginia Judicial Workload Assessment

January 2024 thru December 2024 Dispositions (Compared to January 2023 thru December 2023)

**GRAND TOTAL** 

Warren
District: 26 FIPS: 187

+3

0.1%

**Dispositions by Major Case Category\*\*** Category Summary Change % Change **Absolute Change Adult Criminal** 559 -2.6% Child Dependency 163 +31.5% +39 Child in Need of Services/Supervision 48 +50.0% +16 **Custody and Visitation** 756 -17.0% -155 Delinquency 325 +80.6% +145Juvenile Miscellaneous 70 +100.0% +35 6 New to Workload Study -60.0% -9 283 Other -11.8% -38 132 **Protective Orders** -5.0% -7 275 Support -23 -7.7% Traffic 70 ▲ +27.3% +15

2,687

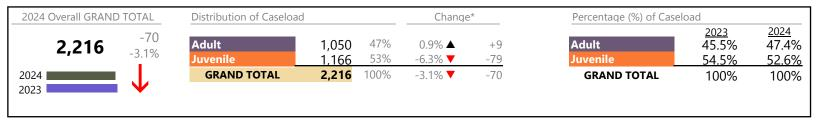
<sup>\*</sup> Compared to same time period as previous year

<sup>\*\*</sup> Case Type Categories are defined in the 2017 Virginia Judicial Workload Assessment

Winchester

January 2024 thru December 2024 Dispositions (Compared to January 2023 thru December 2023)

District: 26 FIPS: 840



# **Dispositions by Division & Code**

Division	Case Type Description	Code	Summary	Change	% Change	<b>Absolute Change</b>
Adult	Misdemeanor	CM	266	<b>A</b>	+12.7%	+30
Adult	Other	ОТ	209	<b>A</b>	+11.2%	+21
	Show Cause	SC	173	▼	-7.5%	-14
	Civil Support	VS	147	<b>A</b>	+4.3%	+6
	Felony	CF	81	<b>A</b>	+17.4%	+12
	Family Abuse - Protective Order	FP	61	▼	-27.4%	-23
	Capias	CA	60	▼	-20.0%	-15
	Protective Order	PC	17	▼	-32.0%	-8
	Violation of Protective Order	PV	14	<b>A</b>	+27.3%	+3
	Motion - Protective Order	MP	9	▼	-25.0%	-3
	Remand Support	RS	9	<b>A</b>	+80.0%	+4
	Non-Family Abuse Protective Order	AP	2	▼	-71.4%	-5
	Restricted License for Non-Support	SL	2	<b>A</b>	-	+2
	Violation Family Abuse Protective Order	PS	0	▼	-100.0%	-1
	Total		1,050		0.9%	+9
Juvenile	Custody Visitation	CV	558	▼	-10.0%	-62
Javenne	Misdemeanor	DM	219	<b>A</b>	+49.0%	+72
	Felony	DF	53	<b>A</b>	+39.5%	+15
	Traffic	Т	53	▼	-5.4%	-3
	Abuse and Neglect	AN	49	▼	-10.9%	-6
	Status	ST	27	▼	+8.0%	+2
	Permanency Planning	PH	23	▼	-11.5%	-3
	Foster Care Review	FC	22	▼	-31.3%	-10
	Truancy	TR	22	▼	-12.0%	-3
	Paternity	PT	20	▼	-59.2%	-29
	Special Immigrant Juvenile Status	SI	16	▼	-38.5%	-10
	Emergency Custody Order	EC	13	▼	-13.3%	-2
	Civil Violation	CI	12	<b>A</b>	+20.0%	+2
	Initial Foster Care	IF	12	▼	-36.8%	-7
	Temporary Detention Order	TD	12	▼	-14.3%	-2
	Terminate Parental Rights	TP	10	▼	-70.6%	-24
	Motion - Protective Order	MP	9	▼	-52.6%	-10
	Remand Custody	RC	9	<b>A</b>	+28.6%	+2
	Remand Visitation	RV	9	<b>A</b>	+28.6%	+2
	Non-Family Abuse Protective Order	AP	5	▼	-66.7%	-10
	Show Cause	SC	4	<b>A</b>	-	+4
	Voluntary Continuing Services and Suppor	t Agreen <b>VA</b>	4	<b>A</b>	+100.0%	+2
	Other	OT	3	<b>A</b>	+200.0%	+2
	Capias	CA	1	<b>A</b>	-	+1
	Child In Need of Services	CS	1	<b>A</b>	-	+1
	Entrustment	ET	0	▼	-100.0%	-2
	Relief of Custody	CR	0	▼	-100.0%	-1
	Total		1,166	▼	-6.3%	-79
	GRAND TOTAL		2,216	▼	-3.1%	-70

<sup>\*</sup> Compared to same time period as previous year

<sup>\*\*</sup> Case Type Categories are defined in the 2017 Virginia Judicial Workload Assessment

January 2024 thru December 2024 Dispositions (Compared to January 2023 thru December 2023)

**Winchester**District: 26 FIPS: 840

Dispositions by Major Case Category**				
Category	Summary	Change	% Change	Absolute Change
Adult Criminal	554	▼	+0.2%	+1
Child Dependency	120	▼	-29.8%	-51
Child in Need of Services/Supervision	23	<b>A</b>	-8.0%	-2
Custody and Visitation	578	▼	-13.6%	-91
Delinquency	277	<b>A</b>	+49.7%	+92
Juvenile Miscellaneous	27	▼	+8.0%	+2
New to Workload Study	28	▼	-22.2%	-8
Other	264	<b>A</b>	+11.4%	+27
Protective Orders	86	▼	-37.2%	-51
Support	206	<b>A</b>	+7.3%	+14
Traffic	53	▼	-5.4%	-3
GRAND TOTAL	2,216	▼	-3.1%	-70

<sup>\*</sup> Compared to same time period as previous year

<sup>\*\*</sup> Case Type Categories are defined in the 2017 Virginia Judicial Workload Assessment

256

100%

January 2024 thru December 2024 Dispositions (Compared to January 2023 thru December 2023)

**GRAND TOTAL** 

**Bland** District: 27 FIPS: 021

100%

100%

**GRAND TOTAL** 

2024 Overall GRAND TOTAL Distribution of Caseload Change\* Percentage (%) of Caseload 2024 <u>2023</u> -15 Adult Adult 46% <del>44.3</del>% 46.5% 256 119 -0.8% **▼** -5.5% 54% -9.3% **T** Juvenile 137 -14 Juvenile 55.7% 53.5%

-5.5% **T** 

-15

## **Dispositions by Division & Code**

2024

2023

Division	Case Type Description	Code	Summary	Change	% Change	Absolute Change
Adult	Misdemeanor	CM	33	<b>A</b>	+6.5%	+2
Adult	Felony	CF	27	<b>A</b>	+50.0%	+9
	Show Cause	SC	17	<b>A</b>	+21.4%	+3
	Other	ОТ	16	▼	-33.3%	-8
	Civil Support	VS	12	▼	-7.7%	-1
	Family Abuse - Protective Order	FP	8	▼	-55.6%	-10
	Motion - Protective Order	MP	2	<b>A</b>	_	+2
	Bond Forfeiture	BF	1	$\Leftrightarrow$		-
	Capias	CA	1	$\Leftrightarrow$		-
	Non-Family Abuse Protective Order	AP	1	<b>A</b>	-	+1
	Restricted License for Non-Support	SL	1	<b>A</b>	-	+1
	Total		119	▼	-0.8%	-1
Juvenile	Custody Visitation	CV	87	▼	-13.0%	-13
Juvernie	Misdemeanor	DM	11	<b>A</b>	+37.5%	+3
	Abuse and Neglect	AN	9	<b>A</b>	+800.0%	+8
	Status	ST	7	<b>A</b>	+600.0%	+6
	Motion - Protective Order	MP	4	<b>A</b>	-	+4
	Traffic	T	4	▼	-81.8%	-18
	Felony	DF	3	$\leftrightarrow$		-
	Initial Foster Care	IF	3	<b>A</b>	+200.0%	+2
	Permanency Planning	PH	3	<b>A</b>	+50.0%	+1
	Show Cause	SC	2	<b>A</b>	-	+2
	Voluntary Continuing Services and Support	rt Agreen VA	2	<b>A</b>	+100.0%	+1
	Child In Need of Services	CS	1	<b>A</b>	-	+1
	Foster Care Review	FC	1	▼	-75.0%	-3
	Capias	CA	0	▼	-100.0%	-1
	Entrustment	ET	0	▼	-100.0%	-1
	Paternity	PT	0	▼	-100.0%	-1
	Qualified Residential Treatment	QR	0	▼	-100.0%	-1
	Temporary Detention Order	TD	0	▼	-100.0%	-3
	Terminate Parental Rights	TP	0	▼	-100.0%	-1
	Total		137	▼	-9.3%	-14
	GRAND TOTAL		256	▼	-5.5%	-15

## **Dispositions by Major Case Category\*\***

Category	Summary	Change	% Change	Absolute Change
Adult Criminal	70	<b>A</b>	+22.8%	+13
Child Dependency	18	<b>A</b>	+50.0%	+6
Child in Need of Services/Supervision	3	<b>A</b>	-	+3
Custody and Visitation	87	▼	-13.9%	-14
Delinquency	14	▼	+16.7%	+2
Juvenile Miscellaneous	7	<b>A</b>	+600.0%	+6
Other	16	▼	-40.7%	-11
Protective Orders	15	<b>A</b>	-16.7%	-3
Support	22	<b>A</b>	+4.8%	+1
Traffic	4	<b>V</b>	-81.8%	-18

<sup>\*</sup> Compared to same time period as previous year

<sup>\*\*</sup> Case Type Categories are defined in the 2017 Virginia Judicial Workload Assessment

The data reported reflect the case management system. The case types reported may not necessitate judicial involvement.

January 2024 thru December 2024 Dispositions (Compared to January 2023 thru December 2023)

Bland
District: 27 FIPS: 021

\_\_\_\_\_

**GRAND TOTAL 256** ▼ -5.5% -15

\* Compared to same time period as previous year

\*\* Case Type Categories are defined in the 2017 Virginia Judicial Workload Assessment

January 2024 thru December 2024 Dispositions (Compared to January 2023 thru December 2023)

Carroll
District: 27 FIPS: 035

2024 Overall GRAND TOTAL Distribution of Caseload Change\* Percentage (%) of Caseload 2023 45.3% 2024 -329 Adult 1,743 44% 43.7% Adult 762 -18.8% **▼** -176 -15.9% 56% -13.5% **T** -153 Juvenile 981 Juvenile 54.7% 56.3% **GRAND TOTAL** 2024 1,743 100% -15.9% **▼** -329 **GRAND TOTAL** 100% 100% 2023

# **Dispositions by Division & Code**

Division	Case Type Description	Code	Summary	Change	% Change	Absolute Change
Adult	Misdemeanor	CM	158	▼	-22.9%	-47
Addit	Show Cause	SC	141	<b>A</b>	+0.7%	+1
	Civil Support	VS	129	▼	-5.8%	-8
	Other	OT	125	▼	-20.4%	-32
	Family Abuse - Protective Order	FP	71	▼	-19.3%	-17
	Capias	CA	62	▼	-25.3%	-21
	Felony	CF	57	<b>A</b>	+7.5%	+4
	Motion - Protective Order	MP	5	▼	-68.8%	-11
	Violation of Protective Order	PV	5	▼	-64.3%	-9
	Non-Family Abuse Protective Order	AP	4	▼	-42.9%	-3
	Remand Support	RS	4	▼	-89.5%	-34
	Restricted License for Non-Support	SL	1		-	+1
	Total		762		-18.8%	-176
Juvenile	Custody Visitation	CV	577	▼	-6.9%	-43
Javenne	Traffic	Т	67	▼	-6.9%	-5
	Misdemeanor	DM	62	<b>A</b>	+29.2%	+14
	Motion - Protective Order	MP	45	<b>A</b>	+66.7%	+18
	Abuse and Neglect	AN	44	<b>A</b>	+120.0%	+24
	Permanency Planning	PH	25	▼	-34.2%	-13
	Foster Care Review	FC	24	▼	-25.0%	-8
	Status	ST	22	▼	-37.1%	-13
	Paternity	PT	17	▼	-15.0%	-3
	Felony	DF	15	<b>A</b>	+7.1%	+1
	Terminate Parental Rights	TP	15	<b>A</b>	+7.1%	+1
	Initial Foster Care	IF	14	<b>A</b>	+100.0%	+7
	Remand Custody	RC	10	▼	-85.9%	-61
	Remand Visitation	RV	10	▼	-84.4%	-54
	Relief of Custody	CR	9	<b>A</b>	+50.0%	+3
	Temporary Detention Order	TD	5	▼	-50.0%	-5
	Truancy	TR	5	$\leftrightarrow$		-
	Voluntary Continuing Services and Suppo	_	4	$\leftrightarrow$		-
	Other	ОТ	3	<b>A</b>	-	+3
	Show Cause	SC	2	▼	-33.3%	-1
	Special Immigrant Juvenile Status	SI	2	<b>A</b>	-	+2
	Emergency Custody Order	EC	1	$\leftrightarrow$		-
	Entrustment	ET	1	▼	-66.7%	-2
	Family Abuse - Protective Order	FP	1	<b>A</b>		+1
	Non-Family Abuse Protective Order	AP	1	<b>V</b>	-66.7%	-2
	Capias	CA	0	▼	-100.0%	-1
	Child In Need of Services	CS	0	▼	-100.0%	-1
	Civil Violation	CI	0	▼	-100.0%	-8
	Emancipation	EP	0	▼	-100.0%	-1
	Qualified Residential Treatment	QR	0	<u> </u>	-100.0%	-6
	Total		981	▼	-13.5%	-153
	GRAND TOTAL		1,743	▼	-15.9%	-329

<sup>\*</sup> Compared to same time period as previous year

<sup>\*\*</sup> Case Type Categories are defined in the 2017 Virginia Judicial Workload Assessment

January 2024 thru December 2024 Dispositions (Compared to January 2023 thru December 2023)

Carroll
District: 27 FIPS: 035

Dispositions by Major Case Category**				
Category	Summary	Change	% Change	Absolute Change
Adult Criminal	375	•	-20.6%	-97
Child Dependency	136	<b>A</b>	+4.6%	+6
Child in Need of Services/Supervision	5	▼	-16.7%	-1
Custody and Visitation	594	▼	-7.2%	-46
Delinquency	79	▼	+19.7%	+13
Juvenile Miscellaneous	22	▼	-38.9%	-14
New to Workload Study	2	<b>A</b>	-75.0%	-6
Other	158	<b>A</b>	-53.7%	-183
Protective Orders	127	<b>A</b>	-9.9%	-14
Support	178	<b>A</b>	+11.3%	+18
Traffic	67	▼	-6.9%	-5
GRAND TOTAL	1,743	▼	-15.9%	-329

 $<sup>\</sup>ensuremath{^{*}}$  Compared to same time period as previous year

<sup>\*\*</sup> Case Type Categories are defined in the 2017 Virginia Judicial Workload Assessment

January 2024 thru December 2024 Dispositions (Compared to January 2023 thru December 2023)

Floyd
District: 27 FIPS: 063



## **Dispositions by Division & Code**

Division	Case Type Description	Code	Summary	Change	% Change	Absolute Change
Adult	Misdemeanor	CM	65	<b>A</b>	+27.5%	+14
Addit	Other	OT	55	<b>A</b>		-
	Civil Support	VS	54	▼	-25.0%	-18
	Show Cause	SC	40	▼	-28.6%	-16
	Family Abuse - Protective Order	FP	22	▼	-15.4%	-4
	Felony	CF	19	<b>A</b>	+375.0%	+15
	Motion - Protective Order	MP	13	<b>A</b>	+8.3%	+1
	Remand Support	RS	8	▼	-27.3%	-3
	Capias	CA	3	▼		-
	Non-Family Abuse Protective Order	AP	1		-66.7%	-2
	Total		280	▼	-4.4%	-13
Juvenile	Custody Visitation	CV	260	▼	-7.1%	-20
Javenne	Traffic	T	42	<b>A</b>	+31.3%	+10
	Misdemeanor	DM	23	<b>A</b>	+4.5%	+1
	Remand Custody	RC	19	<b>A</b>	+5.6%	+1
	Remand Visitation	RV	19	<b>A</b>	+5.6%	+1
	Motion - Protective Order	MP	18	<b>A</b>	+157.1%	+11
	Abuse and Neglect	AN	17	▼	-46.9%	-15
	Terminate Parental Rights	TP	13	<b>A</b>	+550.0%	+11
	Status	ST	12	<b>A</b>	+50.0%	+4
	Foster Care Review	FC	9	▼	-30.8%	-4
	Permanency Planning	PH	9	▼	-40.0%	-6
	Felony	DF	5	▼	-61.5%	-8
	Initial Foster Care	IF	5	▼	-28.6%	-2
	Temporary Detention Order	TD	5	<b>A</b>	+25.0%	+1
	Civil Violation	CI	3	▼	-70.0%	-7
	Emergency Custody Order	EC	3	<b>A</b>	-	+3
	Paternity	PT	3	▼	-50.0%	-3
	Entrustment	ET	1	<b>A</b>	-	+1
	Non-Family Abuse Protective Order	AP	1	$\Leftrightarrow$		-
	Other	OT	1	$\leftrightarrow$		-
	Relief of Custody	CR	1	<b>A</b>	-	+1
	Child In Need of Services	CS	0	▼	-100.0%	-1
	Emancipation	EP	0	▼	-100.0%	-1
	Qualified Residential Treatment	QR	0	▼	-100.0%	-1
	Show Cause	SC	0	▼	-100.0%	-2
	Truancy	TR	0	▼	-100.0%	-2
	Voluntary Continuing Services and Support	t Agreen VA	0	▼	-100.0%	-4
	Total		469	▼	-6.2%	-31
			749		-5.5%	-44

#### **Dispositions by Major Case Category\*\***

Category	Summary	Change	% Change	<b>Absolute Change</b>
Adult Criminal	105	<b>A</b>	+9.4%	+9
Child Dependency	55	<b>A</b>	-25.7%	-19
Child in Need of Services/Supervision	0	▼	-100.0%	-3
Custody and Visitation	263	▼	-8.0%	-23

<sup>\*</sup> Compared to same time period as previous year

<sup>\*\*</sup> Case Type Categories are defined in the 2017 Virginia Judicial Workload Assessment

The data reported reflect the case management system. The case types reported may not necessitate judicial involvement.

CPSS - JCMS CASELOAD STATISTICS OF THE JUVEN January 2024 thru December 2024 Dispositions (Co	District: 27	Floyd 7 FIPS: 063	
Delinquency	28 ▼	-24.3%	-9
Juvenile Miscellaneous	12 ▼	+33.3%	+3
New to Workload Study	3 ▼	-70.0%	-7
Other	110	+2.8%	+3
Protective Orders	55 ▲	+12.2%	+6
Support	76 ▼	-15.6%	-14
Traffic	42	+313%	+10

749

-5.5%

**GRAND TOTAL** 

The data reported reflect the case management system. The case types reported may not necessitate judicial involvement.

3/5/2025 1:04:03PM


<sup>\*</sup> Compared to same time period as previous year

<sup>\*\*</sup> Case Type Categories are defined in the 2017 Virginia Judicial Workload Assessment

January 2024 thru December 2024 Dispositions (Compared to January 2023 thru December 2023)

Galax

District: 27 FIPS: 640



# **Dispositions by Division & Code**

Division	Case Type Description	Code	Summary	Change	% Change	Absolute Change
Adult	Misdemeanor	CM	83	▼	-10.8%	-10
Addit	Civil Support	VS	67	<b>A</b>	+116.1%	+36
	Other	ОТ	56	<b>A</b>	-11.1%	-7
	Show Cause	SC	49	▼	-31.0%	-22
	Felony	CF	35	<b>A</b>	+20.7%	+6
	Family Abuse - Protective Order	FP	22	▼	-15.4%	-4
	Capias	CA	12	▼	-60.0%	-18
	Violation of Protective Order	PV	4	$\leftrightarrow$		-
	Non-Family Abuse Protective Order	AP	3	<b>A</b>	-	+3
	Emergency Custody Order	EC	2	<b>A</b>	-	+2
	Motion - Protective Order	MP	2	▼	-80.0%	-8
	Protective Order	PC	1	<b>A</b>	_	+1
	Total	-	336	▼	-5.9%	-21
Juvenile	Custody Visitation	CV	172	▼	-8.0%	-15
dveille	Misdemeanor	DM	37	<b>A</b>	+32.1%	+9
	Abuse and Neglect	AN	34	<b>A</b>	+112.5%	+18
	Permanency Planning	PH	33	<b>A</b>	+26.9%	+7
	Terminate Parental Rights	TP	23	<b>A</b>	+130.0%	+13
	Traffic	Т	20	▼	-33.3%	-10
	Foster Care Review	FC	13	▼	-53.6%	-15
	Motion - Protective Order	MP	11	▼	-15.4%	-2
	Initial Foster Care	IF	8	▼	-42.9%	-6
	Temporary Detention Order	TD	6	<b>A</b>	+200.0%	+4
	Voluntary Continuing Services and Support Ag	green VA	5	<b>A</b>	+150.0%	+3
	Child In Need of Services	CS	3	<b>A</b>	+200.0%	+2
	Felony	DF	3	<b>A</b>	+50.0%	+1
	Non-Family Abuse Protective Order	AP	3	<b>A</b>	-	+3
	Paternity	PT	3	<b>A</b>	+50.0%	+1
	Special Immigrant Juvenile Status	SI	3	<b>A</b>	_	+3
	Civil Violation	CI	2	▼	-33.3%	-1
	Emergency Custody Order	EC	2	<b>A</b>	-	+2
	Other	ОТ	1	<b>A</b>	-	+1
	Relief of Custody	CR	1	$\Leftrightarrow$		_
	Emancipation	EP	Ö	▼	-100.0%	-1
	Qualified Residential Treatment	QR	Õ	▼	-100.0%	-2
	Show Cause	SC	Ö	▼	-100.0%	-5
	Status	ST	ŏ	<b>▼</b>	-100.0%	-4
	Truancy	TR	Õ	▼	-100.0%	-2
	Total		383	<b>A</b>	1.1%	+4
	GRAND TOTAL		719	▼	-2.3%	-17

## **Dispositions by Major Case Category\*\***

Category	Summary	Change	% Change	Absolute Change
Adult Criminal	158	<b>A</b>	-19.0%	-37
Child Dependency	117	<b>A</b>	+18.2%	+18
Child in Need of Services/Supervision	3	<b>A</b>		0
Custody and Visitation	175	<b>_</b>	-7.4%	-14

<sup>\*</sup> Compared to same time period as previous year

<sup>\*\*</sup> Case Type Categories are defined in the 2017 Virginia Judicial Workload Assessment

The data reported reflect the case management system. The case types reported may not necessitate judicial involvement.

January 2024 thru December 2024 Dispositions (Con	District: 27	Galax FIPS: 640	
Delinguency	40 ▼	+14.3%	+5
Juvenile Miscellaneous	0	-100.0%	-5
New to Workload Study	5	+66.7%	+2
Other	67	+3.1%	+2
Protective Orders	41	-16.3%	-8
Support	93	+47.6%	+30
Traffic	20 🔻	-33.3%	-10

**GRAND TOTAL** 

719

-2.3%


 $<sup>\</sup>ensuremath{^{*}}$  Compared to same time period as previous year

<sup>\*\*</sup> Case Type Categories are defined in the 2017 Virginia Judicial Workload Assessment

January 2024 thru December 2024 Dispositions (Compared to January 2023 thru December 2023)

Giles

District: 27 FIPS: 071



# **Dispositions by Division & Code**

Division	Case Type Description	Code	Summary	Change	% Change	Absolute Change
Adult	Show Cause	SC	131	<b>A</b>	+56.0%	+4
Addit	Civil Support	VS	108	<b>A</b>	+21.3%	+19
	Misdemeanor	CM	69	▼	-40.5%	-4
	Other	OT	67	<b>A</b>	+21.8%	+1
	Family Abuse - Protective Order	FP	41	▼	-24.1%	-1
	Capias	CA	27	<b>A</b>	+35.0%	+
	Felony	CF	12	▼	-50.0%	-1
	Motion - Protective Order	MP	9	▼	-43.8%	_
	Violation of Protective Order	PV	7	▼	-41.7%	-
	Non-Family Abuse Protective Order	AP	4	<b>A</b>	+33.3%	+
	Remand Support	RS	4	▼	-50.0%	
	Bond Forfeiture	BF	1	<b>A</b>	_	+ '
	Violation Family Abuse Protective Order	PS	0	▼	-100.0%	-2
	Total	-	480	▼	-0.6%	-3
Juvenile	Custody Visitation	CV	535	▼	-4.6%	-26
uverille	Motion - Protective Order	MP	37	<b>A</b>	+825.0%	+33
	Misdemeanor	DM	35	<b>A</b>	+75.0%	+1!
	Permanency Planning	PH	20	<b>A</b>	+42.9%	+(
	Abuse and Neglect	AN	17	<b>A</b>	+41.7%	+ !
	Traffic	T	17	▼	-43.3%	-13
	Felony	DF	16	<b>A</b>	+6.7%	+ ′
	Remand Custody	RC	13	▼	-13.3%	-2
	Remand Visitation	RV	12	▼	-25.0%	-4
	Relief of Custody	CR	10	<b>A</b>	+233.3%	+ 7
	Initial Foster Care	IF	9	▼	-10.0%	
	Paternity	PT	9	▼	-50.0%	-(
	Foster Care Review	FC	8	▼	-46.7%	
	Temporary Detention Order	TD	6	<b>A</b>	+20.0%	+ 1
	Terminate Parental Rights	TP	6	▼	-33.3%	-3
	Truancy	TR	5	<b>A</b>	+66.7%	+ 2
	Entrustment	ET	4	<b>A</b>	+300.0%	+3
	Non-Family Abuse Protective Order	AP	4	<b>A</b>	+100.0%	+ 2
	Other	ОТ	4	<b>A</b>	+300.0%	+3
	Child In Need of Services	CS	3	$\leftrightarrow$		
	Voluntary Continuing Services and Support	Agreen VA	2	▼	-33.3%	^
	Family Abuse - Protective Order	FP	_ 1	<b>A</b>	-	+
	Show Cause	SC	1	$\leftrightarrow$		
	Status	ST	1	▼	-87.5%	-7
	Emergency Custody Order	EC	Ó	<b>▼</b>	-100.0%	-2
	Qualified Residential Treatment	QR	0	<b>▼</b>	-100.0%	-3
	Total	711	775	<b>A</b>	0.1%	+1
			=			

#### **Dispositions by Major Case Category\*\***

Category	Summary	Change	% Change	Absolute Change
Adult Criminal	184	<b>A</b>	-17.1%	-38
Child Dependency	76	<b>A</b>	+8.6%	+6

<sup>\*</sup> Compared to same time period as previous year

<sup>\*\*</sup> Case Type Categories are defined in the 2017 Virginia Judicial Workload Assessment

The data reported reflect the case management system. The case types reported may not necessitate judicial involvement.

CPSS - JCMS CASELOAD STATISTICS OF THE JUVENILE & DOMESTIC RELATIONS DISTRICT COURTS
January 2024 thru December 2024 Dispositions (Compared to January 2023 thru December 2023)

**Giles**District: 27 FIPS: 071

Child in Need of Services/Supervision	8	<b>A</b>	+33.3%	+2
Custody and Visitation	544	▼	-6.0%	-35
Delinquency	52	<b>A</b>	+44.4%	+16
Juvenile Miscellaneous	2	<b>A</b>	-75.0%	-6
Other	105	<b>A</b>	+2.9%	+3
Protective Orders	96	<b>A</b>	+21.5%	+17
Support	171	<b>A</b>	+36.8%	+46
Traffic	17	▼	-43.3%	-13
GRAND TOTAL	1,255	▼	-0.2%	-2

The data reported reflect the case management system. The case types reported may not necessitate judicial involvement.

3/5/2025 1:04:03PM

<sup>\*</sup> Compared to same time period as previous year

<sup>\*\*</sup> Case Type Categories are defined in the 2017 Virginia Judicial Workload Assessment

January 2024 thru December 2024 Dispositions (Compared to January 2023 thru December 2023)

**Grayson**District: 27 FIPS: 077

2024 Overall GRAND TOTAL Distribution of Caseload Change\* Percentage (%) of Caseload 2023 50.1% 2024 +64 Adult 49% 4.6% ▲ 882 Adult 429 +19 48.6% 7.8% 51% 11.0% +45 49.9% 51.4% Juvenile 453 Juvenile **GRAND TOTAL** 2024 | **GRAND TOTAL** 882 100% 7.8% 🔺 100% 100% 2023

## **Dispositions by Division & Code**

Division	Case Type Description	Code	Summary	Change	% Change	<b>Absolute Change</b>
Adult	Show Cause	SC	95	<b>A</b>	+69.6%	+39
Aduit	Civil Support	VS	86	<b>A</b>	+26.5%	+18
	Misdemeanor	CM	86	▼	-22.5%	-25
	Other	ОТ	61	<b>A</b>	+205.0%	+41
	Family Abuse - Protective Order	FP	31	▼	-65.2%	-58
	Capias	CA	27	$\leftrightarrow$	+12.5%	+3
	Felony	CF	26	▼	-7.1%	-2
	Remand Support	RS	4	<b>A</b>	+300.0%	+3
	Violation of Protective Order	PV	4		+300.0%	+3
	Motion - Protective Order	MP	3	▼	-62.5%	-5
	Protective Order	PC	3	<b>A</b>	+200.0%	+2
	Bond Forfeiture	BF	1		-	+1
	Non-Family Abuse Protective Order	AP	1	▼	-66.7%	-2
	Violation Family Abuse Protective Order	PS	1	<b>A</b>	-	+1
	Total		429	<b>A</b>	4.6%	+19
Juvenile	Custody Visitation	CV	291	<b>A</b>	+20.7%	+50
Juvernie	Misdemeanor	DM	25	▼	-24.2%	-8
	Permanency Planning	PH	19	<b>A</b>	+58.3%	+7
	Initial Foster Care	IF	18	<b>A</b>	+5.9%	+1
	Foster Care Review	FC	17	<b>A</b>	+70.0%	+7
	Abuse and Neglect	AN	15	▼	-34.8%	-8
	Traffic	Т	13	▼	-43.5%	-10
	Felony	DF	11	$\Leftrightarrow$		-
	Motion - Protective Order	MP	7	<b>A</b>	+600.0%	+6
	Remand Custody	RC	7	<b>A</b>	+133.3%	+4
	Civil Violation	CI	6	<b>A</b>	+200.0%	+4
	Terminate Parental Rights	TP	6	▼	-60.0%	-9
	Child In Need of Services	CS	3	▼	-25.0%	-1
	Paternity	PT	3	▼	-25.0%	-1
	Non-Family Abuse Protective Order	AP	2	<b>A</b>	-	+2
	Status	ST	2	▼	-33.3%	-1
	Temporary Detention Order	TD	2	▼	-33.3%	-1
	Emergency Custody Order	EC	1	$\leftrightarrow$		-
	Family Abuse - Protective Order	FP	1	<b>A</b>	-	+1
	Juvenile Support	JS	1	<b>A</b>	-	+1
	Relief of Custody	CR	1	$\leftrightarrow$		-
	Remand Visitation	RV	1	<b>A</b>	-	+1
	Voluntary Continuing Services and Suppo	rt Agreen <b>VA</b>	1	<b>A</b>	-	+1
	Truancy	TR	0	▼	-100.0%	-1
	Total		453	<b>A</b>	11.0%	+45
	GRAND TOTAL		882	<b>A</b>	7.8%	+64

#### **Dispositions by Major Case Category\*\***

Category	Summary	Change	% Change	<b>Absolute Change</b>
Adult Criminal	207	<b>A</b>	+8.9%	+17
Child Dependency	77	<b>A</b>	-1.3%	-1
Child in Need of Services/Supervision	3	▼	-40.0%	-2

<sup>\*</sup> Compared to same time period as previous year

<sup>\*\*</sup> Case Type Categories are defined in the 2017 Virginia Judicial Workload Assessment

The data reported reflect the case management system. The case types reported may not necessitate judicial involvement.

January 2024 thru December 2024 Dispositions (Compared to January 2023 thru December 2023)

**Grayson**District: 27 FIPS: 077

Custody and Visitation	294	▼	+20.0%	+49
Delinquency	36	▼	-18.2%	-8
Juvenile Miscellaneous	2	▼	-33.3%	-1
New to Workload Study	6	<b>A</b>	+200.0%	+4
Other	76	<b>A</b>	+171.4%	+48
Protective Orders	45	<b>_</b>	-55.4%	-56
Support	123	<b>A</b>	+24.2%	+24
Traffic	13	▼	-43.5%	-10
GRAND TOTAL	882	<b>A</b>	7.8%	+64

<sup>\*</sup> Compared to same time period as previous year

<sup>\*\*</sup> Case Type Categories are defined in the 2017 Virginia Judicial Workload Assessment

Montgomery
District: 27 FIPS: 121

January 2024 thru December 2024 Dispositions (Compared to January 2023 thru December 2023)

2024 Overall GRAND TOTAL Distribution of Caseload Change\* Percentage (%) of Caseload <u>2023</u> 55.5% 2024 +715 4,043 Adult 51% Adult 50.9% 2,056 11.3% +208 21.5% Juvenile Juvenile 49.1% 49% 34.3% ▲ +507 44.5% 1,987 **GRAND TOTAL** 4,043 100% 21.5% +715 **GRAND TOTAL** 100% 100% 2023

#### **Dispositions by Division & Code**

Division	Case Type Description	Code	Summary	Change	% Change	Absolute Change
A duit	Misdemeanor	CM	495	▼	-0.4%	-2
Adult	Other	ОТ	377	▼	+9.9%	+34
	Show Cause	SC	367	<b>A</b>	+13.3%	+43
	Civil Support	VS	330	<b>A</b>	+13.4%	+39
	Felony	CF	201	<b>A</b>	+26.4%	+42
	Family Abuse - Protective Order	FP	153	<b>A</b>	+15.9%	+21
	Capias	CA	55	<b>A</b>	+3.8%	+2
	Remand Support	RS	27	<b>A</b>	+35.0%	+7
	Motion - Protective Order	MP	19	<b>A</b>	+46.2%	+6
	Non-Family Abuse Protective Order	AP	17	<b>A</b>	+240.0%	+12
	Violation of Protective Order	PV	12	<b>A</b>	+140.0%	+7
	Bond Forfeiture	BF	2	<b>A</b>	-	+2
	Restricted License for Non-Support	SL	1	▼	-83.3%	-5
	Total		2,056	<b>A</b>	11.3%	+208
Juvenile	Custody Visitation	CV	1,050	<b>A</b>	+33.6%	+264
Javenne	Misdemeanor	DM	276	<b>A</b>	+68.3%	+112
	Felony	DF	122	<b>A</b>	+27.1%	+26
	Remand Custody	RC	80	<b>A</b>	+90.5%	+38
	Traffic	T	72	▼	-8.9%	-7
	Abuse and Neglect	AN	67	<b>A</b>	+39.6%	+19
	Motion - Protective Order	MP	64	<b>A</b>	+64.1%	+25
	Remand Visitation	RV	28	<b>A</b>	+27.3%	+6
	Show Cause	SC	24	<b>A</b>	+71.4%	+10
	Truancy	TR	24	<b>A</b>	+20.0%	+4
	Civil Violation	CI	22	<b>A</b>	+214.3%	+15
	Non-Family Abuse Protective Order	AP	19	<b>A</b>	+72.7%	+8
	Paternity	PT	19	<b>A</b>	+137.5%	+11
	Temporary Detention Order	TD	16	▼	-48.4%	-15
	Initial Foster Care	IF	14	<b>A</b>	+40.0%	+4
	Foster Care Review	FC	13	▼	-35.0%	-7
	Permanency Planning	PH	12	<b>A</b>	+20.0%	+2
	Status	ST	12	<b>A</b>	+50.0%	+4
	Child In Need of Services	CS	11	<b>A</b>	+37.5%	+3
	Emergency Custody Order	EC	10	▼	-41.2%	-7
	Relief of Custody	CR	7	<b>A</b>	+16.7%	+1
	Terminate Parental Rights	TP	6	▼	-66.7%	-12
	Special Immigrant Juvenile Status	SI	5	<b>A</b>	+66.7%	+2
	Other	OT	4	▼	-20.0%	-1
	Voluntary Continuing Services and Suppo		4	▼	-20.0%	-1
	Entrustment	ET	2	<b>A</b>	-	+2
	Juvenile Support	JS	2	<b>A</b>	-	+2
	Capias	CA	1	<b>A</b>	-	+1
	Emancipation	EP	1	$\leftrightarrow$		-
	Mental Commitment	MC	0	▼	-100.0%	-2
	Total		1,987	<b>A</b>	34.3%	+507
	GRAND TOTAL		4,043	<b>A</b>	21.5%	+715

<sup>\*</sup> Compared to same time period as previous year

<sup>\*\*</sup> Case Type Categories are defined in the 2017 Virginia Judicial Workload Assessment

January 2024 thru December 2024 Dispositions (Compared to January 2023 thru December 2023)

**Montgomery**District: 27 FIPS: 121

Dispositions by Major Case Category**				
Category	Summary	Change	% Change	Absolute Change
Adult Criminal	976	<b>A</b>	+9.7%	+86
Child Dependency	125	<b>A</b>	+6.8%	+8
Child in Need of Services/Supervision	36	<b>A</b>	+28.6%	+8
Custody and Visitation	1,069	<b>A</b>	+34.6%	+275
Delinquency	422	<b>A</b>	+54.0%	+148
Juvenile Miscellaneous	13	<b>A</b>	+44.4%	+4
New to Workload Study	27	<b>A</b>	+170.0%	+17
Other	542	▼	+12.4%	+60
Protective Orders	272	<b>A</b>	+36.0%	+72
Support	489	<b>A</b>	+9.9%	+44
Traffic	72	▼	-8.9%	-7
GRAND TOTAL	4,043		21.5%	+715


<sup>\*</sup> Compared to same time period as previous year

<sup>\*\*</sup> Case Type Categories are defined in the 2017 Virginia Judicial Workload Assessment

January 2024 thru December 2024 Dispositions (Compared to January 2023 thru December 2023)

Pulaski

District: 27 FIPS: 155



## **Dispositions by Division & Code**

Division	Case Type Description	Code	Summary	Change	% Change	Absolute Change
Adult	Civil Support	VS	244	<b>A</b>	+16.7%	+35
Adult	Misdemeanor	CM	238	▼	-8.8%	-23
	Show Cause	SC	229	<b>A</b>	-4.2%	-10
	Other	OT	226	<b>A</b>	-18.4%	-51
	Felony	CF	146	<b>A</b>	+19.7%	+24
	Family Abuse - Protective Order	FP	111	▼	-4.3%	-5
	Capias	CA	63	▼	-10.0%	-7
	Motion - Protective Order	MP	22	▼	-4.3%	-1
	Violation of Protective Order	PV	21	▼	-30.0%	-9
	Non-Family Abuse Protective Order	AP	5	<b>A</b>	+66.7%	+2
	Criminal Support	CS	1	<b>A</b>	-	+1
	Remand Support	RS	1		-75.0%	-3
	Total		1,307	▼	-3.5%	-47
Juvenile	Custody Visitation	CV	741	<u> </u>	+1.5%	+11
	Misdemeanor	DM	116	<b>V</b>	-9.4%	-12
	Traffic	T	49	<u> </u>	+53.1%	+17
	Truancy	TR	29		-9.4%	-3
	Child at Risk	RI	27		+28.6%	+6
	Foster Care Review	FC	22		-12.0%	-3
	Permanency Planning	PH	22	<b>V</b>	-46.3%	-19
	Initial Foster Care	IF	20	<b>A</b>	+11.1%	+2
	Abuse and Neglect	AN	19	<u> </u>	+5.6%	+1
	Felony	DF	15	<b>V</b>	-54.5%	-18
	Voluntary Continuing Services and Suppor		15		+1,400.0%	+14
	Motion - Protective Order	MP	14	<b>.</b>	-44.0%	-11
	Paternity	PT	14	<b>_</b>	+7.7%	+1
	Non-Family Abuse Protective Order	AP	11		-45.0%	-9
	Terminate Parental Rights	TP	11		-26.7%	-4
	Temporary Detention Order	TD	7	_	-65.0%	-13
	Child In Need of Services	CS	5	<b>V</b>	-37.5%	-3
	Civil Violation	CI	5	<b>A</b>	+66.7%	+2
	Entrustment	ET	3	<b>A</b>	+50.0%	+1
	Family Abuse - Protective Order	FP	3	_	+50.0%	+1
	Other	OT	3	<b>Y</b>	-62.5%	-5
	Capias	CA	2	<b>A</b>	-	+2
	Emancipation	EP	2	<b>↔</b>	75.00/	-
	Emergency Custody Order	EC SC	2		-75.0%	-6
	Show Cause	ST	2	¥	-60.0%	-3 -1
	Status Relief of Custody		2	· ·	-33.3%	
	Relief of Custody	CR RC	1	Ţ	-75.0%	-3 -3
	Remand Custody Remand Visitation	RV	l 1		-75.0% -75.0%	-3 -3
	Mental Commitment	MC KV	I	<b>▼</b>	-75.0%	-3 -1
	Qualified Residential Treatment	QR	0	<b>▼</b>	-100.0%	
	Total	VK_	1,164	<u> </u>	-100.0% - <b>5.3%</b>	-3 <b>-65</b>
	GRAND TOTAL		2,471	▼	-4.3%	-112

<sup>\*</sup> Compared to same time period as previous year

<sup>\*\*</sup> Case Type Categories are defined in the 2017 Virginia Judicial Workload Assessment

January 2024 thru December 2024 Dispositions (Compared to January 2023 thru December 2023)

Pulaski
District: 27 FIPS: 155

Dispositions by Major Case Category**				
Category	Summary	Change	% Change	Absolute Change
Adult Criminal	596	▼	-6.4%	-41
Child Dependency	140	<b>A</b>	-5.4%	-8
Child in Need of Services/Supervision	34	▼	-15.0%	-6
Custody and Visitation	755	<b>A</b>	+1.6%	+12
Delinquency	135	<b>A</b>	-18.7%	-31
Juvenile Miscellaneous	4	▼	-20.0%	-1
New to Workload Study	5	<b>A</b>	+66.7%	+2
Other	241	▼	-26.1%	-85
Protective Orders	166	<b>A</b>	-12.2%	-23
Support	346	<b>A</b>	+17.7%	+52
Traffic	49	<b>A</b>	+53.1%	+17
GRAND TOTAL	2,471	▼	-4.3%	-112


<sup>\*</sup> Compared to same time period as previous year

<sup>\*\*</sup> Case Type Categories are defined in the 2017 Virginia Judicial Workload Assessment

Radford

January 2024 thru December 2024 Dispositions (Compared to January 2023 thru December 2023)

District: 27 FIPS: 750



Division	Case Type Description	Code	Summary	Change	% Change	<b>Absolute Change</b>
Adult	Misdemeanor	CM	127	<b>A</b>	+13.4%	+15
Aduit	Other	OT	98	<b>A</b>	+78.2%	+43
	Civil Support	VS	74	▼	-7.5%	-6
	Show Cause	SC	72	<b>A</b>	+9.1%	+6
	Family Abuse - Protective Order	FP	38	<b>A</b>	+2.7%	+1
	Felony	CF	21	<b>A</b>	+16.7%	+3
	Capias	CA	9	▼	-35.7%	-5
	Motion - Protective Order	MP	7	▼	-12.5%	-1
	Remand Support	RS	3	<b>A</b>	+200.0%	+2
	Restricted License for Non-Support	SL	3	<b>A</b>	-	+3
	Non-Family Abuse Protective Order	AP	2	$\leftrightarrow$		-
	Violation of Protective Order	PV	2	▼	-77.8%	-7
	Bond Forfeiture	BF	1	<b>A</b>	-	+1
	Total		457	<b>A</b>	13.7%	+55
Juvenile	Custody Visitation	CV	332	▼	-10.8%	-40
Javenne	Misdemeanor	DM	37	▼	-26.0%	-13
	Abuse and Neglect	AN	22	<b>A</b>	+10.0%	+2
	Truancy	TR	17	<b>A</b>	+183.3%	+11
	Foster Care Review	FC	12	▼	-20.0%	-3
	Temporary Detention Order	TD	12	<b>A</b>	+200.0%	+8
	Motion - Protective Order	MP	11	▼	-50.0%	-11
	Civil Violation	CI	10	$\leftrightarrow$		-
	Traffic	Т	10	<b>A</b>	+100.0%	+5
	Felony	DF	8	▼	-52.9%	-9
	Initial Foster Care	IF	8	<b>A</b>	+100.0%	+4
	Paternity	PT	7	▼	-22.2%	-2
	Remand Custody	RC	6	▼	-25.0%	-2
	Emergency Custody Order	EC	4	<b>A</b>	-	+4
	Permanency Planning	PH	4	▼	-50.0%	-4
	Other	OT	3	<b>A</b>	-	+3
	Terminate Parental Rights	TP	3	▼	-40.0%	-2
	Entrustment	ET	2	<b>A</b>	+100.0%	+1
	Relief of Custody	CR	2	<b>A</b>	+100.0%	+1
	Remand Visitation	RV	2	▼	-75.0%	-6
	Status	ST	2	<b>A</b>	+100.0%	+1
	Voluntary Continuing Services and Suppo	ort Agreen <b>VA</b>	2	$\Leftrightarrow$		-
	Emancipation	EP	1	$\leftrightarrow$		-
	Non-Family Abuse Protective Order	AP	1	▼	-50.0%	-1
	Show Cause	SC	1	$\leftrightarrow$		-
	Child In Need of Services	CS	0	▼	-100.0%	-3
	Family Abuse - Protective Order	FP	0	▼	-100.0%	-1
	Special Immigrant Juvenile Status	SI	0		-100.0%	-1
	Total		519	▼	-10.1%	-58
	GRAND TOTAL		976	▼	-0.3%	-3

<sup>\*</sup> Compared to same time period as previous year

<sup>\*\*</sup> Case Type Categories are defined in the 2017 Virginia Judicial Workload Assessment

The data reported reflect the case management system. The case types reported may not necessitate judicial involvement.

January 2024 thru December 2024 Dispositions (Compared to January 2023 thru December 2023)

Radford
District: 27 FIPS: 750

Dispositions by Major Case Category**				
Category	Summary	Change	% Change	Absolute Change
Adult Criminal	202	<b>A</b>	+5.8%	+11
Child Dependency	55	<b>A</b>	-1.8%	-1
Child in Need of Services/Supervision	17	<b>A</b>	+88.9%	+8
Custody and Visitation	339	▼	-11.0%	-42
Delinquency	46	▼	-32.4%	-22
Juvenile Miscellaneous	3	<b>A</b>	+50.0%	+1
New to Workload Study	10	▼	-9.1%	-1
Other	128	<b>A</b>	+68.4%	+52
Protective Orders	59	▼	-18.1%	-13
Support	107	<b>A</b>	-0.9%	-1
Traffic	10	<b>A</b>	+100.0%	+5
GRAND TOTAL	976		-0.3%	-3


<sup>\*</sup> Compared to same time period as previous year

<sup>\*\*</sup> Case Type Categories are defined in the 2017 Virginia Judicial Workload Assessment

January 2024 thru December 2024 Dispositions (Compared to January 2023 thru December 2023)

Wythe

District: 27 FIPS: 197



Division	Case Type Description	Code	Summary	Change	% Change	Absolute Change
Adult	Misdemeanor	CM	260	<b>A</b>	+10.6%	+25
Aduit	Other	ОТ	256	<b>A</b>	+29.9%	+59
	Civil Support	VS	199	<b>A</b>	+8.7%	+16
	Show Cause	SC	174	<b>A</b>	-8.4%	-16
	Felony	CF	105	<b>A</b>	+90.9%	+50
	Family Abuse - Protective Order	FP	93	<b>A</b>	+2.2%	+2
	Violation of Protective Order	PV	41	<b>A</b>	+115.8%	+22
	Capias	CA	19	▼	-44.1%	-15
	Motion - Protective Order	MP	13	<b>A</b>	+18.2%	+2
	Remand Support	RS	6	<b>A</b>	+200.0%	+4
	Non-Family Abuse Protective Order	AP	3	▼	-40.0%	-2
	Total		1,169	<b>A</b>	14.4%	+147
Juvenile	Custody Visitation	CV	777	<b>A</b>	+2.8%	+21
Javenne	Misdemeanor	DM	92	▼	-4.2%	-4
	Status	ST	58	<b>A</b>	+7.4%	+4
	Abuse and Neglect	AN	56	▼	-6.7%	-4
	Traffic	Т	53	▼	-32.9%	-26
	Permanency Planning	PH	42	<b>A</b>	+162.5%	+26
	Foster Care Review	FC	29	▼	-14.7%	-5
	Paternity	PT	18	<b>A</b>	+63.6%	+7
	Felony	DF	17	<b>A</b>	+54.5%	+6
	Remand Custody	RC	15	<b>A</b>	+150.0%	+9
	Terminate Parental Rights	TP	15	<b>A</b>	+36.4%	+4
	Initial Foster Care	IF	13	▼	-61.8%	-21
	Motion - Protective Order	MP	13	<b>A</b>	+1,200.0%	+12
	Temporary Detention Order	TD	13	<b>A</b>	+18.2%	+2
	Truancy	TR	9	▼	-60.9%	-14
	Emergency Custody Order	EC	7	<b>A</b>	+16.7%	+1
	Non-Family Abuse Protective Order	AP	6	<b>V</b>	-25.0%	-2
	Show Cause	SC	5		-54.5%	-6
	Child In Need of Services	CS	4	▼	-20.0%	-1
	Entrustment	ET	2	▼	-66.7%	-4
	Relief of Custody	CR	2		-50.0%	-2
	Voluntary Continuing Services and Support Agreen		2	<b>V</b>	-60.0%	-3
	Family Abuse - Protective Order	FP	1	_	-	+1
	Other	OT	1	<b>V</b>	-50.0%	-1
	Restoration of Parental Rights	RR	1	_	100.00/	+1
	Child at Risk	RI	0	<u> </u>	-100.0%	-8
	Emancipation Montal Commitment	EP	0		-100.0%	-1
		MC	0	<u> </u>	-100.0%	-4
	Qualified Residential Treatment	QR	0	<b>∀</b> _	-100.0%	<u>-1</u>
	Total		1,251		-1.0%	-13
	GRAND TOTAL		2,420	<b>A</b>	5.9%	+134

<sup>\*</sup> Compared to same time period as previous year

<sup>\*\*</sup> Case Type Categories are defined in the 2017 Virginia Judicial Workload Assessment

January 2024 thru December 2024 Dispositions (Compared to January 2023 thru December 2023)

Wythe
District: 27 FIPS: 197

Dispositions by Major Case Category**				
Category	Summary	Change	% Change	Absolute Change
Adult Criminal	508	<b>A</b>	+9.2%	+43
Child Dependency	161	▼	-10.1%	-18
Child in Need of Services/Supervision	14	▼	-51.7%	-15
Custody and Visitation	795	<b>A</b>	+3.7%	+28
Delinquency	113	▼	-3.4%	-4
Juvenile Miscellaneous	58	▼	+5.5%	+3
Other	299	<b>A</b>	+31.1%	+71
Protective Orders	129	<b>A</b>	+11.2%	+13
Support	290	▼	+15.5%	+39
Traffic	53	▼	-32.9%	-26
GRAND TOTAL	2,420	<b>A</b>	5.9%	+134

<sup>\*</sup> Compared to same time period as previous year

<sup>\*\*</sup> Case Type Categories are defined in the 2017 Virginia Judicial Workload Assessment

January 2024 thru December 2024 Dispositions (Compared to January 2023 thru December 2023)

**Bristol**District: 28 FIPS: 520

2024 Overall GRAND TOTAL Distribution of Caseload Change\* Percentage (%) of Caseload <u>2023</u> 52.2% 2024 +91 Adult 51% 1.9% ▲ Adult 1,878 951 +18 50.6% 5.1% Juvenile 49% 8.5% +73 Juvenile 47.8% <u>49.4%</u> 927 **GRAND TOTAL GRAND TOTAL** 2024 1,878 100% 5.1% ▲ +91 100% 100% 2023

Division	Case Type Description	Code	Summary	Change	% Change	Absolute Change
Adult	Misdemeanor	CM	299	<b>A</b>	+18.2%	+46
Adult	Other	ОТ	158	<b>▼</b>	-22.5%	-46
	Show Cause	SC	132	<b>A</b>	+33.3%	+33
	Capias	CA	90	<b>A</b>	+7.1%	+6
	Civil Support	VS	78	▼	-22.8%	-23
	Felony	CF	69	▼ 1	-33.0%	-34
	Family Abuse - Protective Order	FP	63	▼	-4.5%	-3
	Remand Support	RS	25	<b>A</b>	+127.3%	+14
	Violation of Protective Order	PV	17	<b>A</b>	+750.0%	+15
	Motion - Protective Order	MP	13	<b>A</b>	+333.3%	+10
	Non-Family Abuse Protective Order	AP	3	$\leftrightarrow$		-
	Emergency Custody Order	EC	1	<b>A</b>	_	+1
	Protective Order	PC	1	▼	-75.0%	-3
	Restricted License for Non-Support	SL	1	<b>A</b>	-	+1
	Violation Family Abuse Protective Order	PS	1	<b>A</b>	_	+1
	Total		951	<b>A</b>	1.9%	+18
Juvenile	Custody Visitation	CV	430	▼	-4.0%	-18
Juvernie	Status	ST	98	<b>A</b>	+32.4%	+24
	Misdemeanor	DM	78	<b>A</b>	+122.9%	+43
	Foster Care Review	FC	48	▼	-2.0%	-1
	Traffic	Т	44	<b>A</b>	+41.9%	+13
	Remand Custody	RC	41	<b>A</b>	+173.3%	+26
	Remand Visitation	RV	39	<b>A</b>	+160.0%	+24
	Permanency Planning	PH	31	▼	-40.4%	-21
	Initial Foster Care	IF	26	<b>A</b>	+100.0%	+13
	Abuse and Neglect	AN	21	<b>A</b>	+5.0%	+1
	Felony	DF	19	<b>A</b>	+58.3%	+7
	Paternity	PT	10	▼	-67.7%	-21
	Entrustment	ET	7	<b>A</b>	-	+7
	Non-Family Abuse Protective Order	AP	7	▼	-22.2%	-2
	Truancy	TR	7	<b>A</b>	+40.0%	+2
	Voluntary Continuing Services and Support Agreem	VA	6	<b>A</b>	+20.0%	+1
	Temporary Detention Order	TD	5	<b>A</b>	+400.0%	+4
	Terminate Parental Rights	TP	5	▼	-77.3%	-17
	Civil Violation	CI	2	▼	-50.0%	-2
	Child In Need of Services	CS	1	▼	-50.0%	-1
	Emergency Custody Order	EC	1	<b>A</b>	-	+1
	Other	OT	1	▼	-66.7%	-2
	Emancipation	EP	0	▼	-100.0%	-1
	Family Abuse - Protective Order	FP	0	▼	-100.0%	-5
	Qualified Residential Treatment	QR	0	▼	-100.0%	-2
	Total		927	<b>A</b>	8.5%	+73
	GRAND TOTAL		1,878	<b>A</b>	5.1%	+91

<sup>\*</sup> Compared to same time period as previous year

<sup>\*\*</sup> Case Type Categories are defined in the 2017 Virginia Judicial Workload Assessment

January 2024 thru December 2024 Dispositions (Compared to January 2023 thru December 2023)

**Bristol**District: 28 FIPS: 520

Dispositions by Major Case Category**				
Category	Summary	Change	% Change	Absolute Change
Adult Criminal	553	<b>A</b>	+4.3%	+23
Child Dependency	144	<b>A</b>	-11.7%	-19
Child in Need of Services/Supervision	8	▼	+14.3%	+1
Custody and Visitation	440	▼	-8.1%	-39
Delinquency	97	<b>A</b>	+106.4%	+50
Juvenile Miscellaneous	98	▼	+30.7%	+23
New to Workload Study	2	▼	-50.0%	-2
Other	271	<b>A</b>	+8.8%	+22
Protective Orders	86			0
Support	135	<b>A</b>	+16.4%	+19
Traffic	44	<b>A</b>	+41.9%	+13
GRAND TOTAL	1,878		5.1%	+91

<sup>\*</sup> Compared to same time period as previous year

<sup>\*\*</sup> Case Type Categories are defined in the 2017 Virginia Judicial Workload Assessment

January 2024 thru December 2024 Dispositions (Compared to January 2023 thru December 2023)

Smyth
District: 28 FIPS: 173

2024 Overall GRAND TOTAL Distribution of Caseload Change\* Percentage (%) of Caseload 2023 46.2% 2024 -144 52% Adult 8.1% 🔺 Adult 52.2% 3,208 1,674 +126 -4.3% 48% -15.0% **▼** -270 Juvenile 1,534 Juvenile 53.8% <u>47.8%</u> **GRAND TOTAL GRAND TOTAL** 2024 3,208 100% -4.3% **T** -144 100% 100% 2023

### **Dispositions by Division & Code**

Division	Case Type Description	Code	Summary	Change	% Change	Absolute Change
Adult	Show Cause	SC	510	<b>A</b>	+29.4%	+116
Aduit	Misdemeanor	CM	304	▼	-3.2%	-10
	Other	ОТ	297	<b>A</b>	+20.7%	+51
	Civil Support	VS	220	<b>A</b>	+27.9%	+48
	Capias	CA	157	<b>A</b>	+6.1%	+9
	Family Abuse - Protective Order	FP	82	▼	-20.4%	-21
	Felony	CF	57	▼	-42.4%	-42
	Remand Support	RS	24	▼	-20.0%	-6
	Motion - Protective Order	MP	12	▼	-36.8%	-7
	Violation of Protective Order	PV	8	▼	-50.0%	-8
	Non-Family Abuse Protective Order	AP	3	▼	-50.0%	-3
	Protective Order	PC	0	▼	-100.0%	-1
	Total		1,674	<b>A</b>	8.1%	+126
Juvenile	Custody Visitation	CV	833	▼	-24.5%	-271
Juvernie	Status	ST	173	<b>A</b>	+20.1%	+29
	Misdemeanor	DM	135	<b>A</b>	+55.2%	+48
	Permanency Planning	PH	47	<b>A</b>	+74.1%	+20
	Traffic	T	47	<b>A</b>	+42.4%	+14
	Paternity	PT	46	<b>A</b>	+39.4%	+13
	Remand Custody	RC	39	▼	-18.8%	-9
	Remand Visitation	RV	39	▼	-18.8%	-9
	Motion - Protective Order	MP	33	▼	-49.2%	-32
	Foster Care Review	FC	31	▼	-40.4%	-21
	Felony	DF	27	<b>A</b>	+237.5%	+19
	Abuse and Neglect	AN	24	▼	-64.2%	-43
	Show Cause	SC	12	<b>A</b>	+33.3%	+3
	Temporary Detention Order	TD	12	<b>A</b>	+20.0%	+2
	Initial Foster Care	IF	8	▼	-63.6%	-14
	Truancy	TR	8	▼	-11.1%	-1
	Non-Family Abuse Protective Order	AP	5	<b>A</b>	+25.0%	+1
	Terminate Parental Rights	TP	5	▼	-64.3%	-9
	Emergency Custody Order	EC	3	▼	-40.0%	-2
	Relief of Custody	CR	3	▼	-25.0%	-1
	Child In Need of Services	CS	2	<b>A</b>	+100.0%	+1
	Entrustment	ET	2	$\leftrightarrow$		-
	Emancipation	EP	0	▼	-100.0%	-1
	Family Abuse - Protective Order	FP	Ö	▼	-100.0%	-3
	Mental Commitment	MC	0	<b>▼</b>	-100.0%	-1
	Other	ОТ	Ö	· · · · · · · · · · · · · · · · · · ·	-100.0%	-1
	Qualified Residential Treatment	QR	Ö	· <b>▼</b>	-100.0%	-1
	Voluntary Continuing Services and Suppo		0	· ·	-100.0%	-1
	Total	g.con was	1,534	▼	-15.0%	-270
	GRAND TOTAL		3,208	▼	-4.3%	-144

<sup>\*</sup> Compared to same time period as previous year

<sup>\*\*</sup> Case Type Categories are defined in the 2017 Virginia Judicial Workload Assessment

January 2024 thru December 2024 Dispositions (Compared to January 2023 thru December 2023)

Smyth
District: 28 FIPS: 173

Dispositions by Major Case Category**				
Category	Summary	Change	% Change	Absolute Change
Adult Criminal	918	▼	+4.2%	+37
Child Dependency	120	▼	-36.8%	-70
Child in Need of Services/Supervision	10	<b>A</b>		0
Custody and Visitation	879	<b>A</b>	-22.7%	-258
Delinquency	174	<b>A</b>	+67.3%	+70
Juvenile Miscellaneous	173	▼	+19.3%	+28
Other	414	▼	+6.4%	+25
Protective Orders	135	▼	-32.5%	-65
Support	338	<b>A</b>	+28.5%	+75
Traffic	47	<b>A</b>	+42.4%	+14
GRAND TOTAL	3,208	▼	-4.3%	-144

<sup>\*</sup> Compared to same time period as previous year

<sup>\*\*</sup> Case Type Categories are defined in the 2017 Virginia Judicial Workload Assessment

Washington
District: 28 FIPS: 191

January 2024 thru December 2024 Dispositions (Compared to January 2023 thru December 2023)



# **Dispositions by Division & Code**

Division	Case Type Description	Code	Summary	Change	% Change	Absolute Change
Adult	Misdemeanor	CM	428	<b>A</b>	+0.7%	+3
Adult	Other	ОТ	302	<b>A</b>	-20.7%	-79
	Felony	CF	193	▼	-17.9%	-42
	Civil Support	VS	150	▼	-19.8%	-37
	Show Cause	SC	150	<b>A</b>	-6.8%	-11
	Family Abuse - Protective Order	FP	141	▼	-6.0%	-9
	Capias	CA	111	<b>_</b>	-24.5%	-36
	Motion - Protective Order	MP	32	▼	-5.9%	-2
	Violation of Protective Order	PV	31	<b>A</b>	+106.7%	+16
	Remand Support	RS	15	<b>A</b>	+50.0%	+5
	Bond Forfeiture	BF	4	▼	-20.0%	-1
	Protective Order	PC	3	<b>A</b>	+200.0%	+2
	Restricted License for Non-Support	SL	2	$\Leftrightarrow$		_
	Non-Family Abuse Protective Order	AP	0	▼	-100.0%	-6
	Total		1,562	▼	-11.2%	-197
Juvenile	Custody Visitation	CV	961	▼	-2.3%	-23
Juvernie	Permanency Planning	PH	113	<b>A</b>	+43.0%	+34
	Status	ST	88	<b>A</b>	+63.0%	+34
	Traffic	T	76	▼	-3.8%	-3
	Foster Care Review	FC	69	<b>A</b>	+1.5%	+1
	Remand Visitation	RV	68	▼	-2.9%	-2
	Remand Custody	RC	64	▼	-7.2%	-5
	Misdemeanor	DM	61	▼	-4.7%	-3
	Abuse and Neglect	AN	53	▼	-1.9%	-1
	Felony	DF	53	<b>A</b>	+76.7%	+23
	Initial Foster Care	IF	42	<b>A</b>	+2.4%	+1
	Terminate Parental Rights	TP	35	<b>A</b>	+12.9%	+4
	Paternity	PT	30	<b>A</b>	+20.0%	+5
	Truancy	TR	13	<b>A</b>	+18.2%	+2
	Motion - Protective Order	MP	11	<b>_</b>	-31.3%	-5
	Temporary Detention Order	TD	9	· <b>▼</b>	-25.0%	-3
	Non-Family Abuse Protective Order	AP	8	<b>*</b>	-20.0%	-2
	Voluntary Continuing Services and Support Ac		8	$\leftrightarrow$	20.070	_
	Other	OT	6	▼	-14.3%	-1
	Emergency Custody Order	EC	5	À	+25.0%	+1
	Relief of Custody	CR	4	<u>−</u>	-63.6%	-7
	Civil Violation	CI	2	À	-	+2
	Entrustment	ET	2	-	-66.7%	-4
	Child In Need of Services	CS	1	<b>∀</b>	00.7 70	7
	Qualified Residential Treatment	QR	0	<b>▼</b>	-100.0%	-6
	Show Cause	SC	0	¥	-100.0%	-0 -2
	Total	30	1,782	<u> </u>	2.3%	+40
	GRAND TOTAL		3,344	▼	-4.5%	-157

<sup>\*</sup> Compared to same time period as previous year

<sup>\*\*</sup> Case Type Categories are defined in the 2017 Virginia Judicial Workload Assessment

January 2024 thru December 2024 Dispositions (Compared to January 2023 thru December 2023)

**Washington**District: 28 FIPS: 191

Dispositions by Major Case Category**				
Category	Summary	Change	% Change	Absolute Change
Adult Criminal	888	<b>A</b>	-8.5%	-82
Child Dependency	326	▼	+7.2%	+22
Child in Need of Services/Supervision	14	<b>A</b>	+16.7%	+2
Custody and Visitation	991	<b>A</b>	-1.8%	-18
Delinquency	114	▼	+18.8%	+18
Juvenile Miscellaneous	88	<b>A</b>	+63.0%	+34
New to Workload Study	2	<b>A</b>	-	+2
Other	469	<b>A</b>	-15.2%	-84
Protective Orders	192	▼	-11.1%	-24
Support	184	<b>A</b>	-11.5%	-24
Traffic	76	▼	-3.8%	-3
GRAND TOTAL	3,344	▼	-4.5%	-157


<sup>\*</sup> Compared to same time period as previous year

<sup>\*\*</sup> Case Type Categories are defined in the 2017 Virginia Judicial Workload Assessment

Buchanan

January 2024 thru December 2024 Dispositions (Compared to January 2023 thru December 2023)

District: 29 FIPS: 027



# **Dispositions by Division & Code**

Division	Case Type Description	Code	Summary	Change	% Change	<b>Absolute Change</b>
Adult	Show Cause	SC	195	<b>A</b>	+18.2%	+30
Addit	Other	OT	177	▼	-11.5%	-23
	Misdemeanor	CM	120	▼	-21.1%	-32
	Civil Support	VS	82	▼	-11.8%	-11
	Capias	CA	70	▼	-13.6%	-11
	Family Abuse - Protective Order	FP	36	▼	-35.7%	-20
	Felony	CF	24	▼	-69.2%	-54
	Motion - Protective Order	MP	7	$\Leftrightarrow$		-
	Non-Family Abuse Protective Order	AP	5	$\Leftrightarrow$		-
	Remand Support	RS	5	▼	-37.5%	-3
	Bond Forfeiture	BF	3	▼	-62.5%	-5
	Restricted License for Non-Support	SL	3	<b>A</b>	+50.0%	+1
	Violation of Protective Order	PV	1		-50.0%	-1
	Total		728	▼	-15.1%	-129
Juvenile	Custody Visitation	CV	496	▼	-3.9%	-20
Javenne	Permanency Planning	PH	59	▼	-39.2%	-38
	Child at Risk	RI	52	<b>A</b>	+333.3%	+40
	Terminate Parental Rights	TP	50	<b>A</b>	+117.4%	+27
	Foster Care Review	FC	47	▼	-21.7%	-13
	Truancy	TR	43	▼	-17.3%	-9
	Abuse and Neglect	AN	36	<b>A</b>	+20.0%	+6
	Initial Foster Care	IF	32	<b>A</b>	+10.3%	+3
	Motion - Protective Order	MP	26	<b>A</b>	+420.0%	+21
	Misdemeanor	DM	21	<b>A</b>	+16.7%	+3
	Traffic	T	19	▼	-47.2%	-17
	Entrustment	ET	10	<b>A</b>	+233.3%	+7
	Status	ST	10	▼	-16.7%	-2
	Voluntary Continuing Services and Supp	ort Agreen VA	8	<b>A</b>	+300.0%	+6
	Child In Need of Services	CS	6	▼	-25.0%	-2
	Paternity	PT	6	▼	-25.0%	-2
	Remand Custody	RC	6	▼	-45.5%	-5
	Remand Visitation	RV	6	▼	-53.8%	-7
	Non-Family Abuse Protective Order	AP	5	▼	-28.6%	-2
	Civil Violation	CI	3	<b>A</b>	-	+3
	Felony	DF	3	$\Leftrightarrow$		-
	Relief of Custody	CR	3	$\leftrightarrow$		-
	Emancipation	EP	2	<b>A</b>	+100.0%	+1
	Capias	CA	1	<b>A</b>	-	+1
	Show Cause	SC	11	<b>A</b>	-	+1
	Temporary Detention Order	TD	1	$\leftrightarrow$		-
	Family Abuse - Protective Order	FP	0	▼	-100.0%	-2
	Other	ОТ	0	▼	-100.0%	-3
	Total		952	▼	-0.3%	-3
	GRAND TOTAL		1,680	▼	-7.3%	-132

<sup>\*</sup> Compared to same time period as previous year

<sup>\*\*</sup> Case Type Categories are defined in the 2017 Virginia Judicial Workload Assessment

January 2024 thru December 2024 Dispositions (Compared to January 2023 thru December 2023)

**GRAND TOTAL** 

**Buchanan**District: 29 FIPS: 027

-132

-7.3%

**Dispositions by Major Case Category\*\*** Category Summary Change % Change **Absolute Change Adult Criminal** 355 -18.8% Child Dependency 297 +14.7% +38 Child in Need of Services/Supervision 49 -18.3% -11 **Custody and Visitation** 502 -4.2% -22 Delinquency 26 +23.8% +5 Juvenile Miscellaneous 12 -1 -7.7% 3 +3 New to Workload Study 195 Other -17.4% -41 79 **Protective Orders** -3.7% -3 143 -1 Support -0.7% Traffic 19 -47.2% -17

1,680

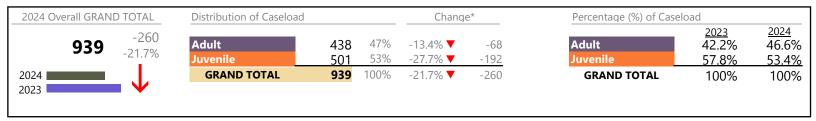
<sup>\*</sup> Compared to same time period as previous year

<sup>\*\*</sup> Case Type Categories are defined in the 2017 Virginia Judicial Workload Assessment

Dickenson

January 2024 thru December 2024 Dispositions (Compared to January 2023 thru December 2023)

District: 29 FIPS: 051



Division	Case Type Description	Code	Summary	Change	% Change	Absolute Change
Adult	Other	ОТ	90	▼	+7.1%	+6
Addit	Misdemeanor	CM	89	▼	-2.2%	-2
	Civil Support	VS	88	▼	-28.5%	-35
	Show Cause	SC	70	<b>A</b>	-4.1%	-3
	Family Abuse - Protective Order	FP	43	▼	-18.9%	-10
	Capias	CA	36	<b>A</b>	-29.4%	-15
	Felony	CF	10	▼	-56.5%	-13
	Motion - Protective Order	MP	6	<b>A</b>	+20.0%	+1
	Non-Family Abuse Protective Order	AP	2	<b>A</b>	+100.0%	+1
	Bond Forfeiture	BF	11	<b>A</b>	-	+1
	Protective Order	PC	1	<b>A</b>	-	+1
	Remand Support	RS	1	▼	-50.0%	-1
	Violation of Protective Order	PV	1			+1
	Total		438	▼	-13.4%	-68
Juvenile	Custody Visitation	CV	369	▼	-21.2%	-99
	Misdemeanor	DM	30	▼	-40.0%	-20
	Permanency Planning	PH	16	<b>V</b>	-61.9%	-26
	Truancy	TR	11	<b>A</b>	+22.2%	+2
	Entrustment	ET	9	<b>A</b>	+12.5%	+1
	Initial Foster Care	IF	9	_	-10.0%	-1
	Felony	DF	8	•	-60.0%	-12
	Paternity	PT	7	<u> </u>	+40.0%	+2
	Child In Need of Services	CS	6	▼	-33.3%	-3
	Foster Care Review	FC	6	•	-50.0%	-6
	Terminate Parental Rights	TP	6	<b>A</b>	+20.0%	+1
	Status	ST	5	<b>V</b>	-44.4%	-4
	Traffic	T	5	<u> </u>	-78.3%	-18
	Abuse and Neglect	AN	3	•	-62.5%	-5
	Child at Risk	RI	3	<b>A</b>	-	+3
	Voluntary Continuing Services and Support		3	<b>A</b>	-	+3
	Civil Violation	CI	1	<b>A</b>	-	+1
	Motion - Protective Order	MP	1	$\leftrightarrow$		-
	Other	ОТ	1		=0.00/	-
	Relief of Custody	CR	1	<u></u>	-50.0%	-1
	Show Cause	SC	1	<u> </u>	-66.7%	-2
	Capias	CA	0		-100.0%	-1
	Emergency Custody Order	EC	0	▼	-100.0%	-2
	Mental Commitment	MC	0		-100.0%	-1
	Non-Family Abuse Protective Order	AP	0		-100.0%	-1
	Qualified Residential Treatment	QR	0		-100.0%	-1
	Remand Custody	RC	0	▼	-100.0%	-1
	Temporary Detention Order	TD	0	<u> </u>	-100.0%	
	Total		501	<b>V</b>	-27.7%	-192
	GRAND TOTAL		939	▼	-21.7%	-260

<sup>\*</sup> Compared to same time period as previous year

<sup>\*\*</sup> Case Type Categories are defined in the 2017 Virginia Judicial Workload Assessment

The data reported reflect the case management system. The case types reported may not necessitate judicial involvement.

January 2024 thru December 2024 Dispositions (Compared to January 2023 thru December 2023)

**Dickenson**District: 29 FIPS: 051

Dispositions by Major Case Category**				
Category	Summary	Change	% Change	Absolute Change
Adult Criminal	164	<b>A</b>	-22.6%	-48
Child Dependency	56	<b>A</b>	-36.4%	-32
Child in Need of Services/Supervision	17	▼	-10.5%	-2
Custody and Visitation	376	<b>A</b>	-20.5%	-97
Delinquency	39	▼	-46.6%	-34
Juvenile Miscellaneous	5	▼	-50.0%	-5
New to Workload Study	1	<b>A</b>	-	+1
Other	92	<b>A</b>	+1.1%	+1
Protective Orders	52	<b>A</b>	-14.8%	-9
Support	132	<b>A</b>	-11.4%	-17
Traffic	5	▼	-78.3%	-18
GRAND TOTAL	939	▼	-21.7%	-260


<sup>\*</sup> Compared to same time period as previous year

<sup>\*\*</sup> Case Type Categories are defined in the 2017 Virginia Judicial Workload Assessment

January 2024 thru December 2024 Dispositions (Compared to January 2023 thru December 2023)

Russell

District: 29 FIPS: 167



Division	Case Type Description	Code	Summary	Change	% Change	<b>Absolute Change</b>
Adult	Show Cause	SC	374		-30.6%	-165
Addit	Misdemeanor	CM	232	<b>A</b>	+2.2%	+5
	Other	OT	224	▼	+2.8%	+6
	Civil Support	VS	141	<b>A</b>	+0.7%	+1
	Felony	CF	76	<b>A</b>	+49.0%	+25
	Capias	CA	69	▼	-5.5%	-4
	Family Abuse - Protective Order	FP	66	▼	-12.0%	-9
	Remand Support	RS	25	<b>A</b>	+8.7%	+2
	Motion - Protective Order	MP	20	<b>A</b>	+53.8%	+7
	Violation of Protective Order	PV	10	<b>A</b>	+66.7%	+4
	Bond Forfeiture	BF	9	▼	-35.7%	-5
	Non-Family Abuse Protective Order	AP	7	<b>A</b>	+40.0%	+2
	Total	-	1,253	▼	-9.5%	-131
Juvenile	Custody Visitation	CV	471	▼	-14.7%	-81
Juvenile	Misdemeanor	DM	77	<b>A</b>	+148.4%	+46
	Permanency Planning	PH	67	▼	-32.3%	-32
	Foster Care Review	FC	60	<b>A</b>	+71.4%	+25
	Abuse and Neglect	AN	45	_	+28.6%	+10
	Initial Foster Care	IF	35	_	+52.2%	+12
	Traffic	T	35	_	+66.7%	+14
	Terminate Parental Rights	TP	34	_	+183.3%	+22
	Entrustment	ET	33		+135.7%	+19
	Remand Custody	RC	29	$\leftrightarrow$	1 133.170	-
	Remand Visitation	RV	29	<u> </u>	+7.4%	+2
	Truancy	TR	25		+47.1%	+8
	Motion - Protective Order	MP	22	<b>1</b>	+15.8%	+3
	Felony	DF	15	•	+50.0%	+5
	Temporary Detention Order	TD	8	<b>A</b>	+166.7%	+5
	Relief of Custody	CR		<b>A</b>	+250.0%	+5
	Paternity	PT	7	•	-33.3%	-3
	Child In Need of Services		6		+25.0%	-3 +1
		CS	5	<b>A</b>		
	Show Cause	SC	5	<u> </u>	+150.0%	+3 -7
	Status	ST	5	<b>V</b>	-58.3%	
	Capias	CA	4	<b>A</b>	+100.0%	+2
	Other	OT	4	<u></u>	+100.0%	+2
	Voluntary Continuing Services and Support Ag		4	▼	-20.0%	-1
	Civil Violation	CI	2	↔	=0.00/	-
	Emergency Custody Order	EC	2	▼	-50.0%	-2
	Mental Commitment	MC	2	<b>A</b>	-	+2
	Non-Family Abuse Protective Order	AP	1	▼	-66.7%	-2
	Child at Risk	RI	0	▼	-100.0%	-1
	Qualified Residential Treatment	QR	0		-100.0%	-1
	Total		1,032	<b>A</b>	5.7%	+56
	GRAND TOTAL		2,285	▼	-3.2%	-75

<sup>\*</sup> Compared to same time period as previous year

<sup>\*\*</sup> Case Type Categories are defined in the 2017 Virginia Judicial Workload Assessment

January 2024 thru December 2024 Dispositions (Compared to January 2023 thru December 2023)

District: 29 FIPS: 167

Dispositions by Major Case Category**				
Category	Summary	Change	% Change	Absolute Change
Adult Criminal	663	<b>A</b>	-20.6%	-172
Child Dependency	285	<b>A</b>	+25.6%	+58
Child in Need of Services/Supervision	33	<b>A</b>	+43.5%	+10
Custody and Visitation	477	▼	-15.0%	-84
Delinquency	98	<b>A</b>	+127.9%	+55
Juvenile Miscellaneous	5	▼	-58.3%	-7
New to Workload Study	2	$\leftrightarrow$		0
Other	323	<b>A</b>	+5.6%	+17
Protective Orders	116	<b>A</b>	+0.9%	+1
Support	248	<b>A</b>	+15.3%	+33
Traffic	35	<b>A</b>	+66.7%	+14
GRAND TOTAL	2.285	▼	-3.2%	-75

<sup>\*</sup> Compared to same time period as previous year

<sup>\*\*</sup> Case Type Categories are defined in the 2017 Virginia Judicial Workload Assessment

Tazewell

FIPS: 185

District: 29

January 2024 thru December 2024 Dispositions (Compared to January 2023 thru December 2023)

2024 Overall GRAND TOTAL Distribution of Caseload Change\* Percentage (%) of Caseload 2024 <u>2023</u> -138 Adult 55% Adult 46.5% 55.2% 3,089 1,704 13.7% ▲ +205 -4.3% Juvenile 45% -19.8% **▼** -343 53.5% 1,385 Juvenile 44.8% **GRAND TOTAL GRAND TOTAL** 2024 3,089 100% -4.3% **T** -138 100% 100% 2023

### **Dispositions by Division & Code**

Division	Case Type Description	Code	Summary	Change	% Change	<b>Absolute Change</b>
Adult	Misdemeanor	CM	469	<b>A</b>	+56.3%	+169
Addit	Other	OT	342	<b>A</b>	-4.5%	-16
	Show Cause	SC	259	<b>A</b>	+4.0%	+10
	Civil Support	VS	208	<b>A</b>	+10.6%	+20
	Felony	CF	171	<b>A</b>	+23.0%	+32
	Capias	CA	109	▼	-6.0%	-7
	Family Abuse - Protective Order	FP	101	▼	-8.2%	-9
	Motion - Protective Order	MP	22	<b>A</b>	+22.2%	+4
	Remand Support	RS	13	<b>A</b>	+8.3%	+1
	Non-Family Abuse Protective Order	AP	7	▼	-22.2%	-2
	Restricted License for Non-Support	SL	2	<b>A</b>	-	+2
	Violation Family Abuse Protective Order	PS	1	<b>A</b>	_	+1
	Total		1,704	<b>A</b>	13.7%	+205
Juvenile	Custody Visitation	CV	803	▼	-20.6%	-208
Juvernie	Motion - Protective Order	MP	91	▼	-12.5%	-13
	Misdemeanor	DM	75	▼	-19.4%	-18
	Abuse and Neglect	AN	58	▼	-54.7%	-70
	Traffic	Т	58	<b>A</b>	+9.4%	+5
	Remand Custody	RC	42	<b>A</b>	+23.5%	+8
	Permanency Planning	PH	39	▼	-37.1%	-23
	Foster Care Review	FC	36	<b>A</b>	+80.0%	+16
	Status	ST	28	<b>A</b>	+55.6%	+10
	Felony	DF	25	<b>A</b>	+78.6%	+11
	Initial Foster Care	IF	22	▼	-21.4%	-6
	Terminate Parental Rights	TP	18	▼	-25.0%	-6
	Paternity	PT	17	▼	-29.2%	-7
	Truancy	TR	15	▼	-48.3%	-14
	Show Cause	SC	11	<b>A</b>	+120.0%	+6
	Other	ОТ	10	<b>A</b>	+42.9%	+3
	Child In Need of Services	CS	8	<b>A</b>	+60.0%	+3
	Voluntary Continuing Services and Support Agreen	VA	7	<b>A</b>	+16.7%	+1
	Relief of Custody	CR	6	<b>A</b>	+20.0%	+1
	Entrustment	ET	4	▼	-81.0%	-17
	Non-Family Abuse Protective Order	AP	3	<b>V</b>	-76.9%	-10
	Temporary Detention Order	TD	3	<b>V</b>	-70.0%	-7
	Child at Risk	RI	2	<u> </u>	-	+2
	Civil Violation	CI	1	$\overline{\qquad}$		-
	Emergency Custody Order	EC	1	_	-83.3%	-5
	Family Abuse - Protective Order	FP	1	$\leftrightarrow$	03.570	-
	Mental Commitment	MC	1	<b>V</b>	-50.0%	-1
	Capias	CA	Ó	· ·	-100.0%	-1
	Juvenile Support	JS	0	· ·	-100.0%	-1
	Protective Order	PC	0	<u> </u>	-100.0%	-1
	Qualified Residential Treatment	QR	0	Ť	-100.0%	-1
	Total	Ziv.	1,385	▼	-19.8%	-343
	GRAND TOTAL		3,089	▼	-4.3%	-138

<sup>\*</sup> Compared to same time period as previous year

<sup>\*\*</sup> Case Type Categories are defined in the 2017 Virginia Judicial Workload Assessment

**Tazewell**District: 29 FIPS: 185

January 2024 thru December 2024 Dispositions (Compared to January 2023 thru December 2023)

Dispositions by Major Case Category**				
Category	Summary	Change	% Change	Absolute Change
Adult Criminal	922	<b>A</b>	+25.4%	+187
Child Dependency	192	<b>A</b>	-34.9%	-103
Child in Need of Services/Supervision	24	<b>A</b>	-29.4%	-10
Custody and Visitation	820	▼	-20.8%	-215
Delinquency	110	▼	-3.5%	-4
Juvenile Miscellaneous	28	<b>A</b>	+55.6%	+10
New to Workload Study	1	$\Leftrightarrow$		0
Other	412	▼	-4.0%	-17
Protective Orders	225	▼	-11.8%	-30
Support	297	<b>A</b>	+15.1%	+39
Traffic	58	<b>A</b>	+9.4%	+5
GRAND TOTAL	3,089	▼	-4.3%	-138


<sup>\*</sup> Compared to same time period as previous year

<sup>\*\*</sup> Case Type Categories are defined in the 2017 Virginia Judicial Workload Assessment

January 2024 thru December 2024 Dispositions (Compared to January 2023 thru December 2023)

Lee

District: 30 FIPS: 105



# **Dispositions by Division & Code**

Division	Case Type Description	Code	Summary	Change	% Change	Absolute Change
A duit	Misdemeanor	CM	204	<b>A</b>	+12.1%	+22
Adult	Other	ОТ	175	<b>A</b>	-4.9%	-9
	Show Cause	SC	158	<b>A</b>	+4.6%	+7
	Civil Support	VS	88	▼	-15.4%	-16
	Capias	CA	74	<b>A</b>	+7.2%	+5
	Family Abuse - Protective Order	FP	70	▼	-12.5%	-10
	Felony	CF	34	<b>A</b>	+61.9%	+13
	Remand Support	RS	20	<b>A</b>	+17.6%	+3
	Non-Family Abuse Protective Order	AP	18	<b>A</b>	+80.0%	+8
	Motion - Protective Order	MP	11	▼	-8.3%	-1
	Protective Order	PC	1	$\leftrightarrow$		-
	Restricted License for Non-Support	SL	1	▼	-50.0%	-1
	Return of Desposit (Bondsman)	RD	1	<b>A</b>	-	+1
	Bond Forfeiture	BF	0	▼	-100.0%	-2
	Total		855	<b>A</b>	2.4%	+20
luvonilo	Custody Visitation	CV	415	<b>A</b>	+7.2%	+28
Juvenile	Traffic	Т	67	<b>A</b>	+21.8%	+12
	Misdemeanor	DM	66	<b>A</b>	+106.3%	+34
	Permanency Planning	PH	63	▼	-8.7%	-6
	Foster Care Review	FC	61	<b>A</b>	+69.4%	+25
	Abuse and Neglect	AN	55	▼	-8.3%	-5
	Remand Custody	RC	31	<b>A</b>	+10.7%	+3
	Initial Foster Care	IF	29	$\leftrightarrow$		_
	Truancy	TR	24	<b>A</b>	+71.4%	+10
	Terminate Parental Rights	TP	19	▼	-58.7%	-27
	Remand Visitation	RV	12	<b>A</b>	+50.0%	+4
	Show Cause	SC	8	<b>A</b>	+60.0%	+3
	Paternity	PT	7	<b>A</b>	+16.7%	+1
	Non-Family Abuse Protective Order	AP	6	<b>A</b>	+50.0%	+2
	Felony	DF	5	▼	-16.7%	-1
	Other	ОТ	5	<b>A</b>	+66.7%	+2
	Relief of Custody	CR	5	<b>A</b>	+25.0%	+1
	Entrustment	ET	4	<b>A</b>	_	+4
	Voluntary Continuing Services and Suppo	ort Agreen VA	4	<b>A</b>	-	+4
	Emergency Custody Order	EC	2	$\leftrightarrow$		-
	Status	ST	2	▼	-80.0%	-8
	Child In Need of Services	CS	1	<b>V</b>	-87.5%	-7
	Emancipation	EP	1	<b>A</b>	-	+1
	Restoration of Parental Rights	RR	1	<b>A</b>	_	+1
	Temporary Detention Order	TD	1	<b>V</b>	-50.0%	-1
	Capias	CA	0	▼	-100.0%	-1
	Child at Risk	RI	0	▼	-100.0%	-1
	Civil Violation	CI	ŏ	· <b>▼</b>	-100.0%	-3
	Family Abuse - Protective Order	FP	0	_	-100.0%	-1
	Qualified Residential Treatment	QR	0	· · · · · · · · · · · · · · · · · · ·	-100.0%	-2
	Total	<b>V</b>	894	<b>A</b>	8.8%	+72

<sup>\*</sup> Compared to same time period as previous year

<sup>\*\*</sup> Case Type Categories are defined in the 2017 Virginia Judicial Workload Assessment

January 2024 thru December 2024 Dispositions (Compared to January 2023 thru December 2023)

Lee District: 30 FIPS: 105

Dispositions by Major Case Category**				
Category	Summary	Change	% Change	Absolute Change
Adult Criminal	371	▼	+4.5%	+16
Child Dependency	240	<b>A</b>	-2.8%	-7
Child in Need of Services/Supervision	29	<b>A</b>	+31.8%	+7
Custody and Visitation	422	<b>A</b>	+7.4%	+29
Delinquency	75	▼	+70.5%	+31
Juvenile Miscellaneous	3	<b>A</b>	-70.0%	-7
New to Workload Study	0	▼	-100.0%	-3
Other	248	<b>A</b>	+1.6%	+4
Protective Orders	105	<b>A</b>	-1.9%	-2
Support	189	<b>A</b>	+6.8%	+12
Traffic	67	<b>A</b>	+21.8%	+12
GRAND TOTAL	1,749	<b>A</b> .	5.6%	+92


<sup>\*</sup> Compared to same time period as previous year

<sup>\*\*</sup> Case Type Categories are defined in the 2017 Virginia Judicial Workload Assessment

January 2024 thru December 2024 Dispositions (Compared to January 2023 thru December 2023)

Scott

District: 30 FIPS: 169



# **Dispositions by Division & Code**

Division	Case Type Description	Code	Summary	Change	% Change	Absolute Change
Adult	Misdemeanor	CM	113	▼	-31.5%	-52
Aduit	Other	ОТ	109	<b>A</b>	+28.2%	+24
	Felony	CF	85	<b>A</b>	+41.7%	+25
	Civil Support	VS	80	<b>A</b>	+48.1%	+26
	Show Cause	SC	76	▼	-6.2%	-5
	Capias	CA	38	▼	-24.0%	-12
	Family Abuse - Protective Order	FP	35	▼	-35.2%	-19
	Remand Support	RS	11	▼	-35.3%	-6
	Motion - Protective Order	MP	8	▼	-20.0%	-2
	Non-Family Abuse Protective Order	AP	5	▼	-16.7%	-1
	Restricted License for Non-Support	SL	Ö	▼	-100.0%	-1
	Total	-	560	▼	-3.9%	-23
Juvenile	Custody Visitation	CV	303	▼	-18.3%	-68
Juvenne	Misdemeanor	DM	188	<b>A</b>	+150.7%	+113
	Traffic	Т	89	<b>A</b>	+17.1%	+13
	Felony	DF	39	<b>A</b>	+254.5%	+28
	Permanency Planning	PH	38	▼	-2.6%	-1
	Foster Care Review	FC	28	▼	-6.7%	-2
	Terminate Parental Rights	TP	24	<b>A</b>	+84.6%	+11
	Truancy	TR	24	▼	-22.6%	-7
	Remand Custody	RC	21	▼	-25.0%	-7
	Remand Visitation	RV	21	▼	-25.0%	-7
	Abuse and Neglect	AN	16	▼	-36.0%	-9
	Initial Foster Care	IF	15	▼	-44.4%	-12
	Child In Need of Services	CS	10	▼	-9.1%	-1
	Paternity	PT	7	$\leftrightarrow$		-
	Entrustment	ET	4	<b>A</b>	-	+4
	Voluntary Continuing Services and Support	: Agreen VA	4	<b>A</b>	+33.3%	+1
	Capias	CA	3	<b>A</b>	+200.0%	+2
	Status	ST	3	▼	-50.0%	-3
	Non-Family Abuse Protective Order	AP	2	▼	-33.3%	-1
	Civil Violation	CI	1	$\leftrightarrow$		-
	Emergency Custody Order	EC	1	$\leftrightarrow$		-
	Show Cause	SC	1	▼	-66.7%	-2
	Temporary Detention Order	TD	1	$\leftrightarrow$		-
	Other	OT	0	▼	-100.0%	-2
	Relief of Custody	CR	0	▼	-100.0%	-4
	Total		843	<b>A</b>	5.8%	+46
	GRAND TOTAL		1,403	<b>A</b>	1.7%	+23

# **Dispositions by Major Case Category\*\***

Category	Summary	Change	% Change	<b>Absolute Change</b>
Adult Criminal	273	▼	-15.0%	-48
Child Dependency	129	<b>A</b>	-8.5%	-12
Child in Need of Services/Supervision	34	▼	-19.0%	-8
Custody and Visitation	311	<b>A</b>	-17.7%	-67
Delinquency	230	<b>A</b>	+155.6%	+140

<sup>\*</sup> Compared to same time period as previous year

<sup>\*\*</sup> Case Type Categories are defined in the 2017 Virginia Judicial Workload Assessment

The data reported reflect the case management system. The case types reported may not necessitate judicial involvement.

CPSS - JCMS CASELOAD STATISTICS OF THE JUVENILE & DOMESTIC RELATIONS DISTRICT COURTS
--

January 2024 thru December 2024 Dispositions (Compared to January 2023 thru December 2023)

Scott District: 30 FIPS: 169

119 89	<b>V</b>	+32.2% +17.1%	+29
119	•	+32.2%	+29
110		20.00/	2.0
50	▼	-31.5%	-23
164	▼	+1.2%	+2
1	$\leftrightarrow$		0
3	▼	-50.0%	-3
	50	164 <b>▼</b> 50 <b>▼</b>	1

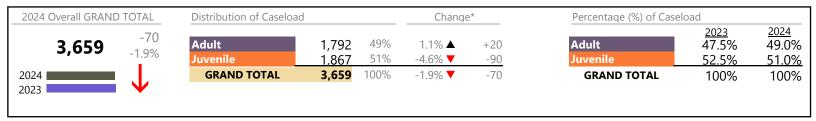
<sup>\*</sup> Compared to same time period as previous year

<sup>\*\*</sup> Case Type Categories are defined in the 2017 Virginia Judicial Workload Assessment

January 2024 thru December 2024 Dispositions (Compared to January 2023 thru December 2023)

Wise

District: 30 FIPS: 195



# **Dispositions by Division & Code**

Division	Case Type Description	Code	Summary	Change	% Change	Absolute Change
Adult	Misdemeanor	CM	465	▼	-11.9%	-63
Adult	Other	ОТ	414	<b>A</b>	+4.0%	+16
	Show Cause	SC	242	<b>A</b>	+0.4%	+1
	Civil Support	VS	219	<b>A</b>	+1.9%	+4
	Family Abuse - Protective Order	FP	181	<b>A</b>	+43.7%	+55
	Felony	CF	134	<b>A</b>	+36.7%	+36
	Capias	CA	87	▼	-15.5%	-16
	Motion - Protective Order	MP	24	▼	-33.3%	-12
	Non-Family Abuse Protective Order	AP	22	<b>A</b>	+4.8%	+1
	Remand Support	RS	3	$\leftrightarrow$		-
	Restricted License for Non-Support	SL	1	▼	-50.0%	-1
	Protective Order	PC	0		-100.0%	-1
	Total		1,792	<u> </u>	1.1%	+20
Juvenile	Custody Visitation	CV	1,225	<b>A</b>	+0.1%	+1
Javenne	Misdemeanor	DM	128	▼	-31.9%	-60
	Foster Care Review	FC	68	▼	-4.2%	-3
	Permanency Planning	PH	61	<b>A</b>	+19.6%	+10
	Abuse and Neglect	AN	57	▼	-9.5%	-6
	Truancy	TR	49	<b>A</b>	+8.9%	+4
	Terminate Parental Rights	TP	48	<b>A</b>	+26.3%	+10
	Initial Foster Care	IF	38	▼	-26.9%	-14
	Non-Family Abuse Protective Order	AP	32	<b>A</b>	+255.6%	+23
	Traffic	Т	31	▼	-43.6%	-24
	Child at Risk	RI	28	▼	-28.2%	-11
	Entrustment	ET	20	<b>A</b>	+81.8%	+9
	Felony	DF	19	▼	-20.8%	-5
	Relief of Custody	CR	14	<b>A</b>	+100.0%	+7
	Status	ST	13	▼	-77.6%	-45
	Other	ОТ	12	<b>A</b>	+1,100.0%	+11
	Show Cause	SC	6	_	-14.3%	-1
	Voluntary Continuing Services and Suppo	•	5	<b>V</b>	-28.6%	-2
	Child In Need of Services	CS	4	<u> </u>	+33.3%	+1
	Capias	CA	3	<b>A</b>	+200.0%	+2
	Family Abuse - Protective Order	FP	2	<b>A</b>	-	+2
	Paternity	PT	2	<b>A</b>	-	+2
	Motion - Protective Order	MP	1	<u> </u>	-	+1
	Remand Visitation	RV	1	<u> </u>	100.00/	+1
	Civil Violation	CI	0		-100.0%	-1
	Emancipation	EP	0	<b>∀</b>	-100.0% - <b>4.6</b> %	-2
	Total		1,867	<b>*</b>	-4.0%	-90
	GRAND TOTAL		3,659	▼	-1.9%	-70

#### **Dispositions by Major Case Category\*\***

Category	Summary	Change	% Change	<b>Absolute Change</b>
Adult Criminal	820	▼	-8.0%	-71
Child Dependency	339	<b>A</b>		0
Child in Need of Services/Supervision	55	<b>A</b>	+14.6%	+7

<sup>\*</sup> Compared to same time period as previous year

<sup>\*\*</sup> Case Type Categories are defined in the 2017 Virginia Judicial Workload Assessment

The data reported reflect the case management system. The case types reported may not necessitate judicial involvement.

January 2024 thru December 2024 Dispositions (Compared to January 2023 thru December 2023)

District: 30 FIPS: 195

Wise

GRAND TOTAL	3,659	▼	-1.9%	-70
Traffic	31	▼	-43.6%	-24
Support	328	▼	+10.4%	+31
Protective Orders	262	<b>A</b>	+36.5%	+70
Other	430	<b>A</b>	+7.0%	+28
New to Workload Study	0	▼	-100.0%	-1
Juvenile Miscellaneous	13	▼	-78.3%	-47
Delinquency	154	<b>A</b>	-30.0%	-66
Custody and Visitation	1,227	<b>A</b>	+0.2%	+3

The data reported reflect the case management system. The case types reported may not necessitate judicial involvement.


<sup>\*</sup> Compared to same time period as previous year

<sup>\*\*</sup> Case Type Categories are defined in the 2017 Virginia Judicial Workload Assessment

Prince William

January 2024 thru December 2024 Dispositions (Compared to January 2023 thru December 2023)

District: 31 FIPS: 153



Division	Case Type Description	Code	Summary	Change	% Change	Absolute Change
Adult	Misdemeanor	CM	2,838	<b>A</b>	+18.2%	+436
Addit	Other	OT	1,820	▼	-7.7%	-151
	Civil Support	VS	1,588	<b>A</b>	+12.5%	+177
	Show Cause	SC	1,334	<b>A</b>	+5.7%	+72
	Felony	CF	942	<b>A</b>	+28.3%	+208
	Capias	CA	833	<b>A</b>	+3.9%	+31
	Family Abuse - Protective Order	FP	682	<b>A</b>	+6.2%	+40
	Remand Support	RS	62	▼	-3.1%	-2
	Non-Family Abuse Protective Order	AP	49	<b>A</b>	+53.1%	+17
	Motion - Protective Order	MP	45	▼	-29.7%	-19
	Violation of Protective Order	PV	33	<b>A</b>	+3.1%	+1
	Protective Order	PC	19	<b>A</b>	+72.7%	+8
	Restricted License for Non-Support	SL	6	<b>A</b>	+100.0%	+3
	Bond Forfeiture	BF	1	▼	-50.0%	-1
	Criminal Support	CS	1	▼	-50.0%	-1
	Violation Family Abuse Protective Order	PS	0	▼	-100.0%	-1
	Total		10,253	<b>A</b>	8.7%	+818
Juvenile	Custody Visitation	CV	4,698	<b>A</b>	+1.8%	+83
Juvernie	Misdemeanor	DM	1,708	<b>A</b>	+41.3%	+499
	Traffic	T	1,025	<b>A</b>	+24.5%	+202
	Felony	DF	568	<b>A</b>	+31.5%	+136
	Abuse and Neglect	AN	153	<b>A</b>	+34.2%	+39
	Truancy	TR	141	<b>A</b>	+35.6%	+37
	Status	ST	134	<b>A</b>	+63.4%	+52
	Motion - Protective Order	MP	131	▼	-26.8%	-48
	Remand Custody	RC	102	▼	-4.7%	-5
	Non-Family Abuse Protective Order	AP	98	<b>A</b>	+180.0%	+63
	Remand Visitation	RV	97	▼	-8.5%	-9
	Permanency Planning	PH	90	<b>A</b>	+18.4%	+14
	Paternity	PT	76	▼	-22.4%	-22
	Child In Need of Services	CS	61	<b>A</b>	+7.0%	+4
	Foster Care Review	FC	61	▼	-14.1%	-10
	Initial Foster Care	IF	45	<b>A</b>	+21.6%	+8
	Terminate Parental Rights	TP	28		-44.0%	-22
	Voluntary Continuing Services and Support Agree		12	<u> </u>	-14.3%	-2
	Other	ОТ	6		-45.5%	-5
	Family Abuse - Protective Order	FP	5	_	+150.0%	+3
	Show Cause	SC	5		- 130.070	+5
	Temporary Detention Order	TD	3	Ţ	-50.0%	-4
	Violation Family Abuse Protective Order	PS	4	<u>,</u>	+300.0%	+3
	Child at Risk	RI	2	-	-50.0%	-3
	Mental Commitment	MC	3	· ·	-62.5%	-5
	Capias	CA	2	× ×	+100.0%	+1
	Emancipation	EP		<b>A</b>	+100.0%	+1
	Relief of Custody	CR	2 2	$\Leftrightarrow$	+ 100.076	Τ1
	Civil Violation	CI			-50.0%	- -1
	Emergency Custody Order		1	<b>*</b>	-30.0%	+1
	Juvenile Support	EC JS	   1	<b>A</b>	_	+1
	Violation of Protective Order	PV	1	<u> </u>		+1
	Entrustment	ET	0	-	-100.0%	-3
	Qualified Residential Treatment		_	<u> </u>		-3 -2
	Agamen vesinemai meamiem	QR	0	▼	-100.0%	-2

<sup>\*</sup> Compared to same time period as previous year

<sup>\*\*</sup> Case Type Categories are defined in the 2017 Virginia Judicial Workload Assessment

The data reported reflect the case management system. The case types reported may not necessitate judicial involvement.

January 2024 thru December 2024 Dispositions (Compared to January 2023 thru December 2023)

**Prince William** District: 31 FIPS: 153

Change **Absolute Change** Summary % Change Total 9,268  $\color{red}\blacktriangle$ 12.3% +1,012 Juvenile **GRAND TOTAL** 19,521  $\blacktriangle$ 10.3% +1,830

Dispositions	by Major	Case Ca	tegory**
--------------	----------	---------	----------

Summary	Change	% Change	Absolute Change
5,560	▼	+14.9%	+719
394	▼	+5.1%	+19
206	<b>A</b>	+28.0%	+45
4,774	▼	+1.3%	+61
2,284	<b>A</b>	+39.0%	+641
137	<b>A</b>	+65.1%	+54
1	▼	-50.0%	-1
2,094	<b>A</b>	-8.0%	-181
1,010	<b>A</b>	+5.9%	+56
2,036	<b>A</b>	+11.8%	+215
1,025	<b>A</b>	+24.5%	+202
19,521	<b>A</b>	10.3%	+1,830
	5,560 394 206 4,774 2,284 137 1 2,094 1,010 2,036 1,025	5,560 ▼ 394 ▼ 206 ▲ 4,774 ▼ 2,284 ▲ 137 ▲ 1 2,094 1,010 ▲ 2,036 ▲ 1,025 ▲	5,560       ▼       +14.9%         394       ▼       +5.1%         206       ▲       +28.0%         4,774       ▼       +1.3%         2,284       ▲       +39.0%         137       ▲       +65.1%         1       ▼       -50.0%         2,094       ▲       -8.0%         1,010       ▲       +5.9%         2,036       ▲       +11.8%         1,025       ▲       +24.5%

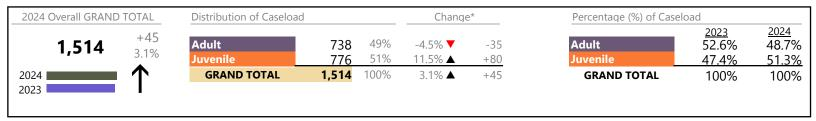
<sup>\*</sup> Compared to same time period as previous year

<sup>\*\*</sup> Case Type Categories are defined in the 2017 Virginia Judicial Workload Assessment

Accomack

January 2024 thru December 2024 Dispositions (Compared to January 2023 thru December 2023)

District: 32 FIPS: 001



# **Dispositions by Division & Code**

Division	Case Type Description	Code	Summary	Change	% Change	Absolute Change
A al. 14	Misdemeanor	CM	186	▼	-4.6%	-9
Adult	Other	ОТ	149	<b>V</b>	-2.0%	-3
	Show Cause	SC	116	▼	-18.3%	-26
	Civil Support	VS	108	▼	-12.9%	-16
	Felony	CF	76	<b>A</b>	+72.7%	+32
	Family Abuse - Protective Order	FP	57	<b>A</b>	+14.0%	+ 7
	Capias	CA	36	▼	-28.0%	-14
	Non-Family Abuse Protective Order	AP	6	▼	-50.0%	-(
	Remand Support	RS	3	<b>A</b>	-	+3
	Motion - Protective Order	MP	1	▼	-75.0%	-3
	Total		738	▼	-4.5%	-35
Juvenile	Custody Visitation	CV	480	<b>A</b>	+14.0%	+59
Juverine	Misdemeanor	DM	83	<b>A</b>	+18.6%	+13
	Traffic	Т	66	<b>A</b>	+73.7%	+28
	Abuse and Neglect	AN	17	▼	-15.0%	-3
	Felony	DF	15	<b>A</b>	+7.1%	+ 1
	Permanency Planning	PH	14	<b>A</b>	+180.0%	+9
	Other	ОТ	11	<b>A</b>	+266.7%	+8
	Foster Care Review	FC	10	<b>A</b>	+66.7%	+4
	Paternity	PT	10	<b>A</b>	+66.7%	+4
	Terminate Parental Rights	TP	10	<b>A</b>	+233.3%	+
	Truancy	TR	10	<b>A</b>	+233.3%	+
	Status	ST	9	▼	-84.7%	-5(
	Remand Visitation	RV	8	<b>A</b>	+100.0%	+4
	Initial Foster Care	IF	7	▼	-22.2%	-2
	Remand Custody	RC	7	<b>A</b>	+75.0%	+3
	Temporary Detention Order	TD	7	$\leftrightarrow$		
	Emergency Custody Order	EC	2	<b>A</b>	-	+2
	Family Abuse - Protective Order	FP	2	<b>A</b>	_	+2
	Non-Family Abuse Protective Order	AP	2	▼	-60.0%	-3
	Relief of Custody	CR	2	▼	-33.3%	
	Special Immigrant Juvenile Status	SI	2	▼	-77.8%	-7
	Show Cause	SC	_ 1	<b>_</b>	-75.0%	-3
	Voluntary Continuing Services and Suppor	t Agreen VA	1	$\leftrightarrow$		
	Child In Need of Services	CS	Ö	▼	-100.0%	
	Emancipation	EP	0	▼	-100.0%	
	Total		776	<b>A</b>	11.5%	+80
	GRAND TOTAL		1,514	<b>A</b>	3.1%	+45

### **Dispositions by Major Case Category\*\***

Category	Summary	Change	% Change	Absolute Change
Adult Criminal	372	<b>A</b>	-2.9%	-11
Child Dependency	61	<b>A</b>	+29.8%	+14
Child in Need of Services/Supervision	11	<b>A</b>	+175.0%	+7
Custody and Visitation	490	<b>A</b>	+14.8%	+63
Delinquency	98	▼	+11.4%	+10
Juvenile Miscellaneous	9	▼	-85.0%	-51

<sup>\*</sup> Compared to same time period as previous year

<sup>\*\*</sup> Case Type Categories are defined in the 2017 Virginia Judicial Workload Assessment

The data reported reflect the case management system. The case types reported may not necessitate judicial involvement.

January 2024 thru December 2024 Dispositions (Compared to January 2023 thru December 2023)

Accomack
District: 32 FIPS: 001

GRAND TOTAL	1,514	<b>A</b>	3.1%	+45
Traffic	66	<b>A</b>	+73.7%	+28
Support	150	▼	-12.8%	-22
Protective Orders	68	<b>A</b>	-4.2%	-3
Other	187	<b>A</b>	+10.0%	+17
New to Workload Study	2	▼	-77.8%	-7


The data reported reflect the case management system. The case types reported may not necessitate judicial involvement.

<sup>\*</sup> Compared to same time period as previous year

<sup>\*\*</sup> Case Type Categories are defined in the 2017 Virginia Judicial Workload Assessment

Northampton
District: 32 FIPS: 131

January 2024 thru December 2024 Dispositions (Compared to January 2023 thru December 2023)



### **Dispositions by Division & Code**

Division	Case Type Description	Code	Summary	Change	% Change	Absolute Change
Adult	Misdemeanor	CM	103	<b>A</b>	+49.3%	+34
Addit	Other	ОТ	83	<b>A</b>	+29.7%	+19
	Civil Support	VS	52	<b>A</b>	+4.0%	+2
	Show Cause	SC	44	<b>A</b>	+25.7%	+9
	Felony	CF	24	<b>A</b>	+20.0%	+4
	Family Abuse - Protective Order	FP	23	<b>A</b>	+43.8%	+7
	Capias	CA	13	<b>A</b>	+30.0%	+3
	Motion - Protective Order	MP	3	▼	-25.0%	-1
	Non-Family Abuse Protective Order	AP	2	▼	-33.3%	-1
	Remand Support	RS	1	▼	-75.0%	-3
	Total		348	<b>A</b>	26.5%	+73
Juvenile	Custody Visitation	CV	167	<b>A</b>	+29.5%	+38
Juvernie	Misdemeanor	DM	99	<b>A</b>	+30.3%	+23
	Traffic	T	47	<b>A</b>	+2.2%	+1
	Abuse and Neglect	AN	16	<b>A</b>	-	+16
	Felony	DF	16	<b>A</b>	+14.3%	+2
	Truancy	TR	7	▼	-65.0%	-13
	Child In Need of Services	CS	5	<b>A</b>	+400.0%	+4
	Remand Custody	RC	5	▼	-28.6%	-2
	Remand Visitation	RV	5	▼	-28.6%	-2
	Paternity	PT	4	▼	-33.3%	-2
	Foster Care Review	FC	3	▼	-66.7%	-6
	Status	ST	3	▼	-76.9%	-10
	Initial Foster Care	IF	2	$\Leftrightarrow$		-
	Mental Commitment	MC	1	<b>A</b>	-	+1
	Special Immigrant Juvenile Status	SI	1	<b>A</b>	_	+1
	Temporary Detention Order	TD	1	▼	-50.0%	-1
	Family Abuse - Protective Order	FP	0	▼	-100.0%	-2
	Other	ОТ	0	▼	-100.0%	-3
	Terminate Parental Rights	TP	0	▼	-100.0%	-1
	Total		382	<b>A</b>	13.0%	+44
	GRAND TOTAL		730	<b>A</b>	19.1%	+117

# **Dispositions by Major Case Category\*\***

Category	Summary	Change	% Change	Absolute Change
Adult Criminal	167	<b>A</b>	+34.7%	+43
Child Dependency	21	<b>A</b>	+75.0%	+9
Child in Need of Services/Supervision	12	<b>A</b>	-42.9%	-9
Custody and Visitation	171	▼	+26.7%	+36
Delinquency	115	<b>A</b>	+27.8%	+25
Juvenile Miscellaneous	3	▼	-76.9%	-10
New to Workload Study	1	<b>A</b>	-	+1
Other	96	<b>A</b>	+10.3%	+9
Protective Orders	28	▼	+12.0%	+3
Support	69	<b>A</b>	+15.0%	+9
Traffic	47	<b>A</b>	+2.2%	+1

<sup>\*</sup> Compared to same time period as previous year

<sup>\*\*</sup> Case Type Categories are defined in the 2017 Virginia Judicial Workload Assessment

The data reported reflect the case management system. The case types reported may not necessitate judicial involvement.

January 2024 thru December 2024 Dispositions (Compared to January 2023 thru December 2023)

Northampton

District: 32 FIPS: 131

**GRAND TOTAL** 730 ▲ 19.1% +117

\* Compared to same time period as previous year

\*\* Case Type Categories are defined in the 2017 Virginia Judicial Workload Assessment

The data reported reflect the case management system. The case types reported may not necessitate judicial involvement.