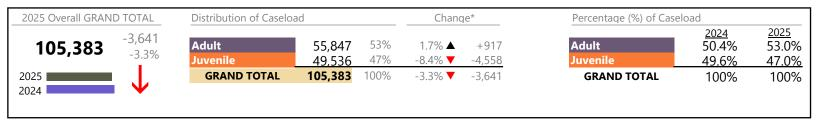
Virginia

January 2025 thru March 2025 Filings (Compared to January 2024 thru March 2024)



Filings by Division & Code

Division	Case Type Description	Code	Summary	Change	% Change	Absolute Change
Adult	Misdemeanor	CM	12,239	▼	-0.6%	-68
Addit	Show Cause	SC	11,143	A	+16.7%	+1,594
	Civil Support	VS	10,051	▼	-4.0%	-418
	Other	OT	9,148	▼	-1.4%	-130
	Family Abuse - Protective Order	FP	4,046	A	+1.5%	+59
	Felony	CF	4,014	▼	-1.8%	-73
	Capias	CA	3,215	A	+10.0%	+293
	Remand Support	RS	619	▼	-37.3%	-368
	Motion - Protective Order	MP	564	▼	-3.4%	-20
	Non-Family Abuse Protective Order	AP	337	▼	-7.7%	-28
	Violation of Protective Order	PV	296	A	+17.0%	+43
	Protective Order	PC	71	A	+47.9%	+23
	Restricted License for Non-Support	SL	62	A	+51.2%	+21
	Violation Family Abuse Protective Order	PS	21	\leftrightarrow		-
	Bond Forfeiture	BF	15	▼	-46.4%	-13
	Emergency Custody Order	EC	4	A	+100.0%	+2
	Criminal Support	CS	1	\leftrightarrow		-
	Return of Desposit (Bondsman)	RD	1	A	-	+1
	Mental Commitment	MC	0	▼	-100.0%	-1
	Total		55,847	A	1.7%	+917
Juvenile	Custody Visitation	CV	27,048	▼	-9.1%	-2,711
dveille	Misdemeanor	DM	5,367	▼	-5.5%	-315
	Traffic	T	2,458	▼	-0.3%	8-
	Felony	DF	1,843	▼	-3.2%	-61
	Abuse and Neglect	AN	1,336	A	+2.4%	+31
	Status	ST	1,187	▼	-11.5%	-155
	Permanency Planning	PH	1,135	A	+2.7%	+30
	Foster Care Review	FC	1,036	A	+4.0%	+40
	Remand Custody	RC	940	▼	-32.0%	-442
	Remand Visitation	RV	822	▼	-36.3%	-469
	Truancy	TR	784	▼	-10.8%	-95
	Paternity	PT	739	▼	-15.7%	-138
	Special Immigrant Juvenile Status	SI	580	A	+52.2%	+199
	Terminate Parental Rights	TP	541	▼	-2.7%	-15
	Initial Foster Care	IF	503	▼	-8.5%	-47
	Show Cause	SC	462	▼	+10.0%	+42
	Motion - Protective Order	MP	437	▼	-11.4%	-56
	Non-Family Abuse Protective Order	AP	361	▼	-28.9%	-147
	Temporary Detention Order	TD	339	▼	-9.4%	-35
	Civil Violation	CI	279	A	+16.3%	+39
	Child In Need of Services	CS	270	▼	-28.9%	-110
	Mental Commitment	MC	236	A	+7.3%	+16
	Voluntary Continuing Services and Support	Agreen VA	179	A	+5.9%	+10
	Emergency Custody Order	EC	140	▼	-20.0%	-35
	Entrustment	ET	113	▼	-7.4%	-9
	Other	ОТ	112	▼	-28.2%	-44
	Relief of Custody	CR	83	▼	-25.9%	-29
	Capias	CA	73	▼	-19.8%	-18
	Child at Risk	RI	67	▼	-23.0%	-20
	Family Abuse - Protective Order	FP	47	▼	-4.1%	-2
	ranning Abase Trotective Oraci					

^{*} Compared to same time period as previous year

^{**} Case Type Categories are defined in the 2017 Virginia Judicial Workload Assessment

The data reported reflect the case management system. The case types reported may not necessitate judicial involvement.

Virginia

January 2025 thru March 2025 Filings (Compared to January 2024 thru March 2024)

			Summary	Change	% Change	Absolute Change
Juvenile	Protective Order	PC	5	A	+150.0%	+3
Juvenne	Juvenile Support	JS	3	\Leftrightarrow		-
	Restoration of Parental Rights	RR	2	A	-	+2
	Restricted Operators License	RL	1	\leftrightarrow		-
	Qualified Residential Treatment	QR	0	▼	-100.0%	-1
	Violation Family Abuse Protective Order	PS	0	▼	-100.0%	-3
	Violation of Protective Order	PV	0	▼	-100.0%	-1
	Total		49,536	▼	-8.4%	-4,558
	GRAND TOTAL		105,383	▼	-3.3%	-3,641

Filings by Major Case Category**

Category	Summary	Change	% Change	Absolute Change
Adult Criminal	25,508	A	-1.0%	-248
Child Dependency	4,993	▼	-0.2%	-10
Child in Need of Services/Supervision	1,095	▼	-16.3%	-214
Custody and Visitation	27,789	▼	-9.3%	-2,854
Delinquency	7,707	▼	-4.2%	-339
Juvenile Miscellaneous	1,197	▼	-11.9%	-161
New to Workload Study	859	A	+38.3%	+238
Other	12,361	A	-10.8%	-1,501
Protective Orders	5,792	▼	-3.2%	-194
Support	15,623	A	+11.8%	+1,650
Traffic	2,459	▼	-0.3%	-8
GRAND TOTAL	105,383	▼	-3.3%	-3,641

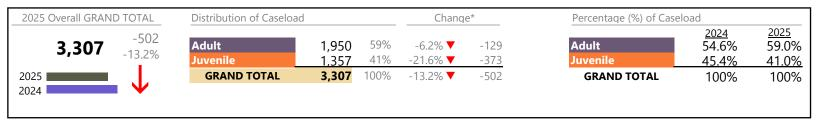
^{*} Compared to same time period as previous year

 $^{^{\}star\star}$ Case Type Categories are defined in the 2017 Virginia Judicial Workload Assessment

Chesapeake

January 2025 thru March 2025 Filings (Compared to January 2024 thru March 2024)

District: 1 FIPS: 550



Filings by Division & Code

Division	Case Type Description	Code	Summary	Change	% Change	Absolute Change
Adult	Misdemeanor	CM	458	▼	-2.8%	-13
Adult	Show Cause	SC	350	▼	-19.4%	-84
	Civil Support	VS	305	▼	-11.6%	-40
	Other	ОТ	285	▼	-7.5%	-23
	Felony	CF	127	A	+16.5%	+18
	Family Abuse - Protective Order	FP	124	▼	-6.8%	-9
	Capias	CA	116	A	+28.9%	+26
	Remand Support	RS	116	▼	-5.7%	-7
	Non-Family Abuse Protective Order	AP	35	▼	-2.8%	-1
	Motion - Protective Order	MP	19	A	+46.2%	+6
	Violation Family Abuse Protective Order	PS	12	\leftrightarrow		-
	Violation of Protective Order	PV	2	▼	-33.3%	-1
	Restricted License for Non-Support	SL	1	▼	-50.0%	-1
	Total	-	1,950	▼	-6.2%	-129
Juvenile	Custody Visitation	CV	871	▼	-27.2%	-325
Juvernie	Misdemeanor	DM	108	A	+22.7%	+20
	Remand Custody	RC	96	▼	-5.0%	-5
	Felony	DF	61	A	+1.7%	+1
	Remand Visitation	RV	45	▼	-33.8%	-23
	Non-Family Abuse Protective Order	AP	29	A	+11.5%	+3
	Traffic	T	29	▼	-21.6%	-8
	Truancy	TR	20	▼	-39.4%	-13
	Paternity	PT	18	▼	-21.7%	-5
	Abuse and Neglect	AN	16	A	+77.8%	+7
	Foster Care Review	FC	11	A	+22.2%	+2
	Other	OT	8	▼	-46.7%	-7
	Motion - Protective Order	MP	7	\Leftrightarrow		-
	Show Cause	SC	5	▼	-61.5%	-8
	Special Immigrant Juvenile Status	SI	5	A	+150.0%	+3
	Initial Foster Care	IF	4	\Leftrightarrow		-
	Terminate Parental Rights	TP	4	A	+100.0%	+2
	Child In Need of Services	CS	3	▼	-40.0%	-2
	Emergency Custody Order	EC	3	▼	-40.0%	-2
	Permanency Planning	PH	3	▼	-66.7%	-6
	Relief of Custody	CR	3	▼	-25.0%	-1
	Status	ST	3	▼	-25.0%	-1
	Temporary Detention Order	TD	2	▼	-33.3%	-1
	Emancipation	EP	1	A	-	+1
	Mental Commitment	MC	1	▼	-80.0%	-4
	Voluntary Continuing Services and Support	Agreen VA	1	▼	-50.0%	-1
	Total		1,357	▼	-21.6%	-373
	GRAND TOTAL		3,307	▼	-13.2%	-502

Category	Summary	Change	% Change	Absolute Change
Adult Criminal	966	▼	-3.3%	-33
Child Dependency	42	A	+7.7%	+3

^{*} Compared to same time period as previous year

^{**} Case Type Categories are defined in the 2017 Virginia Judicial Workload Assessment

The data reported reflect the case management system. The case types reported may not necessitate judicial involvement.

CPSS - JC	MS CASELOAD	STATISTICS OF TH	E JUVENILE & DOMESTIC REL	ATIONS DISTRICT COURTS
-----------	-------------	------------------	---------------------------	------------------------

January 2025 thru March 2025 Filings (Compared to January 2024 thru March 2024)

ChesapeakeDistrict: 1 FIPS: 550


Child in Need of Services/Supervision	23	▼	-41.0%	-16
Custody and Visitation	889	▼	-27.1%	-330
Delinquency	174	▼	+8.8%	+14
Juvenile Miscellaneous	4	A		0
New to Workload Study	5	A	+150.0%	+3
Other	556	▼	-11.5%	-72
Protective Orders	214	A	-0.5%	-1
Support	405	▼	-13.3%	-62
Traffic	29	▼	-21.6%	-8
GRAND TOTAL	3,307	▼	-13.2%	-502

^{*} Compared to same time period as previous year

^{**} Case Type Categories are defined in the 2017 Virginia Judicial Workload Assessment

January 2025 thru March 2025 Filings (Compared to January 2024 thru March 2024)

Virginia Beach
District: 2 FIPS: 810



Filings by Division & Code

Division	Case Type Description	Code	Summary	Change	% Change	Absolute Change
Adult	Show Cause	SC	635	A	-5.2%	-35
Addit	Misdemeanor	CM	616	▼	-8.1%	-54
	Civil Support	VS	601	▼	-15.4%	-109
	Other	OT	510	▼	+2.0%	+10
	Family Abuse - Protective Order	FP	223	A	+6.2%	+13
	Capias	CA	139	▼	-2.8%	-4
	Remand Support	RS	106	▼	-74.8%	-314
	Felony	CF	97	▼	-53.1%	-110
	Motion - Protective Order	MP	31	▼	-22.5%	-9
	Non-Family Abuse Protective Order	AP	22	A	+46.7%	+7
	Violation of Protective Order	PV	13	A	+30.0%	+3
	Restricted License for Non-Support	SL	3	<u> </u>	+200.0%	+2
	Bond Forfeiture	BF	1	▼	-80.0%	-4
	Violation Family Abuse Protective Order	PS	1	<u> </u>	100.004	+1
	Mental Commitment	MC	0	<u> </u>	-100.0%	
	Total		2,998	▼	-16.8%	-604
Juvenile	Custody Visitation	CV	1,300	▼	-33.4%	-653
	Misdemeanor	DM	286	A	+14.9%	+37
	Remand Visitation	RV	150	▼	-74.7%	-442
	Remand Custody	RC	145	▼	-76.1%	-461
	Traffic	Т	121	▼	-17.7%	-26
	Abuse and Neglect	AN	92	▼	-2.1%	-2
	Motion - Protective Order	MP	84	▼	-16.8%	-17
	Felony	DF	56	V	-30.9%	-25
	Non-Family Abuse Protective Order	AP	42	<u> </u>	+23.5%	+8
	Permanency Planning	PH	39	▼	-18.8%	-9
	Foster Care Review	FC	37	\leftrightarrow	4.4.40/	-
	Initial Foster Care	IF	26	A	+44.4%	+8
	Status	ST	26	<u> </u>	+8.3%	+2
	Paternity	PT	25	V	-64.8%	-46
	Show Cause	SC	23		-4.2%	-1
	Terminate Parental Rights	TP	11	<u> </u>	-21.4%	-3
	Truancy	TR	9	V	-67.9%	-19
	Other Special Immigrant Juvenile Status	OT SI	8	A	+33.3% +100.0%	+2
	Voluntary Continuing Services and Support Agreen		8 7	A	+100.0%	+4
	Capias	CA			+600.0%	+6
	Relief of Custody	CR	5	A	+150.0%	+2
	Child In Need of Services	CS	5 4	•	-66.7%	-8
	Civil Violation	CI	2	Ť	-66.7%	-4
	Mental Commitment	MC	2	<u> </u>	-	+2
	Emancipation	EP	<u>-</u> 1	\leftrightarrow		-
	Family Abuse - Protective Order	FP	1	V	-66.7%	-2
	Temporary Detention Order	TD	1	\leftrightarrow	00.170	_
	Entrustment	ET	0	▼	-100.0%	-1
	Total		2,516	▼	-39.5%	-1,645
	GRAND TOTAL		5,514	▼	-29.0%	-2,249

^{*} Compared to same time period as previous year

^{**} Case Type Categories are defined in the 2017 Virginia Judicial Workload Assessment

January 2025 thru March 2025 Filings (Compared to January 2024 thru March 2024)

Virginia Beach
District: 2 FIPS: 810

Filings by Major Case Category**				
Category	Summary	Change	% Change	Absolute Change
Adult Criminal	1,277	A	-18.8%	-295
Child Dependency	217	A	+0.9%	+2
Child in Need of Services/Supervision	20	▼	-54.5%	-24
Custody and Visitation	1,325	▼	-34.5%	-699
Delinquency	363	A	+2.8%	+10
Juvenile Miscellaneous	27	A	+8.0%	+2
New to Workload Study	10			0
Other	922	A	-56.6%	-1,204
Protective Orders	403	▼		0
Support	829	A	-1.8%	-15
Traffic	121	▼	-17.7%	-26
GRAND TOTAL	5,514	▼	-29.0%	-2,249

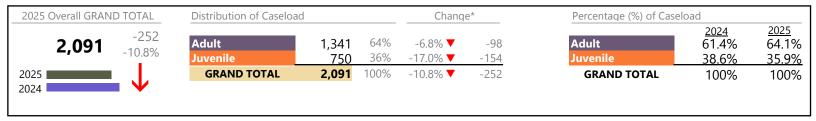
^{*} Compared to same time period as previous year

^{**} Case Type Categories are defined in the 2017 Virginia Judicial Workload Assessment

Portsmouth

January 2025 thru March 2025 Filings (Compared to January 2024 thru March 2024)

District: 3 FIPS: 740



Filings by Division & Code

Division	Case Type Description	Code	Summary	Change	% Change	Absolute Change
Adult	Misdemeanor	CM	301	▼	-7.7%	-25
Addit	Show Cause	SC	292	▼	-13.9%	-47
	Other	OT	252	A	+16.1%	+35
	Civil Support	VS	235	▼	-14.5%	-40
	Capias	CA	82	▼	-8.9%	-8
	Felony	CF	78	A	+36.8%	+21
	Family Abuse - Protective Order	FP	73	A	+4.3%	+3
	Remand Support	RS	11	▼	-57.7%	-15
	Motion - Protective Order	MP	10	A	+25.0%	+2
	Non-Family Abuse Protective Order	AP	5	▼	-82.1%	-23
	Violation of Protective Order	PV	2	A	+100.0%	+1
	Bond Forfeiture	BF	0	▼	-100.0%	-1
	Restricted License for Non-Support	SL	0		-100.0%	-1
	Total		1,341	▼	-6.8%	-98
Juvenile	Custody Visitation	CV	518	▼	-17.5%	-110
	Misdemeanor	DM	74	A	+15.6%	+10
	Felony	DF	34	A	+61.9%	+13
	Paternity	PT	24	▼	-31.4%	-11
	Remand Custody	RC	14	▼	-57.6%	-19
	Remand Visitation	RV	14	▼	-57.6%	-19
	Status	ST	14	▼	-12.5%	-2
	Initial Foster Care	IF	10	A	+400.0%	+8
	Foster Care Review	FC	8	A	+60.0%	+3
	Non-Family Abuse Protective Order	AP	7	▼	-41.7%	-5
	Traffic	T	7	▼	-41.7%	-5
	Permanency Planning	PH	5	▼	-28.6%	-2
	Emergency Custody Order	EC	4	▼	-20.0%	-1
	Family Abuse - Protective Order	FP	3	▼	-50.0%	-3
	Temporary Detention Order	TD	3	A	+50.0%	+1
	Abuse and Neglect	AN	2	▼	-50.0%	-2
	Mental Commitment	MC	2	\leftrightarrow		-
	Show Cause	SC	2	▼	-33.3%	-1
	Voluntary Continuing Services and Support		2	A	-	+2
	Child In Need of Services	CS	1	▼	-66.7%	-2
	Special Immigrant Juvenile Status	SI	1	A	-	+1
	Truancy	TR	1	A	-	+1
	Civil Violation	CI	0	▼	-100.0%	-1
	Terminate Parental Rights	TP	0		-100.0%	-10
Total			750	▼	-17.0%	-154
	<u> </u>					

Category	Summary	Change	% Change	Absolute Change
Adult Criminal	665	A	-8.5%	-62
Child Dependency	27	A	-3.6%	-1
Child in Need of Services/Supervision	2	A	-33.3%	-1
Custody and Visitation	542	▼	-18.3%	-121

^{*} Compared to same time period as previous year

^{**} Case Type Categories are defined in the 2017 Virginia Judicial Workload Assessment

The data reported reflect the case management system. The case types reported may not necessitate judicial involvement.

January 2025 thru March 2025 Filings (Compared to January 2024 thru March 2024)

Portsmouth				
District: 3	FIPS: 740			

Delinquency	110	A	+25.0%	+22
Juvenile Miscellaneous	14	▼	-12.5%	-2
New to Workload Study	1	A		0
Other	300	A	-5.7%	-18
Protective Orders	98	▼	-21.0%	-26
Support	325	▼	-10.5%	-38
Traffic	7	▼	-41.7%	-5
GRAND TOTAL	2,091	▼	-10.8%	-252


^{*} Compared to same time period as previous year

^{**} Case Type Categories are defined in the 2017 Virginia Judicial Workload Assessment

Norfolk

January 2025 thru March 2025 Filings (Compared to January 2024 thru March 2024)

District: 4 FIPS: 710



Filings by Division & Code

Division	Case Type Description	Code	Summary	Change	% Change	Absolute Change
Adult	Misdemeanor	CM	779	A	+40.4%	+224
Addit	Other	OT	642	▼	+30.2%	+149
	Civil Support	VS	438	A	+1.2%	+5
	Show Cause	SC	395	A	+20.8%	+68
	Family Abuse - Protective Order	FP	161	A	+0.6%	+1
	Capias	CA	149	A	-0.7%	-1
	Felony	CF	144	A	+6.7%	+9
	Remand Support	RS	14	▼	-12.5%	-2
	Non-Family Abuse Protective Order	AP	12	▼	-20.0%	-3
	Motion - Protective Order	MP	9	▼	-25.0%	-3
	Violation of Protective Order	PV	7	A	+250.0%	+5
	Protective Order	PC	2	▼	-75.0%	-6
	Violation Family Abuse Protective Order	PS	0		-100.0%	-1
	Total		2,752		19.3%	+445
Juvenile	Custody Visitation	CV	849	▼	-16.5%	-168
Javenne	Felony	DF	111	A	+33.7%	+28
	Misdemeanor	DM	101	▼	-35.7%	-56
	Abuse and Neglect	AN	93	▼	-15.5%	-17
	Permanency Planning	PH	69	A	+23.2%	+13
	Mental Commitment	MC	57	A	+23.9%	+11
	Initial Foster Care	IF	47	A	+88.0%	+22
	Status	ST	46	A	+53.3%	+16
	Foster Care Review	FC	45	▼	-6.3%	-3
	Paternity	PT	27	▼	-27.0%	-10
	Traffic	T	22	▼	-15.4%	-4
	Other	OT	19	▼	-26.9%	-7
	Remand Custody	RC	17	▼	-34.6%	-9
	Remand Visitation	RV	17	▼	-34.6%	-9
	Child In Need of Services	CS	14	A	+16.7%	+2
	Temporary Detention Order	TD	9	A	+125.0%	+5
	Emergency Custody Order	EC	8	▼	-38.5%	-5
	Show Cause	SC	8	▼	-55.6%	-10
	Motion - Protective Order	MP	6	▼	-62.5%	-10
	Non-Family Abuse Protective Order	AP	6	▼	-90.6%	-58
	Relief of Custody	CR	5	▼	-54.5%	-6
	Terminate Parental Rights	TP	5	▼	-77.3%	-17
	Special Immigrant Juvenile Status	SI	4	A	-	+4
	Truancy	TR	4	A	+300.0%	+3
	Voluntary Continuing Services and Support		3	A	+50.0%	+1
	Emancipation	EP	1	A	-	+1
	Capias	CA	0	▼	-100.0%	-1
	Family Abuse - Protective Order	FP	0	▼	-100.0%	-4
	Total		1,593	▼	-15.3%	-288
	GRAND TOTAL		4,345	A	3.7%	+157

^{*} Compared to same time period as previous year

^{**} Case Type Categories are defined in the 2017 Virginia Judicial Workload Assessment

January 2025 thru March 2025 Filings (Compared to January 2024 thru March 2024)

Norfolk
District: 4 FIPS: 710


Filings by Major Case Category**				
Category	Summary	Change	% Change	Absolute Change
Adult Criminal	1,320	A	+22.4%	+242
Child Dependency	267	A	-2.6%	-7
Child in Need of Services/Supervision	20	A	-13.0%	-3
Custody and Visitation	876	▼	-16.9%	-178
Delinquency	218	▼	-12.4%	-31
Juvenile Miscellaneous	47	A	+56.7%	+17
New to Workload Study	4	A	-	+4
Other	783	▼	+20.5%	+133
Protective Orders	194	▼	-28.4%	-77
Support	594	A	+11.4%	+61
Traffic	22	▼	-15.4%	-4
GRAND TOTAL	4,345		3.7%	+157

^{*} Compared to same time period as previous year

^{**} Case Type Categories are defined in the 2017 Virginia Judicial Workload Assessment

January 2025 thru March 2025 Filings (Compared to January 2024 thru March 2024)

Franklin City District: 5 FIPS: 620



Filings by Division & Code

Division	Case Type Description	Code	Summary	Change	% Change	Absolute Change
Adult	Civil Support	VS	31	A	+121.4%	+17
Addit	Misdemeanor	CM	31	▼	-51.6%	-33
	Show Cause	SC	30	A	+100.0%	+15
	Other	OT	20	▼	-44.4%	-16
	Capias	CA	10	A	+233.3%	+7
	Family Abuse - Protective Order	FP	9	A	+125.0%	+5
	Felony	CF	6	▼	-60.0%	-9
	Non-Family Abuse Protective Order	AP	1	A	-	+1
	Remand Support	RS	0	▼	-100.0%	-1
	Total		138	▼	-9.2%	-14
Juvenile	Custody Visitation	CV	44	▼	-24.1%	-14
Juvernie	Misdemeanor	DM	27	A	+68.8%	+11
	Felony	DF	10	A	+900.0%	+9
	Status	ST	5	A	+25.0%	+1
	Truancy	TR	5	▼	-37.5%	-3
	Permanency Planning	PH	4	A	+100.0%	+2
	Terminate Parental Rights	TP	4	A	-	+4
	Abuse and Neglect	AN	3	▼	-57.1%	-4
	Non-Family Abuse Protective Order	AP	3	\leftrightarrow		-
	Paternity	PT	3	A	+50.0%	+1
	Temporary Detention Order	TD	2	A	-	+2
	Traffic	T	2	▼	-50.0%	-2
	Voluntary Continuing Services and Suppo	rt Agreen VA	2	A	-	+2
	Civil Violation	CI	1	▼	-75.0%	-3
	Emergency Custody Order	EC	1	A	-	+1
	Foster Care Review	FC	1	▼	-80.0%	-4
	Show Cause	SC	1	A	-	+1
	Other	ОТ	0	▼	-100.0%	-1
	Relief of Custody	CR	0	▼	-100.0%	-1
	Remand Custody	RC	0	▼	-100.0%	-3
	Remand Visitation	RV	0	▼	-100.0%	-3
	Total		118	▼	-3.3%	-4
	GRAND TOTAL		256	▼	-6.6%	-18

Filings by Major Case Category**

Category	Summary	Change	% Change	Absolute Change
Adult Criminal	62	A	-36.1%	-35
Child Dependency	14	A	-6.7%	-1
Child in Need of Services/Supervision	5	▼	-37.5%	-3
Custody and Visitation	47	A	-21.7%	-13
Delinquency	38	A	+123.5%	+21
Juvenile Miscellaneous	5	A	+25.0%	+1
New to Workload Study	1	▼	-75.0%	-3
Other	23	A	-47.7%	-21
Protective Orders	13	A	+85.7%	+6
Support	46	A	+228.6%	+32

^{*} Compared to same time period as previous year

^{**} Case Type Categories are defined in the 2017 Virginia Judicial Workload Assessment

The data reported reflect the case management system. The case types reported may not necessitate judicial involvement.

January 2025 thru March 2025 Filings (Compared to January 2024 thru March 2024)

Franklin City
District: 5 FIPS: 620

 Traffic
 2
 ▼
 -50.0%
 -2


 GRAND TOTAL
 256
 ▼
 -6.6%
 -18

^{*} Compared to same time period as previous year

^{**} Case Type Categories are defined in the 2017 Virginia Judicial Workload Assessment

January 2025 thru March 2025 Filings (Compared to January 2024 thru March 2024)

Isle of WightDistrict: 5 FIPS: 093



Filings by Division & Code

Division	Case Type Description	Code	Summary	Change	% Change	Absolute Change
A dult	Misdemeanor	CM	57	A	+18.8%	+9
Adult	Show Cause	SC	57	A	+16.3%	+8
	Civil Support	VS	47	▼	-20.3%	-12
	Family Abuse - Protective Order	FP	32	A	+14.3%	+4
	Other	OT	31	▼	-6.1%	-2
	Capias	CA	18	▼	+20.0%	+3
	Felony	CF	14	A	+100.0%	+7
	Remand Support	RS	4	A	+100.0%	+2
	Motion - Protective Order	MP	3	▼	-66.7%	-6
	Non-Family Abuse Protective Order	AP	2	\Leftrightarrow		-
	Violation of Protective Order	PV	2	A	-	+2
	Protective Order	PC	1		-	+1
	Restricted License for Non-Support	SL	1	A	-	+1
	Violation Family Abuse Protective Order	PS	0	▼	-100.0%	-1
	Total		269	A	6.3%	+16
Juvenile	Custody Visitation	CV	134	A	+19.6%	+22
Juvenne	Misdemeanor	DM	18	A	+63.6%	+7
	Remand Custody	RC	10	A	+400.0%	+8
	Remand Visitation	RV	10	A	+400.0%	+8
	Felony	DF	8	A	+60.0%	+3
	Truancy	TR	8	A	+60.0%	+3
	Show Cause	SC	5	A	-	+5
	Traffic	T	5	▼	-37.5%	-3
	Paternity	PT	3	▼	-25.0%	-1
	Capias	CA	2	A	-	+2
	Foster Care Review	FC	2	▼	-33.3%	-1
	Initial Foster Care	IF	2	A	-	+2
	Permanency Planning	PH	2	\leftrightarrow		-
	Temporary Detention Order	TD	2	A	+100.0%	+1
	Emergency Custody Order	EC	1	▼	-50.0%	-1
	Relief of Custody	CR	0	▼	-100.0%	-1
	Status	ST	0	▼	-100.0%	-1
	Terminate Parental Rights	TP	0	▼	-100.0%	-4
	Voluntary Continuing Services and Support	Agreen VA	0	▼	-100.0%	-2
	Total		212	A	28.5%	+47
	GRAND TOTAL		481	A	15.1%	+63

Category	Summary	Change	% Change	Absolute Change
Adult Criminal	134	A	+25.2%	+27
Child Dependency	6		-50.0%	-6
Child in Need of Services/Supervision	8	A	+60.0%	+3
Custody and Visitation	137	▼	+18.1%	+21
Delinquency	33	A	+106.3%	+17
Juvenile Miscellaneous	0	▼	-100.0%	-1
Other	58	A	+38.1%	+16

^{*} Compared to same time period as previous year

^{**} Case Type Categories are defined in the 2017 Virginia Judicial Workload Assessment

The data reported reflect the case management system. The case types reported may not necessitate judicial involvement.

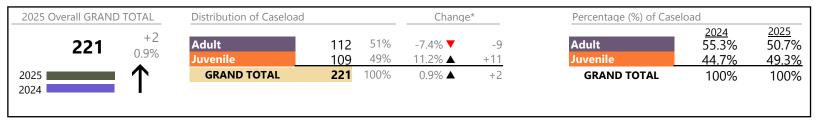
CPSS - JCMS CASELOAD STATISTICS OF THE JUVENILE & DOMESTIC RELATIONS DISTRICT COURTS January 2025 thru March 2025 Filings (Compared to January 2024 thru March 2024)			Isle (District: 5	of Wight FIPS: 093	
Protective Orders	37	•	-5.1%	-2	
Support	63	A	-12.5%	-9	
Traffic	5	▼	-37.5%	-3	
GRAND TOTAL	481	A	15.1%	+63	

4/14/2025 10:37:33AM

January 2025 thru March 2025 Filings (Compared to January 2024 thru March 2024)

Southampton

District: 5 FIPS: 175



Filings by Division & Code

Adult	Case Type Description Other	Code	Summary	Change	% Change	Absolute Change
Adult	Other			9	70 enunge	Absolute Challge
		ОТ	23	▼	-4.2%	-1
	Show Cause	SC	23	A	+27.8%	+5
	Misdemeanor	CM	18	▼	-21.7%	-5
	Civil Support	VS	15	▼	-31.8%	-7
	Capias	CA	10	A	+150.0%	+6
	Felony	CF	10	\leftrightarrow		-
	Family Abuse - Protective Order	FP	6	▼	-45.5%	-5
	Remand Support	RS	4	▼	-20.0%	-1
	Motion - Protective Order	MP	2	A	+100.0%	+1
	Non-Family Abuse Protective Order	AP	1	\Leftrightarrow		-
	Violation of Protective Order	PV	0	▼	-100.0%	-2
	Total		112	▼	-7.4%	-9
Juvenile	Custody Visitation	CV	50	▼	-10.7%	-6
Juvernie	Felony	DF	10	A	+900.0%	+9
	Misdemeanor	DM	9	▼	-30.8%	-4
	Remand Custody	RC	7	\leftrightarrow		-
	Remand Visitation	RV	7	\Leftrightarrow		-
	Traffic	Т	7	A	+75.0%	+3
	Truancy	TR	4	A	-	+4
	Emergency Custody Order	EC	3	A	+200.0%	+2
	Temporary Detention Order	TD	3	\Leftrightarrow		-
	Motion - Protective Order	MP	2	A	-	+2
	Foster Care Review	FC	1	A	-	+1
	Non-Family Abuse Protective Order	AP	1	▼	-50.0%	-1
	Paternity	PT	1	\leftrightarrow		-
	Permanency Planning	PH	1	\leftrightarrow		-
	Show Cause	SC	1	A	-	+1
	Status	ST	1	\leftrightarrow		-
	Voluntary Continuing Services and Support Agreen VA		1	A	-	+1
	Other	ОТ	0	▼	-100.0%	-1
	Total		109	A	11.2%	+11
	GRAND TOTAL		221	A	0.9%	+2

3 , 3				
Category	Summary	Change	% Change	Absolute Change
Adult Criminal	53	A	+1.9%	+1
Child Dependency	3	A	+200.0%	+2
Child in Need of Services/Supervision	4	A	-	+4
Custody and Visitation	51	▼	-10.5%	-6
Delinquency	20	A	+42.9%	+6
Juvenile Miscellaneous	1	\leftrightarrow		0
Other	47	A	-2.1%	-1
Protective Orders	12	A	-20.0%	-3
Support	23	A	-14.8%	-4
Traffic	7	A	+75.0%	+3

^{*} Compared to same time period as previous year

^{**} Case Type Categories are defined in the 2017 Virginia Judicial Workload Assessment

The data reported reflect the case management system. The case types reported may not necessitate judicial involvement.

January 2025 thru March 2025 Filings (Compared to January 2024 thru March 2024)

SouthamptonDistrict: 5 FIPS: 175

GRAND TOTAL 221 ▲ 0.9% +2

^{*} Compared to same time period as previous year

^{**} Case Type Categories are defined in the 2017 Virginia Judicial Workload Assessment

January 2025 thru March 2025 Filings (Compared to January 2024 thru March 2024)

Suffolk
District: 5 FIPS: 800

2025 Overall GRAND TOTAL Distribution of Caseload Change* Percentage (%) of Caseload 2025 57.9% <u>2024</u> +28 58% Adult Adult 1,489 862 1.7% ▲ 58.0% 1.9% Juvenile 42% 2.3% +14 42.0% 627 Juvenile 42.1% **GRAND TOTAL** 2025 1,489 100% 1.9% ▲ +28 **GRAND TOTAL** 100% 100% 2024

Filings by Division & Code

Division	Case Type Description	Code	Summary	Change	% Change	Absolute Change
Adult	Civil Support	VS	185	▼	-14.0%	-30
Addit	Show Cause	SC	175	▼	-21.2%	-47
	Misdemeanor	CM	155	A	+11.5%	+16
	Other	OT	141	A	+29.4%	+32
	Family Abuse - Protective Order	FP	69	A	+16.9%	+10
	Capias	CA	47	A	+113.6%	+25
	Felony	CF	47	▼	-6.0%	-3
	Remand Support	RS	32	A	+39.1%	+9
	Motion - Protective Order	MP	5	▼	-37.5%	-3
	Non-Family Abuse Protective Order	AP	5	A	-	+5
	Restricted License for Non-Support	SL	1	\leftrightarrow		-
	Total		862	A	1.7%	+14
Juvenile	Custody Visitation	CV	342	▼	-7.1%	-26
Juvenne	Misdemeanor	DM	56	A	+5.7%	+3
	Felony	DF	47	A	+370.0%	+37
	Remand Custody	RC	44	A	+25.7%	+9
	Remand Visitation	RV	44	A	+25.7%	+9
	Status	ST	20	_	-23.1%	-6
	Traffic	T	17	A	+30.8%	+4
	Permanency Planning	PH	12	A	+300.0%	+9
	Temporary Detention Order	TD	9	A	+50.0%	+3
	Paternity	PT	8	\Leftrightarrow		-
	Non-Family Abuse Protective Order	AP	7	▼	-53.3%	-8
	Emergency Custody Order	EC	4	▼	-60.0%	-6
	Abuse and Neglect	AN	3	\leftrightarrow		-
	Foster Care Review	FC	3	▼	-62.5%	-5
	Show Cause	SC	3	\blacksquare		-
	Other	ОТ	2	▼	-33.3%	-1
	Voluntary Continuing Services and Support	rt Agreen VA	2	A	_	+2
	Capias	CA	1	\Leftrightarrow		_
	Initial Foster Care	IF	1	▼	-85.7%	-6
	Mental Commitment	MC	1	A	-	+1
	Relief of Custody	CR	1	▼	-50.0%	-1
	Terminate Parental Rights	TP	0	▼	-100.0%	-4
	Total		627	A	2.3%	+14
	GRAND TOTAL		1,489	A	1.9%	+28

Category	Summary	Change	% Change	Absolute Change
Adult Criminal	347	A	-6.5%	-24
Child Dependency	22	A	-18.5%	-5
Child in Need of Services/Supervision	0	▼	-100.0%	-1
Custody and Visitation	350	▼	-6.9%	-26
Delinquency	107	A	+62.1%	+41
Juvenile Miscellaneous	20	A	-23.1%	-6
Other	277	A	+25.3%	+56

^{*} Compared to same time period as previous year

^{**} Case Type Categories are defined in the 2017 Virginia Judicial Workload Assessment

CPSS - JCMS CASELOAD STATISTICS OF THE JUVENILE & DOMESTIC RELATIONS DISTRICT COURTS January 2025 thru March 2025 Filings (Compared to January 2024 thru March 2024)			District: 5	Suffolk FIPS: 800	
Protective Orders	86	A	+4.9%	+4	
Support	263	A	-5.4%	-15	
Traffic	17	A	+30.8%	+4	
GRAND TOTAL	1,489	A	1.9%	+28	

The data reported reflect the case management system. The case types reported may not necessitate judicial involvement.

4/14/2025 10:37:33AM

^{*} Compared to same time period as previous year

^{**} Case Type Categories are defined in the 2017 Virginia Judicial Workload Assessment

BrunswickDistrict: 6 FIPS: 025

January 2025 thru March 2025 Filings (Compared to January 2024 thru March 2024)

2025 Overall GRAND TOTAL Distribution of Caseload Change* Percentage (%) of Caseload 2025 <u>2024</u> +39 50% Adult 50.2% Adult 129 44.9% ▲ +40 40.8% 17.9% 50% -0.8% **T** 59.2% 49.8% Juvenile 128 -1 Juvenile 2025 **GRAND TOTAL** 257 100% 17.9% ▲ +39 **GRAND TOTAL** 100% 100% 2024

Filings by Division & Code

Division	Case Type Description	Code	Summary	Change	% Change	Absolute Change
Adult	Show Cause	SC	28	A	+115.4%	+15
Adult	Civil Support	VS	27	A	+35.0%	+7
	Misdemeanor	CM	25	A	+78.6%	+11
	Other	OT	25	▼	+19.0%	+4
	Capias	CA	11			-
	Family Abuse - Protective Order	FP	6	A	+200.0%	+4
	Felony	CF	6	A	+50.0%	+2
	Remand Support	RS	1	A	-	+1
	Non-Family Abuse Protective Order	AP	0	▼	-100.0%	-4
	Total		129	A	44.9%	+40
Juvenile	Custody Visitation	CV	64	\Leftrightarrow		-
Juvernie	Misdemeanor	DM	24	A	+118.2%	+13
	Traffic	Т	18	A	+12.5%	+2
	Abuse and Neglect	AN	6	▼	-53.8%	-7
	Felony	DF	5	▼	-58.3%	-7
	Foster Care Review	FC	2	A	+100.0%	+1
	Terminate Parental Rights	TP	2	A	-	+2
	Capias	CA	1	A	-	+1
	Child In Need of Services	CS	1	A	-	+1
	Emergency Custody Order	EC	1	A	-	+1
	Remand Custody	RC	1	A	-	+1
	Remand Visitation	RV	1	A	-	+1
	Show Cause	SC	1	A	-	+1
	Truancy	TR	1	\leftrightarrow		-
	Initial Foster Care	IF	0	▼	-100.0%	-1
	Non-Family Abuse Protective Order	AP	0	▼	-100.0%	-4
	Paternity	PT	0	▼	-100.0%	-4
	Permanency Planning	PH	0	▼	-100.0%	-2
	Total		128	▼	-0.8%	-1
	GRAND TOTAL		257	A	17.9%	+39

Filings by Major Case Category**

Category	Summary	Change	% Change	Absolute Change
Adult Criminal	43	A	+19.4%	+7
Child Dependency	10	A	-41.2%	-7
Child in Need of Services/Supervision	2	A	+100.0%	+1
Custody and Visitation	64	▼	-5.9%	-4
Delinquency	31	A	+34.8%	+8
Other	29	A	+38.1%	+8
Protective Orders	6	\leftrightarrow	-40.0%	-4
Support	54	A	+107.7%	+28
Traffic	18	A	+12.5%	+2
GRAND TOTAL	257	A	17.9%	+39

^{*} Compared to same time period as previous year

4/14/2025 10:37:33AM

^{**} Case Type Categories are defined in the 2017 Virginia Judicial Workload Assessment

The data reported reflect the case management system. The case types reported may not necessitate judicial involvement.

January 2025 thru March 2025 Filings (Compared to January 2024 thru March 2024)

Emporia District: 6 FIPS: 595

2025 Overall GRAND TOTAL Distribution of Caseload Change* Percentage (%) of Caseload 2025 <u>2024</u> +50 59% Adult 58.7% 208 Adult 122 56.4% ▲ 49.4% 31.6% Juvenile 41% 7.5% 86 +6 Juvenile 50.6% <u>41.3%</u> 2025 | **GRAND TOTAL** 208 100% 31.6% ▲ +50**GRAND TOTAL** 100% 100% 2024

Filings by Division & Code

Division	Case Type Description	Code	Summary	Change	% Change	Absolute Change
A -114	Misdemeanor	CM	45	A	+114.3%	+24
Adult	Show Cause	SC	19	_	+26.7%	+4
	Civil Support	VS	16	<u> </u>	+166.7%	+10
	Felony	CF	16	A	+220.0%	+11
	Other	ОТ	11	▼	-21.4%	-3
	Capias	CA	9	A	+50.0%	+3
	Family Abuse - Protective Order	FP	6	▼	-25.0%	-2
	Motion - Protective Order	MP	0	▼	-100.0%	-1
	Non-Family Abuse Protective Order	AP	0	▼	-100.0%	-2
	Total		122	A	56.4%	+44
Juvenile	Custody Visitation	CV	31	▼	-18.4%	-7
Juvenile	Misdemeanor	DM	17	A	+13.3%	+2
	Felony	DF	11	A	+120.0%	+6
	Foster Care Review	FC	6	A	-	+6
	Abuse and Neglect	AN	4	A	+100.0%	+2
	Family Abuse - Protective Order	FP	4	A	-	+4
	Permanency Planning	PH	2	▼	-66.7%	-4
	Show Cause	SC	2	A	-	+2
	Status	ST	2	▼	-33.3%	-1
	Voluntary Continuing Services and Suppor	t Agreen VA	2	A	+100.0%	+1
	Capias	CA	1	\Leftrightarrow		-
	Initial Foster Care	IF	1	A	-	+1
	Paternity	PT	1	\Leftrightarrow		-
	Traffic	T	1	▼	-50.0%	-1
	Truancy	TR	1	A	-	+1
	Child In Need of Services	CS	0	▼	-100.0%	-1
	Civil Violation	CI	0	▼	-100.0%	-1
	Remand Custody	RC	0	▼	-100.0%	-1
	Terminate Parental Rights	TP	0	▼	-100.0%	-3
	Total		86	A	7.5%	+6
GRAND TOTAL			208		31.6%	+50

Category	Summary	Change	% Change	Absolute Change
Adult Criminal	75	A	+70.5%	+31
Child Dependency	15	A	+25.0%	+3
Child in Need of Services/Supervision	2	A	+100.0%	+1
Custody and Visitation	32	▼	-17.9%	-7
Delinquency	30	A	+42.9%	+9
Juvenile Miscellaneous	2	▼	-33.3%	-1
New to Workload Study	0	▼	-100.0%	-1
Other	11	▼	-26.7%	-4
Protective Orders	10	A	-9.1%	-1
Support	30	A	+233.3%	+21
Traffic	1	▼	-50.0%	-1

^{*} Compared to same time period as previous year

^{**} Case Type Categories are defined in the 2017 Virginia Judicial Workload Assessment

The data reported reflect the case management system. The case types reported may not necessitate judicial involvement.

January 2025 thru March 2025 Filings (Compared to January 2024 thru March 2024)

EmporiaDistrict: 6 FIPS: 595


GRAND TOTAL 208 ▲ 31.6% +50

* Compared to same time period as previous year

** Case Type Categories are defined in the 2017 Virginia Judicial Workload Assessment

January 2025 thru March 2025 Filings (Compared to January 2024 thru March 2024)

GreensvilleDistrict: 6 FIPS: 081



Filings by Division & Code

Division	Case Type Description	Code	Summary	Change	% Change	Absolute Change
Adult	Show Cause	SC	18	A	+100.0%	+9
Aduit	Civil Support	VS	16	A	+166.7%	+10
	Other	ОТ	12	▼	-42.9%	-9
	Misdemeanor	CM	10	▼	-44.4%	-8
	Capias	CA	4	A	-	+4
	Family Abuse - Protective Order	FP	4	A	+100.0%	+2
	Felony	CF	2	▼	-86.7%	-13
	Total		66	▼	-7.0%	-5
Juvenile	Custody Visitation	CV	33	A	+17.9%	+5
Juvenne	Misdemeanor	DM	12	▼	-14.3%	-2
	Foster Care Review	FC	7	▼	-12.5%	-1
	Felony	DF	5	A .	+25.0%	+1
	Temporary Detention Order	TD	5	A	+150.0%	+3
	Child at Risk	RI	4	A	-	+4
	Show Cause	SC	4	A .	+300.0%	+3
	Emergency Custody Order	EC	3	A	+50.0%	+1
	Traffic	T	3	▼	-66.7%	-6
	Child In Need of Services	CS	2	A .	-	+2
	Non-Family Abuse Protective Order	AP	2	A	+100.0%	+1
	Paternity	PT	1	\Leftrightarrow		-
	Permanency Planning	PH	0	▼	-100.0%	-1
	Status	ST	0	▼	-100.0%	-3
	Total		81	A	9.5%	+7
	GRAND TOTAL		147	A	1.4%	+2


Category	Summary	Change	% Change	Absolute Change
Adult Criminal	23	A	-39.5%	-15
Child Dependency	11	A	+22.2%	+2
Child in Need of Services/Supervision	5	A	-	+5
Custody and Visitation	34	A	+17.2%	+5
Delinquency	18	A	-5.3%	-1
Juvenile Miscellaneous	0	▼	-100.0%	-3
Other	20	_	-20.0%	-5
Protective Orders	6	A	+100.0%	+3
Support	27	A	+170.0%	+17
Traffic	3	▼	-66.7%	-6
GRAND TOTAL	147	A	1.4%	+2

^{*} Compared to same time period as previous year

^{**} Case Type Categories are defined in the 2017 Virginia Judicial Workload Assessment

January 2025 thru March 2025 Filings (Compared to January 2024 thru March 2024)

Hopewell District: 6 FIPS: 670



Filings by Division & Code

Division	Case Type Description	Code	Summary	Change	% Change	Absolute Change
Adult	Misdemeanor	CM	61	A	+3.4%	+2
Addit	Other	OT	55	A	+37.5%	+15
	Civil Support	VS	52	▼	-16.1%	-10
	Show Cause	SC	51	A	+30.8%	+12
	Family Abuse - Protective Order	FP	32	\leftrightarrow		-
	Felony	CF	31	A	+82.4%	+14
	Capias	CA	23	A	+4.5%	+1
	Motion - Protective Order	MP	5	\Leftrightarrow		-
	Violation of Protective Order	PV	3	\Leftrightarrow		-
	Restricted License for Non-Support	SL	1	A	-	+1
	Bond Forfeiture	BF	0	▼	-100.0%	-1
	Non-Family Abuse Protective Order	AP	0	▼	-100.0%	-1
	Total		314	A	11.7%	+33
Juvenile	Custody Visitation	CV	183	A	+15.8%	+25
Juvernie	Misdemeanor	DM	31	A	+34.8%	+8
	Abuse and Neglect	AN	13	A	+8.3%	+1
	Foster Care Review	FC	13	A	+116.7%	+7
	Show Cause	SC	12	A	+140.0%	+7
	Truancy	TR	12	A	+300.0%	+9
	Felony	DF	11	A	+450.0%	+9
	Traffic	Т	6	▼	-33.3%	-3
	Emergency Custody Order	EC	3	A	+50.0%	+1
	Paternity	PT	3	A	-	+3
	Special Immigrant Juvenile Status	SI	2	A	-	+2
	Child In Need of Services	CS	1	A	-	+1
	Other	ОТ	1	A	-	+1
	Permanency Planning	PH	1	\leftrightarrow		-
	Relief of Custody	CR	1	\leftrightarrow		-
	Temporary Detention Order	TD	1	▼	-66.7%	-2
	Capias	CA	0	▼	-100.0%	-1
	Civil Violation	CI	0	▼	-100.0%	-1
	Initial Foster Care	IF	0	▼	-100.0%	-7
	Non-Family Abuse Protective Order	AP	0	▼	-100.0%	-2
	Status	ST	0	▼	-100.0%	-1
	Terminate Parental Rights	TP	0	▼	-100.0%	-4
	Total	<u> </u>	294	A	22.0%	+53
	GRAND TOTAL		608	A	16.5%	+86

Category	Summary	Change	% Change	Absolute Change
Adult Criminal	149	A	+25.2%	+30
Child Dependency	28	▼	-9.7%	-3
Child in Need of Services/Supervision	15	A	+114.3%	+8
Custody and Visitation	186	A	+17.7%	+28
Delinquency	52	A	+92.6%	+25
Juvenile Miscellaneous	0	▼	-100.0%	-1
New to Workload Study	2	A	+100.0%	+1

^{*} Compared to same time period as previous year

^{**} Case Type Categories are defined in the 2017 Virginia Judicial Workload Assessment

The data reported reflect the case management system. The case types reported may not necessitate judicial involvement.

CPSS - JCMS CASELOAD STATISTICS OF THE JUVENILE & DOMESTIC RELATIONS DISTRICT COURTS
--

January 2025 thru March 2025 Filings (Compared to January 2024 thru March 2024)

Н	opewell
District: 6	FIPS: 670


Other	60	A	+33.3%	+15
Protective Orders	37	▼	-7.5%	-3
Support	73	_	-13.1%	-11
Traffic	6	▼	-33.3%	-3
GRAND TOTAL	608	A	16.5%	+86

^{*} Compared to same time period as previous year

^{**} Case Type Categories are defined in the 2017 Virginia Judicial Workload Assessment

January 2025 thru March 2025 Filings (Compared to January 2024 thru March 2024)

Prince George
District: 6 FIPS: 149



Filings by Division & Code

Division	Case Type Description	Code	Summary	Change	% Change	Absolute Change
Adult	Civil Support	VS	81	A	+84.1%	+37
Aduit	Show Cause	SC	60	A	+150.0%	+36
	Other	ОТ	56	A	+1.8%	+1
	Misdemeanor	CM	35	▼	-52.7%	-39
	Family Abuse - Protective Order	FP	25	▼	-19.4%	-6
	Felony	CF	17	A	+21.4%	+3
	Capias	CA	10			-
	Non-Family Abuse Protective Order	AP	5	A	+66.7%	+2
	Motion - Protective Order	MP	3	A	+200.0%	+2
	Protective Order	PC	2	A	-	+2
	Remand Support	RS	0	▼	-100.0%	-2
	Total		294	A	14.0%	+36
Juvenile	Custody Visitation	CV	183	A	+12.3%	+20
Juvenne	Misdemeanor	DM	22	▼	-43.6%	-17
	Traffic	T	14	▼	-33.3%	-7
	Non-Family Abuse Protective Order	AP	13	A	+18.2%	+2
	Felony	DF	12	\Leftrightarrow		-
	Show Cause	SC	6	A	+50.0%	+2
	Foster Care Review	FC	4	A	+100.0%	+2
	Status	ST	3	A	-	+3
	Abuse and Neglect	AN	1	A	-	+1
	Capias	CA	1	\leftrightarrow		-
	Civil Violation	CI	1	▼	-90.0%	-9
	Truancy	TR	1	A	-	+1
	Family Abuse - Protective Order	FP	0	▼	-100.0%	-5
	Paternity	PT	0	▼	-100.0%	-1
	Remand Custody	RC	0	▼	-100.0%	-1
	Remand Visitation	RV	0	▼	-100.0%	-1
	Total		261	▼	-3.7%	-10
	GRAND TOTAL		555	A	4.9%	+26

Category	Summary	Change	% Change	Absolute Change
Adult Criminal	102	A	-11.3%	-13
Child Dependency	5	A	+150.0%	+3
Child in Need of Services/Supervision	1	A	-	+1
Custody and Visitation	183	▼	+11.6%	+19
Delinquency	41	A	-26.8%	-15
Juvenile Miscellaneous	3	A	-	+3
New to Workload Study	1	▼	-90.0%	-9
Other	56	A	-5.1%	-3
Protective Orders	46	A	-9.8%	-5
Support	103	A	+102.0%	+52
Traffic	14	▼	-33.3%	-7
GRAND TOTAL	555	A	4.9%	+26

^{*} Compared to same time period as previous year

^{**} Case Type Categories are defined in the 2017 Virginia Judicial Workload Assessment

The data reported reflect the case management system. The case types reported may not necessitate judicial involvement.

January 2025 thru March 2025 Filings (Compared to January 2024 thru March 2024)

Prince GeorgeDistrict: 6 FIPS: 149

^{*} Compared to same time period as previous year

January 2025 thru March 2025 Filings (Compared to January 2024 thru March 2024)

Surry
District: 6 FIPS: 181

2025 Overall GRAND TOTAL Distribution of Caseload Change* Percentage (%) of Caseload 2024 66.7% 2025 +27Adult 61% Adult 44 46.7% ▲ 61.1% **72** 60.0% 39% +13 33.3% 38.9% Juvenile 86.7% ▲ Juvenile 2025 **GRAND TOTAL** 72 100% 60.0% ▲ +27 **GRAND TOTAL** 100% 100% 2024

Filings by Division & Code

Division	Case Type Description	Code	Summary	Change	% Change	Absolute Change
Adult	Family Abuse - Protective Order	FP	12	A	+300.0%	+9
Adult	Misdemeanor	CM	12	A	+140.0%	+7
	Civil Support	VS	7	▼	-30.0%	-3
	Other	OT	6	\leftrightarrow	-14.3%	-1
	Felony	CF	4	A	+100.0%	+2
	Capias	CA	2	A	-	+2
	Show Cause	SC	1_	▼	-66.7%	-2
	Total		44	A	46.7%	+14
Juvenile	Custody Visitation	CV	17	A	+41.7%	+5
Juvenne	Felony	DF	4	A	-	+4
	Misdemeanor	DM	3	A	-	+3
	Child In Need of Services	CS	2	\leftrightarrow		-
	Traffic	T	2	A	+100.0%	+1
	Total		28	A	86.7%	+13
	GRAND TOTAL			A	60.0%	+27

Category	Summary	Change	% Change	Absolute Change
Adult Criminal	17	A	+112.5%	+9
Child in Need of Services/Supervision	2	\leftrightarrow		0
Custody and Visitation	17	A	+41.7%	+5
Delinquency	7	A	-	+7
Other	6	\leftrightarrow	-14.3%	-1
Protective Orders	12	A	+300.0%	+9
Support	9	A	-25.0%	-3
Traffic	2	A	+100.0%	+1
GRAND TOTAL	72	A	60.0%	+27


^{*} Compared to same time period as previous year

^{**} Case Type Categories are defined in the 2017 Virginia Judicial Workload Assessment

January 2025 thru March 2025 Filings (Compared to January 2024 thru March 2024)

Sussex

District: 6 FIPS: 183



Filings by Division & Code

Division	Case Type Description	Code	Summary	Change	% Change	Absolute Change
Adult	Other	ОТ	31	A	+106.7%	+16
Adult	Civil Support	VS	21	A	+90.9%	+10
	Show Cause	SC	21	A	-8.7%	-2
	Felony	CF	16	A	+220.0%	+11
	Misdemeanor	CM	14	▼	-33.3%	-7
	Capias	CA	9	A	+350.0%	+7
	Family Abuse - Protective Order	FP	5	▼	-44.4%	-4
	Motion - Protective Order	MP	1	A	-	+1
	Restricted License for Non-Support	SL	1	A	-	+1
	Non-Family Abuse Protective Order	AP	0	▼	-100.0%	-2
	Total		119	A	35.2%	+31
Juvenile	Custody Visitation	CV	46	A	+100.0%	+23
Juvernie	Misdemeanor	DM	17	A	+183.3%	+11
	Traffic	Т	6	▼	-25.0%	-2
	Felony	DF	2	▼	-33.3%	-1
	Child In Need of Services	CS	1	A	-	+1
	Civil Violation	CI	1	\Leftrightarrow		-
	Foster Care Review	FC	1	▼	-90.9%	-10
	Permanency Planning	PH	1	▼	-87.5%	-7
	Show Cause	SC	1	A	-	+1
	Truancy	TR	1	A	-	+1
	Paternity	PT	0	▼	-100.0%	-1
	Special Immigrant Juvenile Status	SI	0	▼	-100.0%	-1
	Temporary Detention Order	TD	0	▼	-100.0%	-1
	Terminate Parental Rights	TP	0	▼	-100.0%	-1
	Total		77	A	20.3%	+13
	GRAND TOTAL		196	A	28.9%	+44
				-	20.570	

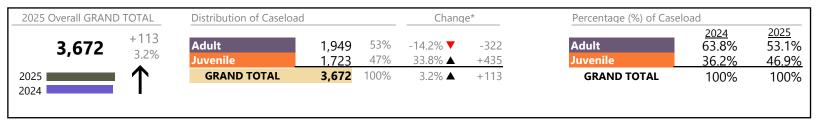
Category	Summary	Change	% Change	Absolute Change
Adult Criminal	45	A		0
Child Dependency	2	▼	-90.0%	-18
Child in Need of Services/Supervision	2	A	-	+2
Custody and Visitation	46	\leftrightarrow	+91.7%	+22
Delinquency	20	A	+122.2%	+11
New to Workload Study	1	▼	-50.0%	-1
Other	31	A	+93.8%	+15
Protective Orders	6	A	-45.5%	-5
Support	37	A	+117.6%	+20
Traffic	6	▼	-25.0%	-2
GRAND TOTAL	196	A	28.9%	+44

^{*} Compared to same time period as previous year

^{**} Case Type Categories are defined in the 2017 Virginia Judicial Workload Assessment

January 2025 thru March 2025 Filings (Compared to January 2024 thru March 2024)

Newport News
District: 7 FIPS: 700



Filings by Division & Code

Division	Case Type Description	Code	Summary	Change	% Change	Absolute Change
Adult	Misdemeanor	CM	508	▼	-14.3%	-85
Addit	Civil Support	VS	384	A	+30.2%	+89
	Show Cause	SC	384	A	+10.7%	+37
	Other	OT	233	A	-41.6%	-166
	Felony	CF	154	▼	-43.4%	-118
	Family Abuse - Protective Order	FP	126	▼	-22.7%	-37
	Capias	CA	118	A	-30.2%	-51
	Violation of Protective Order	PV	13	A	+18.2%	+2
	Non-Family Abuse Protective Order	AP	9	▼	-10.0%	-1
	Motion - Protective Order	MP	8	\leftrightarrow		-
	Remand Support	RS	8	A	+166.7%	+5
	Restricted License for Non-Support	SL	3	A	-	+3
	Bond Forfeiture	BF	1	\leftrightarrow		_
	Total		1,949	▼	-14.2%	-322
Juvenile	Custody Visitation	CV	862	A	+32.8%	+213
Javenne	Misdemeanor	DM	235	A	+12.4%	+26
	Civil Violation	CI	178	A	+439.4%	+145
	Status	ST	118	A	+247.1%	+84
	Felony	DF	55	▼	-16.7%	-11
	Mental Commitment	MC	45	A	+28.6%	+10
	Traffic	Т	35	A	+40.0%	+10
	Foster Care Review	FC	29	A	+52.6%	+10
	Non-Family Abuse Protective Order	AP	29	A	+20.8%	+5
	Paternity	PT	23	A	+91.7%	+11
	Truancy	TR	20	▼	-39.4%	-13
	Initial Foster Care	IF	18	▼	-28.0%	-7
	Permanency Planning	PH	14	▼	-22.2%	-4
	Terminate Parental Rights	TP	14	A	+133.3%	+8
	Child In Need of Services	CS	10	▼	-52.4%	-11
	Abuse and Neglect	AN	9	▼	-57.1%	-12
	Remand Custody	RC	7	A	+133.3%	+4
	Show Cause	SC	7	▼	-66.7%	-14
	Special Immigrant Juvenile Status	SI	6	A	+20.0%	+1
	Family Abuse - Protective Order	FP	2	▼	-50.0%	-2
	Voluntary Continuing Services and Supp	•	2	\leftrightarrow		-
	Child at Risk	RI	1	A	-	+1
	Motion - Protective Order	MP	1	A	-	+1
	Other	ОТ	1	▼	-93.3%	-14
	Relief of Custody	CR	1	A	-	+1
	Remand Visitation	RV	1	A	-	+1
	Capias	CA	0	▼	-100.0%	-1
	Emergency Custody Order	EC	0	▼	-100.0%	-2
	Temporary Detention Order	TD	0	▼	-100.0%	-5
	Total		1,723	A	33.8%	+435
	GRAND TOTAL		3,672	A	3.2%	+113

^{*} Compared to same time period as previous year

^{**} Case Type Categories are defined in the 2017 Virginia Judicial Workload Assessment

January 2025 thru March 2025 Filings (Compared to January 2024 thru March 2024)

Newport News
District: 7 FIPS: 700

Filings by Major Case Category**				
Category	Summary	Change	% Change	Absolute Change
Adult Criminal	1,046	▼	-21.6%	-288
Child Dependency	88	A	-3.3%	-3
Child in Need of Services/Supervision	30	▼	-44.4%	-24
Custody and Visitation	885	A	+33.9%	+224
Delinquency	297	\blacksquare		0
Juvenile Miscellaneous	118	A	+237.1%	+83
New to Workload Study	184	A	+384.2%	+146
Other	295	A	-36.0%	-166
Protective Orders	175	A	-16.3%	-34
Support	519	A	+46.6%	+165
Traffic	35	A	+40.0%	+10
GRAND TOTAL	3,672	A	3.2%	+113

^{*} Compared to same time period as previous year

^{**} Case Type Categories are defined in the 2017 Virginia Judicial Workload Assessment

January 2025 thru March 2025 Filings (Compared to January 2024 thru March 2024)

Hampton

District: 8 FIPS: 650

2025 Overall GRAND TOTAL	Distribution of Caseloa	ad	Change*	Percentage (%) of Caseload		
2,757 +223 8.8%	Adult Juvenile	1,472 53% 1,285 47%	9.0% ▲ +122 8.5% ▲ +101	Adult Juvenile	<u>2024</u> 53.3% 46.7%	2025 53.4% 46.6%
2025	GRAND TOTAL	2,757 100%	8.8% ▲ +223	GRAND TOTAL	100%	100%

Filings by Division & Code

Division	Case Type Description	Code	Summary	Change	% Change	Absolute Change
Adult	Show Cause	SC	331	A	+20.8%	+57
Aduit	Misdemeanor	CM	318	A	+1.6%	+5
	Other	ОТ	253	▼	-0.8%	-2
	Civil Support	VS	207	A	+15.0%	+27
	Felony	CF	140	A	+66.7%	+56
	Capias	CA	90		-8.2%	-8
	Family Abuse - Protective Order	FP	88	▼	-13.7%	-14
	Remand Support	RS	22	▼	-15.4%	-4
	Motion - Protective Order	MP	7	A	+75.0%	+3
	Non-Family Abuse Protective Order	AP	7	\leftrightarrow		-
	Violation of Protective Order	PV	6	A	+20.0%	+1
	Restricted License for Non-Support	SL	3		+50.0%	+1
	Total		1,472	A	9.0%	+122
Juvenile	Custody Visitation	CV	714	A	+1.0%	+7
Juvernie	Misdemeanor	DM	138	A	+15.0%	+18
	Truancy	TR	72	A	+166.7%	+45
	Status	ST	63	A	+53.7%	+22
	Felony	DF	59	A	+59.5%	+22
	Paternity	PT	40	A	+166.7%	+25
	Remand Custody	RC	31	▼	-6.1%	-2
	Remand Visitation	RV	31	▼	-11.4%	-4
	Traffic	T	20	A	+17.6%	+3
	Show Cause	SC	17	A	+112.5%	+9
	Permanency Planning	PH	16	A	+6.7%	+1
	Abuse and Neglect	AN	14	▼	-30.0%	-6
	Foster Care Review	FC	12	▼	-55.6%	-15
	Non-Family Abuse Protective Order	AP	11	▼	-21.4%	-3
	Temporary Detention Order	TD	10	▼	-54.5%	-12
	Voluntary Continuing Services and Suppor	t Agreen VA	10	\Leftrightarrow		-
	Emergency Custody Order	EC	6	▼	-25.0%	-2
	Initial Foster Care	IF	6	A	+200.0%	+4
	Civil Violation	CI	5	A	+66.7%	+2
	Capias	CA	3	A	+200.0%	+2
	Family Abuse - Protective Order	FP	3	▼	-40.0%	-2
	Special Immigrant Juvenile Status	SI	2	A	+100.0%	+1
	Terminate Parental Rights	TP	2	▼	-71.4%	-5
	Entrustment	ET	0	▼	-100.0%	-4
	Juvenile Support	JS	0	▼	-100.0%	-1
	Other	OT	0	▼	-100.0%	-3
	Relief of Custody	CR	0	▼	-100.0%	-1
	Total		1,285	A	8.5%	+101
	GRAND TOTAL		2,757	A	8.8%	+223

Category	Summary	Change	% Change	Absolute Change
Adult Criminal	786	A	+9.0%	+65
Child Dependency	60	▼	-30.2%	-26

^{*} Compared to same time period as previous year

^{**} Case Type Categories are defined in the 2017 Virginia Judicial Workload Assessment

The data reported reflect the case management system. The case types reported may not necessitate judicial involvement.

January 2025 thru March 2025 Filings (Compared to January 2024 thru March 2024)

Hampton District: 8 FIPS: 650


Child in Need of Services/Supervision	72	A	+166.7%	+45
Custody and Visitation	754	A	+4.4%	+32
Delinquency	217	A	+30.7%	+51
Juvenile Miscellaneous	63	A	+53.7%	+22
New to Workload Study	7	A	+75.0%	+3
Other	353	▼	-7.6%	-29
Protective Orders	116	▼	-12.1%	-16
Support	309	A	+30.9%	+73
Traffic	20	A	+17.6%	+3
GRAND TOTAL	2,757	A	8.8%	+223

^{*} Compared to same time period as previous year

 $^{^{\}star\star}$ Case Type Categories are defined in the 2017 Virginia Judicial Workload Assessment

January 2025 thru March 2025 Filings (Compared to January 2024 thru March 2024)

Charles City
District: 9 FIPS: 036



Filings by Division & Code

Division	Case Type Description	Code	Summary	Change	% Change	Absolute Change
Adult	Show Cause	SC	13	A	+333.3%	+10
Adult	Misdemeanor	CM	9		+350.0%	+7
	Civil Support	VS	7	A	+250.0%	+5
	Other	OT	5	\leftrightarrow		-
	Capias	CA	4		+33.3%	+1
	Family Abuse - Protective Order	FP	1	▼	-50.0%	-1
	Bond Forfeiture	BF	C	▼	-100.0%	-1
	Felony	CF	O	▼	-100.0%	-2
	Motion - Protective Order	MP	0	▼	-100.0%	-1
	Total		39	A	85.7%	+18
Juvenile	Custody Visitation	CV	11	A	+37.5%	+3
Juvernie	Misdemeanor	DM	1	A	-	+1
	Abuse and Neglect	AN	O	▼	-100.0%	-4
	Truancy	TR	0	▼	-100.0%	-1
	Total		12	▼	-7.7%	-1
GRAND TOTAL			51	A	50.0%	+17

Filings by Major Case Category**

Category	Summary	Change	% Change	Absolute Change
Adult Criminal	21	A	+133.3%	+12
Child Dependency	0	▼	-100.0%	-4
Child in Need of Services/Supervision	0	▼	-100.0%	-1
Custody and Visitation	11	A	+37.5%	+3
Delinquency	1	A	-	+1
Other	5	\leftrightarrow		0
Protective Orders	1	▼	-66.7%	-2
Support	12	A	+200.0%	+8
GRAND TOTAL	51	A	50.0%	+17

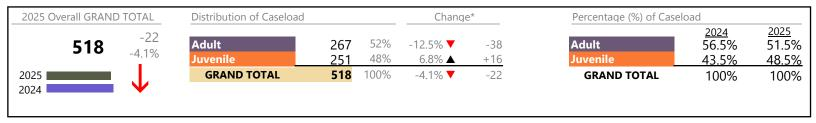
^{*} Compared to same time period as previous year

^{**} Case Type Categories are defined in the 2017 Virginia Judicial Workload Assessment

Gloucester

January 2025 thru March 2025 Filings (Compared to January 2024 thru March 2024)

District: 9 FIPS: 073



Filings by Division & Code

Division	Case Type Description	Code	Summary	Change	% Change	Absolute Change
Adult	Misdemeanor	CM	71	▼	-16.5%	-14
Adult	Other	ОТ	54	▼	-11.5%	-7
	Show Cause	SC	43	▼	-18.9%	-10
	Civil Support	VS	42	A	+7.7%	+3
	Family Abuse - Protective Order	FP	24	▼	-7.7%	-2
	Capias	CA	11	A	+83.3%	+5
	Felony	CF	9	▼	-18.2%	-2
	Remand Support	RS	5	A	+25.0%	+1
	Motion - Protective Order	MP	3	▼	-62.5%	-5
	Restricted License for Non-Support	SL	2	A	-	+2
	Bond Forfeiture	BF	1	A	-	+1
	Non-Family Abuse Protective Order	AP	1	▼	-75.0%	-3
	Violation of Protective Order	PV	1	▼	-87.5%	-7
	Total		267	▼	-12.5%	-38
Juvenile	Custody Visitation	CV	168	A	+5.0%	+8
Javenne	Traffic	Т	15	A	+50.0%	+5
	Misdemeanor	DM	10	▼	-33.3%	-5
	Remand Custody	RC	8	\leftrightarrow		-
	Remand Visitation	RV	8	\leftrightarrow		-
	Motion - Protective Order	MP	7	A	+16.7%	+1
	Status	ST	6	A	+20.0%	+1
	Paternity	PT	4	A	+300.0%	+3
	Permanency Planning	PH	4	A	+300.0%	+3
	Abuse and Neglect	AN	3	A	+200.0%	+2
	Felony	DF	3	A	+50.0%	+1
	Non-Family Abuse Protective Order	AP	3	A	+200.0%	+2
	Child In Need of Services	CS	2	▼	-33.3%	-1
	Entrustment	ET	2	A	-	+2
	Temporary Detention Order	TD	2	▼	-66.7%	-4
	Terminate Parental Rights	TP	2	A	-	+2
	Foster Care Review	FC	1	▼	-50.0%	-1
	Initial Foster Care	IF	1	\leftrightarrow		-
	Show Cause	SC	1	A	-	+1
	Truancy	TR	1	\leftrightarrow		-
	Other	OT	0	▼	-100.0%	-2
	Relief of Custody	CR	0	▼	-100.0%	-1
	Voluntary Continuing Services and Suppo	ort Agreen VA	0	▼	-100.0%	-1
	Total		251	A	6.8%	+16
	GRAND TOTAL		518	▼	-4.1%	-22

Category	Summary	Change	% Change	Absolute Change
Adult Criminal	125	_	-17.2%	-26
Child Dependency	13	A	+85.7%	+6
Child in Need of Services/Supervision	3	▼	-25.0%	-1
Custody and Visitation	172	A	+6.8%	+11
Delinquency	14	A	-17.6%	-3

^{*} Compared to same time period as previous year

^{**} Case Type Categories are defined in the 2017 Virginia Judicial Workload Assessment

The data reported reflect the case management system. The case types reported may not necessitate judicial involvement.

CPSS - JCMS CASELOAD STATISTICS OF THE JUVENILE & DOMESTIC RELATIONS DISTRICT COURTS
--

January 2025 thru March 2025 Filings (Compared to January 2024 thru March 2024)

Glo	ucester
District: 9	FIPS: 073


Juvenile Miscellaneous	6	A	+20.0%	+1
Other	77	▼	-13.5%	-12
Protective Orders	38	A	-15.6%	-7
Support	55	A	+7.8%	+4
Traffic	15	A	+50.0%	+5
GRAND TOTAL	518	▼	-4.1%	-22

^{*} Compared to same time period as previous year

^{**} Case Type Categories are defined in the 2017 Virginia Judicial Workload Assessment

January 2025 thru March 2025 Filings (Compared to January 2024 thru March 2024)

King & Queen
District: 9 FIPS: 097



Filings by Division & Code

Case Type Description	Code	Summary	Change	% Change	Absolute Change
Misdemeanor	CM	30	A	+42.9%	+9
Civil Support	VS	10	\leftrightarrow		-
Other	OT	8	▼	-52.9%	-9
Show Cause	SC	5	▼	-28.6%	-2
Family Abuse - Protective Order	FP	4	▼	-50.0%	-4
Capias	CA	2	A	+100.0%	+1
Felony	CF	2	\leftrightarrow		-
Violation of Protective Order	PV	2	A	-	+2
Protective Order	PC	1	A	-	+1
Motion - Protective Order	MP	0	▼	-100.0%	-1
Total	-	64	▼	-4.5%	-3
Custody Visitation	CV	15	▼	-44.4%	-12
Permanency Planning	PH	8	A	-	+8
Abuse and Neglect	AN	5	A	-	+5
	TP	4	A	-	+4
	RC	2	A	-	+2
Remand Visitation	RV	2	A	-	+2
Child In Need of Services	CS	1	A	-	+1
Foster Care Review	FC	1	▼	-75.0%	-3
Initial Foster Care	IF	1	A	-	+1
Misdemeanor	DM	1	▼	-83.3%	-5
Show Cause	SC	1	A	-	+1
Traffic	Т	1	▼	-66.7%	-2
Non-Family Abuse Protective Order	AP	0	▼	-100.0%	-7
Other	OT	0	▼	-100.0%	-2
Status	ST	0	▼	-100.0%	-1
Truancy	TR	0	▼	-100.0%	-2
Total		42	▼	-19.2%	-10
	Misdemeanor Civil Support Other Show Cause Family Abuse - Protective Order Capias Felony Violation of Protective Order Protective Order Motion - Protective Order Total Custody Visitation Permanency Planning Abuse and Neglect Terminate Parental Rights Remand Custody Remand Visitation Child In Need of Services Foster Care Review Initial Foster Care Misdemeanor Show Cause Traffic Non-Family Abuse Protective Order Other Status Truancy	Misdemeanor Civil Support Other Other Other Show Cause Family Abuse - Protective Order Capias Felony Violation of Protective Order Protective Order Protective Order Motion - Protective Order Motion - Protective Order Motion - Protective Order Motion - Protective Order Total Custody Visitation Permanency Planning Abuse and Neglect Terminate Parental Rights TP Remand Custody Remand Custody Remand Visitation Child In Need of Services Foster Care Review Initial Foster Care Misdemeanor DM Show Cause Traffic T Non-Family Abuse Protective Order Other Status Truancy TR	Misdemeanor Civil Support VS 10 Other Other Show Cause SC 5 Family Abuse - Protective Order Capias Felony CF Violation of Protective Order PV 2 Protective Order PC 1 Motion - Protective Order MP 0 Total Custody Visitation CV 15 Permanency Planning PH 8 Abuse and Neglect AN 5 Terminate Parental Rights TP 4 Remand Custody RC RC 2 Remand Visitation RV 2 Remand Visitation RV 2 Remand Visitation RV 2 Remand Custody RC C C C C C C C C C C C C C C C C C C	Misdemeanor Civil Support VS 10 Other Other OT Show Cause SC Family Abuse - Protective Order Capias CA Capias CA CF Felony CF PV Violation of Protective Order PV Protective Order PC Total Custody Visitation CV Permanency Planning PH 8 A Abuse and Neglect AN Terminate Parental Rights TP Remand Custody RC Remand Visitation RV Remand Visitation RV CD Remand Visitati	Misdemeanor CM 30 ▲ +42.9% Civil Support VS 10 → Other OT 8 ▼ -52.9% Show Cause SC 5 ▼ -28.6% Family Abuse - Protective Order FP 4 ▼ -50.0% Capias CA 2 ▲ +100.0% Felony CF 2 → Violation of Protective Order PV 2 ▲ - Protective Order PC 1 ▲ - Motion - Protective Order MP 0 ▼ -100.0% Total 64 ▼ -4.5% Custody Visitation CV 15 ▼ -44.4% Permanency Planning PH 8 ▲ - - Abuse and Neglect AN 5 ▲ - - Terminate Parental Rights TP 4 ▲ - - Remand Custody RC 2 ▲ - - Remand Free Care RC 2 A - -


Category	Summary	Change	% Change	Absolute Change
Adult Criminal	39	A	+39.3%	+11
Child Dependency	19	A	+375.0%	+15
Child in Need of Services/Supervision	1	A	-50.0%	-1
Custody and Visitation	15	▼	-44.4%	-12
Delinquency	2	A	-66.7%	-4
Juvenile Miscellaneous	0	▼	-100.0%	-1
Other	12	_	-36.8%	-7
Protective Orders	4	▼	-75.0%	-12
Support	13	\leftrightarrow		0
Traffic	1	▼	-66.7%	-2
GRAND TOTAL	106	▼	-10.9%	-13

^{*} Compared to same time period as previous year

^{**} Case Type Categories are defined in the 2017 Virginia Judicial Workload Assessment

January 2025 thru March 2025 Filings (Compared to January 2024 thru March 2024)

King WilliamDistrict: 9 FIPS: 101



Filings by Division & Code

Division	Case Type Description	Code	Summary	Change	% Change	Absolute Change
Adult	Show Cause	SC	32	A	+100.0%	+16
Aduit	Civil Support	VS	26	▼	-29.7%	-11
	Other	OT	21	▼	-48.8%	-20
	Misdemeanor	CM	13	▼	-73.5%	-36
	Family Abuse - Protective Order	FP	12	▼	-36.8%	-7
	Capias	CA	10	A	+150.0%	+6
	Felony	CF	5	A	+66.7%	+2
	Non-Family Abuse Protective Order	AP	1	A	-	+1
	Motion - Protective Order	MP	0	▼	-100.0%	-1
	Remand Support	RS	0	▼	-100.0%	-3
	Violation of Protective Order	PV	0	▼	-100.0%	-4
	Total		120	▼	-32.2%	-57
Juvenile	Custody Visitation	CV	77	▼	-18.1%	-17
Juvenne	Misdemeanor	DM	7	A	+40.0%	+2
	Truancy	TR	4	A	+100.0%	+2
	Foster Care Review	FC	3	▼	-25.0%	-1
	Abuse and Neglect	AN	2	A	+100.0%	+1
	Felony	DF	2	A	-	+2
	Special Immigrant Juvenile Status	SI	2	A	-	+2
	Non-Family Abuse Protective Order	AP	1	▼	-50.0%	-1
	Show Cause	SC	1	▼	-50.0%	-1
	Status	ST	1	A	-	+1
	Traffic	T	1	▼	-92.3%	-12
	Child In Need of Services	CS	0	▼	-100.0%	-2
	Paternity	PT	0	▼	-100.0%	-1
	Remand Custody	RC	0	▼	-100.0%	-2
	Remand Visitation	RV	0	▼	-100.0%	-2
	Total		101	▼	-22.3%	-29
	GRAND TOTAL		221	▼	-28.0%	-86

Category	Summary	Change	% Change	Absolute Change
Adult Criminal	37	A	-45.6%	-31
Child Dependency	5	A		0
Child in Need of Services/Supervision	4	\leftrightarrow		0
Custody and Visitation	77	▼	-18.9%	-18
Delinquency	10	A	+42.9%	+3
Juvenile Miscellaneous	1	A	-	+1
New to Workload Study	2	A	-	+2
Other	21	▼	-56.3%	-27
Protective Orders	14	A	-36.4%	-8
Support	49	A	+8.9%	+4
Traffic	1	▼	-92.3%	-12
GRAND TOTAL	221	▼	-28.0%	-86

^{*} Compared to same time period as previous year

^{**} Case Type Categories are defined in the 2017 Virginia Judicial Workload Assessment

The data reported reflect the case management system. The case types reported may not necessitate judicial involvement.

January 2025 thru March 2025 Filings (Compared to January 2024 thru March 2024)

King WilliamDistrict: 9 FIPS: 101

Mathews

January 2025 thru March 2025 Filings (Compared to January 2024 thru March 2024)

District: 9

of Caseload



Filings by Division & Code

Division	Case Type Description	Code	Summary	Change	% Change	Absolute Change
Adult	Misdemeanor	CM	18	A	+125.0%	+10
Aduit	Civil Support	VS	9	A	+80.0%	+4
	Show Cause	SC	8	A	+33.3%	+2
	Other	OT	6	A	+20.0%	+1
	Family Abuse - Protective Order	FP	5	A	+66.7%	+2
	Capias	CA	3	A	+50.0%	+1
	Felony	CF	2	A	-	+2
	Motion - Protective Order	MP	0	▼	-100.0%	-1
	Total		51	A	70.0%	+21
Juvenile	Custody Visitation	CV	22	▼	-46.3%	-19
Juvernie	Traffic	T	3	▼	-25.0%	-1
	Abuse and Neglect	AN	2	▼	-50.0%	-2
	Foster Care Review	FC	2	A	+100.0%	+1
	Motion - Protective Order	MP	2	A	-	+2
	Initial Foster Care	IF	1	\Leftrightarrow		-
	Status	ST	1	▼	-80.0%	-4
	Misdemeanor	DM	0	▼	-100.0%	-1
	Paternity	PT	0	▼	-100.0%	-1
	Permanency Planning	PH	0	▼	-100.0%	-3
	Total		33	▼	-45.9%	-28
	GRAND TOTAL			▼	-7.7%	-7

Category	Summary	Change	% Change	Absolute Change
Adult Criminal	29	A	+107.1%	+15
Child Dependency	5	▼	-44.4%	-4
Custody and Visitation	22	▼	-47.6%	-20
Delinquency	0	▼	-100.0%	-1
Juvenile Miscellaneous	1	▼	-80.0%	-4
Other	6	A	+20.0%	+1
Protective Orders	7	A	+75.0%	+3
Support	11	A	+57.1%	+4
Traffic	3	▼	-25.0%	-1
GRAND TOTAL	84	▼	-7.7%	-7


^{*} Compared to same time period as previous year

^{**} Case Type Categories are defined in the 2017 Virginia Judicial Workload Assessment

Middlesex

January 2025 thru March 2025 Filings (Compared to January 2024 thru March 2024)

District: 9 FIPS: 119



Filings by Division & Code

Division	Case Type Description	Code	Summary	Change	% Change	Absolute Change
Adult	Civil Support	VS	21	A	+50.0%	+7
Aduit	Misdemeanor	CM	20	A	+17.6%	+3
	Show Cause	SC	14	A	+100.0%	+7
	Other	OT	10	▼	-44.4%	-8
	Capias	CA	7	A	+600.0%	+6
	Family Abuse - Protective Order	FP	7	\leftrightarrow		-
	Motion - Protective Order	MP	4	A	-	+4
	Felony	CF	3	▼	-57.1%	-4
	Violation of Protective Order	PV	2	A	+100.0%	+1
	Remand Support	RS	1	\leftrightarrow		_
	Total		89	A	21.9%	+16
Juvenile	Custody Visitation	CV	60	A	+93.5%	+29
Juvernie	Felony	DF	16	A	+1,500.0%	+15
	Traffic	Т	7	A	+600.0%	+6
	Misdemeanor	DM	6	A	+20.0%	+1
	Motion - Protective Order	MP	5	A	-	+5
	Status	ST	5	A	+150.0%	+3
	Remand Custody	RC	4	A	+300.0%	+3
	Other	ОТ	1	A	-	+1
	Truancy	TR	1	▼	-66.7%	-2
	Abuse and Neglect	AN	0	▼	-100.0%	-4
	Foster Care Review	FC	0	▼	-100.0%	-4
	Initial Foster Care	IF	0	▼	-100.0%	-4
	Paternity	PT	0	▼	-100.0%	-1
	Remand Visitation	RV	0	▼	-100.0%	-2
	Show Cause	SC	0		-100.0%	-2
	Total		105		72.1%	+44
	GRAND TOTAL		194	A	44.8%	+60

Summary	Change	% Change	Absolute Change
42	A	+35.5%	+11
0	▼	-100.0%	-12
1	▼	-66.7%	-2
60	▼	+87.5%	+28
22	A	+175.0%	+14
5	A	+150.0%	+3
16	A	-27.3%	-6
16	A	+128.6%	+9
25	A	+56.3%	+9
7	A	+600.0%	+6
194	A	44.8%	+60
	42 0 1 60 22 5 16 16 25	42	42


^{*} Compared to same time period as previous year

^{**} Case Type Categories are defined in the 2017 Virginia Judicial Workload Assessment

New Kent

January 2025 thru March 2025 Filings (Compared to January 2024 thru March 2024)

District: 9 FIPS: 127



Filings by Division & Code

	GRAND TOTAL		303	A	11.4%	+31
	Total		153	A	12.5%	+17
	Truancy	TR	0	▼	-100.0%	="
	Temporary Detention Order	TD	0	▼	-100.0%	
	Show Cause	SC	Ő	▼	-100.0%	-2
	Relief of Custody	CR	ő	▼	-100.0%	-2
	Paternity	PT	Ŏ	▼	-100.0%	-3
	Non-Family Abuse Protective Order	AP	0	▼	-100.0%	-1
	Traffic	T	1	▼	-83.3%	_5
	Permanency Planning	PH	1	\leftrightarrow		
	Initial Foster Care	IF	1	_	_	+1
	Terminate Parental Rights	TP	2	_	_	+2
	Status	ST	2		_	+2
	Remand Visitation	RV	2	~	_	+2
	Remand Custody	RC	3		+00.7%	+3
	Felony Abuse and Neglect	AN	12 5		+66.7%	+2
	Misdemeanor	DM DF	30	A	+57.9% +100.0%	+1
Juvenile	Custody Visitation	CV	94	A	+3.3%	+3 +11
	Total		150			+14
	Violation of Protective Order	PV	0	•	-100.0% 10.3%	
	Remand Support	RS	1		100.00/	-
	Non-Family Abuse Protective Order	AP	2	A	+100.0%	+1
	Motion - Protective Order	MP	4	<u> </u>	-	+4
	Capias	CA	4	A	+300.0%	+3
	Felony	CF	10	▼	-23.1%	-3
	Family Abuse - Protective Order	FP	18	A	+28.6%	+4
	Civil Support	VS	19	▼	-17.4%	-4
	Other	OT	25	A	+47.1%	+ {
Addit	Misdemeanor	CM	31	A	+14.8%	+4
Adult	Show Cause	SC	36	▼	-5.3%	-2
Division	Case Type Description	Code	Summary	Change	% Change	Absolute Change

Category	Summary	Change	% Change	Absolute Change
Adult Criminal	53	_	-1.9%	-1
Child Dependency	9	A	+50.0%	+3
Child in Need of Services/Supervision	0	▼	-100.0%	-1
Custody and Visitation	94	\blacksquare		0
Delinquency	42	A	+55.6%	+15
Juvenile Miscellaneous	2	A	-	+2
Other	31	A	+63.2%	+12
Protective Orders	24	A	+50.0%	+8
Support	47	A	-4.1%	-2
Traffic	1	▼	-83.3%	-5
GRAND TOTAL	303	A	11.4%	+31

^{*} Compared to same time period as previous year

 $^{^{\}star\star}$ Case Type Categories are defined in the 2017 Virginia Judicial Workload Assessment

The data reported reflect the case management system. The case types reported may not necessitate judicial involvement.


January 2025 thru March 2025 Filings (Compared to January 2024 thru March 2024)

New KentDistrict: 9 FIPS: 127

^{*} Compared to same time period as previous year

January 2025 thru March 2025 Filings (Compared to January 2024 thru March 2024)

Williamsburg
District: 9 FIPS: 830



Filings by Division & Code

Division	Case Type Description	Code	Summary	Change	% Change	Absolute Change
Adult	Show Cause	SC	127	A	+21.0%	+22
Addit	Misdemeanor	CM	123	▼	-4.7%	-(
	Other	ОТ	120	A	+48.1%	+39
	Civil Support	VS	54	▼	-30.8%	-24
	Felony	CF	53	▼	-14.5%	-0
	Capias	CA	51	▼	+37.8%	+14
	Family Abuse - Protective Order	FP	27	▼	-10.0%	-3
	Remand Support	RS	13	A	+62.5%	+ 5
	Motion - Protective Order	MP	10	A	+66.7%	+4
	Bond Forfeiture	BF	3	A	-	+3
	Non-Family Abuse Protective Order	AP	1	\leftrightarrow		-
	Restricted License for Non-Support	SL	1	A	_	+1
	Violation of Protective Order	PV	0	▼	-100.0%	-5
	Total	-	583	A	7.6%	+41
uvenile	Custody Visitation	CV	169	▼	-32.7%	-82
uveillie	Misdemeanor	DM	47	A	+56.7%	+17
	Show Cause	SC	35	A	+40.0%	+10
	Traffic	T	25	A	+212.5%	+17
	Remand Custody	RC	22	A	+46.7%	+7
	Remand Visitation	RV	22	A	+37.5%	+6
	Truancy	TR	21	A	+75.0%	+9
	Felony	DF	13	A	+18.2%	+2
	Special Immigrant Juvenile Status	SI	8	A	+14.3%	+1
	Abuse and Neglect	AN	7	A	+250.0%	+5
	Paternity	PT	5	A	+25.0%	+1
	Foster Care Review	FC	4	▼	-33.3%	-2
	Temporary Detention Order	TD	4	▼	-20.0%	-1
	Capias	CA	3	A	-	+3
	Entrustment	ET	2	A	-	+2
	Initial Foster Care	IF	2	A	-	+2
	Motion - Protective Order	MP	2	V	-71.4%	-5
	Status	ST	2	▼	-77.8%	- 7
	Civil Violation	CI	1	<u>▼</u>	-80.0%	-4
	Family Abuse - Protective Order	FP	1	<u> </u>	-	+1
	Permanency Planning	PH	1	_	-80.0%	-4
	Emergency Custody Order	EC	Ó	<u>▼</u>	-100.0%	-2
	Non-Family Abuse Protective Order	AP	0	▼	-100.0%	-5
	Other	OT	0	▼	-100.0%	-3
	Violation of Protective Order	PV	0	•	-100.0%	-1
	Voluntary Continuing Services and Support		0	. v	-100.0%	-1
	Total	engicen va	396	V	-7.9%	-34

Category	Summary	Change	% Change	Absolute Change
Adult Criminal	335	A	+4.7%	+15
Child Dependency	16	A	+14.3%	+2

^{*} Compared to same time period as previous year

^{**} Case Type Categories are defined in the 2017 Virginia Judicial Workload Assessment

The data reported reflect the case management system. The case types reported may not necessitate judicial involvement.

January 2025 thru March 2025 Filings (Compared to January 2024 thru March 2024)

Willia	msburg
District: 9	FIDS: 830

Child in Need of Services/Supervision	21	A	+75.0%	+9
Custody and Visitation	174	▼	-31.8%	-81
Delinquency	98	A	+46.3%	+31
Juvenile Miscellaneous	2	▼	-77.8%	-7
New to Workload Study	9	▼	-25.0%	-3
Other	181	A	+39.2%	+51
Protective Orders	41	A	-16.3%	-8
Support	77	A	-19.8%	-19
Traffic	25	A	+212.5%	+17
GRAND TOTAL	979	A	0.7%	+7

The data reported reflect the case management system. The case types reported may not necessitate judicial involvement.

^{*} Compared to same time period as previous year

^{**} Case Type Categories are defined in the 2017 Virginia Judicial Workload Assessment

January 2025 thru March 2025 Filings (Compared to January 2024 thru March 2024)

York

District: 9 FIPS: 199



Filings by Division & Code

Division	Case Type Description	Code	Summary	Change	% Change	Absolute Change
	Misdemeanor	CM	119		-4.0%	-5
Adult	Other	OT	82	À	+43.9%	+25
	Civil Support	VS	65	-	-30.1%	-28
	Show Cause	SC	65		-14.5%	-11
	Felony	CF	45	Ţ	-33.8%	-23
	Family Abuse - Protective Order	FP	34	À	+13.3%	+4
	Capias	CA	24	_	-25.0%	-{
	Remand Support	RS	23		+91.7%	+11
	Motion - Protective Order	MP	13	_	+44.4%	+4
	Non-Family Abuse Protective Order	AP	13	-	-83.3%	-5
	Restricted License for Non-Support	SL	1	\leftrightarrow	-03.370	
	Total	3L	472	▼	-7.1%	-36
	Custody Visitation	CV	243	A	+0.4%	+1
Juvenile	Misdemeanor	DM	51	_	-56.0%	-65
	Remand Custody	RC	41	<u> </u>	+241.7%	+29
	Remand Visitation	RV	37		+208.3%	+25
	Traffic	T	25		+66.7%	+10
	Felony	DF	12	~	-76.0%	-38
	Show Cause	SC	12	À	+140.0%	+7
	Permanency Planning	PH	8	\Leftrightarrow	+ 140.076	Τ1
	Abuse and Neglect	AN	6	▼	-60.0%	_G
	Truancy	TR	5	· ·	-28.6%	-2
	Child at Risk	RI		Ă	-20.070	+4
		FP	4	•	+300.0%	+3
	Family Abuse - Protective Order Civil Violation	CI	4	A		+:
			3	_	+50.0%	+
	Foster Care Review	FC	3	↔	75.00/	
	Other	OT	2	V	-75.0%	-(
	Paternity	PT	2	A	-	+2
	Status	ST	2		-60.0%	-3
	Mental Commitment	MC	1		-	+1
	Non-Family Abuse Protective Order	AP	1	V	-80.0%	-4
	Special Immigrant Juvenile Status	SI	1	<u> </u>	-	+1
	Capias	CA	0		-100.0%	-1
	Child In Need of Services	CS	0	▼	-100.0%	-1
	Emergency Custody Order	EC	0	▼	-100.0%	-2
	Initial Foster Care	IF	0	▼	-100.0%	-3
	Terminate Parental Rights	TP	0	▼	-100.0%	-10
	Voluntary Continuing Services and Suppor	t Agreen VA	0		-100.0%	-1
	Total		463	▼	-11.6%	-61
	GRAND TOTAL		935	▼	-9.4%	-97

Category	Summary	Change	% Change	Absolute Change
Adult Criminal	222	▼	-21.6%	-61
Child Dependency	21	A	-47.5%	-19
Child in Need of Services/Supervision	8	A	-11.1%	-1
Custody and Visitation	245	A	+1.2%	+3

^{*} Compared to same time period as previous year

^{**} Case Type Categories are defined in the 2017 Virginia Judicial Workload Assessment

The data reported reflect the case management system. The case types reported may not necessitate judicial involvement.

January 2025 thru March 2025 Filings (Compared to January 2024 thru Ma	District: 9	YORK 9 FIPS: 199		
Dellar	72		F7.00/	00
Delinquency	72	•	-57.9%	-99
Juvenile Miscellaneous	2	A	-60.0%	-3
New to Workload Study	4	A	+100.0%	+2
Other	186	A	+80.6%	+83
Protective Orders	53	A	+3.9%	+2
Support	97	A	-12.6%	-14
Traffic	25	A	+66.7%	+10

935

GRAND TOTAL

The data reported reflect the case management system. The case types reported may not necessitate judicial involvement.

4/14/2025 10:37:33AM

-97


-9.4%

^{*} Compared to same time period as previous year

^{**} Case Type Categories are defined in the 2017 Virginia Judicial Workload Assessment

January 2025 thru March 2025 Filings (Compared to January 2024 thru March 2024)

AppomattoxDistrict: 10 FIPS: 011



Filings by Division & Code

Division	Case Type Description	Code	Summary	Change	% Change	Absolute Change
Adult	Other	ОТ	26	A	+23.8%	+5
Adult	Show Cause	SC	24	A	+100.0%	+12
	Civil Support	VS	19	▼	-24.0%	-6
	Misdemeanor	CM	15	▼	-66.7%	-30
	Family Abuse - Protective Order	FP	9	▼	-40.0%	-6
	Capias	CA	7	A	+75.0%	+3
	Felony	CF	4	▼	-33.3%	-2
	Non-Family Abuse Protective Order	AP	3	A	+200.0%	+2
	Motion - Protective Order	MP	2	▼	-60.0%	-3
	Violation of Protective Order	PV	2	A	+100.0%	+1
	Remand Support	RS	0	▼	-100.0%	-1
	Total		111	▼	-18.4%	-25
Juvenile	Custody Visitation	CV	59	▼	-26.3%	-21
Juvenne	Truancy	TR	14	\Leftrightarrow		-
	Misdemeanor	DM	11	▼	-62.1%	-18
	Traffic	Т	7	A	+75.0%	+3
	Paternity	PT	4	A	+300.0%	+3
	Abuse and Neglect	AN	3	A	+200.0%	+2
	Permanency Planning	PH	3	▼	-25.0%	-1
	Child In Need of Services	CS	2	A	+100.0%	+1
	Foster Care Review	FC	2	A	-	+2
	Non-Family Abuse Protective Order	AP	2	A	-	+2
	Remand Custody	RC	2	▼	-50.0%	-2
	Remand Visitation	RV	2	▼	-50.0%	-2
	Entrustment	ET	1	A	-	+1
	Felony	DF	1	▼	-75.0%	-3
	Initial Foster Care	IF	1	▼	-50.0%	-1
	Status	ST	1	▼	-80.0%	-4
	Temporary Detention Order	TD	1	A	-	+1
	Voluntary Continuing Services and Supp		1	A	-	+1
	Relief of Custody	CR	0	▼	-100.0%	-2
	Terminate Parental Rights	TP	0		-100.0%	-1
	Total		117	▼	-25.0%	-39
	GRAND TOTAL		228	▼	-21.9%	-64

Filings by Major Case Category**

Category	Summary	Change	% Change	Absolute Change
Adult Criminal	41	A	-37.9%	-25
Child Dependency	11	A	+10.0%	+1
Child in Need of Services/Supervision	16	A	+6.7%	+1
Custody and Visitation	63	A	-22.2%	-18
Delinquency	12	▼	-63.6%	-21
Juvenile Miscellaneous	1	▼	-80.0%	-4
Other	31	A	+3.3%	+1
Protective Orders	16	A	-23.8%	-5
Support	30	A	+11.1%	+3

^{*} Compared to same time period as previous year

4/14/2025 10:37:33AM

^{**} Case Type Categories are defined in the 2017 Virginia Judicial Workload Assessment

The data reported reflect the case management system. The case types reported may not necessitate judicial involvement.

January 2025 thru March 2025 Filings (Compared to January 2024 thru March 2024)

Appomattox
District: 10 FIPS: 011

Traffic	7	A	+75.0%	+3
GRAND TOTAL	228	•	-21.9%	-64


^{*} Compared to same time period as previous year

 $^{^{\}star\star}$ Case Type Categories are defined in the 2017 Virginia Judicial Workload Assessment

January 2025 thru March 2025 Filings (Compared to January 2024 thru March 2024)

Buckingham

District: 10 FIPS: 029



Filings by Division & Code

Division	Case Type Description	Code	Summary	Change	% Change	Absolute Change
Adult	Show Cause	SC	28	A	+55.6%	+10
Addit	Misdemeanor	CM	23	▼	-14.8%	-4
	Civil Support	VS	17	▼	-5.6%	-1
	Family Abuse - Protective Order	FP	17	A	+21.4%	+3
	Other	OT	17	▼	-39.3%	-11
	Felony	CF	6	▼	-45.5%	-5
	Capias	CA	4	▼	-33.3%	-2
	Motion - Protective Order	MP	4	A	+100.0%	+2
	Non-Family Abuse Protective Order	AP	11	\leftrightarrow		_
	Total		117	▼	-6.4%	-8
Juvenile	Custody Visitation	CV	66	A	+3.1%	+2
Juvernie	Misdemeanor	DM	5	\leftrightarrow		-
	Traffic	Т	5	\leftrightarrow		-
	Abuse and Neglect	AN	4	A	+33.3%	+1
	Truancy	TR	4	A	+100.0%	+2
	Permanency Planning	PH	3	A	-	+3
	Temporary Detention Order	TD	2	\leftrightarrow		-
	Foster Care Review	FC	1	▼	-50.0%	-1
	Initial Foster Care	IF	1	▼	-50.0%	-1
	Felony	DF	0	▼	-100.0%	-1
	Other	OT	0	▼	-100.0%	-1
	Paternity	PT	0	▼	-100.0%	-2
	Show Cause	SC	0	▼	-100.0%	-3
	Total		91	<u> </u>	-1.1%	-1
	GRAND TOTAL		208	▼	-4.1%	-9

Filings by Major Case Category**

olute Change
-7
+2
+1
0
-3
-12
+5
+5
0
-9

4/14/2025 10:37:33AM

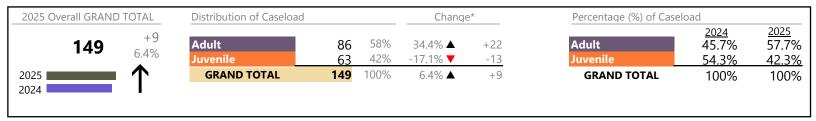
^{*} Compared to same time period as previous year

^{**} Case Type Categories are defined in the 2017 Virginia Judicial Workload Assessment

Charlotte

January 2025 thru March 2025 Filings (Compared to January 2024 thru March 2024)

District: 10 FIPS: 037



Filings by Division & Code

Division	Case Type Description	Code	Summary	Change	% Change	Absolute Change
Adult	Other	ОТ	17	A	+21.4%	+3
Aduit	Misdemeanor	CM	16	A	+166.7%	+10
	Civil Support	VS	15	▼	-16.7%	-3
	Show Cause	SC	14	A	+55.6%	+5
	Family Abuse - Protective Order	FP	10	A	+42.9%	+3
	Felony	CF	9	A	+200.0%	+6
	Non-Family Abuse Protective Order	AP	2	A	+100.0%	+1
	Capias	CA	1	▼	-50.0%	-1
	Motion - Protective Order	MP	1	▼	-75.0%	-3
	Violation of Protective Order	PV	1	A	-	+1
	Total		86	A	34.4%	+22
Juvenile	Custody Visitation	CV	22	▼	-51.1%	-23
Juvernie	Misdemeanor	DM	8	▼	-11.1%	-1
	Paternity	PT	6		+200.0%	+4
	Remand Custody	RC	5	A	-	+5
	Abuse and Neglect	AN	4	A	-	+4
	Foster Care Review	FC	4		+300.0%	+3
	Non-Family Abuse Protective Order	AP	4	A	+100.0%	+2
	Felony	DF	3	▼	-25.0%	-1
	Traffic	T	3	▼	-25.0%	-1
	Other	OT	2	A	+100.0%	+1
	Temporary Detention Order	TD	1	▼	-50.0%	-1
	Voluntary Continuing Services and Suppo	rt Agreen VA	1		-	+1
	Emergency Custody Order	EC	0	▼	-100.0%	-1
	Permanency Planning	PH	0	▼	-100.0%	-1
	Terminate Parental Rights	TP	0	▼	-100.0%	-2
	Truancy	TR	0		-100.0%	-2
	Total		63	▼	-17.1%	-13
	GRAND TOTAL		149	A	6.4%	+9

Category	Summary	Change	% Change	Absolute Change
Adult Criminal	33	A	+65.0%	+13
Child Dependency	9	A	+125.0%	+5
Child in Need of Services/Supervision	0	▼	-100.0%	-2
Custody and Visitation	28	A	-40.4%	-19
Delinquency	11	▼	-15.4%	-2
Other	25	A	+38.9%	+7
Protective Orders	17	A	+21.4%	+3
Support	23	A	+27.8%	+5
Traffic	3	▼	-25.0%	-1
GRAND TOTAL	149	A	6.4%	+9

^{*} Compared to same time period as previous year

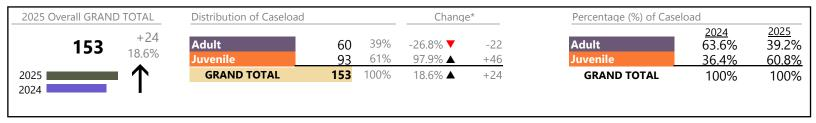
^{**} Case Type Categories are defined in the 2017 Virginia Judicial Workload Assessment

The data reported reflect the case management system. The case types reported may not necessitate judicial involvement.

January 2025 thru March 2025 Filings (Compared to January 2024 thru March 2024)

Cumberland

District: 10 FIPS: 049



Filings by Division & Code

	Total		93	A	97.9%	+46
	Relief of Custody	CR	0	▼	-100.0%	-1
	Motion - Protective Order	MP	0	▼	-100.0%	-6
	Abuse and Neglect	AN	0	▼	-100.0%	-1
	Traffic	T	1	<u>−</u> ▼	-50.0%	-1
	Status	ST	1	_	_	+1
	Show Cause	SC	1	_	-	+1
	Non-Family Abuse Protective Order	AP	1	_	_	+1
	Felony	DF	1	À	50.070	+1
	Truancy	TR	2	-	-50.0%	-2
	Paternity	PT))	A	+100.0%	+1
	Child In Need of Services	CS	/ E	_	+400.0%	+4
Juvenile	Custody Visitation Misdemeanor	CV DM	72		+176.9%	+40
		CV		•	+176.9%	+46
	Total	1 V	60	<u> </u>	-26.8%	-22
	Violation of Protective Order	PV	0	Ť	-100.0%	-1
	Non-Family Abuse Protective Order	AP	0	Ť	-100.0%	-5 -1
	Motion - Protective Order	MP	0	· ·	-100.0%	-3
	Capias Felony	CA CF	5 1		-10.7%	- I -4
		CM	6	<u> </u>	-45.5% -16.7%	-5 -1
	Family Abuse - Protective Order Misdemeanor	FP	8		-11.1%	-1
	Show Cause	SC	11		-47.6%	-10
	Other	OT	11	<u> </u>	+37.5%	+3
Adult	Civil Support	VS	18		+5.9%	+1
	Case Type Description		Summary	Change	% Change	Absolute Change

Summary	Change	% Change	Absolute Change
19	▼	-45.7%	-16
0	▼	-100.0%	-2
7	A	+40.0%	+2
74	A	+174.1%	+47
9	A	+80.0%	+4
1	A	-	+1
11	A	+37.5%	+3
9	A	-52.6%	-10
22	▼	-15.4%	-4
1	▼	-50.0%	-1
153	A	18.6%	+24
	19 0 7 74 9 1 11 9 22	19	19

^{*} Compared to same time period as previous year

^{**} Case Type Categories are defined in the 2017 Virginia Judicial Workload Assessment

January 2025 thru March 2025 Filings (Compared to January 2024 thru March 2024)

Halifax
District: 10 FIPS: 083

2025 Overall GRAND TOTAL Distribution of Caseload Change* Percentage (%) of Caseload 2025 71.0% <u>2024</u> +136 Adult Adult 71% 614 436 66.4% ▲ 54.8% 28.5% Juvenile 29% -17.6% **▼** -38 29.0% 178 Juvenile 45.2% **GRAND TOTAL GRAND TOTAL** 2025 | 614 100% 28.5% ▲ +136 100% 100% 2024

Filings by Division & Code

Division	Case Type Description	Code	Summary	Change	% Change	Absolute Change
Adult	Show Cause	SC	159	A	+318.4%	+121
Adult	Misdemeanor	CM	95	A	+30.1%	+22
	Civil Support	VS	59	▼	-1.7%	-1
	Other	OT	52	A	+13.0%	+6
	Family Abuse - Protective Order	FP	29	A	+52.6%	+10
	Felony	CF	24	A	+118.2%	+13
	Capias	CA	11	\Leftrightarrow		-
	Non-Family Abuse Protective Order	AP	2	A	+100.0%	+1
	Violation of Protective Order	PV	2	A	+100.0%	+1
	Motion - Protective Order	MP	1	\Leftrightarrow		-
	Remand Support	RS	1	A	-	+1
	Violation Family Abuse Protective Order	PS	1	\leftrightarrow		-
	Total		436	A	66.4%	+174
Juvenile	Custody Visitation	CV	112	▼	-8.2%	-10
Juvernie	Misdemeanor	DM	21	▼	-19.2%	-5
	Traffic	T	13	A	+8.3%	+1
	Paternity	PT	10	A	+25.0%	+2
	Foster Care Review	FC	5	A	+400.0%	+4
	Felony	DF	3	▼	-86.4%	-19
	Temporary Detention Order	TD	3	A	+50.0%	+1
	Truancy	TR	3	\Leftrightarrow		-
	Abuse and Neglect	AN	2	A	+100.0%	+1
	Motion - Protective Order	MP	2	▼	-33.3%	-1
	Non-Family Abuse Protective Order	AP	2	\Leftrightarrow		-
	Emergency Custody Order	EC	1	▼	-50.0%	-1
	Voluntary Continuing Services and Support	Agreen VA	1	▼	-66.7%	-2
	Civil Violation	CI	0	▼	-100.0%	-3
	Permanency Planning	PH	0	▼	-100.0%	-4
	Qualified Residential Treatment	QR	0	▼	-100.0%	-1
	Relief of Custody	CR	0	▼	-100.0%	-1
	Total		178	▼	-17.6%	-38
	GRAND TOTAL		614	A	28.5%	+136

Category	Summary	Change	% Change	Absolute Change
Adult Criminal	184	A	+49.6%	+61
Child Dependency	8	A	-27.3%	-3
Child in Need of Services/Supervision	3	\leftrightarrow		0
Custody and Visitation	122	A	-6.2%	-8
Delinquency	24	▼	-50.0%	-24
New to Workload Study	0	▼	-100.0%	-3
Other	57	A	+14.0%	+7
Protective Orders	36	A	+38.5%	+10
Support	167	A	+131.9%	+95
Traffic	13	A	+8.3%	+1

^{*} Compared to same time period as previous year

^{**} Case Type Categories are defined in the 2017 Virginia Judicial Workload Assessment

January 2025 thru March 2025 Filings (Compared to January 2024 thru March 2024)

Halifax
District: 10 FIPS: 083

GRAND TOTAL 614 ▲ 28.5% +136


* Compared to same time period as previous year

** Case Type Categories are defined in the 2017 Virginia Judicial Workload Assessment

The data reported reflect the case management system. The case types reported may not necessitate judicial involvement.

January 2025 thru March 2025 Filings (Compared to January 2024 thru March 2024)

LunenburgDistrict: 10 FIPS: 111



Filings by Division & Code

Division	Case Type Description	Code	Summary	Change	% Change	Absolute Change
A dult	Show Cause	SC	25	A	+78.6%	+11
Adult	Civil Support	VS	18	▼	-28.0%	-7
	Misdemeanor	CM	15	▼	-31.8%	-7
	Other	OT	10	_	-23.1%	-3
	Capias	CA	4	A	+100.0%	+2
	Family Abuse - Protective Order	FP	3	▼	-72.7%	-8
	Felony	CF	3	▼	-40.0%	-2
	Violation of Protective Order	PV	3	A	+50.0%	+1
	Motion - Protective Order	MP	2	A	-	+2
	Protective Order	PC	1	A	-	+1
	Restricted License for Non-Support	SL	1	A	-	+1
	Total	-	85	▼	-9.6%	-9
Juvenile	Custody Visitation	CV	39	▼	-13.3%	-6
Juvernie	Misdemeanor	DM	22	▼	-18.5%	-5
	Traffic	Т	7	A	+250.0%	+5
	Truancy	TR	6	A	+50.0%	+2
	Abuse and Neglect	AN	5	A	+400.0%	+4
	Civil Violation	CI	2	A	-	+2
	Foster Care Review	FC	2	A	+100.0%	+1
	Paternity	PT	2	\Leftrightarrow		-
	Felony	DF	1	▼	-50.0%	-1
	Relief of Custody	CR	1	A	-	+1
	Temporary Detention Order	TD	1	\Leftrightarrow		-
	Child In Need of Services	CS	0	▼	-100.0%	-2
	Entrustment	ET	0	▼	-100.0%	-5
	Permanency Planning	PH	0	▼	-100.0%	-4
	Show Cause	SC	0	▼	-100.0%	-2
	Status	ST	0	▼	-100.0%	-2
	Terminate Parental Rights	TP	0	▼	-100.0%	-3
	Voluntary Continuing Services and Suppo	ort Agreen VA	0	▼	-100.0%	-1
	Total		88	▼	-15.4%	-16
	GRAND TOTAL		173	▼	-12.6%	-25

Category	Summary	Change	% Change	Absolute Change
Adult Criminal	41	A	-2.4%	-1
Child Dependency	8	A	-46.7%	-7
Child in Need of Services/Supervision	6	\blacksquare		0
Custody and Visitation	41	▼	-12.8%	-6
Delinquency	23	▼	-25.8%	-8
Juvenile Miscellaneous	0	▼	-100.0%	-2
New to Workload Study	2	A	-	+2
Other	11	A	-21.4%	-3
Protective Orders	5	A	-54.5%	-6
Support	29	A	+3.6%	+1
Traffic	7	A	+250.0%	+5

^{*} Compared to same time period as previous year

^{**} Case Type Categories are defined in the 2017 Virginia Judicial Workload Assessment

The data reported reflect the case management system. The case types reported may not necessitate judicial involvement.

January 2025 thru March 2025 Filings (Compared to January 2024 thru March 2024)

LunenburgDistrict: 10 FIPS: 111

GRAND TOTAL 173 ▼ -12.6% -25


* Compared to same time period as previous year

** Case Type Categories are defined in the 2017 Virginia Judicial Workload Assessment

The data reported reflect the case management system. The case types reported may not necessitate judicial involvement.

MecklenburgDistrict: 10 FIPS: 117

January 2025 thru March 2025 Filings (Compared to January 2024 thru March 2024)



Filings by Division & Code

Division	Case Type Description	Code	Summary	Change	% Change	Absolute Change
	Show Cause	SC	69		+35.3%	+18
Adult	Civil Support	VS	60		+25.0%	+12
	Misdemeanor	CM	42	-	-26.3%	-15
	Other	OT	39	, i	+8.3%	+3
	Family Abuse - Protective Order	FP	18		-28.0%	-7
	Felony	CF	14	· ·	-30.0%	-6
	Capias	CA	11	Å	+10.0%	+1
	Motion - Protective Order	MP	1	<u>_</u>	-75.0%	-3
	Remand Support	RS	1	\leftrightarrow	7 3.0 70	_
	Violation of Protective Order	PV	1	\Leftrightarrow		_
	Non-Family Abuse Protective Order	AP	Ó	V	-100.0%	-2
	Protective Order	PC	0	▼	-100.0%	-2
	Violation Family Abuse Protective Order	PS	0	<u> </u>	-100.0%	-1
	Total		256	▼	-0.8%	-2
Juvenile	Custody Visitation	CV	123	▼	-15.2%	-22
Juverille	Misdemeanor	DM	50	A	+100.0%	+25
	Motion - Protective Order	MP	13	▼	-31.6%	-6
	Foster Care Review	FC	7	A	+250.0%	+5
	Paternity	PT	7	▼	-61.1%	-11
	Traffic	T	7	▼	-30.0%	-3
	Felony	DF	4	▼	-20.0%	-1
	Child In Need of Services	CS	3	A	+50.0%	+1
	Permanency Planning	PH	3	A	+50.0%	+1
	Truancy	TR	3	▼	-80.0%	-12
	Abuse and Neglect	AN	2	\leftrightarrow		-
	Non-Family Abuse Protective Order	AP	2	A	-	+2
	Relief of Custody	CR	2	A	+100.0%	+1
	Initial Foster Care	IF	1	▼	-66.7%	-2
	Remand Custody	RC	1	\leftrightarrow		-
	Remand Visitation	RV	1	\Leftrightarrow		-
	Status	ST	1	▼	-85.7%	-6
	Terminate Parental Rights	TP	1	\leftrightarrow		-
	Civil Violation	CI	0	▼	-100.0%	-1
	Emergency Custody Order	EC	0	▼	-100.0%	-1
	Voluntary Continuing Services and Support A	Agreen VA	0		-100.0%	-1
	Total		231	▼	-11.8%	-31
	GRAND TOTAL		487	▼	-6.3%	-33

Category	Summary	Change	% Change	Absolute Change
Adult Criminal	94	▼	-21.0%	-25
Child Dependency	16	A	+33.3%	+4
Child in Need of Services/Supervision	6	▼	-64.7%	-11
Custody and Visitation	130	▼	-20.2%	-33
Delinquency	54	A	+80.0%	+24
Juvenile Miscellaneous	1	▼	-85.7%	-6
New to Workload Study	0	▼	-100.0%	-1

^{*} Compared to same time period as previous year

^{**} Case Type Categories are defined in the 2017 Virginia Judicial Workload Assessment

The data reported reflect the case management system. The case types reported may not necessitate judicial involvement.

CPSS - JCMS CASELOAD STATISTICS OF THE JUVENILE & DOMESTIC RELATIONS DISTRICT COURTS January 2025 thru March 2025 Filings (Compared to January 2024 thru March 2024)		Meck District: 10	cklenburg 10 FIPS: 117	
Other	42	•	+5.0%	+2
Protective Orders	34	A	-32.0%	-16
Support	103	A	+45.1%	+32
Traffic	7	▼	-30.0%	-3

487

GRAND TOTAL

The data reported reflect the case management system. The case types reported may not necessitate judicial involvement.

-33


-6.3%

^{*} Compared to same time period as previous year

^{**} Case Type Categories are defined in the 2017 Virginia Judicial Workload Assessment

Prince EdwardDistrict: 10 FIPS: 147

January 2025 thru March 2025 Filings (Compared to January 2024 thru March 2024)



Filings by Division & Code

Division	Case Type Description	Code	Summary	Change	% Change	Absolute Change
Adult	Show Cause	SC	43	A	+115.0%	+23
Aduit	Civil Support	VS	32	▼	-27.3%	-12
	Misdemeanor	CM	25	A	+25.0%	+5
	Other	ОТ	22	A	+4.8%	+1
	Family Abuse - Protective Order	FP	11	▼	-15.4%	-2
	Felony	CF	8	A	+14.3%	+1
	Capias	CA	3	▼	-70.0%	-7
	Return of Desposit (Bondsman)	RD	1	A	-	+1
	Motion - Protective Order	MP	0	▼	-100.0%	-2
	Total		145	A	5.8%	+8
Juvenile	Custody Visitation	CV	61	▼	-16.4%	-12
Juvernie	Misdemeanor	DM	18	A	+12.5%	+2
	Traffic	Т	12	A	+33.3%	+3
	Felony	DF	6	A	+500.0%	+5
	Abuse and Neglect	AN	4	A	+300.0%	+3
	Truancy	TR	4	A	+100.0%	+2
	Motion - Protective Order	MP	3	A	+200.0%	+2
	Non-Family Abuse Protective Order	AP	3	A	-	+3
	Paternity	PT	3	▼	-62.5%	-5
	Temporary Detention Order	TD	3	A	+50.0%	+1
	Child In Need of Services	CS	2	A	+100.0%	+1
	Capias	CA	1	\leftrightarrow		-
	Civil Violation	CI	1	A	-	+1
	Emergency Custody Order	EC	1	\leftrightarrow		-
	Relief of Custody	CR	1	A	-	+1
	Foster Care Review	FC	0	▼	-100.0%	-1
	Show Cause	SC	0	▼	-100.0%	-1
	Total		123	A	4.2%	+5
	GRAND TOTAL		268	A	5.1%	+13

Category	Summary	Change	% Change	Absolute Change
Adult Criminal	56	A	+43.6%	+17
Child Dependency	5	A	+150.0%	+3
Child in Need of Services/Supervision	6	A	+100.0%	+3
Custody and Visitation	64	▼	-21.0%	-17
Delinquency	25	A	+31.6%	+6
New to Workload Study	1	A	-	+1
Other	27	A	+12.5%	+3
Protective Orders	17	A	+6.3%	+1
Support	55	▼	-11.3%	-7
Traffic	12	A	+33.3%	+3
GRAND TOTAL	268	A	5.1%	+13

^{*} Compared to same time period as previous year

^{**} Case Type Categories are defined in the 2017 Virginia Judicial Workload Assessment

The data reported reflect the case management system. The case types reported may not necessitate judicial involvement.

January 2025 thru March 2025 Filings (Compared to January 2024 thru March 2024)

Amelia
District: 11 FIPS: 007

2025 Overall GRAND TOTAL Distribution of Caseload Change* Percentage (%) of Caseload 2025 <u>2024</u> +63 50% Adult Adult 275 137 41.2% 🔺 +40 45.8% 49.8% 29.7% Juvenile 50% 20.0% +23 54.2% 50.2% 138 Juvenile **GRAND TOTAL** 2025 | 275 100% 29.7% 🔺 +63 **GRAND TOTAL** 100% 100% 2024

Filings by Division & Code

Show Cause						
Civil Support	% Change	Change	Summary	Code	Case Type Description	Division
Misdemeanor	+280.0%	A	38	SC	Show Cause	Adult
Other		\leftrightarrow	27	VS	Civil Support	Adult
Capias	-40.0%	▼	18	CM	Misdemeanor	
Family Abuse - Protective Order	+6.7%	A	16	ОТ	Other	
Felony	+225.0%	A	13	CA	Capias	
Non-Family Abuse Protective Order AP A	+80.0%	A	9	FP	Family Abuse - Protective Order	
Motion - Protective Order Remand Support RS	+200.0%	A	9	CF	Felony	
Remand Support RS	+300.0%	A	4	AP	Non-Family Abuse Protective Order	
Total		\Leftrightarrow	2	MP	Motion - Protective Order	
Custody Visitation	-	A	1	RS	Remand Support	
Show Cause SC 51	41.2%	A	137		Total	
Misdemeanor	+31.9%	A	62	CV	Custody Visitation	luvenile
Abuse and Neglect Felony DF 3 V-40.0% Non-Family Abuse Protective Order Remand Custody RC Truancy Traffic T 1 Voluntary Continuing Services and Support Agreen VA Child In Need of Services CS D Foster Care Review FC Initial Foster Care IF D Special Immigrant Juvenile Status Status Telony Traffic T T T T T T T T T T T T T T T T T T T	+75.9%	A	51	SC	Show Cause	Juvernie
Felony	+66.7%	A	10	DM	Misdemeanor	
Non-Family Abuse Protective Order Remand Custody RC 2 Truancy Traffic T T Voluntary Continuing Services and Support Agreem VA Child In Need of Services CS Toster Care Review FC Initial Foster Care Special Immigrant Juvenile Status Status Terminate Parental Rights A - 2 - 86.7% Traffic T 1	-	A	4	AN	Abuse and Neglect	
Remand Custody RC 2 → Truancy TR 2 ▼ -86.7% Traffic T 1 → Voluntary Continuing Services and Support Agreen VA 1 ▲ - Child In Need of Services CS 0 ▼ -100.0% Foster Care Review FC 0 ▼ -100.0% Initial Foster Care IF 0 ▼ -100.0% Special Immigrant Juvenile Status SI 0 ▼ -100.0% Status ST 0 ▼ -100.0% Terminate Parental Rights TP 0 ▼ -100.0%	-40.0%	▼	3	DF		
Truancy TR 2 ▼ -86.7% Traffic T 1 → Voluntary Continuing Services and Support Agreen VA 1 ▲ - Child In Need of Services CS 0 ▼ -100.0% Foster Care Review FC 0 ▼ -100.0% Initial Foster Care IF 0 ▼ -100.0% Special Immigrant Juvenile Status SI 0 ▼ -100.0% Status ST 0 ▼ -100.0% Terminate Parental Rights TP 0 ▼ -100.0%	-	A	2	AP		
Traffic T 1		\leftrightarrow	2	RC	Remand Custody	
Voluntary Continuing Services and Support Agreen VA Child In Need of Services CS 0 ✓ -100.0% Foster Care Review FC 0 ✓ -100.0% Initial Foster Care IF 0 ✓ -100.0% Special Immigrant Juvenile Status SI 0 ✓ -100.0% Status Terminate Parental Rights TP 0 ✓ -100.0%	-86.7%	▼	2	TR	Truancy	
Child In Need of Services CS 0 ▼ -100.0% Foster Care Review FC 0 ▼ -100.0% Initial Foster Care IF 0 ▼ -100.0% Special Immigrant Juvenile Status SI 0 ▼ -100.0% Status ST 0 ▼ -100.0% Terminate Parental Rights TP 0 ▼ -100.0%		\Leftrightarrow	1			
Foster Care Review FC 0 ▼ -100.0% Initial Foster Care IF 0 ▼ -100.0% Special Immigrant Juvenile Status SI 0 ▼ -100.0% Status ST 0 ▼ -100.0% Terminate Parental Rights TP 0 ▼ -100.0%	-	A	1	rt Agreen VA	Voluntary Continuing Services and Suppor	
Initial Foster Care IF 0 ▼ -100.0% Special Immigrant Juvenile Status SI 0 ▼ -100.0% Status ST 0 ▼ -100.0% Terminate Parental Rights TP 0 ▼ -100.0%	-100.0%	▼	0	CS	Child In Need of Services	
Special Immigrant Juvenile StatusSI0▼-100.0%StatusST0▼-100.0%Terminate Parental RightsTP0▼-100.0%	-100.0%	▼	0	FC	Foster Care Review	
Status ST 0 ▼ -100.0% Terminate Parental Rights TP 0 ▼ -100.0%	-100.0%	▼	0	IF	Initial Foster Care	
Terminate Parental Rights TP 0 ▼ -100.0%	-100.0%	▼	0	SI	Special Immigrant Juvenile Status	
	-100.0%	▼	0	ST	Status	
Total 138 ▲ 20.0%	-100.0%	▼	0	TP	Terminate Parental Rights	
	20.0%	A	138		Total	
GRAND TOTAL 275 ▲ 29.7%	29.7%	A	275		GRAND TOTAL	
		+280.0% -40.0% +6.7% +225.0% +80.0% +200.0% +300.0% -41.2% +31.9% +75.9% +66.7%	▲ +280.0%	38	SC 38	Show Cause

Category	Summary	Change	% Change	Absolute Change
Adult Criminal	62	A	+37.8%	+17
Child Dependency	5	A	-16.7%	-1
Child in Need of Services/Supervision	2	▼	-87.5%	-14
Custody and Visitation	62	A	+31.9%	+15
Delinquency	64	A	+60.0%	+24
Juvenile Miscellaneous	0	▼	-100.0%	-1
New to Workload Study	0	▼	-100.0%	-2
Other	19	A	+11.8%	+2
Protective Orders	17	A	+112.5%	+9
Support	43	A	+48.3%	+14
Traffic	1	\leftrightarrow		0
GRAND TOTAL	275	A	29.7%	+63

^{*} Compared to same time period as previous year

^{**} Case Type Categories are defined in the 2017 Virginia Judicial Workload Assessment

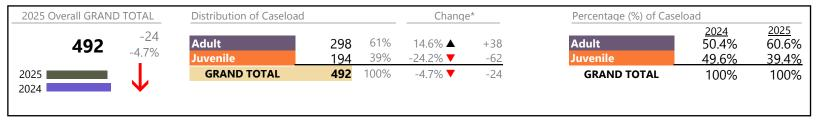
January 2025 thru March 2025 Filings (Compared to January 2024 thru March 2024)

Amelia
District: 11 FIPS: 007

Dinwiddie

January 2025 thru March 2025 Filings (Compared to January 2024 thru March 2024)

District: 11 FIPS: 053



Filings by Division & Code

Division	Case Type Description	Code	Summary	Change	% Change	Absolute Change
Adult	Show Cause	SC	72	A	+100.0%	+36
Adult	Misdemeanor	CM	64	A	+33.3%	+16
	Other	ОТ	55	A	+31.0%	+13
	Civil Support	VS	54	\leftrightarrow		-
	Family Abuse - Protective Order	FP	18	A	+80.0%	+8
	Felony	CF	18	▼	-63.3%	-31
	Capias	CA	17	A	-5.6%	-1
	Motion - Protective Order	MP	0	▼	-100.0%	-2
	Non-Family Abuse Protective Order	AP	0	▼	-100.0%	-1
	Total		298	A	14.6%	+38
Juvenile	Custody Visitation	CV	118	▼	-20.3%	-30
Juvenne	Traffic	Т	21	A	+50.0%	+7
	Show Cause	SC	13	A	+550.0%	+11
	Misdemeanor	DM	11	▼	-83.3%	-55
	Abuse and Neglect	AN	8	A	+166.7%	+5
	Child In Need of Services	CS	6	A	+500.0%	+5
	Felony	DF	4	\leftrightarrow		-
	Permanency Planning	PH	4	A	+33.3%	+1
	Foster Care Review	FC	2	▼	-75.0%	-6
	Initial Foster Care	IF	2	A	-	+2
	Truancy	TR	2	A	-	+2
	Status	ST	1	A	-	+1
	Temporary Detention Order	TD	1	▼	-50.0%	-1
	Terminate Parental Rights	TP	1	A	-	+1
	Capias	CA	0	▼	-100.0%	-1
	Emergency Custody Order	EC	0	▼	-100.0%	-2
	Paternity	PT	0	▼	-100.0%	-2
	Total		194	▼	-24.2%	-62
	GRAND TOTAL		492	▼	-4.7%	-24

Category	Summary	Change	% Change	Absolute Change
Adult Criminal	140	A	+5.3%	+7
Child Dependency	17	A	+21.4%	+3
Child in Need of Services/Supervision	8	A	+700.0%	+7
Custody and Visitation	118	▼	-21.3%	-32
Delinquency	28	A	-61.6%	-45
Juvenile Miscellaneous	1	A	-	+1
Other	56	A	+21.7%	+10
Protective Orders	18	▼	+38.5%	+5
Support	85	A	+18.1%	+13
Traffic	21	A	+50.0%	+7
GRAND TOTAL	492	▼	-4.7%	-24


^{*} Compared to same time period as previous year

^{**} Case Type Categories are defined in the 2017 Virginia Judicial Workload Assessment

January 2025 thru March 2025 Filings (Compared to January 2024 thru March 2024)

District: 11 FIPS: 135

Nottoway



Filings by Division & Code

Division	Case Type Description	Code	Summary	Change	% Change	Absolute Change
Adult	Misdemeanor	CM	28	A	+21.7%	+5
Aduit	Show Cause	SC	28	A	-6.7%	-2
	Other	OT	23	A	+35.3%	+6
	Civil Support	VS	18	▼	-14.3%	-3
	Capias	CA	10	▼	-23.1%	-3
	Family Abuse - Protective Order	FP	10	A	+25.0%	+2
	Felony	CF	9	A	+125.0%	+5
	Motion - Protective Order	MP	3	\leftrightarrow		-
	Protective Order	PC	2	A	+100.0%	+1
	Violation of Protective Order	PV	2	▼	-33.3%	-1
	Non-Family Abuse Protective Order	AP	0	▼	-100.0%	-2
	Total		133	A	6.4%	+8
Juvenile	Custody Visitation	CV	61	A	+64.9%	+24
Javenne	Show Cause	SC	16	A	+128.6%	+9
	Abuse and Neglect	AN	8	A	+60.0%	+3
	Misdemeanor	DM	8	▼	-61.9%	-13
	Truancy	TR	8	\leftrightarrow		-
	Traffic	T	7	A	+600.0%	+6
	Felony	DF	5	\leftrightarrow		-
	Status	ST	4	A	-	+4
	Paternity	PT	2	A	-	+2
	Child In Need of Services	CS	1	▼	-50.0%	-1
	Non-Family Abuse Protective Order	AP	1	\leftrightarrow		-
	Special Immigrant Juvenile Status	SI	1	A	-	+1
	Temporary Detention Order	TD	1	\leftrightarrow		-
	Motion - Protective Order	MP	0	▼	-100.0%	-4
	Other	OT	0	▼	-100.0%	-1
	Voluntary Continuing Services and Suppo	rt Agreen VA	0	▼	-100.0%	-2
	Total		123	A	29.5%	+28
	GRAND TOTAL		256		16.4%	+36

Category Summary Change Absort Adult Criminal 62 ▲ +3.3% Child Dependency 8 ▼ +14.3% Child in Need of Services/Supervision 9 ▼ -10.0% Custody and Visitation 63 ▲ +70.3% Delinquency 29 ▲ -12.1% Juvenile Miscellaneous 4 ▲ - New to Workload Study 1 ▲ - Other 24 ▲ +26.3% Protective Orders 14 ▼ -22.2% Support 35 ▲ Traffic 7 ▲ +600.0%					
Child Dependency 8 ▼ +14.3% Child in Need of Services/Supervision 9 ▼ -10.0% Custody and Visitation 63 ▲ +70.3% Delinquency 29 ▲ -12.1% Juvenile Miscellaneous 4 ▲ - New to Workload Study 1 ▲ - Other 24 ▲ +26.3% Protective Orders 14 ▼ -22.2% Support 35 ▲ +600.0% Traffic 7 ▲ +600.0%	Category	Summary	Change	% Change	Absolute Change
Child in Need of Services/Supervision 9 ▼ -10.0% Custody and Visitation 63 ▲ +70.3% Delinquency 29 ▲ -12.1% Juvenile Miscellaneous 4 ▲ - New to Workload Study 1 ▲ - Other 24 ▲ +26.3% Protective Orders 14 ▼ -22.2% Support 35 ▲ +600.0% Traffic 7 ▲ +600.0%	Adult Criminal	62	A	+3.3%	+2
Custody and Visitation 63 ▲ +70.3% Delinquency 29 ▲ -12.1% Juvenile Miscellaneous 4 ▲ - New to Workload Study 1 ▲ - Other 24 ▲ +26.3% Protective Orders 14 ▼ -22.2% Support 35 ▲ Traffic 7 ▲ +600.0%	Child Dependency	8	▼	+14.3%	+1
Delinquency 29 ▲ -12.1% Juvenile Miscellaneous 4 ▲ - New to Workload Study 1 ▲ Other 24 ▲ +26.3% Protective Orders 14 ▼ -22.2% Support 35 ▲ Traffic 7 ▲ +600.0%	Child in Need of Services/Supervision	9	▼	-10.0%	-1
Juvenile Miscellaneous 4 ▲ - New to Workload Study 1 ▲ - Other 24 ▲ +26.3% Protective Orders 14 ▼ -22.2% Support 35 ▲ +600.0% Traffic 7 ▲ +600.0%	Custody and Visitation	63	A	+70.3%	+26
New to Workload Study 1 ▲ - Other 24 ▲ +26.3% Protective Orders 14 ▼ -22.2% Support 35 △ Traffic 7 ▲ +600.0%	Delinquency	29	A	-12.1%	-4
Other 24 ▲ +26.3% Protective Orders 14 ▼ -22.2% Support 35 ▲ Traffic 7 ▲ +600.0%	Juvenile Miscellaneous	4	A	-	+4
Protective Orders 14 ▼ -22.2% Support 35 ▲ Traffic 7 ▲ +600.0%	New to Workload Study	1	A	-	+1
Support 35 ▲ Traffic 7 ▲ +600.0%	Other	24	A	+26.3%	+5
Traffic 7 ▲ +600.0%	Protective Orders	14	▼	-22.2%	-4
	Support	35	A		0
GRAND TOTAL 256 ▲ 16.4%		7	A	+600.0%	+6
	GRAND TOTAL	256	A	16.4%	+36

^{*} Compared to same time period as previous year

^{**} Case Type Categories are defined in the 2017 Virginia Judicial Workload Assessment

The data reported reflect the case management system. The case types reported may not necessitate judicial involvement.

January 2025 thru March 2025 Filings (Compared to January 2024 thru March 2024)


NottowayDistrict: 11 FIPS: 135

^{*} Compared to same time period as previous year

Petersburg

January 2025 thru March 2025 Filings (Compared to January 2024 thru March 2024)

District: 11 FIPS: 730



Filings by Division & Code

Division	Case Type Description	Code	S	Change	0/ Change	Absolute Chr.
			Summary	Change	% Change	Absolute Change
Adult	Misdemeanor	CM	177		+17.2%	+26
	Civil Support	VS	116	<u> </u>	+41.5%	+34
	Other	OT	106	V	-28.4%	-42
	Capias	CA	58	A	+70.6%	+24
	Felony	CF	52	A	+67.7%	+21
	Show Cause	SC	37	▼	-26.0%	-13
	Family Abuse - Protective Order	FP	27	A	+8.0%	+2
	Bond Forfeiture	BF	4	A	+100.0%	+2
	Motion - Protective Order	MP	2	▼	-33.3%	-1
	Non-Family Abuse Protective Order	AP	2	A	-	+2
	Violation of Protective Order	PV	1	▼	-75.0%	-3
	Total		582	A	9.8%	+52
Juvenile	Custody Visitation	CV	175	A	+32.6%	+43
Javenne	Mental Commitment	MC	37	A	+23.3%	+7
	Misdemeanor	DM	21	A	+61.5%	+8
	Traffic	T	14	A	+250.0%	+10
	Felony	DF	13	A	+30.0%	+3
	Abuse and Neglect	AN	11	A	+450.0%	+9
	Permanency Planning	PH	8	▼	-20.0%	-2
	Foster Care Review	FC	5	A	+400.0%	+4
	Initial Foster Care	IF	5	A	+400.0%	+4
	Paternity	PT	5	A	+150.0%	+3
	Temporary Detention Order	TD	5	A	+66.7%	+2
	Truancy	TR	4	A	+100.0%	+2
	Child In Need of Services	CS	2	A	-	+2
	Emergency Custody Order	EC	2	\Leftrightarrow		-
	Show Cause	SC	2	▼	-60.0%	-3
	Terminate Parental Rights	TP	2	A	-	+2
	Capias	CA	1	_	_	+1
	Emancipation	EP	1	\Leftrightarrow		_
	Voluntary Continuing Services and Suppor		1	▼	-50.0%	-1
	Non-Family Abuse Protective Order	AP	0	. ·	-100.0%	-1
	Other	OT	0	. · · · · · · · · · · · · · · · · · · ·	-100.0%	-1
	Special Immigrant Juvenile Status	SI	0	<u> </u>	-100.0%	-3
	Status	ST	0	Ť	-100.0%	-4
	Total	31	314	<u> </u>	37.1%	+85
	GRAND TOTAL		896	A	18.1%	+137

Category	Summary	Change	% Change	Absolute Change
Adult Criminal	301	A	+26.5%	+63
Child Dependency	32	A	+100.0%	+16
Child in Need of Services/Supervision	6	A	+200.0%	+4
Custody and Visitation	180	A	+34.3%	+46
Delinquency	37	A	+32.1%	+9
Juvenile Miscellaneous	1	▼	-80.0%	-4
New to Workload Study	0	▼	-100.0%	-3

^{*} Compared to same time period as previous year

^{**} Case Type Categories are defined in the 2017 Virginia Judicial Workload Assessment

The data reported reflect the case management system. The case types reported may not necessitate judicial involvement.

CPSS - JCMS CASELOAD STATISTICS OF THE JUVENILE & DOMESTIC RELATIONS DISTRICT COURTS	
January 2025 thru March 2025 Filings (Compared to January 2024 thru March 2024)	

Pet	ersburg
District: 11	_

Other	150	•	-18.5%	-34
Protective Orders	31	A	+6.9%	+2
Support	144	A	+24.1%	+28
Traffic	14	A	+250.0%	+10
GRAND TOTAL	896	A	18.1%	+137

The data reported reflect the case management system. The case types reported may not necessitate judicial involvement.


^{*} Compared to same time period as previous year

^{**} Case Type Categories are defined in the 2017 Virginia Judicial Workload Assessment

Powhatan

January 2025 thru March 2025 Filings (Compared to January 2024 thru March 2024)

District: 11 FIPS: 145



Filings by Division & Code

Division	Case Type Description	Code	Summary	Change	% Change	Absolute Change
Adult	Show Cause	SC	21	▼	-41.7%	-15
Aduit	Misdemeanor	CM	20	A	+33.3%	+5
	Civil Support	VS	19	▼	-38.7%	-12
	Other	ОТ	13	▼	-31.6%	-6
	Capias	CA	12	A	+300.0%	+9
	Family Abuse - Protective Order	FP	7	▼	-12.5%	-1
	Felony	CF	4	▼	-55.6%	-5
	Motion - Protective Order	MP	1	▼	-66.7%	-2
	Non-Family Abuse Protective Order	AP	0	▼	-100.0%	-3
	Remand Support	RS	0	▼	-100.0%	-4
	Total		97	▼	-26.0%	-34
Juvenile	Custody Visitation	CV	57	▼	-25.0%	-19
Juvernie	Misdemeanor	DM	20	A	+300.0%	+15
	Traffic	Т	7	A	+16.7%	+1
	Abuse and Neglect	AN	5	A	+400.0%	+4
	Initial Foster Care	IF	4	A	-	+4
	Child In Need of Services	CS	3	A	+50.0%	+1
	Non-Family Abuse Protective Order	AP	2	A	-	+2
	Permanency Planning	PH	2	A	+100.0%	+1
	Show Cause	SC	2	▼	-71.4%	-5
	Truancy	TR	2	▼	-50.0%	-2
	Felony	DF	1	\leftrightarrow		-
	Other	ОТ	1	\leftrightarrow		-
	Paternity	PT	1	A	-	+1
	Voluntary Continuing Services and Support	Agreen VA	1	\leftrightarrow		-
	Civil Violation	CI	0	▼	-100.0%	-2
	Remand Custody	RC	0	▼	-100.0%	-1
	Remand Visitation	RV	0	▼	-100.0%	-1
	Total		108	▼	-0.9%	-1
	GRAND TOTAL		205	▼	-14.6%	-35

Category	Summary	Change	% Change	Absolute Change
Adult Criminal	40	A	-20.0%	-10
Child Dependency	12	A	+300.0%	+9
Child in Need of Services/Supervision	5	\leftrightarrow	-16.7%	-1
Custody and Visitation	58	_	-23.7%	-18
Delinquency	23	A	+76.9%	+10
New to Workload Study	0	▼	-100.0%	-2
Other	14	▼	-46.2%	-12
Protective Orders	10	A	-28.6%	-4
Support	36	▼	-18.2%	-8
Traffic	7	A	+16.7%	+1
GRAND TOTAL	205	▼	-14.6%	-35

^{*} Compared to same time period as previous year

^{**} Case Type Categories are defined in the 2017 Virginia Judicial Workload Assessment

The data reported reflect the case management system. The case types reported may not necessitate judicial involvement.

Powhatan

District: 11 FIPS: 145


January 2025 thru March 2025 Filings (Compared to January 2024 thru March 2024)

^{*} Compared to same time period as previous year

Chesterfield

January 2025 thru March 2025 Filings (Compared to January 2024 thru March 2024)

District: 12 FIPS: 041



Filings by Division & Code

Division	Case Type Description	Code	Summary	Change	% Change	Absolute Change
Adult	Civil Support	VS	628	▼	-5.3%	-3!
Addit	Show Cause	SC	533	A	+22.0%	+90
	Misdemeanor	CM	513	A	+2.6%	+13
	Other	OT	304	A	-7.6%	-2!
	Family Abuse - Protective Order	FP	197	▼	-1.5%	-3
	Capias	CA	119	A	-7.8%	-1(
	Felony	CF	113	▼	-16.3%	-22
	Motion - Protective Order	MP	36	A	+50.0%	+12
	Violation of Protective Order	PV	30	A	+114.3%	+16
	Remand Support	RS	29	▼	-29.3%	-12
	Non-Family Abuse Protective Order	AP	9	A	+28.6%	+2
	Bond Forfeiture	BF	1	A	-	+1
	Restricted License for Non-Support	SL	1	A	_	+1
	Total		2,513	A	1.4%	+34
luvenile	Custody Visitation	CV	1,502	▼	-8.2%	-135
aveille	Misdemeanor	DM	360	A	+21.2%	+63
	Traffic	Т	130	A	+11.1%	+13
	Felony	DF	119	A	+4.4%	+5
	Remand Visitation	RV	63	▼	-14.9%	-11
	Remand Custody	RC	61	▼	-18.7%	-14
	Special Immigrant Juvenile Status	SI	42	▼	-12.5%	-6
	Status	ST	24	_	-4.0%	-1
	Permanency Planning	PH	22	A	+22.2%	+4
	Paternity	PT	20	A	+17.6%	+3
	Foster Care Review	FC	19	A	+35.7%	+5
	Child In Need of Services	CS	16	A	+77.8%	+ 7
	Non-Family Abuse Protective Order	AP	12	A	+9.1%	+1
	Initial Foster Care	IF	9	A	+28.6%	+2
	Show Cause	SC	7	A	-12.5%	-1
	Truancy	TR	7	▼	-22.2%	-2
	Relief of Custody	CR	6	A	+200.0%	+4
	Abuse and Neglect	AN	4	▼	-75.0%	-12
	Family Abuse - Protective Order	FP	3	A	+200.0%	+2
	Voluntary Continuing Services and Suppor	t Agreen VA	3	A	+50.0%	+1
	Motion - Protective Order	MP	2	A	-	+2
	Temporary Detention Order	TD	2	▼	-77.8%	- 7
	Terminate Parental Rights	TP	2	▼	-90.9%	-20
	Juvenile Support	JS	1	A	-	+1
	Civil Violation	CI	0	▼	-100.0%	-5
	Emergency Custody Order	EC	0	▼	-100.0%	-5
	Total		2,436	▼	-4.2%	-106
	GRAND TOTAL		4,949	▼	-1.4%	-72

Category	Summary	Change	% Change	Absolute Change
Adult Criminal	1,023	_	-2.2%	-23
Child Dependency	65	A	-19.8%	-16

^{*} Compared to same time period as previous year

^{**} Case Type Categories are defined in the 2017 Virginia Judicial Workload Assessment

The data reported reflect the case management system. The case types reported may not necessitate judicial involvement.

CPSS - JCMS CASELOAD STATISTICS OF THE JUVENILE & DOMESTIC RELATIONS DISTRICT COURTS January 2025 thru March 2025 Filings (Compared to January 2024 thru March 2024)

ChesterfieldDistrict: 12 FIPS: 041

Child in Need of Services/Supervision	24	A	+33.3%	+6
Custody and Visitation	1,522	A	-8.0%	-132
Delinquency	485	A	+15.8%	+66
Juvenile Miscellaneous	24	A	-4.0%	-1
New to Workload Study	42	▼	-20.8%	-11
Other	459	▼	-13.9%	-74
Protective Orders	259	A	+6.6%	+16
Support	916	A	+10.1%	+84
Traffic	130	A	+11.1%	+13
GRAND TOTAL	4,949	▼	-1.4%	-72

The data reported reflect the case management system. The case types reported may not necessitate judicial involvement.

^{*} Compared to same time period as previous year

 $^{^{\}star\star}$ Case Type Categories are defined in the 2017 Virginia Judicial Workload Assessment

January 2025 thru March 2025 Filings (Compared to January 2024 thru March 2024)

Colonial Heights
District: 12 FIPS: 570

2025 Overall GRAND TOTAL Distribution of Caseload Change* Percentage (%) of Caseload <u>2024</u> 55.2% 2025 Adult 56% +7 55.8% 319 Adult 178 4.1% ▲ 2.9% 1.4% ▲ 44% Juvenile 141 +2 Juvenile 44.8% 44.2% 319 **GRAND TOTAL** 2025 **GRAND TOTAL** 100% 2.9% 🔺 +9 100% 100% 2024

Filings by Division & Code

Division	Case Type Description	Code	Summary	Change	% Change	Absolute Change
Adult	Misdemeanor	CM	44	A	+18.9%	+7
	Show Cause	SC	27	A	+8.0%	+2
	Civil Support	VS	24	▼	-7.7%	-2
	Other	OT	21	▼	-41.7%	-15
	Capias	CA	18	A	+50.0%	+6
	Family Abuse - Protective Order	FP	18	\leftrightarrow		-
	Felony	CF	18	A	+20.0%	+3
	Motion - Protective Order	MP	4	A	+100.0%	+2
	Emergency Custody Order	EC	3	A	-	+3
	Non-Family Abuse Protective Order	AP	1	A	-	+1
	Total		178	A	4.1%	+7
Juvenile	Custody Visitation	CV	86	A	+4.9%	+4
Juvenne	Misdemeanor	DM	14	▼	-6.7%	-1
	Initial Foster Care	IF	8	A	-	+8
	Show Cause	SC	7	A	_	+7
	Permanency Planning	PH	4	\leftrightarrow		-
	Remand Custody	RC	4	A	-	+4
	Remand Visitation	RV	4	A	-	+4
	Abuse and Neglect	AN	3	A	-	+3
	Foster Care Review	FC	2	A	+100.0%	+1
	Non-Family Abuse Protective Order	AP	2	A	-	+2
	Traffic	T	2	▼	-77.8%	-7
	Truancy	TR	2	▼	-66.7%	-4
	Emergency Custody Order	EC	1	\leftrightarrow		-
	Paternity	PT	1	A	-	+1
	Temporary Detention Order	TD	1	A	-	+1
	Felony	DF	0	▼	-100.0%	-2
	Status	ST	0	▼	-100.0%	-14
	Terminate Parental Rights	TP	00	▼	-100.0%	-5
	Total		141	A	1.4%	+2

Filings by Major Case Category**

GRAND TOTAL

Category	Summary	Change	% Change	Absolute Change
Adult Criminal	95	A	+23.4%	+18
Child Dependency	17	A	+70.0%	+7
Child in Need of Services/Supervision	8	A	+33.3%	+2
Custody and Visitation	87	A	+6.1%	+5
Delinquency	15	A	-11.8%	-2
Juvenile Miscellaneous	0	▼	-100.0%	-14
Other	34	A	-8.1%	-3
Protective Orders	25	A	+25.0%	+5
Support	36	▼	-5.3%	-2
Traffic	2	▼	-77.8%	-7
GRAND TOTAL	319	A	2.9%	+9

319

2.9%

^{*} Compared to same time period as previous year

^{**} Case Type Categories are defined in the 2017 Virginia Judicial Workload Assessment

The data reported reflect the case management system. The case types reported may not necessitate judicial involvement.

January 2025 thru March 2025 Filings (Compared to January 2024 thru March 2024)

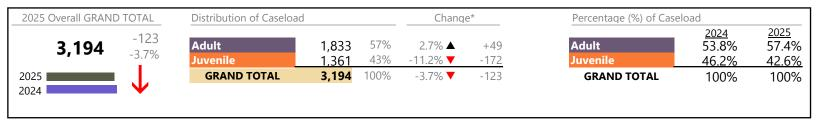
Colonial Heights
District: 12 FIPS: 570

^{*} Compared to same time period as previous year

Richmond

January 2025 thru March 2025 Filings (Compared to January 2024 thru March 2024)

District: 13 FIPS: 760



Filings by Division & Code

Division Ca	se Type Description	Code	Summary	Change	% Change	Absolute Change
Adult	her	ОТ	430	A	+8.0%	+32
Adult	isdemeanor	CM	413	A	+17.7%	+62
Sh	ow Cause	SC	331	▼	-5.2%	-18
Cir	vil Support	VS	214	▼	-22.5%	-62
Ca	pias	CA	186	A	+17.0%	+27
Fa	mily Abuse - Protective Order	FP	126	▼	-1.6%	-2
Fe	lony	CF	120	A	+18.8%	+19
M	otion - Protective Order	MP	6	\leftrightarrow		-
Vi	olation of Protective Order	PV	3	A	+50.0%	+1
	on-Family Abuse Protective Order	AP	2	▼	-83.3%	-10
Re	stricted License for Non-Support	SL	2	\leftrightarrow		-
	Total		1,833	A	2.7%	+49
Juvenile Cu	ıstody Visitation	CV	814	▼	-12.0%	-111
M'	isdemeanor	DM	102	▼	-26.1%	-36
	lony	DF	85	A	+10.4%	+8
	ternity	PT	55	A	+10.0%	+5
Sp	ecial Immigrant Juvenile Status	SI	54	A	+63.6%	+21
	ster Care Review	FC	53	\leftrightarrow		-
	rmanency Planning	PH	50	▼	-18.0%	-11
Abuse and Neglect Initial Foster Care Terminate Parental Rights		AN	27	▼	-18.2%	-6
		IF	23	A	+35.3%	+6
		TP	18	▼	-14.3%	-3
	mporary Detention Order	TD	17	▼	-10.5%	-2
	affic	T	14	▼	-57.6%	-19
	uancy	TR	14	A	+100.0%	+7
	low Cause	SC	10	A	+11.1%	+1
Ch	nild In Need of Services	CS	5	▼	-28.6%	-2
	atus	ST	4	▼	-66.7%	-8
	pluntary Continuing Services and Suppo	rt Agreen VA	4	▼	-20.0%	-1
	ental Commitment	MC	3	▼	-80.0%	-12
	on-Family Abuse Protective Order	AP	3	▼	-25.0%	-1
Relief of Custody Entrustment	-	CR	2	A	+100.0%	+1
		ET	1	A	-	+1
	mily Abuse - Protective Order	FP	1	▼	-66.7%	-2
	otion - Protective Order	MP	1	A	-	+1
	otective Order	PC	11	A	-	+1
Civil Violation Other Remand Custody	CI	0	▼	-100.0%	-1	
		ОТ	0	▼	-100.0%	-3
		RC	0	▼	-100.0%	-3
Re	emand Visitation	RV	0	▼	-100.0%	-3
	Total		1,361	▼	-11.2%	-172
	GRAND TOTAL		3,194	▼	-3.7%	-123

Category	Summary	Change	% Change	Absolute Change
Adult Criminal	808	A	+6.2%	+47
Child Dependency	178	A	-6.8%	-13

^{*} Compared to same time period as previous year

^{**} Case Type Categories are defined in the 2017 Virginia Judicial Workload Assessment

The data reported reflect the case management system. The case types reported may not necessitate judicial involvement.

January 2025 thru March 2025 Filings (Compared to January 2024 thru March 2024)

Richmond District: 13 FIPS: 760

Child in Need of Services/Supervision	19	A	+35.7%	+5
Custody and Visitation	869	▼	-10.9%	-106
Delinquency	198	A	-11.6%	-26
Juvenile Miscellaneous	4	▼	-66.7%	-8
New to Workload Study	54	▼	+58.8%	+20
Other	450	▼	+2.0%	+9
Protective Orders	139	A	-9.2%	-14
Support	461	A	-3.8%	-18
Traffic	14	▼	-57.6%	-19
GRAND TOTAL	3,194	▼	-3.7%	-123

^{*} Compared to same time period as previous year

 $^{^{\}star\star}$ Case Type Categories are defined in the 2017 Virginia Judicial Workload Assessment

January 2025 thru March 2025 Filings (Compared to January 2024 thru March 2024)

Henrico
District: 14 FIPS: 087

2025 Overall GRAND TOTAL Distribution of Caseload Change* Percentage (%) of Caseload <u>2024</u> 47.2% 2025 -990 50% 49.5% 4,359 Adult 2,158 -14.5% **▼** -365 Adult -18.5% -22.1% <u>▼</u> 50% -625 50.5% Juvenile 2,201 Juvenile 52.8% 2025 **GRAND TOTAL** 4,359 100% -18.5% **▼** -990 **GRAND TOTAL** 100% 100% 2024

Filings by Division & Code

Division	Case Type Description	Code	Summary	Change	% Change	Absolute Change
Adult	Show Cause	SC	585	A	+8.9%	+48
Adult	Civil Support	VS	447	▼	-31.7%	-207
	Misdemeanor	CM	332	▼	-16.6%	-66
	Other	OT	275	▼	-17.4%	-58
	Capias	CA	191	A	-10.7%	-23
	Family Abuse - Protective Order	FP	149	▼	-8.6%	-14
	Felony	CF	118	▼	-27.2%	-44
	Motion - Protective Order	MP	31	A	+19.2%	+5
	Non-Family Abuse Protective Order	AP	12	A	+140.0%	+7
	Remand Support	RS	8	▼	-50.0%	-8
	Violation of Protective Order	PV	8	▼	-33.3%	-4
	Restricted License for Non-Support	SL	2	▼	-33.3%	-1
	Total		2,158	▼	-14.5%	-365
Juvenile	Custody Visitation	CV	1,313	▼	-33.0%	-648
Juvenne	Misdemeanor	DM	298	A	+2.1%	+6
	Felony	DF	132	A	+57.1%	+48
	Traffic	T	126	▼	-13.7%	-20
	Permanency Planning	PH	47	A	+34.3%	+12
	Foster Care Review	FC	39	A	+14.7%	+5
	Special Immigrant Juvenile Status	SI	36	▼	-14.3%	-6
	Show Cause	SC	34	A	+36.0%	+9
	Abuse and Neglect	AN	31	A	+19.2%	+5
	Paternity	PT	28	▼	-36.4%	-16
	Initial Foster Care	IF	17	▼	-37.0%	-10
	Terminate Parental Rights	TP	16	A	+166.7%	+10
	Child In Need of Services	CS	14	▼	-39.1%	-9
	Temporary Detention Order	TD	13	A	+44.4%	+4
	Status	ST	10	A	+11.1%	+1
	Non-Family Abuse Protective Order	AP	9	A	+12.5%	+1
	Relief of Custody	CR	7	A	+75.0%	+3
	Motion - Protective Order	MP	5	A	-	+5
	Truancy	TR	5	A	-	+5
	Remand Custody	RC	4	▼	-77.8%	-14
	Remand Visitation	RV	4	▼	-77.8%	-14
	Voluntary Continuing Services and Support	rt Agreen VA	4	A	+33.3%	+1
	Mental Commitment	MC	3	A	+200.0%	+2
	Capias	CA	2	▼	-50.0%	-2
	Emergency Custody Order	EC	2	\Leftrightarrow		-
	Child at Risk	RI	1	A	-	+1
	Family Abuse - Protective Order	FP	1	A	-	+1
	Civil Violation	CI	0	▼	-100.0%	-2
	Emancipation	EP	0	▼	-100.0%	-1
	Other	ОТ	0	▼	-100.0%	-2
	Total		2,201	▼	-22.1%	-625
	GRAND TOTAL		4,359	▼	-18.5%	-990

^{*} Compared to same time period as previous year

^{**} Case Type Categories are defined in the 2017 Virginia Judicial Workload Assessment

January 2025 thru March 2025 Filings (Compared to January 2024 thru March 2024)

Henrico
District: 14 FIPS: 087

Filings by Major Case Category**				
Category	Summary	Change	% Change	Absolute Change
Adult Criminal	777	▼	-16.9%	-158
Child Dependency	162	A	+20.0%	+27
Child in Need of Services/Supervision	19	A	-17.4%	-4
Custody and Visitation	1,341	▼	-33.1%	-664
Delinquency	466	A	+15.1%	+61
Juvenile Miscellaneous	10	\blacksquare		0
New to Workload Study	36	▼	-18.2%	-8
Other	309	▼	-22.6%	-90
Protective Orders	207	A	+2.5%	+5
Support	906	▼	-13.3%	-139
Traffic	126	▼	-13.7%	-20
GRAND TOTAL	4,359	▼	-18.5%	-990


^{*} Compared to same time period as previous year

^{**} Case Type Categories are defined in the 2017 Virginia Judicial Workload Assessment

Caroline

January 2025 thru March 2025 Filings (Compared to January 2024 thru March 2024)

District: 15 FIPS: 033



Filings by Division & Code

Division	Case Type Description	Code	Summary	Change	% Change	Absolute Change
Adult	Misdemeanor	CM	80	A	+48.1%	+20
Addit	Show Cause	SC	58	▼	+5.5%	+3
	Other	OT	53	A	+71.0%	+22
	Civil Support	VS	44	▼	-42.9%	-33
	Felony	CF	26	▼	-18.8%	-(
	Family Abuse - Protective Order	FP	24	▼	-25.0%	-8
	Capias	CA	16	A	-15.8%	-3
	Non-Family Abuse Protective Order	AP	6	A	+200.0%	+4
	Remand Support	RS	3	▼	-25.0%	-1
	Restricted License for Non-Support	SL	2	A	+100.0%	+1
	Violation of Protective Order	PV	2	\leftrightarrow		
	Motion - Protective Order	MP	1	▼	-66.7%	-2
	Violation Family Abuse Protective Order	PS	0		-100.0%	
	Total		315	A	0.6%	+2
Juvenile	Custody Visitation	CV	157	▼	-17.8%	-34
Javenne	Misdemeanor	DM	30	A	+328.6%	+23
	Traffic	T	23	A	+187.5%	+15
	Felony	DF	16	A	+300.0%	+12
	Non-Family Abuse Protective Order	AP	12	A	+500.0%	+10
	Paternity	PT	7	A	+600.0%	+6
	Truancy	TR	7	A	+40.0%	+2
	Foster Care Review	FC	4	A	+100.0%	+2
	Remand Custody	RC	4	A	-	+4
	Capias	CA	2	A	+100.0%	+1
	Other	OT	2	A	-	+2
	Remand Visitation	RV	2	A	-	+2
	Show Cause	SC	2	▼	-33.3%	-1
	Emergency Custody Order	EC	1	\leftrightarrow		
	Status	ST	1	\leftrightarrow		-
	Voluntary Continuing Services and Support	t Agreen VA	1	A	-	+1
	Child In Need of Services	CS	0	▼	-100.0%	-5
	Civil Violation	CI	0	▼	-100.0%	-2
	Special Immigrant Juvenile Status	SI	0	▼	-100.0%	-1
	Temporary Detention Order	TD	0	▼	-100.0%	-1
	Total		271	A	15.3%	+36
	GRAND TOTAL		586	A	6.9%	+38

Category	Summary	Change	% Change	Absolute Change
Adult Criminal	127	▼	+3.3%	+4
Child Dependency	5	A	+150.0%	+3
Child in Need of Services/Supervision	7	▼	-36.4%	-4
Custody and Visitation	164	A	-14.6%	-28
Delinquency	50	A	+257.1%	+36
Juvenile Miscellaneous	1	\leftrightarrow		0
New to Workload Study	0	▼	-100.0%	-3
•				

^{*} Compared to same time period as previous year

^{**} Case Type Categories are defined in the 2017 Virginia Judicial Workload Assessment

The data reported reflect the case management system. The case types reported may not necessitate judicial involvement.

CPSS - JCMS CASELOAD STATISTICS OF THE JUVENILE & DOMESTIC RELATIONS DISTRICT COUR
--

January 2025 thru March 2025 Filings (Compared to January 2024 thru March 2024)

Caroline
District: 15 FIPS: 033

Other	65	A	+75.7%	+28
Protective Orders	43	A	+10.3%	+4
Support	101	A	-14.4%	-17
Traffic	23	A	+187.5%	+15
GRAND TOTAL	586	A	6.9%	+38

^{*} Compared to same time period as previous year

^{**} Case Type Categories are defined in the 2017 Virginia Judicial Workload Assessment

January 2025 thru March 2025 Filings (Compared to January 2024 thru March 2024)

Essex District: 15 FIPS: 057

2025 Overall GRAND TOTAL Distribution of Caseload Change* Percentage (%) of Caseload 2025 <u>2024</u> +36 Adult 62.1% 66% 65.9% 176 Adult 116 33.3% ▲ +29 25.7% +7 34% 13.2% ▲ 37.9% Juvenile 60 Juvenile <u>34.1%</u> 2025 **GRAND TOTAL** 176 100% 25.7% 🔺 +36 **GRAND TOTAL** 100% 100% 2024

Filings by Division & Code

Division	Case Type Description	Code	Summary	Change	% Change	Absolute Change
A al. 14	Misdemeanor	CM	28	A	+7.7%	+2
Adult	Show Cause	SC	28	A	+211.1%	+19
	Other	ОТ	24	A	+26.3%	+5
	Civil Support	VS	11	▼	-26.7%	-4
	Felony	CF	11	A	+22.2%	+2
	Family Abuse - Protective Order	FP	8	A	+166.7%	+5
	Capias	CA	5	A	+150.0%	+3
	Motion - Protective Order	MP	1	▼	-66.7%	-2
	Non-Family Abuse Protective Order	AP	0	▼	-100.0%	-1
	Total		116	A	33.3%	+29
Juvenile	Custody Visitation	CV	30	A	+42.9%	+9
Juvernie	Traffic	T	11	A	+83.3%	+5
	Misdemeanor	DM	7	▼	-53.3%	-8
	Status	ST	4	A	+300.0%	+3
	Paternity	PT	2	A	-	+2
	Felony	DF	1	▼	-75.0%	-3
	Foster Care Review	FC	1	\leftrightarrow		-
	Non-Family Abuse Protective Order	AP	1	A	-	+1
	Permanency Planning	PH	1	\Leftrightarrow		-
	Show Cause	SC	1	\leftrightarrow		-
	Truancy	TR	1	A	-	+1
	Abuse and Neglect	AN	0	▼	-100.0%	-1
	Child In Need of Services	CS	0	▼	-100.0%	-1
	Mental Commitment	MC	0	▼	-100.0%	-1
	Total		60	A	13.2%	+7
	GRAND TOTAL		176	A	25.7%	+36

Category Summary Change Absolute Change Adult Criminal 68 ▲ +65.9% +27 Child Dependency 2 ▼ -33.3% -1 Child in Need of Services/Supervision 1 ▲ 0 Custody and Visitation 32 ▲ +52.4% +11 Delinquency 9 ▼ -55.0% -11 Juvenile Miscellaneous 4 ▲ +300.0% +3 Other 24 ▼ +20.0% +4 Protective Orders 10 ▲ +42.9% +3 Support 15 ▼ -25.0% -5 Traffic 11 ▲ +83.3% +5 GRAND TOTAL 176 ▲ 25.7% +36					
Child Dependency 2 ▼ -33.3% -1 Child in Need of Services/Supervision 1 ▲ 0 Custody and Visitation 32 ▲ +52.4% +11 Delinquency 9 ▼ -55.0% -11 Juvenile Miscellaneous 4 ▲ +300.0% +3 Other 24 ▼ +20.0% +4 Protective Orders 10 ▲ +42.9% +3 Support 15 ▼ -25.0% -5 Traffic 11 ▲ +83.3% +5	Category	Summary	Change	% Change	Absolute Change
Child in Need of Services/Supervision 1 ▲ 0 Custody and Visitation 32 ▲ +52.4% +11 Delinquency 9 ▼ -55.0% -11 Juvenile Miscellaneous 4 ▲ +300.0% +3 Other 24 ▼ +20.0% +4 Protective Orders 10 ▲ +42.9% +3 Support 15 ▼ -25.0% -5 Traffic 11 ▲ +83.3% +5	Adult Criminal	68	A	+65.9%	+27
Custody and Visitation 32 ▲ +52.4% +11 Delinquency 9 ▼ -55.0% -11 Juvenile Miscellaneous 4 ▲ +300.0% +3 Other 24 ▼ +20.0% +4 Protective Orders 10 ▲ +42.9% +3 Support 15 ▼ -25.0% -5 Traffic 11 ▲ +83.3% +5	Child Dependency	2	▼	-33.3%	-1
Delinquency 9 ▼ -55.0% -11 Juvenile Miscellaneous 4 ▲ +300.0% +3 Other 24 ▼ +20.0% +4 Protective Orders 10 ▲ +42.9% +3 Support 15 ▼ -25.0% -5 Traffic 11 ▲ +83.3% +5	Child in Need of Services/Supervision	1			0
Juvenile Miscellaneous 4 ▲ +300.0% +3 Other 24 ▼ +20.0% +4 Protective Orders 10 ▲ +42.9% +3 Support 15 ▼ -25.0% -5 Traffic 11 ▲ +83.3% +5	Custody and Visitation	32	A	+52.4%	+11
Other 24 ▼ +20.0% +4 Protective Orders 10 ▲ +42.9% +3 Support 15 ▼ -25.0% -5 Traffic 11 ▲ +83.3% +5	Delinquency	9	▼	-55.0%	-11
Protective Orders 10 ▲ +42.9% +3 Support 15 ▼ -25.0% -5 Traffic 11 ▲ +83.3% +5	Juvenile Miscellaneous	4	A	+300.0%	+3
Support 15 ▼ -25.0% -5 Traffic 11 ▲ +83.3% +5	Other	24	▼	+20.0%	+4
Traffic 11 ▲ +83.3% +5	Protective Orders	10	A	+42.9%	+3
	Support	15	▼	-25.0%	-5
<i>GRAND TOTAL</i> 176 ▲ 25.7% +36	Traffic	11	A	+83.3%	+5
	GRAND TOTAL	176	A	25.7%	+36


^{*} Compared to same time period as previous year

^{**} Case Type Categories are defined in the 2017 Virginia Judicial Workload Assessment

January 2025 thru March 2025 Filings (Compared to January 2024 thru March 2024)

Fredericksburg

District: 15 FIPS: 630



Filings by Division & Code

Division	Case Type Description	Code	Summary	Change	% Change	Absolute Change
Adult	Misdemeanor	CM	55	▼	-17.9%	-12
Addit	Other	OT	54	A	+10.2%	+5
	Civil Support	VS	53	A	+29.3%	+12
	Show Cause	SC	52	A	+108.0%	+27
	Family Abuse - Protective Order	FP	34	A	+47.8%	+11
	Capias	CA	20	A	+122.2%	+11
	Felony	CF	15	▼	-60.5%	-23
	Violation of Protective Order	PV	6	A	+50.0%	+2
	Motion - Protective Order	MP	3	A	+50.0%	+1
	Non-Family Abuse Protective Order	AP	1	▼	-66.7%	-2
	Restricted License for Non-Support	SL	1	A	-	+1
	Remand Support	RS	0		-100.0%	-1
	Total		294	A	12.2%	+32
Juvenile	Custody Visitation	CV	150	▼	-0.7%	-1
Juvenne	Misdemeanor	DM	29	▼	-45.3%	-24
	Terminate Parental Rights	TP	13	A	+550.0%	+11
	Felony	DF	10	▼	-47.4%	-9
	Initial Foster Care	IF	10	▼	-33.3%	-5
	Permanency Planning	PH	8	A	+60.0%	+3
	Abuse and Neglect	AN	7	▼	-46.2%	-6
	Mental Commitment	MC	7	▼	-30.0%	-3
	Special Immigrant Juvenile Status	SI	5	A	-	+5
	Foster Care Review	FC	4	▼	-71.4%	-10
	Paternity	PT	4	▼	-20.0%	-1
	Civil Violation	CI	3	\leftrightarrow		-
	Traffic	T	3	▼	-86.4%	-19
	Truancy	TR	3	A	+200.0%	+2
	Child In Need of Services	CS	2	▼	-33.3%	-1
	Status	ST	2	▼	-33.3%	-1
	Capias	CA	1	\leftrightarrow		-
	Emancipation	EP	1	A	-	+1
	Emergency Custody Order	EC	1	▼	-50.0%	-1
	Entrustment	ET	1	\leftrightarrow		-
	Show Cause	SC	1	A	-	+1
	Voluntary Continuing Services and Suppor	t Agreen VA	1	A	-	+1
	Non-Family Abuse Protective Order	AP	0	▼	-100.0%	-1
	Relief of Custody	CR	0	▼	-100.0%	-3
	Remand Custody	RC	0	▼	-100.0%	-1
	Remand Visitation	RV	0	▼	-100.0%	-1
	Temporary Detention Order	TD	0	▼	-100.0%	-2
	Total		266	▼	-19.6%	-65
	GRAND TOTAL		560	▼	-5.6%	-33

Category	Summary	Change	% Change	Absolute Change
Adult Criminal	128	A	-3.8%	-5
Child Dependency	44	A	-17.0%	-9

^{*} Compared to same time period as previous year

^{**} Case Type Categories are defined in the 2017 Virginia Judicial Workload Assessment

The data reported reflect the case management system. The case types reported may not necessitate judicial involvement.

January 2025 thru Warch 2025 Filings (Compared to January 2024 thru March 2024)		District: 15	FIPS: 630	
Child in Need of Services/Supervision	5	A	+25.0%	+1
Custody and Visitation	154	▼	-1.3%	-2
Delinquency	41	A	-43.8%	-32
Juvenile Miscellaneous	3			0
New to Workload Study	8	A	+166.7%	+5
Other	62	▼	-6.1%	-4
Protective Orders	38	▼	+31.0%	+9
Support	74	A	+45.1%	+23

3

560

CPSS - JCMS CASELOAD STATISTICS OF THE JUVENILE & DOMESTIC RELATIONS DISTRICT COURTS

GRAND TOTAL

The data reported reflect the case management system. The case types reported may not necessitate judicial involvement.

Traffic

Fredericksburg

-33

-86.4%

-5.6%


^{*} Compared to same time period as previous year

 $^{^{\}star\star}$ Case Type Categories are defined in the 2017 Virginia Judicial Workload Assessment

Hanover

January 2025 thru March 2025 Filings (Compared to January 2024 thru March 2024)

District: 15 FIPS: 085



Filings by Division & Code

Division	Case Type Description	Code	Summary	Change	% Change	Absolute Change
Adult	Misdemeanor	CM	136	A	+119.4%	+74
Adult	Show Cause	SC	130	A	+78.1%	+57
	Civil Support	VS	129	A	+18.3%	+20
	Other	OT	83	▼	+16.9%	+12
	Family Abuse - Protective Order	FP	58	A	+52.6%	+20
	Felony	CF	58	A	+123.1%	+32
	Capias	CA	25	A	+19.0%	+4
	Motion - Protective Order	MP	10	A	+233.3%	+7
	Non-Family Abuse Protective Order	AP	10	\leftrightarrow		-
	Remand Support	RS	10	A	-	+10
	Violation of Protective Order	PV	8	A	+166.7%	+5
	Protective Order	PC	1	A	-	+1
	Total		658	A	58.2%	+242
Juvenile	Custody Visitation	CV	357	A	+10.9%	+35
Juvenne	Misdemeanor	DM	92	A	+100.0%	+46
	Traffic	Т	35	▼	-12.5%	-5
	Felony	DF	33	A	+200.0%	+22
	Remand Custody	RC	17	A	-	+17
	Remand Visitation	RV	13	A	-	+13
	Paternity	PT	7	A	+75.0%	+3
	Show Cause	SC	7	A	-12.5%	-1
	Foster Care Review	FC	6	▼	-70.0%	-14
	Non-Family Abuse Protective Order	AP	6	\Leftrightarrow		-
	Permanency Planning	PH	6	▼	-33.3%	-3
	Status	ST	6	A	+200.0%	+4
	Abuse and Neglect	AN	5	A	-	+5
	Truancy	TR	4	A	+300.0%	+3
	Entrustment	ET	2	A	-	+2
	Other	ОТ	2	\leftrightarrow		-
	Terminate Parental Rights	TP	2	A	-	+2
	Voluntary Continuing Services and Support	rt Agreen VA	2	▼	-66.7%	-4
	Child In Need of Services	CS	1	▼	-66.7%	-2
	Mental Commitment	MC	1	A	-	+1
	Temporary Detention Order	TD	1	A	-	+1
	Capias	CA	0	▼	-100.0%	-3
	Emancipation	EP	0	▼	-100.0%	-1
	Initial Foster Care	IF	0	▼	-100.0%	-7
Total			605	A	23.2%	+114
<u> </u>						

Category	Summary	Change	% Change	Absolute Change
Adult Criminal	283	A	+119.4%	+154
Child Dependency	23	A	-45.2%	-19
Child in Need of Services/Supervision	6	A	+50.0%	+2
Custody and Visitation	364	A	+11.7%	+38
Delinquency	131	A	+92.6%	+63

^{*} Compared to same time period as previous year

^{**} Case Type Categories are defined in the 2017 Virginia Judicial Workload Assessment

The data reported reflect the case management system. The case types reported may not necessitate judicial involvement.

January 2025 thru March 2025 Filings (Compared to January 2024 thru March 2024)

H	Hanover
District: 15	FIPS: 085

Juvenile Miscellaneous	6	A	+100.0%	+3
Other	127	A	+74.0%	+54
Protective Orders	84	A	+47.4%	+27
Support	204	A	+23.6%	+39
Traffic	35	▼	-12.5%	-5
GRAND TOTAL	1,263	A	39.3%	+356

4/14/2025 10:37:33AM

^{*} Compared to same time period as previous year

 $^{^{\}star\star}$ Case Type Categories are defined in the 2017 Virginia Judicial Workload Assessment

January 2025 thru March 2025 Filings (Compared to January 2024 thru March 2024)

King GeorgeDistrict: 15 FIPS: 099



Filings by Division & Code

Timigs by Bivisio						
Division	Case Type Description	Code	Summary	Change	% Change	Absolute Change
Adult	Misdemeanor	CM	33	A	+22.2%	+6
Addit	Civil Support	VS	25	▼	-24.2%	-8
	Other	OT	25	A	+4.2%	+1
	Family Abuse - Protective Order	FP	18	A	+28.6%	+4
	Show Cause	SC	18	▼	-50.0%	-18
	Felony	CF	15	▼	-25.0%	-5
	Capias	CA	10	A	+150.0%	+6
	Motion - Protective Order	MP	2	▼	-33.3%	-1
	Remand Support	RS	2	▼	-33.3%	-1
	Non-Family Abuse Protective Order	AP	1	\leftrightarrow		-
	Restricted License for Non-Support	SL	1	A	-	+1
	Violation of Protective Order	PV	11	A	_	+1
	Total		151	▼	-8.5%	-14
Juvenile	Custody Visitation	CV	105	▼	-16.7%	-21
Javenne	Misdemeanor	DM	40	▼	-2.4%	-1
	Civil Violation	CI	7	A	+75.0%	+3
	Traffic	Т	6	▼	-62.5%	-10
	Abuse and Neglect	AN	5	▼	-44.4%	-4
	Child In Need of Services	CS	4	A	+100.0%	+2
	Felony	DF	4	▼	-50.0%	-4
	Permanency Planning	PH	3	▼	-25.0%	-1
	Voluntary Continuing Services and Support Agree	en VA	3	A	+50.0%	+1
	Remand Custody	RC	2	▼	-33.3%	-1
	Remand Visitation	RV	2	▼	-33.3%	-1
	Truancy	TR	2	▼	-77.8%	-7
	Foster Care Review	FC	1	A	-	+1
	Motion - Protective Order	MP	1	A	-	+1
	Non-Family Abuse Protective Order	AP	1	A	-	+1
	Other	OT	1	A	-	+1
	Paternity	PT	1	\Leftrightarrow		-
	Terminate Parental Rights	TP	1	\leftrightarrow		-
	Capias	CA	0	▼	-100.0%	-1
	Initial Foster Care	IF	0	▼	-100.0%	-2
	Special Immigrant Juvenile Status	SI	0	▼	-100.0%	-1
	Status	ST	0	▼	-100.0%	-5
	Status	0:				
	Total		189	▼	-20.6%	-49

Category	Summary	Change	% Change	Absolute Change
Adult Criminal	73	A	-9.9%	-8
Child Dependency	13	A	-27.8%	-5
Child in Need of Services/Supervision	6	A	-45.5%	-5
Custody and Visitation	106	▼	-16.5%	-21
Delinquency	44	▼	-12.0%	-6
Juvenile Miscellaneous	0	▼	-100.0%	-5
New to Workload Study	7	▼	+40.0%	+2

^{*} Compared to same time period as previous year

^{**} Case Type Categories are defined in the 2017 Virginia Judicial Workload Assessment

The data reported reflect the case management system. The case types reported may not necessitate judicial involvement.

CPSS - JCMS CASELOAD STATISTICS OF THE JUVENILE & DOMESTIC RELATIONS DISTRICT COURTS January 2025 thru March 2025 Filings (Compared to January 2024 thru March 2024)				George FIPS: 099
Othor	32		2.00/	1
Other			-3.0%	- 1
Protective Orders	23	A	+27.8%	+5
Support	30	_	-23.1%	-9
Traffic	6	▼	-62.5%	-10
GRAND TOTAL	340	▼	-15.6%	-63

The data reported reflect the case management system. The case types reported may not necessitate judicial involvement.

4/14/2025 10:37:33AM


^{*} Compared to same time period as previous year

^{**} Case Type Categories are defined in the 2017 Virginia Judicial Workload Assessment

Lancaster

January 2025 thru March 2025 Filings (Compared to January 2024 thru March 2024)

District: 15 FIPS: 103



Filings by Division & Code

Division	Case Type Description	Code	Summary	Change	% Change	Absolute Change
Adult	Misdemeanor	CM	21	A	+50.0%	+7
Aduit	Show Cause	SC	18	A	+12.5%	+2
	Other	OT	10	▼	-33.3%	-5
	Civil Support	VS	6	▼	-71.4%	-15
	Felony	CF	6	A	+100.0%	+3
	Family Abuse - Protective Order	FP	4	A	+33.3%	+1
	Capias	CA	2	▼	-60.0%	-3
	Motion - Protective Order	MP	2	A	-	+2
	Non-Family Abuse Protective Order	AP	0	▼	-100.0%	-2
	Total		69	▼	-12.7%	-10
Juvenile	Custody Visitation	CV	18	▼	-37.9%	-11
Juvenne	Misdemeanor	DM	10	A	+150.0%	+6
	Abuse and Neglect	AN	9	A	-	+9
	Foster Care Review	FC	2	A	-	+2
	Child In Need of Services	CS	1	▼	-75.0%	-3
	Felony	DF	1	\leftrightarrow		-
	Show Cause	SC	1	A	-	+1
	Truancy	TR	1	▼	-90.0%	-9
	Paternity	PT	0	▼	-100.0%	-1
	Traffic	T	0	▼	-100.0%	-2
	Total		43	▼	-15.7%	-8
	GRAND TOTAL		112	▼	-13.8%	-18


Category	Summary	Change	% Change	Absolute Change
Adult Criminal	38	A	+15.2%	+5
Child Dependency	11	A	-	+11
Child in Need of Services/Supervision	2	▼	-85.7%	-12
Custody and Visitation	18	▼	-40.0%	-12
Delinquency	12	A	+140.0%	+7
Other	10	▼	-33.3%	-5
Protective Orders	6	A	+20.0%	+1
Support	15	A	-42.3%	-11
Traffic	0	▼	-100.0%	-2
GRAND TOTAL	112	▼	-13.8%	-18

^{*} Compared to same time period as previous year

^{**} Case Type Categories are defined in the 2017 Virginia Judicial Workload Assessment

January 2025 thru March 2025 Filings (Compared to January 2024 thru March 2024)

Northumberland
District: 15 FIPS: 133



Filings by Division & Code

Division	Case Type Description	Code	Summary	Change	% Change	Absolute Change
Adult	Violation of Protective Order	PV	21	A	+2,000.0%	+20
Aduit	Show Cause	SC	15	A	+50.0%	+5
	Civil Support	VS	8	▼	-38.5%	-5
	Other	OT	8	▼	-38.5%	-5
	Misdemeanor	CM	7	▼	-77.4%	-24
	Capias	CA	2	▼	-50.0%	-2
	Family Abuse - Protective Order	FP	2	▼	-66.7%	-4
	Non-Family Abuse Protective Order	AP	2	A	+100.0%	+1
	Felony	CF	0	▼	-100.0%	-2
	Total		65	▼	-19.8%	-16
Juvenile	Custody Visitation	CV	19	▼	-45.7%	-16
Juvernie	Misdemeanor	DM	10	A	+100.0%	+5
	Felony	DF	3	A	-	+3
	Foster Care Review	FC	3	A	+50.0%	+1
	Traffic	Т	3	▼	-25.0%	-1
	Emergency Custody Order	EC	1	A	-	+1
	Truancy	TR	1	▼	-85.7%	-6
	Child In Need of Services	CS	0	▼	-100.0%	-1
	Non-Family Abuse Protective Order	AP	0	▼	-100.0%	-1
	Total		40	▼	-27.3%	-15
	GRAND TOTAL		105	▼	-22.8%	-31


Category	Summary	Change	% Change	Absolute Change
Adult Criminal	39	A	-13.3%	-6
Child Dependency	3	A	+50.0%	+1
Child in Need of Services/Supervision	1	▼	-87.5%	-7
Custody and Visitation	19	▼	-45.7%	-16
Delinquency	13	A	+160.0%	+8
Other	9	A	-30.8%	-4
Protective Orders	4	▼	-50.0%	-4
Support	14	A	-12.5%	-2
Traffic	3	▼	-25.0%	-1
GRAND TOTAL	105	▼	-22.8%	-31

^{*} Compared to same time period as previous year

^{**} Case Type Categories are defined in the 2017 Virginia Judicial Workload Assessment

January 2025 thru March 2025 Filings (Compared to January 2024 thru March 2024)

Richmond County
District: 15 FIPS: 159



Filings by Division & Code

Division	Case Type Description	Code	Summary	Change	% Change	Absolute Change
Adult	Misdemeanor	CM	22	A	+120.0%	+12
Aduit	Other	ОТ	12	A	+50.0%	+4
	Show Cause	SC	10	A	+150.0%	+6
	Civil Support	VS	8	A	+166.7%	+5
	Capias	CA	3	▼	-25.0%	-1
	Family Abuse - Protective Order	FP	3	▼	-40.0%	-2
	Felony	CF	2	A	+100.0%	+1
	Restricted License for Non-Support	SL	0	▼	-100.0%	-1
	Total		60	A	66.7%	+24
Juvenile	Custody Visitation	CV	16	A	+77.8%	+7
Juvernie	Misdemeanor	DM	3	▼	-62.5%	-5
	Traffic	Т	2	▼	-66.7%	-4
	Paternity	PT	1	A	-	+1
	Show Cause	SC	1	▼	-50.0%	-1
	Status	ST	1	\leftrightarrow		-
	Child In Need of Services	CS	0	▼	-100.0%	-2
	Truancy	TR	0		-100.0%	-2
	Total		24	▼	-20.0%	-6
	GRAND TOTAL			A	27.3%	+18


Category	Summary	Change	% Change	Absolute Change
Adult Criminal	31	A	+72.2%	+13
Child in Need of Services/Supervision	0	▼	-100.0%	-5
Custody and Visitation	17	A	+88.9%	+8
Delinquency	4	▼	-55.6%	-5
Juvenile Miscellaneous	1	\leftrightarrow		0
Other	12	A	+50.0%	+4
Protective Orders	3	▼	-40.0%	-2
Support	14	A	+180.0%	+9
Traffic	2	▼	-66.7%	-4
GRAND TOTAL	84	A	27.3%	+18

^{*} Compared to same time period as previous year

^{**} Case Type Categories are defined in the 2017 Virginia Judicial Workload Assessment

SpotsylvaniaDistrict: 15 FIPS: 177

January 2025 thru March 2025 Filings (Compared to January 2024 thru March 2024)



Filings by Division & Code

Division	Case Type Description	Code	Summary	Change	% Change	Absolute Change
Adult	Civil Support	VS	277	A	+4.9%	+13
Adult	Show Cause	SC	268	A	+4.3%	+11
	Misdemeanor	CM	200	A	+6.4%	+12
	Other	OT	146	▼	-8.8%	-14
	Family Abuse - Protective Order	FP	98	A	+30.7%	+23
	Felony	CF	81	A	+15.7%	+11
	Capias	CA	78	A	+105.3%	+40
	Motion - Protective Order	MP	23	▼	-20.7%	-6
	Remand Support	RS	16	▼	-44.8%	-13
	Non-Family Abuse Protective Order	AP	7	A	+40.0%	+2
	Violation of Protective Order	PV	6	A	+200.0%	+4
	Protective Order	PC	1	A	-	+1
	Restricted License for Non-Support	SL	1	▼	-50.0%	-1
	Violation Family Abuse Protective Order	PS	1	A	-	+1
	Criminal Support	CS	0	▼	-100.0%	-1
	Total		1,203	A	7.4%	+83
Juvenile	Custody Visitation	CV	706	▼	-16.1%	-135
Javenne	Misdemeanor	DM	99	A	+16.5%	+14
	Traffic	T	37	A	+146.7%	+22
	Felony	DF	32	A	+6.7%	+2
	Paternity	PT	30	▼	-6.3%	-2
	Remand Custody	RC	24	▼	-4.0%	-1
	Remand Visitation	RV	22	▼	-12.0%	-3
	Truancy	TR	22	A	+22.2%	+4
	Foster Care Review	FC	20	A	+122.2%	+11
	Show Cause	SC	13	▼	+62.5%	+5
	Abuse and Neglect	AN	8	A	+14.3%	+1
	Status	ST	8	A	+60.0%	+3
	Voluntary Continuing Services and Support Age	reen VA	8	▼	-27.3%	-3
	Initial Foster Care	IF	7	A	+75.0%	+3
	Special Immigrant Juvenile Status	SI	7	A	+133.3%	+4
	Permanency Planning	PH	5	▼	-37.5%	-3
	Temporary Detention Order	TD	5	A	+66.7%	+2
	Child In Need of Services	CS	3	▼	-72.7%	-8
	Emergency Custody Order	EC	3	A	_	+3
	Motion - Protective Order	MP	3	A	+200.0%	+2
	Non-Family Abuse Protective Order	AP	3	▼	-50.0%	-3
	Child at Risk	RI	2	A	+100.0%	+1
	Capias	CA	1	A	_	+1
	Other	ОТ	1	▼	-50.0%	-1
	Relief of Custody	CR	1	▼	-66.7%	-2
	Terminate Parental Rights	TP	Ö	▼	-100.0%	_ -5
	Violation Family Abuse Protective Order	PS	Ö	▼	-100.0%	-1
	Total		1,070	▼	-7.7%	-89
	GRAND TOTAL		2,273	▼	-0.3%	-6

The data reported reflect the case management system. The case types reported may not necessitate judicial involvement.

^{*} Compared to same time period as previous year

^{**} Case Type Categories are defined in the 2017 Virginia Judicial Workload Assessment

January 2025 thru March 2025 Filings (Compared to January 2024 thru March 2024)

SpotsylvaniaDistrict: 15 FIPS: 177

Filings by Major Case Category**				
Category	Summary	Change	% Change	Absolute Change
Adult Criminal	485	A	+28.0%	+106
Child Dependency	51	A	+6.3%	+3
Child in Need of Services/Supervision	25	▼	-16.7%	-5
Custody and Visitation	736	▼	-15.7%	-137
Delinquency	145	A	+17.9%	+22
Juvenile Miscellaneous	8	A	+60.0%	+3
New to Workload Study	7	A	+133.3%	+4
Other	217	A	-11.1%	-27
Protective Orders	134	A	+15.5%	+18
Support	428	▼	-3.4%	-15
Traffic	37	A	+146.7%	+22
GRAND TOTAL	2,273	▼	-0.3%	-6

^{*} Compared to same time period as previous year

 $^{^{\}star\star}$ Case Type Categories are defined in the 2017 Virginia Judicial Workload Assessment

Stafford

January 2025 thru March 2025 Filings (Compared to January 2024 thru March 2024)

District: 15 FIPS: 179



Filings by Division & Code

Division	Case Type Description	Code	Summary	Change	% Change	Absolute Change
Adult	Civil Support	VS	264	A	+23.9%	+51
Addit	Misdemeanor	CM	218	▼	-5.2%	-12
	Other	ОТ	193	A	-28.0%	-75
	Show Cause	SC	183	A	+28.0%	+40
Capias		CA	88	A	+60.0%	+33
	Family Abuse - Protective Order	FP	81	A	+42.1%	+24
	Felony	CF	71	▼	-36.0%	-40
	Motion - Protective Order	MP	10	A	+233.3%	+7
	Non-Family Abuse Protective Order	AP	4	▼	-60.0%	-6
	Remand Support	RS	4	A	+33.3%	+1
	Violation of Protective Order	PV	2	A	-	+2
	Emergency Custody Order	EC	1	▼	-50.0%	-1
	Restricted License for Non-Support	SL	1	A	-	+1
	Violation Family Abuse Protective Order	PS	0	▼	-100.0%	-1
	Total		1,120	A	2.2%	+24
Juvenile	Custody Visitation	CV	670	A	+6.0%	+38
Javenne	Misdemeanor	DM	132	A	+24.5%	+26
	Traffic	Т	56	A	+9.8%	+5
	Paternity	PT	48	▼	-61.0%	-75
	Felony	DF	27	▼	-42.6%	-20
	Permanency Planning	PH	21	A	+200.0%	+14
	Foster Care Review	FC	19	A	+35.7%	+5
	Status	ST	16	▼	+14.3%	+2
	Capias	CA	11	A	+450.0%	+9
	Non-Family Abuse Protective Order	AP	10	A	+400.0%	+8
	Special Immigrant Juvenile Status	SI	8	▼	-61.9%	-13
	Other	ОТ	7	▼	-12.5%	-1
	Show Cause	SC	7	▼	-53.3%	-8
	Child In Need of Services	CS	6	▼	-25.0%	-2
	Remand Custody	RC	5	A	+25.0%	+1
	Remand Visitation	RV	5	A	+25.0%	+1
	Terminate Parental Rights	TP	5	\leftrightarrow		-
	Temporary Detention Order	TD	3	▼	-57.1%	-4
	Voluntary Continuing Services and Support		3	A	-	+3
	Family Abuse - Protective Order	FP	2	A	-	+2
	Initial Foster Care	IF	2	\leftrightarrow		-
	Emergency Custody Order	EC	1	▼	-50.0%	-1
	Entrustment	ET	1	A	-	+1
	Truancy	TR	11	▼	-88.9%	-8
	Abuse and Neglect	AN	0	▼	-100.0%	-6
	Child at Risk	RI	0	▼	-100.0%	-1
	Civil Violation	CI	0	▼	-100.0%	-17
	Motion - Protective Order	MP	0	▼	-100.0%	-1
	Total		1,066	▼	-3.8%	-42
	GRAND TOTAL		2,186	▼	-0.8%	-18

^{*} Compared to same time period as previous year

^{**} Case Type Categories are defined in the 2017 Virginia Judicial Workload Assessment

Stafford District: 15 FIPS: 179

January 2025 thru March 2025 Filings (Compared to January 2024 thru March 2024)

Filings by Major Case Category**				
Category	Summary	Change	% Change	Absolute Change
Adult Criminal	481	A	-5.9%	-30
Child Dependency	51	A	+45.7%	+16
Child in Need of Services/Supervision	8	▼	-57.9%	-11
Custody and Visitation	718	▼	-4.9%	-37
Delinquency	176	A	+4.8%	+8
Juvenile Miscellaneous	16	▼	+14.3%	+2
New to Workload Study	8	▼	-78.9%	-30
Other	219	▼	-26.5%	-79
Protective Orders	107	A	+46.6%	+34
Support	346	A	+43.0%	+104
Traffic	56	A	+9.8%	+5
GRAND TOTAL	2,186	▼	-0.8%	-18


^{*} Compared to same time period as previous year

^{**} Case Type Categories are defined in the 2017 Virginia Judicial Workload Assessment

Westmoreland

January 2025 thru March 2025 Filings (Compared to January 2024 thru March 2024)

District: 15 FIPS: 193



Filings by Division & Code

Division	Case Type Description	Code	Summary	Change	% Change	Absolute Change
Adult	Show Cause	SC	44	A	+69.2%	+18
Aduit	Misdemeanor	CM	28	▼	-17.6%	-6
	Civil Support	VS	20	▼	-60.0%	-30
	Other	OT	13	▼	-66.7%	-26
	Capias	CA	11	A	+175.0%	+7
	Felony	CF	5	▼	-61.5%	-8
	Family Abuse - Protective Order	FP	4	▼	-81.0%	-17
	Motion - Protective Order	MP	2	▼	-33.3%	-1
	Non-Family Abuse Protective Order	AP	1	▼	-66.7%	-2
	Remand Support	RS	1	▼	-50.0%	-1
	Total		129	▼	-33.8%	-66
Juvenile	Custody Visitation	CV	110	▼	-17.3%	-23
Javenne	Misdemeanor	DM	10	▼	-41.2%	-7
	Status	ST	9	A	-	+9
	Civil Violation	CI	8	A	+700.0%	+7
	Child In Need of Services	CS	6	A	+20.0%	+1
	Truancy	TR	6	A	+200.0%	+4
	Traffic	Т	5	▼	-50.0%	-5
	Temporary Detention Order	TD	3	A	-	+3
	Felony	DF	2	▼	-71.4%	-5
	Foster Care Review	FC	2	\leftrightarrow		-
	Motion - Protective Order	MP	2	A	-	+2
	Child at Risk	RI	1	▼	-85.7%	-6
	Paternity	PT	1	▼	-75.0%	-3
	Terminate Parental Rights	TP	1	A	-	+1
	Emergency Custody Order	EC	0	▼	-100.0%	-1
	Initial Foster Care	IF	0	▼	-100.0%	-1
	Permanency Planning	PH	0	▼	-100.0%	-1
	Remand Custody	RC	0	▼	-100.0%	-4
	Remand Visitation	RV	0	▼	-100.0%	-4
	Voluntary Continuing Services and Supp	ort Agreen VA	0		-100.0%	-1
	Total		166	▼	-17.0%	-34
	GRAND TOTAL		295	▼	-25.3%	-100

Category	Summary	Change	% Change	Absolute Change
Adult Criminal	70	A	+2.9%	+2
Child Dependency	4	A	-66.7%	-8
Child in Need of Services/Supervision	12	A	+71.4%	+5
Custody and Visitation	111	▼	-19.0%	-26
Delinquency	12	▼	-50.0%	-12
Juvenile Miscellaneous	9	A	-	+9
New to Workload Study	8	A	+700.0%	+7
Other	17	A	-66.0%	-33
Protective Orders	9	A	-66.7%	-18
Support	38		-35.6%	-21

^{*} Compared to same time period as previous year

^{**} Case Type Categories are defined in the 2017 Virginia Judicial Workload Assessment

The data reported reflect the case management system. The case types reported may not necessitate judicial involvement.

January 2025 thru March 2025 Filings (Compared to January 2024 thru March 2024)

Westmoreland
District: 15 FIPS: 193

 Traffic
 5
 ▼
 -50.0%
 -5

 GRAND TOTAL
 295
 ▼
 -25.3%
 -100


^{*} Compared to same time period as previous year

^{**} Case Type Categories are defined in the 2017 Virginia Judicial Workload Assessment

Albemarle

January 2025 thru March 2025 Filings (Compared to January 2024 thru March 2024)

District: 16 FIPS: 003



Filings by Division & Code

Division	Case Type Description	Code	Summary	Change	% Change	Absolute Chang
Adult	Misdemeanor	CM	106	A	+20.5%	+18
Adult	Show Cause	SC	106	A	+1.0%	+
	Civil Support	VS	79	A	+58.0%	+2
	Other	OT	75	A	+13.6%	+
	Capias	CA	30	A	+130.8%	+1
	Family Abuse - Protective Order	FP	27	▼	-18.2%	-
	Felony	CF	14	▼	-17.6%	-
	Motion - Protective Order	MP	13	A	+116.7%	+
	Violation of Protective Order	PV	6	A	+20.0%	+
	Non-Family Abuse Protective Order	AP	3	▼	-66.7%	-
	Remand Support	RS	2	A	+100.0%	+
	Violation Family Abuse Protective Order	PS	1	A	_	+
	Total		462	A	17.6%	+6
Juvenile	Custody Visitation	CV	258	A	+66.5%	+10
Juvenne	Misdemeanor	DM	40	A	+2.6%	+
	Traffic	Т	32	▼	-17.9%	-
	Permanency Planning	PH	27	A	+80.0%	+1
	Abuse and Neglect	AN	25	A	+25.0%	+
	Foster Care Review	FC	17	A	+6.3%	+
	Terminate Parental Rights	TP	15	A	+400.0%	+1
	Special Immigrant Juvenile Status	SI	12	▼	-7.7%	-
	Motion - Protective Order	MP	11	▼	-15.4%	-
	Paternity	PT	9	A	+80.0%	+
	Relief of Custody	CR	8	A	+300.0%	+
	Felony	DF	6	▼	-45.5%	-
	Initial Foster Care	IF	6	▼	-62.5%	-1
	Remand Custody	RC	6	A	+200.0%	+
	Remand Visitation	RV	6	A	+200.0%	+
	Status	ST	6	A	+200.0%	+
	Non-Family Abuse Protective Order	AP	2	▼	-80.0%	-
	Other	ОТ	1	▼	-75.0%	-
	Truancy	TR	1	▼	-85.7%	-
	Voluntary Continuing Services and Support	Agreen VA	1	\Leftrightarrow		
	Child In Need of Services	CS	0	▼	-100.0%	-
	Civil Violation	CI	0	▼	-100.0%	-
	Emergency Custody Order	EC	0	▼	-100.0%	-
	Family Abuse - Protective Order	FP	0	▼	-100.0%	-
	Temporary Detention Order	TD	0	▼	-100.0%	-
	Total		489	A	24.4%	+9
	GRAND TOTAL		951	A	21.0%	+16

Category	Summary	Change	% Change	Absolute Change
Adult Criminal	214	A	+10.3%	+20
Child Dependency	99	A	+35.6%	+26
Child in Need of Services/Supervision	1	▼	-91.7%	-11
Custody and Visitation	267	A	+66.9%	+107

^{*} Compared to same time period as previous year

^{**} Case Type Categories are defined in the 2017 Virginia Judicial Workload Assessment

The data reported reflect the case management system. The case types reported may not necessitate judicial involvement.

	CPSS -	JCMS CASELOAD	STATISTICS OF TH	HE JUVENILE & DOMES	STIC RELATIONS DISTRICT (COURTS
--	--------	---------------	-------------------------	---------------------	---------------------------	--------

January 2025 thru March 2025 Filings (Compared to January 2024 thru March 2024)

All	bemarle
District: 16	FIPS: 003

Delinquency	46	▼	-8.0%	-4
Juvenile Miscellaneous	6	A	+200.0%	+4
New to Workload Study	12	▼	-14.3%	-2
Other	90	A	+8.4%	+7
Protective Orders	56	▼	-25.3%	-19
Support	128	A	+52.4%	+44
Traffic	32	▼	-17.9%	-7
GRAND TOTAL	951	A	21.0%	+165

The data reported reflect the case management system. The case types reported may not necessitate judicial involvement.

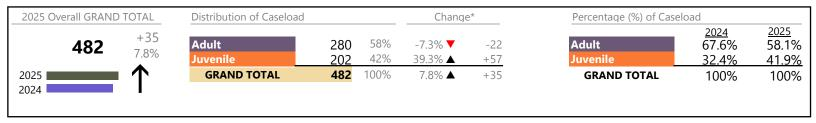
^{*} Compared to same time period as previous year

^{**} Case Type Categories are defined in the 2017 Virginia Judicial Workload Assessment

Charlottesville

January 2025 thru March 2025 Filings (Compared to January 2024 thru March 2024)

District: 16 FIPS: 540



Filings by Division & Code

95 27 2111310						
Division	Case Type Description	Code	Summary	Change	% Change	Absolute Change
Adult	Show Cause	SC	73	▼	-15.1%	-13
Aduit	Other	ОТ	60	A	+30.4%	+14
	Misdemeanor	CM	52	▼	-23.5%	-16
	Civil Support	VS	39	A	+25.8%	+8
	Felony	CF	23	A	+53.3%	+8
	Capias	CA	12	▼	-61.3%	-19
	Family Abuse - Protective Order	FP	9	▼	-10.0%	-1
	Violation of Protective Order	PV	5	▼	-28.6%	-2
	Non-Family Abuse Protective Order	AP	4	A	+300.0%	+3
	Motion - Protective Order	MP	2	▼	-66.7%	-4
	Remand Support	RS	1	\leftrightarrow		-
	Total		280	▼	-7.3%	-22
Juvenile	Custody Visitation	CV	82	A	+64.0%	+32
Juvenne	Permanency Planning	PH	23	A	+1,050.0%	+21
	Foster Care Review	FC	17	A	+112.5%	+9
	Abuse and Neglect	AN	15	▼	-21.1%	-4
	Misdemeanor	DM	14	A	+27.3%	+3
	Terminate Parental Rights	TP	11	A	-	+11
	Initial Foster Care	IF	9	▼	-18.2%	-2
	Felony	DF	5	▼	-68.8%	-11
	Traffic	T	4	▼	-63.6%	-7
	Motion - Protective Order	MP	3	A	+50.0%	+1
	Non-Family Abuse Protective Order	AP	3	A	+50.0%	+1
	Temporary Detention Order	TD	3	A	+200.0%	+2
	Emergency Custody Order	EC	2	A	-	+2
	Other	ОТ	2	A	+100.0%	+1
	Paternity	PT	2	\leftrightarrow		-
	Truancy	TR	2	A	-	+2
	Child In Need of Services	CS	1	\leftrightarrow		-
	Show Cause	SC	1	▼	-50.0%	-1
	Special Immigrant Juvenile Status	SI	1	\leftrightarrow		-
	Status	ST	1	\leftrightarrow		-
	Voluntary Continuing Services and Suppor	t Agreen VA	1	▼	-50.0%	-1
	Family Abuse - Protective Order	FP	0	▼	-100.0%	-2
	Total		202	A	39.3%	+57
	GRAND TOTAL		482		7.8%	+35

Summary	Change	% Change	Absolute Change
117	▼	-28.7%	-47
76	A	+81.0%	+34
3	A	+200.0%	+2
84	A	+61.5%	+32
20	▼	-31.0%	-9
1	▼	-50.0%	-1
1	\Leftrightarrow		0
	117 76 3 84	117	117 ▼ -28.7% 76 ▲ +81.0% 3 ▲ +200.0% 84 ▲ +61.5% 20 ▼ -31.0% 1 ▼ -50.0%

^{*} Compared to same time period as previous year

^{**} Case Type Categories are defined in the 2017 Virginia Judicial Workload Assessment

The data reported reflect the case management system. The case types reported may not necessitate judicial involvement.

anuary 2025 thru March 2025 Filings (Compared to January 2024 thru March 2024)			District: 16	FIPS: 540	
	60		44 707	20	
Other	68	A	+41.7%	+20	
Protective Orders	21	A	-8.7%	-2	
Support	87	▼	+17.6%	+13	
Traffic	4	▼	-63.6%	-7	

482

CPSS - JCMS CASELOAD STATISTICS OF THE JUVENILE & DOMESTIC RELATIONS DISTRICT COURTS

GRAND TOTAL

The data reported reflect the case management system. The case types reported may not necessitate judicial involvement.

Charlottesville

7.8%

lack

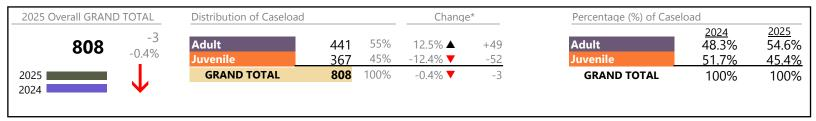
+35

^{*} Compared to same time period as previous year

^{**} Case Type Categories are defined in the 2017 Virginia Judicial Workload Assessment

January 2025 thru March 2025 Filings (Compared to January 2024 thru March 2024)

CulpeperDistrict: 16 FIPS: 047



Filings by Division & Code

Division	Case Type Description	Code	Summary	Change	% Change	Absolute Change
Adult	Show Cause	SC	118	A	-11.3%	-15
Addit	Misdemeanor	CM	87	A	+55.4%	+31
	Civil Support	VS	72	▼	-6.5%	-5
	Other	OT	52	A	+18.2%	+8
	Family Abuse - Protective Order	FP	36	A	+71.4%	+15
	Felony	CF	34	A	+78.9%	+15
	Capias	CA	21			
	Motion - Protective Order	MP	6	▼	-25.0%	-2
	Remand Support	RS	6	A	+50.0%	+2
	Non-Family Abuse Protective Order	AP	4	A	+100.0%	+2
	Violation of Protective Order	PV	3	\leftrightarrow		-
	Restricted License for Non-Support	SL	2	▼	-50.0%	-2
	Total		441	A	12.5%	+49
Juvenile	Custody Visitation	CV	243	▼	-15.6%	-45
Juvernie	Misdemeanor	DM	27	▼	-18.2%	-6
	Traffic	T	19	A	+11.8%	+2
	Special Immigrant Juvenile Status	SI	14	▼	-17.6%	-3
	Remand Custody	RC	11	A	+175.0%	+ 7
	Remand Visitation	RV	11	A	+175.0%	+7
	Permanency Planning	PH	7	A	+250.0%	+5
	Abuse and Neglect	AN	5	A	+25.0%	+1
	Felony	DF	4	▼	-42.9%	-3
	Non-Family Abuse Protective Order	AP	4	A	+100.0%	+2
	Child In Need of Services	CS	3	▼	-50.0%	-3
	Foster Care Review	FC	3	A	+50.0%	+1
	Entrustment	ET	2	A	+100.0%	+1
	Initial Foster Care	IF	2	A	+100.0%	+1
	Motion - Protective Order	MP	2	A	-	+2
	Other	OT	2	A	-	+2
	Paternity	PT	2	▼	-66.7%	-4
	Show Cause	SC	2	▼	-77.8%	-7
	Temporary Detention Order	TD	2	A	+100.0%	+1
	Capias	CA	1	A	-	+1
	Truancy	TR	1	▼	-50.0%	-1
	Child at Risk	RI	0	▼	-100.0%	-7
	Civil Violation	CI	0	▼	-100.0%	-3
	Status	ST	0	▼	-100.0%	-1
	Terminate Parental Rights	TP	0	▼	-100.0%	-2
	Total		367	▼	-12.4%	-52
	GRAND TOTAL		808		-0.4%	-3

Category	Summary	Change	% Change	Absolute Change
Adult Criminal	200	A	+5.8%	+11
Child Dependency	19			0
Child in Need of Services/Supervision	5	▼	-66.7%	-10
Custody and Visitation	245	▼	-16.7%	-49

^{*} Compared to same time period as previous year

^{**} Case Type Categories are defined in the 2017 Virginia Judicial Workload Assessment

The data reported reflect the case management system. The case types reported may not necessitate judicial involvement.

CPSS - JCMS CASELOAD STATISTICS OF THE JUVENILE & DOMESTIC RELATIONS DISTRICT COURTS January 2025 thru March 2025 Filings (Compared to January 2024 thru March 2024)			Culpeper District: 16 FIPS: 047		
Delinquency	33	A	-21.4%	-9	
Juvenile Miscellaneous	0	▼	-100.0%	-1	
New to Workload Study	14	▼	-30.0%	-6	
Other	84	A	+47.4%	+27	
Protective Orders	52	A	+57.6%	+19	

137

808

19

+13

+2 -3

+10.5%

+11.8%

-0.4%

* Compared to same time period as previous year

Support

GRAND TOTAL

Traffic


The data reported reflect the case management system. The case types reported may not necessitate judicial involvement.

^{**} Case Type Categories are defined in the 2017 Virginia Judicial Workload Assessment

Fluvanna

January 2025 thru March 2025 Filings (Compared to January 2024 thru March 2024)

District: 16 FIPS: 065



Filings by Division & Code

go wy 2111513						
Division	Case Type Description	Code	Summary	Change	% Change	Absolute Change
Adult	Show Cause	SC	32	▼	-47.5%	-29
Addit	Other	OT	20	▼	-37.5%	-12
	Civil Support	VS	18	▼	-25.0%	-6
	Family Abuse - Protective Order	FP	14	▼	-17.6%	-3
	Misdemeanor	CM	13	▼	-58.1%	-18
	Remand Support	RS	9	▼	-10.0%	-1
	Capias	CA	8			-
	Felony	CF	6	▼	-60.0%	-9
	Motion - Protective Order	MP	2	▼	-33.3%	-1
	Non-Family Abuse Protective Order	AP	2	A	+100.0%	+1
	Violation of Protective Order	PV	1	\leftrightarrow		-
	Bond Forfeiture	BF	0	▼	-100.0%	-1
	Total		125	▼	-38.7%	-79
Juvenile	Custody Visitation	CV	107	A	+87.7%	+50
Javenne	Misdemeanor	DM	11	▼	-35.3%	-6
	Abuse and Neglect	AN	9	A	+350.0%	+7
	Permanency Planning	PH	7	\Leftrightarrow		-
	Remand Custody	RC	7	\leftrightarrow		-
	Felony	DF	6	A	-	+6
	Show Cause	SC	6	A	-	+6
	Civil Violation	CI	4	A	+300.0%	+3
	Initial Foster Care	IF	4	▼	-20.0%	-1
	Child In Need of Services	CS	3	A	+50.0%	+1
	Family Abuse - Protective Order	FP	3	A	-	+3
	Motion - Protective Order	MP	3	A	-	+3
	Non-Family Abuse Protective Order	AP	3	A	+50.0%	+1
	Foster Care Review	FC	2	▼	-50.0%	-2
	Temporary Detention Order	TD	2	A	-	+2
	Traffic	Т	2	▼	-33.3%	-1
	Truancy	TR	1	▼	-66.7%	-2
	Other	ОТ	0	▼	-100.0%	-2
	Remand Visitation	RV	0	▼	-100.0%	-7
	Voluntary Continuing Services and Supp	oort Agreen VA	0		-100.0%	-2
	Total		180	A	48.8%	+59
	GRAND TOTAL		305	▼	-6.2%	-20

Category	Summary	Change	% Change	Absolute Change
Adult Criminal	44	▼	-53.7%	-51
Child Dependency	22	A	+10.0%	+2
Child in Need of Services/Supervision	4	▼	-20.0%	-1
Custody and Visitation	107	A	+87.7%	+50
Delinquency	23	A	+35.3%	+6
New to Workload Study	4	A	+300.0%	+3
Other	38	A	-34.5%	-20
Protective Orders	27	A	+17.4%	+4

^{*} Compared to same time period as previous year

^{**} Case Type Categories are defined in the 2017 Virginia Judicial Workload Assessment

The data reported reflect the case management system. The case types reported may not necessitate judicial involvement.

January 2025 thru March 2025 Filings (Compared to January 2024 thru March 2024)

Fluvanna District: 16 FIPS: 065

Support	34	A	-26.1%	-12
Traffic	2	▼	-33.3%	-1
GRAND TOTAL	305	▼	-6.2%	-20

^{*} Compared to same time period as previous year

^{**} Case Type Categories are defined in the 2017 Virginia Judicial Workload Assessment

GoochlandDistrict: 16 FIPS: 075

January 2025 thru March 2025 Filings (Compared to January 2024 thru March 2024)

2025 Overall GRAND TOTAL Distribution of Caseload Change* Percentage (%) of Caseload <u>2024</u> 47.2% 2025 Adult Adult 41% 196 80 -14.9% **T** -14 40.8% -1.5% Juvenile 59% 10.5% +11 59.2% 116 Juvenile 52.8% **GRAND TOTAL** 2025 196 100% -1.5% **▼** -3 **GRAND TOTAL** 100% 100% 2024

Filings by Division & Code

Division	Case Type Description	Code	Summary	Change	% Change	Absolute Change
Adult	Misdemeanor	CM	25	A	+19.0%	+4
Addit	Other	ОТ	17	▼	-5.6%	-1
	Civil Support	VS	13	A	+18.2%	+2
	Felony	CF	8	▼	-27.3%	-3
	Show Cause	SC	6	▼	-66.7%	-12
	Capias	CA	4			-
	Family Abuse - Protective Order	FP	3	▼	-66.7%	-6
	Violation of Protective Order	PV	3	A	+50.0%	+1
	Non-Family Abuse Protective Order	AP	1		_	+1
	Total		80	▼	-14.9%	-14
Juvenile	Custody Visitation	CV	77	A	+83.3%	+35
Juvernie	Traffic	T	20	A	+42.9%	+6
	Misdemeanor	DM	10	▼	-63.0%	-17
	Felony	DF	4	▼	-50.0%	-4
	Foster Care Review	FC	1	A	-	+1
	Other	ОТ	1	\leftrightarrow		-
	Paternity	PT	1	A	-	+1
	Permanency Planning	PH	1	▼	-50.0%	-1
	Status	ST	1	▼	-66.7%	-2
	Abuse and Neglect	AN	0	▼	-100.0%	-1
	Child In Need of Services	CS	0	▼	-100.0%	-1
	Emergency Custody Order	EC	0	▼	-100.0%	-1
	Initial Foster Care	IF	0	▼	-100.0%	-1
	Non-Family Abuse Protective Order	AP	0	▼	-100.0%	-1
	Special Immigrant Juvenile Status	SI	0	▼	-100.0%	-1
	Voluntary Continuing Services and Suppor	t Agreen VA	0		-100.0%	-2
	Total		116	A	10.5%	+11
	GRAND TOTAL		196	▼	-1.5%	-3

Filings by Major Case Category**

Category	Summary	Change	% Change	Absolute Change
Adult Criminal	44	▼	-13.7%	-7
Child Dependency	2	A	-66.7%	-4
Child in Need of Services/Supervision	0	▼	-100.0%	-1
Custody and Visitation	78	A	+85.7%	+36
Delinquency	14	▼	-60.0%	-21
Juvenile Miscellaneous	1	▼	-66.7%	-2
New to Workload Study	0	▼	-100.0%	-1
Other	18	▼	-10.0%	-2
Protective Orders	4	A	-60.0%	-6
Support	15	A	-6.3%	-1
Traffic	20	A	+42.9%	+6
GRAND TOTAL	196	▼	-1.5%	-3

^{*} Compared to same time period as previous year

4/14/2025 10:37:33AM

^{**} Case Type Categories are defined in the 2017 Virginia Judicial Workload Assessment

The data reported reflect the case management system. The case types reported may not necessitate judicial involvement.

January 2025 thru March 2025 Filings (Compared to January 2024 thru March 2024)

GreeneDistrict: 16 FIPS: 079

2025 Overall GRAND TOTAL Distribution of Caseload Change* Percentage (%) of Caseload <u>2024</u> 41.7% 2025 Adult Adult 52% 52.5% 261 137 24.5% ▲ +27 -1.1% Juvenile 48% -19.5% **▼** -30 124 Juvenile 58.3% <u>47.5%</u> **GRAND TOTAL GRAND TOTAL** 2025 261 100% -1.1% **▼** -3 100% 100% 2024

Filings by Division & Code

Division	Case Type Description	Code	Summary	Change	% Change	Absolute Change
Adult	Civil Support	VS	34	A	+78.9%	+15
Addit	Show Cause	SC	30	A	+11.1%	+3
	Other	OT	21	A	+50.0%	+7
	Misdemeanor	CM	18	A	+20.0%	+3
	Family Abuse - Protective Order	FP	13	▼	-7.1%	-1
	Felony	CF	8	A	+14.3%	+1
	Motion - Protective Order	MP	7	A	-	+7
	Capias	CA	5	▼	-54.5%	-6
	Non-Family Abuse Protective Order	AP	1	▼	-66.7%	-2
	Total		137	A	24.5%	+27
Juvenile	Custody Visitation	CV	77	A	+32.8%	+19
Javenne	Foster Care Review	FC	9	A	+80.0%	+4
	Traffic	T	9	▼	-47.1%	-8
	Abuse and Neglect	AN	6	A	+500.0%	+5
	Misdemeanor	DM	5	▼	-73.7%	-14
	Child at Risk	RI	2	A	-	+2
	Initial Foster Care	IF	2	A	+100.0%	+1
	Non-Family Abuse Protective Order	AP	2	▼	-80.0%	-8
	Permanency Planning	PH	2	▼	-33.3%	-1
	Temporary Detention Order	TD	2	A	-	+2
	Emergency Custody Order	EC	11	A	-	+1
	Entrustment	ET	1	\leftrightarrow		-
	Other	OT	1	A	-	+1
	Paternity	PT	11	A	-	+1
	Remand Custody	RC	1	A	-	+1
	Remand Visitation	RV	1	A	-	+1
	Special Immigrant Juvenile Status	SI	11	▼	-66.7%	-2
	Truancy	TR	1	A	-	+1
	Child In Need of Services	CS	0	▼	-100.0%	-2
	Felony	DF	0	▼	-100.0%	-28
	Show Cause	SC	0	▼	-100.0%	-4
	Voluntary Continuing Services and Supp	ort Agreen VA	0		-100.0%	-2
	Total		124	▼	-19.5%	-30
	GRAND TOTAL		261	▼	-1.1%	-3

Category	Summary	Change	% Change	Absolute Change
Adult Criminal	48	▼		0
Child Dependency	22	A	+69.2%	+9
Child in Need of Services/Supervision	1	A	-50.0%	-1
Custody and Visitation	78	A	+34.5%	+20
Delinquency	5	▼	-90.2%	-46
New to Workload Study	1	▼	-66.7%	-2
Other	27	A	+92.9%	+13
Protective Orders	23	A	-14.8%	-4
Support	47	A	+51.6%	+16

^{*} Compared to same time period as previous year

^{**} Case Type Categories are defined in the 2017 Virginia Judicial Workload Assessment

January 2025 thru March 2025 Filings (Compared to January 2024 thru March 2024)

GreeneDistrict: 16 FIPS: 079

Traffic	9	▼	-47.1%	-8
GRAND TOTAL	261	▼	-1.1%	-3

* Compared to same time period as previous year


** Case Type Categories are defined in the 2017 Virginia Judicial Workload Assessment

The data reported reflect the case management system. The case types reported may not necessitate judicial involvement.

January 2025 thru March 2025 Filings (Compared to January 2024 thru March 2024)

Louisa

District: 16 FIPS: 109



Filings by Division & Code

Division	Case Type Description	Code	S	Change	0/ Change	Absolute Change
	Show Cause	SC	Summary	Change	% Change	
Adult	Misdemeanor	CM	92	_	+46.0% -43.7%	+29 -52
	Other	OT	67	Y	+15.1%	-52 +8
		VS	61	<u></u>	-14.6%	+o -6
	Civil Support	CA	35	•	+127.3%	-o +14
	Capias	CA	25	<u></u>		
	Felony	FP	24	•	-31.4% +30.8%	-11 +4
	Family Abuse - Protective Order		17			
	Motion - Protective Order	MP	2		-50.0%	-2
	Violation of Protective Order	PV	2	•	-33.3%	-1
	Remand Support	RS	1		-	+1
	Restricted License for Non-Support	SL	1		-50.0%	-1
	Non-Family Abuse Protective Order	AP	0		-100.0%	-2
	Total		327	▼	-5.5%	-19
Juvenile	Custody Visitation	CV	136	▼	-21.4%	-37
Javenne	Misdemeanor	DM	18	\Leftrightarrow		-
	Traffic	T	10	▼	-47.4%	-9
	Abuse and Neglect	AN	7	A	+250.0%	+5
	Permanency Planning	PH	6	A	+200.0%	+4
	Paternity	PT	4	\leftrightarrow		-
	Terminate Parental Rights	TP	4	A	-	+4
	Child In Need of Services	CS	2	▼	-50.0%	-2
	Civil Violation	CI	2	\Leftrightarrow		-
	Initial Foster Care	IF	2	\Leftrightarrow		-
	Motion - Protective Order	MP	2	\Leftrightarrow		-
	Temporary Detention Order	TD	2	A	+100.0%	+1
	Capias	CA	1	▼	-66.7%	-2
	Felony	DF	1	▼	-87.5%	-7
	Remand Custody	RC	1	A	-	+1
	Remand Visitation	RV	1	A	-	+1
	Truancy	TR	1	\Leftrightarrow		-
	Emergency Custody Order	EC	Ö	▼	-100.0%	-1
	Foster Care Review	FC	0	V	-100.0%	-4
N	Non-Family Abuse Protective Order	AP	Ö	▼	-100.0%	-4
	Status	ST	Ő	V	-100.0%	-1
	Voluntary Continuing Services and Suppor	rt Agreen VA	ŏ	V	-100.0%	-2
	Total		200	▼	-20.9%	-53
	GRAND TOTAL		527	▼	-12.0%	-72

Category	Summary	Change	% Change	Absolute Change
Adult Criminal	153	A	-21.1%	-41
Child Dependency	19	A	+58.3%	+7
Child in Need of Services/Supervision	3	▼	-40.0%	-2
Custody and Visitation	140	▼	-20.9%	-37
Delinquency	20	▼	-31.0%	-9
Juvenile Miscellaneous	0	▼	-100.0%	-1
New to Workload Study	2	\leftrightarrow		0

^{*} Compared to same time period as previous year

^{**} Case Type Categories are defined in the 2017 Virginia Judicial Workload Assessment

The data reported reflect the case management system. The case types reported may not necessitate judicial involvement.

January 2025 thru March 2025 Filings (Compared to January 2024 thru March 2024)			District: 16	Louisa 16 FIPS: 109	
Other	66	A	+20.0%	+11	
Protective Orders	21	▼	-16.0%	-4	
Support	93	▼	+16.3%	+13	
Traffic	10	▼	-47.4%	-9	
GRAND TOTAL	527	▼	-12.0%	-72	

The data reported reflect the case management system. The case types reported may not necessitate judicial involvement.

^{*} Compared to same time period as previous year

^{**} Case Type Categories are defined in the 2017 Virginia Judicial Workload Assessment

Madison

January 2025 thru March 2025 Filings (Compared to January 2024 thru March 2024)

District: 16 FIPS: 113

2025 Overall GRAND TOTAL Distribution of Caseload Change* Percentage (%) of Caseload 2025 <u>2024</u> +14Adult Adult 36% 35.7% 196 70 -30.0% **T** -30 54.9% 7.7% 64% 53.7% ▲ +44 Juvenile 126 Juvenile 45.1% 64.3% 2025 **GRAND TOTAL** 196 100% 7.7% 🛦 +14**GRAND TOTAL** 100% 100% 2024

Filings by Division & Code

Division	Case Type Description	Code	Summary	Change	% Change	Absolute Change
Adult	Show Cause	SC	27	▼		-
Adult	Civil Support	VS	10	▼	-47.4%	-9
	Other	OT	10	A	+66.7%	+4
	Misdemeanor	CM	9	▼	-62.5%	-15
	Family Abuse - Protective Order	FP	7	\leftrightarrow		-
	Capias	CA	3	A	-	+3
	Felony	CF	3	▼	-62.5%	-5
	Motion - Protective Order	MP	1	▼	-66.7%	-2
	Non-Family Abuse Protective Order	AP	0	▼	-100.0%	-3
	Violation of Protective Order	PV	0	▼	-100.0%	-3
	Total		70	▼	-30.0%	-30
Juvenile	Custody Visitation	CV	62	A	+31.9%	+15
Javenne	Terminate Parental Rights	TP	20	A	+400.0%	+16
	Permanency Planning	PH	12	A	+33.3%	+3
	Foster Care Review	FC	8	A	+700.0%	+7
	Abuse and Neglect	AN	6	▼	-25.0%	-2
	Misdemeanor	DM	5	A	+25.0%	+1
	Initial Foster Care	IF	4	A	_	+4
	Paternity	PT	3	A	-	+3
	Voluntary Continuing Services and Suppo	ort Agreen VA	3	A	-	+3
	Motion - Protective Order	MP	2	A	-	+2
	Child In Need of Services	CS	1	\leftrightarrow		-
	Entrustment	ET	0	▼	-100.0%	-3
	Felony	DF	0	▼	-100.0%	-2
	Status	ST	0	▼	-100.0%	-1
	Traffic	T	0		-100.0%	-2
	Total		126	A	53.7%	+44
	GRAND TOTAL		196	A	7.7%	+14

Category	Summary	Change	% Change	Absolute Change
Adult Criminal	21	A	-52.3%	-23
Child Dependency	53	A	+112.0%	+28
Child in Need of Services/Supervision	1	\leftrightarrow		0
Custody and Visitation	65	A	+38.3%	+18
Delinquency	5	▼	-16.7%	-1
Juvenile Miscellaneous	0	▼	-100.0%	-1
Other	10	A	+66.7%	+4
Protective Orders	10	A	-23.1%	-3
Support	31	A	-16.2%	-6
Traffic	0	▼	-100.0%	-2
GRAND TOTAL	196	A	7.7%	+14

^{*} Compared to same time period as previous year

^{**} Case Type Categories are defined in the 2017 Virginia Judicial Workload Assessment

January 2025 thru March 2025 Filings (Compared to January 2024 thru March 2024)

Orange
District: 16 FIPS: 137

2025 Overall GRAND TOTAL Distribution of Caseload Change* Percentage (%) of Caseload 2025 <u>2024</u> -43 Adult 56% Adult 322 4.5% ▲ +14 49.8% 56.0% -7.0% 44% -18.4% **T** -57 50.2% 44.0% Juvenile Juvenile 575 2025 **GRAND TOTAL** 100% -7.0% **T** -43 **GRAND TOTAL** 100% 100%

Filings by Division & Code

2024

Division	Case Type Description	Code	Summary	Change	% Change	Absolute Change
Adult	Civil Support	VS	68	A	+9.7%	+(
Addit	Show Cause	SC	68	▼	-26.1%	-24
	Misdemeanor	CM	66	A	+20.0%	+1
	Other	OT	43	▼	+2.4%	+
	Family Abuse - Protective Order	FP	26	▼	-7.1%	-7
	Capias	CA	19	A	+90.0%	+ 9
	Felony	CF	19	A	+171.4%	+1
	Non-Family Abuse Protective Order	AP	5	A	+66.7%	+
	Motion - Protective Order	MP	3	▼	-25.0%	-
	Restricted License for Non-Support	SL	3	A	-	+
	Remand Support	RS	1	▼	-66.7%	-;
	Violation of Protective Order	PV	1	\leftrightarrow		
	Bond Forfeiture	BF	0		-100.0%	
	Total		322	A	4.5%	+14
Juvenile	Custody Visitation	CV	163	▼	-17.7%	-3.5
	Misdemeanor	DM	18	A	+28.6%	+4
	Permanency Planning	PH	8	A	+14.3%	+
	Traffic	Т	8	A	+14.3%	+
Remand Custody Remand Visitation Voluntary Continuing Services Foster Care Review		RC	7	A	+16.7%	+
		RV	7	A .	+40.0%	+
	Voluntary Continuing Services and Support A	Agreen VA	7	A	+250.0%	+
	Foster Care Review	FC	6	A	+20.0%	+
	Status	ST	5	▼	-28.6%	-
	Abuse and Neglect	AN	4	A	+300.0%	+
	Child In Need of Services	CS	4	▼	-71.4%	-1
	Initial Foster Care	IF	4	A	+300.0%	+
	Paternity	PT	4	▼	-20.0%	-
	Felony	DF	3	▼	-62.5%	-
	Terminate Parental Rights	TP	2	▼	-75.0%	-
	Other	OT	1	▼	-75.0%	-
	Temporary Detention Order	TD	1	▼	-50.0%	-
	Truancy	TR	1	▼	-66.7%	-
	Capias	CA	0	▼	-100.0%	-
	Civil Violation	CI	0	▼	-100.0%	
	Emancipation	EP	0	▼	-100.0%	-
	Emergency Custody Order	EC	0	▼	-100.0%	
	Motion - Protective Order	MP	0	▼	-100.0%	-;
	Non-Family Abuse Protective Order	AP	0	▼	-100.0%	-
	Special Immigrant Juvenile Status	SI	0	▼	-100.0%	-2
	Total	-	253	▼	-18.4%	-57
	-		575			-43

Category	Summary	Change	% Change	Absolute Change
Adult Criminal	144	A	+1.4%	+2
Child Dependency	31	A	+29.2%	+7
Child in Need of Services/Supervision	5	▼	-70.6%	-12

^{*} Compared to same time period as previous year

^{**} Case Type Categories are defined in the 2017 Virginia Judicial Workload Assessment

The data reported reflect the case management system. The case types reported may not necessitate judicial involvement.

January 2025 thru March 2025 Filings (Compared to January 2024 thru March 2024)

Orange

District: 16 FIPS: 137

Custody and Visitation	167	▼	-17.7%	-36
Delinquency	21	▼	-8.7%	-2
Juvenile Miscellaneous	5	▼	-37.5%	-3
New to Workload Study	0	▼	-100.0%	-6
Other	60	▼	-4.8%	-3
Protective Orders	34	▼	-12.8%	-5
Support	100	A	+16.3%	+14
Traffic	8	A	+14.3%	+1
GRAND TOTAL	575	▼	-7.0%	-43


^{*} Compared to same time period as previous year

 $^{^{\}star\star}$ Case Type Categories are defined in the 2017 Virginia Judicial Workload Assessment

Arlington

January 2025 thru March 2025 Filings (Compared to January 2024 thru March 2024)

District: 17 FIPS: 013



Filings by Division & Code

Division	Case Type Description	Code	Summary	Change	% Change	Absolute Change
Adult	Misdemeanor	CM	147	A	+45.5%	+46
Addit	Civil Support	VS	123	A	+16.0%	+17
	Show Cause	SC	106	A	+76.7%	+46
	Other	ОТ	90	A	+38.5%	+25
	Felony	CF	59	A	+11.3%	+6
	Capias	CA	42	A	+61.5%	+16
	Family Abuse - Protective Order	FP	34	▼	-10.5%	-4
	Motion - Protective Order	MP	5	A	+66.7%	+2
	Non-Family Abuse Protective Order	AP	5	A	+150.0%	+3
	Restricted License for Non-Support	SL	3	A	_	+3
	Protective Order	PC	2	A	-	+2
	Violation Family Abuse Protective Order	PS	1	A	_	+1
	Violation of Protective Order	PV	0	▼	-100.0%	-1
	Total		617	A	35.6%	+162
Juvenile	Custody Visitation	CV	245	A	+20.7%	+42
Javennie	Misdemeanor	DM	104	A	+11.8%	+11
	Felony	DF	65	▼	-30.9%	-29
	Status	ST	39	▼	-4.9%	-2
	Civil Violation	CI	37	▼	-30.2%	-16
	Special Immigrant Juvenile Status	SI	32	A	-	+32
	Abuse and Neglect	AN	26	A	+23.8%	+5
	Paternity	PT	22	A	+46.7%	+7
	Traffic	Т	17	▼	-10.5%	-2
	Child In Need of Services	CS	16	▼	-23.8%	-5
	Show Cause	SC	14	A	-51.7%	-15
	Foster Care Review	FC	10	A	+100.0%	+5
	Permanency Planning	PH	10	▼	-41.2%	-7
	Truancy	TR	10	▼	-56.5%	-13
	Initial Foster Care	IF	8	A	+33.3%	+2
	Non-Family Abuse Protective Order	AP	3	▼	-84.2%	-16
	Motion - Protective Order	MP	2	A	+100.0%	+1
	Protective Order	PC	2	A	_	+2
	Terminate Parental Rights	TP	2	▼	-75.0%	-6
	Voluntary Continuing Services and Support Agreen	VA	2	A	-	+2
	Capias	CA	1	▼	-75.0%	-3
	Family Abuse - Protective Order	FP	1	\leftrightarrow		_
	Other	OT	1	A	-	+1
	Emergency Custody Order	EC	0	▼	-100.0%	-1
	Entrustment	ET	0	▼	-100.0%	-3
	Mental Commitment	MC	0	▼	-100.0%	-1
	Relief of Custody	CR	0	▼	-100.0%	-1
	Temporary Detention Order	TD	0	▼	-100.0%	-1
	Total		669	~	-1.6%	-11
	TOtal		609	•	1.070	11

^{*} Compared to same time period as previous year

^{**} Case Type Categories are defined in the 2017 Virginia Judicial Workload Assessment

The data reported reflect the case management system. The case types reported may not necessitate judicial involvement.

January 2025 thru March 2025 Filings (Compared to January 2024 thru March 2024)

ArlingtonDistrict: 17 FIPS: 013

Filings by Major Case Category** Category Summary % Change **Absolute Change** Change **Adult Criminal** 314 +45.4% Child Dependency 58 -4.9% -3 Child in Need of Services/Supervision 32 -31.9% -15 **Custody and Visitation** 267 +22.5% +49 Delinquency 180 -17.1% -37 Juvenile Miscellaneous 39 -4.9% -2 69 New to Workload Study +30.2% +16 91 Other +33.8% +23 50 **Protective Orders** -21.9% -14 169 ▲ +38 Support +29.0% Traffic 17 -10.5% -2 +151 **GRAND TOTAL** 1,286 13.3%

^{*} Compared to same time period as previous year

^{**} Case Type Categories are defined in the 2017 Virginia Judicial Workload Assessment

Falls Church

January 2025 thru March 2025 Filings (Compared to January 2024 thru March 2024)

District: 17 FIPS: 610



Filings by Division & Code

Division	Case Type Description	Code	Summary	Change	% Change	Absolute Change
Adult	Misdemeanor	CM	5	A	+66.7%	+2
Adult	Other	OT	3	\leftrightarrow		-
	Civil Support	VS	2	\Leftrightarrow		-
	Family Abuse - Protective Order	FP	1	\Leftrightarrow		-
	Capias	CA	0	▼	-100.0%	-1
	Total		11	A	10.0%	+1
Juvenile	Custody Visitation	CV	3	A	+200.0%	+2
Juvenne	Status	ST	2	A	+100.0%	+1
	Traffic	Т	2	\Leftrightarrow		-
	Abuse and Neglect	AN	1	A	-	+1
	Child In Need of Services	CS	0	▼	-100.0%	-1
	Felony	DF	0	▼	-100.0%	-1
	Misdemeanor	DM	0	▼	-100.0%	-3
	Special Immigrant Juvenile Status	SI	0	▼	-100.0%	-1
	Total		8	▼	-20.0%	-2
	GRAND TOTAL		19	▼	-5.0%	-1

Category	Summary	Change	% Change	Absolute Change
Adult Criminal	5	▼	+25.0%	+1
Child Dependency	1	A	-	+1
Child in Need of Services/Supervision	0	▼	-100.0%	-1
Custody and Visitation	3	A	+200.0%	+2
Delinquency	0	▼	-100.0%	-4
Juvenile Miscellaneous	2	A	+100.0%	+1
New to Workload Study	0	▼	-100.0%	-1
Other	3	\Leftrightarrow		0
Protective Orders	1	\leftrightarrow		0
Support	2	\leftrightarrow		0
Traffic	2	\leftrightarrow		0
GRAND TOTAL	19	▼	-5.0%	-1

^{*} Compared to same time period as previous year

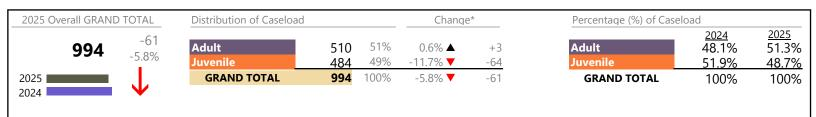
^{**} Case Type Categories are defined in the 2017 Virginia Judicial Workload Assessment

Alexandria

FIPS: 510

District: 18

January 2025 thru March 2025 Filings (Compared to January 2024 thru March 2024)



Filings by Division & Code

Division	Case Type Description	Code	Summary	Change	% Change	Absolute Change
Adult	Misdemeanor	CM	131	▼	-0.8%	-1
Adult	Civil Support	VS	120	A	+29.0%	+27
	Other	ОТ	120	▼	-9.8%	-13
	Felony	CF	37	A	+2.8%	+1
	Family Abuse - Protective Order	FP	31	▼	-18.4%	-7
	Show Cause	SC	30	A	+3.4%	+1
	Capias	CA	19	A	-32.1%	-9
	Motion - Protective Order	MP	7	A	+75.0%	+3
	Protective Order	PC	5	▼	-16.7%	-1
	Restricted License for Non-Support	SL	5	A	-	+5
	Violation of Protective Order	PV	3	A	+50.0%	+1
	Bond Forfeiture	BF	1	▼	-83.3%	-5
	Non-Family Abuse Protective Order	AP	11_		-	+1
	Total		510	A	0.6%	+3
Juvenile	Custody Visitation	CV	209	▼	-19.3%	-50
Javenne	Misdemeanor	DM	90	A	+18.4%	+14
	Felony	DF	56	A	+43.6%	+17
	Status	ST	41	▼	-26.8%	-15
	Paternity	PT	15	A	+50.0%	+5
	Abuse and Neglect	AN	11	A	+175.0%	+7
	Truancy	TR	10	A	+233.3%	+7
	Foster Care Review	FC	7	▼	-50.0%	-7
	Initial Foster Care	IF	7	▼	-41.7%	-5
	Temporary Detention Order	TD	7	A	+133.3%	+4
	Permanency Planning	PH	6	▼	-33.3%	-3
	Traffic	T	6	▼	-53.8%	-7
	Voluntary Continuing Services and Suppor	rt Agreen VA	5	A	-	+5
	Emergency Custody Order	EC	4	A	+100.0%	+2
	Motion - Protective Order	MP	3	▼	-75.0%	-9
	Other	ОТ	2	▼	-33.3%	-1
	Relief of Custody	CR	2	A	+100.0%	+1
	Special Immigrant Juvenile Status	SI	2	▼	-88.9%	-16
	Non-Family Abuse Protective Order	AP	1	▼	-80.0%	-4
	Civil Violation	CI	0	▼	-100.0%	-4
	Family Abuse - Protective Order	FP	0	▼	-100.0%	-2
	Show Cause	SC	0	▼	-100.0%	-2
	Terminate Parental Rights	TP	0	▼	-100.0%	-1
	Total		484	▼	-11.7%	-64
	GRAND TOTAL		994	▼	-5.8%	-61

Filings by Major Case Category**

Category	Summary	Change	% Change	Absolute Change
Adult Criminal	213	▼	-6.2%	-14
Child Dependency	38	A	-7.3%	-3
Child in Need of Services/Supervision	10	A	+233.3%	+7
Custody and Visitation	224	A	-16.7%	-45
Delinquency	146	▼	+24.8%	+29

^{*} Compared to same time period as previous year

4/14/2025 10:37:33AM

^{**} Case Type Categories are defined in the 2017 Virginia Judicial Workload Assessment

The data reported reflect the case management system. The case types reported may not necessitate judicial involvement.

CPSS - JC	MS CASELOAD	STATISTICS OF TH	E JUVENILE & DOMESTIC REL	ATIONS DISTRICT COURTS
-----------	-------------	------------------	---------------------------	------------------------

January 2025 thru March 2025 Filings (Compared to January 2024 thru March 2024)

Ale	xandria
District: 18	FIPS: 510

Juvenile Miscellaneous	41	▼	-26.8%	-15
New to Workload Study	2	▼	-90.9%	-20
Other	133	A	-5.7%	-8
Protective Orders	43	A	-29.5%	-18
Support	138	A	+31.4%	+33
Traffic	6	▼	-53.8%	-7
GRAND TOTAL	994	▼	-5.8%	-61

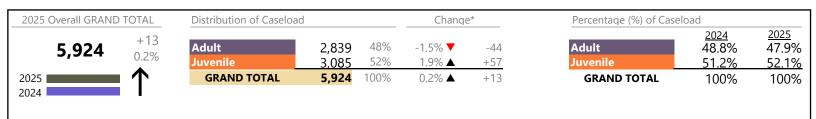
The data reported reflect the case management system. The case types reported may not necessitate judicial involvement.

^{*} Compared to same time period as previous year

^{**} Case Type Categories are defined in the 2017 Virginia Judicial Workload Assessment

January 2025 thru March 2025 Filings (Compared to January 2024 thru March 2024)

Fairfax District: 19 FIPS: 059



Filings by Division & Code

Division	Case Type Description	Code	Summary	Change	% Change	Absolute Change
Adult	Misdemeanor	CM	731	▼	-4.9%	-38
Addit	Civil Support	VS	582	A	+19.0%	+93
	Other	OT	460	▼	-18.9%	-107
	Show Cause	SC	327	A	+13.5%	+39
	Felony	CF	305	▼	-9.2%	-31
	Family Abuse - Protective Order	FP	258	▼	-4.1%	-11
	Capias	CA	140	A	+15.7%	+19
	Non-Family Abuse Protective Order	AP	13	\leftrightarrow		-
	Protective Order	PC	13	A	+8.3%	+1
	Remand Support	RS	8	▼	-50.0%	-8
	Violation of Protective Order	PV	2	▼	-33.3%	-1
	Total		2,839	▼	-1.5%	-44
Juvenile	Custody Visitation	CV	1,329	A	+9.0%	+110
barcinic	Status	ST	339	A	-22.6%	-99
	Misdemeanor	DM	325	▼	-18.1%	-72
	Traffic	Т	314	A	+48.1%	+102
	Special Immigrant Juvenile Status	SI	222	A	+115.5%	+119
	Felony	DF	172	▼	-7.5%	-14
	Permanency Planning	PH	58	A	+34.9%	+15
	Temporary Detention Order	TD	56	▼	-1.8%	-1
	Foster Care Review	FC	42	A	+55.6%	+15
	Abuse and Neglect	AN	35	▼	-27.1%	-13
	Show Cause	SC	35	▼	-5.4%	-2
	Terminate Parental Rights	TP	25	A	+25.0%	+5
	Paternity	PT	23	▼	-54.9%	-28
	Voluntary Continuing Services and Suppor	-	19	A	+171.4%	+12
	Remand Custody	RC	16	▼	-15.8%	-3
	Remand Visitation	RV	16	▼	-15.8%	-3
	Initial Foster Care	IF	15	▼	-21.1%	-4
	Capias	CA	12	▼	-68.4%	-26
	Truancy	TR	9	▼	-25.0%	-3
	Emergency Custody Order	EC	7	▼	-22.2%	-2
	Non-Family Abuse Protective Order	AP	7	▼	-77.4%	-24
	Civil Violation	CI	3	▼	-83.3%	-15
	Family Abuse - Protective Order	FP	3	A	+200.0%	+2
	Juvenile Support	JS	1	A	-	+1
	Motion - Protective Order	MP	1	▼	-75.0%	-3
	Relief of Custody Child In Need of Services Emancipation	CR	1	A	-	+1
		CS	0	▼	-100.0%	-3
		EP	0	▼	-100.0%	-1
	Entrustment	ET	0	▼	-100.0%	-2
	Other	ОТ	0	▼	-100.0%	-6
	Protective Order	PC	0	▼	-100.0%	-1
	Total		3,085	A .	1.9%	+57
	GRAND TOTAL		5,924	A	0.2%	+13

^{*} Compared to same time period as previous year

^{**} Case Type Categories are defined in the 2017 Virginia Judicial Workload Assessment

January 2025 thru March 2025 Filings (Compared to January 2024 thru March 2024)

Fairfax
District: 19 FIPS: 059


Filings by Major Case Category**				
Category	Summary	Change	% Change	Absolute Change
Adult Criminal	1,297	▼	-5.3%	-72
Child Dependency	195	A	+17.5%	+29
Child in Need of Services/Supervision	10	▼	-37.5%	-6
Custody and Visitation	1,353	▼	+6.0%	+77
Delinquency	542	▼	-16.9%	-110
Juvenile Miscellaneous	339	A	-22.8%	-100
New to Workload Study	225	A	+86.0%	+104
Other	563	▼	-18.8%	-130
Protective Orders	282	A	-11.3%	-36
Support	804	A	+23.9%	+155
Traffic	314	A	+48.1%	+102
GRAND TOTAL	5,924	A	0.2%	+13

^{*} Compared to same time period as previous year

^{**} Case Type Categories are defined in the 2017 Virginia Judicial Workload Assessment

January 2025 thru March 2025 Filings (Compared to January 2024 thru March 2024)

Fauquier District: 20 FIPS: 061



Filings by Division & Code

Division	Case Type Description	Code	Summary	Change	% Change	Absolute Change
Adult	Civil Support	VS	55	▼	-11.3%	
Addit	Misdemeanor	CM	52	A	+26.8%	+1
	Show Cause	SC	35	▼	-39.7%	-23
	Other	OT	28	A	+27.3%	+ (
	Family Abuse - Protective Order	FP	19	▼	-17.4%	
	Felony	CF	12	A	+9.1%	+
	Capias	CA	10	▼	-37.5%	-
	Remand Support	RS	6	▼	-40.0%	-
	Motion - Protective Order	MP	5	▼	-28.6%	-
	Violation of Protective Order	PV	4	A	-	+
	Non-Family Abuse Protective Order	AP	1	A	-	+
	Protective Order	PC	0		-100.0%	
	Total		227	▼	-9.6%	-2
Juvenile	Custody Visitation	CV	181	▼	-30.7%	-8
Javenne	Misdemeanor	DM	45	▼	-16.7%	-
	Traffic	T	22	▼	-52.2%	-2
	Foster Care Review	FC	11	A	+57.1%	+
	Abuse and Neglect	AN	9	A	+12.5%	+
	Remand Visitation	RV	7	▼	-30.0%	-
	Remand Custody	RC	6	▼	-45.5%	-
	Entrustment	ET	4	A	+33.3%	+
	Felony	DF	4	▼	-50.0%	-
	Motion - Protective Order	MP	4	A	+33.3%	+
	Terminate Parental Rights	TP	4	▼	-20.0%	-
	Civil Violation	CI	3	A	+50.0%	+
	Paternity	PT	3	A	+200.0%	+
	Temporary Detention Order	TD	3	A	-	+
	Family Abuse - Protective Order	FP	2	A	-	+
	Show Cause	SC	2	A	-	+
	Truancy	TR	2	A	+100.0%	+
	Initial Foster Care	IF	1	▼	-75.0%	-
	Permanency Planning	PH	1	▼	-50.0%	-
	Status	ST	1	A	-	+
	Child at Risk	RI	0	▼	-100.0%	-
	Child In Need of Services	CS	0	▼	-100.0%	-
	Non-Family Abuse Protective Order	AP	0	▼	-100.0%	-
	Voluntary Continuing Services and Support	Agreen VA	0	▼	-100.0%	
	Total		315	▼	-28.1%	-123
GRAND TOTAL			542	▼	-21.3%	-147

Filings by Major Case Category**

Category	Summary	Change	% Change	Absolute Change
Adult Criminal	95	A	-13.6%	-15
Child Dependency	30	▼	-11.8%	-4
Child in Need of Services/Supervision	3	A	-40.0%	-2
Custody and Visitation	184	A	-29.8%	-78
Delinquency	50	A	-19.4%	-12

^{*} Compared to same time period as previous year

^{**} Case Type Categories are defined in the 2017 Virginia Judicial Workload Assessment

The data reported reflect the case management system. The case types reported may not necessitate judicial involvement.

January 2025 thru March 2025 Filings (Compared to January 2024 thru March 2024)

F	auquier
District: 20	FIPS: 061

Juvenile Miscellaneous	1	A	-	+1
New to Workload Study	3	A	+50.0%	+1
Other	50	A	-5.7%	-3
Protective Orders	31	A	-13.9%	-5
Support	73	▼	-7.6%	-6
Traffic	22	▼	-52.2%	-24
GRAND TOTAL	542	▼	-21.3%	-147

The data reported reflect the case management system. The case types reported may not necessitate judicial involvement.

^{*} Compared to same time period as previous year

^{**} Case Type Categories are defined in the 2017 Virginia Judicial Workload Assessment

Loudoun

January 2025 thru March 2025 Filings (Compared to January 2024 thru March 2024)

District: 20 FIPS: 107



Filings by Division & Code

Division	Case Type Description	Code	Summary	Change	% Change	Absolute Change
Adult	Misdemeanor	CM	155	▼	-17.1%	-32
Addit	Show Cause	SC	144	A	+18.0%	+22
	Civil Support	VS	123	▼	-6.8%	-5
	Other	OT	109	▼	-13.5%	-17
	Family Abuse - Protective Order	FP	70	▼	-2.8%	-2
	Felony	CF	65	▼	-12.2%	-9
	Capias	CA	30	▼	-36.2%	-17
	Motion - Protective Order	MP	9	▼	-40.0%	-(
	Remand Support	RS	6	\Leftrightarrow		
	Violation of Protective Order	PV	6	\leftrightarrow		
	Non-Family Abuse Protective Order	AP	2		-	+2
	Total	-	719	▼	-8.6%	-68
Juvenile	Custody Visitation	CV	386	▼	-12.7%	-56
Javenne	Misdemeanor	DM	128	▼	-9.9%	-14
	Traffic	Т	96	▼	-33.8%	-49
	Mental Commitment	MC	36	A	+800.0%	+32
	Felony	DF	33	▼	-17.5%	-7
	Special Immigrant Juvenile Status	SI	19	A	-	+19
	Truancy	TR	14	A	+600.0%	+12
	Permanency Planning	PH	11	A	+10.0%	+1
	Foster Care Review	FC	9	A	+12.5%	+1
	Temporary Detention Order	TD	9	▼	-25.0%	-3
	Abuse and Neglect	AN	8	A	+100.0%	+4
	Capias	CA	8	A	+300.0%	+6
	Remand Custody	RC	8	\leftrightarrow		
	Status	ST	6	▼	-45.5%	-1
	Remand Visitation	RV	5	▼	-37.5%	-3
	Child In Need of Services	CS	4	\leftrightarrow		
	Emergency Custody Order	EC	4	▼	-20.0%	-1
	Non-Family Abuse Protective Order	AP	4	A	+100.0%	+2
	Paternity	PT	4	▼	-20.0%	-1
	Terminate Parental Rights	TP	4	▼	-77.8%	-14
	Motion - Protective Order	MP	3	A	+50.0%	+1
	Show Cause	SC	3	▼	-50.0%	-3
	Family Abuse - Protective Order	FP	2	A	-	+2
	Initial Foster Care	IF	2	▼	-71.4%	- 5
	Relief of Custody	CR	2	A	-	+2
	Entrustment	ET	1	A	-	+1
	Voluntary Continuing Services and Support	t Agreen VA	11	A	-	+1
	Civil Violation	CI	0	▼	-100.0%	-1
	Total		810	▼	-8.8%	-78
	GRAND TOTAL		1,529	▼	-8.7%	-146

Filings by Major Case Category**

Category	Summary	Change	% Change	Absolute Change
Adult Criminal	350	▼	-11.2%	-44
Child Dependency	38	A	-19.1%	-9

^{*} Compared to same time period as previous year

4/14/2025 10:37:33AM

^{**} Case Type Categories are defined in the 2017 Virginia Judicial Workload Assessment

The data reported reflect the case management system. The case types reported may not necessitate judicial involvement.

January 2025 thru March 2025 Filings (Compared to January 2024 thru March 2024)

Le	oudoun
District: 20	FIPS: 107

Child in Need of Services/Supervision	18	A	+200.0%	+12
Custody and Visitation	390	▼	-12.8%	-57
Delinquency	172	A	-9.5%	-18
Juvenile Miscellaneous	6	▼	-45.5%	-5
New to Workload Study	19	A	+1,800.0%	+18
Other	177	A	+4.7%	+8
Protective Orders	90	A	-1.1%	-1
Support	173	▼	-0.6%	-1
Traffic	96	▼	-33.8%	-49
GRAND TOTAL	1,529	▼	-8.7%	-146

The data reported reflect the case management system. The case types reported may not necessitate judicial involvement.

^{*} Compared to same time period as previous year

^{**} Case Type Categories are defined in the 2017 Virginia Judicial Workload Assessment

January 2025 thru March 2025 Filings (Compared to January 2024 thru March 2024)

Rappahannock
District: 20 FIPS: 157



Filings by Division & Code

Division	Case Type Description	Code	Summary	Change	% Change	Absolute Change
Adult	Civil Support	VS	7	A	+133.3%	+4
Adult	Show Cause	SC	6	A	+100.0%	+3
	Misdemeanor	CM	5	▼	-28.6%	-2
	Felony	CF	4	▼	-33.3%	-2
	Other	OT	4	▼	-33.3%	-2
	Family Abuse - Protective Order	FP	3	A	+50.0%	+1
	Capias	CA	1	A	-	+1
	Motion - Protective Order	MP	1	\leftrightarrow		-
	Remand Support	RS	0	▼	-100.0%	-3
	Total		31		0.0%	0
Juvenile	Custody Visitation	CV	18	A	+12.5%	+2
Juvernie	Traffic	T	8	▼	-33.3%	-4
	Misdemeanor	DM	7	▼	-12.5%	-1
	Foster Care Review	FC	2	A	-	+2
	Permanency Planning	PH	1	A	-	+1
	Remand Custody	RC	0	▼	-100.0%	-6
	Remand Visitation	RV	0	▼	-100.0%	-6
	Total		36	▼	-25.0%	-12
	GRAND TOTAL		67	▼	-15.2%	-12

Category	Summary	Change	% Change	Absolute Change
Adult Criminal	16	A	+14.3%	+2
Child Dependency	3	A	-	+3
Custody and Visitation	18	A	+12.5%	+2
Delinquency	7	▼	-12.5%	-1
Other	4	▼	-81.0%	-17
Protective Orders	4	A	+33.3%	+1
Support	7	A	+40.0%	+2
Traffic	8	▼	-33.3%	-4
GRAND TOTAL	67	▼	-15.2%	-12


^{*} Compared to same time period as previous year

^{**} Case Type Categories are defined in the 2017 Virginia Judicial Workload Assessment

January 2025 thru March 2025 Filings (Compared to January 2024 thru March 2024)

Henry

District: 21 FIPS: 089



Filings by Division & Code

Division	Case Type Description	Code	Summary	Change	% Change	Absolute Chang
Adult	Show Cause	SC	145	A	+101.4%	+7
Addit	Civil Support	VS	125	▼	-18.3%	-2
	Misdemeanor	CM	70	▼	-28.6%	-2
	Other	ОТ	55	▼	-23.6%	-1
	Felony	CF	38	A	+46.2%	+12
	Family Abuse - Protective Order	FP	33	A	+6.5%	+2
	Capias	CA	32	A	+6.7%	+2
	Motion - Protective Order	MP	8	▼	-27.3%	-3
	Violation of Protective Order	PV	4	A	+300.0%	+3
	Non-Family Abuse Protective Order	AP	3	▼	-25.0%	
	Protective Order	PC	2	▼	-33.3%	
	Remand Support	RS	2	A	-	+2
	Bond Forfeiture	BF	0	▼	-100.0%	-1
	Restricted License for Non-Support	SL	0	▼	-100.0%	-1
	Total		517	A	2.8%	+14
luvenile	Custody Visitation	CV	302	A	+0.3%	+1
uveille	Misdemeanor	DM	41	A	+115.8%	+22
	Abuse and Neglect	AN	21	A	+40.0%	+6
	Permanency Planning	PH	18	A	+28.6%	+4
	Foster Care Review	FC	13	▼	-35.0%	-7
	Status	ST	12	▼	-47.8%	-11
	Felony	DF	11	A	+266.7%	+
	Terminate Parental Rights	TP	11	A	-	+11
	Temporary Detention Order	TD	7	▼	-22.2%	-2
	Initial Foster Care	IF	6	▼	-45.5%	-5
	Paternity	PT	6	▼	-60.0%	_9
	Traffic	Т	6	▼	-73.9%	-17
	Remand Custody	RC	4	A	-	+4
	Remand Visitation	RV	4	A	-	+4
	Relief of Custody	CR	3	•	_	+3
	Emergency Custody Order	EC	2	A	+100.0%	+1
	Motion - Protective Order	MP	2	_	-	+2
	Non-Family Abuse Protective Order	AP	2	_	_	+2
	Other	ОТ	2	_	_	+2
	Capias	CA	1	_	-50.0%	-1
	Child In Need of Services	CS	1	Å	50.070	+1
	Entrustment	ET	1	_	_	+1
	Truancy	TR	1	<u> </u>	_	+1
	Emancipation	EP	0	—	-100.0%	-1
	Special Immigrant Juvenile Status	SI	0	. · · · · · · · · · · · · · · · · · · ·	-100.0%	-2
	Total	31	477	A	3.9%	+18
	GRAND TOTAL		994	A	3.3%	+32

Category	Summary	Change	% Change	Absolute Change
Adult Criminal	181	A	-12.6%	-26
Child Dependency	73	A	+21.7%	+13

^{*} Compared to same time period as previous year

^{**} Case Type Categories are defined in the 2017 Virginia Judicial Workload Assessment

January 2025 thru March 2025 Filings (Compared to January 2024 thru March 2024)

Henry
District: 21 FIPS: 089

Child in Need of Services/Supervision	2	A	-	+2
Custody and Visitation	308	▼	-2.5%	-8
Delinquency	53	A	+120.8%	+29
Juvenile Miscellaneous	13	A	-45.8%	-11
New to Workload Study	0	▼	-100.0%	-2
Other	75	A	-8.5%	-7
Protective Orders	48	A	+4.3%	+2
Support	235	A	+32.0%	+57
Traffic	6	▼	-73.9%	-17
GRAND TOTAL	994	A	3.3%	+32

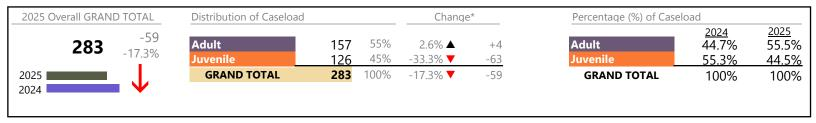
^{*} Compared to same time period as previous year

^{**} Case Type Categories are defined in the 2017 Virginia Judicial Workload Assessment

Martinsville

January 2025 thru March 2025 Filings (Compared to January 2024 thru March 2024)

District: 21 FIPS: 690



Filings by Division & Code

Division	Case Type Description	Code	Summary	Change	% Change	Absolute Change
Adult	Show Cause	SC	65	A	+71.1%	+27
Adult	Civil Support	VS	34	▼	-29.2%	-14
	Misdemeanor	CM	19	▼	-32.1%	-9
	Other	OT	15	▼	-21.1%	-4
	Capias	CA	8	A	+33.3%	+2
	Felony	CF	8	\Leftrightarrow		-
	Family Abuse - Protective Order	FP	4	A	+33.3%	+1
	Motion - Protective Order	MP	2	A	+100.0%	+1
	Restricted License for Non-Support	SL	1	A	-	+1
	Violation of Protective Order	PV	1	▼	-50.0%	-1
	Total		157	A	2.6%	+4
Juvenile	Custody Visitation	CV	83	▼	-27.2%	-31
Juvernie	Misdemeanor	DM	11	▼	-52.2%	-12
	Felony	DF	7	▼	-53.3%	-8
	Traffic	Т	7	▼	-12.5%	-1
	Abuse and Neglect	AN	5	A	-	+5
	Capias	CA	3	A	+200.0%	+2
	Foster Care Review	FC	2	A	-	+2
	Paternity	PT	2	▼	-33.3%	-1
	Permanency Planning	PH	2	▼	-60.0%	-3
	Child In Need of Services	CS	1	A	-	+1
	Non-Family Abuse Protective Order	AP	1	A	-	+1
	Truancy	TR	1	▼	-66.7%	-2
	Voluntary Continuing Services and Supp	ort Agreen VA	1	A	-	+1
	Child at Risk	RI	0	▼	-100.0%	-7
	Emergency Custody Order	EC	0	▼	-100.0%	-2
	Initial Foster Care	IF	0	▼	-100.0%	-1
	Relief of Custody	CR	0	▼	-100.0%	-1
	Remand Custody	RC	0	▼	-100.0%	-1
	Remand Visitation	RV	0	▼	-100.0%	-1
	Status	ST	0	▼	-100.0%	-1
	Temporary Detention Order	TD	0	▼	-100.0%	-3
	Total		126	▼	-33.3%	-63

Category	Summary	Change	% Change	Absolute Change
Adult Criminal	61	▼	-7.6%	-5
Child Dependency	10	A	-28.6%	-4
Child in Need of Services/Supervision	2	A	-33.3%	-1
Custody and Visitation	85	▼	-27.4%	-32
Delinquency	21	A	-46.2%	-18
Juvenile Miscellaneous	0	▼	-100.0%	-1
Other	15	▼	-42.3%	-11
Protective Orders	7	A	+75.0%	+3
Support	75	A	+17.2%	+11

^{*} Compared to same time period as previous year

^{**} Case Type Categories are defined in the 2017 Virginia Judicial Workload Assessment

The data reported reflect the case management system. The case types reported may not necessitate judicial involvement.

January 2025 thru March 2025 Filings (Compared to January 2024 thru March 2024)

Martinsville
District: 21 FIPS: 690

Traffic	7	▼	-12.5%	-1
GRAND TOTAL	283	•	-17.3%	-59

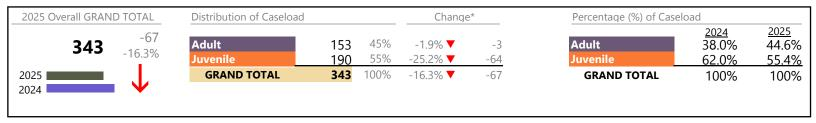
^{*} Compared to same time period as previous year

^{**} Case Type Categories are defined in the 2017 Virginia Judicial Workload Assessment

January 2025 thru March 2025 Filings (Compared to January 2024 thru March 2024)

Patrick

District: 21 FIPS: 141



Filings by Division & Code

Division	Case Type Description	Code	Summary	Change	% Change	Absolute Change
Adult	Show Cause	SC	43	A	+38.7%	+12
Addit	Civil Support	VS	39	A	+5.4%	+2
	Misdemeanor	CM	34	A	+3.0%	+1
	Family Abuse - Protective Order	FP	13	A	+30.0%	+3
	Other	OT	8	▼	-20.0%	-2
	Felony	CF	6	▼	-75.0%	-18
	Capias	CA	5	A	+150.0%	+3
	Motion - Protective Order	MP	2	▼	-66.7%	-4
	Remand Support	RS	2	\leftrightarrow		-
	Violation Family Abuse Protective Order	PS	1	A	-	+1
	Non-Family Abuse Protective Order	AP	0	▼	-100.0%	-1
	Total		153	▼	-1.9%	-3
Juvenile	Custody Visitation	CV	115	▼	-24.8%	-38
Javenne	Permanency Planning	PH	19	A	+58.3%	+7
	Misdemeanor	DM	10	A	+150.0%	+6
	Traffic	Т	8	A	+60.0%	+3
	Abuse and Neglect	AN	6	▼	-76.9%	-20
	Paternity	PT	6	A	+20.0%	+1
	Terminate Parental Rights	TP	4	▼	-66.7%	-8
	Remand Custody	RC	3	▼	-50.0%	-3
	Remand Visitation	RV	3	▼	-50.0%	-3
	Status	ST	3	A	-	+3
	Temporary Detention Order	TD	3	A	+200.0%	+2
	Emergency Custody Order	EC	2	A	+100.0%	+1
	Family Abuse - Protective Order	FP	2	A	-	+2
	Felony	DF	2	A	+100.0%	+1
	Voluntary Continuing Services and Support	Agreen VA	2	\leftrightarrow		-
	Entrustment	ET	1	A	-	+1
	Non-Family Abuse Protective Order	AP	1	A	-	+1
	Capias	CA	0	▼	-100.0%	-1
	Child In Need of Services	CS	0	▼	-100.0%	-1
	Foster Care Review	FC	0	▼	-100.0%	-13
	Initial Foster Care	IF	0	▼	-100.0%	-2
	Motion - Protective Order	MP	0	▼	-100.0%	-3
	Total		190	▼	-25.2%	-64
	GRAND TOTAL		343	▼	-16.3%	-67

Category	Summary	Change	% Change	Absolute Change
Adult Criminal	57	A	-32.1%	-27
Child Dependency	32	A	-52.2%	-35
Child in Need of Services/Supervision	0	▼	-100.0%	-1
Custody and Visitation	121	▼	-23.4%	-37
Delinquency	12	A	+100.0%	+6
Juvenile Miscellaneous	3	A	-	+3
Other	21	A	-19.2%	-5

^{*} Compared to same time period as previous year

^{**} Case Type Categories are defined in the 2017 Virginia Judicial Workload Assessment

CPSS - JCMS CASELOAD STATISTICS OF THE JUVENILE & DOMESTIC RELATIONS DISTRICT COURTS January 2025 thru March 2025 Filings (Compared to January 2024 thru March 2024)			District: 21	Patrick FIPS: 141
Protective Orders Support	18 71	A	-10.0% +65.1%	-2 +28
Traffic	8	A	+60.0%	+3
GRAND TOTAL	343	▼	-16.3%	-67

The data reported reflect the case management system. The case types reported may not necessitate judicial involvement.

4/14/2025 10:37:33AM

^{*} Compared to same time period as previous year

^{**} Case Type Categories are defined in the 2017 Virginia Judicial Workload Assessment

January 2025 thru March 2025 Filings (Compared to January 2024 thru March 2024)

Danville District: 22 FIPS: 590

2025 Overall GRAND TOTAL Distribution of Caseload Change* Percentage (%) of Caseload 2025 70.2% <u>2024</u> +32 70% 12.2% 🔺 Adult Adult 661 +72 64.8% 3.5% Juvenile 30% -12.5% **T** -40 35.2% 29.8% 280 Juvenile **GRAND TOTAL GRAND TOTAL** 2025 | 941 100% 3.5% ▲ +32 100% 100% 2024

Filings by Division & Code

gs wy 2111310						
Division	Case Type Description	Code	Summary	Change	% Change	Absolute Change
Adult	Show Cause	SC	155	A	+93.8%	+75
Adult	Misdemeanor	CM	133	▼	-17.4%	-28
	Other	ОТ	128	▼	-2.3%	-3
	Civil Support	VS	89	A	+4.7%	+4
	Capias	CA	67	▼	-16.3%	-13
	Family Abuse - Protective Order	FP	43	A	+126.3%	+24
	Felony	CF	39	A	+56.0%	+14
	Non-Family Abuse Protective Order	AP	5	A	+25.0%	+ ^
	Motion - Protective Order	MP	1	▼	-50.0%	
	Violation of Protective Order	PV	1	▼	-50.0%	
	Total		661	A	12.2%	+72
Juvenile	Custody Visitation	CV	99	▼	-40.0%	-66
Javenne	Truancy	TR	45	A	+32.4%	+1
	Misdemeanor	DM	43	▼	-17.3%	-9
	Status	ST	22	A	+46.7%	+
	Felony	DF	19	A	+5.6%	+
	Permanency Planning	PH	12	A	+50.0%	+4
	Traffic	Т	8	A	+60.0%	+3
	Initial Foster Care	IF	6	A	+100.0%	+
	Paternity	PT	6	A	+100.0%	+
	Foster Care Review	FC	4	A	+100.0%	+
	Terminate Parental Rights	TP	4	\Leftrightarrow		
	Abuse and Neglect	AN	3	A	+200.0%	+
	Child In Need of Services	CS	2	\leftrightarrow		
	Family Abuse - Protective Order	FP	2	A	-	+
	Other	ОТ	2	A	_	+
	Non-Family Abuse Protective Order	AP	1	A	-	+
	Special Immigrant Juvenile Status	SI	1	A	-	+
	Temporary Detention Order	TD	1	▼	-66.7%	-:
	Civil Violation	CI	0	▼	-100.0%	
	Emancipation	EP	0	▼	-100.0%	
	Emergency Custody Order	EC	0	▼	-100.0%	
	Entrustment	ET	0	▼	-100.0%	
	Mental Commitment	MC	Ő	▼	-100.0%	
	Total		280	▼	-12.5%	-40
	GRAND TOTAL		941	A	3.5%	+32

Category	Summary	Change	% Change	Absolute Change
Adult Criminal	316	▼	-7.1%	-24
Child Dependency	29	A	+52.6%	+10
Child in Need of Services/Supervision	47	A	+30.6%	+11
Custody and Visitation	105	A	-37.5%	-63
Delinquency	62	▼	-11.4%	-8
Juvenile Miscellaneous	22	A	+37.5%	+6
New to Workload Study	1	A		0

^{*} Compared to same time period as previous year

^{**} Case Type Categories are defined in the 2017 Virginia Judicial Workload Assessment

CPSS - JCMS CASELOAD STATISTICS OF THE JUVENILE & DOMESTIC RELATIONS DISTRICT COU

January 2025 thru March 2025 Filings (Compared to January 2024 thru March 2024)

January 2025 thru March 2025 Filings (Compared to January 2024	thru March 2024)		District: 22	2 FIPS: 590
Other	131	A	-3.7%	-5
Protective Orders	52	A	+108.0%	+27
Support	168	A	+80.6%	+75
Traffic	8	A	+60.0%	+3
GRAND TOTAL	941	A	3.5%	+32

Danville

^{*} Compared to same time period as previous year

^{**} Case Type Categories are defined in the 2017 Virginia Judicial Workload Assessment

January 2025 thru March 2025 Filings (Compared to January 2024 thru March 2024)

Franklin County
District: 22 FIPS: 067



Filings by Division & Code

Division	Case Type Description	Code	Summary	Change	% Change	Absolute Change
	Civil Support	VS	104		+26.8%	+22
Adult	Misdemeanor	CM	94	*	-26.0%	-33
	Show Cause	SC	66	Ă	+17.9%	+10
	Other	OT	60	•	-7.7%	-5
	Felony	CF	59	Ă	+353.8%	+46
	Family Abuse - Protective Order	FP	27	•	-3.6%	-1
	Capias	CA	27 14		+40.0%	+4
	Motion - Protective Order	MP		A	+250.0%	+4
		AP	7	•		-10
	Non-Family Abuse Protective Order		5	•	-66.7%	
	Violation of Protective Order	PV	5	A	+66.7%	+2
	Restricted License for Non-Support	SL	1	<u> </u>	-	+1
	Remand Support	RS	0	<u> </u>	-100.0%	-2
	Total		442		9.7%	+39
Juvenile	Custody Visitation	CV	225	▼	-11.1%	-28
Javenne	Misdemeanor	DM	61	▼	-29.9%	-26
	Abuse and Neglect	AN	24	▼	-42.9%	-18
	Felony	DF	19	A	+46.2%	+6
	Traffic	T	13	A	+30.0%	+3
	Motion - Protective Order	MP	12	▼	-33.3%	-6
	Initial Foster Care	IF	9	A	+28.6%	+2
	Foster Care Review	FC	8	▼	-38.5%	-5
	Permanency Planning	PH	8	▼	-27.3%	-3
	Status	ST	8	▼	-33.3%	-4
	Child In Need of Services	CS	4	▼	-42.9%	-3
	Non-Family Abuse Protective Order	AP	4	A	+100.0%	+2
	Paternity	PT	3	A	+50.0%	+1
	Truancy	TR	3	▼	-75.0%	-9
	Restoration of Parental Rights	RR	2	A	-	+2
	Voluntary Continuing Services and Suppor	rt Agreen VA	2	A	_	+2
	Entrustment	ET	- 1	A	_	+1
	Terminate Parental Rights	TP	1	A	-	+1
	Relief of Custody	CR	Ö	▼	-100.0%	-5
	Remand Custody	RC	0	▼	-100.0%	-14
	Remand Visitation	RV	Ö	▼	-100.0%	-16
	Special Immigrant Juvenile Status	SI	Õ	▼	-100.0%	-1
	Total	-	407	▼	-22.5%	-118
	GRAND TOTAL		849	▼	-8.5%	-79

Category	Summary	Change	% Change	Absolute Change
Adult Criminal	193	A	+9.0%	+16
Child Dependency	53	A	-32.1%	-25
Child in Need of Services/Supervision	7	▼	-63.2%	-12
Custody and Visitation	228	A	-10.6%	-27
Delinquency	80	A	-20.0%	-20
Juvenile Miscellaneous	8	▼	-33.3%	-4
New to Workload Study	0	▼	-100.0%	-1

^{*} Compared to same time period as previous year

^{**} Case Type Categories are defined in the 2017 Virginia Judicial Workload Assessment

The data reported reflect the case management system. The case types reported may not necessitate judicial involvement.

January 2025 thru March 2025 Filings (Compared to January 2024 thru March 2024)		Franklin District: 22	FIPS: 067	
Other	62	A	-36.1%	-35
Protective Orders	55	A	-15.4%	-10
Support	150	A	+31.6%	+36
Traffic	13	A	+30.0%	+3
GRAND TOTAL	849	▼	-8.5%	-79

The data reported reflect the case management system. The case types reported may not necessitate judicial involvement.

^{*} Compared to same time period as previous year

^{**} Case Type Categories are defined in the 2017 Virginia Judicial Workload Assessment

PittsylvaniaDistrict: 22 FIPS: 143

January 2025 thru March 2025 Filings (Compared to January 2024 thru March 2024)

2025 Overall GRAND TOTAL Distribution of Caseload Change* Percentage (%) of Caseload <u>2024</u> 47.2% 2025 -142 48% Adult Adult 418 -11.8% **▼** 48.4% -14.1% 52% -16.2% **T** -86 Juvenile 445 Juvenile 52.8% <u>51.6%</u> 2025 **GRAND TOTAL** 863 100% -14.1% **▼** -142 **GRAND TOTAL** 100% 100% 2024

Filings by Division & Code

Adult Civil Support Misdemeanor CM Misdemeanor CA Misdemeanor CA Misdemeanor CA Misdemeanor CM Misdemeanor CM Misdemeanor Misdemeanor CM Misdemeanor Misdemeanor CM Misdemeanor Misdemeanor Misdemeanor Misd	Division	Case Type Description	Code	Summary	Change	% Change	Absolute Change
Misdemeanor	A al14	Civil Support	VS	106	▼	-23.2%	-32
Show Cause SC 80	Adult						
Other OT 62			SC				
Family Abuse - Protective Order		Other	OT		▼		-15
Capias		Family Abuse - Protective Order	FP		A	+46.2%	+12
Non-Family Abuse Protective Order AP 4		Capias	CA		▼	-16.7%	-3
Violation of Protective Order PV 4		Felony	CF	14	A	+100.0%	+7
Motion - Protective Order MP 3			AP	4	A		+1
Restricted License for Non-Support		Violation of Protective Order	PV	4	A		+3
Remand Support RS			MP		A	+50.0%	+1
Violation Family Abuse Protective Order PS Q				· ·		-	+1
Total							
Suvenile Custody Visitation		Violation Family Abuse Protective Order	PS				
Misdemeanor DM 29				418		-11.8%	
Misdemeanor	luvenile		CV				
Abuse and Neglect AN 15	Javenne		DM		A		
Child In Need of Services CS 15 ▲ +25.0% +3 Foster Care Review FC 13 ▲ +62.5% +5 Traffic T 13 ▲ +62.5% +5 Child at Risk RI 10 ▲ +11.1% +1 Non-Family Abuse Protective Order AP 10 ▲ +900.0% +9 Status ST 6 ▲ +200.0% +4 Paternity PT 5 ▼ -44.4% -4 Paternity PT 5 ▼ -28.6% -2 Voluntary Continuing Services and Support Agreen VA 4 ▼ -50.0% -4 Felony DF 3 ▼ -57.1% -4 Felony DF 3 ▼ -57.1% -4 Initial Foster Care IF 3 ▼ -50.0% -3 Relief of Custody CR 3 ▲ +50.0% +1 Terminate Parental Rights TP 2 ▼ -50.0% -2 Capias CA 1 ▲ -							
Foster Care Review FC 13							
Traffic T 13 ▲ +62.5% +5 Child at Risk RI 10 ▲ +11.1% +1 Non-Family Abuse Protective Order AP 10 ▲ +900.0% +9 Status ST 6 ▲ +200.0% +4 Paternity PT 5 ▼ -44.4% -4 Truancy TR 5 ▼ -28.6% -2 Voluntary Continuing Services and Support Agreen VA 4 ▼ -50.0% -4 Felony DF 3 ▼ -57.1% -4 Felony DF 3 ▼ -57.1% -4 Felony DF 3 ▼ -57.1% -4 Felony CR 3 A +50.0% -3 Relief of Custody CR 3 A +50.0% +1 Terminate Parental Rights TP 2 ▼ -50.0% -2 Capias CA					A		
Child at Risk RI 10 ▲ +11.1% +1 Non-Family Abuse Protective Order AP 10 ▲ +900.0% +9 Status ST 6 ▲ +200.0% +4 Paternity PT 5 ▼ -44.4% -4 Truancy TR 5 ▼ -28.6% -2 Voluntary Continuing Services and Support Agreen VA 4 ▼ -50.0% -4 Felony DF 3 ▼ -50.0% -4 Felony DF 3 ▼ -50.0% -4 Initial Foster Care IF 3 ▼ -50.0% -3 Relief of Custody CR 3 ▲ +50.0% +1 Terminate Parental Rights TP 2 ▼ -50.0% -2 Capias CA 1 ▲ - +1 Other OT 1 ▲ - +1 Remand Custody RC 1 A - - +1 Remand Visitation RV 1 A - - +1 Remand Visitation CI O ▼ -100.0% -1							
Non-Family Abuse Protective Order AP 10							
Status ST 6 ▲ +200.0% +4 Paternity PT 5 ▼ -44.4% -4 Truancy TR 5 ▼ -28.6% -2 Voluntary Continuing Services and Support Agreer VA 4 ▼ -50.0% -4 Felony DF 3 ▼ -50.0% -4 Initial Foster Care IF 3 ▼ -50.0% -3 Relief of Custody CR 3 ▲ +50.0% +1 Terminate Parental Rights TP 2 ▼ -50.0% -2 Capias CA 1 ▲ +1 Other OT 1 ▲ +1 Remand Custody RC 1 ▲ +1 Remand Visitation RV 1 ▲ +1 Civil Violation CI 0 ▼ -100.0% -1 Emarcipation EP 0 ▼ -100.0% -1 Emergency Custody Order EC 0 ▼ -100.0% -2							
Paternity PT 5 V -44.4% -4 Truancy TR 5 V -28.6% -2 Voluntary Continuing Services and Support Agreen VA 4 V -50.0% -4 Felony DF 3 V -57.1% -4 Initial Foster Care IF 3 V -57.1% -4 Relief of Custody CR 3 A +50.0% -3 Relief of Custody CR 3 A +50.0% -1 Terminate Parental Rights TP 2 V -50.0% -2 Capias CA 1 A - +1 Other OT 1 A - +1 Remand Custody RC 1 A - +1 Remand Visitation RV 1 A - +1 Civil Violation CI 0 V -100.0% -1 Emarcipation EP					-		
Truancy TR 5 ▼ -28.6% -2 Voluntary Continuing Services and Support Agreem VA 4 ▼ -50.0% -4 Felony DF 3 ▼ -57.1% -4 Initial Foster Care IF 3 ▼ -50.0% -3 Relief of Custody CR 3 ▲ +50.0% +1 Terminate Parental Rights TP 2 ▼ -50.0% -2 Capias CA 1 ▲ - +1 Other OT 1 ▲ - +1 Remand Custody RC 1 ▲ - +1 Remand Visitation RV 1 ▲ - +1 Remand Visitation RV 1 ▲ - +1 Civil Violation CI 0 ▼ -100.0% -1 Emarcipation EP 0 ▼ -100.0% -1 Emergency Custody Order EC 0 ▼ -100.0% -1 Motion - Protective Order MP 0 ▼ -100.0% -2 Temporary Detention Order TD 0 ▼ -100.0% -4 <				6			
Voluntary Continuing Services and Support Agreem VA 4 ▼ -50.0% -4 Felony DF 3 ▼ -57.1% -4 Initial Foster Care IF 3 ▼ -50.0% -3 Relief of Custody CR 3 ▲ +50.0% +1 Terminate Parental Rights TP 2 ▼ -50.0% -2 Capias CA 1 ▲ - +1 Other OT 1 ▲ - +1 Remand Custody RC 1 ▲ - +1 Remand Visitation RV 1 ▲ - +1 Civil Violation CI 0 ▼ -100.0% -1 Emancipation EP 0 ▼ -100.0% -1 Emergency Custody Order EC 0 ▼ -100.0% -1 Motion - Protective Order MP 0 ▼ -100.0% -2 Temporary Detention Order TD 0 ▼ -100.0% -4 Total 445 ▼ -16.2% -86					<u> </u>		
Felony DF 3 ▼ -57.1% -4 Initial Foster Care IF 3 ▼ -50.0% -3 Relief of Custody CR 3 ▲ +50.0% +1 Terminate Parental Rights TP 2 ▼ -50.0% -2 Capias CA 1 ▲ - +1 Other OT 1 ▲ - +1 Remand Custody RC 1 ▲ - +1 Remand Visitation RV 1 ▲ - +1 Civil Violation CI 0 ▼ -100.0% -1 Emancipation EP 0 ▼ -100.0% -1 Emergency Custody Order EC 0 ▼ -100.0% -1 Motion - Protective Order MP 0 ▼ -100.0% -2 Temporary Detention Order TD 0 ▼ -100.0% -4 Total 445 ▼ -16.2% -86					<u> </u>		
Initial Foster Care IF 3							
Relief of Custody CR 3 ▲ +50.0% +1 Terminate Parental Rights TP 2 ▼ -50.0% -2 Capias CA 1 ▲ - +1 Other OT 1 ▲ - +1 Remand Custody RC 1 ▲ - +1 Remand Visitation RV 1 ▲ - +1 Civil Violation CI 0 ▼ -100.0% -1 Emancipation EP 0 ▼ -100.0% -1 Emergency Custody Order EC 0 ▼ -100.0% -1 Motion - Protective Order MP 0 ▼ -100.0% -2 Temporary Detention Order TD 0 ▼ -100.0% -4 Total 445 ▼ -16.2% -86					•		
Terminate Parental Rights TP 2 ▼ -50.0% -2 Capias CA 1 A - +1 Other OT 1 A - +1 Remand Custody RC 1 A - +1 Remand Visitation RV 1 A - +1 Civil Violation CI 0 ▼ -100.0% -1 Emancipation EP 0 ▼ -100.0% -1 Emergency Custody Order EC 0 ▼ -100.0% -1 Motion - Protective Order MP 0 ▼ -100.0% -2 Temporary Detention Order TD 0 ▼ -100.0% -4 Total 445 ▼ -16.2% -86							
Capias CA 1 ▲ - +1 Other OT 1 ▲ - +1 Remand Custody RC 1 ▲ - +1 Remand Visitation RV 1 ▲ - +1 Civil Violation CI 0 ▼ -100.0% -1 Emancipation EP 0 ▼ -100.0% -1 Emergency Custody Order EC 0 ▼ -100.0% -1 Motion - Protective Order MP 0 ▼ -100.0% -2 Temporary Detention Order TD 0 ▼ -100.0% -4 Total 445 ▼ -16.2% -86				3			
Other OT 1 ▲ - +1 Remand Custody RC 1 ▲ - +1 Remand Visitation RV 1 ▲ - +1 Civil Violation CI 0 ▼ -100.0% -1 Emancipation EP 0 ▼ -100.0% -1 Emergency Custody Order EC 0 ▼ -100.0% -1 Motion - Protective Order MP 0 ▼ -100.0% -2 Temporary Detention Order TD 0 ▼ -100.0% -4 Total 445 ▼ -16.2% -86					X	-30.0%	
Remand Custody RC 1 ▲ - +1 Remand Visitation RV 1 ▲ - +1 Civil Violation CI 0 ▼ -100.0% -1 Emancipation EP 0 ▼ -100.0% -1 Emergency Custody Order EC 0 ▼ -100.0% -1 Motion - Protective Order MP 0 ▼ -100.0% -2 Temporary Detention Order TD 0 ▼ -100.0% -4 Total 445 ▼ -16.2% -86				·	_		
Remand Visitation RV 1 ▲ - +1 Civil Violation CI 0 ▼ -100.0% -1 Emancipation EP 0 ▼ -100.0% -1 Emergency Custody Order EC 0 ▼ -100.0% -1 Motion - Protective Order MP 0 ▼ -100.0% -2 Temporary Detention Order TD 0 ▼ -100.0% -4 Total 445 ▼ -16.2% -86				1	1		
Civil Violation CI 0 ▼ -100.0% -1 Emancipation EP 0 ▼ -100.0% -1 Emergency Custody Order EC 0 ▼ -100.0% -1 Motion - Protective Order MP 0 ▼ -100.0% -2 Temporary Detention Order TD 0 ▼ -100.0% -4 Total 445 ▼ -16.2% -86				1		_	
Emancipation EP 0 ▼ -100.0% -1 Emergency Custody Order EC 0 ▼ -100.0% -1 Motion - Protective Order MP 0 ▼ -100.0% -2 Temporary Detention Order TD 0 ▼ -100.0% -4 Total 445 ▼ -16.2% -86				0	-	-100.0%	
Emergency Custody Order EC 0 ▼ -100.0% -1 Motion - Protective Order MP 0 ▼ -100.0% -2 Temporary Detention Order TD 0 ▼ -100.0% -4 Total 445 ▼ -16.2% -86							
Motion - Protective Order MP 0 ✓ -100.0% -2 Temporary Detention Order TD 0 ✓ -100.0% -4 Total 445 ✓ -16.2% -86					· ·		
Temporary Detention Order TD 0 ▼ -100.0% -4 Total 445 ▼ -16.2% -86					· · · · · · · · · · · · · · · · · · ·		
Total 445 ▼ -16.2% -86							
GPAND TOTAL 863 ▼ 14.10/ 14.2							
		GRAND TOTAL		863	▼	-14.1%	-142

Category	Summary	Change	% Change	Absolute Change
Adult Criminal	160	A	-26.6%	-58
Child Dependency	66	_		0

^{*} Compared to same time period as previous year

^{**} Case Type Categories are defined in the 2017 Virginia Judicial Workload Assessment

The data reported reflect the case management system. The case types reported may not necessitate judicial involvement.

January 2025 thru March 2025 Filings (Compared to January 2024 thru March 2024)

PittsylvaniaDistrict: 22 FIPS: 143

Child in Need of Services/Supervision	20	▼	+5.3%	+1
Custody and Visitation	294	▼	-25.0%	-98
Delinquency	33	A	-2.9%	-1
Juvenile Miscellaneous	6	A	+100.0%	+3
New to Workload Study	0	▼	-100.0%	-1
Other	65	A	-21.7%	-18
Protective Orders	55	A	+61.8%	+21
Support	151	A	+2.7%	+4
Traffic	13	A	+62.5%	+5
GRAND TOTAL	863	▼	-14.1%	-142

The data reported reflect the case management system. The case types reported may not necessitate judicial involvement.


^{*} Compared to same time period as previous year

^{**} Case Type Categories are defined in the 2017 Virginia Judicial Workload Assessment

Roanoke

January 2025 thru March 2025 Filings (Compared to January 2024 thru March 2024)

District: 23 FIPS: 770



Filings by Division & Code

Division	Case Type Description	Code	Summary	Change	% Change	Absolute Change
Adult	Misdemeanor	CM	296	A	+10.9%	+29
Addit	Show Cause	SC	263	A	+141.3%	+154
	Civil Support	VS	225	▼	-3.0%	-7
	Other	OT	175	▼	-14.6%	-30
	Family Abuse - Protective Order	FP	110	▼	-7.6%	_g
	Felony	CF	62	A	+44.2%	+19
	Non-Family Abuse Protective Order	AP	13	A	+85.7%	+6
	Motion - Protective Order	MP	10	▼	-41.2%	-7
	Violation of Protective Order	PV	9	A	+28.6%	+2
	Capias	CA	3	▼	-66.7%	-(
	Restricted License for Non-Support	SL	2	A	+100.0%	+1
	Protective Order	PC	1	A	_	+1
	Remand Support	RS	1		-85.7%	-6
	Total		1,170		14.4%	+147
Juvenile	Custody Visitation	CV	824	A	+26.6%	+173
	Misdemeanor	DM	115	A	+4.5%	+5
	Permanency Planning	PH	63	<u> </u>	+12.5%	+ 7
	Truancy	TR	54	A	+5.9%	+3
	Abuse and Neglect	AN	37	▼	-51.9%	-40
	Foster Care Review	FC	33	▼	-21.4%	-9
	Traffic	Т	33	V	-21.4%	-9
	Initial Foster Care	IF	29	<u></u>	-6.5%	-2
	Terminate Parental Rights	TP	29	V	-31.0%	-13
	Felony	DF	28	A	+133.3%	+16
	Status	ST	28	A	+75.0%	+12
	Special Immigrant Juvenile Status	SI	25	<u> </u>	+47.1%	+8
	Temporary Detention Order	TD	25	V	-39.0%	-16
	Motion - Protective Order	MP	16	<u> </u>	+6.7%	+1
	Mental Commitment	MC	14	V	-22.2%	-2
	Non-Family Abuse Protective Order	AP	8		+100.0%	+4
	Paternity	PT	8	·	-11.1%	-1
	Voluntary Continuing Services and Support	-	7	<u> </u>	+133.3%	+4
	Relief of Custody	CR	5	•	-68.8%	-11
	Entrustment	ET	4	<u> </u>	+33.3%	+1
	Remand Custody	RC	4		-63.6%	-7
	Emergency Custody Order	EC	3	V	-75.0%	- <u>G</u>
	Capias	CA	2	⇔	74.40/	-
	Child In Need of Services	CS	2		-71.4%	-5
	Remand Visitation	RV	2	•	-80.0%	-8
	Emancipation	EP	I	A	-	+1
	Other	OT	1	_	100.00/	+1
	Civil Violation	CI	0	▼	-100.0%	-1
	Family Abuse - Protective Order	FP	0		-100.0%	-2
	Restricted Operators License Total	RL		∀	-100.0% 7.5%	-1 + 98
	<u> </u>					
	GRAND TOTAL		2,570	A	10.5%	+245

^{*} Compared to same time period as previous year

^{**} Case Type Categories are defined in the 2017 Virginia Judicial Workload Assessment

The data reported reflect the case management system. The case types reported may not necessitate judicial involvement.

January 2025 thru March 2025 Filings (Compared to January 2024 thru March 2024)

Roanoke
District: 23 FIPS: 770

Filings by Major Case Category**				
Category	Summary	Change	% Change	Absolute Change
Adult Criminal	461	A	+17.0%	+67
Child Dependency	207	▼	-23.3%	-63
Child in Need of Services/Supervision	56	▼	-3.4%	-2
Custody and Visitation	832	A	+26.1%	+172
Delinquency	145	A	+16.9%	+21
Juvenile Miscellaneous	30	A	+87.5%	+14
New to Workload Study	25	▼	+38.9%	+7
Other	224	▼	-26.3%	-80
Protective Orders	157	A	-4.3%	-7
Support	400	A	+46.0%	+126
Traffic	33	▼	-23.3%	-10
GRAND TOTAL	2,570	A	10.5%	+245

^{*} Compared to same time period as previous year

^{**} Case Type Categories are defined in the 2017 Virginia Judicial Workload Assessment

January 2025 thru March 2025 Filings (Compared to January 2024 thru March 2024)

Roanoke County
District: 23 FIPS: 161



Filings by Division & Code

Division	Case Type Description	Code	Summary	Change	% Change	Absolute Change
Adult	Misdemeanor	CM	105	A	+8.2%	+8
Adult	Show Cause	SC	99	A	+33.8%	+25
	Civil Support	VS	89	▼	-27.6%	-34
	Other	OT	72	A	+2.9%	+2
	Family Abuse - Protective Order	FP	43	▼	-4.4%	-2
	Felony	CF	21	A	+23.5%	+4
	Capias	CA	13	A	+62.5%	+5
	Remand Support	RS	9	A	+125.0%	+5
	Non-Family Abuse Protective Order	AP	3	\Leftrightarrow		-
	Motion - Protective Order	MP	2	▼	-50.0%	-2
	Protective Order	PC	1	A	-	+1
	Restricted License for Non-Support	SL	0	▼	-100.0%	-1
	Total		457	A	2.5%	+11
Juvenile	Custody Visitation	CV	279	▼	-31.8%	-130
Juvenne	Misdemeanor	DM	63	▼	-14.9%	-11
	Traffic	Т	41	A	+2.5%	+1
	Abuse and Neglect	AN	31	▼	-8.8%	-3
	Permanency Planning	PH	25	▼	-21.9%	-7
	Truancy	TR	17	A	+54.5%	+6
	Foster Care Review	FC	9	▼	-18.2%	-2
	Voluntary Continuing Services and Support Agree	n VA	9	▼	-25.0%	-3
	Motion - Protective Order	MP	7	▼	-30.0%	-3
	Remand Custody	RC	6	A	+20.0%	+1
	Child In Need of Services	CS	5	▼	-16.7%	-1
	Initial Foster Care	IF	5	▼	-54.5%	-6
	Terminate Parental Rights	TP	5	▼	-68.8%	-11
	Felony	DF	4	▼	-81.0%	-17
	Relief of Custody	CR	4	A	-	+4
	Entrustment	ET	3	A	-	+3
	Status	ST	3	▼	-93.6%	-44
	Temporary Detention Order	TD	3	▼	-25.0%	-1
	Civil Violation	CI	2	▼	-33.3%	-1
	Emergency Custody Order	EC	1	A	-	+1
	Paternity	PT	1	▼	-80.0%	-4
	Remand Visitation	RV	1	A	-	+1
	Special Immigrant Juvenile Status	SI	1	\Leftrightarrow		-
	Non-Family Abuse Protective Order	AP	0	V	-100.0%	-4
	Total		525	▼	-30.6%	-231
	GRAND TOTAL		982	▼	-18.3%	-220

Category	Summary	Change	% Change	Absolute Change
Adult Criminal	200	A	+24.2%	+39
Child Dependency	91	A	-21.6%	-25
Child in Need of Services/Supervision	22	A	+29.4%	+5
Custody and Visitation	280	▼	-32.4%	-134
Delinquency	67	▼	-29.5%	-28

^{*} Compared to same time period as previous year

^{**} Case Type Categories are defined in the 2017 Virginia Judicial Workload Assessment

The data reported reflect the case management system. The case types reported may not necessitate judicial involvement.

CPSS - JCMS CASELOAD STATISTICS OF THE JUVENILE & DOMESTIC RELATIONS DISTRICT COURTS January 2025 thru March 2025 Filings (Compared to January 2024 thru March 2024)			Roanoke District: 23	County FIPS: 161
Juvenile Miscellaneous	3	▼	-93.6%	-44
New to Workload Study	3	▼	-25.0%	-1
Other	92	A	+10.8%	+9
Protective Orders	55	▼	-16.7%	-11
Support	128	▼	-19.5%	-31
Traffic	41	A	+2.5%	+1

982

-18.3%

-220

Source: SCV-SQL-Information

The data reported reflect the case management system. The case types reported may not necessitate judicial involvement.

GRAND TOTAL


^{*} Compared to same time period as previous year

^{**} Case Type Categories are defined in the 2017 Virginia Judicial Workload Assessment

January 2025 thru March 2025 Filings (Compared to January 2024 thru March 2024)

Salem

District: 23 FIPS: 775



Filings by Division & Code

Division	Case Type Description	Code	Summary	Change	% Change	Absolute Change
Adult	Civil Support	VS	40	A	+5.3%	+2
Adult	Misdemeanor	CM	38	▼	-15.6%	-7
	Other	OT	28	A	+21.7%	+5
	Show Cause	SC	27			-
	Family Abuse - Protective Order	FP	16	A	+33.3%	+4
	Felony	CF	8	▼	-33.3%	-4
	Capias	CA	6	▼	-50.0%	-6
	Remand Support	RS	4	\leftrightarrow		-
	Motion - Protective Order	MP	3	\leftrightarrow		-
	Non-Family Abuse Protective Order	AP	1	A	-	+1
	Total		171	▼	-2.8%	-5
Juvenile	Custody Visitation	CV	118	▼	-2.5%	-3
Juvenne	Misdemeanor	DM	43	A	+2.4%	+1
	Abuse and Neglect	AN	23	A	+15.0%	+3
	Traffic	T	20	▼	-23.1%	-6
	Felony	DF	15	▼	-16.7%	-3
	Status	ST	14	▼	-6.7%	-1
	Permanency Planning	PH	10	A	+150.0%	+6
	Remand Custody	RC	10	A	+150.0%	+6
	Remand Visitation	RV	10	A	+150.0%	+6
	Foster Care Review	FC	7	\leftrightarrow		-
	Temporary Detention Order	TD	4	A	+300.0%	+3
	Terminate Parental Rights	TP	4	A	-	+4
	Initial Foster Care	IF	3	▼	-62.5%	-5
	Voluntary Continuing Services and Suppo	rt Agreen VA	2	▼	-50.0%	-2
	Motion - Protective Order	MP	1	▼	-80.0%	-4
	Child In Need of Services	CS	0	▼	-100.0%	-1
	Emergency Custody Order	EC	0	▼	-100.0%	-1
	Mental Commitment	MC	0	▼	-100.0%	-11
	Paternity	PT	0	▼	-100.0%	-1
	Relief of Custody	CR	0	▼	-100.0%	-1
	Total		284	▼	-3.4%	-10
	GRAND TOTAL		455		-3.2%	-15

Category	Summary	Change	% Change	Absolute Change
Adult Criminal	68	▼	-25.3%	-23
Child Dependency	49	A	+11.4%	+5
Child in Need of Services/Supervision	0	▼	-100.0%	-1
Custody and Visitation	118	▼	-3.3%	-4
Delinquency	58	▼	-3.3%	-2
Juvenile Miscellaneous	14	▼	-6.7%	-1
Other	56	A	+16.7%	+8
Protective Orders	21	A	+5.0%	+1
Support	51	A	+18.6%	+8
Traffic	20	V	-23.1%	-6

^{*} Compared to same time period as previous year

^{**} Case Type Categories are defined in the 2017 Virginia Judicial Workload Assessment

The data reported reflect the case management system. The case types reported may not necessitate judicial involvement.

January 2025 thru March 2025 Filings (Compared to January 2024 thru March 2024)

Salem
District: 23 FIPS: 775

GRAND TOTAL 455 ▼ -3.2% -15

* Compared to same time period as previous year


** Case Type Categories are defined in the 2017 Virginia Judicial Workload Assessment

The data reported reflect the case management system. The case types reported may not necessitate judicial involvement.

Amherst

January 2025 thru March 2025 Filings (Compared to January 2024 thru March 2024)

District: 24 FIPS: 009



Filings by Division & Code

Division	Case Type Description	Code	Summary	Change	% Change	Absolute Change
Adult	Civil Support	VS	55	A	+19.6%	+5
Addit	Show Cause	SC	42	A	+5.0%	+2
	Misdemeanor	CM	40	▼	-28.6%	-16
	Other	OT	40	▼	-18.4%	-9
	Felony	CF	39	A	+77.3%	+17
	Family Abuse - Protective Order	FP	21	▼	-36.4%	-12
	Capias	CA	7	A	+40.0%	+2
	Motion - Protective Order	MP	5	▼	-28.6%	-2
	Remand Support	RS	1	▼	-66.7%	-2
	Violation of Protective Order	PV	1	▼	-75.0%	-3
	Non-Family Abuse Protective Order	AP	0	V	-100.0%	-2
	Total		251	▼	-6.0%	-16
Juvenile	Custody Visitation	CV	142	▼	-8.4%	-13
Juvenne	Misdemeanor	DM	24	A	+14.3%	+3
	Traffic	T	19	A	+90.0%	+9
	Truancy	TR	13	▼	-31.6%	-6
	Child In Need of Services	CS	8	A	+60.0%	+3
	Paternity	PT	8	A	+14.3%	+1
	Status	ST	7	A	+250.0%	+5
	Abuse and Neglect	AN	4	▼	-71.4%	-10
	Foster Care Review	FC	3	\Leftrightarrow		-
	Terminate Parental Rights	TP	3	A	-	+3
	Initial Foster Care	IF	2	▼	-33.3%	-1
	Permanency Planning	PH	2	\Leftrightarrow		-
	Remand Custody	RC	2	▼	-33.3%	-1
	Remand Visitation	RV	2	▼	-33.3%	-1
	Emancipation	EP	1	A	-	+1
	Felony	DF	1	▼	-50.0%	-1
	Other	ОТ	1	A	_	+1
	Relief of Custody	CR	1	A	_	+1
	Voluntary Continuing Services and Suppor	t Agreen VA	1	A	-	+1
	Entrustment	ET	0	▼	-100.0%	-5
	Motion - Protective Order	MP	Ö	▼	-100.0%	-3
	Non-Family Abuse Protective Order	AP	Ö	▼	-100.0%	-2
	Special Immigrant Juvenile Status	SI	Õ	▼	-100.0%	-1
	Temporary Detention Order	TD	0	▼	-100.0%	-6
	Total		244	▼	-8.3%	-22
			495		-7.1%	-38

Category	Summary	Change	% Change	Absolute Change
Adult Criminal	107	A	-2.7%	-3
Child Dependency	16		-40.7%	-11
Child in Need of Services/Supervision	21	A	-12.5%	-3
Custody and Visitation	150	A	-7.4%	-12
Delinquency	25	•	+8.7%	+2
Juvenile Miscellaneous	8	A	+300.0%	+6

^{*} Compared to same time period as previous year

^{**} Case Type Categories are defined in the 2017 Virginia Judicial Workload Assessment

The data reported reflect the case management system. The case types reported may not necessitate judicial involvement.

January 2025 thru March 2025 Filings (Compared to January 2024 thru March 2024)

Amherst
District: 24 FIPS: 009

New to Workload Study	0	▼	-100.0%	-1
Other	46	_	-28.1%	-18
Protective Orders	26	▼	-44.7%	-21
Support	77	A	+22.2%	+14
Traffic	19	A	+90.0%	+9
GRAND TOTAL	495	▼	-7.1%	-38


^{*} Compared to same time period as previous year

^{**} Case Type Categories are defined in the 2017 Virginia Judicial Workload Assessment

January 2025 thru March 2025 Filings (Compared to January 2024 thru March 2024)

District: 24 FIPS: 019

Bedford



Filings by Division & Code

Division	Case Type Description	Code	Summary	Change	% Change	Absolute Change
A d 14	Show Cause	SC	124	A	+79.7%	+55
Adult	Misdemeanor	CM	121	▼	-1.6%	-2
	Civil Support	VS	118	A	+7.3%	+8
	Other	ОТ	112	A	+77.8%	+49
	Family Abuse - Protective Order	FP	45	A	+18.4%	+7
	Felony	CF	35	A	+16.7%	+5
	Capias	CA	24	A	+33.3%	+6
	Motion - Protective Order	MP	15	▼	-31.8%	-7
	Remand Support	RS	15	A	+50.0%	+5
	Violation of Protective Order	PV	3	▼	-66.7%	-6
	Non-Family Abuse Protective Order	AP	2	A	-	+2
	Restricted License for Non-Support	SL	2	A	+100.0%	+1
	Violation Family Abuse Protective Order	PS	0	▼	-100.0%	-1
	Total		616	A	24.7%	+122
Juvenile	Custody Visitation	CV	382	A	+12.4%	+42
Javenne	Abuse and Neglect	AN	43	A	+138.9%	+25
	Remand Custody	RC	26	A	+85.7%	+12
	Remand Visitation	RV	26	A	+116.7%	+14
	Truancy	TR	25	▼	-41.9%	-18
	Entrustment	ET	22	A	+1,000.0%	+20
	Terminate Parental Rights	TP	20	A	+400.0%	+16
	Permanency Planning	PH	19	\leftrightarrow		-
	Foster Care Review	FC	18	▼	-33.3%	-9
	Status	ST	18	▼	-33.3%	-9
	Traffic	T	15	A	+25.0%	+3
	Motion - Protective Order	MP	13	A	+85.7%	+6
	Misdemeanor	DM	9	▼	-59.1%	-13
	Voluntary Continuing Services and Suppor	t Agreen VA	7	A	+40.0%	+2
	Paternity	PT	6	A	+20.0%	+1
	Child In Need of Services	CS	5	\Leftrightarrow		-
	Initial Foster Care	IF	4	▼	-20.0%	-1
	Temporary Detention Order	TD	4	\Leftrightarrow		-
	Felony	DF	3	▼	-50.0%	-3
	Non-Family Abuse Protective Order	AP	1	▼	-83.3%	-5
	Show Cause	SC	1	\Leftrightarrow		-
	Special Immigrant Juvenile Status	SI	1	A	-	+1
	Emancipation	EP	0	▼	-100.0%	-1
	Emergency Custody Order	EC	0	▼	-100.0%	-1
	Juvenile Support	JS	0	▼	-100.0%	-1
	Other	ОТ	Ö	▼	-100.0%	-2
	Relief of Custody	CR	0	▼	-100.0%	-4
	Total		668	A	12.6%	+75
	GRAND TOTAL		1,284	A	18.1%	+197

^{*} Compared to same time period as previous year

^{**} Case Type Categories are defined in the 2017 Virginia Judicial Workload Assessment

January 2025 thru March 2025 Filings (Compared to January 2024 thru March 2024)

BedfordDistrict: 24 FIPS: 019

Filings by Major Case Category**				
Category	Summary	Change	% Change	Absolute Change
Adult Criminal	257	▼	+11.7%	+27
Child Dependency	133	A	+58.3%	+49
Child in Need of Services/Supervision	30	▼	-37.5%	-18
Custody and Visitation	388	A	+12.5%	+43
Delinquency	13	▼	-55.2%	-16
Juvenile Miscellaneous	18	▼	-35.7%	-10
New to Workload Study	1	A	-	+1
Other	183	A	+72.6%	+77
Protective Orders	76	A	+4.1%	+3
Support	170	A	+28.8%	+38
Traffic	15	A	+25.0%	+3
GRAND TOTAL	1,284		18.1%	+197

^{*} Compared to same time period as previous year

^{**} Case Type Categories are defined in the 2017 Virginia Judicial Workload Assessment

January 2025 thru March 2025 Filings (Compared to January 2024 thru March 2024)

Campbell District: 24 FIPS: 031

2025 Overall GRAND TOTAL Distribution of Caseload Change* Percentage (%) of Caseload 2025 <u>2024</u> -39 Adult Adult 51% 46.9% 51.3% **786** 403 4.1% ▲ +16 -4.7% Juvenile 49% -12.6% **▼** -55 383 Juvenile 53.1% <u>48.7%</u> **GRAND TOTAL GRAND TOTAL** 2025 | 786 100% -4.7% **T** -39 100% 100% 2024

Filings by Division & Code

Division	Case Type Description	Code	Summary	Change	% Change	Absolute Change
Adult	Civil Support	VS	117	▼	-5.6%	-7
Adult	Misdemeanor	CM	78	A	+39.3%	+22
	Show Cause	SC	76	A	-6.2%	-5
	Other	ОТ	47	▼	-13.0%	-7
	Family Abuse - Protective Order	FP	44	A	+37.5%	+12
	Capias	CA	19	A	+18.8%	+3
	Felony	CF	18	▼	-5.3%	-1
	Motion - Protective Order	MP	1	▼	-75.0%	-3
	Non-Family Abuse Protective Order	AP	1	\leftrightarrow		-
	Remand Support	RS	1	A	-	+1
	Violation of Protective Order	PV	1	A	-	+1
	Total		403	A	4.1%	+16
Juvenile	Custody Visitation	CV	238	▼	-15.9%	-45
Javenne	Misdemeanor	DM	24	▼	-40.0%	-16
	Abuse and Neglect	AN	18	▼	-18.2%	-4
	Status	ST	16	A	+45.5%	+5
	Traffic	T	13	▼	-45.8%	-11
	Terminate Parental Rights	TP	12	A	-	+12
	Permanency Planning	PH	10	A	+400.0%	+8
	Truancy	TR	10	▼	-9.1%	-1
	Felony	DF	8	▼	-11.1%	-1
	Foster Care Review	FC	7	▼	-22.2%	-2
	Paternity	PT	6	A	+200.0%	+4
	Remand Custody	RC	6	A	-	+6
	Remand Visitation	RV	5	A	-	+5
	Temporary Detention Order	TD	4	A	+33.3%	+1
	Initial Foster Care	IF	3	▼	-50.0%	-3
	Special Immigrant Juvenile Status	SI	2	A	-	+2
	Child In Need of Services	CS	1	▼	-75.0%	-3
	Emergency Custody Order	EC	0	▼	-100.0%	-1
	Motion - Protective Order	MP	0	▼	-100.0%	-6
	Non-Family Abuse Protective Order	AP	0	▼	-100.0%	-4
	Voluntary Continuing Services and Support	Agreen VA	0		-100.0%	-1
	Total		383	▼	-12.6%	-55
	GRAND TOTAL		786	▼	-4.7%	-39

Filings by Major Case Category**

Category	Summary	Change	% Change	Absolute Change
Adult Criminal	158	A	+4.6%	+7
Child Dependency	50	A	+25.0%	+10
Child in Need of Services/Supervision	11	▼	-26.7%	-4
Custody and Visitation	244	A	-14.4%	-41
Delinquency	32	▼	-34.7%	-17
Juvenile Miscellaneous	16	A	+45.5%	+5
New to Workload Study	2	A	-	+2
Other	63	A	+8.6%	+5

^{*} Compared to same time period as previous year

^{**} Case Type Categories are defined in the 2017 Virginia Judicial Workload Assessment

The data reported reflect the case management system. The case types reported may not necessitate judicial involvement.

CPSS - JCMS CASELOAD STATISTICS OF THE JUVENILE & DOMESTIC RELATIONS DISTRICT COUR
--

January 2025 thru March 2025 Filings (Compared to January 2024 thru March 2024)

CampbellDistrict: 24 FIPS: 031


Protective Orders	46	▼	-2.1%	-1
Support	151	A	+4.1%	+6
Traffic	13	▼	-45.8%	-11
GRAND TOTAL	786	▼	-4.7%	-39

^{*} Compared to same time period as previous year

^{**} Case Type Categories are defined in the 2017 Virginia Judicial Workload Assessment

January 2025 thru March 2025 Filings (Compared to January 2024 thru March 2024)

Lynchburg District: 24 FIPS: 680



Filings by Division & Code

Division	Case Type Description	Code	Summary	Change	% Change	Absolute Change
Adult	Misdemeanor	CM	223	▼	-13.6%	-35
Addit	Show Cause	SC	198	A	+24.5%	+39
	Other	OT	159	A	+0.6%	+1
	Civil Support	VS	116	▼	-22.1%	-33
	Felony	CF	69	▼	-16.9%	-14
	Family Abuse - Protective Order	FP	43	▼	-37.7%	-26
	Capias	CA	40	A	+25.0%	+ {
	Motion - Protective Order	MP	13	▼	-23.5%	-2
	Non-Family Abuse Protective Order	AP	5	A	+66.7%	+2
	Remand Support	RS	4	A	+33.3%	+1
	Restricted License for Non-Support	SL	2	A	+100.0%	+1
	Total		872	▼	-6.4%	-60
Juvenile	Custody Visitation	CV	337	▼	-1.5%	-5
Javenne	Terminate Parental Rights	TP	93	A	+45.3%	+29
	Misdemeanor	DM	66	▼	-32.7%	-32
	Abuse and Neglect	AN	54	A	+63.6%	+21
	Foster Care Review	FC	51	A	+21.4%	+9
	Permanency Planning	PH	46	A	+15.0%	+6
	Entrustment	ET	33	A	+3.1%	+1
	Felony	DF	29	A	+107.1%	+15
	Paternity	PT	23	A	+76.9%	+10
	Truancy	TR	21	▼	-8.7%	-2
	Traffic	T	18	A	+5.9%	+1
	Initial Foster Care	IF	17	▼	-26.1%	-6
	Emergency Custody Order	EC	14	A	+16.7%	+2
	Child at Risk	RI	11	▼	-26.7%	-4
	Temporary Detention Order	TD	11	A	+57.1%	+4
	Child In Need of Services	CS	10	▼	-16.7%	-2
	Mental Commitment	MC	10	▼	-33.3%	-5
	Motion - Protective Order	MP	5	\Leftrightarrow		
	Non-Family Abuse Protective Order	AP	5	▼	-16.7%	-1
	Special Immigrant Juvenile Status	SI	5	A	+150.0%	+3
	Other	ОТ	3	A	+200.0%	+2
	Remand Custody	RC	3	▼	-57.1%	-4
	Voluntary Continuing Services and Support	Agreen VA	2	▼	-71.4%	-5
	Status	ST	_ 1	▼	-66.7%	-2
	Protective Order	PC	Ö	▼	-100.0%	-1
	Remand Visitation	RV	Õ	▼	-100.0%	-4
	Total		868	A	3.6%	+30
					-1.7%	

Category	Summary	Change	% Change	Absolute Change
Adult Criminal	428	▼	-14.2%	-71
Child Dependency	307	A	+19.9%	+51
Child in Need of Services/Supervision	31	▼	-11.4%	-4
Custody and Visitation	360	A	+1.4%	+5

^{*} Compared to same time period as previous year

^{**} Case Type Categories are defined in the 2017 Virginia Judicial Workload Assessment

The data reported reflect the case management system. The case types reported may not necessitate judicial involvement.

CPSS - JCMS CASELOAD	STATISTICS OF THE	JUVENILE & DOMESTIC	RELATIONS DISTRICT COURTS
-----------------------------	-------------------	---------------------	----------------------------------

January 2025 thru March 2025 Filings (Compared to January 2024 thru March 2024)

Lyn	chbur
District: 24	FIPS: 68

Delinquency	95	▼	-15.9%	-18
Juvenile Miscellaneous	1	▼	-66.7%	-2
New to Workload Study	5	A	+150.0%	+3
Other	204	A	-1.4%	-3
Protective Orders	71	▼	-29.0%	-29
Support	220	A	+20.2%	+37
Traffic	18	A	+5.9%	+1
GRAND TOTAL	1,740	▼	-1.7%	-30


^{*} Compared to same time period as previous year

^{**} Case Type Categories are defined in the 2017 Virginia Judicial Workload Assessment

January 2025 thru March 2025 Filings (Compared to January 2024 thru March 2024)

Nelson

District: 24 FIPS: 125



Filings by Division & Code

Division	Case Type Description	Code	Summary	Change	% Change	Absolute Change
			-	_		
Adult	Misdemeanor	CM	62		-53.4%	-71 -5
	Show Cause	SC	24	▼	-17.2%	
	Other	ОТ	15	.	-6.3%	-1
	Capias	CA	6		+20.0%	+1
	Family Abuse - Protective Order	FP	6	A	+50.0%	+2
	Felony	CF	5	\leftrightarrow		
	Civil Support	VS	1	V	-95.2%	-20
	Remand Support	RS	1	A	-	+1
	Violation of Protective Order	PV	1	▼	-50.0%	-1
	Motion - Protective Order	MP	0	▼	-100.0%	-3
	Non-Family Abuse Protective Order	AP	0	▼	-100.0%	-2
	Total		121	▼	-45.0%	-99
Juvenile	Custody Visitation	CV	60	▼	-9.1%	-6
Juvernie	Abuse and Neglect	AN	11	A	+266.7%	+8
	Misdemeanor	DM	7	▼	-56.3%	-9
	Truancy	TR	7	\leftrightarrow		-
	Foster Care Review	FC	5	A	-	+5
	Child In Need of Services	CS	2	A	_	+2
	Remand Custody	RC	2	A	-	+2
	Child at Risk	RI	1	▼	-66.7%	-2
	Initial Foster Care	IF	1	\leftrightarrow		-
	Permanency Planning	PH	1	▼	-80.0%	-4
	Civil Violation	CI	0	▼	-100.0%	-1
	Entrustment	ET	0	▼	-100.0%	-2
	Felony	DF	0	▼	-100.0%	-3
	Mental Commitment	MC	0	▼	-100.0%	-1
	Motion - Protective Order	MP	0	▼	-100.0%	-3
	Other	OT	0	· ▼	-100.0%	-1
	Paternity	PT	0	▼	-100.0%	-1
	Status	ST	0	·	-100.0%	-4
	Temporary Detention Order	TD	0	<u> </u>	-100.0%	-1
	Terminate Parental Rights	TP	0	· ·	-100.0%	-4
	Traffic	T	0	¥	-100.0%	-6
	Total		97	<u> </u>	-24.2%	-31
	GRAND TOTAL		218	_	-37.4%	-130

Category	Summary	Change	% Change	Absolute Change
Adult Criminal	88	▼	-47.0%	-78
Child Dependency	19	A	+5.6%	+1
Child in Need of Services/Supervision	9	A	+28.6%	+2
Custody and Visitation	60	▼	-10.4%	-7
Delinquency	7	▼	-63.2%	-12
Juvenile Miscellaneous	0	▼	-100.0%	-4
New to Workload Study	0	▼	-100.0%	-1
Other	18	A	-5.3%	-1

^{*} Compared to same time period as previous year

^{**} Case Type Categories are defined in the 2017 Virginia Judicial Workload Assessment

The data reported reflect the case management system. The case types reported may not necessitate judicial involvement.

CPSS - JCMS CASELOAD STATISTICS OF THE JUVENILE & DOMESTIC RELATIONS DISTRICT COURTS
January 2025 thru March 2025 Filings (Compared to January 2024 thru March 2024)

District: 24 FIPS: 125

Nelson

Protective Orders	6	▼	-50.0%	-6
Support	11	▼	-62.1%	-18
Traffic	0	▼	-100.0%	-6
GRAND TOTAL	218	▼	-37.4%	-130


^{*} Compared to same time period as previous year

^{**} Case Type Categories are defined in the 2017 Virginia Judicial Workload Assessment

Alleghany

January 2025 thru March 2025 Filings (Compared to January 2024 thru March 2024)

District: 25 FIPS: 005



Filings by Division & Code

	Child In Need of Services Emergency Custody Order Remand Custody	CS EC RC	3 3 3	A	+200.0% -40.0%	+3 +2 -2
	Felony Permanency Planning Temporary Detention Order	DF PH TD	4 4 4	A A	+100.0% +300.0% +100.0%	+2 +3 +2
	Initial Foster Care Show Cause Status	IF SC ST	7 6 5	A	- -72.2%	+6 -13
	Foster Care Review Misdemeanor	FC DM	10 10	A	- -37.5%	+10 -6 +7
	Traffic Motion - Protective Order	T MP	14 12	▼	-12.5% +200.0%	-2 +8
Juvenile	Custody Visitation Abuse and Neglect Truancy	CV AN TR	84 24 20	A	+1.2% - +400.0%	+1 +24 +16
	Total		234	A	2.2%	+5
	Protective Order Remand Support	PC RS	0	V	-100.0% -100.0%	-1 -4
Adult	Motion - Protective Order Non-Family Abuse Protective Order Restricted License for Non-Support	MP AP SL	3 2	▲ ♦	+50.0%	+1 +2
	Capias Violation of Protective Order	CA PV	10 5	A	+42.9% +66.7%	+3 +2
	Other Felony Family Abuse - Protective Order	OT CF FP	36 18 13	· ·	-7.7% -30.8% -23.5%	-3 -8 -4
	Civil Support Show Cause	VS SC	42 39	A	+50.0%	+14
Division	Case Type Description Misdemeanor	Code CM	Summary 65	Change	% Change +4.8%	Absolute Change

Category	Summary	Change	% Change	Absolute Change
Adult Criminal	117	▼	-5.6%	-7
Child Dependency	46	A	+2,200.0%	+44
Child in Need of Services/Supervision	24	A	+500.0%	+20
Custody and Visitation	84	▼		0
Delinquency	19	A	+5.6%	+1
Juvenile Miscellaneous	5	A	-72.2%	-13

^{*} Compared to same time period as previous year

^{**} Case Type Categories are defined in the 2017 Virginia Judicial Workload Assessment

The data reported reflect the case management system. The case types reported may not necessitate judicial involvement.

January 2025 thru March 2025 Filings (Compared to January 2024 thru March 2024)

AlleghanyDistrict: 25 FIPS: 005


Other	51	_	-7.3%	-4
Protective Orders	33	A	+26.9%	+7
Support	63	A	+46.5%	+20
Traffic	14	▼	-12.5%	-2
GRAND TOTAL	456	A	16.9%	+66

^{*} Compared to same time period as previous year

 $^{^{\}star\star}$ Case Type Categories are defined in the 2017 Virginia Judicial Workload Assessment

January 2025 thru March 2025 Filings (Compared to January 2024 thru March 2024)

Augusta District: 25 FIPS: 015



Filings by Division & Code

Division	Case Type Description	Code	Summary	Change	% Change	Absolute Change
Adult	Show Cause	SC	132	A	+32.0%	+32
Addit	Civil Support	VS	100	▼	-5.7%	-6
	Misdemeanor	CM	91	▼	-4.2%	-4
	Other	OT	54	▼	-22.9%	-16
	Family Abuse - Protective Order	FP	41	A	+28.1%	+9
	Capias	CA	32	A	+33.3%	+
	Felony	CF	17	▼	-64.6%	-31
	Remand Support	RS	15	▼	-16.7%	-3
	Motion - Protective Order	MP	6	▼	-57.1%	3-
	Non-Family Abuse Protective Order	AP	2	▼	-66.7%	-4
	Restricted License for Non-Support	SL	2	A	+100.0%	+1
	Protective Order	PC	1	A	-	+1
	Violation of Protective Order	PV	1	A	-	+1
	Total		494	▼	-3.9%	-20
uvenile	Custody Visitation	CV	242	▼	-15.7%	-45
uverille	Misdemeanor	DM	56	▼	-9.7%	-6
	Traffic	T	49	A	+145.0%	+29
	Remand Custody	RC	22	▼	-12.0%	-3
	Remand Visitation	RV	22	▼	-12.0%	-3
	Abuse and Neglect	AN	21	A	+31.3%	+5
	Foster Care Review	FC	21	▼	-4.5%	-1
	Temporary Detention Order	TD	14	A	+27.3%	+3
	Emergency Custody Order	EC	12	▼	-14.3%	-2
	Permanency Planning	PH	8	▼	-11.1%	-1
	Truancy	TR	7	▼	-66.7%	-14
	Felony	DF	6	▼	-75.0%	-18
	Initial Foster Care	IF	6	A	+50.0%	+2
	Terminate Parental Rights	TP	6	A	+100.0%	+3
	Voluntary Continuing Services and Support Agr	een VA	5	A	+25.0%	+1
	Child In Need of Services	CS	3	A	+50.0%	+1
	Paternity	PT	2	▼	-50.0%	-2
	Show Cause	SC	2	A	-	+2
	Status	ST	2	▼	-60.0%	-3
	Civil Violation	CI	1	▼	-75.0%	-3
	Family Abuse - Protective Order	FP	1	A	-	+1
	Non-Family Abuse Protective Order	AP	1	\leftrightarrow		-
	Other	ОТ	1			-
	Restricted Operators License	RL	1	_ _	-	+1
	Special Immigrant Juvenile Status	SI	1	_	_	+1
	Motion - Protective Order	MP	Ó		-100.0%	-8
	Total		512	▼	-10.5%	-60
			1,006		-7.4%	-80

Filings by Major Case Category**

Category	Summary	Change	% Change	Absolute Change
Adult Criminal	203	A	-4.7%	-10
Child Dependency	67	A	+15.5%	+9

^{*} Compared to same time period as previous year

4/14/2025 10:37:33AM

^{**} Case Type Categories are defined in the 2017 Virginia Judicial Workload Assessment

The data reported reflect the case management system. The case types reported may not necessitate judicial involvement.

January 2025 thru March 2025 Filings (Compared to January 2024 thru March 2024)

	Augusta
District: 25	FIPS: 015

Child in Need of Services/Supervision	10	▼	-56.5%	-13
Custody and Visitation	244	▼	-16.2%	-47
Delinquency	64	A	-25.6%	-22
Juvenile Miscellaneous	2	▼	-66.7%	-4
New to Workload Study	2	A	-50.0%	-2
Other	140	A	-14.1%	-23
Protective Orders	51	A	-16.4%	-10
Support	173	A	+7.5%	+12
Traffic	50	A	+150.0%	+30
GRAND TOTAL	1,006	▼	-7.4%	-80


^{*} Compared to same time period as previous year

 $^{^{\}star\star}$ Case Type Categories are defined in the 2017 Virginia Judicial Workload Assessment

January 2025 thru March 2025 Filings (Compared to January 2024 thru March 2024)

Bath

District: 25 FIPS: 017



Filings by Division & Code

Division	Case Type Description	Code	Summary	Change	% Change	Absolute Change
Adult	Felony	CF	16	A	+1,500.0%	+15
Addit	Other	OT	7	\Leftrightarrow		-
	Civil Support	VS	5	A	+25.0%	+1
	Misdemeanor	CM	3	▼	-40.0%	-2
	Family Abuse - Protective Order	FP	2	▼	-33.3%	-1
	Show Cause	SC	2	A	+100.0%	+1
	Capias	CA	1	A	-	+1
	Motion - Protective Order	MP	1	\leftrightarrow		-
	Total		37	A	68.2%	+15
Juvenile	Custody Visitation	CV	15	A	+114.3%	+8
Javenne	Misdemeanor	DM	11	A	-	+11
	Abuse and Neglect	AN	5	A	-	+5
	Traffic	T	4	A	-	+4
	Initial Foster Care	IF	1	A	-	+1
	Remand Custody	RC	1	A	-	+1
	Show Cause	SC	1	A	-	+1
	Total		38	A	442.9%	+31
	GRAND TOTAL		75	A	158.6%	+46

Summary	Change	% Change	Absolute Change
19	A	+216.7%	+13
6	A	-	+6
1	A	-	+1
15	A	+114.3%	+8
11	A	-	+11
8	A	+14.3%	+1
3	▼	-25.0%	-1
8	A	+60.0%	+3
4	A	-	+4
75	A	158.6%	+46
	19 6 1 15 11 8 3 8	19	19

^{*} Compared to same time period as previous year

^{**} Case Type Categories are defined in the 2017 Virginia Judicial Workload Assessment

BotetourtDistrict: 25 FIPS: 023

January 2025 thru March 2025 Filings (Compared to January 2024 thru March 2024)

2025 Overall GRAND TOTAL Distribution of Caseload Change* Percentage (%) of Caseload 2025 -6 Adult 54% 39.9% Adult 170 33.9% ▲ +43 54.5% 312 -1.9% <u>45.5%</u> 46% -25.7% **▼** -49 Juvenile 142 Juvenile 60.1% -1.9% **▼ GRAND TOTAL** 2025 **GRAND TOTAL** 312 100% -6 100% 100% 2024

Filings by Division & Code

Division	Case Type Description	Code	Summary	Change	% Change	Absolute Change
Adult	Other	ОТ	40	A	+53.8%	+14
Adult	Misdemeanor	CM	29	A	+11.5%	+3
	Civil Support	VS	28	▼	-9.7%	-3
	Show Cause	SC	28	A	+250.0%	+20
	Family Abuse - Protective Order	FP	20	A	+185.7%	+13
	Capias	CA	6	A	+100.0%	+3
	Felony	CF	5	▼	-58.3%	-7
	Remand Support	RS	5	▼	-37.5%	-3
	Motion - Protective Order	MP	4	\Leftrightarrow		-
	Non-Family Abuse Protective Order	AP	4	A	+100.0%	+2
	Protective Order	PC	1	A	-	+1
	Total		170	A	33.9%	+43
Juvenile	Custody Visitation	CV	64	▼	-5.9%	-4
Juvenne	Misdemeanor	DM	23	A	+64.3%	+9
	Remand Custody	RC	14	▼	-50.0%	-14
	Remand Visitation	RV	14	▼	-48.1%	-13
	Traffic	Т	8	▼	-72.4%	-21
	Motion - Protective Order	MP	3	A	+50.0%	+1
	Permanency Planning	PH	3	A	+200.0%	+2
	Truancy	TR	3	\Leftrightarrow		-
	Felony	DF	2	\leftrightarrow		-
	Non-Family Abuse Protective Order	AP	2	A	-	+2
	Terminate Parental Rights	TP	2	A	-	+2
	Abuse and Neglect	AN	1	▼	-75.0%	-3
	Child In Need of Services	CS	1	▼	-66.7%	-2
	Civil Violation	CI	1	▼	-50.0%	-1
	Foster Care Review	FC	1	A	-	+1
	Emergency Custody Order	EC	0	▼	-100.0%	-5
	Initial Foster Care	IF	0	▼	-100.0%	-1
	Mental Commitment	MC	0	▼	-100.0%	-1
	Temporary Detention Order	TD	0	▼	-100.0%	-1
	Total		142	▼	-25.7%	-49
	GRAND TOTAL		312	▼	-1.9%	-6

Filings by Major Case Category**

Category	Summary	Change	% Change	Absolute Change
Adult Criminal	46	A	-2.1%	-1
Child Dependency	7	A	+16.7%	+1
Child in Need of Services/Supervision	4	▼	-33.3%	-2
Custody and Visitation	64	▼	-5.9%	-4
Delinquency	25	A	+56.3%	+9
New to Workload Study	1	▼	-50.0%	-1
Other	73	A	-24.0%	-23
Protective Orders	33	A	+120.0%	+18
Support	51	A	+54.5%	+18
Traffic	8	▼	-72 4%	-21

^{*} Compared to same time period as previous year

4/14/2025 10:37:33AM

^{**} Case Type Categories are defined in the 2017 Virginia Judicial Workload Assessment

The data reported reflect the case management system. The case types reported may not necessitate judicial involvement.

January 2025 thru March 2025 Filings (Compared to January 2024 thru March 2024)

BotetourtDistrict: 25 FIPS: 023

GRAND TOTAL 312 ▼ -1.9% -6

* Compared to same time period as previous year

** Case Type Categories are defined in the 2017 Virginia Judicial Workload Assessment

Buena Vista

January 2025 thru March 2025 Filings (Compared to January 2024 thru March 2024)

District: 25 FIPS: 530



Filings by Division & Code

Division	Case Type Description	Code	Summary	Change	% Change	Absolute Change
	Other	ОТ	26	•	+136.4%	+15
Adult	Misdemeanor	CM	22	-	-8.3%	-2
	Civil Support	VS	21	· ·	-12.5%	-3
	Show Cause	SC	19	, ,	+58.3%	+7
	Family Abuse - Protective Order	FP	8		+14.3%	+1
	Felony	CF	8		+166.7%	+5
	Capias	CA	7		1 100.7 70	+7
	Motion - Protective Order	MP	1	<u> </u>	_	+1
	Non-Family Abuse Protective Order	AP	1	_	_	+1
	Remand Support	RS	'n	-	-100.0%	-1
	Total	110	113	<u> </u>	37.8%	+31
Juvenile	Custody Visitation	CV	27	A	+50.0%	+9
Juvernie	Motion - Protective Order	MP	8	A	+100.0%	+4
	Paternity	PT	6	A	_	+6
	Permanency Planning	PH	5	▼	-54.5%	-6
	Foster Care Review	FC	3	A	+200.0%	+2
	Abuse and Neglect	AN	2	▼	-33.3%	-1
	Child In Need of Services	CS	2	▼	-60.0%	-3
	Misdemeanor	DM	2	A	+100.0%	+1
	Terminate Parental Rights	TP	2	A	-	+2
	Truancy	TR	2	▼	-80.0%	-8
	Non-Family Abuse Protective Order	AP	1	A	-	+1
	Protective Order	PC	1	A	-	+1
	Remand Custody	RC	1	▼	-80.0%	-4
	Status	ST	1			-
	Felony	DF	0	▼	-100.0%	-2
	Initial Foster Care	IF	0	▼	-100.0%	-2
	Remand Visitation	RV	0	▼	-100.0%	-2
	Voluntary Continuing Services and Support	rt Agreen VA	0	▼	-100.0%	-1
	Total		63	▼	-4.5%	-3
	GRAND TOTAL		176	A	18.9%	+28

Filings by Major Case Category**

Category	Summary	Change	% Change	Absolute Change
Adult Criminal	39	A	+25.8%	+8
Child Dependency	12	A	-33.3%	-6
Child in Need of Services/Supervision	4	▼	-73.3%	-11
Custody and Visitation	33	A	+83.3%	+15
Delinquency	3	A		0
Juvenile Miscellaneous	1	A		0
Other	27	A	+42.1%	+8
Protective Orders	19	A	+72.7%	+8
Support	38	A	+18.8%	+6
GRAND TOTAL	176	A	18 9%	+28

^{*} Compared to same time period as previous year

^{**} Case Type Categories are defined in the 2017 Virginia Judicial Workload Assessment

The data reported reflect the case management system. The case types reported may not necessitate judicial involvement.

January 2025 thru March 2025 Filings (Compared to January 2024 thru March 2024)

Craig
District: 25 FIPS: 045

2025 Overall GRAND TOTAL Distribution of Caseload Change* Percentage (%) of Caseload <u>2024</u> 58.2% 2025 +16 Adult 34% Adult 24 -25.0% **T** 33.8% 29.1% 66% 104.3% 🔺 +24 Juvenile 47 Juvenile 41.8% 66.2% 2025 **GRAND TOTAL** 71 100% 29.1% 🔺 +16 **GRAND TOTAL** 100% 100% 2024

Filings by Division & Code

Division	Case Type Description	Code	Summary	Change	% Change	Absolute Change
Adult	Misdemeanor	CM	6	A	+100.0%	+3
Adult	Civil Support	VS	5	▼	-58.3%	-7
	Non-Family Abuse Protective Order	AP	4	A	+300.0%	+3
	Other	OT	4			-
	Show Cause	SC	3	A	-50.0%	-3
	Motion - Protective Order	MP	2	A	+100.0%	+1
	Felony	CF	0		-100.0%	-5
	Total		24	▼	-25.0%	-8
Juvenile	Custody Visitation	CV	39	A	+254.5%	+28
Juvernie	Misdemeanor	DM	2	A	+100.0%	+1
	Permanency Planning	PH	2	A	-	+2
	Truancy	TR	2	A	+100.0%	+1
	Initial Foster Care	IF	1	▼	-66.7%	-2
	Traffic	T	1	▼	-75.0%	-3
	Remand Custody	RC	0	▼	-100.0%	-1
	Remand Visitation	RV	0	▼	-100.0%	-1
	Temporary Detention Order	TD	0		-100.0%	-1
	Total		47	A	104.3%	+24
	GRAND TOTAL			A	29.1%	+16


Category	Summary	Change	% Change	Absolute Change
Adult Criminal	6	▼	-53.8%	-7
Child Dependency	3	A		0
Child in Need of Services/Supervision	2	A	+100.0%	+1
Custody and Visitation	39	A	+254.5%	+28
Delinquency	2	A	+100.0%	+1
Other	4	▼	-42.9%	-3
Protective Orders	6	A	+200.0%	+4
Support	8	A	-38.5%	-5
Traffic	1	▼	-75.0%	-3
GRAND TOTAL	71	A	29.1%	+16

^{*} Compared to same time period as previous year

^{**} Case Type Categories are defined in the 2017 Virginia Judicial Workload Assessment

January 2025 thru March 2025 Filings (Compared to January 2024 thru March 2024)

Highland District: 25 FIPS: 091



Filings by Division & Code

Division	Case Type Description	Code	Summary	Change	% Change	Absolute Change
Adult	Felony	CF	91	A	+9,000.0%	+90
Adult	Other	ОТ	2	A	+100.0%	+1
	Show Cause	SC	2	\Leftrightarrow		-
	Family Abuse - Protective Order	FP	1	A	-	+1
	Capias	CA	0	▼	-100.0%	-1
	Civil Support	VS	0	▼	-100.0%	-1
	Misdemeanor	CM	0	▼	-100.0%	-3
	Non-Family Abuse Protective Order	AP	0	▼	-100.0%	-1
	Remand Support	RS	0	▼	-100.0%	-1
	Total		96	A	772.7%	+85
Juvenile	Custody Visitation	CV	7	A	-	+7
Javenne	Status	ST	2	A	-	+2
Javenne	Status Traffic	ST T	2	A	-	+2 +2
Javenne			2 2 1	A	- - -	
Javenne	Traffic	Т	2 2 1 0	A A V	- - -100.0%	
Javenne	Traffic Abuse and Neglect	T AN	2 2 1 0	A A V	- - -100.0% -100.0%	
Juverinie	Traffic Abuse and Neglect Felony	T AN DF	2 2 1 0 0	A A Y Y		+2 +1 -1
Javenne	Traffic Abuse and Neglect Felony Remand Custody	T AN DF RC	2 2 1 0 0 0 12	A A V V A	-100.0%	+2 +1 -1 -2


Category	Summary	Change	% Change	Absolute Change
Adult Criminal	91	A	+1,416.7%	+85
Child Dependency	1	A	-	+1
Custody and Visitation	7	A	-	+7
Delinquency	0	▼	-100.0%	-1
Juvenile Miscellaneous	2	A	-	+2
Other	2	▼	-66.7%	-4
Protective Orders	1	A		0
Support	2	\leftrightarrow		0
Traffic	2	A	-	+2
GRAND TOTAL	108	A	575.0%	+92

^{*} Compared to same time period as previous year

^{**} Case Type Categories are defined in the 2017 Virginia Judicial Workload Assessment

January 2025 thru March 2025 Filings (Compared to January 2024 thru March 2024)

Rockbridge
District: 25 FIPS: 163



Filings by Division & Code

Division	Case Type Description	Code	Summary	Change	% Change	Absolute Change
Adult	Show Cause	SC	76	A	+322.2%	+58
Addit	Civil Support	VS	35	▼	-22.2%	-10
	Other	ОТ	22	▼	-29.0%	-9
	Misdemeanor	CM	20	▼	-37.5%	-12
	Felony	CF	11	A	+37.5%	+3
	Capias	CA	10	A	+66.7%	+4
	Family Abuse - Protective Order	FP	8	▼	-50.0%	-8
	Remand Support	RS	6	A	+500.0%	+5
	Motion - Protective Order	MP	3	\leftrightarrow		-
	Violation of Protective Order	PV	2	A	_	+2
	Non-Family Abuse Protective Order	AP	1	\leftrightarrow		-
	Total		194	A	20.5%	+33
Juvenile	Custody Visitation	CV	80	▼	-17.5%	-17
Javenne	Misdemeanor	DM	9	▼	-40.0%	-6
	Remand Custody	RC	9	A	-	+9
	Remand Visitation	RV	9	A	-	+9
	Traffic	T	8	A	+166.7%	+5
	Permanency Planning	PH	6	A	+100.0%	+3
	Foster Care Review	FC	4	A	+33.3%	+1
	Initial Foster Care	IF	3	A	-	+3
	Abuse and Neglect	AN	2	▼	-66.7%	-4
	Motion - Protective Order	MP	2	A	+100.0%	+1
	Paternity	PT	2	A	+100.0%	+1
	Truancy	TR	2	▼	-66.7%	-4
	Felony	DF	1	▼	-50.0%	-1
	Relief of Custody	CR	1	▼	-50.0%	-1
	Temporary Detention Order	TD	1	A	-	+1
	Child In Need of Services	CS	0	▼	-100.0%	-2
	Civil Violation	CI	0	▼	-100.0%	-1
	Show Cause	SC	0	▼	-100.0%	-3
	Total		139	▼	-4.1%	-6
	GRAND TOTAL		333	A	8.8%	+27

Fillings by Major Case Category				
Category	Summary	Change	% Change	Absolute Change
Adult Criminal	63	A	+18.9%	+10
Child Dependency	16	A	+14.3%	+2
Child in Need of Services/Supervision	2	▼	-75.0%	-6
Custody and Visitation	82	A	-16.3%	-16
Delinquency	10	▼	-50.0%	-10
New to Workload Study	0	▼	-100.0%	-1
Other	47	A	+46.9%	+15
Protective Orders	14	A	-33.3%	-7
Support	91	A	+62.5%	+35
Traffic	8	A	+166.7%	+5

^{*} Compared to same time period as previous year

^{**} Case Type Categories are defined in the 2017 Virginia Judicial Workload Assessment

The data reported reflect the case management system. The case types reported may not necessitate judicial involvement.

January 2025 thru March 2025 Filings (Compared to January 2024 thru March 2024)

RockbridgeDistrict: 25 FIPS: 163

GRAND TOTAL

333

.

8.8%

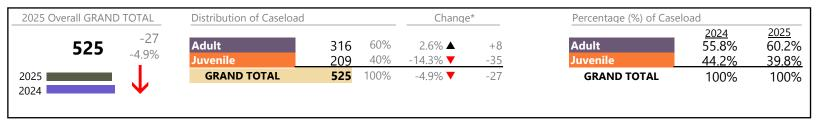
+27

^{*} Compared to same time period as previous year

Staunton

January 2025 thru March 2025 Filings (Compared to January 2024 thru March 2024)

District: 25 FIPS: 790



Filings by Division & Code

Division	Case Type Description	Code	Summary	Change	% Change	Absolute Change
Adult	Show Cause	SC	86	A	+22.9%	+16
Aduit	Misdemeanor	CM	66	A	+88.6%	+31
	Civil Support	VS	48	A	+33.3%	+12
	Other	OT	48	A	+77.8%	+21
	Family Abuse - Protective Order	FP	21	A	+16.7%	+3
	Felony	CF	21	▼	-78.8%	-78
	Capias	CA	18	A	+38.5%	+5
	Motion - Protective Order	MP	4	A	+100.0%	+2
	Remand Support	RS	3	▼	-40.0%	-2
	Violation of Protective Order	PV	1	\Leftrightarrow		-
	Non-Family Abuse Protective Order	AP	0	▼	-100.0%	-1
	Restricted License for Non-Support	SL	0	▼	-100.0%	-1
	Total		316	A	2.6%	+8
Juvenile	Custody Visitation	CV	89	▼	-11.0%	-11
Juvernie	Foster Care Review	FC	25	A	+78.6%	+11
	Misdemeanor	DM	18	▼	-21.7%	-5
	Terminate Parental Rights	TP	13	A	+62.5%	+5
	Traffic	Т	13	A	+62.5%	+5
	Mental Commitment	MC	12	▼	-33.3%	-6
	Felony	DF	9	A	+12.5%	+1
	Abuse and Neglect	AN	4	▼	-76.5%	-13
	Permanency Planning	PH	4	▼	-20.0%	-1
	Temporary Detention Order	TD	4	A	+100.0%	+2
	Child In Need of Services	CS	3	\Leftrightarrow		-
	Emergency Custody Order	EC	3	A	+200.0%	+2
	Remand Custody	RC	2	▼	-75.0%	-6
	Remand Visitation	RV	2	▼	-75.0%	-6
	Truancy	TR	2	A	+100.0%	+1
	Voluntary Continuing Services and Support Agreen	r VA	2	A	+100.0%	+1
	Initial Foster Care	IF	1	▼	-88.9%	-8
	Non-Family Abuse Protective Order	AP	1	A	-	+1
	Paternity	PT	1	▼	-75.0%	-3
	Show Cause	SC	1	A	-	+1
	Motion - Protective Order	MP	0	▼	-100.0%	-3
	Special Immigrant Juvenile Status	SI	0	▼	-100.0%	-2
	Status	ST	Ö	▼	-100.0%	-1
	Total		209	▼	-14.3%	-35
	GRAND TOTAL		525	▼	-4.9%	-27

Category	Summary	Change	% Change	Absolute Change
Adult Criminal	141	A	-19.9%	-35
Child Dependency	49	A	-9.3%	-5
Child in Need of Services/Supervision	5	A	+25.0%	+1
Custody and Visitation	90	▼	-13.5%	-14
Delinquency	28	A	-9.7%	-3
Juvenile Miscellaneous	0	▼	-100.0%	-1

^{*} Compared to same time period as previous year

^{**} Case Type Categories are defined in the 2017 Virginia Judicial Workload Assessment

The data reported reflect the case management system. The case types reported may not necessitate judicial involvement.

January 2025 thru March 2025 Filings (Compared to January 2024 thru March 2024)

StauntonDistrict: 25 FIPS: 790

New to Workload Study	0	▼	-100.0%	-2
Other	74	A	+7.2%	+5
Protective Orders	26	A	+8.3%	+2
Support	99	▼	+25.3%	+20
Traffic	13	A	+62.5%	+5
GRAND TOTAL	525	▼	-4.9%	-27

4/14/2025 10:37:33AM

^{*} Compared to same time period as previous year

^{**} Case Type Categories are defined in the 2017 Virginia Judicial Workload Assessment

Waynesboro

100%

100%

January 2025 thru March 2025 Filings (Compared to January 2024 thru March 2024)

 Change*
 Percentage (%) of Caseload

 % ▲ +39
 Adult
 56.2%
 61.0%

 % ▼ -14
 Juvenile
 43.8%
 39.0%

GRAND TOTAL

+25



Filings by Division & Code

Division	Case Type Description	Code	Summary	Change	% Change	Absolute Change
Adult	Show Cause	SC	94	A	+36.2%	+25
Aduit	Civil Support	VS	73	A	+12.3%	+8
	Misdemeanor	CM	40	A	+5.3%	+2
	Other	ОТ	38	A	+11.8%	+4
	Capias	CA	30	▼	-9.1%	-3
	Felony	CF	23	A	+109.1%	+12
	Family Abuse - Protective Order	FP	11	▼	-45.0%	-9
	Motion - Protective Order	MP	6	A	+20.0%	+1
	Remand Support	RS	4	A	+33.3%	+1
	Restricted License for Non-Support	SL	1	\Leftrightarrow		-
	Non-Family Abuse Protective Order	AP	0	▼	-100.0%	-1
	Violation of Protective Order	PV	0	▼	-100.0%	-1
	Total		320	A	13.9%	+39
Juvenile	Custody Visitation	CV	101	▼	-2.9%	-3
dveille	Foster Care Review	FC	23	A	+21.1%	+4
	Misdemeanor	DM	16	▼	-30.4%	-7
	Terminate Parental Rights	TP	12	A	+500.0%	+10
	Remand Custody	RC	8	A	+60.0%	+3
	Remand Visitation	RV	8	A	+60.0%	+3
	Felony	DF	7	A	+40.0%	+2
	Permanency Planning	PH	6	▼	-45.5%	-5
	Voluntary Continuing Services and Support	: Agreen VA	4	\leftrightarrow		-
	Motion - Protective Order	MP	3	\leftrightarrow		-
	Truancy	TR	3	▼	-57.1%	-4
	Abuse and Neglect	AN	2	▼	-66.7%	-4
	Show Cause	SC	2	▼	-33.3%	-1
	Status	ST	2	A	-	+2
	Temporary Detention Order	TD	2	▼	-77.8%	-7
	Traffic	T	2	▼	-71.4%	-5
	Emergency Custody Order	EC	1	A	-	+1
	Family Abuse - Protective Order	FP	1	A	-	+1
	Initial Foster Care	IF	1	▼	-75.0%	-3
	Paternity	PT	1	\leftrightarrow		-
	Child In Need of Services	CS	0	▼	-100.0%	-1
	Total		205	▼	-6.4%	-14
	GRAND TOTAL		525		5.0%	+25

Filings by Major Case Category**

Category	Summary	Change	% Change	Absolute Change
Adult Criminal	129	A	+14.2%	+16
Child Dependency	48	A	+4.3%	+2
Child in Need of Services/Supervision	3	▼	-62.5%	-5
Custody and Visitation	102	▼	-2.9%	-3
Delinquency	25	▼	-19.4%	-6
Juvenile Miscellaneous	2	A	-	+2
Other	61	A	+8.9%	+5

^{*} Compared to same time period as previous year

4/14/2025 10:37:33AM

^{**} Case Type Categories are defined in the 2017 Virginia Judicial Workload Assessment

The data reported reflect the case management system. The case types reported may not necessitate judicial involvement.

CPSS - JCMS CASELOAD STATISTICS OF THE JUVENILE & DOMESTIC RELATIONS DISTRICT COURT January 2025 thru March 2025 Filings (Compared to January 2024 thru March 2024)			S Way District: 25	nesboro FIPS: 820
Protective Orders	21	A	-27.6%	-8
Support	132	A	+25.7%	+27
Traffic	2	▼	-71.4%	-5

525

CPSS - JCMS CASELOAD STATISTICS OF THE JUVENILE & DOMESTIC RELATIONS DISTRICT COURTS

GRAND TOTAL

** Case Type Categories are defined in the 2017 Virginia Judicial Workload Assessment * Compared to same time period as previous year

The data reported reflect the case management system. The case types reported may not necessitate judicial involvement.

4/14/2025 10:37:33AM

+25

5.0%

January 2025 thru March 2025 Filings (Compared to January 2024 thru March 2024)

Clarke
District: 26 FIPS: 043

2025 Overall GRAND TOTAL Distribution of Caseload Change* Percentage (%) of Caseload 2025 <u>2024</u> +40 Adult 37% Adult 56 16.7% ▲ +8 42.5% 36.6% 153 35.4% Juvenile 63% 49.2% ▲ +32 57.5% 97 Juvenile 63.4% 2025 **GRAND TOTAL** 153 100% 35.4% ▲ +40 **GRAND TOTAL** 100% 100% 2024

Filings by Division & Code

Division	Case Type Description	Code	Summary	Change	% Change	Absolute Change
Adult	Civil Support	VS	14	A	+27.3%	+3
Aduit	Family Abuse - Protective Order	FP	12	A	+500.0%	+10
	Misdemeanor	CM	10	A	+11.1%	+1
	Show Cause	SC	8	▼	-42.9%	-6
	Other	OT	5	▼	-28.6%	-2
	Felony	CF	4	A	+300.0%	+3
	Remand Support	RS	2	A	-	+2
	Motion - Protective Order	MP	1	▼	-66.7%	-2
	Capias	CA	0	▼	-100.0%	-1
	Total		56	A	16.7%	+8
Juvenile	Custody Visitation	CV	32	\leftrightarrow		-
Juvernie	Misdemeanor	DM	18	A	+260.0%	+13
	Traffic	Т	8	A	+300.0%	+6
	Paternity	PT	6	A	+200.0%	+4
	Remand Custody	RC	6	A	-	+6
	Remand Visitation	RV	6	A	-	+6
	Felony	DF	4	A	+300.0%	+3
	Emergency Custody Order	EC	3	A	+200.0%	+2
	Foster Care Review	FC	3	A	-	+3
	Motion - Protective Order	MP	2	\Leftrightarrow		-
	Special Immigrant Juvenile Status	SI	2	A	-	+2
	Terminate Parental Rights	TP	2	A	-	+2
	Permanency Planning	PH	1	▼	-66.7%	-2
	Status	ST	1	▼	-80.0%	-4
	Temporary Detention Order	TD	1	\leftrightarrow		-
	Truancy	TR	1	\leftrightarrow		-
	Voluntary Continuing Services and Suppor	rt Agreen VA	1	A	-	+1
	Abuse and Neglect	AN	0	▼	-100.0%	-1
	Civil Violation	CI	0	▼	-100.0%	-4
	Entrustment	ET	0	▼	-100.0%	-1
	Initial Foster Care	IF	0	▼	-100.0%	-2
	Non-Family Abuse Protective Order	AP	0	▼	-100.0%	-1
	Other	ОТ	0	▼	-100.0%	-1
	Total		97	A	49.2%	+32

Filings by Major Case Category**

GRAND TOTAL

Category	Summary	Change	% Change	Absolute Change
Adult Criminal	19	A	-9.5%	-2
Child Dependency	7	A		0
Child in Need of Services/Supervision	1	\Leftrightarrow		0
Custody and Visitation	38	A	+11.8%	+4
Delinquency	22	A	+266.7%	+16
Juvenile Miscellaneous	1	▼	-80.0%	-4
New to Workload Study	2	A	-50.0%	-2
Other	23	A	+130.0%	+13

153

35.4%

+40

^{*} Compared to same time period as previous year

^{**} Case Type Categories are defined in the 2017 Virginia Judicial Workload Assessment

The data reported reflect the case management system. The case types reported may not necessitate judicial involvement.

CPSS - JCMS CASELOAD STATISTICS OF THE JUVENILE & DON January 2025 thru March 2025 Filings (Compared to January 2024 to Januar	District: 26	Clarke FIPS: 043		
Protective Orders	15	A	+87.5%	+7
Support	17	•	+13.3%	+2
Traffic	8	A	+300.0%	+6
GRAND TOTAL	153	A	35.4%	+40


^{*} Compared to same time period as previous year

^{**} Case Type Categories are defined in the 2017 Virginia Judicial Workload Assessment

Frederick

January 2025 thru March 2025 Filings (Compared to January 2024 thru March 2024)

District: 26 FIPS: 069



Filings by Division & Code

Division	Case Type Description	Code	Summary	Change	% Change	Absolute Change
Adult	Civil Support	VS	93	▼	-3.1%	-3
Addit	Misdemeanor	CM	76	A	+8.6%	+6
	Other	OT	69	A	+13.1%	+8
	Show Cause	SC	66	A	-14.3%	-11
	Family Abuse - Protective Order	FP	37	A	+19.4%	+6
	Felony	CF	32	A	+28.0%	+7
	Capias	CA	20	A	+100.0%	+10
	Remand Support	RS	8	▼	-11.1%	-1
	Protective Order	PC	4	A	-	+4
	Violation of Protective Order	PV	4	A	-	+4
	Non-Family Abuse Protective Order	AP	3	A	+200.0%	+2
	Motion - Protective Order	MP	1		-75.0%	-3
	Total		413	A	7.6%	+29
Juvenile	Custody Visitation	CV	298	▼	-21.0%	-79
Javenne	Misdemeanor	DM	48	A	+6.7%	+3
	Traffic	Т	38	A	+40.7%	+11
	Remand Custody	RC	17	A	+13.3%	+2
	Remand Visitation	RV	17	A	+13.3%	+2
	Paternity	PT	14	A	+7.7%	+1
	Non-Family Abuse Protective Order	AP	13	A	+333.3%	+10
	Foster Care Review	FC	10	A	+25.0%	+2
	Felony	DF	9	▼	-50.0%	-9
	Status	ST	9	▼	-10.0%	-1
	Truancy	TR	9	▼	-10.0%	-1
	Abuse and Neglect	AN	6	\Leftrightarrow		-
	Special Immigrant Juvenile Status	SI	6	▼	-14.3%	-1
	Other	OT	5	A	+400.0%	+4
	Permanency Planning	PH	4	▼	-20.0%	-1
	Initial Foster Care	IF	3	▼	-25.0%	-1
	Temporary Detention Order	TD	3	\Leftrightarrow		-
	Emergency Custody Order	EC	2	A	+100.0%	+1
	Emancipation	EP	1	A	-	+1
	Family Abuse - Protective Order	FP	1	A	-	+1
	Child In Need of Services	CS	0	▼	-100.0%	-1
	Civil Violation	CI	0	▼	-100.0%	-1
	Motion - Protective Order	MP	0	▼	-100.0%	-2
	Show Cause	SC	0	▼	-100.0%	-1
	Terminate Parental Rights	TP	0	▼	-100.0%	-2
	Voluntary Continuing Services and Support	t Agreen VA	0	▼	-100.0%	-1
	Total		513	▼	-10.9%	-63
	GRAND TOTAL		926	▼	-3.5%	-34

Category	Summary	Change	% Change	Absolute Change
Adult Criminal	180	A	+5.3%	+9
Child Dependency	23	▼	-11.5%	-3
Child in Need of Services/Supervision	9	▼	-18.2%	-2

^{*} Compared to same time period as previous year

^{**} Case Type Categories are defined in the 2017 Virginia Judicial Workload Assessment

The data reported reflect the case management system. The case types reported may not necessitate judicial involvement.

CPSS - JC	MS CASELOAD	STATISTICS OF TH	E JUVENILE & DOMESTIC REL	ATIONS DISTRICT COURTS
-----------	-------------	------------------	---------------------------	------------------------

January 2025 thru March 2025 Filings (Compared to January 2024 thru March 2024)

Fr	ederick
District: 26	FIPS: 069

Custody and Visitation	312	▼	-20.0%	-78
Delinquency	57	▼	-10.9%	-7
Juvenile Miscellaneous	10	A		0
New to Workload Study	6	▼	-25.0%	-2
Other	121	A	+15.2%	+16
Protective Orders	55	A	+34.1%	+14
Support	115	A	+7.5%	+8
Traffic	38	A	+40.7%	+11
GRAND TOTAL	926	▼	-3.5%	-34

^{*} Compared to same time period as previous year

^{**} Case Type Categories are defined in the 2017 Virginia Judicial Workload Assessment

January 2025 thru March 2025 Filings (Compared to January 2024 thru March 2024)

Page District: 26 FIPS: 139

2025 Overall GRAND TOTAL Distribution of Caseload Change* Percentage (%) of Caseload 2025 <u>2024</u> +45 42% Adult Adult -3 405 172 -1.7% **▼** 48.6% 42.5% 12.5% 58% 25.9% ▲ +48 Juvenile 233 Juvenile 51.4% 57.5% **GRAND TOTAL GRAND TOTAL** 2025 405 100% 12.5% 🔺 +45 100% 100% 2024

Filings by Division & Code

Division	Case Type Description	Code	Summary	Change	% Change	Absolute Change
Adult	Civil Support	VS	36	A	+44.0%	+11
Adult	Misdemeanor	CM	32	\leftrightarrow		-
	Other	ОТ	27	▼	-15.6%	-5
	Felony	CF	24	A	+14.3%	+3
	Show Cause	SC	23	▼	-25.8%	-8
	Family Abuse - Protective Order	FP	18	▼	-14.3%	-3
	Capias	CA	8	\Leftrightarrow		-
	Motion - Protective Order	MP	4	\Leftrightarrow		-
	Non-Family Abuse Protective Order	AP	0	▼	-100.0%	-1
	Total	-	172	▼	-1.7%	-3
Juvenile	Custody Visitation	CV	151	A	+42.5%	+45
Juvernie	Traffic	T	19	A	+216.7%	+13
	Permanency Planning	PH	13	A	+18.2%	+2
	Misdemeanor	DM	12	▼	-20.0%	-3
	Status	ST	12	▼	-29.4%	-5
	Abuse and Neglect	AN	9	A	+200.0%	+6
	Show Cause	SC	6	\leftrightarrow		-
	Foster Care Review	FC	2	▼	-33.3%	-1
	Initial Foster Care	IF	2	\leftrightarrow		-
	Paternity	PT	2	A	+100.0%	+1
	Special Immigrant Juvenile Status	SI	2	A	-	+2
	Terminate Parental Rights	TP	2	A	-	+2
	Truancy	TR	1	▼	-66.7%	-2
	Capias	CA	0	▼	-100.0%	-4
	Child In Need of Services	CS	0	▼	-100.0%	-3
	Felony	DF	0	▼	-100.0%	-1
	Motion - Protective Order	MP	0	▼	-100.0%	-2
	Non-Family Abuse Protective Order	AP	0	▼	-100.0%	-2
	Total		233	A	25.9%	+48
	GRAND TOTAL		405	A	12.5%	+45

Filings by Major Case Category**

Category	Summary	Change	% Change	Absolute Change
Adult Criminal	78	▼	-4.9%	-4
Child Dependency	28	A	+47.4%	+9
Child in Need of Services/Supervision	1	▼	-83.3%	-5
Custody and Visitation	153	A	+43.0%	+46
Delinquency	18	▼	-30.8%	-8
Juvenile Miscellaneous	12	▼	-29.4%	-5
New to Workload Study	2	A	-	+2
Other	27	▼	-15.6%	-5
Protective Orders	22	▼	-26.7%	-8
Support	45	A	+28.6%	+10
Traffic	19	A	+216.7%	+13
GRAND TOTAL	405	A	12.5%	+45

^{*} Compared to same time period as previous year

^{**} Case Type Categories are defined in the 2017 Virginia Judicial Workload Assessment

January 2025 thru March 2025 Filings (Compared to January 2024 thru March 2024)

Page District: 26 FIPS: 139

January 2025 thru March 2025 Filings (Compared to January 2024 thru March 2024)

RockinghamDistrict: 26 FIPS: 165

2025 Overall GRAND TOTAL Distribution of Caseload Change* Percentage (%) of Caseload 2025 <u>2024</u> +270 44% 1,831 Adult 812 17.0% 🔺 +118 Adult 44.5% 44.3% 17.3% 56% 17.5% ▲ +152 Juvenile Juvenile 1,019 55.5% 55.7% **GRAND TOTAL** 1,831 100% 17.3% ▲ +270**GRAND TOTAL** 100% 100% 2024

Filings by Division & Code

Division	Case Type Description	Code	Summary	Change	% Change	Absolute Change
Adult	Show Cause	SC	172	A	+15.4%	+23
Addit	Misdemeanor	CM	165	A	+42.2%	+49
	Civil Support	VS	151	A	+4.9%	+7
	Other	OT	108	A	+38.5%	+30
	Felony	CF	84	▼	-6.7%	-6
	Family Abuse - Protective Order	FP	60	▼	-11.8%	-8
	Capias	CA	47	A	+56.7%	+17
	Motion - Protective Order	MP	8	▼	-20.0%	-2
	Remand Support	RS	5	A	-	+ [
	Non-Family Abuse Protective Order	AP	4	A	+33.3%	+ 1
	Violation of Protective Order	PV	4	▼	-33.3%	-2
	Violation Family Abuse Protective Order	PS	2	A	-	+2
	Protective Order	PC	1	A	-	+1
	Restricted License for Non-Support	SL	1	A	-	+1
	Total	-	812	A	17.0%	+118
Juvenile	Custody Visitation	CV	425	A	+12.7%	+48
Javenne	Misdemeanor	DM	112	\Leftrightarrow		-
	Traffic	T	100	A	+44.9%	+31
	Abuse and Neglect	AN	90	A	+38.5%	+25
	Permanency Planning	PH	36	▼	-18.2%	-{
	Motion - Protective Order	MP	29	A	+7.4%	+2
	Foster Care Review	FC	23	A	+53.3%	+8
	Initial Foster Care	IF	20	A	+17.6%	+3
	Remand Custody	RC	19	A	+850.0%	+17
	Remand Visitation	RV	19	A	+850.0%	+17
	Special Immigrant Juvenile Status	SI	19	A	+216.7%	+13
	Paternity	PT	18	A	+28.6%	+4
	Truancy	TR	16	▼	-5.9%	-1
	Felony	DF	14	\leftrightarrow		
	Terminate Parental Rights	TP	14	▼	-17.6%	-3
	Entrustment	ET	13	▼	-23.5%	-4
	Temporary Detention Order	TD	7	A	+250.0%	+ [
	Child In Need of Services	CS	6		-14.3%	
	Civil Violation	CI	6	\leftrightarrow		
	Non-Family Abuse Protective Order	AP	6	▼	-45.5%	_ [
	Show Cause	SC	6	▼	-40.0%	-4
the state of the s	Capias	CA	5	À	+66.7%	+2
	Relief of Custody	CR	5	_	+150.0%	+3
	Emergency Custody Order	EC	4	_	+100.0%	+2
	Voluntary Continuing Services and Suppo		4	\leftrightarrow	. 100.070	1 2
	Family Abuse - Protective Order	FP	1	\leftrightarrow		
	Other	OT	1 1	A	_	+1
the state of the s	Status	ST	1	A	-66.7%	-2
	Mental Commitment	MC	1	-	-100.0%	-1
	MICHTAL COMMUNICITY	IVIC	U	<u> </u>	- 100.076	-
	Total	-	1,019	A	17.5%	+152

^{*} Compared to same time period as previous year

^{**} Case Type Categories are defined in the 2017 Virginia Judicial Workload Assessment

January 2025 thru March 2025 Filings (Compared to January 2024 thru March 2024)

RockinghamDistrict: 26 FIPS: 165

Filings by Major Case Category**				
Category	Summary	Change	% Change	Absolute Change
Adult Criminal	362	A	+19.9%	+60
Child Dependency	205	A	+13.3%	+24
Child in Need of Services/Supervision	23	▼	-11.5%	-3
Custody and Visitation	443	A	+13.3%	+52
Delinquency	136	A	-0.7%	-1
Juvenile Miscellaneous	1	A	-66.7%	-2
New to Workload Study	25	A	+108.3%	+13
Other	163	A	+87.4%	+76
Protective Orders	108	▼	-10.0%	-12
Support	265	A	+13.7%	+32
Traffic	100	A	+44.9%	+31
GRAND TOTAL	1,831		17.3%	+270

^{*} Compared to same time period as previous year

 $^{^{\}star\star}$ Case Type Categories are defined in the 2017 Virginia Judicial Workload Assessment

Shenandoah District: 26 FIPS: 171

January 2025 thru March 2025 Filings (Compared to January 2024 thru March 2024)



Filings by Division & Code

Division	Case Type Description	Code	Summary	Change	% Change	Absolute Change
Adult	Show Cause	SC	65	▼	+16.1%	+9
Addit	Misdemeanor	CM	55	A	+83.3%	+25
	Civil Support	VS	47	▼	-32.9%	-23
	Other	OT	39	A	+2.6%	+ 1
	Family Abuse - Protective Order	FP	23	\leftrightarrow		
	Felony	CF	13	▼	-72.9%	-35
	Capias	CA	12	▼	-33.3%	-6
	Motion - Protective Order	MP	3	▼	-40.0%	-2
	Non-Family Abuse Protective Order	AP	3	A	+200.0%	+2
	Remand Support	RS	2	A	+100.0%	+1
	Restricted License for Non-Support	SL	1	\leftrightarrow		
	Violation of Protective Order	PV	1	A	-	+1
	Total		264	▼	-9.3%	-27
Juvenile	Custody Visitation	CV	166	▼	-40.3%	-112
Juverille	Misdemeanor	DM	46	A	+43.8%	+14
	Show Cause	SC	15	A	+50.0%	+5
	Status	ST	14	A	+27.3%	+3
	Traffic	T	13	A	+62.5%	+5
	Remand Custody	RC	9	A	+800.0%	+8
	Remand Visitation	RV	9	A	+800.0%	+8
	Abuse and Neglect	AN	8	A	+100.0%	+4
	Initial Foster Care	IF	8	A	+300.0%	+6
	Motion - Protective Order	MP	8	A	+166.7%	+5
	Paternity	PT	6	\Leftrightarrow		
	Truancy	TR	6	▼	-40.0%	-2
	Felony	DF	4	▼	-55.6%	-5
	Child In Need of Services	CS	3	▼	-80.0%	-12
	Foster Care Review	FC	3	A	+50.0%	+1
	Emergency Custody Order	EC	2	\leftrightarrow		-
	Special Immigrant Juvenile Status	SI	2	\Leftrightarrow		
	Civil Violation	CI	1	A	-	+1
	Permanency Planning	PH	1	▼	-91.7%	-11
	Temporary Detention Order	TD	1	\leftrightarrow		
	Voluntary Continuing Services and Support	: Agreen VA	1	A	-	+1
	Emancipation	EP	Ö	▼	-100.0%	-1
	Entrustment	ET	0	▼	-100.0%	-2
	Non-Family Abuse Protective Order	AP	0	▼	-100.0%	_[
	Relief of Custody	CR	0	▼	-100.0%	-2
	Total		326	▼	-22.2%	-93

Filings by Major Case Category**

Category	Summary	Change	% Change	Absolute Change
Adult Criminal	138	A	-1.4%	-2
Child Dependency	21	A	-12.5%	-3
Child in Need of Services/Supervision	10	▼	-66.7%	-20
Custody and Visitation	172	▼	-39.4%	-112

^{*} Compared to same time period as previous year

4/14/2025 10:37:33AM

^{**} Case Type Categories are defined in the 2017 Virginia Judicial Workload Assessment

The data reported reflect the case management system. The case types reported may not necessitate judicial involvement.

January 2025 thru March 2025 Filings (Compared to January 2024 thru March 2024)		Shenandoal		
January 2025 thru March 2025 Filings (Compared to Ja	nuary 2024 thru March 2024)	District: 26	FIPS: 171	
Delinquency	64 ▲	+39.1%	+18	
Juvenile Miscellaneous	14 ▼	+16.7%	+2	
New to Workload Study	3	+50.0%	+1	
Other	62	+40.9%	+18	
Protective Orders	37		0	
Support	56 ▼	-32.5%	-27	
Traffic	13	+62.5%	+5	

590

-16.9%

-120

GRAND TOTAL


^{*} Compared to same time period as previous year

^{**} Case Type Categories are defined in the 2017 Virginia Judicial Workload Assessment

January 2025 thru March 2025 Filings (Compared to January 2024 thru March 2024)

Warren

District: 26 FIPS: 187



Filings by Division & Code

Adult Show Cause SC 147 ▲ +359.4% +115 Civil Support VS 56 ▼ -3.4% -2 Misdemeanor CM 54 ▼ -3.6% -2 Felony CF 39 ▼ -7.1% -3 Other OT 32 ▼ -27.3% -12							
Addition	Division	Case Type Description	Code	Summary	Change	% Change	Absolute Change
Clivi Support	Adult	Show Cause	SC	147	A	+359.4%	+115
Felony	Addit	Civil Support	VS	56	▼	-3.4%	
Other OT 32 ▼ -27.3% -12 Capias CA 22 Å +120.0% +12 Family Abuse - Protective Order MP 13 ▼ -27.8% -5 Motion - Protective Order MP 2 ⊕ -0 -2 Non-Family Abuse Protective Order BP 2 ⊕ -1 -1 Bond Forfeiture BF 1 Å - +1 Remand Support RS 1 ▼ -75.0% -3 Restricted License for Non-Support SL 0 ▼ -100.0% -1 Violation of Protective Order PV 0 ▼ -100.0% -1 Total 370 Å 35.5% +97 Juvenile Custody Visitation CV 198 Å +4.8% +9 Juvenile Custody Visitation CV 198 Å +4.8% +9 Juvenile Custody Visitation CV 198		Misdemeanor	CM	54	▼		
Capias CA 222		Felony	CF	39	▼	-7.1%	-3
Family Abuse - Protective Order FP 13		Other	OT	32	▼	-27.3%	-12
Motion - Protective Order MP 3		Capias	CA	22	A	+120.0%	+12
Motion - Protective Order MP 3		Family Abuse - Protective Order	FP	13	▼	-27.8%	-5
Bond Forfeiture BF 1		Motion - Protective Order	MP	3	▼	-40.0%	-2
Remand Support RS		Non-Family Abuse Protective Order	AP	2	\leftrightarrow		-
Restricted License for Non-Support Violation of Protective Order PV 0 V -100.0% -1 Violation of Protective Order PV 0 V -100.0% -1 Violation of Protective Order PV 0 V -100.0% -1 Violation of Protective Order PV 0 V -100.0% -1 Violation of Protective Order PPV 0 V -100.0% -2 Violation Frotective Order App 0 V -100.0% -1 Violation of Protective Order App 0 V -100.0% -5 Voluntary Continuing Services and Support Agreen VA 0 V -100.0% -5 Voluntary Continuing Services and Support Agreen VA 0 V -100.0% -55 Voluntary Continuing Services and Support Agreen VA 0 V -100.0% -55 Voluntary Continuing Services and Support Agreen VA 0 V -100.0% -55 Voluntary Continuing Services and Support Agreen VA 0 V -100.0% -55 Voluntary Continuing Services and Support Agreen VA 0 V -100.0% -55 Voluntary Continuing Services and Support Agreen VA 0 V -100.0% -55 Voluntary Continuing Services and Support Agreen VA 0 V -100.0% -55 Voluntary Continuing Services and Support Agreen VA 0 V -100.0% -55 Voluntary Continuing Services and Support Agreen VA 0 V -100.0% -55 Voluntary Continuing Services and Support Agreen VA 0 V -100.0% -55 Voluntary Continuing Services and Support Agreen VA 0 V -100.0% -55 Voluntary Continuing Services and Support Agreen VA 0 V -100.0% -55 Voluntary Continuing Services and Support Agreen VA 0 V -100.0% -55 Voluntary Continuing Services and Support Agreen VA 0 V -100.0% -55 Voluntary Continuing Services and Support Agreen VA 0 V -100.0% -55 Voluntary Continuing Services and Support Agreen VA 0 V -100.0% -55 Voluntary Continuing Services and Support Agreen VA 0 V -100.0% -55 Voluntary Continuing Services and Support Agreen VA 0 V -100.0% -55 Voluntary Continuing Services and Support Agreen VA 0 V -100.0% -55 Voluntary Continuing Services and Support Agreen VA 0 V -100.0% -35 Voluntary Continuing Services and Support Agreen VA 0 V -100.0% -35 Voluntary Continuing Services and Support Agreen VA 0 V -100.0% -35 Voluntary Continuing Services and Support Agreen VA 0 V -100.0% -35 Voluntary Continuing Services and Support		Bond Forfeiture	BF	1	A	-	+1
Violation of Protective Order		Remand Support	RS	1	▼	-75.0%	-3
Total 370			SL	0	▼	-100.0%	-1
Duvenile Custody Visitation		Violation of Protective Order	PV	0	▼	-100.0%	-1
Misdemeanor			-	370	A		+97
Misdefined Mis	luvenile		CV				
Terminate Parental Rights TP 23	Javenne		DM		▼		
Traffic T 22 ▲ +29.4% +5 Show Cause SC 12 ▲ +140.0% +7 Foster Care Review FC 11 ▲ +37.5% +3 Paternity PT 7 ▼ -36.4% -4 Remand Custody RC 6 ▼ -50.0% -6 Remand Visitation RV 6 ▼ -50.0% -6 Remand Visitation RV 6 ▼ -50.0% -6 Remand Visitation RV 6 ▼ -50.0% -6 Truancy TR 6 ▼ -62.5% -10 Felony DF 5 ▲ +150.0% -6 Abuse and Neglect AN 4 ▼ -20.0% -1 Initial Foster Care IF 2 ▼ -75.0% -6 Civil Violation CI 1 Φ - -1 Special Immigrant Juvenile Status			PH		A		+7
Show Cause SC 12		Terminate Parental Rights	TP	23	A	+283.3%	+17
Foster Care Review				22	A	+29.4%	
Paternity PT 7 ▼ -36.4% -4 Remand Custody RC 6 ▼ -50.0% -6 Remand Visitation RV 6 ▼ -50.0% -6 Truancy TR 6 ▼ -50.0% -6 Felony DF 5 ▲ +150.0% +3 Abuse and Neglect AN 4 ▼ -20.0% -1 Initial Foster Care IF 2 ▼ -75.0% -6 Civil Violation CI 1 ⇒ -20.0% -1 Initial Foster Care IF 2 ▼ -75.0% -6 Civil Violation CI 1 ⇒ -75.0% -6 Civil Violation CI 1 ⇒ -75.0% -6 Civil Violation CI 1 ⇒ -75.0% -6 Status ST 1 ▼ -93.3% -14 Status ST 1 ▼ -93.3% -14 Temporary Detention Order TD		Show Cause	SC	12	A	+140.0%	
Remand Custody RC 6 ▼ -50.0% -6 Remand Visitation RV 6 ▼ -50.0% -6 Truancy TR 6 ▼ -62.5% -10 Felony DF 5 A +150.0% +3 Abuse and Neglect AN 4 ▼ -20.0% -1 Initial Foster Care IF 2 ▼ -75.0% -6 Civil Violation CI 1 ⊕ -75.0% -6 Civil Violation CI 1 ⊕ -75.0% -6 Civil Violation CI 1 ⊕ -75.0% -6 Special Immigrant Juvenile Status SI 1 A - +1 Status ST 1 ▼ -93.3% -14 Temporary Detention Order TD 1 ⊕ -93.3% -14 Temporary Detention Order TD 1 ⊕ -100.0% -4 Emergency Custody Order EC 0 ▼ -100.0% -2 <t< td=""><td></td><td>Foster Care Review</td><td>FC</td><td>11</td><td>A</td><td></td><td></td></t<>		Foster Care Review	FC	11	A		
Remand Visitation RV 6 V -50.0% -6 Truancy TR 6 V -62.5% -10 Felony DF 5 Δ +150.0% +3 Abuse and Neglect AN 4 V -20.0% -1 Initial Foster Care IF 2 V -75.0% -6 Civil Violation CI 1 ↔ -75.0% -6 Civil Violation CI 1 ↔ -75.0% -6 Special Immigrant Juvenile Status SI 1 A - +1 Status ST 1 A - -1 +1 Status ST 1 A - -93.3% -14 Temporary Detention Order TD 1 → - -4 Emergency Custody Order EC 0 V -100.0% -4 Emergency Custody Order EC 0 V -100.0% -1 Non-Family Abuse Protective Order AP 0 V -100.0% -1		Paternity	PT	7	▼	-36.4%	
Truancy TR 6 ▼ -62.5% -10 Felony DF 5 ▲ +150.0% +3 Abuse and Neglect AN 4 ▼ -20.0% -1 Initial Foster Care IF 2 ▼ -75.0% -6 Civil Violation CI 1 ⊕ -75.0% -6 Civil Violation CI 1 ⊕ -75.0% -6 Special Immigrant Juvenile Status SI 1 ▲ - +1 Status ST 1 ▼ -93.3% -14 Temporary Detention Order TD 1 ⊕ -93.3% -14 Temporary Detention Order TD 1 ⊕ -93.3% -14 Temporary Detention Order TD 1 ⊕ -100.0% -4 Emergency Custody Order EC 0 ▼ -100.0% -2 Motion - Protective Order MP 0 ▼ -100.0% -1 Non-Family Abuse Protective Order AP 0 ▼ -100.0%		Remand Custody	RC	6	▼	-50.0%	-6
Felony		Remand Visitation	RV	6	▼	-50.0%	-6
Abuse and Neglect		Truancy	TR	6	▼	-62.5%	-10
Initial Foster Care		Felony	DF	5	A	+150.0%	+3
Civil Violation CI 1 → - - Special Immigrant Juvenile Status SI 1 ▲ - +1 Status ST 1 ▼ -93.3% -14 Temporary Detention Order TD 1 → - Child In Need of Services CS 0 ▼ -100.0% -4 Emergency Custody Order EC 0 ▼ -100.0% -2 Motion - Protective Order MP 0 ▼ -100.0% -1 Non-Family Abuse Protective Order AP 0 ▼ -100.0% -5 Voluntary Continuing Services and Support Agreen VA 0 ▼ -100.0% -1 Total 373 ▼ -8.6% -35		Abuse and Neglect	AN	4	▼	-20.0%	-1
Special Immigrant Juvenile Status		Initial Foster Care	IF	2	▼	-75.0%	-6
Status ST 1 ▼ -93.3% -14 Temporary Detention Order TD 1 →		Civil Violation	CI	1	\leftrightarrow		-
Status ST 1 ▼ -93.3% -14 Temporary Detention Order TD 1 →		Special Immigrant Juvenile Status	SI	1	A	_	+1
Child In Need of Services CS 0 ▼ -100.0% -4 Emergency Custody Order EC 0 ▼ -100.0% -2 Motion - Protective Order MP 0 ▼ -100.0% -1 Non-Family Abuse Protective Order AP 0 ▼ -100.0% -5 Voluntary Continuing Services and Support Agreen VA 0 ▼ -100.0% -1 Total 373 ▼ -8.6% -35			ST	1	▼	-93.3%	-14
Child In Need of Services CS 0 ▼ -100.0% -4 Emergency Custody Order EC 0 ▼ -100.0% -2 Motion - Protective Order MP 0 ▼ -100.0% -1 Non-Family Abuse Protective Order AP 0 ▼ -100.0% -5 Voluntary Continuing Services and Support Agreen VA 0 ▼ -100.0% -1 Total 373 ▼ -8.6% -35		Temporary Detention Order	TD	1	\leftrightarrow		-
Emergency Custody Order EC 0 ▼ -100.0% -2 Motion - Protective Order MP 0 ▼ -100.0% -1 Non-Family Abuse Protective Order AP 0 ▼ -100.0% -5 Voluntary Continuing Services and Support Agreen VA 0 ▼ -100.0% -1 Total 373 ▼ -8.6% -35			CS	0	▼	-100.0%	-4
Motion - Protective Order MP 0 ▼ -100.0% -1 Non-Family Abuse Protective Order AP 0 ▼ -100.0% -5 Voluntary Continuing Services and Support Agreen VA 0 ▼ -100.0% -1 Total 373 ▼ -8.6% -35		Emergency Custody Order	EC	0	▼	-100.0%	-2
Voluntary Continuing Services and Support Agreen VA 0 ▼ -100.0% -1 Total 373 ▼ -8.6% -35			MP	0	▼	-100.0%	
Voluntary Continuing Services and Support Agreen VA 0 ▼ -100.0% -1 Total 373 ▼ -8.6% -35		Non-Family Abuse Protective Order	AP	0	▼		-5
Total 373 ▼ -8.6% -35			rt Agreen VA		V		
GRAND TOTAL 743 ▲ 9.1% +62				373	▼		
		GRAND TOTAL		743	A	9.1%	+62

Category	Summary	Change	% Change	Absolute Change
Adult Criminal	239	A	+89.7%	+113
Child Dependency	67	A	+39.6%	+19
Child in Need of Services/Supervision	6	▼	-70.0%	-14
Custody and Visitation	205	▼	+2.5%	+5
Delinquency	57	A	-23.0%	-17

^{*} Compared to same time period as previous year

^{**} Case Type Categories are defined in the 2017 Virginia Judicial Workload Assessment

The data reported reflect the case management system. The case types reported may not necessitate judicial involvement.

CPSS - JCMS CASELOAD STATISTICS OF THE JUVENILE & DOMESTIC RELATIONS DISTRICT COURTS
--

January 2025 thru March 2025 Filings (Compared to January 2024 thru March 2024)

Warren

District: 26 FIPS: 187

GRAND TOTAL	743	A	9.1%	+62
Traffic	22	A	+29.4%	+5
Support	80	▼	+8.1%	+6
Protective Orders	18	▼	-41.9%	-13
Other	46	▼	-38.7%	-29
New to Workload Study	2	A	+100.0%	+1
Juvenile Miscellaneous	1	•	-93.3%	-14

^{*} Compared to same time period as previous year

^{**} Case Type Categories are defined in the 2017 Virginia Judicial Workload Assessment

Winchester

FIPS: 840

District: 26

January 2025 thru March 2025 Filings (Compared to January 2024 thru March 2024)

2025 Overall GRAND TOTAL Distribution of Caseload Change* Percentage (%) of Caseload 2025 <u>2024</u> -47 Adult Adult 47% 48.9% 521 244 -12.2% **▼** 46.8% -8.3% Juvenile 53% -4.5% **T** -13 277 Juvenile 51.1% 53.2% **GRAND TOTAL GRAND TOTAL** 2025 521 100% -8.3% **T** -47 100% 100% 2024

Filings by Division & Code

Division	Case Type Description	Code	Summary	Change	% Change	Absolute Change
Adult	Misdemeanor	CM	61	▼	-29.9%	-26
Addit	Other	ОТ	45	▼	-8.2%	-4
	Show Cause	SC	41	A	+24.2%	+8
	Civil Support	VS	34	▼	-20.9%	-9
	Capias	CA	20	A	+25.0%	+4
	Felony	CF	14	▼	-30.0%	-6
	Family Abuse - Protective Order	FP	12	▼	-7.7%	-1
	Protective Order	PC	9	A	+50.0%	+3
	Motion - Protective Order	MP	4	A	+33.3%	+1
	Violation of Protective Order	PV	3	▼	-40.0%	-2
	Non-Family Abuse Protective Order	AP	1	A	-	+1
	Remand Support	RS	0	▼	-100.0%	-3
	Total		244	▼	-12.2%	-34
Juvenile	Custody Visitation	CV	113	▼	-22.1%	-32
Juvernie	Misdemeanor	DM	45	▼	-6.3%	-3
	Status	ST	23	A	+666.7%	+20
	Motion - Protective Order	MP	17	A	+466.7%	+14
	Special Immigrant Juvenile Status	SI	11	A	+120.0%	+6
	Foster Care Review	FC	10	A	+42.9%	+3
	Abuse and Neglect	AN	9	▼	-18.2%	-2
	Felony	DF	9	\Leftrightarrow		-
	Permanency Planning	PH	7	A	+16.7%	+1
	Entrustment	ET	6	A	-	+6
	Traffic	T	5	▼	-66.7%	-10
	Emergency Custody Order	EC	4	A	+100.0%	+2
	Initial Foster Care	IF	4	\leftrightarrow		-
	Terminate Parental Rights	TP	4	\leftrightarrow		-
	Paternity	PT	3	▼	-25.0%	-1
	Temporary Detention Order	TD	2	▼	-33.3%	-1
	Truancy	TR	2	▼	-80.0%	-8
	Civil Violation	CI	1	▼	-66.7%	-2
	Non-Family Abuse Protective Order	AP	1	▼	-50.0%	-1
	Other	OT	1	A	-	+1
	Child In Need of Services	CS	0	▼	-100.0%	-1
	Remand Custody	RC	0	▼	-100.0%	-1
	Remand Visitation	RV	0	▼	-100.0%	-1
	Show Cause	SC	0	▼	-100.0%	-1
	Voluntary Continuing Services and Support	Agreem VA	0	▼	-100.0%	-2
	Total		277	▼	-4.5%	-13
	GRAND TOTAL		521	▼	-8.3%	-47

Category	Summary	Change	% Change	Absolute Change
Adult Criminal	135	▼	-16.1%	-26
Child Dependency	40	A	+17.6%	+6
Child in Need of Services/Supervision	2	▼	-81.8%	-9
Custody and Visitation	116	▼	-22.1%	-33

^{*} Compared to same time period as previous year

^{**} Case Type Categories are defined in the 2017 Virginia Judicial Workload Assessment

The data reported reflect the case management system. The case types reported may not necessitate judicial involvement.

CPSS - JCMS CASELOAD STATISTICS OF THE JUVENILE & DOMESTIC RELATIONS DISTRICT COURTS
January 2025 thru March 2025 Filings (Compared to January 2024 thru March 2024)

Win	chester
District: 26	FIPS: 840

Delinquency	54	▼	-6.9%	-4
Juvenile Miscellaneous	23	A	+666.7%	+20
New to Workload Study	12	A	+50.0%	+4
Other	52	A	-11.9%	-7
Protective Orders	35	A	+66.7%	+14
Support	47	A	-4.1%	-2
Traffic	5	▼	-66.7%	-10
GRAND TOTAL	521	▼	-8.3%	-47

^{*} Compared to same time period as previous year

^{**} Case Type Categories are defined in the 2017 Virginia Judicial Workload Assessment

January 2025 thru March 2025 Filings (Compared to January 2024 thru March 2024)

Bland District: 27 FIPS: 021

2025 Overall GRAND TOTAL Distribution of Caseload Change* Percentage (%) of Caseload <u>2024</u> 49.3% 2025 52% 0 Adult 52.3% Adult 34 0.0% -5.8% 48% -11.4% **T** -4 Juvenile 31 Juvenile 50.7% <u>47.7%</u> 2025 **GRAND TOTAL** 65 100% -5.8% **▼ GRAND TOTAL** 100% 100% 2024

Filings by Division & Code

Division	Case Type Description	Code	Summary	Change	% Change	Absolute Change
Adult	Show Cause	SC	11	A	+266.7%	+8
	Felony	CF	10	A	+100.0%	+5
	Other	ОТ	4	▼	-20.0%	-1
	Family Abuse - Protective Order	FP	3	A	+50.0%	+1
	Misdemeanor	CM	3	▼	-75.0%	-9
	Civil Support	VS	2	▼	-66.7%	-4
	Motion - Protective Order	MP	1	A	-	+1
	Capias	CA	0	▼	-100.0%	-1
	Total		34		0.0%	0
Juvenile	Custody Visitation	CV	21	▼	-12.5%	-3
	Foster Care Review	FC	3	A	-	+3
	Misdemeanor	DM	2	▼	-60.0%	-3
	Traffic	Т	2	\leftrightarrow		-
	Civil Violation	CI	1	A	-	+1
	Remand Custody	RC	1	A	-	+1
	Voluntary Continuing Services and Support Agreen VA		1	\leftrightarrow		-
	Status	ST	0	▼	-100.0%	-3
	Total		31	▼	-11.4%	-4
GRAND TOTAL			65	▼	-5.8%	-4

Category	Summary	Change	% Change	Absolute Change
Adult Criminal	22	A	+4.8%	+1
Child Dependency	4	A	+300.0%	+3
Custody and Visitation	21	▼	-12.5%	-3
Delinquency	2	▼	-60.0%	-3
Juvenile Miscellaneous	0	▼	-100.0%	-3
New to Workload Study	1	A	-	+1
Other	5	A		0
Protective Orders	4	A	+100.0%	+2
Support	4	A	-33.3%	-2
Traffic	2	\leftrightarrow		0
GRAND TOTAL	65	▼	-5.8%	-4

^{*} Compared to same time period as previous year

^{**} Case Type Categories are defined in the 2017 Virginia Judicial Workload Assessment

January 2025 thru March 2025 Filings (Compared to January 2024 thru March 2024)

Carroll
District: 27 FIPS: 035

2025 Overall GRAND TOTAL Distribution of Caseload Change* Percentage (%) of Caseload <u>2024</u> 35.3% 2025 +107Adult 56% 430 Adult 239 109.6% ▲ 55.6% 33.1% Juvenile 44% -8.6% **T** 191 -18 Juvenile 64.7% <u>44.4%</u> 2025 **GRAND TOTAL** 430 100% 33.1% ▲ +107**GRAND TOTAL** 100% 100% 2024

Filings by Division & Code

Division	Case Type Description	Code	Summary	Change	% Change	Absolute Change
Adult	Misdemeanor	CM	51	A	+131.8%	+29
Adult	Show Cause	SC	47	A	+123.8%	+26
	Civil Support	VS	39	A	+77.3%	+17
	Other	ОТ	32	A	+128.6%	+18
	Family Abuse - Protective Order	FP	21	A	+31.3%	+5
	Felony	CF	21	A	+200.0%	+14
	Capias	CA	16	A	+100.0%	+8
	Motion - Protective Order	MP	4	A	-	+4
	Violation of Protective Order	PV	4	A	+100.0%	+2
	Remand Support	RS	2	A	+100.0%	+1
	Non-Family Abuse Protective Order	AP	1	\leftrightarrow		-
	Restricted License for Non-Support	SL	1	A	-	+1
	Total		239	A	109.6%	+125
Juvenile	Custody Visitation	CV	125	\Leftrightarrow		-
Juvernie	Motion - Protective Order	MP	11	A	+450.0%	+9
	Misdemeanor	DM	8	▼	-38.5%	-5
	Traffic	T	8	A	+33.3%	+2
	Abuse and Neglect	AN	7	▼	-61.1%	-11
	Foster Care Review	FC	6	A	+50.0%	+2
	Permanency Planning	PH	6	▼	-33.3%	-3
	Initial Foster Care	IF	4	\leftrightarrow		-
	Felony	DF	3	A	+200.0%	+2
	Non-Family Abuse Protective Order	AP	3	A	-	+3
	Remand Custody	RC	3	A	+200.0%	+2
	Remand Visitation	RV	3	A	+200.0%	+2
	Status	ST	2	▼	-77.8%	-7
	Temporary Detention Order	TD	1	\leftrightarrow		-
	Truancy	TR	1	\leftrightarrow		-
	Emergency Custody Order	EC	0	▼	-100.0%	-1
	Paternity	PT	0	▼	-100.0%	-3
	Relief of Custody	CR	0	▼	-100.0%	-6
	Terminate Parental Rights	TP	0	▼	-100.0%	-2
	Voluntary Continuing Services and Supp	ort Agreen VA	0	▼	-100.0%	-2
	Total		191	▼	-8.6%	-18
	GRAND TOTAL		430	A	33.1%	+107

Category	Summary	Change	% Change	Absolute Change
Adult Criminal	121	A	+116.1%	+65
Child Dependency	23	▼	-48.9%	-22
Child in Need of Services/Supervision	1	\leftrightarrow		0
Custody and Visitation	125	▼	-2.3%	-3
Delinquency	11	A	-21.4%	-3
Juvenile Miscellaneous	2	▼	-77.8%	-7
Other	41	A	+115.8%	+22
Protective Orders	40	A	+110.5%	+21

^{*} Compared to same time period as previous year

^{**} Case Type Categories are defined in the 2017 Virginia Judicial Workload Assessment

The data reported reflect the case management system. The case types reported may not necessitate judicial involvement.

January 2025 thru March 2025 Filings (Compared to January 2024 thru March 2024)

Carroll

District: 27 FIPS: 035

Support Traffic	58 8	A	+123.1% +33.3%	+32
GRAND TOTAL	430	A	33.1%	+107

January 2025 thru March 2025 Filings (Compared to January 2024 thru March 2024)

Floyd
District: 27 FIPS: 063

2025 Overall GRAND TOTAL Distribution of Caseload Change* Percentage (%) of Caseload <u>2024</u> 39.7% 2025 +63 Adult 48% Adult 252 121 61.3% ▲ +46 48.0% 33.3% 52% 14.9% ▲ +17 60.3% 52.0% Juvenile 131 Juvenile 2025 **GRAND TOTAL** 252 100% 33.3% ▲ +63 **GRAND TOTAL** 100% 100% 2024

Filings by Division & Code

Division	Case Type Description	Code	Summary	Change	% Change	Absolute Change
Adult	Misdemeanor	CM	31	A	+72.2%	+13
Addit	Civil Support	VS	27	A	+50.0%	+9
	Show Cause	SC	23	A	+109.1%	+12
	Other	OT	18	\leftrightarrow	+50.0%	+6
	Family Abuse - Protective Order	FP	9	A	+125.0%	+5
	Felony	CF	8	A	-	+8
	Remand Support	RS	4	▼	-33.3%	-2
	Non-Family Abuse Protective Order	AP	1	A	-	+1
	Motion - Protective Order	MP	0	▼	-100.0%	-6
	Total		121	A	61.3%	+46
Juvenile	Custody Visitation	CV	84	A	+35.5%	+22
Juvenne	Remand Custody	RC	10	▼	-23.1%	-3
	Remand Visitation	RV	10	▼	-23.1%	-3
	Traffic	Т	5	▼	-50.0%	-5
	Abuse and Neglect	AN	3	▼	-25.0%	-1
	Initial Foster Care	IF	3	A	-	+3
	Misdemeanor	DM	3	\leftrightarrow		-
	Motion - Protective Order	MP	3	A	+50.0%	+1
	Paternity	PT	3	A	+200.0%	+2
	Foster Care Review	FC	2	▼	-50.0%	-2
	Permanency Planning	PH	2	A	+100.0%	+1
	Other	OT	1	A	-	+1
	Temporary Detention Order	TD	1	A	-	+1
	Terminate Parental Rights	TP	1	A	-	+1
	Emergency Custody Order	EC	0	▼	-100.0%	-1
	Total		131	A	14.9%	+17
	GRAND TOTAL		252	A	33.3%	+63

Category	Summary	Change	% Change	Absolute Change
Adult Criminal	50	A	+92.3%	+24
Child Dependency	11	A	+22.2%	+2
Custody and Visitation	87	A	+38.1%	+24
Delinquency	3	\leftrightarrow		0
Other	44	A	-2.2%	-1
Protective Orders	13	A	+8.3%	+1
Support	39	A	+85.7%	+18
Traffic	5	▼	-50.0%	-5
GRAND TOTAL	252	A	33.3%	+63

^{*} Compared to same time period as previous year

^{**} Case Type Categories are defined in the 2017 Virginia Judicial Workload Assessment

January 2025 thru March 2025 Filings (Compared to January 2024 thru March 2024)

Galax

District: 27 FIPS: 640



Filings by Division & Code

Division	Case Type Description	Code	Summary	Change	% Change	Absolute Change
Adult	Show Cause	SC	16	A	+128.6%	+9
Adult	Other	OT	15	▼	-44.4%	-12
	Misdemeanor	CM	13	▼	-7.1%	-1
	Civil Support	VS	12	A	+20.0%	+2
	Capias	CA	3	\leftrightarrow		-
	Felony	CF	3	▼	-40.0%	-2
	Family Abuse - Protective Order	FP	2	\Leftrightarrow		-
	Non-Family Abuse Protective Order	AP	2	A	-	+2
	Protective Order	PC	1	A	-	+1
	Violation of Protective Order	PV	0	▼	-100.0%	-3
	Total		67	▼	-5.6%	-4
Juvenile	Custody Visitation	CV	38	▼	-11.6%	-5
Juvernie	Traffic	T	16	A	+433.3%	+13
	Misdemeanor	DM	12	A	+33.3%	+3
	Foster Care Review	FC	4	A	+33.3%	+1
	Non-Family Abuse Protective Order	AP	4	A	+100.0%	+2
	Terminate Parental Rights	TP	4	▼	-75.0%	-12
	Initial Foster Care	IF	3	\Leftrightarrow		-
	Motion - Protective Order	MP	3	▼	-66.7%	-6
	Abuse and Neglect	AN	2	▼	-81.8%	-9
	Child In Need of Services	CS	2	A	-	+2
	Permanency Planning	PH	2	▼	-86.7%	-13
	Paternity	PT	1	\Leftrightarrow		-
	Temporary Detention Order	TD	1	▼	-50.0%	-1
	Truancy	TR	1	A	-	+1
	Voluntary Continuing Services and Supp	ort Agreen VA	1	▼	-50.0%	-1
	Total		94	▼	-21.0%	-25
	GRAND TOTAL		161	▼	-15.3%	-29

Category	Summary	Change	% Change	Absolute Change
Adult Criminal	27	A	-12.9%	-4
Child Dependency	16	▼	-68.0%	-34
Child in Need of Services/Supervision	3	A	-	+3
Custody and Visitation	39	▼	-11.4%	-5
Delinquency	12	A	+33.3%	+3
Other	16	▼	-44.8%	-13
Protective Orders	11	A	-15.4%	-2
Support	21	A	+90.9%	+10
Traffic	16	A	+433.3%	+13
GRAND TOTAL	161	▼	-15.3%	-29


^{*} Compared to same time period as previous year

^{**} Case Type Categories are defined in the 2017 Virginia Judicial Workload Assessment

January 2025 thru March 2025 Filings (Compared to January 2024 thru March 2024)

Giles

District: 27 FIPS: 071



Filings by Division & Code

Division	Case Type Description	Code	Summary	Change	% Change	Absolute Change
A -114	Civil Support	VS	36	•	+24.1%	+7
Adult	Show Cause	SC	33	_	-25.0%	-11
	Misdemeanor	CM	24	A	+71.4%	+10
	Other	ОТ	13	▼	-18.8%	-3
	Family Abuse - Protective Order	FP	11	A	+22.2%	+2
	Felony	CF	6	A	+100.0%	+3
	Capias	CA	5	\leftrightarrow		
	Motion - Protective Order	MP	3	A	-	+3
	Non-Family Abuse Protective Order	AP	2	\leftrightarrow		-
	Bond Forfeiture	BF	_ 1	A	-	+1
	Remand Support	RS	1	\leftrightarrow		-
	Violation of Protective Order	PV	0	▼	-100.0%	-5
	Total		135	A	5.5%	+7
Juvenile	Custody Visitation	CV	133	▼	-28.1%	-52
Juvernie	Abuse and Neglect	AN	11	A	+1,000.0%	+10
	Misdemeanor	DM	9	\leftrightarrow		-
	Traffic	T	9	A	+200.0%	+6
	Foster Care Review	FC	8	A	+60.0%	+3
	Remand Custody	RC	4	A	+33.3%	+1
	Remand Visitation	RV	4	A	+33.3%	+1
	Initial Foster Care	IF	2	A	-	+2
	Show Cause	SC	2	A	-	+2
	Temporary Detention Order	TD	2	▼	-50.0%	-2
	Truancy	TR	2	A	+100.0%	+1
	Voluntary Continuing Services and Support	t Agreen VA	2	A	-	+2
	Emergency Custody Order	EC	1	A	-	+1
	Non-Family Abuse Protective Order	AP	1	▼	-75.0%	-3
	Permanency Planning	PH	1	▼	-80.0%	-4
	Terminate Parental Rights	TP	1	▼	-75.0%	-3
Child In Need of Entrustment Felony	Child In Need of Services	CS	0	▼	-100.0%	-3
	Entrustment	ET	0	▼	-100.0%	-2
	Felony	DF	0	▼	-100.0%	-11
	Motion - Protective Order	MP	0	▼	-100.0%	-5
		OT	0	▼	-100.0%	-3
	Paternity	PT	0	▼	-100.0%	-2
	Relief of Custody	CR	0	▼	-100.0%	-3
	Total		192	▼	-25.0%	-64
	GRAND TOTAL		327	▼	-14.8%	-57

Category	Summary	Change	% Change	Absolute Change
Adult Criminal	46	A	-23.3%	-14
Child Dependency	25	A	+25.0%	+5
Child in Need of Services/Supervision	2	\leftrightarrow	-50.0%	-2
Custody and Visitation	133	▼	-28.9%	-54
Delinquency	11	A	-45.0%	-9
Juvenile Miscellaneous	0	▼	-100.0%	-1

^{*} Compared to same time period as previous year

^{**} Case Type Categories are defined in the 2017 Virginia Judicial Workload Assessment

The data reported reflect the case management system. The case types reported may not necessitate judicial involvement.

January 2025 thru March 2025 Filings (Compared to January 2024 thru March 2024)

District: 27 FIPS: 071

Giles

Other	25	_	-13.8%	-4
Protective Orders	17	A	-15.0%	-3
Support	59	A	+47.5%	+19
Traffic	9	A	+200.0%	+6
GRAND TOTAL	327	▼	-14.8%	-57

^{*} Compared to same time period as previous year

 $^{^{\}star\star}$ Case Type Categories are defined in the 2017 Virginia Judicial Workload Assessment

January 2025 thru March 2025 Filings (Compared to January 2024 thru March 2024)

GraysonDistrict: 27 FIPS: 077

2025 Overall GRAND TOTAL Distribution of Caseload Change* Percentage (%) of Caseload <u>2024</u> 47.3% 2025 +11Adult Adult 56% 218 123 25.5% ▲ +25 56.4% 5.3% Juvenile 44% -12.8% **▼** -14 95 Juvenile 52.7% <u>43.6%</u> **GRAND TOTAL** 2025 **GRAND TOTAL** 218 100% 5.3% ▲ +11100% 100% 2024

Filings by Division & Code

Division	Case Type Description	Code	Summary	Change	% Change	Absolute Change
Adult	Misdemeanor	CM	37	A	+37.0%	+10
Adult	Civil Support	VS	20	A	+33.3%	+5
	Family Abuse - Protective Order	FP	15	A	+400.0%	+12
	Show Cause	SC	15	▼	-31.8%	-7
	Felony	CF	14	A	+133.3%	+8
	Other	OT	13	▼	-13.3%	-2
	Capias	CA	3	▼	-50.0%	-3
	Motion - Protective Order	MP	3	A	+200.0%	+2
	Non-Family Abuse Protective Order	AP	2	A	-	+2
	Remand Support	RS	1	▼	-50.0%	-1
	Violation Family Abuse Protective Order	PS	0	▼	-100.0%	-1
	Total		123	A	25.5%	+25
Juvenile	Custody Visitation	CV	77	A	+10.0%	+7
Javenne	Permanency Planning	PH	5	A	+66.7%	+2
	Felony	DF	2	▼	-66.7%	-4
	Foster Care Review	FC	2	▼	-71.4%	-5
	Temporary Detention Order	TD	2	A	+100.0%	+1
	Emergency Custody Order	EC	1	A	-	+1
	Misdemeanor	DM	1	▼	-83.3%	-5
	Relief of Custody	CR	1	A	-	+1
	Remand Custody	RC	1	A	-	+1
	Remand Visitation	RV	1	\leftrightarrow		-
	Traffic	T	1	\leftrightarrow		-
	Voluntary Continuing Services and Support	Agreen VA	1	A	-	+1
	Abuse and Neglect	AN	0	▼	-100.0%	-3
	Civil Violation	CI	0	▼	-100.0%	-1
	Initial Foster Care	IF	0	▼	-100.0%	-6
	Motion - Protective Order	MP	0	▼	-100.0%	-1
	Non-Family Abuse Protective Order	AP	0	▼	-100.0%	-2
	Paternity	PT	0	▼	-100.0%	-1
	Total		95	▼	-12.8%	-14
	GRAND TOTAL		218	A	5.3%	+11

Category	Summary	Change	% Change	Absolute Change
Adult Criminal	60	▼	+7.1%	+4
Child Dependency	9	A	-52.6%	-10
Custody and Visitation	77	▼	+8.5%	+6
Delinquency	3	▼	-75.0%	-9
New to Workload Study	0	▼	-100.0%	-1
Other	19			0
Protective Orders	20	A	+185.7%	+13
Support	29	A	+38.1%	+8
Traffic	1	\leftrightarrow		0
GRAND TOTAL	218	A	5.3%	+11

^{*} Compared to same time period as previous year

^{**} Case Type Categories are defined in the 2017 Virginia Judicial Workload Assessment


The data reported reflect the case management system. The case types reported may not necessitate judicial involvement.

January 2025 thru March 2025 Filings (Compared to January 2024 thru March 2024)

GraysonDistrict: 27 FIPS: 077

January 2025 thru March 2025 Filings (Compared to January 2024 thru March 2024)

MontgomeryDistrict: 27 FIPS: 121



Filings by Division & Code

Division	Case Type Description	Code	Summary	Change	% Change	Absolute Change
A -114	Misdemeanor	CM	172	A	+50.9%	+58
Adult	Other	ОТ	99	_	+7.6%	+7
	Civil Support	VS	89	A	+25.4%	+18
	Show Cause	SC	84	A	-10.6%	-10
	Family Abuse - Protective Order	FP	50	A	+47.1%	+16
	Felony	CF	49	A	+32.4%	+12
	Motion - Protective Order	MP	13	A	+550.0%	+11
	Capias	CA	9	▼	-30.8%	-2
	Violation of Protective Order	PV	8	A	+700.0%	+ 7
	Remand Support	RS	6	A	+200.0%	+4
	Protective Order	PC	1	A	-	+1
	Non-Family Abuse Protective Order	AP	0	▼	-100.0%	-6
	Total	-	580	A	24.5%	+114
Juvenile	Custody Visitation	CV	306	A	+50.7%	+103
Juvernie	Misdemeanor	DM	40	▼	-24.5%	-13
	Traffic	T	19	▼	-20.8%	-5
	Motion - Protective Order	MP	17	\leftrightarrow		-
	Abuse and Neglect	AN	14	▼	-33.3%	-7
	Paternity	PT	13	A	+1,200.0%	+12
	Felony	DF	9	▼	-76.9%	-30
	Temporary Detention Order	TD	9	A	+350.0%	+7
	Status	ST	8	A	+100.0%	+4
	Remand Custody	RC	7	\leftrightarrow		-
	Terminate Parental Rights	TP	7	A	-	+7
	Permanency Planning	PH	5	A	-	+5
	Initial Foster Care	IF	4	A	+100.0%	+2
	Remand Visitation	RV	4	A	+300.0%	+3
	Special Immigrant Juvenile Status	SI	3	A	+50.0%	+1
	Truancy	TR	3	▼	-72.7%	-8
	Child In Need of Services	CS	2	▼	-50.0%	-2
	Foster Care Review	FC	2	A	+100.0%	+1
	Non-Family Abuse Protective Order	AP	2	▼	-33.3%	-1
	Other	ОТ	2	▼	-33.3%	-1
	Civil Violation	CI	1	▼	-75.0%	-3
	Family Abuse - Protective Order	FP	1	A	-	+1
	Show Cause	SC	0	▼	-100.0%	-2
	Voluntary Continuing Services and Support	t Agreen VA	0	▼	-100.0%	-1
	Total	· · · · · · · · · · · · · · · · · · ·	478	A	18.0%	+73
	GRAND TOTAL		1,058	A	21.5%	+187

Category	Summary	Change	% Change	Absolute Change
Adult Criminal	270	A	+14.9%	+35
Child Dependency	32	A	+28.0%	+7
Child in Need of Services/Supervision	5	▼	-66.7%	-10
Custody and Visitation	319	A	+56.4%	+115
Delinquency	49	▼	-47.9%	-45

^{*} Compared to same time period as previous year

^{**} Case Type Categories are defined in the 2017 Virginia Judicial Workload Assessment

The data reported reflect the case management system. The case types reported may not necessitate judicial involvement.

CPSS - JCMS CASELOAD STATISTICS OF THE JUVENILE & DOMESTIC RELATIONS DISTRICT COURTS
January 2025 thru March 2025 Filings (Compared to January 2024 thru March 2024)

MontgomeryDistrict: 27 FIPS: 121

GRAND TOTAL	1,058	_	21.5%	+187
Traffic	19	▼	-20.8%	-5
Support	142	A	+49.5%	+47
Protective Orders	83	A	+33.9%	+21
Other	127	A	+18.7%	+20
New to Workload Study	4	▼	-33.3%	-2
Juvenile Miscellaneous	8	A	+100.0%	+4

The data reported reflect the case management system. The case types reported may not necessitate judicial involvement.


^{*} Compared to same time period as previous year

^{**} Case Type Categories are defined in the 2017 Virginia Judicial Workload Assessment

January 2025 thru March 2025 Filings (Compared to January 2024 thru March 2024)

Pulaski

District: 27 FIPS: 155



Filings by Division & Code

Division	Case Type Description	Code	Summary	Change	% Change	Absolute Change
Adult	Show Cause	SC	97	A	+44.8%	+30
Addit	Felony	CF	71	A	+255.0%	+51
	Civil Support	VS	70	▼	-4.1%	-3
	Misdemeanor	CM	46	▼	-31.3%	-21
	Other	OT	41	▼	-35.9%	-23
	Family Abuse - Protective Order	FP	31	A	+19.2%	+5
	Capias	CA	22	A	+144.4%	+13
	Motion - Protective Order	MP	7	A	+75.0%	+3
	Violation of Protective Order	PV	3	▼	-57.1%	-4
	Non-Family Abuse Protective Order	AP	1	\Leftrightarrow		-
	Total		389	A	15.1%	+51
Juvenile	Custody Visitation	CV	193	▼	-8.5%	-18
Juvenne	Misdemeanor	DM	22	A	+4.8%	+1
	Terminate Parental Rights	TP	8	A	+60.0%	+3
	Paternity	PT	7	A	+40.0%	+2
	Permanency Planning	PH	7	▼	-22.2%	-2
	Truancy	TR	7	A	+16.7%	+1
	Show Cause	SC	5	A	-	+5
	Traffic	Т	5	▼	-58.3%	-7
	Abuse and Neglect	AN	4	▼	-33.3%	-2
	Child In Need of Services	CS	3	A	+50.0%	+1
	Foster Care Review	FC	3	▼	-25.0%	-1
	Motion - Protective Order	MP	3	▼	-72.7%	-8
	Voluntary Continuing Services and Suppor	rt Agreen VA	3	A	+50.0%	+1
	Initial Foster Care	IF	2	▼	-50.0%	-2
	Other	ОТ	2	A	_	+2
	Capias	CA	1	\Leftrightarrow		-
	Child at Risk	RI	1	▼	-80.0%	-4
	Emergency Custody Order	EC	1	\leftrightarrow		-
	Civil Violation	CI	0	▼	-100.0%	-1
	Felony	DF	0	▼	-100.0%	-5
	Non-Family Abuse Protective Order	AP	0	▼	-100.0%	-4
	Status	ST	0	▼	-100.0%	-1
	Temporary Detention Order	TD	0	▼	-100.0%	-1
	Total		277	▼	-12.6%	-40
	GRAND TOTAL		666	A	1.7%	+11

Filings by Major Case Category**

The second secon				
Category	Summary	Change	% Change	Absolute Change
Adult Criminal	184	A	+24.3%	+36
Child Dependency	28	▼	-20.0%	-7
Child in Need of Services/Supervision	10	A	+25.0%	+2
Custody and Visitation	200	A	-7.4%	-16
Delinquency	28	A	+3.7%	+1
Juvenile Miscellaneous	0	▼	-100.0%	-1
New to Workload Study	0	▼	-100.0%	-1

^{*} Compared to same time period as previous year

^{**} Case Type Categories are defined in the 2017 Virginia Judicial Workload Assessment

	uary 2025 thru March 2025 Filings (Compared to January 2024 thru March 2024) Dis		Pulaski FIPS: 155
Other	44	-33.3%	-22
Protective Orders	42 ▼	-8.7%	-4
Support	125	+31.6%	+30
Traffic	5 ▼	-58.3%	-7
GRAND TOTAL	666	1.7%	+11

The data reported reflect the case management system. The case types reported may not necessitate judicial involvement.

4/14/2025 10:37:33AM

^{*} Compared to same time period as previous year

^{**} Case Type Categories are defined in the 2017 Virginia Judicial Workload Assessment

January 2025 thru March 2025 Filings (Compared to January 2024 thru March 2024)

Radford

District: 27 FIPS: 750



Filings by Division & Code

Division	Case Type Description	Code	Summary	Change	% Change	Absolute Change
Adult	Misdemeanor	CM	27	▼	-22.9%	-8
Adult	Civil Support	VS	26	\leftrightarrow		-
	Show Cause	SC	20	A	+17.6%	+3
	Other	OT	18	▼	-35.7%	-10
	Felony	CF	9	A	+80.0%	+4
	Capias	CA	5	A	-	+5
	Family Abuse - Protective Order	FP	5	▼	-28.6%	-2
	Motion - Protective Order	MP	4	A	+100.0%	+2
	Violation of Protective Order	PV	4	A	+300.0%	+3
	Non-Family Abuse Protective Order	AP	1	A	-	+1
	Remand Support	RS	1	A	-	+1
	Restricted License for Non-Support	SL	0	▼	-100.0%	-1
	Total		120	▼	-1.6%	-2
Juvenile	Custody Visitation	CV	57	▼	-49.1%	-55
Juvenne	Misdemeanor	DM	22	A	+340.0%	+17
	Felony	DF	14	A	+366.7%	+11
	Status	ST	8	A	+700.0%	+7
	Abuse and Neglect	AN	6	▼	-25.0%	-2
	Traffic	T	6	A	+200.0%	+4
	Permanency Planning	PH	4	A	+100.0%	+2
	Civil Violation	CI	2	\leftrightarrow		-
	Foster Care Review	FC	1	▼	-66.7%	-2
	Paternity	PT	1	▼	-50.0%	-1
	Remand Custody	RC	1	▼	-66.7%	-2
	Remand Visitation	RV	1	A	-	+1
	Emergency Custody Order	EC	0	▼	-100.0%	-2
	Entrustment	ET	0	▼	-100.0%	-1
	Initial Foster Care	IF	0	▼	-100.0%	-3
	Relief of Custody	CR	0	▼	-100.0%	-2
	Temporary Detention Order	TD	0	▼	-100.0%	-6
	Terminate Parental Rights	TP	0	▼	-100.0%	-2
	Truancy	TR	0	▼	-100.0%	-1
	Voluntary Continuing Services and Suppo	rt Agreen VA	0	▼	-100.0%	-1
	Total		123	▼	-23.6%	-38
	GRAND TOTAL		243	▼	-14.1%	-40

Category	Summary	Change	% Change	Absolute Change
Adult Criminal	52	A	-1.9%	-1
Child Dependency	11	▼	-50.0%	-11
Child in Need of Services/Supervision	0	▼	-100.0%	-1
Custody and Visitation	58	▼	-49.1%	-56
Delinquency	36	A	+350.0%	+28
Juvenile Miscellaneous	8	A	+700.0%	+7
New to Workload Study	2	\leftrightarrow		0
Other	21		-46.2%	-18

^{*} Compared to same time period as previous year

^{**} Case Type Categories are defined in the 2017 Virginia Judicial Workload Assessment

The data reported reflect the case management system. The case types reported may not necessitate judicial involvement.

January 2025 thru March 2025 Filings (Compared to January 2024 thru March 2024)

RadfordDistrict: 27 FIPS: 750

Protective Orders Support Traffic	10 39	A	+11.1% +21.9%	+1
GRAND TOTAL	243	*	+200.0%	-40

^{*} Compared to same time period as previous year

 $^{^{\}star\star}$ Case Type Categories are defined in the 2017 Virginia Judicial Workload Assessment

January 2025 thru March 2025 Filings (Compared to January 2024 thru March 2024)

Wythe

District: 27 FIPS: 197



Filings by Division & Code

Division	Case Type Description	Code	Summary	Change	% Change	Absolute Change
Adult	Misdemeanor	CM	65	A	+27.5%	+14
Adult	Other	ОТ	54	▼	-1.8%	-1
	Civil Support	VS	52	▼	-18.8%	-12
	Show Cause	SC	51	A	+18.6%	+8
	Felony	CF	30	A	+30.4%	+7
	Family Abuse - Protective Order	FP	28	A	+100.0%	+14
	Motion - Protective Order	MP	5	A	+400.0%	+4
	Capias	CA	4	▼	-33.3%	-2
	Non-Family Abuse Protective Order	AP	3	A	+50.0%	+1
	Violation of Protective Order	PV	2	▼	-60.0%	-3
	Remand Support	RS	1	▼	-50.0%	-1
	Total		295	A	10.9%	+29
Juvenile	Custody Visitation	CV	150	▼	-15.7%	-28
dverme	Misdemeanor	DM	25	A	+8.7%	+2
	Traffic	T	12	A	+33.3%	+3
	Abuse and Neglect	AN	8	▼	-52.9%	-9
	Foster Care Review	FC	6	▼	-64.7%	-11
	Status	ST	6	▼	-57.1%	-8
	Temporary Detention Order	TD	5	A	+66.7%	+2
	Initial Foster Care	IF	4	A	+300.0%	+3
	Paternity	PT	4	A	+33.3%	+1
	Truancy	TR	4	\leftrightarrow		-
	Non-Family Abuse Protective Order	AP	3	A	+200.0%	+2
	Show Cause	SC	3	A	+200.0%	+2
	Emergency Custody Order	EC	2	A	-	+2
	Remand Custody	RC	2	▼	-71.4%	-5
	Motion - Protective Order	MP	1	▼	-75.0%	-3
	Other	OT	1	A	-	+1
	Permanency Planning	PH	1	▼	-85.7%	-6
	Child In Need of Services	CS	0	▼	-100.0%	-2
	Felony	DF	0	▼	-100.0%	-7
	Relief of Custody	CR	0	▼	-100.0%	-1
	Terminate Parental Rights	TP	0	▼	-100.0%	-3
	Voluntary Continuing Services and Support	Agreen VA	0	▼	-100.0%	-1
	Total		237	▼	-21.8%	-66
	GRAND TOTAL		532	▼	-6.5%	-37

Category	Summary	Change	% Change	Absolute Change
Adult Criminal	124	•	+6.9%	+8
Child Dependency	19	▼	-59.6%	-28
Child in Need of Services/Supervision	4	▼	-42.9%	-3
Custody and Visitation	154	A	-14.9%	-27
Delinquency	28		-6.7%	-2
Juvenile Miscellaneous	6	▼	-57.1%	-8
Other	65	A	-3.0%	-2

^{*} Compared to same time period as previous year

^{**} Case Type Categories are defined in the 2017 Virginia Judicial Workload Assessment

	25 thru March 2025 Filings (Compared to January 2024 thru March 2024) District: 27			
Protective Orders Support	40 80	A	+81.8% +5.3%	+18
Traffic	12	A	+33.3%	+3
GRAND TOTAL	532	▼	-6.5%	-37

The data reported reflect the case management system. The case types reported may not necessitate judicial involvement.

^{*} Compared to same time period as previous year

^{**} Case Type Categories are defined in the 2017 Virginia Judicial Workload Assessment

Bristol

January 2025 thru March 2025 Filings (Compared to January 2024 thru March 2024) District: 28 FIPS: 520



Filings by Division & Code

Division	Case Type Description	Code	Summary	Change	% Change	Absolute Change
	Misdemeanor	CM	76	- Cliange	-13.6%	-12
Adult	Felony	CF	41	•	+355.6%	+32
	Other	OT			+355.6%	+32
			41	<u> </u>		
	Show Cause	SC	38		+52.0%	+13
	Capias	CA	35	A	+133.3%	+20
	Civil Support	VS	30	A	+11.1%	+3
	Family Abuse - Protective Order	FP	25	<u> </u>	+66.7%	+10
	Violation of Protective Order	PV	8		+300.0%	+6
	Motion - Protective Order	MP	3	A	+50.0%	+1
	Non-Family Abuse Protective Order	AP	2		-	+2
	Remand Support	RS	2	▼	-75.0%	-6
	Protective Order	PC	0		-100.0%	-1
	Total		301	A	31.4%	+72
Juvenile	Custody Visitation	CV	71	▼	-41.3%	-50
Javenne	Status	ST	29	▼	-6.5%	-2
	Misdemeanor	DM	27	A	+125.0%	+15
	Foster Care Review	FC	13	▼	-7.1%	-1
	Abuse and Neglect	AN	12	A	+200.0%	+8
	Permanency Planning	PH	11	\leftrightarrow		-
	Traffic	Т	8	▼	-20.0%	-2
	Initial Foster Care	IF	5	▼	-28.6%	-2
	Paternity	PT	5	\Leftrightarrow		-
	Felony	DF	4	▼	-55.6%	-5
	Terminate Parental Rights	TP	4	A	+100.0%	+2
	Remand Custody	RC	3	▼	-81.3%	-13
	Remand Visitation	RV	3	▼	-81.3%	-13
	Mental Commitment	MC	2	A	_	+2
	Non-Family Abuse Protective Order	AP	2	A	-	+2
	Other	ОТ	1	A	-	+1
	Temporary Detention Order	TD	1	A	-	+1
(Capias	CA	Ö	<u>_</u>	-100.0%	-1
	Civil Violation	CI	0	V	-100.0%	-2
	Entrustment	ET	0	<u> </u>	-100.0%	-1
	Truancy	TR	0	▼	-100.0%	-5
	Voluntary Continuing Services and Suppo		0	▼	-100.0%	-3
	Total		201	▼	-25.6%	-69
	GRAND TOTAL		502	A	0.6%	+3

Category	Summary	Change	% Change	Absolute Change
Adult Criminal	175	A	+33.6%	+44
Child Dependency	45	A	+7.1%	+3
Child in Need of Services/Supervision	0	▼	-100.0%	-5
Custody and Visitation	76	▼	-39.7%	-50
Delinquency	31	▼	+40.9%	+9
Juvenile Miscellaneous	29	▼	-6.5%	-2
New to Workload Study	0	▼	-100.0%	-2

^{*} Compared to same time period as previous year

^{**} Case Type Categories are defined in the 2017 Virginia Judicial Workload Assessment

The data reported reflect the case management system. The case types reported may not necessitate judicial involvement.

	ry 2025 thru March 2025 Filings (Compared to January 2024 thru March 2024)		Bristol FIPS: 520
Other	53	-31.2%	-24
Protective Orders	32	+88.2%	+15
Support	53 ▲	+47.2%	+17
Traffic	8	-20.0%	-2
GRAND TOTAL	502 ▲	0.6%	+3

The data reported reflect the case management system. The case types reported may not necessitate judicial involvement.

4/14/2025 10:37:33AM Source: SCV-SQL-Information

^{*} Compared to same time period as previous year

^{**} Case Type Categories are defined in the 2017 Virginia Judicial Workload Assessment

January 2025 thru March 2025 Filings (Compared to January 2024 thru March 2024)

Smyth
District: 28 FIPS: 173

2025 Overall GRAND TOTAL Distribution of Caseload Change* Percentage (%) of Caseload 2025 57.7% -76 58% Adult **752** Adult 434 -0.2% **▼** 52.5% -9.2% 42% -19.1% **▼** -75 47.5% Juvenile 318 Juvenile 42.3% **GRAND TOTAL GRAND TOTAL** 2025 752 100% -9.2% **T** -76 100% 100% 2024

Filings by Division & Code

Division	Case Type Description	Code	Summary	Change	% Change	Absolute Change
Adult	Show Cause	SC	147	A	+5.8%	+8
Addit	Misdemeanor	CM	69	▼	-24.2%	-22
	Civil Support	VS	61	A	+3.4%	+2
	Other	ОТ	58	▼	-18.3%	-13
	Capias	CA	40	▼	+29.0%	+9
	Felony	CF	21	A	+10.5%	+2
	Family Abuse - Protective Order	FP	18	A	+28.6%	+4
	Violation of Protective Order	PV	12	A	+300.0%	+9
Remand Support	Remand Support	RS	5	A	+66.7%	+2
	Motion - Protective Order	MP	2	▼	-50.0%	-2
	Restricted License for Non-Support	SL	1	A	-	+1
	Non-Family Abuse Protective Order	AP	0	▼	-100.0%	-1
	Total		434	▼	-0.2%	-1
Juvenile	Custody Visitation	CV	170	▼	-4.0%	-7
Javenne	Status	ST	24	▼	-31.4%	-11
	Misdemeanor	DM	22	▼	-68.6%	-48
	Abuse and Neglect	AN	18	A	+500.0%	+15
	Foster Care Review	FC	16	A	+45.5%	+5
	Remand Custody	RC	10	A	+150.0%	+6
	Remand Visitation	RV	10	A	+150.0%	+6
	Motion - Protective Order	MP	8	▼	-50.0%	-8
	Paternity	PT	8	▼	-27.3%	-3
	Emergency Custody Order	EC	5	A	+400.0%	+4
	Permanency Planning	PH	5	▼	-73.7%	-14
	Traffic	Т	5	▼	-44.4%	-4
	Felony	DF	4	▼	-83.3%	-20
	Show Cause	SC	4	A	+100.0%	+2
	Initial Foster Care	IF	3	A	-	+3
	Relief of Custody	CR	2	A	+100.0%	+1
	Temporary Detention Order	TD	2	▼	-50.0%	-2
	Terminate Parental Rights	TP	1	A	-	+1
	Truancy	TR	1	\leftrightarrow		-
	Non-Family Abuse Protective Order	AP	0		-100.0%	-1
	Total		318	▼	-19.1%	-75
	GRAND TOTAL		752	▼	-9.2%	-76

Category	Summary	Change	% Change	Absolute Change
Adult Criminal	255	A	-5.2%	-14
Child Dependency	45	A	+32.4%	+11
Child in Need of Services/Supervision	1	\Leftrightarrow		0
Custody and Visitation	178	▼	-5.3%	-10
Delinquency	30	▼	-68.8%	-66
Juvenile Miscellaneous	24	▼	-31.4%	-11
Other	90	A	+3.4%	+3
Protective Orders	28	▼	-22.2%	-8

^{*} Compared to same time period as previous year

^{**} Case Type Categories are defined in the 2017 Virginia Judicial Workload Assessment

January 2025 thru March 2025 Filings (Compared to January 2024 thru March 2024)

District: 28

Smyth FIPS: 173

 Support
 96
 ▲ +31.5%
 +23

 Traffic
 5
 ▼ -44.4%
 -4

 GRAND TOTAL
 752
 ▼ -9.2%
 -76

^{*} Compared to same time period as previous year

^{**} Case Type Categories are defined in the 2017 Virginia Judicial Workload Assessment

Washington
District: 28 FIPS: 191

January 2025 thru March 2025 Filings (Compared to January 2024 thru March 2024)

2025 Overall GRAND TOTAL Distribution of Caseload Change* Percentage (%) of Caseload 2025 <u>2024</u> +94 52% Adult Adult 52.3% 907 474 6.8% ▲ +30 54.6% 11.6% 48% 17.3% ▲ +64 Juvenile 433 Juvenile 45.4% <u>47.7%</u> 2025 **GRAND TOTAL** 907 100% 11.6% ▲ +94 **GRAND TOTAL** 100% 100% 2024

Filings by Division & Code

Division	Case Type Description	Code	Summary	Change	% Change	Absolute Change
Adult	Misdemeanor	CM	95	▼	-21.5%	-26
Addit	Other	ОТ	84	A	+9.1%	+7
	Show Cause	SC	75	A	+134.4%	+43
	Civil Support	VS	66	A	+50.0%	+22
	Felony	CF	66	▼	-9.6%	-7
	Family Abuse - Protective Order	FP	41	A	+13.9%	+5
	Capias	CA	28	▼	+21.7%	+5
	Motion - Protective Order	MP	8	▼	-20.0%	-2
	Violation of Protective Order	PV	6	▼	-72.7%	-16
	Protective Order	PC	2	A	-	+2
	Remand Support	RS	2	▼	-33.3%	-1
	Violation Family Abuse Protective Order	PS	1	A	-	+1
Во	Bond Forfeiture	BF	0	▼	-100.0%	-2
	Restricted License for Non-Support	SL	0	▼	-100.0%	-1
	Total		474	A	6.8%	+30
Juvenile	Custody Visitation	CV	256	A	+24.3%	+50
Juvenne	Misdemeanor	DM	24	A	+242.9%	+17
	Foster Care Review	FC	21	A	+16.7%	+3
	Permanency Planning	PH	21	▼	-16.0%	-4
	Remand Custody	RC	19	A	+216.7%	+13
	Remand Visitation	RV	19	A	+137.5%	+11
	Traffic	Т	17	A	+70.0%	+7
	Abuse and Neglect	AN	13	A	+8.3%	+1
	Status	ST	12	▼	-42.9%	-9
	Felony	DF	8	▼	-11.1%	-1
	Initial Foster Care	IF	6	▼	-57.1%	-8
	Paternity	PT	4	▼	-60.0%	-6
	Motion - Protective Order	MP	2	A	-	+2
	Temporary Detention Order	TD	2	▼	-50.0%	-2
	Terminate Parental Rights	TP	2	▼	-50.0%	-2
	Emergency Custody Order	EC	1	▼	-50.0%	-1
	Family Abuse - Protective Order	FP	1	A	_	+1
	Non-Family Abuse Protective Order	AP	1	A	_	+1
	Other	ОТ	1	A	-	+1
	Relief of Custody	CR	1	\leftrightarrow		-
	Truancy	TR	1	▼	-83.3%	-5
	Voluntary Continuing Services and Support	Agreen VA	1	▼	-75.0%	-3
	Civil Violation	CI	Ö	▼	-100.0%	-2
	Total		433	A	17.3%	+64
	_		907	A	11.6%	+94

Category	Summary	Change	% Change	Absolute Change
Adult Criminal	227	A	-14.0%	-37
Child Dependency	65	▼	-16.7%	-13
Child in Need of Services/Supervision	1	▼	-83.3%	-5
Custody and Visitation	260	▼	+20.4%	+44

^{*} Compared to same time period as previous year

^{**} Case Type Categories are defined in the 2017 Virginia Judicial Workload Assessment

The data reported reflect the case management system. The case types reported may not necessitate judicial involvement.

CPSS - JCMS CASELOAD STATISTICS OF THE JUVENILE & DOMESTIC RELATIONS DISTRICT COURTS
--

January 2025 thru March 2025 Filings (Compared to January 2024 thru March 2024)

Wasl	nington
District: 28	FIPS: 191

GRAND TOTAL	907	•	11.6%	+94
Traffic	17	A	+70.0%	+7
Support	112	A	+107.4%	+58
Protective Orders	53	A	+15.2%	+7
Other	128	A	+28.0%	+28
New to Workload Study	0	▼	-100.0%	-2
Juvenile Miscellaneous	12	<u></u>	-42.9%	-9
Delinquency	32	•	+100.0%	+16

The data reported reflect the case management system. The case types reported may not necessitate judicial involvement.

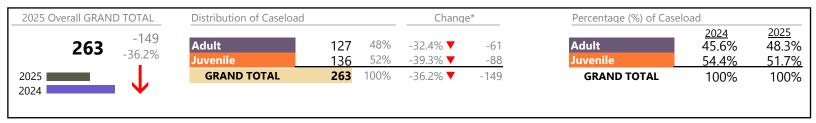
^{*} Compared to same time period as previous year

^{**} Case Type Categories are defined in the 2017 Virginia Judicial Workload Assessment

Buchanan

January 2025 thru March 2025 Filings (Compared to January 2024 thru March 2024)

District: 29 FIPS: 027



Filings by Division & Code

	iii & Code					
Division	Case Type Description	Code	Summary	Change	% Change	Absolute Change
Adult	Show Cause	SC	31	A	-43.6%	-24
7 10.0	Other	OT	30	▼	-48.3%	-28
	Misdemeanor	CM	23	A	+27.8%	+5
	Civil Support	VS	11	▼	-50.0%	-11
	Felony	CF	10	A	+100.0%	+5
	Capias	CA	8	▼	-52.9%	-9
	Family Abuse - Protective Order	FP	8	▼	-20.0%	-2
	Non-Family Abuse Protective Order	AP	2	A	-	+2
	Motion - Protective Order	MP	1	▼	-50.0%	-1
	Remand Support	RS	11	A	-	+1
	Restricted License for Non-Support	SL	1	\Leftrightarrow		-
	Violation of Protective Order	PV	1		_	+1
	Total		127	▼	-32.4%	-61
Juvenile	Custody Visitation	CV	78	▼	-29.1%	-32
Javenne	Motion - Protective Order	MP	9	A	-	+9
	Child at Risk	RI	7	▼	-63.2%	-12
	Foster Care Review	FC	7	A	+40.0%	+2
	Permanency Planning	PH	7	▼	-53.3%	-8
	Truancy	TR	7	▼	-36.4%	-4
	Traffic	T	4	▼	-33.3%	-2
	Terminate Parental Rights	TP	3	▼	-76.9%	-10
	Abuse and Neglect	AN	2	▼	-75.0%	-6
	Emergency Custody Order	EC	2	A	-	+2
	Remand Custody	RC	2	A	-	+2
	Remand Visitation	RV	2	A	-	+2
	Initial Foster Care	IF	1	▼	-83.3%	-5
	Paternity	PT	1	▼	-50.0%	-1
	Show Cause	SC	1	A	-	+1
	Status	ST	1	A	-50.0%	-1
	Temporary Detention Order	TD	1	A	-	+1
	Voluntary Continuing Services and Support	: Agreen VA	1	\leftrightarrow		-
	Child In Need of Services	CS	0	▼	-100.0%	-3
	Civil Violation	CI	0	▼	-100.0%	-1
	Emancipation	EP	0	▼	-100.0%	-1
	Entrustment	ET	0	▼	-100.0%	-10
	Felony	DF	0	▼	-100.0%	-2
	Misdemeanor	DM	0	▼	-100.0%	-7
	Relief of Custody	CR	0	▼	-100.0%	-2
	Total		136	▼	-39.3%	-88
	GRAND TOTAL		263	▼	-36.2%	-149

Category	Summary	Change	% Change	Absolute Change
Adult Criminal	60	A	-32.6%	-29
Child Dependency	28	▼	-64.6%	-51
Child in Need of Services/Supervision	7	▼	-50.0%	-7
Custody and Visitation	79	▼	-29.5%	-33

^{*} Compared to same time period as previous year

^{**} Case Type Categories are defined in the 2017 Virginia Judicial Workload Assessment

The data reported reflect the case management system. The case types reported may not necessitate judicial involvement.

CPSS - JCMS CASELOAD STATISTICS OF THE JUVENILE & DOMESTIC RELATIONS DISTRICT COURTS
January 2025 thru March 2025 Filings (Compared to January 2024 thru March 2024)

Buchanan District: 29 FIPS: 027

Delinquency	1	A	-88.9%	-8
Juvenile Miscellaneous	1	_	-66.7%	-2
New to Workload Study	0	▼	-100.0%	-1
Other	38	A	-34.5%	-20
Protective Orders	20	A	+66.7%	+8
Support	25	_	-13.8%	-4
Traffic	4	▼	-33.3%	-2
GRAND TOTAL	263	▼	-36.2%	-149

The data reported reflect the case management system. The case types reported may not necessitate judicial involvement.

^{*} Compared to same time period as previous year


^{**} Case Type Categories are defined in the 2017 Virginia Judicial Workload Assessment

Dickenson

FIPS: 051

District: 29

January 2025 thru March 2025 Filings (Compared to January 2024 thru March 2024)



Filings by Division & Code

Division	Case Type Description	Code	Summary	Change	% Change	Absolute Change
Adult	Misdemeanor	CM	27	A	+35.0%	+7
Aduit	Other	ОТ	26	A	+18.2%	+4
	Show Cause	SC	25	A	+38.9%	+7
	Civil Support	VS	16	▼	-27.3%	-6
	Family Abuse - Protective Order	FP	11	A	+37.5%	+3
	Capias	CA	7	▼	-53.3%	-8
	Felony	CF	6	A	+200.0%	+4
	Motion - Protective Order	MP	4	A	+300.0%	+3
	Non-Family Abuse Protective Order	AP	1	A	-	+1
	Remand Support	RS	0	▼	-100.0%	-1
	Total		123	A	12.8%	+14
Juvenile	Custody Visitation	CV	94	▼	-21.0%	-25
Juvernie	Child at Risk	RI	12	A	-	+12
	Misdemeanor	DM	9	▼	-52.6%	-10
	Abuse and Neglect	AN	8	A	-	+8
	Permanency Planning	PH	6	▼	-33.3%	-3
	Child In Need of Services	CS	5	A	-	+5
	Foster Care Review	FC	2	\Leftrightarrow		-
	Truancy	TR	2	▼	-50.0%	-2
	Felony	DF	1	▼	-75.0%	-3
	Initial Foster Care	IF	1	▼	-50.0%	-1
	Motion - Protective Order	MP	1	\leftrightarrow		-
	Relief of Custody	CR	1	A	-	+1
	Status	ST	1	\Leftrightarrow		-
	Temporary Detention Order	TD	1	A	-	+1
	Traffic	T	1	A	-	+1
	Entrustment	ET	0	▼	-100.0%	-4
	Paternity	PT	0	▼	-100.0%	-1
	Show Cause	SC	0	▼	-100.0%	-1
	Terminate Parental Rights	TP	0	▼	-100.0%	-2
	Voluntary Continuing Services and Suppo	ort Agreen VA	0	▼	-100.0%	-2
	Total		145	▼	-15.2%	-26
	GRAND TOTAL		268	▼	-4.3%	-12

Filings by Major Case Category**

Category	Summary	Change	% Change	Absolute Change
Adult Criminal	52	A	+8.3%	+4
Child Dependency	30	A	+42.9%	+9
Child in Need of Services/Supervision	7	A	+75.0%	+3
Custody and Visitation	94	▼	-21.7%	-26
Delinquency	10	▼	-58.3%	-14
Juvenile Miscellaneous	1	\leftrightarrow		0
Other	27	A	+17.4%	+4
Protective Orders	17	A	+70.0%	+7
Support	29			0
Traffic	1	A		⊥ 1

^{*} Compared to same time period as previous year

^{**} Case Type Categories are defined in the 2017 Virginia Judicial Workload Assessment

The data reported reflect the case management system. The case types reported may not necessitate judicial involvement.

January 2025 thru March 2025 Filings (Compared to January 2024 thru March 2024)

DickensonDistrict: 29 FIPS: 051

GRAND TOTAL 268 ▼ -4.3% -12

* Compared to same time period as previous year


** Case Type Categories are defined in the 2017 Virginia Judicial Workload Assessment

The data reported reflect the case management system. The case types reported may not necessitate judicial involvement.

January 2025 thru March 2025 Filings (Compared to January 2024 thru March 2024)

Russell

District: 29 FIPS: 167



Filings by Division & Code

Division	Case Type Description	Code	Summary	Change	% Change	Absolute Change
Adult	Show Cause	SC	100	A	+2.0%	+2
Addit	Other	OT	36	▼	-5.3%	-2
	Misdemeanor	CM	28	▼	-63.2%	-48
	Felony	CF	27	A	+17.4%	+4
	Capias	CA	19	\leftrightarrow		-
Civil Support Family Abuse - Protective C Motion - Protective Order Remand Support Violation of Protective Orde	Civil Support	VS	17	▼	-43.3%	-13
	Family Abuse - Protective Order	FP	14	▼	-17.6%	-3
	Motion - Protective Order	MP	6	▼	-25.0%	-2
	Remand Support	RS	2	▼	-60.0%	-3
	Violation of Protective Order	PV	2	▼	-33.3%	-1
	Bond Forfeiture	BF	1	▼	-83.3%	-5
Non-Family Abuse Protective Order Total	Non-Family Abuse Protective Order	AP	1	\leftrightarrow		
		253	▼	-21.9%	-71	
Juvenile	Custody Visitation	CV	93	▼	-26.8%	-34
dveille	Permanency Planning	PH	18	▼	-30.8%	3-
	Abuse and Neglect	AN	17	A	+54.5%	+6
	Foster Care Review	FC	15	A	+114.3%	+ {
	Initial Foster Care	IF	10	A	+100.0%	+5
	Misdemeanor	DM	8	▼	-81.0%	-34
	Truancy	TR	6	A	+100.0%	+3
	Felony	DF	5	A	+66.7%	+2
	Remand Custody	RC	4	▼	-50.0%	-2
	Remand Visitation	RV	4	▼	-50.0%	-4
	Show Cause	SC	3	A	+200.0%	+2
	Motion - Protective Order	MP	2	▼	-50.0%	-2
	Paternity	PT	2	\leftrightarrow		
	Traffic	T	2	▼	-83.3%	-1(
	Voluntary Continuing Services and Support	: Agreen VA	2	A	-	+2
	Child In Need of Services	CS	1	▼	-50.0%	-1
	Status	ST	1	A	_	+ ′
	Emergency Custody Order	EC	0	▼	-100.0%	-2
	Entrustment	ET	0	▼	-100.0%	-15
	Mental Commitment	MC	0	▼	-100.0%	-1
	Non-Family Abuse Protective Order	AP	Ö	▼	-100.0%	-1
	Other	OT	0	▼	-100.0%	-2
	Relief of Custody	CR	0	▼	-100.0%	-2
	Temporary Detention Order	TD	Ö	V	-100.0%	-2
	Terminate Parental Rights	TP	Õ	▼	-100.0%	-22
Total			193	▼	-37.7%	-117
GRAND TOTAL						

Category	Summary	Change	% Change	Absolute Change
Adult Criminal	136	▼	-32.0%	-64
Child Dependency	62	A	-31.1%	-28
Child in Need of Services/Supervision	7	A	+40.0%	+2
Custody and Visitation	95	▼	-26.4%	-34

^{*} Compared to same time period as previous year

^{**} Case Type Categories are defined in the 2017 Virginia Judicial Workload Assessment

The data reported reflect the case management system. The case types reported may not necessitate judicial involvement.

January 2025 thru March 2025 Filings (Compared to January 2	District:	Russell 29 FIPS: 167	
Delinquency	16	-65.2%	-30
Juvenile Miscellaneous	1	_	+1
Other	46	-30.3%	-20
Protective Orders	23	-25.8%	-8
Support	58	+5.5%	+3
Traffic	2	-83.3%	-10

446

-29.7%

-188

GRAND TOTAL

The data reported reflect the case management system. The case types reported may not necessitate judicial involvement.


^{*} Compared to same time period as previous year

^{**} Case Type Categories are defined in the 2017 Virginia Judicial Workload Assessment

Tazewell

January 2025 thru March 2025 Filings (Compared to January 2024 thru March 2024)

District: 29 FIPS: 185



Filings by Division & Code

Division	Case Type Description	Code	Summary	Change	% Change	Absolute Change
Adult	Show Cause	SC	97	A	+38.6%	+27
Addit	Misdemeanor	CM	91	A	+26.4%	+19
	Other	OT	85	\blacksquare		
	Civil Support	VS	52	\Leftrightarrow		
	Felony	CF	33	A	+22.2%	+
	Family Abuse - Protective Order	FP	20	▼	-16.7%	-
	Capias	CA	17	▼	-22.7%	-
	Motion - Protective Order	MP	4	▼	-20.0%	-
	Non-Family Abuse Protective Order	AP	2	▼	-33.3%	-
	Remand Support	RS	2	\Leftrightarrow		
	Restricted License for Non-Support	SL	0	▼	-100.0%	-
	Total		403	A	11.0%	+4
Juvenile	Custody Visitation	CV	180	▼	-22.1%	-5
Javenne	Abuse and Neglect	AN	25	A	+56.3%	+ 9
	Motion - Protective Order	MP	25	\Leftrightarrow		
	Traffic	T	21	A	+61.5%	+
	Misdemeanor	DM	20	A	+42.9%	+
	Remand Custody	RC	12	A	+33.3%	+
	Other	OT	10	A	+400.0%	+
	Truancy	TR	9	A	+12.5%	+
	Permanency Planning	PH	8	▼	-20.0%	-
	Initial Foster Care	IF	7	▼	-22.2%	-,
	Entrustment	ET	6	A	-	+
	Felony	DF	6	A	+200.0%	+
	Foster Care Review	FC	5	▼	-44.4%	
	Terminate Parental Rights	TP	3	A	-	+
	Non-Family Abuse Protective Order	AP	2	A	+100.0%	+
	Relief of Custody	CR	2	▼	-33.3%	-
	Voluntary Continuing Services and Suppor	t Agreen VA	2	A	-	+
	Child In Need of Services	CS	1	▼	-75.0%	-
	Paternity	PT	1	▼	-66.7%	
	Protective Order	PC	1	A	-	+
	Show Cause	SC	1	▼	-75.0%	-
	Temporary Detention Order	TD	1	\leftrightarrow		
	Child at Risk	RI	0	▼	-100.0%	-;
	Emergency Custody Order	EC	0	▼	-100.0%	-
	Status	ST	0	▼	-100.0%	-1
	Total		348	▼	-8.4%	-32
GRAND TOTAL			751	A	1.1%	3+

Filings by Major Case Category**

Category	Summary	Change	% Change	Absolute Change
Adult Criminal	198	A	+19.3%	+32
Child Dependency	58	A	+18.4%	+9
Child in Need of Services/Supervision	10	▼	-16.7%	-2
Custody and Visitation	181	▼	-22.6%	-53
Delinquency	28	A	+40.0%	+8

^{*} Compared to same time period as previous year

^{**} Case Type Categories are defined in the 2017 Virginia Judicial Workload Assessment

The data reported reflect the case management system. The case types reported may not necessitate judicial involvement.

CPSS - JCMS (CASELOAD STA	ATISTICS OF THE	JUVENILE & [DOMESTIC RELA	ATIONS DISTRICT	COURTS
---------------	--------------	-----------------	--------------	---------------	-----------------	--------

January 2025 thru March 2025 Filings (Compared to January 2024 thru March 2024)

Т	azewell
District: 29	FIPS: 185

Juvenile Miscellaneous	0	▼	-100.0%	-13
Other	110	A	+10.0%	+10
Protective Orders	53	A	-8.6%	-5
Support	92	▼	+17.9%	+14
Traffic	21	A	+61.5%	+8
GRAND TOTAL	751	A	1.1%	+8


^{*} Compared to same time period as previous year

^{**} Case Type Categories are defined in the 2017 Virginia Judicial Workload Assessment

January 2025 thru March 2025 Filings (Compared to January 2024 thru March 2024)

District: 30 FIPS: 105

Lee



Filings by Division & Code

Adult					
Other	Code	ype Description Code Sum	mary Chan	ge % Change	Absolute Change
Other	SC	Cause SC	65	+124.1%	+36
Civil Support	ОТ	OT		+93.8%	+30
Family Åbuse - Protective Order	CM	meanor CM	31	+10.7%	+3
Felony	VS	upport VS	30	+100.0%	+15
Capias	e Order FP	Abuse - Protective Order FP	21	+50.0%	+7
Motion - Protective Order Remand Support RS 1	CF	CF	18	+800.0%	+16
Remand Support Restricted License for Non-Support SL Q V -100.0%	CA	CA	13		+3
Restricted License for Non-Support St. 0 V -100.0%	er MP	n - Protective Order MP	3	+50.0%	+1
Total			1	_	+1
Divenile	on-Support SL	cted License for Non-Support SL	0	▼ -100.0%	-1
Permanency Planning	Total	Total	244	A 83.5%	+111
Permanency Planning	CV				+100
Truancy TR 18 ▲ +63.6% Foster Care Review FC 12 ▼ -53.8% Abuse and Neglect AN 10 ▼ -63.0% Misdemeanor DM 6 ▼ -62.5% Initial Foster Care IF 5 ▲ +25.0% Remand Custody RC 4 ▲ -20.0% Child In Need of Services CS 3 ▲ +200.0% Traffic T 3 ▼ -87.5% Felony DF 2 ▲ +100.0% Remand Visitation RV 2 ▲ -1 Show Cause SC 2 ▲ +100.0% Capias CA 1 ▲ -5 Entrustment ET 1 ▲ -5 Juvenile Support JS 1 ▲ -7 Other OT 1 ▲ -7 Paternity PT 1 ▼ -50.0% Non-Family Abuse Protective Order AP 0 ▼ -100.0%	PH	nency Planning PH	24		+7
Foster Care Review	ts TP	nate Parental Rights TP			+11
Abuse and Neglect Misdemeanor DM 6 V -62.5% Initial Foster Care IF S Remand Custody RC Child In Need of Services Traffic Felony Remand Visitation RV Capias Entrustment Juvenile Support JS Other DT	TR	cy TR	18	+63.6%	+7
Misdemeanor DM 6 ▼ -62.5% Initial Foster Care IF 5 ▲ +25.0% Remand Custody RC 4 ▲ - Child In Need of Services CS 3 ▲ +200.0% Traffic T 3 ▼ -87.5% Felony DF 2 ▲ +100.0% Remand Visitation RV 2 ▲ +100.0% Show Cause SC 2 ▲ +100.0% Capias CA 1 ▲ - Entrustment ET 1 ▲ - Juvenile Support JS 1 ▲ - Other OT 1 A - Paternity PT 1 ▼ -50.0% Non-Family Abuse Protective Order AP 0 ▼ -100.0% Relief of Custody CR 0 ▼ -100.0%	FC	Care Review FC	12		-14
Initial Foster Care	AN	and Neglect AN	10		-17
Remand Custody RC 4 ▲ - Child In Need of Services CS 3 ▲ +200.0% Traffic T 3 ▼ -87.5% Felony DF 2 ▲ +100.0% Remand Visitation RV 2 ▲ - Show Cause SC 2 ▲ +100.0% Capias CA 1 ▲ - Entrustment ET 1 ▲ - Juvenile Support JS 1 ▲ - Other OT 1 ▲ - Paternity PT 1 ▼ -50.0% Non-Family Abuse Protective Order AP 0 ▼ -100.0% Relief of Custody CR 0 ▼ -100.0%	DM				-10
Child In Need of Services CS 3 ▲ +200.0% Traffic T 3 ▼ -87.5% Felony DF 2 ▲ +100.0% Remand Visitation RV 2 ▲ - Show Cause SC 2 ▲ +100.0% Capias CA 1 ▲ - Entrustment ET 1 ▲ - Juvenile Support JS 1 ▲ - Other OT 1 ▲ - Paternity PT 1 ▼ -50.0% Non-Family Abuse Protective Order AP 0 ▼ -100.0% Relief of Custody CR 0 ▼ -100.0%	IF		5	+25.0%	+1
Traffic T 3 ▼ -87.5% Felony DF 2 ▲ +100.0% Remand Visitation RV 2 ▲ - Show Cause SC 2 ▲ +100.0% Capias CA 1 ▲ - Entrustment ET 1 ▲ - Juvenile Support JS 1 ▲ - Other OT 1 ▲ - Paternity PT 1 ▼ -50.0% Non-Family Abuse Protective Order AP 0 ▼ -100.0% Relief of Custody CR 0 ▼ -100.0%			4	_	+4
Felony DF 2 ▲ +100.0% Remand Visitation RV 2 ▲ - Show Cause SC 2 ▲ +100.0% Capias CA 1 ▲ - Entrustment ET 1 ▲ - Juvenile Support JS 1 ▲ - Other OT 1 ▲ - Paternity PT 1 ▼ -50.0% Non-Family Abuse Protective Order AP 0 ▼ -100.0% Relief of Custody CR 0 ▼ -100.0%	s CS	n Need of Services CS	3	+200.0%	+2
Remand Visitation RV 2 ▲ - Show Cause SC 2 ▲ +100.0% Capias CA 1 ▲ - Entrustment ET 1 ▲ - Juvenile Support JS 1 ▲ - Other OT 1 ▲ - Paternity PT 1 ▼ -50.0% Non-Family Abuse Protective Order AP 0 ▼ -100.0% Relief of Custody CR 0 ▼ -100.0%	Т		3	▼ -87.5%	-21
Show Cause SC 2 ▲ +100.0% Capias CA 1 ▲ - Entrustment ET 1 ▲ - Juvenile Support JS 1 ▲ - Other OT 1 ▲ - Paternity PT 1 ▼ -50.0% Non-Family Abuse Protective Order AP 0 ▼ -100.0% Relief of Custody CR 0 ▼ -100.0%	DF	DF	2	+100.0%	+1
Capias CA 1 ▲ - Entrustment ET 1 ▲ - Juvenile Support JS 1 ▲ - Other OT 1 ▲ - Paternity PT 1 ▼ -50.0% Non-Family Abuse Protective Order AP 0 ▼ -100.0% Relief of Custody CR 0 ▼ -100.0%	RV	nd Visitation RV		_	+2
Entrustment ET 1 ▲ - Juvenile Support JS 1 ▲ - Other OT 1 ▲ - Paternity PT 1 ▼ -50.0% Non-Family Abuse Protective Order AP 0 ▼ -100.0% Relief of Custody CR 0 ▼ -100.0%	SC		2	+100.0%	+1
Juvenile Support JS 1 ▲ - Other OT 1 ▲ - Paternity PT 1 ▼ -50.0% Non-Family Abuse Protective Order AP 0 ▼ -100.0% Relief of Custody CR 0 ▼ -100.0%	CA	CA	1	_	+1
Other OT 1 ▲ - Paternity PT 1 ▼ -50.0% Non-Family Abuse Protective Order AP 0 ▼ -100.0% Relief of Custody CR 0 ▼ -100.0%	ET	tment ET	1	_	+1
Paternity PT 1 ▼ -50.0% Non-Family Abuse Protective Order AP 0 ▼ -100.0% Relief of Custody CR 0 ▼ -100.0%	JS	le Support JS	1	_	+1
Non-Family Abuse Protective Order AP 0 ▼ -100.0% Relief of Custody CR 0 ▼ -100.0%	OT	OT	1	_	+1
Relief of Custody CR 0 ▼ -100.0%		,	1		-1
	ective Order AP		0		-3
Total 275 ▲ 34.8%	CR	of Custody CR	0	▼ -100.0%	-3
	Total	Total	275	34.8%	+71
<i>GRAND TOTAL</i> 519 ▲ 54.0%	1 <u>L</u>	GRAND TOTAL	519	5 4.0%	+182
	eanor port buse - Protective - Protective Orde Support ed License for No Visitation ency Planning te Parental Right are Review nd Neglect eanor ester Care Custody Need of Services Visitation ency Visitation ency ency visitation ency visit	Calmod Articles and Calmod Articles ity and Calmod Art	eanor CM poport VS phuse - Protective Order FP CF CA - Protective Order MP Support RS ed License for Non-Support SL Total Visitation CV ency Planning PH te Parental Rights TP are Review FC and Neglect AN eanor DM otster Care IF Custody RC Need of Services CS Visitation RV suse SC ca enent ET Support JS ort printly Abuse Protective Order AP Custody CR Total	SC 65 OT 62 eanor OT 62 eanor OPOPOPT VS 30 Ibuse - Protective Order FP 21 CF 18 CA 13 - Protective Order MP 3 Support RS 1 Ed License for Non-Support SL 0 Total Visitation CV 160 ency Planning PH 24 ete Parental Rights TP 19 Earor In R 18 are Review FC 12 end Neglect AN 10 eanor DM 6 ester Care IF 5 Custody RC 4 Need of Services CS 3 T 3 DF 2 Visitation RV 2 Euse CA 1 ET 1 Support OT 1 If PT 1 Inily Abuse Protective Order Custody RC AP 0 Custody RC Q 1 In R	SC 65

Category	Summary	Change	% Change	Absolute Change
Adult Criminal	75	A	+38.9%	+21
Child Dependency	71	A	-16.5%	-14
Child in Need of Services/Supervision	22	A	+83.3%	+10
Custody and Visitation	162	A	+161.3%	+100
Delinquency	9	A	-50.0%	-9
Other	70	A	+118.8%	+38
Protective Orders	24	\leftrightarrow	+26.3%	+5
Support	83	A	+167.7%	+52
Traffic	3	▼	-87.5%	-21

^{*} Compared to same time period as previous year

^{**} Case Type Categories are defined in the 2017 Virginia Judicial Workload Assessment

The data reported reflect the case management system. The case types reported may not necessitate judicial involvement.

January 2025 thru March 2025 Filings (Compared to January 2024 thru March 2024)

GRAND TOTAL

District: 30 FIPS: 105

54.0%

Lee

+182

519

* Compared to same time period as previous year

** Case Type Categories are defined in the 2017 Virginia Judicial Workload Assessment

The data reported reflect the case management system. The case types reported may not necessitate judicial involvement.

January 2025 thru March 2025 Filings (Compared to January 2024 thru March 2024)

Scott

District: 30 FIPS: 169



Filings by Division & Code

Division	Case Type Description	Code	Summary	Change	% Change	Absolute Change
Adult	Misdemeanor	CM	37	▼	-2.6%	-1
Aduit	Show Cause	SC	33	A	+230.0%	+23
	Other	ОТ	23	▼	-42.5%	-17
	Family Abuse - Protective Order	FP	14	A	+75.0%	+6
	Capias	CA	12	A	+33.3%	+3
	Civil Support	VS	11	▼	-50.0%	-11
	Felony	CF	11	▼	-26.7%	-4
	Non-Family Abuse Protective Order	AP	7	A	+600.0%	+6
	Motion - Protective Order	MP	4	A	+100.0%	+2
	Remand Support	RS	0	▼	-100.0%	-3
	Total		152	A	2.7%	+4
Juvenile	Custody Visitation	CV	57	▼	-24.0%	-18
Juvenne	Misdemeanor	DM	16	▼	-84.9%	-90
	Permanency Planning	PH	9	A	+28.6%	+2
	Traffic	T	9	▼	-50.0%	-9
	Terminate Parental Rights	TP	8	A	+33.3%	+2
	Truancy	TR	7	▼	-30.0%	-3
	Foster Care Review	FC	3	▼	-75.0%	-9
	Non-Family Abuse Protective Order	AP	3	A	+50.0%	+1
	Emergency Custody Order	EC	2	A	-	+2
	Remand Custody	RC	2	▼	-60.0%	-3
	Remand Visitation	RV	2	▼	-60.0%	-3
	Abuse and Neglect	AN	1	▼	-80.0%	-4
	Child In Need of Services	CS	1	▼	-75.0%	-3
	Felony	DF	1	▼	-66.7%	-2
	Paternity	PT	1	\leftrightarrow		-
	Voluntary Continuing Services and Suppo	ort Agreen VA	1	\leftrightarrow		_
	Capias	CA	0	▼	-100.0%	-2
	Civil Violation	CI	0	▼	-100.0%	-1
	Initial Foster Care	IF	0	▼	-100.0%	-2
	Show Cause	SC	0	▼	-100.0%	-1
	Total		123	▼	-53.8%	-143
	GRAND TOTAL		275	▼	-33.6%	-139
	GRAND TOTAL		275		-33.6%	

Category	Summary	Change	% Change	Absolute Change
Adult Criminal	72	A	+5.9%	+4
Child Dependency	22	▼	-33.3%	-11
Child in Need of Services/Supervision	8	▼	-42.9%	-6
Custody and Visitation	58	▼	-24.7%	-19
Delinquency	17	▼	-84.7%	-94
New to Workload Study	0	▼	-100.0%	-1
Other	29	A	-45.3%	-24
Protective Orders	28	A	+115.4%	+15
Support	32	A	+23.1%	+6
Traffic	9	▼	-50.0%	_9

^{*} Compared to same time period as previous year

^{**} Case Type Categories are defined in the 2017 Virginia Judicial Workload Assessment

The data reported reflect the case management system. The case types reported may not necessitate judicial involvement.

January 2025 thru March 2025 Filings (Compared to January 2024 thru March 2024)

Scott
District: 30 FIPS: 169

GRAND TOTAL 275

-33.6%

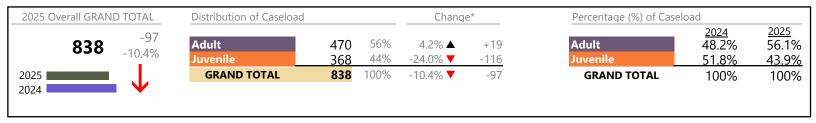
-139

^{*} Compared to same time period as previous year

January 2025 thru March 2025 Filings (Compared to January 2024 thru March 2024)

Wise

District: 30 FIPS: 195



Filings by Division & Code

Division	Case Type Description	Code	Summary	Change	% Change	Absolute Change
Adult	Misdemeanor	CM	148	A	+54.2%	+52
Addit	Other	ОТ	112	▼	+5.7%	+6
	Show Cause	SC	88	A	+91.3%	+42
	Civil Support	VS	45	▼	-13.5%	-7
	Family Abuse - Protective Order	FP	31	▼	-44.6%	-25
	Felony	CF	21	▼	-67.7%	-44
	Capias	CA	18	A	+12.5%	+2
	Motion - Protective Order	MP	3	▼	-57.1%	-4
	Non-Family Abuse Protective Order	AP	3	▼	-57.1%	-4
	Remand Support	RS	1		_	+1
	Total		470	A	4.2%	+19
Juvenile	Custody Visitation	CV	220	▼	-28.1%	-86
Javenne	Misdemeanor	DM	24	▼	-35.1%	-13
	Abuse and Neglect	AN	21	A	+31.3%	+5
	Permanency Planning	PH	20	A	+5.3%	+1
	Foster Care Review	FC	17	▼	-5.6%	-1
	Child at Risk	RI	9	A	+28.6%	+2
	Truancy	TR	9	▼	-47.1%	-8
	Initial Foster Care	IF	8	▼	-11.1%	-1
	Non-Family Abuse Protective Order	AP	7	A	+75.0%	+3
	Felony	DF	6	▼	-14.3%	-1
	Traffic	Т	6	▼	-33.3%	-3
	Entrustment	ET	4	A	-	+4
	Other	ОТ	4	A	-	+4
	Relief of Custody	CR	4	A	+100.0%	+2
	Status	ST	4			-
	Show Cause	SC	2	▼	-33.3%	-1
	Special Immigrant Juvenile Status	SI	2	A	-	+2
	Child In Need of Services	CS	1	▼	-75.0%	-3
	Capias	CA	0	▼	-100.0%	-1
	Remand Visitation	RV	0	▼	-100.0%	-1
	Terminate Parental Rights	TP	0	▼	-100.0%	-20
	Total		368	▼	-24.0%	-116
	GRAND TOTAL		838	▼	-10.4%	-97

Category	Summary	Change	% Change	Absolute Change
Adult Criminal	218	▼	+4.3%	+9
Child Dependency	83	A	-8.8%	-8
Child in Need of Services/Supervision	10	▼	-52.4%	-11
Custody and Visitation	220	▼	-28.1%	-86
Delinquency	32	▼	-33.3%	-16
Juvenile Miscellaneous	4			0
New to Workload Study	2	A	-	+2
Other	117	A	+9.3%	+10
Protective Orders	44	▼	-40.5%	-30

^{*} Compared to same time period as previous year

^{**} Case Type Categories are defined in the 2017 Virginia Judicial Workload Assessment

The data reported reflect the case management system. The case types reported may not necessitate judicial involvement.

January 2025 thru March 2025 Filings (Compared to January 2024 thru March 2024)

Wise District: 30 FIPS: 195

Support	102	A	+54.5%	+36
Traffic	6	V	-33.3%	-3
GRAND TOTAL	838	•	-10.4%	-97


^{*} Compared to same time period as previous year

^{**} Case Type Categories are defined in the 2017 Virginia Judicial Workload Assessment

Prince William

January 2025 thru March 2025 Filings (Compared to January 2024 thru March 2024)

District: 31 FIPS: 153



Filings by Division & Code

Division	Case Type Description	Code	Summary	Change	% Change	Absolute Change
Adult	Misdemeanor	CM	636	▼	-13.4%	-9
Addit	Other	OT	497	▼	+9.2%	+4
	Civil Support	VS	314	▼	-23.6%	-9
	Show Cause	SC	300	▼	-8.5%	-2
	Felony	CF	210	A	+10.5%	+2
	Capias	CA	171	▼	-5.5%	-1
	Family Abuse - Protective Order	FP	160	▼	-2.4%	-
	Remand Support	RS	17	\leftrightarrow		
	Protective Order	PC	16	A	+128.6%	+
	Non-Family Abuse Protective Order	AP	15	▼	-25.0%	-
	Motion - Protective Order	MP	10	▼	-33.3%	-
	Violation of Protective Order	PV	7	A	+40.0%	+
	Restricted License for Non-Support	SL	0	▼	-100.0%	-
	Total	-	2,353	▼	-7.0%	-17
luvenile	Custody Visitation	CV	930	▼	-11.4%	-120
uveille	Misdemeanor	DM	391	▼	-6.5%	-2
	Traffic	T	234	▼	-0.4%	-
	Felony	DF	117	A	+9.3%	+1
	Abuse and Neglect	AN	54	A	+134.8%	+3
	Truancy	TR	37	▼	-9.8%	
	Permanency Planning	PH	30	A	+25.0%	+
	Motion - Protective Order	MP	28	▼	-31.7%	-1
	Foster Care Review	FC	23	A	+15.0%	+
	Status	ST	22	▼	-48.8%	-2
	Remand Custody	RC	21	▼	-22.2%	-
	Remand Visitation	RV	21	▼	-19.2%	-
	Child In Need of Services	CS	14	A	+7.7%	+
	Non-Family Abuse Protective Order	AP	11	▼	-75.0%	-3
	Terminate Parental Rights	TP	11	▼	-42.1%	-
	Initial Foster Care	IF	10	A	+11.1%	+
	Paternity	PT	8	V	-52.9%	
	Voluntary Continuing Services and Support A	areen VA	4	\leftrightarrow	0_1010	
	Temporary Detention Order	TD	3	A	+50.0%	+
	Mental Commitment	MC	2	\leftrightarrow		
	Child at Risk	RI	1	A	_	+
	Family Abuse - Protective Order	FP	0	▼	-100.0%	
	Juvenile Support	JS	Ö	▼	-100.0%	-
	Other	OT	0	<u> </u>	-100.0%	-
	Show Cause	SC	0	·	-100.0%	-4
	Violation Family Abuse Protective Order	PS	0	· ▼	-100.0%	-;
	Total		1,972	▼	-9.5%	-206
			,			

Category	Summary	Change	% Change	Absolute Change
Adult Criminal	1,266	A	-6.2%	-84
Child Dependency	133	A	+34.3%	+34

^{*} Compared to same time period as previous year

^{**} Case Type Categories are defined in the 2017 Virginia Judicial Workload Assessment

The data reported reflect the case management system. The case types reported may not necessitate judicial involvement.

CPSS - JCMS CASELOAD STATISTICS OF THE JUVENILE & I January 2025 thru March 2025 Filings (Compared to January 20	Prince Willia District: 31 FIPS: 1			
Child in Need of Services/Supervision	51	▼	-12.1%	-7
Custody and Visitation	938	▼	-12.1%	-129
Delinquency	508	▼	-3.6%	-19
Juvenile Miscellaneous	22	▼	-48.8%	-21
Other	561	•	+5.6%	+30
Protective Orders	224	▼	-22.2%	-64
Support	388	▼	-23.8%	-121
Traffic	234	▼	-0.4%	-1

4,325

-8.1%

-382

GRAND TOTAL


The data reported reflect the case management system. The case types reported may not necessitate judicial involvement.

^{*} Compared to same time period as previous year

^{**} Case Type Categories are defined in the 2017 Virginia Judicial Workload Assessment

Accomack
District: 32 FIPS: 001

January 2025 thru March 2025 Filings (Compared to January 2024 thru March 2024)



Filings by Division & Code

Division	Case Type Description	Code	Summary	Change	% Change	Absolute Change
Adult	Misdemeanor	CM	54	▼	-6.9%	-4
Aduit	Other	ОТ	44	A	+63.0%	+17
	Show Cause	SC	41	A	+17.1%	+6
	Civil Support	VS	36	A	+38.5%	+10
	Capias	CA	14	A	+75.0%	+6
	Family Abuse - Protective Order	FP	13	▼	-7.1%	-1
	Felony	CF	7	A	+16.7%	+1
	Criminal Support	CS	1	A	-	+1
	Remand Support	RS	1	▼	-50.0%	-1
	Non-Family Abuse Protective Order	AP	0	▼	-100.0%	-1
	Total		211	A	19.2%	+34
Juvenile	Custody Visitation	CV	151	A	+11.9%	+16
Juvenne	Misdemeanor	DM	21	\leftrightarrow		-
	Traffic	Т	16	A	+6.7%	+1
	Felony	DF	8	▼	-46.7%	-7
	Truancy	TR	6	▼	-25.0%	-2
	Abuse and Neglect	AN	5	A	+66.7%	+2
	Paternity	PT	3	\Leftrightarrow		-
	Permanency Planning	PH	3	▼	-25.0%	-1
	Status	ST	2	▼	-50.0%	-2
	Temporary Detention Order	TD	2	A	+100.0%	+1
	Terminate Parental Rights	TP	2	\leftrightarrow		-
	Initial Foster Care	IF	1	▼	-66.7%	-2
	Special Immigrant Juvenile Status	SI	1	A	-	+1
	Emergency Custody Order	EC	0	▼	-100.0%	-2
	Foster Care Review	FC	0	▼	-100.0%	-4
	Non-Family Abuse Protective Order	AP	0	▼	-100.0%	-1
	Other	ОТ	0	▼	-100.0%	-5
	Remand Custody	RC	0	▼	-100.0%	-5
	Remand Visitation	RV	0		-100.0%	-6
	Total		221	▼	-6.8%	-16
	GRAND TOTAL		432	A	4.3%	+18

Category	Summary	Change	% Change	Absolute Change
Adult Criminal	94	A	+6.8%	+6
Child Dependency	11	▼	-31.3%	-5
Child in Need of Services/Supervision	6	▼	-25.0%	-2
Custody and Visitation	154	A	+11.6%	+16
Delinquency	29	▼	-19.4%	-7
Juvenile Miscellaneous	2	▼	-50.0%	-2
New to Workload Study	1	A	-	+1
Other	47	▼	-2.1%	-1
Protective Orders	13	▼	-18.8%	-3
Support	59	A	+31.1%	+14
Traffic	16	A	+6.7%	+1

^{*} Compared to same time period as previous year

^{**} Case Type Categories are defined in the 2017 Virginia Judicial Workload Assessment

The data reported reflect the case management system. The case types reported may not necessitate judicial involvement.

January 2025 thru March 2025 Filings (Compared to January 2024 thru March 2024)

Accomack
District: 32 FIPS: 001

^{*} Compared to same time period as previous year

^{**} Case Type Categories are defined in the 2017 Virginia Judicial Workload Assessment

NorthamptonDistrict: 32 FIPS: 131

January 2025 thru March 2025 Filings (Compared to January 2024 thru March 2024)



Filings by Division & Code

Division	Case Type Description	Code	Summary	Change	% Change	Absolute Change
Adult	Misdemeanor	CM	36	A	+20.0%	+6
Adult	Other	ОТ	17	▼	-5.6%	-1
	Show Cause	SC	14	A	+40.0%	+4
	Civil Support	VS	12	A	+9.1%	+1
	Family Abuse - Protective Order	FP	8	▼	-11.1%	-1
	Capias	CA	2	\Leftrightarrow		-
	Felony	CF	2	▼	-88.2%	-15
	Remand Support	RS	1	A	-	+1
	Motion - Protective Order	MP	0	▼	-100.0%	-1
	Total		92	▼	-6.1%	-6
Juvenile	Custody Visitation	CV	24	▼	-31.4%	-11
Juvernie	Misdemeanor	DM	15	▼	-50.0%	-15
	Traffic	Т	9	▼	-10.0%	-1
	Truancy	TR	5	A	+66.7%	+2
	Remand Custody	RC	4	A	-	+4
	Remand Visitation	RV	4	A	-	+4
	Child In Need of Services	CS	2	A	+100.0%	+1
	Felony	DF	2	▼	-33.3%	-1
	Status	ST	2	A	-	+2
	Permanency Planning	PH	1	A	-	+1
	Abuse and Neglect	AN	0	▼	-100.0%	-10
	Mental Commitment	MC	0	▼	-100.0%	-1
	Temporary Detention Order	TD	0	▼	-100.0%	-1
	Total		68	▼	-27.7%	-26
	GRAND TOTAL		160	▼	-16.7%	-32

Category	Summary	Change	% Change	Absolute Change
Adult Criminal	47	▼	-16.1%	-9
Child Dependency	1	A	-90.0%	-9
Child in Need of Services/Supervision	7	A	+75.0%	+3
Custody and Visitation	24	▼	-31.4%	-11
Delinquency	17	▼	-48.5%	-16
Juvenile Miscellaneous	2	A	-	+2
Other	26	A	+30.0%	+6
Protective Orders	8	▼	-20.0%	-2
Support	19	A	+35.7%	+5
Traffic	9	▼	-10.0%	-1
GRAND TOTAL	160	▼	-16.7%	-32

^{*} Compared to same time period as previous year

^{**} Case Type Categories are defined in the 2017 Virginia Judicial Workload Assessment