January 2025 thru March 2025 Dispositions (Compared to January 2024 thru March 2024)



Dispositions by Division & Code

· · ·						
Division	Case Type Description	Code	Summary	Change	% Change	Absolute Change
Adult	Misdemeanor	СМ	12,889	▼	-3.1%	-416
Auun	Show Cause	SC	10,951		+14.5%	+1,384
	Civil Support	VS	10,004	▼	-3.3%	-341
	Other	ОТ	9,035	▼	-1.5%	-137
	Capias	CA	4,479		+21.4%	+790
	Felony	CF	4,038	•	-4.4%	-187
	Family Abuse - Protective Order	FP	3,984	▼	-1.0%	-41
	Remand Support	RS	617	•	-37.9%	-377
	Motion - Protective Order	MP	548	•	-1.4%	-8
	Non-Family Abuse Protective Order	AP	301	▼	-16.9%	-61
	Violation of Protective Order	PV	295		+15.7%	+40
	Protective Order	PC	67		+39.6%	+19
	Restricted License for Non-Support	SL	53		+15.2%	+7
	Violation Family Abuse Protective Order	PS	14		+7.7%	+1
	Bond Forfeiture	BF	11	•	-52.2%	-12
	Emergency Custody Order	EC	4		+100.0%	+2
	Criminal Support	CS	2	•	-50.0%	-2
	Mental Commitment	MC	0	•	-100.0%	-1
	Return of Desposit (Bondsman)	RD	0	•	-100.0%	-2
	Total		57,292		1.2%	+658
•		CV	26,643	•	-8.8%	-2,575
luvenile	Misdemeanor	DM	5,492	•	-0.1%	-8
	Traffic	Т	2,576	•	-1.4%	-36
	Felony	DF	2,103	•	-1.0%	-21
	Status	ST	1,138	•	-19.1%	-269
	Abuse and Neglect	AN	1,103	•	-10.8%	-134
	Permanency Planning	PH		•	-1.2%	-134
	Foster Care Review	FC	1,076	•	-0.5%	-13
		RC	1,000	•	-32.2%	
	Remand Custody		938			-446
	Remand Visitation	RV	809		-37.5%	-485
	Paternity	PT	719	•	-21.8%	-200
	Truancy	TR	571		-12.8%	-84
	Special Immigrant Juvenile Status	SI	539		+54.0%	+189
	Initial Foster Care	IF	470		-11.5%	-61
	Terminate Parental Rights	TP	454		-13.9%	-73
	Show Cause	SC	426		+2.2%	+9
	Motion - Protective Order	MP	375	•	-19.2%	-89
	Temporary Detention Order	TD	338	•	-9.6%	-36
	Non-Family Abuse Protective Order	AP	308	•	-34.2%	-160
	Child In Need of Services	CS	295	•	-11.9%	-40
	Mental Commitment	MC	218	•	-1.4%	-3
	Civil Violation	CI	189	•	-24.7%	-62
	Voluntary Continuing Services and Support Agreen	VA	178		+2.9%	+5
	Emergency Custody Order	EC	140	•	-20.9%	-37
		ΟΤ	112	▼	-29.1%	-46
	Other			_	20 70/	-24
	Other Capias	CA	92	•	-20.7%	-24
			92 88	•	-20.7% -25.4%	
	Capias	CA		Ť		-30
	Capias Entrustment	CA ET	88 71	Ť	-25.4%	-30 -39
	Capias Entrustment Relief of Custody	CA ET CR	88	¥ ¥	-25.4% -35.5%	-24 -30 -39 -24 +6

* Compared to same time period as previous year

** Case Type Categories are defined in the 2017 Virginia Judicial Workload Assessment

The data reported reflect the case management system. The case types reported may not necessitate judicial involvement.

Virginia

January 2025 thru March 2025 Dispositions (Compared to January 2024 thru March 2024)

			Summary	Change	% Change	Absolute Change
Juvenile	Protective Order	PC	5		+400.0%	+4
Juvenne	Restoration of Parental Rights	RR	3		-	+3
	Juvenile Support	JS	1	▼	-80.0%	-4
	Restricted Operators License	RL	1	\Leftrightarrow		-
	Qualified Residential Treatment	QR	0	•	-100.0%	-2
	Violation Family Abuse Protective Order	PS	0	▼	-100.0%	-2
	Violation of Protective Order	PV	0	•	-100.0%	-1
	Total		48,581	•	-9.0%	-4,794
	GRAND TOTAL		105,873	•	-3.8%	-4,136

Dispositions by Major Case Category**

Category	Summary	Change	% Change	Absolute Change
Adult Criminal	27,476		+0.5%	+143
Child Dependency	4,501	•	-7.7%	-376
Child in Need of Services/Supervision	924	▼	-11.6%	-121
Custody and Visitation	27,365	•	-9.2%	-2,780
Delinquency	8,057	A	-0.5%	-41
Juvenile Miscellaneous	1,148	▼	-19.2%	-272
New to Workload Study	728		+21.1%	+127
Other	12,212	A	-11.3%	-1,563
Protective Orders	5,557	•	-6.0%	-353
Support	15,328	▼	+8.0%	+1,136
Traffic	2,577	•	-1.4%	-36
GRAND TOTAL	105,873	•	-3.8%	-4,136

* Compared to same time period as previous year

** Case Type Categories are defined in the 2017 Virginia Judicial Workload Assessment

The data reported reflect the case management system. The case types reported may not necessitate judicial involvement.

4/14/2025 10:38:44AM

Virginia

January 2025 thru March 2025 Dispositions (Compared to January 2024 thru March 2024)



Dispositions by Division & Code

Division	Case Type Description	Code	Summary	Change	% Change	Absolute Change
Adult	Show Cause	SC	426		+3.9%	+16
Auun	Misdemeanor	CM	424	•	-15.9%	-80
	Civil Support	VS	343	•	-13.2%	-52
	Other	ОТ	286	▼	-7.1%	-22
	Capias	CA	140			-
	Family Abuse - Protective Order	FP	123	•	-10.2%	-14
	Remand Support	RS	116	▼	-6.5%	-8
	Felony	CF	98	•	-46.4%	-85
	Non-Family Abuse Protective Order	AP	30	\Leftrightarrow		-
	Motion - Protective Order	MP	19		+111.1%	+10
	Violation of Protective Order	PV	2	•	-33.3%	-1
	Restricted License for Non-Support	SL	1	•	-50.0%	-1
	Violation Family Abuse Protective Order	PS	Ó	▼	-100.0%	-5
	Total		2,008	•	-10.8%	-242
Juvenile	Custody Visitation	CV	959	•	-15.2%	-172
Juvenne	Misdemeanor	DM	110	▼	-3.5%	-4
	Remand Custody	RC	96	•	-5.0%	-5
	Felony	DF	89	A	+23.6%	+17
	Remand Visitation	RV	45	•	-33.8%	-23
	Traffic	Т	38		+35.7%	+10
	Non-Family Abuse Protective Order	AP	28	▼	-6.7%	-2
	Truancy	TR	20	•	-41.2%	-14
	Paternity	PT	17	•	-26.1%	-6
	Foster Care Review	FC	11		+22.2%	+2
	Abuse and Neglect	AN	8	V	-27.3%	-3
	Other	OT	8	•	-46.7%	-7
	Motion - Protective Order	MP	7	Å	+16.7%	+1
	Special Immigrant Juvenile Status	SI	7		+250.0%	+5
	Terminate Parental Rights	TP	4	-	-50.0%	-4
	Child In Need of Services	CS	3		-25.0%	-1
	Emergency Custody Order	EC	3	• •	-40.0%	-2
	Relief of Custody	CR	3	\leftrightarrow	40.070	_
	Show Cause	SC	3	▼	-84.2%	-16
	Initial Foster Care	IF	2	• •	-50.0%	-2
	Status	ST		♦	-30.076	-2
	Temporary Detention Order		2		22.20/	-
		TD EP	2		-33.3%	-1
	Emancipation		1	A	-	+1
	Entrustment	ET		A	-	+1
	Family Abuse - Protective Order	FP			-	+1
	Mental Commitment	MC	1		-80.0%	-4
	Permanency Planning	PH]	<u> </u>	-88.9%	-8
	Voluntary Continuing Services and Support Agreen		1	_	-50.0%	-1
	Civil Violation	CI	0		-100.0%	-2
	Total		1,471		-14.0%	-239
	GRAND TOTAL		3,479	▼	-12.1%	-481

* Compared to same time period as previous year

** Case Type Categories are defined in the 2017 Virginia Judicial Workload Assessment

The data reported reflect the case management system. The case types reported may not necessitate judicial involvement.

4/14/2025 10:38:44AM

Chesapeake District: 1 FIPS: 550

January 2025 thru March 2025 Dispositions (Compared to January 2024 thru March 2024)

Chesapeake

District: 1 FIPS: 550

Dispositions by Major Case Category**

Category	Summary	Change	% Change	Absolute Change
Adult Criminal	936	▼	-15.9%	-177
Child Dependency	31		-32.6%	-15
Child in Need of Services/Supervision	23	▼	-42.5%	-17
Custody and Visitation	976	•	-15.4%	-178
Delinquency	202	•	-0.5%	-1
Juvenile Miscellaneous	3		+50.0%	+ 1
New to Workload Study	7		+75.0%	+3
Other	557	•	-11.4%	-72
Protective Orders	208		-1.9%	-4
Support	498	•	-5.9%	-31
Traffic	38		+35.7%	+10
GRAND TOTAL	3,479	▼	-12.1%	-481

* Compared to same time period as previous year

** Case Type Categories are defined in the 2017 Virginia Judicial Workload Assessment

The data reported reflect the case management system. The case types reported may not necessitate judicial involvement.

4/14/2025 10:38:44AM

Source: SCV-SQL-Information

January 2025 thru March 2025 Dispositions (Compared to January 2024 thru March 2024)



Dispositions by Division & Code

Division	Case Type Description	Code	Summary	Change	% Change	Absolute Change
Adult	Show Cause	SC	667		+3.9%	+25
Auun	Misdemeanor	CM	587	•	-29.3%	-243
	Civil Support	VS	576	•	-16.3%	-112
	Other	ОТ	516		+5.1%	+25
	Capias	CA	233		+24.6%	+46
	Family Abuse - Protective Order	FP	227	\Leftrightarrow		
	Felony	CF	119	▼	-15.6%	-22
	Remand Support	RS	107	•	-74.8%	-318
	Motion - Protective Order	MP	28	•	-28.2%	-11
	Non-Family Abuse Protective Order	AP	25		+38.9%	+ 7
	Violation of Protective Order	PV	13		+30.0%	+3
	Restricted License for Non-Support	SL	3		-	+3
	Bond Forfeiture	BF	1	▼	-66.7%	-2
	Violation Family Abuse Protective Order	PS	1		-	+1
	Mental Commitment	MC	0	•	-100.0%	-1
	Total		3,103	▼	-16.2%	-599
	Custody Visitation	CV	1,320	•	-26.4%	-473
uvenile	Misdemeanor	DM	258	•	-8.8%	-25
	Remand Visitation	RV	148	•	-75.0%	-444
	Remand Custody	RC	145	•	-76.1%	-461
	Felony	DF	140	Å	+34.6%	+36
	Traffic	T	124		+5.1%	+6
	Motion - Protective Order	MP	82	-	-14.6%	-14
	Abuse and Neglect	AN	79		+12.9%	+9
	Permanency Planning	PH	40	-	-14.9%	-7
	Foster Care Review	FC	37	•	+2.8%	+1
	Non-Family Abuse Protective Order	AP	33	\Leftrightarrow	12.070	
	Initial Foster Care	IF	27		+58.8%	+10
	Paternity	PT	25		-43.2%	-19
	Show Cause	SC	25	_	-43.2%	- 12
	Status	ST	20		-3.070	-
	Terminate Parental Rights	TP		T	-6.3%	-1
	Child In Need of Services	CS	15		+100.0%	
		SI	10		+400.0%	2 + 3 +
	Special Immigrant Juvenile Status Other	OT	10			
			8		+33.3%	+2
	Civil Violation	CI	7		-30.0%	-3 -(
	Truancy	TR	7	•	-46.2%	
	Voluntary Continuing Services and Support	•	7	A	+600.0%	+6
	Capias	CA	5	▲	+25.0%	+1
	Emancipation	EP	2		+100.0%	+1
	Mental Commitment	MC	2		-	+2
	Family Abuse - Protective Order	FP	1	•	-50.0%	-1
	Temporary Detention Order	TD	1	\Leftrightarrow	100.000	
	Entrustment	ET	0		-100.0%	-1
	Relief of Custody	CR	0	_	-100.0%	-1
	Total		2,578	•	-34.7%	-1,370
	GRAND TOTAL		5,681	▼	-25.7%	-1,969

* Compared to same time period as previous year

** Case Type Categories are defined in the 2017 Virginia Judicial Workload Assessment

The data reported reflect the case management system. The case types reported may not necessitate judicial involvement.

4/14/2025 10:38:44AM

Virginia Beach

District: 2 FIPS: 810

January 2025 thru March 2025 Dispositions (Compared to January 2024 thru March 2024)

Virginia Beach District: 2 FIPS: 810

Dispositions by Major Case Category**				
Category	Summary	Change	% Change	Absolute Change
Adult Criminal	1,421		-13.2%	-217
Child Dependency	205		+8.5%	+16
Child in Need of Services/Supervision	24		-17.2%	-5
Custody and Visitation	1,345	•	-26.8%	-492
Delinquency	421		+3.7%	+15
Juvenile Miscellaneous	22		+4.8%	+1
New to Workload Study	17		+41.7%	+5
Other	927		-56.3%	-1,195
Protective Orders	396	•	-4.6%	-19
Support	779		-9.7%	-84
Traffic	124		+5.1%	+6
GRAND TOTAL	5,681	▼	-25.7%	-1,969

* Compared to same time period as previous year

** Case Type Categories are defined in the 2017 Virginia Judicial Workload Assessment

The data reported reflect the case management system. The case types reported may not necessitate judicial involvement.

January 2025 thru March 2025 Dispositions (Compared to January 2024 thru March 2024)



Dispositions by Division & Code

Division	Case Type Description	Code	Summary	Change	% Change	Absolute Change
Adult	Show Cause	SC	331		-4.1%	-14
Auun	Misdemeanor	CM	305		+2.0%	+6
	Other	ОТ	251		+15.7%	+34
	Civil Support	VS	208	•	-30.2%	-90
	Capias	CA	132		+13.8%	+16
	Family Abuse - Protective Order	FP	74		+2.8%	+2
	Felony	CF	63	•	-16.0%	-12
	Remand Support	RS	11	•	-57.7%	-15
	Motion - Protective Order	MP	10	A	+25.0%	+2
	Non-Family Abuse Protective Order	AP	6	▼	-81.3%	-26
	Violation of Protective Order	PV	2		+100.0%	+1
	Bond Forfeiture	BF	0	▼	-100.0%	-1
	Restricted License for Non-Support	SL	0	•	-100.0%	-2
	Total		1,393	•	-6.6%	-99
Juvenile	Custody Visitation	CV	543	•	-13.4%	-84
Javenne	Misdemeanor	DM	53	▼	-13.1%	-8
	Felony	DF	34	•	-15.0%	-6
	Paternity	PT	20	•	-28.6%	-8
	Remand Custody	RC	14	▼	-57.6%	-19
	Remand Visitation	RV	14	•	-57.6%	-19
	Status	ST	13		-23.5%	-4
	Foster Care Review	FC	8		+60.0%	+3
	Permanency Planning	PH	7	A	+40.0%	+2
	Initial Foster Care	IF	6		+200.0%	+4
	Traffic	Т	6	•	-62.5%	-10
	Abuse and Neglect	AN	5		+66.7%	+2
	Child In Need of Services	CS	5		-	+5
	Emergency Custody Order	EC	4	•	-20.0%	-1
	Family Abuse - Protective Order	FP	4	\Leftrightarrow		-
	Temporary Detention Order	TD	3		+50.0%	+1
	Non-Family Abuse Protective Order	AP	2	•	-87.5%	-14
	Show Cause	SC	2	\Leftrightarrow		-
	Voluntary Continuing Services and Suppor	rt Agreen VA	2		-	+2
	Mental Commitment	MC	1	•	-50.0%	-1
	Civil Violation	CI	0	•	-100.0%	-5
	Terminate Parental Rights	ТР	0	•	-100.0%	-2
	Total		746	•	-17.8%	-162
	GRAND TOTAL		2,139	•	-10.9%	-261

Dispositions by Major Case Category**

Category	Summary	Change	% Change	Absolute Change
Adult Criminal	689	▼	-7.0%	-52
Child Dependency	28		+64.7%	+11
Child in Need of Services/Supervision	5		-	+5
Custody and Visitation	563	•	-14.0%	-92
Delinquency	89	▼	-13.6%	-14
Juvenile Miscellaneous	13	•	-23.5%	-4

* Compared to same time period as previous year

** Case Type Categories are defined in the 2017 Virginia Judicial Workload Assessment

The data reported reflect the case management system. The case types reported may not necessitate judicial involvement.

4/14/2025 10:38:44AM

```
Source: SCV-SQL-Information
```

Portsmouth

FIPS: 740

District: 3

January 2025 thru March 2025 Dispositions (Compared to January 2024 thru March 2024)

District: 3 FIPS: 740

Portsmouth

New to Workload Study	0	▼	-100.0%	-5
Other	298	A	-6.3%	-20
Protective Orders	96	•	-27.3%	-36
Support	352	•	-11.1%	-44
Traffic	6	•	-62.5%	-10
GRAND TOTAL	2,139	▼	-10.9%	-261

* Compared to same time period as previous year

** Case Type Categories are defined in the 2017 Virginia Judicial Workload Assessment

The data reported reflect the case management system. The case types reported may not necessitate judicial involvement.

January 2025 thru March 2025 Dispositions (Compared to January 2024 thru March 2024)



Dispositions by Division & Code

Division	Case Type Description	Code	C	Change	% Change	Absolute Change
	_		Summary	Change	% Change	Absolute Change
Adult	Misdemeanor	CM	736		+0.4%	+3
	Other Civil Constant	OT	650	<u> </u>	+32.9%	+161
	Civil Support	VS	456		-3.2%	-15
	Show Cause	SC	391	• •	-0.8%	-3
	Capias	CA	230	A	+10.0%	+21
	Felony	CF	171	_	+9.6%	+15
	Family Abuse - Protective Order	FP	155	•	-1.3%	-2
	Motion - Protective Order	MP	15	<u> </u>	+15.4%	+2
	Remand Support	RS	14	•	-12.5%	-2
	Violation of Protective Order	PV	7		+250.0%	+5
	Non-Family Abuse Protective Order	AP	5	•	-64.3%	-9
	Protective Order	PC	2	_	-75.0%	-6
	Violation Family Abuse Protective Order	PS	0	•	-100.0%	-1
	Total		2,832	A	6.3%	+169
Juvenile	Custody Visitation	CV	986	•	-3.0%	-31
	Misdemeanor	DM	116	•	-9.4%	-12
	Abuse and Neglect	AN	95		+46.2%	+30
	Permanency Planning	PH	62		+21.6%	+11
	Felony	DF	57	•	-42.4%	-42
	Mental Commitment	MC	54		+17.4%	+8
	Foster Care Review	FC	46	•	-4.2%	-2
	Status	ST	43		+43.3%	+13
	Initial Foster Care	IF	41		+127.8%	+23
	Paternity	PT	23	•	-42.5%	-17
	Show Cause	SC	22	A	+15.8%	+3
	Other	ОТ	19	•	-26.9%	-7
	Remand Custody	RC	17	T	-34.6%	-9
	Remand Visitation	RV	17	•	-34.6%	-9
	Traffic	Т	16	•	-27.3%	-6
	Motion - Protective Order	MP	12	▼	-33.3%	-6
	Non-Family Abuse Protective Order	AP	12	▼	-80.3%	-49
	Child In Need of Services	CS	11		+10.0%	+1
	Temporary Detention Order	TD	9		+125.0%	+5
	Emergency Custody Order	EC	8	•	-38.5%	-5
	Relief of Custody	CR	7	•	-12.5%	-1
	Terminate Parental Rights	TP	6	▼	-79.3%	-23
	Special Immigrant Juvenile Status	SI	3		-	+3
	Voluntary Continuing Services and Support A	Agreen VA	3	A	+50.0%	+1
	Emancipation	EP	1		_	+1
	Family Abuse - Protective Order	FP	1	•	-66.7%	-2
	Truancy	TR	0	•	-100.0%	-1
	Total		1,687	V	-6.8%	-123
	GRAND TOTAL		4,519	_	1.0%	+46

* Compared to same time period as previous year

** Case Type Categories are defined in the 2017 Virginia Judicial Workload Assessment

The data reported reflect the case management system. The case types reported may not necessitate judicial involvement.

4/14/2025 10:38:44AM

District: 4 FIPS: 710

Norfolk

January 2025 thru March 2025 Dispositions (Compared to January 2024 thru March 2024)

Norfolk

Dispositions by Major Case Category**				
Category	Summary	Change	% Change	Absolute Change
Adult Criminal	1,353		+0.1%	+2
Child Dependency	260		+17.6%	+39
Child in Need of Services/Supervision	30	\leftrightarrow	+42.9%	+9
Custody and Visitation	1,009	•	-4.5%	-48
Delinquency	176	•	-25.4%	-60
Juvenile Miscellaneous	44		+46.7%	+14
New to Workload Study	3		-	+3
Other	788		+22.0%	+142
Protective Orders	200	•	-24.8%	-66
Support	640		+2.7%	+17
Traffic	16	•	-27.3%	-6
GRAND TOTAL	4,519		1.0%	+46

* Compared to same time period as previous year

** Case Type Categories are defined in the 2017 Virginia Judicial Workload Assessment

The data reported reflect the case management system. The case types reported may not necessitate judicial involvement.

January 2025 thru March 2025 Dispositions (Compared to January 2024 thru March 2024)



Dispositions by Division & Code

Division	Case Type Description	Code	Summary	Change	% Change	Absolute Change
Adult	Civil Support	VS	33		+106.3%	+17
Auun	Show Cause	SC	23		+43.8%	+7
	Other	ОТ	20	•	-44.4%	-16
	Capias	CA	19		+171.4%	+12
	Misdemeanor	CM	15	•	-58.3%	-21
	Family Abuse - Protective Order	FP	6	A	+100.0%	+3
	Felony	CF	5	•	-16.7%	-1
	Non-Family Abuse Protective Order	AP	0	•	-100.0%	-1
	Remand Support	RS	0	•	-100.0%	-1
	Total		121	•	-0.8%	-1
Juvenile	Custody Visitation	CV	43	•	-28.3%	-17
Javenne	Misdemeanor	DM	23		+91.7%	+11
	Status	ST	6	A	+500.0%	+5
	Felony	DF	5	•	-44.4%	-4
	Permanency Planning	PH	4		+100.0%	+2
	Non-Family Abuse Protective Order	AP	3	\leftrightarrow		-
	Temporary Detention Order	TD	2	A	-	+2
	Traffic	Т	2	A	+100.0%	+1
	Truancy	TR	2	•	-33.3%	-1
	Voluntary Continuing Services and Suppo	rt Agreen VA	2	A	-	+2
	Child In Need of Services	CS	1	A	-	+1
	Civil Violation	CI	1	A	-	+1
	Emergency Custody Order	EC	1	A	-	+1
	Foster Care Review	FC	1		-83.3%	-5
	Paternity	PT	1	\Leftrightarrow		-
	Show Cause	SC	1	A	-	+1
	Abuse and Neglect	AN	0	•	-100.0%	-2
Relie Rem	Other	ОТ	0	•	-100.0%	-1
	Relief of Custody	CR	0	•	-100.0%	-1
	Remand Custody	RC	0		-100.0%	-3
	Remand Visitation	RV	0		-100.0%	-3
	Total		98	•	-9.3%	-10
	GRAND TOTAL		219	•	-4.8%	-11

Dispositions by Major Case Category**

Category	Summary	Change	% Change	Absolute Change
Adult Criminal	46		-27.0%	-17
Child Dependency	7		-36.4%	-4
Child in Need of Services/Supervision	4		+33.3%	+1
Custody and Visitation	44	•	-27.9%	-17
Delinquency	28	A	+33.3%	+7
Juvenile Miscellaneous	6	A	+500.0%	+5
New to Workload Study	1		-	+1
Other	23		-47.7%	-21
Protective Orders	9	\leftrightarrow	+28.6%	+2
Support	49		+172.2%	+31

* Compared to same time period as previous year

** Case Type Categories are defined in the 2017 Virginia Judicial Workload Assessment

The data reported reflect the case management system. The case types reported may not necessitate judicial involvement.

4/14/2025 10:38:44AM

FIPS: 620

District: 5

CPSS - JCMS CASELOAD STATISTICS OF THE JUVENILE & DOM January 2025 thru March 2025 Dispositions (Compared to January			ranklin City ict: 5 FIPS: 620	
Traffic	2	•	+100.0%	+1
GRAND TOTAL	219	•	-4.8%	-11

* Compared to same time period as previous year


** Case Type Categories are defined in the 2017 Virginia Judicial Workload Assessment

The data reported reflect the case management system. The case types reported may not necessitate judicial involvement.

January 2025 thru March 2025 Dispositions (Compared to January 2024 thru March 2024)

Isle of Wight

District: 5 FIPS: 093



Dispositions by Division & Code

Division	Case Type Description	Code	Summary	Change	% Change	Absolute Change
Adult	Show Cause	SC	60		+7.1%	+4
Auun	Misdemeanor	CM	53	•	-11.7%	-7
	Civil Support	VS	47	•	-7.8%	-4
	Other	ОТ	32	•	-3.0%	-1
	Family Abuse - Protective Order	FP	29	\Leftrightarrow		-
	Capias	CA	22		+120.0%	+12
	Felony	CF	13	\Leftrightarrow		-
	Remand Support	RS	4		+100.0%	+2
	Motion - Protective Order	MP	3	•	-40.0%	-2
	Non-Family Abuse Protective Order	AP	3		+200.0%	+2
	Violation of Protective Order	PV	2		-	+2
	Protective Order	PC	1		-	+1
	Restricted License for Non-Support	SL	1	A	-	+1
	Violation Family Abuse Protective Order	PS	0	▼	-100.0%	-1
	Total		270		3.4%	+9
Juvenile	Custody Visitation	CV	138	A	+4.5%	+6
Juvenne	Misdemeanor	DM	30		+200.0%	+20
	Traffic	Т	18		+38.5%	+5
	Remand Custody	RC	10		+400.0%	+8
	Remand Visitation	RV	10		+400.0%	+8
	Felony	DF	4		+300.0%	+3
	Paternity	PT	4		+33.3%	+1
	Show Cause	SC	4		+300.0%	+3
	Status	ST	4		+300.0%	+3
	Truancy	TR	4		+33.3%	+1
	Abuse and Neglect	AN	2		-	+2
	Foster Care Review	FC	2	▼	-33.3%	-1
	Initial Foster Care	IF	2		-	+2
	Permanency Planning	PH	2	\leftrightarrow		_
	Temporary Detention Order	TD	2	A	+100.0%	+1
	Capias	CA	1		-	+1
	Child In Need of Services	CS	1	A	-	+1
	Emergency Custody Order	EC	1	▼	-50.0%	-1
	Terminate Parental Rights	ТР	0	•	-100.0%	-4
	Voluntary Continuing Services and Support	Agreen VA	Ő	•	-100.0%	-2
	Total		239		31.3%	+57
	GRAND TOTAL		509		14.9%	+66

Dispositions by Major Case Category**

Category	Summary	Change	% Change	Absolute Change
Adult Criminal	133		+5.6%	+7
Child Dependency	8	A	-27.3%	-3
Child in Need of Services/Supervision	5	A	+66.7%	+2
Custody and Visitation	142		+5.2%	+7
Delinquency	39		+225.0%	+27
Juvenile Miscellaneous	4		+300.0%	+3

* Compared to same time period as previous year

** Case Type Categories are defined in the 2017 Virginia Judicial Workload Assessment

The data reported reflect the case management system. The case types reported may not necessitate judicial involvement.

January 2025 thru March 2025 Dispositions (Compared to January 2024 thru March 2024)

Isle of Wight
District: 5 FIPS: 093

Other	59		+40.5%	+17
Protective Orders	35			0
Support	66		+1.5%	+1
Traffic	18		+38.5%	+5
GRAND TOTAL	509	A	14.9%	+66

* Compared to same time period as previous year

** Case Type Categories are defined in the 2017 Virginia Judicial Workload Assessment

The data reported reflect the case management system. The case types reported may not necessitate judicial involvement.

January 2025 thru March 2025 Dispositions (Compared to January 2024 thru March 2024)



Dispositions by Division & Code

Division	Case Type Description	Code	Summary	Change	% Change	Absolute Change
Adult	Misdemeanor	CM	30		+7.1%	+2
Auun	Civil Support	VS	26	A	+23.8%	+5
	Other	ОТ	23	•	-4.2%	-1
	Show Cause	SC	19	▼	-20.8%	-5
	Family Abuse - Protective Order	FP	5	•	-58.3%	-7
	Felony	CF	4		+100.0%	+2
	Remand Support	RS	4	▼	-20.0%	-1
	Capias	CA	2	•	-75.0%	-6
	Motion - Protective Order	MP	1	\Leftrightarrow		-
	Non-Family Abuse Protective Order	AP	1	▼	-50.0%	-1
	Violation of Protective Order	PV	0	•	-100.0%	-2
	Total		115	•	-10.9%	-14
Juvenile	Custody Visitation	CV	78	A	+50.0%	+26
Javenne	Misdemeanor	DM	11	A	+22.2%	+2
	Remand Custody	RC	7	\Leftrightarrow		-
	Remand Visitation	RV	7	\Leftrightarrow		-
	Traffic	Т	7	▼	-22.2%	-2
	Felony	DF	5		+150.0%	+3
	Emergency Custody Order	EC	3		+200.0%	+2
	Paternity	PT	3	A	+200.0%	+2
	Temporary Detention Order	TD	3	\Leftrightarrow		-
	Motion - Protective Order	MP	2		-	+2
	Foster Care Review	FC	1		-	+1
	Non-Family Abuse Protective Order	AP	1	\Leftrightarrow		-
	Permanency Planning	PH	1	\Leftrightarrow		-
	Show Cause	SC	1		-	+1
	Status	ST	1		-	+1
	Abuse and Neglect	AN	0	•	-100.0%	-1
	Other	ОТ	0	•	-100.0%	-1
	Total		131		37.9%	+36
	GRAND TOTAL		246		9.8%	+22

Dispositions by Major Case Category**

Category	Summary	Change	% Change	Absolute Change
Adult Criminal	51	▼	-1.9%	-1
Child Dependency	2			0
Custody and Visitation	81		+52.8%	+28
Delinquency	17		+54.5%	+6
Juvenile Miscellaneous	1		-	+1
Other	47	A	-2.1%	-1
Protective Orders	10	A	-37.5%	-6
Support	30	•	-9.1%	-3
Traffic	7	•	-22.2%	-2
GRAND TOTAL	246	A	9.8%	+22

* Compared to same time period as previous year

** Case Type Categories are defined in the 2017 Virginia Judicial Workload Assessment

The data reported reflect the case management system. The case types reported may not necessitate judicial involvement.

4/14/2025 10:38:44AM

Southampton

FIPS: 175

District: 5

* Compared to same time period as previous year

** Case Type Categories are defined in the 2017 Virginia Judicial Workload Assessment

The data reported reflect the case management system. The case types reported may not necessitate judicial involvement.

January 2025 thru March 2025 Dispositions (Compared to January 2024 thru March 2024)



Dispositions by Division & Code

Division	Case Type Description	Code	Summary	Change	% Change	Absolute Change
Adult	Civil Support	VS	157	▼	-21.1%	-42
Auun	Show Cause	SC	154		-1.9%	-3
	Misdemeanor	CM	144	•	-3.4%	-5
	Other	ОТ	143		+31.2%	+34
	Capias	CA	61		+19.6%	+10
	Family Abuse - Protective Order	FP	61		+1.7%	+1
	Felony	CF	35	\Leftrightarrow		-
	Remand Support	RS	32		+39.1%	+9
	Motion - Protective Order	MP	5	•	-37.5%	-3
	Non-Family Abuse Protective Order	AP	2		-	+2
	Restricted License for Non-Support	SL	1	\leftrightarrow		-
	Total		795	A	0.4%	+3
Juvenile	Custody Visitation	CV	353	•	-2.2%	-8
Juvenne	Misdemeanor	DM	64	•	-19.0%	-15
	Remand Custody	RC	44		+25.7%	+9
	Remand Visitation	RV	44		+25.7%	+9
	Felony	DF	28	•	-42.9%	-21
	Status	ST	20		+53.8%	+7
	Permanency Planning	PH	12		+300.0%	+9
	Traffic	Т	12		+20.0%	+2
	Temporary Detention Order	TD	9		+50.0%	+3
	Non-Family Abuse Protective Order	AP	6	▼	-57.1%	-8
	Emergency Custody Order	EC	4	•	-60.0%	-6
	Paternity	PT	4		-71.4%	-10
	Foster Care Review	FC	3	•	-40.0%	-2
	Other	ОТ	2	•	-33.3%	-1
	Voluntary Continuing Services and Suppo	-	2		-	+2
	Capias	CA	1	•	-66.7%	-2
	Initial Foster Care	IF	1	•	-85.7%	-6
Sh	Mental Commitment	MC	1		-	+1
	Show Cause	SC	1	•	-66.7%	-2
	Abuse and Neglect	AN	0	•	-100.0%	-3
	Relief of Custody	CR	0	•	-100.0%	-7
	Total		611	•	-7.4%	-49
	GRAND TOTAL		1,406	•	-3.2%	-46

Dispositions by Major Case Category**

Category	Summary	Change	% Change	Absolute Change
Adult Criminal	319		-4.8%	-16
Child Dependency	18	A	-28.0%	-7
Child in Need of Services/Supervision	0	▼	-100.0%	-1
Custody and Visitation	357	•	-4.8%	-18
Delinquency	94	•	-29.3%	-39
Juvenile Miscellaneous	20		+53.8%	+7
Other	279	A	+26.2%	+58
Protective Orders	74		-9.8%	-8

* Compared to same time period as previous year

** Case Type Categories are defined in the 2017 Virginia Judicial Workload Assessment

The data reported reflect the case management system. The case types reported may not necessitate judicial involvement.

4/14/2025 10:38:44AM

District: 5

CPSS - JCMS CASELOAD STATISTICS OF THE JUVENILE & DOM January 2025 thru March 2025 Dispositions (Compared to January		ISTRICT COURTS	District: 5	Suffolk FIPS: 800
Support Traffic	233 12		-9.3% +20.0%	-24 +2
GRAND TOTAL	1,406	•	-3.2%	-46

* Compared to same time period as previous year

** Case Type Categories are defined in the 2017 Virginia Judicial Workload Assessment

The data reported reflect the case management system. The case types reported may not necessitate judicial involvement.

January 2025 thru March 2025 Dispositions (Compared to January 2024 thru March 2024)



Dispositions by Division & Code

Division	Case Type Description	Code	Summary	Change	% Change	Absolute Change
Adult	Misdemeanor	СМ	32	▼	-40.7%	-22
Auun	Civil Support	VS	28		+55.6%	+10
	Other	ОТ	23		+43.8%	+7
	Capias	CA	21		+75.0%	+9
	Show Cause	SC	19	•	-5.0%	-1
	Felony	CF	10	\Leftrightarrow		-
	Family Abuse - Protective Order	FP	5		+150.0%	+3
	Motion - Protective Order	MP	1		-	+1
	Remand Support	RS	1		-	+1
	Non-Family Abuse Protective Order	AP	0	▼	-100.0%	-3
	Total		140		3.7%	+5
Juvenile	Custody Visitation	CV	36	•	-35.7%	-20
Juvenne	Misdemeanor	DM	25	\Leftrightarrow		-
	Traffic	Т	24	A	+60.0%	+9
	Abuse and Neglect	AN	3	A	+50.0%	+1
	Show Cause	SC	3		+200.0%	+2
	Truancy	TR	3	A	-	+3
	Felony	DF	2	\Leftrightarrow		-
	Capias	CA	1	•	-75.0%	-3
	Child In Need of Services	CS	1	\Leftrightarrow		-
	Emergency Custody Order	EC	1	A	-	+1
	Foster Care Review	FC	1	▼	-50.0%	-1
	Civil Violation	CI	0	•	-100.0%	-2
	Initial Foster Care	IF	0	▼	-100.0%	-1
	Non-Family Abuse Protective Order	AP	0	▼	-100.0%	-2
	Paternity	PT	0	▼	-100.0%	-3
	Permanency Planning	PH	0		-100.0%	-2
	Total		100	•	-15.3%	-18
	GRAND TOTAL		240	▼	-5.1%	-13

Dispositions by Major Case Category**

Category	Summary	Change	% Change	Absolute Change
Adult Criminal	61	▼	-27.4%	-23
Child Dependency	4	•	-42.9%	-3
Child in Need of Services/Supervision	4		+300.0%	+3
Custody and Visitation	36	•	-39.0%	-23
Delinquency	31	A	-3.1%	-1
New to Workload Study	0	•	-100.0%	-2
Other	25	A	+56.3%	+9
Protective Orders	6	▲	-14.3%	-1
Support	49	A	+63.3%	+19
Traffic	24		+60.0%	+9
GRAND TOTAL	240	•	-5.1%	-13

* Compared to same time period as previous year

** Case Type Categories are defined in the 2017 Virginia Judicial Workload Assessment


The data reported reflect the case management system. The case types reported may not necessitate judicial involvement.

4/14/2025 10:38:44AM

FIPS: 025

District: 6

January 2025 thru March 2025 Dispositions (Compared to January 2024 thru March 2024)



Dispositions by Division & Code

Division	Case Type Description	Code	Summary	Change	% Change	Absolute Change
Adult	Misdemeanor	СМ	30	\Leftrightarrow		_
Adult	Civil Support	VS	17		+112.5%	+9
	Show Cause	SC	17	▼	-5.6%	-1
	Capias	CA	13		+160.0%	+8
	Other	ОТ	11	•	-21.4%	-3
	Felony	CF	8	\Leftrightarrow		-
	Family Abuse - Protective Order	FP	6	▼	-25.0%	-2
	Motion - Protective Order	MP	0	▼	-100.0%	-1
	Non-Family Abuse Protective Order	AP	0		-100.0%	-1
	Total		102		9.7%	+9
Juvenile	Custody Visitation	CV	37	▼	-22.9%	-11
Juvenne	Misdemeanor	DM	11	\Leftrightarrow		-
	Abuse and Neglect	AN	7		-	+7
	Foster Care Review	FC	6	A	-	+6
	Family Abuse - Protective Order	FP	4	A	-	+4
	Status	ST	3		-	+3
	Capias	CA	2	A	-	+2
	Paternity	PT	2	•	-33.3%	-1
	Permanency Planning	PH	2	•	-66.7%	-4
	Traffic	Т	2	A	+100.0%	+1
	Voluntary Continuing Services and Suppo	ort Agreen VA	2		+100.0%	+1
	Child In Need of Services	CS	1		-	+1
	Felony	DF	1	\Leftrightarrow		-
	Initial Foster Care	IF	1		-	+1
	Show Cause	SC	1		-	+1
	Remand Custody	RC	0	▼	-100.0%	-1
	Terminate Parental Rights	ТР	0	•	-100.0%	-2
	Total		82		10.8%	+8
	GRAND TOTAL		184		10.2%	+17

Dispositions by Major Case Category**

Category	Summary	Change	% Change	Absolute Change
Adult Criminal	57		+14.0%	+7
Child Dependency	18	A	+100.0%	+9
Child in Need of Services/Supervision	2		-	+2
Custody and Visitation	39	▼	-23.5%	-12
Delinquency	14		+16.7%	+2
Juvenile Miscellaneous	3		-	+3
Other	11	▼	-26.7%	-4
Protective Orders	10			0
Support	28		+47.4%	+9
Traffic	2		+100.0%	+ 1
GRAND TOTAL	184		10.2%	+17

* Compared to same time period as previous year

** Case Type Categories are defined in the 2017 Virginia Judicial Workload Assessment

The data reported reflect the case management system. The case types reported may not necessitate judicial involvement.


4/14/2025 10:38:44AM

District: 6 FIPS: 595

January 2025 thru March 2025 Dispositions (Compared to January 2024 thru March 2024)

Greensville

District: 6 FIPS: 081



Dispositions by Division & Code

Division	Case Type Description	Code	Summary	Change	% Change	Absolute Change
Adult	Misdemeanor	CM	20	▼	-25.9%	-7
Auun	Show Cause	SC	15		+275.0%	+11
	Civil Support	VS	13		+85.7%	+6
	Other	ОТ	9		-30.8%	-4
	Capias	CA	8		+700.0%	+7
	Family Abuse - Protective Order	FP	7		+133.3%	+4
	Felony	CF	3		-25.0%	-1
	Total		75		27.1%	+16
Juvenile	Custody Visitation	CV	34		+36.0%	+9
Juvenne	Misdemeanor	DM	14	•	-6.7%	-1
	Foster Care Review	FC	7	▼	-12.5%	-1
	Traffic	Т	6		+20.0%	+1
	Felony	DF	5	•	-16.7%	-1
	Temporary Detention Order	TD	5	A	+150.0%	+3
	Child at Risk	RI	4	A	-	+4
	Emergency Custody Order	EC	3	A	+50.0%	+1
	Non-Family Abuse Protective Order	AP	3	A	+200.0%	+2
	Show Cause	SC	2		-	+2
	Special Immigrant Juvenile Status	SI	1	A	-	+1
	Truancy	TR	1	\Leftrightarrow		-
	Abuse and Neglect	AN	0	•	-100.0%	-1
	Paternity	PT	0	•	-100.0%	-1
	Permanency Planning	PH	0	•	-100.0%	-1
	Status	ST	0	•	-100.0%	-1
	Total		85		23.2%	+16
	GRAND TOTAL		160	A	25.0%	+32

Dispositions by Major Case Category**


Category	Summary	Change	% Change	Absolute Change
Adult Criminal	39		+14.7%	+5
Child Dependency	11	A	+10.0%	+1
Child in Need of Services/Supervision	2		+100.0%	+ 1
Custody and Visitation	34	▼	+30.8%	+8
Delinquency	20		-4.8%	-1
Juvenile Miscellaneous	0	▼	-100.0%	-1
New to Workload Study	1		-	+ 1
Other	17			0
Protective Orders	10		+150.0%	+6
Support	20		+122.2%	+11
Traffic	6		+20.0%	+ 1
GRAND TOTAL	160		25.0%	+32

* Compared to same time period as previous year

** Case Type Categories are defined in the 2017 Virginia Judicial Workload Assessment

The data reported reflect the case management system. The case types reported may not necessitate judicial involvement.

January 2025 thru March 2025 Dispositions (Compared to January 2024 thru March 2024)



Dispositions by Division & Code

Division	Case Type Description	Code	Summary	Change	% Change	Absolute Change
Adult	Misdemeanor	СМ	139		+87.8%	+65
Adult	Show Cause	SC	64		+10.3%	+6
	Civil Support	VS	57	▼	-6.6%	-4
	Other	ОТ	52		+44.4%	+16
	Capias	CA	32		+39.1%	+9
	Family Abuse - Protective Order	FP	32	▼	-11.1%	-4
	Felony	CF	20	\Leftrightarrow		-
	Motion - Protective Order	MP	5	▲	+25.0%	+1
	Violation of Protective Order	PV	3	\Leftrightarrow		-
	Bond Forfeiture	BF	0	▼	-100.0%	-1
	Non-Family Abuse Protective Order	AP	0	▼	-100.0%	-1
	Total		404		27.4%	+87
Juvenile	Custody Visitation	CV	152	•	-10.6%	-18
Juvenne	Misdemeanor	DM	20		+17.6%	+3
	Foster Care Review	FC	13		+116.7%	+7
	Traffic	Т	10	▼	-52.4%	-11
	Felony	DF	8	\Leftrightarrow		-
	Show Cause	SC	8		+700.0%	+7
	Abuse and Neglect	AN	5	▼	-37.5%	-3
	Terminate Parental Rights	TP	4		+33.3%	+1
	Emergency Custody Order	EC	3		+50.0%	+1
	Paternity	PT	3		+50.0%	+1
	Special Immigrant Juvenile Status	SI	2		-	+2
	Truancy	TR	2	\Leftrightarrow		-
	Child In Need of Services	CS	1		-	+1
	Other	ОТ	1		-	+1
	Permanency Planning	PH	1		-	+1
	Temporary Detention Order	TD	1	•	-66.7%	-2
	Capias	CA	0	•	-100.0%	-1
	Initial Foster Care	IF	0	•	-100.0%	-6
	Non-Family Abuse Protective Order	AP	0	•	-100.0%	-2
	Relief of Custody	CR	0	•	-100.0%	-2
	Total		234	•	-7.9%	-20
	GRAND TOTAL		638		11.7%	+67

Dispositions by Major Case Category**

Category	Summary	Change	% Change	Absolute Change
Adult Criminal	227		+56.6%	+82
Child Dependency	23		-8.0%	-2
Child in Need of Services/Supervision	4		+33.3%	+1
Custody and Visitation	155		-9.9%	-17
Delinquency	35		+34.6%	+9
New to Workload Study	2		-	+2
Other	57		+39.0%	+16
Protective Orders	37	•	-14.0%	-6
Support	88	A	-7.4%	-7

* Compared to same time period as previous year

** Case Type Categories are defined in the 2017 Virginia Judicial Workload Assessment

The data reported reflect the case management system. The case types reported may not necessitate judicial involvement.

4/14/2025 10:38:44AM

District: 6 FIPS: 670

January 2025 thru March 2025 Dispositions (Compared to January 2024 thru March 2024)

Traffic	10	•	-52.4%	-11
GRAND TOTAL	638	A	11.7%	+67

* Compared to same time period as previous year


** Case Type Categories are defined in the 2017 Virginia Judicial Workload Assessment

The data reported reflect the case management system. The case types reported may not necessitate judicial involvement.

January 2025 thru March 2025 Dispositions (Compared to January 2024 thru March 2024)

Prince George

District: 6 FIPS: 149



Dispositions by Division & Code

Division	Case Type Description	Code	Summary	Change	% Change	Absolute Change
Adult	Civil Support	VS	70		+52.2%	+24
Auun	Other	ОТ	53		-5.4%	-3
	Show Cause	SC	43		+43.3%	+13
	Misdemeanor	CM	33	▼	-43.1%	-25
	Family Abuse - Protective Order	FP	26	•	-25.7%	-9
	Felony	CF	20	▼	-20.0%	-5
	Capias	CA	17		+41.7%	+5
	Motion - Protective Order	MP	4		+300.0%	+3
	Non-Family Abuse Protective Order	AP	4		+33.3%	+1
	Protective Order	PC	2		-	+2
	Remand Support	RS	0		-100.0%	-2
	Total		272		1.5%	+4
Juvenile	Custody Visitation	CV	163	▼	-5.8%	-10
Juvenne	Misdemeanor	DM	36		+20.0%	+6
	Traffic	Т	27		+42.1%	+8
	Felony	DF	12	•	-20.0%	-3
	Non-Family Abuse Protective Order	AP	10	\Leftrightarrow		-
	Foster Care Review	FC	4		+100.0%	+2
	Show Cause	SC	4		+100.0%	+2
	Abuse and Neglect	AN	3		-	+3
	Civil Violation	CI	3	•	-50.0%	-3
	Special Immigrant Juvenile Status	SI	2		-	+2
	Capias	CA	1	\Leftrightarrow		-
	Initial Foster Care	IF	1		-	+1
	Paternity	PT	1		-	+1
	Family Abuse - Protective Order	FP	0	•	-100.0%	-6
	Remand Custody	RC	0	•	-100.0%	-1
	Remand Visitation	RV	0		-100.0%	-1
	Total		267		0.4%	+1
	GRAND TOTAL		539		0.9%	+5

Dispositions by Major Case Category**

Category	Summary	Change	% Change	Absolute Change
Adult Criminal	107		-11.6%	-14
Child Dependency	8	A	+300.0%	+6
Custody and Visitation	164	A	-5.2%	-9
Delinquency	53		+10.4%	+5
New to Workload Study	5	A	-16.7%	-1
Other	53	A	-11.7%	-7
Protective Orders	44	A	-20.0%	-11
Support	78	A	+56.0%	+28
Traffic	27		+42.1%	+8
GRAND TOTAL	539	A	0.9%	+5

* Compared to same time period as previous year

** Case Type Categories are defined in the 2017 Virginia Judicial Workload Assessment

The data reported reflect the case management system. The case types reported may not necessitate judicial involvement.

January 2025 thru March 2025 Dispositions (Compared to January 2024 thru March 2024)



Dispositions by Division & Code

Division	Case Type Description	Code	Summary	Change	% Change	Absolute Change
Adult	Family Abuse - Protective Order	FP	8		+166.7%	+5
Auun	Civil Support	VS	7	▼	-41.7%	-5
	Other	ОТ	6	⇔	-25.0%	-2
	Misdemeanor	CM	5	▼.	-37.5%	-3
	Felony	CF	4	A	+300.0%	+3
	Show Cause	SC	4		+100.0%	+2
	Capias	CA	1	▼	-85.7%	-6
	Total		35	•	-14.6%	-6
Juvenile	Custody Visitation	CV	14	▼	-17.6%	-3
Juvenne	Traffic	Т	4	A	+300.0%	+3
	Misdemeanor	DM	1	\Leftrightarrow		-
	Foster Care Review	FC	0	▼	-100.0%	-1
	Total		19	▼	-5.0%	-1
	GRAND TOTAL		54	▼	-11.5%	-7

Dispositions by Major Case Category**

Category	Summary	Change	% Change	Absolute Change
Adult Criminal	11		-8.3%	-1
Child Dependency	0	•	-100.0%	-1
Custody and Visitation	14	•	-17.6%	-3
Delinquency	1	\Leftrightarrow		0
Other	6	\leftrightarrow	-25.0%	-2
Protective Orders	8		+166.7%	+5
Support	10	•	-44.4%	-8
Traffic	4		+300.0%	+3
GRAND TOTAL	54	▼	-11.5%	-7

* Compared to same time period as previous year

** Case Type Categories are defined in the 2017 Virginia Judicial Workload Assessment


The data reported reflect the case management system. The case types reported may not necessitate judicial involvement.

4/14/2025 10:38:44AM

Source: SCV-SQL-Information

Surry

January 2025 thru March 2025 Dispositions (Compared to January 2024 thru March 2024)



Dispositions by Division & Code

Division	Case Type Description	Code	Summary	Change	% Change	Absolute Change
Adult	Other	ОТ	37		+428.6%	+30
Auun	Civil Support	VS	19		+26.7%	+4
	Show Cause	SC	15	▼	-21.1%	-4
	Felony	CF	12		+500.0%	+10
	Misdemeanor	CM	11	•	-50.0%	-11
	Capias	CA	8	A	+300.0%	+6
	Family Abuse - Protective Order	FP	7	A	+75.0%	+3
	Non-Family Abuse Protective Order	AP	2	A	-	+2
	Motion - Protective Order	MP	1	A	-	+1
	Restricted License for Non-Support	SL	1		-	+1
	Total		113	A	59.2%	+42
Juvenile	Custody Visitation	CV	34	▼	-12.8%	-5
Juvenne	Misdemeanor	DM	14		+75.0%	+6
	Traffic	Т	7	▼	-36.4%	-4
	Felony	DF	2	▼	-66.7%	-4
	Foster Care Review	FC	1	•	-90.9%	-10
	Permanency Planning	PH	1	▼	-87.5%	-7
	Show Cause	SC	1			-
	Truancy	TR	1		-	+1
	Abuse and Neglect	AN	0	▼	-100.0%	-8
	Status	ST	0	▼	-100.0%	-3
	Temporary Detention Order	TD	0	V	-100.0%	-1
	Total		61	▼	-36.5%	-35
	GRAND TOTAL		174		4.2%	+7

Dispositions by Major Case Category**

Category	Summary	Change	% Change	Absolute Change
Adult Criminal	42		+10.5%	+4
Child Dependency	2	▼	-92.6%	-25
Child in Need of Services/Supervision	1			0
Custody and Visitation	34	•	-12.8%	-5
Delinquency	17	A	+21.4%	+3
Juvenile Miscellaneous	0	▼	-100.0%	-3
Other	37	A	+362.5%	+29
Protective Orders	10	A	+150.0%	+6
Support	24	A	+9.1%	+2
Traffic	7	▼	-36.4%	-4
GRAND TOTAL	174		4.2%	+7

* Compared to same time period as previous year

** Case Type Categories are defined in the 2017 Virginia Judicial Workload Assessment

The data reported reflect the case management system. The case types reported may not necessitate judicial involvement.

January 2025 thru March 2025 Dispositions (Compared to January 2024 thru March 2024)



Dispositions by Division & Code

Division	Case Type Description	Code	Summary	Change	% Change	Absolute Change
Adult	Misdemeanor	СМ	577	•	-12.2%	-80
Auun	Show Cause	SC	384	▼	-8.1%	-34
	Civil Support	VS	379		+24.7%	+75
	Other	ОТ	231	A	-42.3%	-169
	Capias	CA	224		+6.7%	+14
	Felony	CF	183	•	-16.4%	-36
	Family Abuse - Protective Order	FP	134	▼	-21.6%	-37
	Violation of Protective Order	PV	13		+18.2%	+2
	Remand Support	RS	8	A	+166.7%	+5
	Motion - Protective Order	MP	7	▼	-12.5%	-1
	Non-Family Abuse Protective Order	AP	7		-12.5%	-1
	Restricted License for Non-Support	SL	4	• •	-	+4
	Bond Forfeiture	BF		\Leftrightarrow		-
	Total	01	2,152	•	-10.7%	-258
	Custody Visitation	CV	681		+5.3%	+34
Juvenile	Misdemeanor	DM	159		+12.8%	+18
	Civil Violation	CI	82		+110.3%	+43
	Felony	DF	55	-	-9.8%	-6
	Foster Care Review	FC	32		+18.5%	+5
	Mental Commitment	MC	32	-	-8.6%	-3
	Traffic					-3
		T	28		-3.4%	
	Truancy	TR	28	•	-31.7%	-13
	Paternity	PT	24	A	+41.2%	+7
	Status	ST	24	•	+9.1%	+2
	Non-Family Abuse Protective Order	AP	18	_	-25.0%	-6
	Abuse and Neglect	AN	15	_	-53.1%	-17
	Initial Foster Care	IF	14		-30.0%	-6
	Permanency Planning	PH	14	•	-6.7%	-1
	Terminate Parental Rights	TP	12	\Leftrightarrow		-
	Child In Need of Services	CS	10		-41.2%	-7
	Remand Custody	RC	7	A	+133.3%	+4
	Show Cause	SC	7		+16.7%	+1
	Voluntary Continuing Services and Suppor	t Agreen VA	5		+66.7%	+2
	Entrustment	ET	4		-	+4
	Special Immigrant Juvenile Status	SI	3	▼	-25.0%	-1
	Child at Risk	RI	1		-	+1
	Family Abuse - Protective Order	FP	1	▼	-75.0%	-3
	Motion - Protective Order	MP	1		-	+1
	Other	ОТ	1	▼	-93.3%	-14
	Remand Visitation	RV	1		-	+1
	Emergency Custody Order	EC	0	•	-100.0%	-2
	Temporary Detention Order	TD	Õ	▼	-100.0%	-5
	Total		1,259		3.1%	+38
	GRAND TOTAL		3,411	•	-6.1%	-220

* Compared to same time period as previous year

** Case Type Categories are defined in the 2017 Virginia Judicial Workload Assessment

The data reported reflect the case management system. The case types reported may not necessitate judicial involvement.

4/14/2025 10:38:44AM

Newport News

District: 7 FIPS: 700

January 2025 thru March 2025 Dispositions (Compared to January 2024 thru March 2024)

Newport News

District: 7 FIPS: 700

Absolute Change

-147

-12

-20

+41

+13

+1

+42

-182

-47

+92 -1 -220


			Distric
Dispositions by Major Case Category**			
Category	Summary	Change	% Change
Adult Criminal	1,252	•	-10.5%
Child Dependency	97		-11.0%
Child in Need of Services/Supervision	38	▼	-34.5%
Custody and Visitation	705		+6.2%
Delinquency	221		+6.3%
Juvenile Miscellaneous	24	▼	+4.3%
New to Workload Study	85		+97.7%
Other	280		-39.4%
Protective Orders	168		-21.9%
Support	513		+21.9%
Traffic	28	▼	-3.4%
GRAND TOTAL	3,411	•	-6.1%

* Compared to same time period as previous year

** Case Type Categories are defined in the 2017 Virginia Judicial Workload Assessment

The data reported reflect the case management system. The case types reported may not necessitate judicial involvement.

January 2025 thru March 2025 Dispositions (Compared to January 2024 thru March 2024)



Dispositions by Division & Code

Attuil Show Cause Sc 361 + +22.8% ++ Other OT 252 -1.2% + + Capias CA 141 -2.8% + + Capias CA 141 -2.8% +	Show Cause Sc 361 + +22.8% ++22.8% Other OT 252 1.2% - Capias CA 141 -2.8% - Capias CA 141 -2.8% - Family Abuse - Protective Order PP 94 -15.8% - Remard Support RS 22 -15.4% - Non-Family Abuse Protective Order MP 5 - - - Non-Family Abuse Protective Order MP 5 - - - - Non-Family Abuse Protective Order MP 5 - <th>Division</th> <th>Case Type Description</th> <th>Code</th> <th>Summary</th> <th>Change</th> <th>% Change</th> <th>Absolute Change</th>	Division	Case Type Description	Code	Summary	Change	% Change	Absolute Change
Juvenile 3c 301 7-2-269 7-2-26 7-226 7-226 7-24-285 7-2-269 7-22-26 7-24-285 7-2-269 7-22-26 7-24-285 7-2-26 7-24-285 7-2-26 7-24-285 7-2-26 7-24-285 7-20-26 7-22-26<	Juvenile 3c 301 7-2-269 7-2-26 7-226 7-226 7-24-285 7-2-269 7-22-26 7-24-285 7-2-269 7-22-26 7-24-285 7-2-26 7-24-285 7-2-26 7-24-285 7-2-26 7-24-285 7-20-26 7-22-26<	۸dult	Misdemeanor	СМ	363		+12.4%	+40
Civil Support VS 232 +13.2% -2.8% Capias CA 141 -2.8% -2.8% Felony CF 124 +25.3% +2 Family Abuse - Protective Order PP 94 -16.6% -1 Remard Support RS 22 -15.4% -1 Non-Family Abuse Protective Order PP 6 +40.0% -4 Non-Fortective Order PV 6 +40.0% -4 Non-Fortective Order PV 6 +40.0% -4 Return of Desposit (Bondsman) RD 0 -100.0% - Total 1,610 8.9% +13 -6.1% - Juvenile Custody Visitation CV 626 -24.4% -22.4% -2 Misdemeanor DM 155 +29.2% -2 -2 -2 Felony FR 41 +7.3% -4 -7.3% -4 Trauscy TR 41 +7.3%	Civil Support VS 232 +13.2% -2.8% Capias CA 141 -2.8% -2.8% Felony CF 124 +25.3% +2 Family Abuse - Protective Order PP 94 -16.6% -1 Remard Support RS 22 -15.4% -1 Non-Family Abuse Protective Order PP 6 +40.0% -4 Non-Fortective Order PV 6 +40.0% -4 Non-Fortective Order PV 6 +40.0% -4 Return of Desposit (Bondsman) RD 0 -100.0% - Total 1,610 8.9% +13 -6.1% - Juvenile Custody Visitation CV 626 -24.4% -22.4% -2 Misdemeanor DM 155 +29.2% -2 -2 -2 Felony FR 41 +7.3% -4 -7.3% -4 Trauscy TR 41 +7.3%	Auun	Show Cause	SC	361		+22.8%	+67
Civil Support VS 232 413.2% 42.8% 43.2% 441 42.8% 441 42.8% 441 42.8% 442.3% 442.3% 442.3% 442.3% 442.3% 442.3% 440.0% 450.0% 4 450.0% 4 450.0% 4 450.0% 4 450.0% 4 441 442.2% 4 442.2% 4 4436.4% 4 4436.4% 4 4436.4% 4 4436.4% 4	Civil Support VS 232 413.2% 42.8% 43.2% 441 42.8% 441 42.8% 441 42.8% 442.3% 442.3% 442.3% 442.3% 442.3% 442.3% 440.0% 450.0% 4 450.0% 4 450.0% 4 450.0% 4 450.0% 4 441 442.2% 4 442.2% 4 4436.4% 4 4436.4% 4 4436.4% 4 4436.4% 4		Other	ΟΤ	252	•	-1.2%	-3
Feiny CF 124 + +23.3% +2 Family Abuse - Protective Order FP 94 + 16.8% -1 Non-Family Abuse Protective Order AP 7 + 40.0% + Non-Family Abuse Protective Order AP 7 + 40.0% + Violation of Protective Order PV 6 + 22.0% + Restrictel Ucense for Non-Support SL 3 4 +50.0% + Return of Desposit (Bondsman) RD 0 - 100.0% + - Total 1610 4 8.9% +13 - - - Juvenile Custody Visitation CV 626 7 -24.8% - - - Felony DF 78 4 +73.3% + - <	Feiny CF 124 + +23.3% +2 Family Abuse - Protective Order FP 94 + 16.8% -1 Non-Family Abuse Protective Order AP 7 + 40.0% + Non-Family Abuse Protective Order AP 7 + 40.0% + Violation of Protective Order PV 6 + 22.0% + Restrictel Ucense for Non-Support SL 3 4 +50.0% + Return of Desposit (Bondsman) RD 0 - 100.0% + - Total 1610 4 8.9% +13 - - - Juvenile Custody Visitation CV 626 7 -24.8% - - - Felony DF 78 4 +73.3% + - <		Civil Support	VS				+27
Felony CF 124 4 +2.33% +2.33% Family Abuse - Protective Order RP 94 16.83% -22.03% +16.83% -22.83% +22.93% </td <td>Felony CF 124 4 +2.33% +2.33% Family Abuse - Protective Order RP 94 16.83% -22.03% +16.83% -22.83% +22.93%<!--</td--><td></td><td>Capias</td><td>CA</td><td></td><td>▼</td><td>-2.8%</td><td>-4</td></td>	Felony CF 124 4 +2.33% +2.33% Family Abuse - Protective Order RP 94 16.83% -22.03% +16.83% -22.83% +22.93% </td <td></td> <td>Capias</td> <td>CA</td> <td></td> <td>▼</td> <td>-2.8%</td> <td>-4</td>		Capias	CA		▼	-2.8%	-4
Remaind Support RS 22 V -15.4% Non-Family Abuse Protective Order AP 7 A 40.0% -4 Violation of Protective Order MP 5 - - Motion - Protective Order MP 5 - - Restricted License for Non-Support St. 3 A 450.0% 4 Internation of Protective Order MP 5 - - - Return of Desposit (Bondsman) RD 0 - -100.0% 4 Internation of Protective Order DM 155 +29.2% +2 -22 Felony DF 78 +136.4% +4 - -7.3% +4 Status ST 44 Y +7.3% +4 - -7.3% +4 Remand Custody RC 31 Y -6.1% - +136.4% +1 - - - - - - - - - - - -	Remaind Support RS 22 V -15.4% Non-Family Abuse Protective Order AP 7 A 40.0% -4 Violation of Protective Order MP 5 - - Motion - Protective Order MP 5 - - Restricted License for Non-Support St. 3 A 450.0% 4 Internation of Protective Order MP 5 - - - Return of Desposit (Bondsman) RD 0 - -100.0% 4 Internation of Protective Order DM 155 +29.2% +2 -22 Felony DF 78 +136.4% +4 - -7.3% +4 Status ST 44 Y +7.3% +4 - -7.3% +4 Remand Custody RC 31 Y -6.1% - +136.4% +1 - - - - - - - - - - - -		Felony	CF	124		+25.3%	+25
Non-Family Abuse Protective Order PV 6 ▲ +40.0% + Wolation of Protective Order PV 6 ▲ +20.0% + Motion - Protective Order MP 5 - - Restricted License for Non-Support SL 3 ▲ +50.0% + Return of Desposit (Bondsman) RD 0 ▼ -	Non-Family Abuse Protective Order PV 6 ▲ +40.0% + Wolation of Protective Order PV 6 ▲ +20.0% + Motion - Protective Order MP 5 - - Restricted License for Non-Support SL 3 ▲ +50.0% + Return of Desposit (Bondsman) RD 0 ▼ -		Family Abuse - Protective Order	FP	94	▼	-16.8%	-19
Violation of Protective Order PV 6 4 +20.0% +4 Notion - Protective Order MP 5	Violation of Protective Order PV 6 4 +20.0% +4 Notion - Protective Order MP 5		Remand Support	RS	22	▼	-15.4%	-4
Violation of Protective Order PV 6 ▲ +200% + Notion - Protective Order MP 5 - Restricted License for Non-Support SL 3 ▲ +50.0% + Return of Desposit (Bondsman) RD 0 -100.0% - Total 1,610 & 8.9% +13 Juvenile Custody Visitation CV 626 -24.8% -20 Misdemeanor DM 155 ▲ +136.4% +47.3% +4 Felony DF 78 ▲ 136.4% +4 +7.3% +4 Truancy TR 41 ▲ 7.9% +4 +7.3% +4 Remand Custody RC 31 ♥ -6.114% +4 +7.3% +4 Remand Visitation RV 31 ♥ -11.4% +4 +7.3% +4 Remand Visitation RV 31 ♥ -11.4% +4 +47.1% +4 Remand Visitation RV 31 ♥ -11.4%	Violation of Protective Order PV 6 ▲ +200% + Notion - Protective Order MP 5 - Restricted License for Non-Support SL 3 ▲ +50.0% + Return of Desposit (Bondsman) RD 0 -100.0% - Total 1,610 & 8.9% +13 Juvenile Custody Visitation CV 626 -24.8% -20 Misdemeanor DM 155 ▲ +136.4% +47.3% +4 Felony DF 78 ▲ 136.4% +4 +7.3% +4 Truancy TR 41 ▲ 7.9% +4 +7.3% +4 Remand Custody RC 31 ♥ -6.114% +4 +7.3% +4 Remand Visitation RV 31 ♥ -11.4% +4 +7.3% +4 Remand Visitation RV 31 ♥ -11.4% +4 +47.1% +4 Remand Visitation RV 31 ♥ -11.4%		Non-Family Abuse Protective Order	AP			+40.0%	+2
Motion - Protective Order MP 5 •• Restricted License for Non-Support SL 3 ▲ +50.0% + Return of Desposit (Bondsman) RD 0 ✓ -100.0% + Total 1,610 ▲ 8.9% +133 - -24.8% -220 Custody Visitation CV 626 ✓ -24.8% -220 Misdemeanor DM 155 ▲ +29.2% + Felony DF 78 ▲ +136.4% + Status ST 44 ₹ +7.3% + Truancy TR 41 ▲ +7.9% + Remand Custody RC 31 ♥ -11.4% + Remand Visitation RV 31 ♥ -11.4% + Show Cause SC 26 ▲ +116.7% +11 Traffic T 25 ▲ 47.1% + Poster Care Revi	Motion - Protective Order MP 5 •• Restricted License for Non-Support SL 3 ▲ +50.0% + Return of Desposit (Bondsman) RD 0 ✓ -100.0% + Total 1,610 ▲ 8.9% +133 - -24.8% -220 Custody Visitation CV 626 ✓ -24.8% -220 Misdemeanor DM 155 ▲ +29.2% + Felony DF 78 ▲ +136.4% + Status ST 44 ₹ +7.3% + Truancy TR 41 ▲ +7.9% + Remand Custody RC 31 ♥ -11.4% + Remand Visitation RV 31 ♥ -11.4% + Show Cause SC 26 ▲ +116.7% +11 Traffic T 25 ▲ 47.1% + Poster Care Revi			PV	6		+20.0%	+1
Restricted License for Non-Support SL 3 +500% + Return of Desposit (Bondsman) RD 0 -100.0% - Total 1,610 & 8.9% +13 Juvenile Custody Visitation CV 626 -24.8% -20 Misdemeanor DM 155 A +29.2% +3 Felony DF 78 A 413.4% +4 Status ST 44 +7.3% +4 Paternity PT 36 4.00.0% +1 Remand Custody RC 31 -6.1% -1 Remand Visitation RV 31 -11.4% -3 Show Cause SC 26 4.47.1% +4 Permanency Planning PH 16 4.67% +1 Non-Family Abuse and Neglect AN 11 - Non-Family Abuse Protective Order RP 4 4.33.3% + <t< td=""><td>Restricted License for Non-Support SL 3 +500% + Return of Desposit (Bondsman) RD 0 -100.0% - Total 1,610 & 8.9% +13 Juvenile Custody Visitation CV 626 -24.8% -20 Misdemeanor DM 155 A +29.2% +3 Felony DF 78 A 413.4% +4 Status ST 44 +7.3% +4 Paternity PT 36 4.00.0% +1 Remand Custody RC 31 -6.1% -1 Remand Visitation RV 31 -11.4% -3 Show Cause SC 26 4.47.1% +4 Permanency Planning PH 16 4.67% +1 Non-Family Abuse and Neglect AN 11 - Non-Family Abuse Protective Order RP 4 4.33.3% + <t< td=""><td></td><td>Motion - Protective Order</td><td>MP</td><td></td><td>\leftrightarrow</td><td></td><td>-</td></t<></td></t<>	Restricted License for Non-Support SL 3 +500% + Return of Desposit (Bondsman) RD 0 -100.0% - Total 1,610 & 8.9% +13 Juvenile Custody Visitation CV 626 -24.8% -20 Misdemeanor DM 155 A +29.2% +3 Felony DF 78 A 413.4% +4 Status ST 44 +7.3% +4 Paternity PT 36 4.00.0% +1 Remand Custody RC 31 -6.1% -1 Remand Visitation RV 31 -11.4% -3 Show Cause SC 26 4.47.1% +4 Permanency Planning PH 16 4.67% +1 Non-Family Abuse and Neglect AN 11 - Non-Family Abuse Protective Order RP 4 4.33.3% + <t< td=""><td></td><td>Motion - Protective Order</td><td>MP</td><td></td><td>\leftrightarrow</td><td></td><td>-</td></t<>		Motion - Protective Order	MP		\leftrightarrow		-
Return of Desposit (Bondsman) RD O V -100.0% Total 1,610 A 8.9% +13 Juvenile Custody Visitation CV 626 Y -24.8% -20.0% Misdemeanor DM 155 A +29.2% +33 Felony DF 78 A +136.4% +44 Status ST 44 Y 7.3% +4 Truancy TR 41 A 7.3% +4 Remand Custody RC 31 Y -11.4% - Show Cause SC 26 4 +116.7% +1 Foster Care Review FC 12 Y -55.6% -1 Abuse and Neglect AN 11 - - - - Abuse and Neglect AN 11 - - - - - Non-Family Abuse Protective Order AP 8 - - -	Return of Desposit (Bondsman) RD O V -100.0% Total 1,610 A 8.9% +13 Juvenile Custody Visitation CV 626 Y -24.8% -20.0% Misdemeanor DM 155 A +29.2% +33 Felony DF 78 A +136.4% +44 Status ST 44 Y 7.3% +4 Truancy TR 41 A 7.3% +4 Remand Custody RC 31 Y -11.4% - Show Cause SC 26 4 +116.7% +1 Foster Care Review FC 12 Y -55.6% -1 Abuse and Neglect AN 11 - - - - Abuse and Neglect AN 11 - - - - - Non-Family Abuse Protective Order AP 8 - - -		Restricted License for Non-Support	SL			+50.0%	+1
Total 1,610 ▲ 8.9% +13 Juvenile Custody Visitation CV 626 -24.8% -22 Misdemeanor DM 155 ▲ +29.2% +7 Felony DF 78 ▲ +136.4% +44 Status ST 44 ▼ +7.3% +4 Patemity PT 36 ▲ +80.0% +11 Remand Ustody RC 31 ▼ -6.1% +14 Show Cause SC 26 ▲ +116.7% +14 Show Cause SC 26 ▲ +116.7% +14 Show Cause SC 26 ▲ +116.7% +14 Permanency Planning PH 16 ▲ +6.7% +17 Permanency Planning PH 16 ▲ +6.7% +17 Abuse and Neglect AN 11 -0 -11 -0 -11 -0 -20.0% -1 Non-Family Abuse Protective Order FE 6 ▲ +20.0% <t< td=""><td>Total 1,610 ▲ 8.9% +13 Juvenile Custody Visitation CV 626 -24.8% -22 Misdemeanor DM 155 ▲ +29.2% +7 Felony DF 78 ▲ +136.4% +44 Status ST 44 ▼ +7.3% +4 Patemity PT 36 ▲ +80.0% +11 Remand Ustody RC 31 ▼ -6.1% +14 Show Cause SC 26 ▲ +116.7% +14 Show Cause SC 26 ▲ +116.7% +14 Show Cause SC 26 ▲ +116.7% +14 Permanency Planning PH 16 ▲ +6.7% +17 Permanency Planning PH 16 ▲ +6.7% +17 Abuse and Neglect AN 11 -0 -11 -0 -11 -0 -20.0% -1 Non-Family Abuse Protective Order FE 6 ▲ +20.0% <t< td=""><td></td><td></td><td>RD</td><td></td><td>▼</td><td>-100.0%</td><td>-1</td></t<></td></t<>	Total 1,610 ▲ 8.9% +13 Juvenile Custody Visitation CV 626 -24.8% -22 Misdemeanor DM 155 ▲ +29.2% +7 Felony DF 78 ▲ +136.4% +44 Status ST 44 ▼ +7.3% +4 Patemity PT 36 ▲ +80.0% +11 Remand Ustody RC 31 ▼ -6.1% +14 Show Cause SC 26 ▲ +116.7% +14 Show Cause SC 26 ▲ +116.7% +14 Show Cause SC 26 ▲ +116.7% +14 Permanency Planning PH 16 ▲ +6.7% +17 Permanency Planning PH 16 ▲ +6.7% +17 Abuse and Neglect AN 11 -0 -11 -0 -11 -0 -20.0% -1 Non-Family Abuse Protective Order FE 6 ▲ +20.0% <t< td=""><td></td><td></td><td>RD</td><td></td><td>▼</td><td>-100.0%</td><td>-1</td></t<>			RD		▼	-100.0%	-1
Misdemeanor DM 155 ▲ +29.2% +33 Felony DF 78 ▲ +136.4% +43 Status ST 44 ▼ +7.7% +4 Truancy TR 41 ▲ +7.9% +4 Remand Custody RC 31 ▼ -6.1% - Remand Custody RC 31 ▼ -11.4% - Show Cause SC 26 ▲ +116.7% +1 Traffic T 25 ▲ 44.1% + Permanency Planning PH 16 ▲ +6.7% + Permanency Planning PH 16 ▲ +6.7% + Poster Care Review FC 12 ▼ -55.6% -1 Abuse and Neglect AN 11 ∞ - <td>Misdemeanor DM 155 ▲ +29.2% +33 Felony DF 78 ▲ +136.4% +43 Status ST 44 ▼ +7.7% +4 Truancy TR 41 ▲ +7.9% +4 Remand Custody RC 31 ▼ -6.1% - Remand Custody RC 31 ▼ -11.4% - Show Cause SC 26 ▲ +116.7% +1 Traffic T 25 ▲ 44.1% + Permanency Planning PH 16 ▲ +6.7% + Permanency Planning PH 16 ▲ +6.7% + Poster Care Review FC 12 ▼ -55.6% -1 Abuse and Neglect AN 11 ∞ -<td></td><td></td><td></td><td>1,610</td><td></td><td></td><td>+132</td></td>	Misdemeanor DM 155 ▲ +29.2% +33 Felony DF 78 ▲ +136.4% +43 Status ST 44 ▼ +7.7% +4 Truancy TR 41 ▲ +7.9% +4 Remand Custody RC 31 ▼ -6.1% - Remand Custody RC 31 ▼ -11.4% - Show Cause SC 26 ▲ +116.7% +1 Traffic T 25 ▲ 44.1% + Permanency Planning PH 16 ▲ +6.7% + Permanency Planning PH 16 ▲ +6.7% + Poster Care Review FC 12 ▼ -55.6% -1 Abuse and Neglect AN 11 ∞ - <td></td> <td></td> <td></td> <td>1,610</td> <td></td> <td></td> <td>+132</td>				1,610			+132
Initial method DM 155 ▲ +29.2% +=29.2% +29.2%	Initial method DM 155 ▲ +29.2% +=29.2% +29.2%	luvonilo	Custody Visitation	CV	626	•	-24.8%	-206
Felony DF 78 ▲ +136.4% +44 Status ST 44 ▼ +7.3% +4 Truancy TR 41 ▲ +7.3% +4 Paternity PT 36 ▲ +80.0% +11 Remand Custody RC 31 ▼ -6.1% - Remand Visitation RV 31 ▼ -11.4% - Show Cause SC 26 ▲ +116.7% +11 Traffic T 25 ▲ +47.1% + Permanency Planing PH 16 ▲ +6.7% + Foster Care Review FC 12 ▼ -55.6% -1 Abuse and Neglect AN 11 ● - - - Total 10 ▼ -54.5% -1 -	Felony DF 78 ▲ +136.4% +44 Status ST 44 ▼ +7.3% +4 Truancy TR 41 ▲ +7.3% +4 Paternity PT 36 ▲ +80.0% +11 Remand Custody RC 31 ▼ -6.1% - Remand Visitation RV 31 ▼ -11.4% - Show Cause SC 26 ▲ +116.7% +11 Traffic T 25 ▲ +47.1% + Permanency Planing PH 16 ▲ +6.7% + Foster Care Review FC 12 ▼ -55.6% -1 Abuse and Neglect AN 11 ● - - - Total 10 ▼ -54.5% -1 -	Juvenne	Misdemeanor	DM		A	+29.2%	+35
Status ST 44 V +7.3% +4 Truancy TR 41 A +7.9% +4 Paternity PT 36 480.0% +1 Remand Custody RC 31 -6.1% +1 Remand Visitation RV 31 -6.1% +1 Show Cause SC 26 4 +47.1% +1 Traffic T 25 4 +47.1% +1 Permanency Planning PH 16 4 +6.7% +1 Foster Care Review FC 12 V -55.6% -1 Abuse and Neglect AN 11 - - - - Temporary Detention Order TD 10 V -54.5% -1 Voluntary Continuing Services and Support Agreer VA 10 - - - - Non-Family Abuse Protective Order AP 8 V -20.0% - - Initial Foster Care IF 6 4 +20.0% + - -	Status ST 44 V +7.3% +4 Truancy TR 41 A +7.9% +4 Paternity PT 36 480.0% +1 Remand Custody RC 31 -6.1% +1 Remand Visitation RV 31 -6.1% +1 Show Cause SC 26 4 +47.1% +1 Traffic T 25 4 +47.1% +1 Permanency Planning PH 16 4 +6.7% +1 Foster Care Review FC 12 V -55.6% -1 Abuse and Neglect AN 11 - - - - Temporary Detention Order TD 10 V -54.5% -1 Voluntary Continuing Services and Support Agreer VA 10 - - - - Non-Family Abuse Protective Order AP 8 V -20.0% - - Initial Foster Care IF 6 4 +20.0% + - -		Felony	DF			+136.4%	+45
Truancy TR 41 ▲ +7.9% + Paternity PT 36 ▲ +80.0% +1 Remand Custody RC 31 ▼ -6.1% - Remand Visitation RV 31 ▼ -11.4% - Show Cause SC 26 ▲ +116.7% +1 Traffic T 25 ▲ +47.1% +4 Permanency Planning PH 16 ▲ +6.7% + Permanency Planning PH 16 ▲ +6.7% + Abuse and Neglect AN 11 ● - - - Abuse and Neglect AN 11 ● -	Truancy TR 41 ▲ +7.9% + Paternity PT 36 ▲ +80.0% +1 Remand Custody RC 31 ▼ -6.1% - Remand Visitation RV 31 ▼ -11.4% - Show Cause SC 26 ▲ +116.7% +1 Traffic T 25 ▲ +47.1% +4 Permanency Planning PH 16 ▲ +6.7% + Permanency Planning PH 16 ▲ +6.7% + Abuse and Neglect AN 11 ● - - - Abuse and Neglect AN 11 ● -		Status	ST		▼	+7.3%	+3
Paternity PT 36 ▲ +80.0% +1 Remand Custody RC 31 ▼ -6.1% - Remand Visitation RV 31 ▼ -11.4% - Show Cause SC 26 ▲ +116.7% +1 Traffic T 25 ▲ +47.1% +4 Permanency Planning PH 16 ▲ +6.7% +4 Poster Care Review FC 12 ▼ -55.6% -1 Abuse and Neglect AN 11 ~ - - Temporary Detention Order TD 10 ▼ -54.5% -1 Voluntary Continuing Services and Support Agreen VA 10 ~ - - - Voluntary Continuing Services and Support Agreen VA 10 ~ -20.0% - - Initial Foster Care IF 6 ▲ +200.0% + - - Initial Foster Care IF 6 ▲ +200.0% + - - + - -	Paternity PT 36 ▲ +80.0% +1 Remand Custody RC 31 ▼ -6.1% - Remand Visitation RV 31 ▼ -11.4% - Show Cause SC 26 ▲ +116.7% +1 Traffic T 25 ▲ +47.1% +4 Permanency Planning PH 16 ▲ +6.7% +4 Poster Care Review FC 12 ▼ -55.6% -1 Abuse and Neglect AN 11 ~ - - Temporary Detention Order TD 10 ▼ -54.5% -1 Voluntary Continuing Services and Support Agreen VA 10 ~ - - - Voluntary Continuing Services and Support Agreen VA 10 ~ -20.0% - - Initial Foster Care IF 6 ▲ +200.0% + - - Initial Foster Care IF 6 ▲ +200.0% + - - + - -		Truancy	TR		A	+7.9%	+3
Remand Custody RC 31 ▼ -6.1% Remand Visitation RV 31 ▼ -11.4% - Show Cause SC 26 ▲ +116.7% +1 Traffic T 25 ▲ +47.1% + Permanency Planning PH 16 ▲ +6.7% + Foster Care Review FC 12 ▼ -55.6% -1 Abuse and Neglect AN 11 ● - - Abuse and Neglect AN 11 ● -	Remand Custody RC 31 ▼ -6.1% Remand Visitation RV 31 ▼ -11.4% - Show Cause SC 26 ▲ +116.7% +1 Traffic T 25 ▲ +47.1% + Permanency Planning PH 16 ▲ +6.7% + Foster Care Review FC 12 ▼ -55.6% -1 Abuse and Neglect AN 11 ● - - Abuse and Neglect AN 11 ● -			PT			+80.0%	+16
Remand VisitationRV31 \checkmark -11.4%Show CauseSC26 \land +116.7%+1TrafficT25 \land +47.1%+1Permanency PlanningPH16 \land +6.7%+1Poter Care ReviewFC12 \checkmark -55.6%-1Abuse and NeglectAN11 \ominus -Temporary Detention OrderTD10 \checkmark -54.5%-1Voluntary Continuing Services and Support Agreen VA10 \ominus -Non-Family Abuse Protective OrderAP8 \checkmark -20.0%-Emergency Custody OrderEC6 \checkmark -25.0%-Initial Foster CareIF6 \checkmark +200.0%+Family Abuse - Protective OrderFP4 \checkmark +33.3%+Civil ViolationCI3 \checkmark +50.0%-Child In Need of ServicesCS2 \checkmark -+EntrustmentET0 \checkmark -100.0%-Juvenile SupportJS0 \checkmark -100.0%-Juvenile SupportJS0 \checkmark -100.0%-Chief of CustodyCR0 \checkmark -100.0%-Total14188 \checkmark -9.0%-11	Remand VisitationRV31 \checkmark -11.4%Show CauseSC26 \land +116.7%+1TrafficT25 \land +47.1%+1Permanency PlanningPH16 \land +6.7%+1Poter Care ReviewFC12 \checkmark -55.6%-1Abuse and NeglectAN11 \ominus -Temporary Detention OrderTD10 \checkmark -54.5%-1Voluntary Continuing Services and Support Agreen VA10 \ominus -Non-Family Abuse Protective OrderAP8 \checkmark -20.0%-Emergency Custody OrderEC6 \checkmark -25.0%-Initial Foster CareIF6 \checkmark +200.0%+Family Abuse - Protective OrderFP4 \checkmark +33.3%+Civil ViolationCI3 \checkmark +50.0%-Child In Need of ServicesCS2 \checkmark -+EntrustmentET0 \checkmark -100.0%-Juvenile SupportJS0 \checkmark -100.0%-Juvenile SupportJS0 \checkmark -100.0%-Chief of CustodyCR0 \checkmark -100.0%-Total14188 \checkmark -9.0%-11		Remand Custody	RC		▼	-6.1%	-2
Show Cause SC 26 ▲ +116.7% +1 Traffic T 25 ▲ +47.1% + Permanency Planning PH 16 ▲ +6.7% + Foster Care Review FC 12 ▼ -55.6% -1 Abuse and Neglect AN 11 ● - - Temporary Detention Order TD 10 ▼ -54.5% -1 Voluntary Continuing Services and Support Agreent VA 10 ● - - - Non-Family Abuse Protective Order AP 8 ▼ -20.0% - - Initial Foster Care IF 6 ▲ +200.0% + - - - + Capias CA 4 ▲ +33.3% + - - + - + - + - + - + - + - + - + - + - + - + - + - + - +	Show Cause SC 26 ▲ +116.7% +1 Traffic T 25 ▲ +47.1% + Permanency Planning PH 16 ▲ +6.7% + Foster Care Review FC 12 ▼ -55.6% -1 Abuse and Neglect AN 11 ● - - Temporary Detention Order TD 10 ▼ -54.5% -1 Voluntary Continuing Services and Support Agreent VA 10 ● - - - Non-Family Abuse Protective Order AP 8 ▼ -20.0% - - Initial Foster Care IF 6 ▲ +200.0% + - - - + Capias CA 4 ▲ +33.3% + - - + - + - + - + - + - + - + - + - + - + - + - + - + - +			RV		▼	-11.4%	-4
TrafficT25+47.1%+4Permanency PlanningPH16+6.7%+Foster Care ReviewFC12 -5.6% -1Abuse and NeglectAN11 $-$ Temporary Detention OrderTD10 -54.5% -1Voluntary Continuing Services and Support Agreent VA10 $-$ -Non-Family Abuse Protective OrderAP8 -20.0% -Emergency Custody OrderEC6 -25.0% -Initial Foster CareIF6 $+200.0\%$ +CapiasCA4 $+100.0\%$ +Family Abuse - Protective OrderFP4 $+33.3\%$ +Civil ViolationCI3 $+50.0\%$ -Child In Need of ServicesCS2 $-$ -Special Immigrant Juvenile StatusSI1 $-$ Special Immigrant Juvenile StatusSI1 $-$ Unvenile SupportJS0 -100.0% -OtherOT0 -100.0% -Intel of CustodyCR0 -100.0% -Total1,188 -9.0% -11	TrafficT25+47.1%+4Permanency PlanningPH16+6.7%+Foster Care ReviewFC12 -5.6% -1Abuse and NeglectAN11 $-$ Temporary Detention OrderTD10 -54.5% -1Voluntary Continuing Services and Support Agreent VA10 $-$ -Non-Family Abuse Protective OrderAP8 -20.0% -Emergency Custody OrderEC6 -25.0% -Initial Foster CareIF6 $+200.0\%$ +CapiasCA4 $+100.0\%$ +Family Abuse - Protective OrderFP4 $+33.3\%$ +Civil ViolationCI3 $+50.0\%$ -Child In Need of ServicesCS2 $-$ -Special Immigrant Juvenile StatusSI1 $-$ Special Immigrant Juvenile StatusSI1 $-$ Unvenile SupportJS0 -100.0% -OtherOT0 -100.0% -Intel of CustodyCR0 -100.0% -Total1,188 -9.0% -11		Show Cause	SC				+14
Permanency PlanningPH16▲+6.7%+Foster Care ReviewFC12-55.6%-1Abuse and NeglectAN11-Temporary Detention OrderTD10-54.5%-1Voluntary Continuing Services and Support Agreen VA10-Non-Family Abuse Protective OrderAP8-20.0%-Emergency Custody OrderEC6-25.0%-Initial Foster CareIF6+200.0%+CapiasCA4+33.3%+Civil ViolationCI3+50.0%-Child In Need of ServicesCS2-+Special Inmigrant Juvenile StatusSI1-Juvenile SupportJS0-100.0%-Juvenile SupportJS0-100.0%-TotalTotal1.188-9.0%-11	Permanency PlanningPH16▲+6.7%+Foster Care ReviewFC12-55.6%-1Abuse and NeglectAN11-Temporary Detention OrderTD10-54.5%-1Voluntary Continuing Services and Support Agreen VA10-Non-Family Abuse Protective OrderAP8-20.0%-Emergency Custody OrderEC6-25.0%-Initial Foster CareIF6+200.0%+CapiasCA4+33.3%+Civil ViolationCI3+50.0%-Child In Need of ServicesCS2-+Special Inmigrant Juvenile StatusSI1-Juvenile SupportJS0-100.0%-Juvenile SupportJS0-100.0%-TotalTotal1.188-9.0%-11		Traffic	т			+47.1%	+8
Foster Care ReviewFC12-55.6%-1Abuse and NeglectAN11 \ominus 10-54.5%-1Temporary Detention OrderTD10 \bigcirc -54.5%-1Voluntary Continuing Services and Support Agreer VA10 \ominus -20.0%-1Non-Family Abuse Protective OrderAP8 \checkmark -20.0%-1Emergency Custody OrderEC6 \checkmark -25.0%-1Initial Foster CareIF6 \blacktriangle +200.0%+1CapiasCA4 \bigstar +100.0%+1Family Abuse - Protective OrderFP4 \bigstar +33.3%+1Civil ViolationCI3 \blacktriangle +50.0%+1Child In Need of ServicesCS2 \bigstar -+1Special Immigrant Juvenile StatusSI1 \ominus -100.0%-1Juvenile SupportJS0 \checkmark -100.0%-1OtherOT0 \checkmark -100.0%-1Total1,188 \checkmark -9.0%-11	Foster Care ReviewFC12-55.6%-1Abuse and NeglectAN11 \ominus 10-54.5%-1Temporary Detention OrderTD10 \bigcirc -54.5%-1Voluntary Continuing Services and Support Agreer VA10 \ominus -20.0%-1Non-Family Abuse Protective OrderAP8 \checkmark -20.0%-1Emergency Custody OrderEC6 \checkmark -25.0%-1Initial Foster CareIF6 \blacktriangle +200.0%+1CapiasCA4 \bigstar +100.0%+1Family Abuse - Protective OrderFP4 \bigstar +33.3%+1Civil ViolationCI3 \blacktriangle +50.0%+1Child In Need of ServicesCS2 \bigstar -+1Special Immigrant Juvenile StatusSI1 \ominus -100.0%-1Juvenile SupportJS0 \checkmark -100.0%-1OtherOT0 \checkmark -100.0%-1Total1,188 \checkmark -9.0%-11			PH				+1
Abuse and NeglectAN11Temporary Detention OrderTD10Voluntary Continuing Services and Support AgreenVA10Non-Family Abuse Protective OrderAP8Emergency Custody OrderEC6Initial Foster CareIF6CapiasCA4+100.0%Family Abuse - Protective OrderFP4Family Abuse - Protective OrderFP4+33.3%Child In Need of ServicesCS2Child In Need of ServicesCS2Special Immigrant Juvenile StatusSI1Juvenile SupportJS0Juvenile SupportJS0OtherOT0OtherOT0Total1,188-9.0%ChildTotal1,188	Abuse and NeglectAN11Temporary Detention OrderTD10Voluntary Continuing Services and Support AgreenVA10Non-Family Abuse Protective OrderAP8Emergency Custody OrderEC6Initial Foster CareIF6CapiasCA4+100.0%Family Abuse - Protective OrderFP4Family Abuse - Protective OrderFP4+33.3%Child In Need of ServicesCS2Child In Need of ServicesCS2Special Immigrant Juvenile StatusSI1Juvenile SupportJS0Juvenile SupportJS0OtherOT0OtherOT0Total1,188-9.0%ChildTotal1,188			FC		•		-15
Temporary Detention OrderTD10-54.5%-1Voluntary Continuing Services and Support Agreen VA10Non-Family Abuse Protective OrderAP8-20.0%Emergency Custody OrderEC6-25.0%Initial Foster CareIF6+200.0%+CapiasCA4+100.0%+Family Abuse - Protective OrderFP4+33.3%+Civil ViolationCI34+50.0%+Child In Need of ServicesCS2Special Immigrant Juvenile StatusSI1+EntrustmentET0-100.0%Juvenile SupportJS0-100.0%OtherOT0-100.0%-Total1,188-9.0%-11	Temporary Detention OrderTD10-54.5%-1Voluntary Continuing Services and Support Agreen VA10Non-Family Abuse Protective OrderAP8-20.0%Emergency Custody OrderEC6-25.0%Initial Foster CareIF6+200.0%+CapiasCA4+100.0%+Family Abuse - Protective OrderFP4+33.3%+Civil ViolationCI34+50.0%+Child In Need of ServicesCS2Special Immigrant Juvenile StatusSI1+EntrustmentET0-100.0%Juvenile SupportJS0-100.0%OtherOT0-100.0%-Total1,188-9.0%-11			AN		\Leftrightarrow		-
Voluntary Continuing Services and Support Agreer VA 10 ↔ Non-Family Abuse Protective Order AP 8 ✓ -20.0% ↔ Emergency Custody Order EC 6 ✓ -25.0% ↔ Initial Foster Care IF 6 ▲ +200.0% ↔ Capias CA 4 ▲ +100.0% ↔ Family Abuse - Protective Order FP 4 ▲ +33.3% ↔ Civil Violation CI 3 ▲ +50.0% ↔ Child In Need of Services CS 2 ✓ → ↔ Special Immigrant Juvenile Status SI 1 ↔ ↔ ↔ ↔ ↔ Uvenile Support JS 0 ✓ →100.0% ↔ ↔ Interefore OT 0 ✓ →100.0% ↔ Interefore OT 0 ✓ →100.0% ↔ Interminate Parental Rights TP 0 ✓ →100.0% ↔ Interminate Parental Rights TS 0 ✓	Voluntary Continuing Services and Support Agreer VA 10 ↔ Non-Family Abuse Protective Order AP 8 ✓ -20.0% ↔ Emergency Custody Order EC 6 ✓ -25.0% ↔ Initial Foster Care IF 6 ▲ +200.0% ↔ Capias CA 4 ▲ +100.0% ↔ Family Abuse - Protective Order FP 4 ▲ +33.3% ↔ Civil Violation CI 3 ▲ +50.0% ↔ Child In Need of Services CS 2 ✓ → ↔ Special Immigrant Juvenile Status SI 1 ↔ ↔ ↔ ↔ ↔ Uvenile Support JS 0 ✓ →100.0% ↔ ↔ Interefore OT 0 ✓ →100.0% ↔ Interefore OT 0 ✓ →100.0% ↔ Interminate Parental Rights TP 0 ✓ →100.0% ↔ Interminate Parental Rights TS 0 ✓					▼	-54.5%	-12
Non-Family Abuse Protective OrderAP8-20.0%Emergency Custody OrderEC6-25.0%Initial Foster CareIF6+200.0%CapiasCA4+100.0%Family Abuse - Protective OrderFP4+33.3%Civil ViolationCI34Child In Need of ServicesCS2-Terminate Parental RightsTP2-50.0%Special Immigrant Juvenile StatusSI1EntrustmentET0-100.0%Juvenile SupportJS0-100.0%OtherOT0-100.0%-Total1,188-9.0%-11	Non-Family Abuse Protective OrderAP8-20.0%Emergency Custody OrderEC6-25.0%Initial Foster CareIF6+200.0%CapiasCA4+100.0%Family Abuse - Protective OrderFP4+33.3%Civil ViolationCI34Child In Need of ServicesCS2-Terminate Parental RightsTP2-50.0%Special Immigrant Juvenile StatusSI1EntrustmentET0-100.0%Juvenile SupportJS0-100.0%OtherOT0-100.0%-Total1,188-9.0%-11			r VA		\Leftrightarrow		-
Emergency Custody OrderEC6-25.0%Initial Foster CareIF6+200.0%+CapiasCA4+100.0%+Family Abuse - Protective OrderFP4+33.3%+Family Abuse - Protective OrderFP4+33.3%+Civil ViolationCI3A+50.0%+Child In Need of ServicesCS2A-+Terminate Parental RightsTP2✓-50.0%-Special Immigrant Juvenile StatusSI1+Invenile SupportJS0✓-100.0%-OtherOT0✓-100.0%Total1,188✓-9.0%-11	Emergency Custody OrderEC6-25.0%Initial Foster CareIF6+200.0%+CapiasCA4+100.0%+Family Abuse - Protective OrderFP4+33.3%+Family Abuse - Protective OrderFP4+33.3%+Civil ViolationCI3A+50.0%+Child In Need of ServicesCS2A-+Terminate Parental RightsTP2✓-50.0%-Special Immigrant Juvenile StatusSI1+Invenile SupportJS0✓-100.0%-OtherOT0✓-100.0%Total1,188✓-9.0%-11					•	-20.0%	-2
Initial Foster CareIF6 $+200.0\%$ $+4$ CapiasCA4 $+100.0\%$ $+4$ Family Abuse - Protective OrderFP4 $+33.3\%$ $+4$ Civil ViolationCI3 $+50.0\%$ $+4$ Child In Need of ServicesCS2 $$ -4 Terminate Parental RightsTP2 -50.0% -4 Special Immigrant Juvenile StatusSI1 -6 Inversile SupportJS0 -100.0% -100.0% OtherOT0 -100.0% -100.0% Total1,188 -9.0% -11	Initial Foster CareIF6 $+200.0\%$ $+4$ CapiasCA4 $+100.0\%$ $+4$ Family Abuse - Protective OrderFP4 $+33.3\%$ $+4$ Civil ViolationCI3 $+50.0\%$ $+4$ Child In Need of ServicesCS2 $$ -4 Terminate Parental RightsTP2 -50.0% -4 Special Immigrant Juvenile StatusSI1 -6 Inversile SupportJS0 -100.0% -100.0% OtherOT0 -100.0% -100.0% Total1,188 -9.0% -11							-2
CapiasCA4+100.0%+Family Abuse - Protective OrderFP4+33.3%+Civil ViolationCI3A+50.0%+Child In Need of ServicesCS2A-+Terminate Parental RightsTP2✓-50.0%-Special Immigrant Juvenile StatusSI1+EntrustmentET0✓-100.0%Juvenile SupportJS0✓-100.0%OtherOT0✓-100.0%TotalI,188✓-9.0%-11	CapiasCA4+100.0%+Family Abuse - Protective OrderFP4+33.3%+Civil ViolationCI3A+50.0%+Child In Need of ServicesCS2A-+Terminate Parental RightsTP2✓-50.0%-Special Immigrant Juvenile StatusSI1+EntrustmentET0✓-100.0%Juvenile SupportJS0✓-100.0%OtherOT0✓-100.0%TotalI,188✓-9.0%-11							+4
Family Abuse - Protective OrderFP4+33.3%+Civil ViolationCI34+50.0%+Child In Need of ServicesCS24-+Terminate Parental RightsTP2✓-50.0%-Special Immigrant Juvenile StatusSI1EntrustmentET0✓-100.0%Juvenile SupportJS0✓-100.0%OtherOT0✓-100.0%Total1,188✓-9.0%-11	Family Abuse - Protective OrderFP4+33.3%+Civil ViolationCI34+50.0%+Child In Need of ServicesCS24-+Terminate Parental RightsTP2✓-50.0%-Special Immigrant Juvenile StatusSI1EntrustmentET0✓-100.0%Juvenile SupportJS0✓-100.0%OtherOT0✓-100.0%Total1,188✓-9.0%-11							+2
Civil ViolationCI3▲+50.0%+Child In Need of ServicesCS2▲-+Terminate Parental RightsTP2✓-50.0%-Special Immigrant Juvenile StatusSI1↔EntrustmentET0✓-100.0%-Juvenile SupportJS0✓-100.0%-OtherOT0✓-100.0%-Total1,188✓-9.0%-11	Civil ViolationCI3▲+50.0%+Child In Need of ServicesCS2▲-+Terminate Parental RightsTP2✓-50.0%-Special Immigrant Juvenile StatusSI1↔EntrustmentET0✓-100.0%-Juvenile SupportJS0✓-100.0%-OtherOT0✓-100.0%-Total1,188✓-9.0%-11				-			+1
Child In Need of ServicesCS2A-+Terminate Parental RightsTP2<	Child In Need of ServicesCS2A-+Terminate Parental RightsTP2<							+1
Terminate Parental Rights TP 2 -50.0% - Special Immigrant Juvenile Status SI 1 - <td>Terminate Parental Rights TP 2 -50.0% - Special Immigrant Juvenile Status SI 1 -<td></td><td></td><td></td><td></td><td></td><td></td><td>+2</td></td>	Terminate Parental Rights TP 2 -50.0% - Special Immigrant Juvenile Status SI 1 - <td></td> <td></td> <td></td> <td></td> <td></td> <td></td> <td>+2</td>							+2
Special Immigrant Juvenile Status SI 1 ↔ Entrustment ET 0 ▼ -100.0% → Juvenile Support JS 0 ▼ -100.0% → Other OT 0 ▼ -100.0% → Relief of Custody CR 0 ▼ -100.0% → Total 1,188 ▼ -9.0% -11	Special Immigrant Juvenile Status SI 1 ↔ Entrustment ET 0 ▼ -100.0% → Juvenile Support JS 0 ▼ -100.0% → Other OT 0 ▼ -100.0% → Relief of Custody CR 0 ▼ -100.0% → Total 1,188 ▼ -9.0% -11						-50.0%	-2
Entrustment ET 0 V -100.0% - Juvenile Support JS 0 V -100.0% - Other OT 0 V -100.0% - Relief of Custody CR 0 V -100.0% - Total 1,188 V -9.0% -11	Entrustment ET 0 V -100.0% - Juvenile Support JS 0 V -100.0% - Other OT 0 V -100.0% - Relief of Custody CR 0 V -100.0% - Total 1,188 V -9.0% -11		5		1	•	00.070	-
Juvenile Support JS O -100.0% - Other OT O ~100.0% - Relief of Custody CR O ✓ -100.0% - Total 1,188 ✓ -9.0% -11	Juvenile Support JS O -100.0% - Other OT O ~100.0% - Relief of Custody CR O ✓ -100.0% - Total 1,188 ✓ -9.0% -11					•	-100.0%	-3
Other OT O -100.0% - Relief of Custody CR O V -100.0% - Total 1,188 V -9.0% -11	Other OT O -100.0% - Relief of Custody CR O V -100.0% - Total 1,188 V -9.0% -11							-1
Relief of Custody CR O ▼ -100.0% - Total 1,188 ▼ -9.0% -11	Relief of Custody CR O ▼ -100.0% - Total 1,188 ▼ -9.0% -11				-	•		-3
Total 1,188 -9.0% -11	Total 1,188 -9.0% -11				0	· · · · · · · · · · · · · · · · · · ·		-1
					U			-118
	2,190 A 0.5% +1					A		+14

* Compared to same time period as previous year

** Case Type Categories are defined in the 2017 Virginia Judicial Workload Assessment

The data reported reflect the case management system. The case types reported may not necessitate judicial involvement.

4/14/2025 10:38:44AM

Hampton District: 8 FIPS: 650

January 2025 thru March 2025 Dispositions (Compared to January 2024 thru March 2024)

Hampton District: 8 FIPS: 650

Dispositions by Major Case Category**				
Category	Summary	Change	% Change	Absolute Change
Adult Criminal	880		+13.0%	+101
Child Dependency	57	•	-21.9%	-16
Child in Need of Services/Supervision	43		+13.2%	+5
Custody and Visitation	662		-22.3%	-190
Delinquency	263		+57.5%	+96
Juvenile Miscellaneous	44	▼	+7.3%	+3
New to Workload Study	4		+33.3%	+1
Other	352	•	-8.1%	-31
Protective Orders	118		-13.2%	-18
Support	350	▼	+18.6%	+55
Traffic	25		+47.1%	+8
GRAND TOTAL	2,798		0.5%	+14

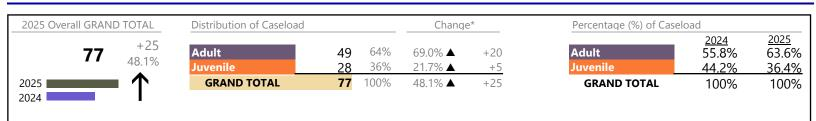
* Compared to same time period as previous year

The data reported reflect the case management system. The case types reported may not necessitate judicial involvement.

January 2025 thru March 2025 Dispositions (Compared to January 2024 thru March 2024)

Charles City

District: 9 FIPS: 036



Dispositions by Division & Code

ivil Support lisdemeanor how Cause apias tther amily Abuse - Protective Order	Code VS CM SC CA OT FP	Summary 14 14 7 5 5 5	Change	% Change +133.3% +100.0% +133.3% +66.7% -16.7%	Absolute Change +8 +7 +4 +2
lisdemeanor how Cause apias ther amily Abuse - Protective Order	CM SC CA OT			+100.0% +133.3% +66.7%	+7+4
lisdemeanor how Cause apias ther amily Abuse - Protective Order	SC CA OT	14 7 5 5		+133.3% +66.7%	+4
apias ther amily Abuse - Protective Order	CA OT	7 5 5		+66.7%	
ther amily Abuse - Protective Order	ОТ	5	▲ ▼		+2
amily Abuse - Protective Order		5	•	-16.7%	1
	FP	2			- 1
alany		2	A	+100.0%	+1
elony	CF	2	A	+100.0%	+1
ond Forfeiture	BF	0	▼	-100.0%	-1
lotion - Protective Order	MP	0		-100.0%	-1
Total		49		69.0%	+20
ustody Visitation	CV	24		+20.0%	+4
lisdemeanor	DM	3	A	-	+3
raffic	Т	1		-	+1
how Cause	SC	0	•	-100.0%	-2
ruancy	TR	0		-100.0%	-1
Total		28		21.7%	+5
GRAND TOTAL		77		48.1%	+25
1 1 1	Total	BF otion - Protective Order MP Total Total ustody Visitation CV isdemeanor DM affic T now Cause SC uancy TR Total Total	BF0otion - Protective OrderMP0Total49ustody VisitationCV24isdemeanorDM3afficT1now CauseSC0uancyTR0Total28	BF 0 ▼ otion - Protective Order MP 0 ▼ Total 49 ▲ istody Visitation CV 24 ▲ isdemeanor DM 3 ▲ affic T 1 ▲ now Cause SC 0 ▼ uancy TR 0 ▼	And ForfeitureBF0 \checkmark -100.0%otion - Protective OrderMP0 \checkmark -100.0%Total49 \blacktriangle 69.0%ustody VisitationCV24 \blacktriangle +20.0%isdemeanorDM3 \checkmark afficT1 \blacktriangle now CauseSC0 \checkmark -100.0%uancyTR0 \checkmark -100.0%

Dispositions by Major Case Category**

Category	Summary	Change	% Change	Absolute Change
Adult Criminal	26		+136.4%	+15
Child in Need of Services/Supervision	0	•	-100.0%	-1
Custody and Visitation	24	A	+20.0%	+4
Delinquency	3	A	+50.0%	+1
Other	5	•	-16.7%	-1
Protective Orders	2	\Leftrightarrow		0
Support	16	A	+60.0%	+6
Traffic	1	A	-	+1
GRAND TOTAL	77	A	48.1%	+25

* Compared to same time period as previous year

** Case Type Categories are defined in the 2017 Virginia Judicial Workload Assessment

The data reported reflect the case management system. The case types reported may not necessitate judicial involvement.

January 2025 thru March 2025 Dispositions (Compared to January 2024 thru March 2024)



Dispositions by Division & Code

Division	Case Type Description	Code	Summary	Change	% Change	Absolute Change
Adult	Misdemeanor	СМ	59	•	-35.2%	-32
Auun	Other	ОТ	52	•	-14.8%	-9
	Show Cause	SC	49		+11.4%	+5
	Civil Support	VS	35	▼	-7.9%	-3
	Family Abuse - Protective Order	FP	23	•	-17.9%	-5
	Felony	CF	18		+63.6%	+7
	Capias	CA	6	▼	-14.3%	-1
	Remand Support	RS	5	A	+25.0%	+1
	Motion - Protective Order	MP	3	▼	-62.5%	-5
	Restricted License for Non-Support	SL	2		-	+2
	Bond Forfeiture	BF	1	▲	-	+1
	Violation of Protective Order	PV	1	▼	-87.5%	-7
	Non-Family Abuse Protective Order	AP	0	•	-100.0%	-4
	Total		254	•	-16.4%	-50
Juvenile	Custody Visitation	CV	151		+6.3%	+9
Javenne	Misdemeanor	DM	17	•	-41.4%	-12
	Traffic	Т	9	•	-18.2%	-2
	Remand Custody	RC	8	\Leftrightarrow		-
	Remand Visitation	RV	7	•	-12.5%	-1
	Paternity	PT	5	A	-	+5
	Status	ST	5	•	-44.4%	-4
	Motion - Protective Order	MP	4	\Leftrightarrow		-
	Non-Family Abuse Protective Order	AP	4	A	-	+4
	Permanency Planning	PH	4	A	+300.0%	+3
	Show Cause	SC	2	A	-	+2
	Temporary Detention Order	TD	2	•	-66.7%	-4
	Abuse and Neglect	AN	1	\Leftrightarrow		-
	Child In Need of Services	CS	1	•	-75.0%	-3
	Foster Care Review	FC	1	▼	-50.0%	-1
	Initial Foster Care	IF	1	\Leftrightarrow		-
	Truancy	TR	1		-	+1
	Felony	DF	0	•	-100.0%	-1
	Other	ОТ	0		-100.0%	-2
	Voluntary Continuing Services and Suppo	ort Agreen VA	0	▼	-100.0%	-1
	Total		223	•	-3.0%	-7
	GRAND TOTAL		477	•	-10.7%	-57

Dispositions by Major Case Category**

Category	Summary	Change	% Change	Absolute Change
Adult Criminal	121		-19.9%	-30
Child Dependency	7		+16.7%	+1
Child in Need of Services/Supervision	2		-50.0%	-2
Custody and Visitation	156		+9.9%	+14
Delinquency	19		-36.7%	-11
Juvenile Miscellaneous	5	▼	-44.4%	-4
Other	74	•	-16.9%	-15

* Compared to same time period as previous year

** Case Type Categories are defined in the 2017 Virginia Judicial Workload Assessment

The data reported reflect the case management system. The case types reported may not necessitate judicial involvement.

4/14/2025 10:38:44AM

Source: SCV-SQL-Information

Gloucester

District: 9 FIPS: 073

CPSS - JCMS CASELOAD STATISTICS OF THE JUVENILE & DOM January 2025 thru March 2025 Dispositions (Compared to January	2025 Dispositions (Compared to January 2024 thru March 2024)		loucester 9 FIPS: 073	
Protective Orders	34		-22.7%	-10
Support	50		+4.2%	+2
Traffic	9	▼	-18.2%	-2
GRAND TOTAL	477	•	-10.7%	-57

* Compared to same time period as previous year


** Case Type Categories are defined in the 2017 Virginia Judicial Workload Assessment

The data reported reflect the case management system. The case types reported may not necessitate judicial involvement.

January 2025 thru March 2025 Dispositions (Compared to January 2024 thru March 2024)



District: 9 FIPS: 097



Dispositions by Division & Code

Division	Case Type Description	Code	Summary	Change	% Change	Absolute Change
Adult	Misdemeanor	CM	34		+385.7%	+27
Auun	Civil Support	VS	8	•	-20.0%	-2
	Other	ОТ	8	▼	-42.9%	-6
	Family Abuse - Protective Order	FP	4	▼	-33.3%	-2
	Felony	CF	4	A	+300.0%	+3
	Show Cause	SC	4	▼	-20.0%	-1
	Violation of Protective Order	PV	2		-	+2
	Capias	CA	1	A	-	+1
	Protective Order	PC	1	A	-	+1
	Motion - Protective Order	MP	0	▼	-100.0%	-1
	Total		66	A	50.0%	+22
Juvenile	Custody Visitation	CV	27	•	-35.7%	-15
Juvenne	Permanency Planning	PH	9	A	-	+9
	Traffic	Т	9	A	+350.0%	+7
	Misdemeanor	DM	6	▼	-14.3%	-1
	Abuse and Neglect	AN	2	•	-50.0%	-2
	Remand Custody	RC	2		-	+2
	Remand Visitation	RV	2	A	-	+2
	Terminate Parental Rights	TP	2	A	-	+2
	Child In Need of Services	CS	1		-	+1
	Felony	DF	1		-	+1
	Foster Care Review	FC	1	▼	-75.0%	-3
	Initial Foster Care	IF	1		-	+1
	Non-Family Abuse Protective Order	AP	1	▼	-50.0%	-1
	Paternity	PT	1	\Leftrightarrow		-
	Show Cause	SC	1		-	+1
	Truancy	TR	1		-	+1
	Other	ОТ	0	•	-100.0%	-2
	Total		67		4.7%	+3
	GRAND TOTAL		133		23.1%	+25

Dispositions by Major Case Category**

Category	Summary	Change	% Change	Absolute Change
Adult Criminal	46		+283.3%	+34
Child Dependency	15	A	+87.5%	+7
Child in Need of Services/Supervision	2		-	+2
Custody and Visitation	28	▼	-34.9%	-15
Delinquency	8		+14.3%	+1
Other	12	A	-25.0%	-4
Protective Orders	5	▼	-44.4%	-4
Support	8	▼	-27.3%	-3
Traffic	9		+350.0%	+7
GRAND TOTAL	133	A	23.1%	+25

* Compared to same time period as previous year

** Case Type Categories are defined in the 2017 Virginia Judicial Workload Assessment

The data reported reflect the case management system. The case types reported may not necessitate judicial involvement.

January 2025 thru March 2025 Dispositions (Compared to January 2024 thru March 2024)



Dispositions by Division & Code

Division	Case Type Description	Code	Summary	Change	% Change	Absolute Change
Adult	Misdemeanor	CM	29	▼	-37.0%	-17
Auun	Civil Support	VS	28	▼	-15.2%	-5
	Other	ОТ	21	•	-48.8%	-20
	Show Cause	SC	21		+31.3%	+5
	Family Abuse - Protective Order	FP	15	•	-28.6%	-6
	Felony	CF	13	•	-18.8%	-3
	Capias	CA	8		+100.0%	+4
	Non-Family Abuse Protective Order	AP	1		-	+1
	Motion - Protective Order	MP	0	▼	-100.0%	-1
	Remand Support	RS	0	▼	-100.0%	-3
	Violation of Protective Order	PV	0		-100.0%	-4
	Total		136	•	-26.5%	-49
Juvenile	Custody Visitation	CV	75	•	-7.4%	-6
Juvenne	Misdemeanor	DM	12	•	-47.8%	-11
	Felony	DF	5		+400.0%	+4
	Traffic	Т	4	•	-55.6%	-5
	Foster Care Review	FC	3	•	-25.0%	-1
	Abuse and Neglect	AN	2		-	+2
	Special Immigrant Juvenile Status	SI	2		-	+2
	Child In Need of Services	CS	1	•	-50.0%	-1
	Status	ST	1	A	-	+1
	Truancy	TR	1	•	-66.7%	-2
	Paternity	PT	0	•	-100.0%	-5
	Remand Custody	RC	0	•	-100.0%	-2
	Remand Visitation	RV	0	•	-100.0%	-2
	Terminate Parental Rights	ТР	0	•	-100.0%	-6
	Total		106	•	-23.2%	-32
	GRAND TOTAL		242	•	-25.1%	-81

Dispositions by Major Case Category**

Category	Summary	Change	% Change	Absolute Change
Adult Criminal	59	•	-27.2%	-22
Child Dependency	5	A	-50.0%	-5
Child in Need of Services/Supervision	2	▼	-60.0%	-3
Custody and Visitation	75	•	-12.8%	-11
Delinquency	17	A	-29.2%	-7
Juvenile Miscellaneous	1	A	-	+1
New to Workload Study	2		-	+2
Other	21	▼	-56.3%	-27
Protective Orders	16	A	-27.3%	-6
Support	40	A	+5.3%	+2
Traffic	4	•	-55.6%	-5
GRAND TOTAL	242	▼	-25.1%	-81

* Compared to same time period as previous year

** Case Type Categories are defined in the 2017 Virginia Judicial Workload Assessment

The data reported reflect the case management system. The case types reported may not necessitate judicial involvement.

January 2025 thru March 2025 Dispositions (Compared to January 2024 thru March 2024)



Dispositions by Division & Code

Division	Case Type Description	Code	Summary	Change	% Change	Absolute Change
Adult	Misdemeanor	СМ	19		+111.1%	+10
Auun	Show Cause	SC	10		+42.9%	+3
	Civil Support	VS	7	\Leftrightarrow		-
	Other	ОТ	6	\Leftrightarrow		-
	Felony	CF	4		+300.0%	+3
	Family Abuse - Protective Order	FP	2	•	-33.3%	-1
	Capias	CA	1	▼	-50.0%	-1
	Motion - Protective Order	MP	0	•	-100.0%	-1
	Restricted License for Non-Support	SL	0	•	-100.0%	-1
	Total		49		32.4%	+12
Juvenile	Custody Visitation	CV	5	▼	-88.6%	-39
Juvenne	Misdemeanor	DM	4	▼	-50.0%	-4
	Traffic	Т	3	•	-66.7%	-6
	Foster Care Review	FC	2		+100.0%	+1
	Felony	DF	1	▼	-50.0%	-1
	Initial Foster Care	IF	1	\Leftrightarrow		-
	Show Cause	SC	1	•	-50.0%	-1
	Status	ST	1	▼	-80.0%	-4
	Abuse and Neglect	AN	0	•	-100.0%	-6
	Permanency Planning	PH	0	•	-100.0%	-1
	Truancy	TR	0	•	-100.0%	-2
	Total		18	•	-77.8%	-63
	GRAND TOTAL		67	•	-43.2%	-51

Dispositions by Major Case Category**

Category	Summary	Change	% Change	Absolute Change
Adult Criminal	31		+72.2%	+13
Child Dependency	3	•	-66.7%	-6
Child in Need of Services/Supervision	0	▼	-100.0%	-2
Custody and Visitation	5	▼	-88.6%	-39
Delinquency	6	•	-50.0%	-6
Juvenile Miscellaneous	1	▼	-80.0%	-4
Other	6	\Leftrightarrow		0
Protective Orders	2	•	-50.0%	-2
Support	10	A	+11.1%	+ 1
Traffic	3	▼	-66.7%	-6
GRAND TOTAL	67	•	-43.2%	-51

* Compared to same time period as previous year

** Case Type Categories are defined in the 2017 Virginia Judicial Workload Assessment

The data reported reflect the case management system. The case types reported may not necessitate judicial involvement.

4/14/2025 10:38:44AM

Mathews


FIPS: 115

District: 9

January 2025 thru March 2025 Dispositions (Compared to January 2024 thru March 2024)



District: 9 FIPS: 119



Dispositions by Division & Code

Division	Case Type Description	Code	Summary	Change	% Change	Absolute Change
Adult	Civil Support	VS	19		+90.0%	+9
Adult	Misdemeanor	CM	17		+21.4%	+3
	Show Cause	SC	16			-
	Other	ОТ	10	▼	-44.4%	-8
	Capias	CA	8		+33.3%	+2
	Family Abuse - Protective Order	FP	7	\Leftrightarrow		-
	Felony	CF	4	▼	-50.0%	-4
	Motion - Protective Order	MP	4		-	+4
	Violation of Protective Order	PV	2	A	+100.0%	+1
	Remand Support	RS	1	\Leftrightarrow		-
	Total		88		8.6%	+7
Juvenile	Custody Visitation	CV	69		+245.0%	+49
Juvenne	Traffic	Т	11		+1,000.0%	+10
	Status	ST	7		+250.0%	+5
	Motion - Protective Order	MP	5		+400.0%	+4
	Remand Custody	RC	4		+300.0%	+3
	Misdemeanor	DM	3	•	-70.0%	-7
	Felony	DF	1	•	-66.7%	-2
	Other	ОТ	1		-	+1
	Paternity	PT	1	▼	-50.0%	-1
	Show Cause	SC	1	•	-50.0%	-1
	Truancy	TR	1		-	+1
	Civil Violation	CI	0	•	-100.0%	-1
	Foster Care Review	FC	0		-100.0%	-2
	Initial Foster Care	IF	0	•	-100.0%	-4
	Remand Visitation	RV	0	•	-100.0%	-2
	Total		104		103.9%	+53
	GRAND TOTAL		192		45.5%	+60

Dispositions by Major Case Category**

Category	Summary	Change	% Change	Absolute Change
Adult Criminal	38		-5.0%	-2
Child Dependency	0	•	-100.0%	-6
Child in Need of Services/Supervision	1		-	+1
Custody and Visitation	70		+218.2%	+48
Delinquency	5	•	-66.7%	-10
Juvenile Miscellaneous	7		+250.0%	+5
New to Workload Study	0	▼	-100.0%	-1
Other	16		-27.3%	-6
Protective Orders	16		+100.0%	+8
Support	28		+86.7%	+13
Traffic	11	A	+1,000.0%	+10
GRAND TOTAL	192		45.5%	+60

* Compared to same time period as previous year

** Case Type Categories are defined in the 2017 Virginia Judicial Workload Assessment

The data reported reflect the case management system. The case types reported may not necessitate judicial involvement.

January 2025 thru March 2025 Dispositions (Compared to January 2024 thru March 2024)



Dispositions by Division & Code

Division	Case Type Description	Code	Summary	Change	% Change	Absolute Change
Adult	Show Cause	SC	34		+54.5%	+12
Auun	Other	ОТ	23		+53.3%	+8
	Misdemeanor	CM	22	▼	-26.7%	-8
	Family Abuse - Protective Order	FP	17		+88.9%	+8
	Civil Support	VS	16	▼	-56.8%	-21
	Capias	CA	7		-	+7
	Felony	CF	7	▼	-50.0%	-7
	Motion - Protective Order	MP	2		+100.0%	+1
	Remand Support	RS	1	\Leftrightarrow		-
	Non-Family Abuse Protective Order	AP	0	▼	-100.0%	-1
	Violation of Protective Order	PV	0	▼	-100.0%	-1
	Total		129	•	-1.5%	-2
Juvenile	Custody Visitation	CV	74	▼	-14.9%	-13
Juvenne	Misdemeanor	DM	22	A	+15.8%	+3
	Felony	DF	9		+28.6%	+2
	Remand Custody	RC	3		-	+3
	Child In Need of Services	CS	2	A	-	+2
	Remand Visitation	RV	2		-	+2
	Status	ST	2		-	+2
	Terminate Parental Rights	TP	2	A	-	+2
	Abuse and Neglect	AN	1	▼	-50.0%	-1
	Initial Foster Care	IF	1	A	-	+1
	Non-Family Abuse Protective Order	AP	1	▼	-50.0%	-1
	Permanency Planning	PH	1	\Leftrightarrow		-
	Traffic	Т	1	▼	-90.0%	-9
	Paternity	PT	0	▼	-100.0%	-6
	Relief of Custody	CR	0	▼	-100.0%	-2
	Show Cause	SC	0	▼	-100.0%	-1
	Temporary Detention Order	TD	0		-100.0%	-1
	Total		121	•	-12.3%	-17
	GRAND TOTAL		250	•	-7.1%	-19

Dispositions by Major Case Category**

Summary	Change	% Change	Absolute Change
43		-17.3%	-9
5			0
2	A	-	+2
74	•	-20.4%	-19
31	▼	+14.8%	+4
2	A	-	+2
29		+70.6%	+12
20	A	+53.8%	+7
43	A	-17.3%	-9
1	▼	-90.0%	-9
250	•	-7.1%	-19
	43 5 2 74 31 2 29 20 43 1	43 ▲ 5 ▲ 2 ▲ 74 ▼ 31 ▼ 2 ▲ 29 ▲ 20 ▲ 43 ▲ 1 ▼	$\begin{array}{c c c c c c c c c c c c c c c c c c c $

* Compared to same time period as previous year

** Case Type Categories are defined in the 2017 Virginia Judicial Workload Assessment

The data reported reflect the case management system. The case types reported may not necessitate judicial involvement.

4/14/2025 10:38:44AM

FIPS: 127

District: 9

* Compared to same time period as previous year

** Case Type Categories are defined in the 2017 Virginia Judicial Workload Assessment

The data reported reflect the case management system. The case types reported may not necessitate judicial involvement.

January 2025 thru March 2025 Dispositions (Compared to January 2024 thru March 2024)



Dispositions by Division & Code

Division	Case Type Description	Code	Summary	Change	% Change	Absolute Change
Adult	Other	ОТ	118		+45.7%	+37
Addit	Show Cause	SC	114		+3.6%	+4
	Misdemeanor	CM	103	•	-33.5%	-52
	Capias	CA	60		+62.2%	+23
	Civil Support	VS	51	•	-29.2%	-21
	Felony	CF	51	•	-42.7%	-38
	Family Abuse - Protective Order	FP	31		+10.7%	+3
	Remand Support	RS	13	A	+62.5%	+5
	Motion - Protective Order	MP	8	A	+33.3%	+2
	Bond Forfeiture	BF	3	▲	-	+3
	Non-Family Abuse Protective Order	AP	1	▲	-	+1
	Restricted License for Non-Support	SL	1	_	-	+1
	Violation of Protective Order	PV	0		-100.0%	-5
	Total		554		-6.3%	-37
Juvenile	Custody Visitation Misdemeanor	CV DM	190	•	-17.7% -10.9%	-41 -7
	Show Cause		57		-10.9% +4.5%	-7 +1
		SC RC	23	A	+4.5% +46.7%	+1+7
	Remand Custody	RV	22 22		+46.7%	
	Remand Visitation	TR	22	_	+37.5%	+6 +7
	Truancy	DF		A	+46.7% +30.8%	+7+4
	Felony Traffic	T	17 13		+30.8% +85.7%	+4 +6
	Status	ST	13	\Leftrightarrow	+03.770	τu
	Special Immigrant Juvenile Status	SI	8		+14.3%	-+1
	Capias	CA	8 6		+ 14.370	+1+6
	Abuse and Neglect	AN	4		_	+0 +4
	Foster Care Review	FC	4	•	-33.3%	-2
	Temporary Detention Order	TD	4	•	-20.0%	-2
	Civil Violation	CI	3		-20.070	+3
	Entrustment	ET	3		_	+3+2
	Initial Foster Care	IF	2			+2
	Motion - Protective Order	MP	2	•	-50.0%	+2
	Family Abuse - Protective Order	FP	2			+1
	Permanency Planning	PH	1	•	-85.7%	-6
	Emergency Custody Order	EC	0	•	-100.0%	-0
	Non-Family Abuse Protective Order	AP	0	•	-100.0%	-2
	Other	OT	0	•	-100.0%	-3
	Paternity	PT	0	• •	-100.0%	-5
	Terminate Parental Rights	TP	0		-100.0%	-4
	Violation of Protective Order	PV	0	• •	-100.0%	-1
	Voluntary Continuing Services and Support		0	• •	-100.0%	-1
	Total		415	• •	-6.7%	-30
	GRAND TOTAL		969	•	-6.5%	-67

* Compared to same time period as previous year

** Case Type Categories are defined in the 2017 Virginia Judicial Workload Assessment

The data reported reflect the case management system. The case types reported may not necessitate judicial involvement.

4/14/2025 10:38:44AM

Williamsburg District: 9 FIPS: 830

January 2025 thru March 2025 Dispositions (Compared to January 2024 thru March 2024)

Williamsburg

District 9 FIPS: 830

Sundary Lots that March Lots Dispositions (compared to Sandary 2024 that March 2024)				ict: 9 FIPS: 830
Dispositions by Major Case Category**				
Category	Summary	Change	% Change	Absolute Change
Adult Criminal	302		-19.7%	-74
Child Dependency	13		-27.8%	-5
Child in Need of Services/Supervision	22		+46.7%	+7
Custody and Visitation	190	▼	-19.5%	-46
Delinquency	103	A	+3.0%	+3
Juvenile Miscellaneous	12	\Leftrightarrow		0
New to Workload Study	11		+57.1%	+4
Other	179	A	+37.7%	+49
Protective Orders	43			0
Support	81		-12.0%	-11
Traffic	13		+85.7%	+6
GRAND TOTAL	969	▼	-6.5%	-67

* Compared to same time period as previous year

** Case Type Categories are defined in the 2017 Virginia Judicial Workload Assessment

The data reported reflect the case management system. The case types reported may not necessitate judicial involvement.

January 2025 thru March 2025 Dispositions (Compared to January 2024 thru March 2024)



Dispositions by Division & Code

Division	Case Turne Description	Code	6	Characteristic and the second s	0/ 61	
	Case Type Description		Summary	Change	% Change	Absolute Change
Adult	Misdemeanor Other	CM	149	A	+14.6%	+19
		OT	80	V	+35.6% -18.2%	+2
	Civil Support	VS	72	.		-16
	Show Cause	SC	71	•	-38.3%	-44
	Felony	CF	51	_	+6.3%	+3
	Family Abuse - Protective Order	FP	35	•	-2.8%	
	Remand Support	RS	23		+91.7%	+1
	Capias	CA	19		-34.5%	-1(
	Motion - Protective Order	MP	13		+44.4%	+4
	Restricted License for Non-Support	SL	1	\leftrightarrow	100.00/	
	Non-Family Abuse Protective Order	AP	0		-100.0%	-{
	Total		514	•	-3.9%	-21
uvenile	Custody Visitation	CV	262		+13.4%	+31
	Misdemeanor	DM	54	•	-3.6%	-2
	Traffic	Т	47		+135.0%	+27
	Remand Custody	RC	41		+241.7%	+29
	Remand Visitation	RV	37		+208.3%	+25
	Felony	DF	33		+65.0%	+13
	Permanency Planning	PH	8		+100.0%	+2
	Abuse and Neglect	AN	4	•	-42.9%	-3
	Family Abuse - Protective Order	FP	4		-	+2
	Show Cause	SC	4	▼	-20.0%	- ^
	Child at Risk	RI	3		-	+3
	Civil Violation	CI	2		-	+2
	Foster Care Review	FC	2	▼	-33.3%	- 1
	Motion - Protective Order	MP	2		-	+2
	Other	ОТ	2	▼	-75.0%	- (
	Paternity	PT	2	•	-50.0%	-2
	Status	ST	2	\Leftrightarrow		
	Truancy	TR	2	▼	-71.4%	-!
	Capias	CA	1	\leftrightarrow		
	Child In Need of Services	CS	1	\leftrightarrow		
	Mental Commitment	MC	1	A	-	+
	Non-Family Abuse Protective Order	AP	1	•	-85.7%	-(
	Special Immigrant Juvenile Status	SI	1	A	-	+ '
	Voluntary Continuing Services and Suppor	rt Agreen VA	1	\Leftrightarrow		
	Emergency Custody Order	EC	0	▼	-100.0%	-2
	Initial Foster Care	IF	0	•	-100.0%	-3
	Terminate Parental Rights	ТР	Ő	•	-100.0%	-4
	Total		517		26.1%	+107
	GRAND TOTAL		1,031		9.1%	+86

Dispositions by Major Case Category**

Category	Summary	Change	% Change	Absolute Change
Adult Criminal	256	•	-6.2%	-17
Child Dependency	18		-18.2%	-4
Child in Need of Services/Supervision	3	•	-62.5%	-5

* Compared to same time period as previous year

** Case Type Categories are defined in the 2017 Virginia Judicial Workload Assessment

The data reported reflect the case management system. The case types reported may not necessitate judicial involvement.

4/14/2025 10:38:44AM

York

January 2025 thru March 2025 Dispositions (Compared to January 2024 thru March 2024)

York District: 9 FIPS: 199

Custody and Visitation	264	▼	+12.3%	+29
Delinquency	92	A	+12.2%	+10
Juvenile Miscellaneous	2	\Leftrightarrow		0
New to Workload Study	3		-	+3
Other	184	A	+75.2%	+79
Protective Orders	55	A	-8.3%	-5
Support	107		-22.5%	-31
Traffic	47		+135.0%	+27
GRAND TOTAL	1,031	A	9.1%	+86

* Compared to same time period as previous year

** Case Type Categories are defined in the 2017 Virginia Judicial Workload Assessment

The data reported reflect the case management system. The case types reported may not necessitate judicial involvement.

January 2025 thru March 2025 Dispositions (Compared to January 2024 thru March 2024)



Dispositions by Division & Code

Division	Case Type Description	Code	Summary	Change	% Change	Absolute Change
Adult	Show Cause	SC	31		+29.2%	+7
Adult	Misdemeanor	CM	26	•	-29.7%	-11
	Other	ОТ	26	▼	+23.8%	+5
	Civil Support	VS	22	▼	-31.3%	-10
	Family Abuse - Protective Order	FP	13		+44.4%	+4
	Capias	CA	9	•	-18.2%	-2
	Felony	CF	6	T	-45.5%	-5
	Non-Family Abuse Protective Order	AP	2		+100.0%	+1
	Violation of Protective Order	PV	2		+100.0%	+1
	Motion - Protective Order	MP	0	V	-100.0%	-7
	Remand Support	RS	0	•	-100.0%	-1
	Total		137	•	-11.6%	-18
Juvenile	Custody Visitation	CV	68	•	-19.0%	-16
Juvenne	Traffic	Т	13		+85.7%	+6
	Truancy	TR	8	•	-20.0%	-2
	Misdemeanor	DM	5	•	-80.0%	-20
	Abuse and Neglect	AN	3		+200.0%	+2
	Permanency Planning	PH	3	•	-25.0%	-1
	Foster Care Review	FC	2		-	+2
	Paternity	PT	2	\Leftrightarrow		-
	Relief of Custody	CR	2	\leftrightarrow		-
	Remand Custody	RC	2	•	-50.0%	-2
	Remand Visitation	RV	2	•	-50.0%	-2
	Status	ST	2		-77.8%	-7
	Child In Need of Services	CS	1	\leftrightarrow		-
	Entrustment	ET	1		-	+1
	Initial Foster Care	IF	1		-50.0%	-1
	Temporary Detention Order	TD	1		-	+1
	Voluntary Continuing Services and Suppo	-	1		-	+1
	Felony	DF	0	•	-100.0%	-3
	Non-Family Abuse Protective Order	AP	0	•	-100.0%	-3
	Terminate Parental Rights	ТР	0		-100.0%	-3
	Total		117	•	-28.7%	-47
	GRAND TOTAL		254	•	-20.4%	-65

Dispositions by Major Case Category**

Category	Summary	Change	% Change	Absolute Change
Adult Criminal	57	•	-25.0%	-19
Child Dependency	13		+8.3%	+1
Child in Need of Services/Supervision	9	•	-18.2%	-2
Custody and Visitation	70	•	-18.6%	-16
Delinquency	5	•	-82.1%	-23
Juvenile Miscellaneous	2	•	-77.8%	-7
Other	31		+3.3%	+ 1
Protective Orders	15	•	-25.0%	-5
Support	39	A	-2.5%	-1

* Compared to same time period as previous year

** Case Type Categories are defined in the 2017 Virginia Judicial Workload Assessment

The data reported reflect the case management system. The case types reported may not necessitate judicial involvement.

4/14/2025 10:38:44AM

Appomattox

FIPS: 011

District: 10

January 2025 thru March 2025 Dispositions (Compared to January 2024 thru March 2024)

Appomattox

District: 10 FIPS: 011

Traffic	13		+85.7%	+6
GRAND TOTAL	254	•	-20.4%	-65

* Compared to same time period as previous year

** Case Type Categories are defined in the 2017 Virginia Judicial Workload Assessment

The data reported reflect the case management system. The case types reported may not necessitate judicial involvement.

January 2025 thru March 2025 Dispositions (Compared to January 2024 thru March 2024)



Dispositions by Division & Code

	GRAND TOTAL		205	•	-8.5%	-19
	Total		93	▼	-4.1%	-4
	Show Cause	SC	0	•	-100.0%	-2
	Other	ОТ	0	•	-100.0%	-1
	Child In Need of Services	CS	0	•	-100.0%	- "
	Initial Foster Care	IF	1	•	-50.0%	-
	Foster Care Review	FC	1	•	-50.0%	-
	Felony	DF	1	•	-50.0%	-
	Temporary Detention Order	TD	2	\Leftrightarrow		
	Abuse and Neglect	AN	2		+100.0%	+
	Permanency Planning	PH	3	Å		+
	Traffic	Т	5	-	-61.5%	-
	Truancy	TR	6		+200.0%	+
Juvenile	Custody Visitation Misdemeanor	DM	65 7	\Leftrightarrow	+4.0%	+
-		CV		•	+4.8%	-1
	Non-Family Abuse Protective Order Total	AP	112		-66.7% -11.8%	-1
	Felony	CF	2		-77.8%	-
	Motion - Protective Order	MP	3		+50.0%	+
	Capias	CA	4	A	+33.3%	+
	Family Abuse - Protective Order	FP	13		+8.3%	+
	Misdemeanor	CM	16		-33.3%	-
	Other	ОТ	17	•	-39.3%	-1
Addit	Civil Support	VS	20	•	-20.0%	-
Adult	Show Cause	SC	36		+71.4%	+1
Division	Case Type Description	Code	Summary	Change	% Change	Absolute Chang

Dispositions by Major Case Category**

Category	Summary	Change	% Change	Absolute Change
Adult Criminal	40		-7.0%	-3
Child Dependency	7		+40.0%	+2
Child in Need of Services/Supervision	6	\leftrightarrow	+20.0%	+1
Custody and Visitation	65		+4.8%	+3
Delinquency	8	•	-11.1%	-1
Other	19	▼	-38.7%	-12
Protective Orders	17	▼		0
Support	38		-2.6%	-1
Traffic	5	▼	-61.5%	-8
GRAND TOTAL	205	•	-8.5%	-19

* Compared to same time period as previous year

** Case Type Categories are defined in the 2017 Virginia Judicial Workload Assessment

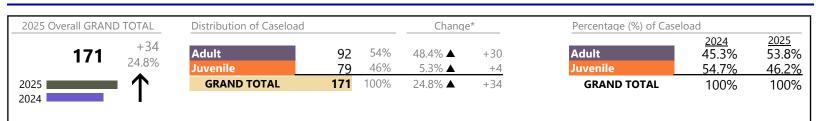
The data reported reflect the case management system. The case types reported may not necessitate judicial involvement.

4/14/2025 10:38:44AM

Buckingham District: 10 FIPS: 029

January 2025 thru March 2025 Dispositions (Compared to January 2024 thru March 2024)

Charlotte District: 10 FIPS: 037



Dispositions by Division & Code

Division	Case Type Description	Code	Summary	Change	% Change	Absolute Change
Adult	Show Cause	SC	23		+283.3%	+17
Addit	Other	ОТ	17		+21.4%	+3
	Civil Support	VS	16		+6.7%	+1
	Misdemeanor	CM	16		+60.0%	+6
	Family Abuse - Protective Order	FP	8	▲	+14.3%	+1
	Felony	CF	7	A	+75.0%	+3
	Capias	CA	3		+200.0%	+2
	Motion - Protective Order	MP	1	•	-75.0%	-3
	Violation of Protective Order	PV	1	A	-	+1
	Non-Family Abuse Protective Order	AP	0	•	-100.0%	-1
	Total		92		48.4%	+30
Juvenile	Custody Visitation	CV	30	•	-36.2%	-17
Juvenne	Felony	DF	24		+1,100.0%	+22
	Paternity	PT	5	A	+400.0%	+4
	Remand Custody	RC	5		-	+5
	Foster Care Review	FC	4		+300.0%	+3
	Traffic	Т	4	\Leftrightarrow		-
	Misdemeanor	DM	2	•	-50.0%	-2
	Other	ОТ	2		+100.0%	+1
	Child In Need of Services	CS	1	\Leftrightarrow		-
	Temporary Detention Order	TD	1	•	-50.0%	-1
	Voluntary Continuing Services and Suppo		1		-	+1
	Emergency Custody Order	EC	0	•	-100.0%	-1
	Non-Family Abuse Protective Order	AP	0		-100.0%	-3
	Permanency Planning	PH	0	•	-100.0%	-1
	Relief of Custody	CR	0	•	-100.0%	-4
	Truancy	TR	0	•	-100.0%	-3
	Total		79		5.3%	+4
	GRAND TOTAL		171		24.8%	+34

Dispositions by Major Case Category**

CategorySummaryChange% ChangeAbsolute ChangeAdult Criminal35▲+66.7%+14Child Dependency5▲-16.7%-1Child in Need of Services/Supervision1▼-75.0%-3Custody and Visitation35▲-27.1%-13Delinquency26▲+333.3%+20Other25▲+38.9%+7Protective Orders9▼-40.0%-6Support31▲+106.7%+16Traffic4↔00GRAND TOTAL171▲24.8%+34					
Child Dependency5 \land -16.7% -1 Child in Need of Services/Supervision1 \checkmark -75.0% -3 Custody and Visitation35 \land -27.1% -13 Delinquency26 \land $+333.3\%$ $+20$ Other25 \land $+38.9\%$ $+7$ Protective Orders9 \checkmark -40.0% -6 Support31 \land $+106.7\%$ $+16$ Traffic4 \leftrightarrow 0	Category	Summary	Change	% Change	Absolute Change
Child in Need of Services/Supervision1 \checkmark -75.0% -3 Custody and Visitation35 \blacktriangle -27.1% -13 Delinquency26 \bigstar $+33.3\%$ $+20$ Other25 \bigstar $+38.9\%$ $+7$ Protective Orders9 \checkmark -40.0% -6 Support31 \bigstar $+106.7\%$ $+16$ Traffic4 \leftrightarrow 0	Adult Criminal	35		+66.7%	+14
Custody and Visitation35 -27.1% -13 Delinquency26 $+33.3\%$ $+20$ Other25 $+38.9\%$ $+7$ Protective Orders9 -40.0% -6 Support31 $+106.7\%$ $+16$ Traffic4 \leftrightarrow 0	Child Dependency	5	A	-16.7%	-1
Delinquency26 \checkmark +333.3%+20Other25 \checkmark +38.9%+7Protective Orders9 \checkmark -40.0%-6Support31 \checkmark +106.7%+16Traffic4 \leftrightarrow 0	Child in Need of Services/Supervision	1	▼	-75.0%	-3
Other25 \checkmark +38.9%+7Protective Orders9 \checkmark -40.0%-6Support31 \blacktriangle +106.7%+16Traffic4 \leftrightarrow 0	Custody and Visitation	35	A	-27.1%	-13
Protective Orders9 \checkmark -40.0%-6Support31 \blacktriangle $+106.7\%$ $+16$ Traffic4 \leftrightarrow 0	Delinquency	26	A	+333.3%	+20
Support31 \blacktriangle $+106.7\%$ $+16$ Traffic4 \leftrightarrow 0	Other	25	A	+38.9%	+7
Traffic $4 \leftrightarrow 0$	Protective Orders	9	▼	-40.0%	-6
	Support	31	A	+106.7%	+16
GRAND TOTAL 171 ▲ 24.8% +34	Traffic	4	\Leftrightarrow		0
	GRAND TOTAL	171	A	24.8%	+34

* Compared to same time period as previous year


** Case Type Categories are defined in the 2017 Virginia Judicial Workload Assessment

The data reported reflect the case management system. The case types reported may not necessitate judicial involvement.

January 2025 thru March 2025 Dispositions (Compared to January 2024 thru March 2024)



District: 10 FIPS: 049



Dispositions by Division & Code

	GRAND TOTAL		143	A	36.2%	+38
	Total		82		60.8%	+31
	Relief of Custody	CR	0	▼	-100.0%	-1
	Motion - Protective Order	MP	0	•	-100.0%	-5
	Truancy	TR	1	•	-66.7%	-2
	Show Cause	SC	1		-	+1
	Paternity	PT	1		-	+1
	Non-Family Abuse Protective Order	AP	1		-	+1
	Child In Need of Services	CS	1	\Leftrightarrow		-
	Felony	DF	2		+100.0%	+1
	Traffic	Т	6		+200.0%	+4
	Abuse and Neglect	AN	6		+500.0%	+5
Juvenile	Misdemeanor	DM	12		+200.0%	+8
	Custody Visitation	CV	51		+54.5%	+18
	Total		61		13.0%	+7
	Violation of Protective Order	PV	õ	▼	-100.0%	-1
	Non-Family Abuse Protective Order	AP	0	•	-100.0%	-1
	Motion - Protective Order	MP	0	•	-100.0%	-1
	Felony	CF	0	•	-100.0%	-2
	Capias	CA	2	-	-66.7%	-4
	Family Abuse - Protective Order Misdemeanor	CM	8		+35.5%	+2
		OT FP	11		+37.5% +33.3%	+3+2
	Show Cause Other	SC	14		+75.0% +37.5%	+6
Adult	Civil Support	VS	19		+26.7%	+4
			10			

Dispositions by Major Case Category**

Category	Summary	Change	% Change	Absolute Change
Adult Criminal	20	•	-4.8%	-1
Child Dependency	6		+200.0%	+4
Child in Need of Services/Supervision	2	▼	-50.0%	-2
Custody and Visitation	52		+57.6%	+19
Delinquency	15	A	+200.0%	+10
Other	11		+37.5%	+3
Protective Orders	9		-30.8%	-4
Support	22		+29.4%	+5
Traffic	6	A	+200.0%	+4
GRAND TOTAL	143		36.2%	+38


* Compared to same time period as previous year

** Case Type Categories are defined in the 2017 Virginia Judicial Workload Assessment

The data reported reflect the case management system. The case types reported may not necessitate judicial involvement.

January 2025 thru March 2025 Dispositions (Compared to January 2024 thru March 2024)





Dispositions by Division & Code

Division	Case Type Description	Code	Summary	Change	% Change	Absolute Change
Adult	Show Cause	SC	85		+73.5%	+36
Auun	Misdemeanor	CM	75	▼	-25.0%	-25
	Civil Support	VS	58	•	-6.5%	-4
	Other	ОТ	52		+13.0%	+6
	Family Abuse - Protective Order	FP	21	A	+5.0%	+1
	Felony	CF	20	A	+33.3%	+5
	Capias	CA	12		+33.3%	+3
	Violation Family Abuse Protective Order	PS	2		+100.0%	+1
	Violation of Protective Order	PV	2		+100.0%	+1
	Motion - Protective Order	MP	1	\Leftrightarrow		-
	Remand Support	RS	1		-	+1
	Non-Family Abuse Protective Order	AP	0	•	-100.0%	-1
	Restricted License for Non-Support	SL	0		-100.0%	-1
	Total		329		7.5%	+23
Juvenile	Custody Visitation	CV	120	•	-4.0%	-5
Juvenne	Misdemeanor	DM	42		+162.5%	+26
	Traffic	Т	15	A	+15.4%	+2
	Felony	DF	12		+71.4%	+5
	Paternity	PT	9		+50.0%	+3
	Truancy	TR	6		+500.0%	+5
	Foster Care Review	FC	5		+400.0%	+4
	Relief of Custody	CR	3		+200.0%	+2
	Temporary Detention Order	TD	3		+50.0%	+1
	Child In Need of Services	CS	2		-	+2
	Non-Family Abuse Protective Order	AP	2	•	-33.3%	-1
	Status	ST	2		-	+2
	Civil Violation	CI	1	\Leftrightarrow		-
	Emergency Custody Order	EC	1	•	-50.0%	-1
	Motion - Protective Order	MP	1	•	-80.0%	-4
	Voluntary Continuing Services and Support Agree		1	•	-66.7%	-2
	Permanency Planning	PH	0	V	-100.0%	-4
	Qualified Residential Treatment	QR	0		-100.0%	-1
	Total		225		17.8%	+34
	GRAND TOTAL		554		11.5%	+57

Dispositions by Major Case Category**

Category	Summary	Change	% Change	Absolute Change
Adult Criminal	152		-6.2%	-10
Child Dependency	9		-10.0%	-1
Child in Need of Services/Supervision	8		+700.0%	+7
Custody and Visitation	129		-1.5%	-2
Delinquency	54		+134.8%	+31
Juvenile Miscellaneous	2		-	+2
New to Workload Study	1	\Leftrightarrow		0
Other	57		+14.0%	+7
Protective Orders	25	•	-16.7%	-5

* Compared to same time period as previous year

** Case Type Categories are defined in the 2017 Virginia Judicial Workload Assessment

The data reported reflect the case management system. The case types reported may not necessitate judicial involvement.

CPSS - JCMS CASELOAD STATISTICS OF THE JUVENILE & DOMESTIC RELATIONS DISTRICT COURTS January 2025 thru March 2025 Dispositions (Compared to January 2024 thru March 2024)			District: 10	Halifax FIPS: 083
Support	102		+34.2%	+26
Traffic	15		+15.4%	+2
GRAND TOTAL	554		11.5%	+57

	15	▲	+15.4%	+2
GRAND TOTAL	554		11.5%	+57

* Compared to same time period as previous year

** Case Type Categories are defined in the 2017 Virginia Judicial Workload Assessment

The data reported reflect the case management system. The case types reported may not necessitate judicial involvement.

4/14/2025 10:38:44AM

Source: SCV-SQL-Information

January 2025 thru March 2025 Dispositions (Compared to January 2024 thru March 2024)



District: 10 FIPS: 111



Dispositions by Division & Code

Division	Case Type Description	Code	Summary	Change	% Change	Absolute Change
Adult	Show Cause	SC	22		+46.7%	+7
Auun	Misdemeanor	CM	20	▼	-31.0%	-9
	Civil Support	VS	12	•	-20.0%	-3
	Other	ОТ	10		-23.1%	-3
	Family Abuse - Protective Order	FP	6	•	-60.0%	-9
	Felony	CF	4		+33.3%	+1
	Violation of Protective Order	PV	3		+50.0%	+1
	Motion - Protective Order	MP	2		-	+2
	Capias	CA	1	•	-50.0%	-1
	Protective Order	PC	1		-	+1
	Non-Family Abuse Protective Order	AP	0		-100.0%	-1
	Total		81	•	-14.7%	-14
Juvenile	Misdemeanor	DM	32	A	+39.1%	+9
Juvenne	Custody Visitation	CV	28	•	-41.7%	-20
	Abuse and Neglect	AN	4		-	+4
	Traffic	Т	3		+50.0%	+1
	Child In Need of Services	CS	2		+100.0%	+1
	Civil Violation	CI	2		-	+2
	Felony	DF	2	\leftrightarrow		-
	Foster Care Review	FC	2		+100.0%	+1
	Relief of Custody	CR	1		-	+1
	Temporary Detention Order	TD	1	\leftrightarrow		-
	Truancy	TR	1	•	-66.7%	-2
	Entrustment	ET	0		-100.0%	-5
	Family Abuse - Protective Order	FP	0		-100.0%	-1
	Non-Family Abuse Protective Order	AP	0		-100.0%	-3
	Paternity	PT	0		-100.0%	-3
	Permanency Planning	PH	0		-100.0%	-4
	Show Cause	SC	0	<u> </u>	-100.0%	-2
	Status	ST	0	<u> </u>	-100.0%	-3
	Terminate Parental Rights	TP	0	_	-100.0%	-3
	Voluntary Continuing Services and Suppo	ort Agreen VA	0		-100.0%	-1
	Total		78	•	-26.4%	-28
	GRAND TOTAL		159	▼	-20.9%	-42

Dispositions by Major Case Category**

Category	Summary	Change	% Change	Absolute Change
Adult Criminal	42		-10.6%	-5
Child Dependency	7	A	-50.0%	-7
Child in Need of Services/Supervision	3	A	-25.0%	-1
Custody and Visitation	28	▼	-45.1%	-23
Delinquency	34	▼	+25.9%	+7
Juvenile Miscellaneous	0	▼.	-100.0%	-3
New to Workload Study	2		-	+2
Other	11	A	-21.4%	-3
Protective Orders	8	A	-60.0%	-12

* Compared to same time period as previous year

** Case Type Categories are defined in the 2017 Virginia Judicial Workload Assessment

The data reported reflect the case management system. The case types reported may not necessitate judicial involvement.

January 2025 thru March 2025 Dispositions (Compared to January 2024 thru March 2024)

Lunenburg

District: 10 FIPS: 111

Traffic GRAND TOTAL	3 159	_	+50.0%	+1 -42
Support	21	A	+10.5%	+2

* Compared to same time period as previous year


** Case Type Categories are defined in the 2017 Virginia Judicial Workload Assessment

The data reported reflect the case management system. The case types reported may not necessitate judicial involvement.

January 2025 thru March 2025 Dispositions (Compared to January 2024 thru March 2024)

Mecklenburg

District: 10 FIPS: 117



Dispositions by Division & Code

Division	Case Type Description	Code	Summary	Change	% Change	Absolute Change
Adult	Misdemeanor	CM	65		+62.5%	+25
Auun	Show Cause	SC	54		+28.6%	+12
	Felony	CF	53		+341.7%	+41
	Civil Support	VS	46	•	-30.3%	-20
	Other	ОТ	39		+8.3%	+3
	Family Abuse - Protective Order	FP	14	•	-33.3%	-7
	Capias	CA	10		+66.7%	+4
	Non-Family Abuse Protective Order	AP	4	A	-	+4
	Motion - Protective Order	MP	1	•	-66.7%	-2
	Remand Support	RS	1	\Leftrightarrow		-
	Violation of Protective Order	PV	1	\Leftrightarrow		-
	Protective Order	PC	0	•	-100.0%	-2
	Violation Family Abuse Protective Order	PS	0	•	-100.0%	-1
	Total		288		24.7%	+57
Juvenile	Custody Visitation	CV	131	•	-7.1%	-10
Juvenne	Misdemeanor	DM	43		+34.4%	+11
	Abuse and Neglect	AN	17	A	+183.3%	+11
	Felony	DF	14		+366.7%	+11
	Motion - Protective Order	MP	14	▼	-36.4%	-8
	Traffic	Т	11	\Leftrightarrow		-
	Paternity	PT	9	•	-52.6%	-10
	Foster Care Review	FC	7		+250.0%	+5
	Child In Need of Services	CS	5	•	-16.7%	-1
	Truancy	TR	5		-	+5
	Status	ST	4	\leftrightarrow	+33.3%	+1
	Permanency Planning	PH	3	A	+50.0%	+1
	Initial Foster Care	IF	1		-66.7%	-2
	Non-Family Abuse Protective Order	AP	1		-	+1
	Remand Custody	RC	1	\Leftrightarrow		-
	Remand Visitation	RV	1	\Leftrightarrow		-
	Terminate Parental Rights	TP	1	•	-50.0%	-1
	Emergency Custody Order	EC	0	•	-100.0%	-1
	Voluntary Continuing Services and Suppo	ort Agreen VA	0	•	-100.0%	-1
	Total		268	A	4.7%	+12
	GRAND TOTAL		556		14.2%	+69

Dispositions by Major Case Category**

Category	Summary	Change	% Change	Absolute Change
Adult Criminal	162		+82.0%	+73
Child Dependency	29		+81.3%	+13
Child in Need of Services/Supervision	10		+66.7%	+4
Custody and Visitation	140	•	-12.5%	-20
Delinquency	57		+62.9%	+22
Juvenile Miscellaneous	4	\leftrightarrow	+33.3%	+1
Other	42	▼	+5.0%	+2
Protective Orders	34	A	-26.1%	-12

* Compared to same time period as previous year

** Case Type Categories are defined in the 2017 Virginia Judicial Workload Assessment

The data reported reflect the case management system. The case types reported may not necessitate judicial involvement.

CPSS - JCMS CASELOAD STATISTICS OF THE JUVENILE & DOMESTIC RELATIONS DISTRICT CO	URTS

January 2025 thru March 2025 Dispositions (Compared to January 2024 thru March 2024)

Mecklenburg

District: 10 FIPS: 117

Support Traffic	67 11	↔	-17.3%	-14 0
GRAND TOTAL	556	•	14.2%	+69

* Compared to same time period as previous year

** Case Type Categories are defined in the 2017 Virginia Judicial Workload Assessment

The data reported reflect the case management system. The case types reported may not necessitate judicial involvement.

January 2025 thru March 2025 Dispositions (Compared to January 2024 thru March 2024)



Dispositions by Division & Code

Division	Case Type Description	Code	Summary	Change	% Change	Absolute Change
Adult	Show Cause	SC	33		+106.3%	+17
Auun	Civil Support	VS	30	▼	-31.8%	-14
	Other	ОТ	22		+10.0%	+2
	Misdemeanor	CM	16	▼	-36.0%	-9
	Family Abuse - Protective Order	FP	6	•	-40.0%	-4
	Capias	CA	4	A	-42.9%	-3
	Felony	CF	3	▼	-40.0%	-2
	Motion - Protective Order	MP	0	•	-100.0%	-1
	Non-Family Abuse Protective Order	AP	0	▼	-100.0%	-2
	Total		114	•	-12.3%	-16
Juvenile	Custody Visitation	CV	67	▼	-29.5%	-28
Juvenne	Felony	DF	18		+125.0%	+10
	Traffic	Т	13		+18.2%	+2
	Misdemeanor	DM	6	▼	-40.0%	-4
	Temporary Detention Order	TD	3		+50.0%	+1
	Abuse and Neglect	AN	2		+100.0%	+1
	Child In Need of Services	CS	2	•	-33.3%	-1
	Motion - Protective Order	MP	2		+100.0%	+1
	Paternity	PT	2	▼	-33.3%	-1
	Civil Violation	CI	1	A	-	+1
	Emergency Custody Order	EC	1	\Leftrightarrow		-
	Relief of Custody	CR	1		-	+1
	Status	ST	1		-	+1
	Foster Care Review	FC	0	•	-100.0%	-1
	Total		119	•	-12.5%	-17
	GRAND TOTAL		233	•	-12.4%	-33

Dispositions by Major Case Category**

Category	Summary	Change	% Change	Absolute Change
Adult Criminal	36	•	-20.0%	-9
Child Dependency	3		+50.0%	+1
Child in Need of Services/Supervision	2	•	-33.3%	-1
Custody and Visitation	69	•	-29.6%	-29
Delinquency	24		+33.3%	+6
Juvenile Miscellaneous	1		-	+1
New to Workload Study	1		-	+1
Other	26		+13.0%	+3
Protective Orders	8	•	-42.9%	-6
Support	50		-3.8%	-2
Traffic	13		+18.2%	+2
GRAND TOTAL	233	•	-12.4%	-33

* Compared to same time period as previous year


** Case Type Categories are defined in the 2017 Virginia Judicial Workload Assessment

The data reported reflect the case management system. The case types reported may not necessitate judicial involvement.

4/14/2025 10:38:44AM

Prince Edward District: 10 FIPS: 147

January 2025 thru March 2025 Dispositions (Compared to January 2024 thru March 2024)



Dispositions by Division & Code

-						
Division	Case Type Description	Code	Summary	Change	% Change	Absolute Change
Adult	Show Cause	SC	32		-8.6%	-3
Auun	Misdemeanor	CM	24		+20.0%	+4
	Civil Support	VS	23	•	-14.8%	-4
	Other	OT	16	▲	+6.7%	+1
	Family Abuse - Protective Order	FP	11	▲	+1,000.0%	+10
	Capias	CA	10	▲	+100.0%	+5
	Felony	CF	10		+400.0%	+8
	Non-Family Abuse Protective Order	AP	4	▲	-	+4
	Motion - Protective Order	MP	2	▲	-	+2
	Remand Support	RS	1		-	+1
	Total		133	A	26.7%	+28
Juvenile	Custody Visitation	CV	52	•	-5.5%	-3
Juvenne	Misdemeanor	DM	8		+166.7%	+5
	Show Cause	SC	8	▼	-38.5%	-5
	Truancy	TR	6		+50.0%	+2
	Abuse and Neglect	AN	4	▲	-	+4
	Felony	DF	3	▲	-	+3
	Remand Custody	RC	2	\Leftrightarrow		-
	Special Immigrant Juvenile Status	SI	2	▲	-	+2
	Child In Need of Services	CS	1	\Leftrightarrow		-
	Non-Family Abuse Protective Order	AP	1		-	+1
	Voluntary Continuing Services and Supp	ort Agreen VA	1		-	+1
	Foster Care Review	FC	0	▼	-100.0%	-1
	Initial Foster Care	IF	0	▼	-100.0%	-1
	Terminate Parental Rights	ТР	0	•	-100.0%	-4
	Traffic	Т	0	•	-100.0%	-2
	Total		88		2.3%	+2
	GRAND TOTAL		221		15.7%	+30

Dispositions by Major Case Category**

Adult Criminal58-3.3%-2Child Dependency5-16.7%-2Child in Need of Services/Supervision7+40.0%+2Custody and Visitation52-5.5%-3Delinquency19+18.8%+3New to Workload Study2-+2Other19+11.8%+2Protective Orders18+1,700.0%+11Support41+41.4%+12Traffic0-100.0%-2					
Child Dependency5 \land -16.7% -17.7% Custody and Visitation52 \checkmark -5.5% -5.5% -3.5% $-3.$	Category	Summary	Change	% Change	Absolute Change
Child in Need of Services/Supervision7 \checkmark $+40.0\%$ $+42.0\%$ Custody and Visitation52 \checkmark -5.5% <	Adult Criminal	58		-3.3%	-2
Custody and Visitation52 -5.5% -5	Child Dependency	5	A	-16.7%	-1
Delinquency19 \checkmark +18.8%+3New to Workload Study2 \land -+2Other19 \checkmark +11.8%+2Protective Orders18 \checkmark +1,700.0%+17Support41 \checkmark +41.4%+12Traffic0 \checkmark -100.0%-2	Child in Need of Services/Supervision	7	A	+40.0%	+2
New to Workload Study2 \land -+2Other19 \checkmark +11.8%+2Protective Orders18 \checkmark +1,700.0%+17Support41 \checkmark +41.4%+12Traffic0 \checkmark -100.0%-2	Custody and Visitation	52	•	-5.5%	-3
Other 19 $+11.8\%$ $+2$ Protective Orders 18 $+1,700.0\%$ $+17$ Support 41 $+41.4\%$ $+12$ Traffic 0 -2	Delinquency	19	A	+18.8%	+3
Protective Orders 18 $+1,700.0\%$ $+17$ Support 41 $+41.4\%$ $+12$ Traffic 0 -200.0% -200.0%	New to Workload Study	2	A	-	+2
Support 41 ▲ +41.4% +12 Traffic 0 ▼ -100.0% -2	Other	19	A	+11.8%	+2
O ▼ -100.0% -2	Protective Orders	18	A	+1,700.0%	+17
	Support	41	A	+41.4%	+12
GRAND TOTAL 221 ▲ 15.7% +30	Traffic	0	•	-100.0%	-2
	GRAND TOTAL	221	A	15.7%	+30

* Compared to same time period as previous year

** Case Type Categories are defined in the 2017 Virginia Judicial Workload Assessment

The data reported reflect the case management system. The case types reported may not necessitate judicial involvement.

January 2025 thru March 2025 Dispositions (Compared to January 2024 thru March 2024)



Dispositions by Division & Code

Division	Case Type Description	Code	Summary	Change	% Change	Absolute Change
Adult	Show Cause	SC	62		+37.8%	+17
Adult	Civil Support	VS	55	▼	-3.5%	-2
	Other	ОТ	54		+28.6%	+12
	Misdemeanor	CM	50	▼	-7.4%	-4
	Capias	CA	23		+35.3%	+6
	Felony	CF	22	▼	-56.0%	-28
	Family Abuse - Protective Order	FP	15		+15.4%	+2
	Motion - Protective Order	MP	0	▼	-100.0%	-2
	Non-Family Abuse Protective Order	AP	0	▼	-100.0%	-1
	Total		281		0.0%	0
Juvenile	Custody Visitation	CV	123	▼	-19.1%	-29
Juvenne	Traffic	Т	29		+26.1%	+6
	Misdemeanor	DM	23	▼	-20.7%	-6
	Abuse and Neglect	AN	4	▼	-42.9%	-3
	Permanency Planning	PH	4		+33.3%	+1
	Felony	DF	3	▼	-83.3%	-15
	Show Cause	SC	3		+50.0%	+1
	Paternity	PT	1		-75.0%	-3
	Temporary Detention Order	TD	1	▼	-50.0%	-1
	Terminate Parental Rights	TP	1	•	-75.0%	-3
	Truancy	TR	1		-	+1
	Capias	CA	0	▼	-100.0%	-1
	Child In Need of Services	CS	0	▼	-100.0%	-3
	Civil Violation	CI	0		-100.0%	-1
	Emergency Custody Order	EC	0	▼	-100.0%	-2
	Foster Care Review	FC	0	•	-100.0%	-8
	Total		193	•	-25.5%	-66
	GRAND TOTAL		474	•	-12.2%	-66

Dispositions by Major Case Category**

Category	Summary	Change	% Change	Absolute Change
Adult Criminal	133		-7.0%	-10
Child Dependency	9	•	-59.1%	-13
Child in Need of Services/Supervision	1		-66.7%	-2
Custody and Visitation	124	▼	-20.5%	-32
Delinquency	29	•	-42.0%	-21
New to Workload Study	0	▼	-100.0%	-1
Other	55		+19.6%	+9
Protective Orders	15	•	-6.3%	-1
Support	79		-1.3%	-1
Traffic	29		+26.1%	+6
GRAND TOTAL	474	▼	-12.2%	-66

* Compared to same time period as previous year

** Case Type Categories are defined in the 2017 Virginia Judicial Workload Assessment

The data reported reflect the case management system. The case types reported may not necessitate judicial involvement.


4/14/2025 10:38:44AM

FIPS: 053

District: 11

January 2025 thru March 2025 Dispositions (Compared to January 2024 thru March 2024)

Nottoway District: 11 FIPS: 135



Dispositions by Division & Code

Division	Case Type Description	Code	Summary	Change	% Change	Absolute Change
Adult	Misdemeanor	CM	27		+35.0%	+7
Auun	Civil Support	VS	26		+23.8%	+5
	Other	ОТ	24		+41.2%	+7
	Show Cause	SC	22		+83.3%	+10
	Capias	CA	16		+100.0%	+8
	Family Abuse - Protective Order	FP	8		+14.3%	+1
	Felony	CF	3	▼	-57.1%	-4
	Protective Order	PC	2		+100.0%	+1
	Violation of Protective Order	PV	2	•	-33.3%	-1
	Motion - Protective Order	MP	1	▼	-66.7%	-2
	Non-Family Abuse Protective Order	AP	0	▼	-100.0%	-2
	Total		131		29.7%	+30
Juvenile	Custody Visitation	CV	85		+28.8%	+19
Juvenne	Show Cause	SC	11		+37.5%	+3
	Misdemeanor	DM	8	▼	-20.0%	-2
	Traffic	Т	6		+20.0%	+1
	Status	ST	4		-	+4
	Truancy	TR	4	\Leftrightarrow		-
	Abuse and Neglect	AN	2		+100.0%	+1
	Felony	DF	2	▼	-71.4%	-5
	Paternity	PT	2	\Leftrightarrow		-
	Non-Family Abuse Protective Order	AP	1	\Leftrightarrow		-
	Temporary Detention Order	TD	1	\Leftrightarrow		-
	Child In Need of Services	CS	0	▼	-100.0%	-1
	Civil Violation	CI	0	▼	-100.0%	-4
	Other	ОТ	0	▼	-100.0%	-1
	Terminate Parental Rights	ТР	0	▼	-100.0%	-1
	Voluntary Continuing Services and Supp	ort Agreen VA	0	▼	-100.0%	-2
	Total		126		10.5%	+12
	GRAND TOTAL		257		19.5%	+42

Dispositions by Major Case Category**

Category	Summary	Change	% Change	Absolute Change
Adult Criminal	52		+6.1%	+3
Child Dependency	2	•	-50.0%	-2
Child in Need of Services/Supervision	4	▼	-20.0%	-1
Custody and Visitation	87		+27.9%	+19
Delinquency	21	•	-16.0%	-4
Juvenile Miscellaneous	4	A	-	+4
New to Workload Study	0	•	-100.0%	-4
Other	25		+31.6%	+6
Protective Orders	10	▼	-23.1%	-3
Support	46		+100.0%	+23
Traffic	6		+20.0%	+ 1
GRAND TOTAL	257		19.5%	+42

* Compared to same time period as previous year

** Case Type Categories are defined in the 2017 Virginia Judicial Workload Assessment

The data reported reflect the case management system. The case types reported may not necessitate judicial involvement.

* Compared to same time period as previous year

** Case Type Categories are defined in the 2017 Virginia Judicial Workload Assessment

The data reported reflect the case management system. The case types reported may not necessitate judicial involvement.

January 2025 thru March 2025 Dispositions (Compared to January 2024 thru March 2024)



Dispositions by Division & Code

Division	Case Type Description	Code	Summary	Change	% Change	Absolute Change
Adult	Misdemeanor	СМ	138	•	-0.7%	-1
Adult	Civil Support	VS	97		+34.7%	+25
	Other	ОТ	97	•	-32.2%	-46
	Capias	CA	62		+87.9%	+29
	Show Cause	SC	47	•	-31.9%	-22
	Family Abuse - Protective Order	FP	32		+14.3%	+4
	Felony	CF	32	▼	-11.1%	-4
	Motion - Protective Order	MP	3	\Leftrightarrow		-
	Non-Family Abuse Protective Order	AP	2		-	+2
	Bond Forfeiture	BF	1	•	-66.7%	-2
	Violation of Protective Order	PV	1	▼	-75.0%	-3
	Total		512	▼	-3.4%	-18
Juvenile	Custody Visitation	CV	172	A	+17.8%	+26
uvenne	Mental Commitment	MC	37	A	+23.3%	+7
	Felony	DF	29	•	-12.1%	-4
	Misdemeanor	DM	25	▼	-7.4%	-2
	Traffic	Т	13	A	+85.7%	+6
	Abuse and Neglect	AN	9		+350.0%	+7
	Truancy	TR	6	•	-45.5%	-5
	Foster Care Review	FC	5		+400.0%	+4
	Permanency Planning	PH	5	•	-50.0%	-5
	Temporary Detention Order	TD	5	A	+66.7%	+2
	Initial Foster Care	IF	4		+300.0%	+3
	Non-Family Abuse Protective Order	AP	4		-	+4
	Show Cause	SC	3	•	-50.0%	-3
	Emergency Custody Order	EC	2	\Leftrightarrow		-
	Paternity	PT	2	•	-50.0%	-2
	Terminate Parental Rights	TP	2		-	+2
	Capias	CA	1	A	-	+1
	Child In Need of Services	CS	1	\Leftrightarrow		-
	Status	ST	1	•	-75.0%	-3
	Voluntary Continuing Services and Suppor	t Agreen VA	1	•	-50.0%	-1
	Emancipation	EP	O	•	-100.0%	-1
	Other	ОТ	Ő	•	-100.0%	-1
	Special Immigrant Juvenile Status	SI	Ő	•	-100.0%	-3
	Total		327		10.8%	+32
	GRAND TOTAL		839		1.7%	+14

Dispositions by Major Case Category**

Category	Summary	Change	% Change	Absolute Change
Adult Criminal	247	▼	+3.8%	+9
Child Dependency	26		+62.5%	+10
Child in Need of Services/Supervision	7	▼	-41.7%	-5
Custody and Visitation	174	▼	+16.0%	+24
Delinquency	58		-12.1%	-8
Juvenile Miscellaneous	1	▼	-80.0%	-4

* Compared to same time period as previous year

** Case Type Categories are defined in the 2017 Virginia Judicial Workload Assessment

The data reported reflect the case management system. The case types reported may not necessitate judicial involvement.

4/14/2025 10:38:44AM

Source: SCV-SQL-Information

Petersburg

FIPS: 730

District: 11

January 2025 thru March 2025 Dispositions (Compared to January 2024 thru March 2024)

Petersburg District: 11 FIPS: 730

GRAND TOTAL	839		1.7%	+14
Traffic	13		+85.7%	+6
Support	131	A	+11.0%	+13
Protective Orders	41		+32.3%	+10
Other	141	▼	-21.2%	-38
New to Workload Study	0	▼	-100.0%	-3

* Compared to same time period as previous year

** Case Type Categories are defined in the 2017 Virginia Judicial Workload Assessment

The data reported reflect the case management system. The case types reported may not necessitate judicial involvement.

January 2025 thru March 2025 Dispositions (Compared to January 2024 thru March 2024)



Dispositions by Division & Code

Division	Case Type Description	Code	Summary	Change	% Change	Absolute Change
Adult	Misdemeanor	CM	38		+2.7%	+1
Auun	Show Cause	SC	22	•	-31.3%	-10
	Civil Support	VS	19	▼	-44.1%	-15
	Family Abuse - Protective Order	FP	16		+60.0%	+6
	Felony	CF	16		+60.0%	+6
	Other	ОТ	13	•	-23.5%	-4
	Capias	CA	9	▼	+28.6%	+2
	Motion - Protective Order	MP	1	▼	-66.7%	-2
	Remand Support	RS	0		-100.0%	-4
	Total		134	•	-13.0%	-20
Juvenile	Custody Visitation	CV	41	▼	-55.4%	-51
Juvenne	Misdemeanor	DM	15		+650.0%	+13
	Felony	DF	9		+125.0%	+5
	Traffic	Т	7	\Leftrightarrow		-
	Show Cause	SC	6		+200.0%	+4
	Abuse and Neglect	AN	4		-	+4
	Initial Foster Care	IF	4		-	+4
	Truancy	TR	3		+200.0%	+2
	Child In Need of Services	CS	2	\leftrightarrow		-
	Civil Violation	CI	1	\Leftrightarrow		-
	Non-Family Abuse Protective Order	AP	1		-	+1
	Other	ОТ	1	\Leftrightarrow		-
	Permanency Planning	PH	0	•	-100.0%	-1
	Remand Custody	RC	0		-100.0%	-1
	Remand Visitation	RV	0		-100.0%	-1
	Total		94	•	-18.3%	-21
	GRAND TOTAL		228	•	-15.2%	-41

Dispositions by Major Case Category**

Category	Summary	Change	% Change	Absolute Change
Adult Criminal	70		+1.4%	+ 1
Child Dependency	8		+700.0%	+7
Child in Need of Services/Supervision	5	A	+66.7%	+2
Custody and Visitation	41	•	-55.4%	-51
Delinquency	30	A	+275.0%	+22
New to Workload Study	1	\Leftrightarrow		0
Other	14	•	-41.7%	-10
Protective Orders	18		+38.5%	+5
Support	34	▼	-33.3%	-17
Traffic	7	\Leftrightarrow		0
GRAND TOTAL	228	•	-15.2%	-41

* Compared to same time period as previous year

** Case Type Categories are defined in the 2017 Virginia Judicial Workload Assessment

The data reported reflect the case management system. The case types reported may not necessitate judicial involvement.

4/14/2025 10:38:44AM

FIPS: 145

District: 11

January 2025 thru March 2025 Dispositions (Compared to January 2024 thru March 2024)



Dispositions by Division & Code

Division	Case Type Description	Code	Summary	Change	% Change	Absolute Change
A	Civil Support	VS	608		-1.8%	-11
Adult	Misdemeanor	CM	566	•	-3.4%	-20
	Show Cause	SC	491		+1.2%	+6
	Other	ОТ	304		-7.3%	-24
	Family Abuse - Protective Order	FP	207	•	-3.3%	-7
	Capias	CA	176		+25.7%	+36
	Felony	CF	138	•	-19.8%	-34
	Motion - Protective Order	MP	33		+57.1%	+12
	Remand Support	RS	29	•	-29.3%	-12
	Violation of Protective Order	PV	29	La construction de la constructi	+107.1%	+15
	Non-Family Abuse Protective Order	AP	11	\leftrightarrow		-
	Bond Forfeiture	BF	1		_	+1
	Restricted License for Non-Support	SL	1		_	+1
	Return of Desposit (Bondsman)	RD	0		-100.0%	-1
	Total		2,594	• •	-1.4%	-38
Juvenile	Custody Visitation	CV	1,429	▼	-2.5%	-36
Juvenne	Misdemeanor	DM	263	•	-33.1%	-130
	Traffic	Т	125	•	-6.0%	-8
	Felony	DF	76	•	-45.7%	-64
	Remand Visitation	RV	62	•	-16.2%	-12
	Remand Custody	RC	60	•	-20.0%	-15
	Special Immigrant Juvenile Status	SI	40	•	-11.1%	-5
	Permanency Planning	PH	27	A	+50.0%	+9
	Status	ST	19	▼	-36.7%	-11
	Paternity	РТ	18	•	-10.0%	-2
	Child In Need of Services	CS	15		+114.3%	+8
	Foster Care Review	FC	10	•	-9.1%	-1
	Initial Foster Care	IF	9	\Leftrightarrow		-
	Non-Family Abuse Protective Order	AP	9	\Leftrightarrow		-
	Terminate Parental Rights	ТР	9	•	-60.9%	-14
	Truancy	TR	6	•	-50.0%	-6
	Abuse and Neglect	AN	5	• •	-66.7%	-10
	Relief of Custody	CR	5	Å	+150.0%	+3
	Show Cause	SC	5		+66.7%	+2
	Family Abuse - Protective Order	FP	2		+100.0%	+1
	Temporary Detention Order	TD	2	-	-77.8%	-7
	Motion - Protective Order	MP	1		11.070	+1
	Voluntary Continuing Services and Support		1	-	-50.0%	-1
	Capias	CA	0	•	-100.0%	-1
	Civil Violation	CI	0	•	-100.0%	-7
	Emergency Custody Order	EC	0	• •	-100.0%	-7
	Total	LC	2,198	•	-100.0%	-313
	GRAND TOTAL		4,792	•	-6.8%	-351

* Compared to same time period as previous year

** Case Type Categories are defined in the 2017 Virginia Judicial Workload Assessment

The data reported reflect the case management system. The case types reported may not necessitate judicial involvement.

4/14/2025 10:38:44AM

Chesterfield

District: 12 FIPS: 041

January 2025 thru March 2025 Dispositions (Compared to January 2024 thru March 2024)

Chesterfield

District: 12 FIPS: 041

Dispositions by Major Case Category**				
Category	Summary	Change	% Change	Absolute Change
Adult Criminal	1,170		-1.5%	-18
Child Dependency	66	A	-17.5%	-14
Child in Need of Services/Supervision	22		+15.8%	+3
Custody and Visitation	1,447	•	-2.6%	-38
Delinquency	343	•	-36.1%	-194
Juvenile Miscellaneous	19	•	-36.7%	-11
New to Workload Study	40	•	-23.1%	-12
Other	457	A	-14.6%	-78
Protective Orders	263		+2.7%	+7
Support	840		+1.4%	+12
Traffic	125	•	-6.0%	-8
GRAND TOTAL	4,792	•	-6.8%	-351

* Compared to same time period as previous year

** Case Type Categories are defined in the 2017 Virginia Judicial Workload Assessment

The data reported reflect the case management system. The case types reported may not necessitate judicial involvement.

4/14/2025 10:38:44AM

January 2025 thru March 2025 Dispositions (Compared to January 2024 thru March 2024)

2025 Overall GRAND TOTAL Distribution of Caseload Change* Percentage (%) of Caseload <u>2025</u> 57.7% <u>2024</u> 52.7% +958% Adult Adult 12.1% 🔺 385 222 +24 2.4% Juvenile 42% -8.4% 🔻 -15 47.3% <u>42.3%</u> 163 Juvenile **GRAND TOTAL GRAND TOTAL** 2025 385 100% 2.4% +9 100% 100% 2024

Dispositions by Division & Code

Division	Case Type Description	Code	Summary	Change	% Change	Absolute Change
Adult	Misdemeanor	CM	54		+50.0%	+18
Addit	Show Cause	SC	39	A	+30.0%	+9
	Felony	CF	31		+93.8%	+15
	Capias	CA	29		+38.1%	+8
	Civil Support	VS	25	▼	-34.2%	-13
	Other	ОТ	21		-40.0%	-14
	Family Abuse - Protective Order	FP	16		-20.0%	-4
	Emergency Custody Order	EC	3		-	+3
	Motion - Protective Order	MP	3		+50.0%	+1
	Non-Family Abuse Protective Order	AP	1		-	+1
	Total		222		12.1%	+24
Juvenile	Custody Visitation	CV	78	•	-18.8%	-18
Javenne	Misdemeanor	DM	35	\Leftrightarrow		-
	Felony	DF	9		+80.0%	+4
	Initial Foster Care	IF	8		-	+8
	Permanency Planning	PH	4	\Leftrightarrow		-
	Remand Custody	RC	4		-	+4
	Remand Visitation	RV	4		-	+4
	Status	ST	4	•	-66.7%	-8
	Abuse and Neglect	AN	3	•	-40.0%	-2
	Show Cause	SC	3	▲	+200.0%	+2
	Traffic	Т	3	•	-50.0%	-3
	Child In Need of Services	CS	1	•	-50.0%	-1
	Emergency Custody Order	EC	1	\Leftrightarrow		-
	Foster Care Review	FC	1	\leftrightarrow		-
	Non-Family Abuse Protective Order	AP	1		-	+1
	Paternity	PT	1		-	+1
	Relief of Custody	CR	1		-	+1
	Temporary Detention Order	TD	1		-	+1
	Truancy	TR	1	•	-75.0%	-3
	Capias	CA	0	•	-100.0%	-1
	Terminate Parental Rights	ТР	0	•	-100.0%	-5
	Total		163	•	-8.4%	-15
	GRAND TOTAL		385		2.4%	+9

Dispositions by Major Case Category**

Category	Summary	Change	% Change	Absolute Change
Adult Criminal	133		+54.7%	+47
Child Dependency	17		+13.3%	+2
Child in Need of Services/Supervision	5	A	-16.7%	-1
Custody and Visitation	79	A	-17.7%	-17
Delinquency	44	▼	+4.8%	+2
Juvenile Miscellaneous	4	•	-66.7%	-8
Other	34	A	-5.6%	-2
Protective Orders	21		-4.5%	-1
Support	45	A	-18.2%	-10

* Compared to same time period as previous year

** Case Type Categories are defined in the 2017 Virginia Judicial Workload Assessment

The data reported reflect the case management system. The case types reported may not necessitate judicial involvement.

4/14/2025 10:38:44AM

Colonial Heights District: 12 FIPS: 570

CPSS - JCMS CASELOAD STATISTICS OF THE JUVENILE & DON January 2025 thru March 2025 Dispositions (Compared to January		ISTRICT COURTS	Colonial District: 12	Heights FIPS: 570
Traffic	3	•	-50.0%	-3
GRAND TOTAL	385	A	2.4%	+9

* Compared to same time period as previous year

** Case Type Categories are defined in the 2017 Virginia Judicial Workload Assessment

The data reported reflect the case management system. The case types reported may not necessitate judicial involvement.

January 2025 thru March 2025 Dispositions (Compared to January 2024 thru March 2024)



Dispositions by Division & Code

Addition Sc 360 Misdemeanor 51% Misdemeanor 51% Misdemeanor Capias CA 276 137% 1387% - -387% - -387% - -387% - -387% - -387% - - -25% Family Abuse - Protective Order PP 119 -2.25% - - -25% - - - - -	Division	Case Type Description	Code	Summary	Change	% Change	Absolute Change
Autom Show Cause SC 300 4 -51% Middemeanor CM 384 -12.5% Capias CA 226 -26.3% Family Abuse - Protective Order PP 119 -25.3% Motion - Protective Order MP 6 4-20.0% Violation of Protective Order MP 6 4-50.0% Violation of Protective Order PV 3 4-50.0% Motion - Protective Order PV 3 4-50.0% Total 1,923 -43.3% Total 1,923 -43.4% Juvenile Custody Visitation CV 752 -17.2% -1 Juvenile Custody Visitation CV 752 -13.40% Special Immigrant Juvenilie Status S1 </td <td></td> <td>Other</td> <td>от</td> <td>407</td> <td>▼</td> <td>+3.0%</td> <td>+12</td>		Other	от	407	▼	+3.0%	+12
Middemeanor CM 324 -12.5% - Capias CA 276 +38.7% 4 Civil Support VS 224 -26.3% - Felony CF 109 -11.4% - Motion - Protective Order MP 6 +20.0% - Motion - Protective Order MP 6 +20.0% - Non-Family Abuse Protective Order AP 2 -71.4% - Restricted Ucense for Non-Support R5 1 - - Total 1,923 -4.3.3% - - Juvenile Custody Visitation CV 752 -17.2% -1 Midemeanor DM 152 -3.4.6% - Paremity PT 62 -3.4.6% - Paremity PT 62 -3.4.6% - Special Immigrant Juvenile Status S1 51 4.9.4.5% + Foter Care Review FC 49 -7	Adult		SC				-21
Capias CA 276 + 38.7% + Civil Support VS 224 -26.3% - Family Abuse - Protective Order FP 119 -2.5% - Motion - Protective Order MP 6 4:20.0% - Violation of Protective Order MP 6 4:20.0% - Non-Family Abuse Protective Order AP 2 -7.1.4% - Remand Support SL 2 -33.3% - - Remand Support RS 1 - - - - Juvenile Custody Visitation CV 752 -17.2% -1 Misdemeanor DM 152 -4.3% - - Petornity PF 70 -34.6% - - Petorning PH 52 -11.8% - - - Petor Care Review FC 49 -7.5% - - Taffic T 24 -36.8%		Misdemeanor	CM		•		-55
Civil Support Vs 224 -263% Family Abuse - Protective Order FP 119 -2.5% Pelony CF 109 -11.4% Motion - Protective Order MP 6 +20.0% Non-Family Abuse Protective Order AP 2 -71.4% Restricted License for Non-Support 8.1 2 -73.3% Remand Support R5 1 - Total 1.923 -4.3.3% - Juvenile Custody Visitation CV 752 -17.2% -1 Misdemeanor DM 152 -34.4% - - Paternity PT 62 -34.0% - - Peternity PT 62 -34.0% - - Special Immigrant Juvenile Status S1 51 4.53% - Initial Foster Care IF 20 4.53% - Initial Foster Care IF 20 4.53% - Taffic		Capias	CA				+77
Family Abuse - Protective Order FP 119 - 25% Felony CF 109 -114% - Motion - Protective Order MP 6 +200% - Violation of Protective Order PV 3 +500% - Non-Family Abuse Protective Order PV 3 +500% - Remand Support SL 2 -71.4% - Remand Support RS 1 - - Total 1,923 -4.3% - - Juvenile Misdemeanor DM 152 +3.4% - Misdemeanor DM 152 -17.2% -1 - Permanency Planning PH 52 -8.46% - - Permanency Planning PH 52 -8.46% -			VS		•		-80
Felony CF 109 -11.4% Motion - Protective Order MP 6 +20.0% Non-Family Abuse Protective Order AP 2 -71.4% Restricted License for Non-Support SL 2 -33.3% Remand Support RS 1 - - Total 1923 -4.3% - Juvenile Custody Visitation CV 752 -17.2% -1 Midemeanor DM 152 -4.3% - Felony Pf 70 -34.6% - Paternity Pf 62 -34.0% - Special Immigrant Juvenile Status S1 1 -4.94% - Foster Care Review FC 49 -7.5% - - Initial Foster Care IF 20 4 +5.3% - Initial Foster Care IF 20 4 +5.3% - Traffic T 24 -66.8% - -			FP		•		-3
Motion - Protective Order MP 6 ▲ +20.0% Violation of Protective Order PV 3 ▲ +50.0% Non-Family Abuse Protective Order AP 2 ₹7.1.4% Remand Support SL 2 ₹3.3.3% Image: Control of the second of the sec			CF		▼		-14
Violation of Protective Order PV 3 4 +50.0% Non-Family Abuse Protective Order AP 2 -71.4% -71.4% Restricted License for Non-Support SL 2 -33.3% - Total 1					L L L L L L L L L L L L L L L L L L L		+1
Non-Family Abuse Protective Order AP 2 -71.4% Restricted License for Non-Support SL 2 -33.3% Remand Support RS 1			PV				+1
Restricted Lucense for Non-Support SL 2							-5
Remand Support RS 1 - Total 1,923 -4.3% - Juvenile Custody Visitation CV 752 -17.2% -1 Misdemeanor DM 152 -34.4% - Peternity PF 70 -34.6% - Paternity PT 62 -34.0% - Special Immigrant Juvenile Status S1 51 +59.4% + Foster Care Review FC 49 -7.5% - - Initial Foster Care IF 20 -45.3% - - Initial Foster Care IF 20 -45.3% - - Tarfic T 24 -36.8% -<					•		-1
Total 1,923 -4.3% Juvenile Custody Visitation CV 752 -17.2% -1 Misdemanor DM 152 -4.3% -1 Misdemanor DM 152 -4.3% -1 Petronity DF 70 -34.6% -1 Petronity PT 62 -34.0% -1 Special Immigrant Juvenile Status SI S1 4 +59.4% -4 Special Immigrant Juvenile Status SI S1 4 +59.4% -4 Foster Care Review FC 49 -7.5% -7.5% -7.5% -7.5% Initial Foster Care IF 20 4 +53.4% -7.5% -7.5% Initial Foster Care IF 20 4 +53.4% -7.5% -7.5% -7.5% Initial Foster Care IF 20 4 +53.4% -7.5% -7.5% -7.5% -7.5% -7.5% -7.5% -7.5% -7.5% -7.5% -7.5% -7.5% -7.5% -7.5% -7.5% -7.5% -7.5%				1			+1
JuvenileCustody VisitationCV752-17.2%-1MisdemeanorDM152+3.4%-1FelonyDF70-34.6%-1PaternityPT62-34.0%-1PeternityPT62-34.0%-1Special Immigrant Juvenile StatusSI51+59.4%+4Foster Care ReviewFC49-7.5%-1TrafficT24-36.8%-1Initial Foster CareIF20+5.3%-1Initial Foster CareIF20+5.3%-1Temporary Detention OrderTD17-10.5%-16%Abuse and NeglectAN13-59.4%-1Abuse and NeglectAN13-31.6%-1StatusST11-8.3%-3Show CauseSC10+25.0%-1TruancyTR8+33.3%-1Voluntary Continuing Services and Support Agreer VA4-33.3%-1Non-Family Abuse Protective OrderAP-1-1Protective OrderPP1-50.0%-1Motion - Protective OrderPP1-100.0%Juvenile SupportJS0-100.0%Juvenile SupportJS0-100.0%Juvenile SupportJS0-100.0%Remand VisitationRV0-100.0%Remand VisitationRV0-100.0%Remand Visitation				1.923		-4.3%	-87
Wisdemeanor DM 152 ▲ +3.4% Felony DF 70 -34.6% - Paternity PT 62 -34.0% - Petranency Planning PH 52 -18.8% - Special Immigrant Juvenile Status SI 51 ▲ +59.4% + Foster Care Review FC 49 -7.5% - Traffic T 24 -36.8% - Initial Foster Care IF 20 ▲ +5.3% - Temporary Detention Order TD 17 -10.5% - Abuse and Neglect AN 13 -59.4% - Abuse and Neglect AN 13 -31.6% - Tramporary Detention Order TD 17 -31.6% - Status ST T1 -8.3% - - Show Cause SC 10 +33.3% - - Non-Family	1		CV		•	-17.2%	-156
Felony DF 70 ▼ -34.6% Paternity PT 62 ▼ -34.0% Permanency Planning PH 52 ▼ -18.8% Special Immigrant Juvenile Status SI 51 ▲ 59.4% + Foster Care Review FC 49 ▼ -7.5% + + Traffic T 24 ▼ -36.8% + + - Initial Foster Care IF 20 ▲ +5.3% + + - </td <td>Juvenile</td> <td></td> <td></td> <td></td> <td></td> <td></td> <td>+5</td>	Juvenile						+5
Paterinity PT 62 -34.0% - Permanency Planning PH 52 -18.8% - Special Immigran Juvenile Status S1 51 +59.4% + Foster Care Review FC 49 -7.5% - Traffic T 24 -36.8% - Initial Foster Care IF 20 4 +5.3% - Temporary Detention Order TD 17 -10.5% - - Abuse and Neglect AN 13 -59.4% -			DF		•		-37
Permanency Planning PH 52 -18.8% Special Immigrant Juvenile Status S1 4 459.4% + Foster Care Review FC 49 7.7.5% + Traffic T 24 7.6.8% + Initial Foster Care IF 20 4 +5.3% + Temporary Detention Order TD 17 -10.5% + + Abuse and Neglect AN 13 7 -59.4% + - - + - + - </td <td></td> <td>5</td> <td>РТ</td> <td></td> <td>•</td> <td></td> <td>-32</td>		5	РТ		•		-32
Special Immigrant Juvenile StatusSI51+ +59.4%+Foster Care ReviewFC49-7.5%-TrafficT24-36.8%-Initial Foster CareIF204 +5.3%-Temporary Detention OrderTD17-10.5%-Abuse and NeglectAN13-59.4%-Terminate Parental RightsTP13-31.6%-StatusST11-8.3%-Show CauseSC104 +25.0%-TruancyTR84 +33.3%-Voluntary Continuing Services and Support Agreer4-33.3%-Non-Family Abuse Protective OrderAP3-Relief of CustodyCR24 +100.0%-Relief of CustodyCR24 +100.0%-Motion - Protective OrderMP1Protective OrderMP1Inter de ServicesCS0-100.0%-Juvenile SupportJS0-100.0%-Juvenile SupportJS0-100.0%-Qualified Residential TreatmentQR0-100.0%Remand CustodyRC0-100.0%-Remand UsitationRV0-100.0%-TruanceTral1319-17.8%-2			PH		•		-12
Foster Care ReviewFC49-7.5%TrafficT24-36.8%-Initial Foster CareIF20+5.3%-Temporary Detention OrderTD17<10.5%							+19
TrafficT24✓-36.8%Initial Foster CareIF20▲+5.3%Temporary Detention OrderTD17✓-10.5%Abuse and NeglectAN13✓-59.4%Terminate Parental RightsTP13✓-31.6%StatusST11✓-8.3%Show CauseSC10▲+25.0%TruancyTR8▲+33.3%Voluntary Continuing Services and Support Agreent VA4✓-33.3%Mental CommitmentMC3✓-80.0%Non-Family Abuse Protective OrderAP3↔Relief of CustodyCR2▲+100.0%Family Abuse - Protective OrderFP1✓-50.0%Motion - Protective OrderPC1▲-Protective OrderPC1▲-Idlia In Need of ServicesCS0✓-100.0%Juvenile SupportJS0✓-100.0%Qualified Residential TreatmentQR0✓-100.0%Remand CustodyRC0✓-100.0%Remand CustodyRC0✓-100.0%Remand VisitationRV0✓-100.0%			FC				-4
Initial Foster CareIF204+5.3%Temporary Detention OrderTD17-10.5%Abuse and NeglectAN13-59.4%Terminate Parental RightsTP13-31.6%StatusST11<.8.3%					•		-14
Temporary Detention OrderTD17-10.5%Abuse and NeglectAN13-59.4%Terminate Parental RightsTP13-31.6%StatusST11-8.3%Show CauseSC10+25.0%TruancyTR8+33.3%Voluntary Continuing Services and Support Agreen VA4-33.3%Mental CommitmentMC3-80.0%Non-Family Abuse Protective OrderAP3Relief of CustodyCR24Family Abuse - Protective OrderMP1Motion - Protective OrderPC1Protective OrderPC1Protective OrderPC1OftherO-100.0%Juvenile SupportJS0-100.0%Qualified Residential TreatmentQR0-100.0%Remand CustodyRC0-100.0%Remand VisitationRV0-100.0%Total1,319-17.8%-2							+1
Abuse and NeglectAN13-59.4%Terminate Parental RightsTP13-31.6%StatusST11-8.3%Show CauseSC10+25.0%TruancyTR8433.3%Voluntary Continuing Services and Support Agreer VA4-33.3%Mental CommitmentMC3-80.0%Non-Family Abuse Protective OrderAP3Relief of CustodyCR24 +100.0%Family Abuse - Protective OrderFP1-50.0%Motion - Protective OrderPP1-Protective OrderPP1-Protective OrderPC1-Child In Need of ServicesCS0-100.0%Juvenile SupportJS0-100.0%OtherOT0-100.0%Qualified Residential TreatmentQR0-100.0%Remand CustodyRC0-100.0%Remand VisitationRV0-100.0%Total1,319-17.8%-2			TD				-2
Terminate Parental RightsTP13-31.6%StatusST11-8.3%Show CauseSC10+25.0%TruancyTR8+33.3%Voluntary Continuing Services and Support Agreer VA4-33.3%Mental CommitmentMC3-80.0%Non-Family Abuse Protective OrderAP3Relief of CustodyCR2+100.0%Family Abuse - Protective OrderFP1-50.0%Motion - Protective OrderPP1-Protective OrderPC1-Child In Need of ServicesCS0-100.0%Juvenile SupportJS0-100.0%Qualified Residential TreatmentQR0-100.0%Remand CustodyRC0-100.0%Total1,319-17.8%-2					•		-19
StatusST11-8.3%Show CauseSC10+25.0%TruancyTR8+33.3%Voluntary Continuing Services and Support Agreent VA4-33.3%Mental CommitmentMC3-33.3%Non-Family Abuse Protective OrderAP3-Relief of CustodyCR24+100.0%Family Abuse - Protective OrderFP1-Protective OrderPC1-Protective OrderPC1-Unamile SupportJS0100.0%Juvenile SupportJS0100.0%OtherOT0-100.0%Qualified Residential TreatmentQR0-100.0%Remand CustodyRC0-100.0%Total1,319-17.8%-2					•		-6
Show CauseSC10+25.0%TruancyTR8+33.3%Voluntary Continuing Services and Support Agreen VA4Mental CommitmentMC3Non-Family Abuse Protective OrderAP3Relief of CustodyCR2Family Abuse - Protective OrderFP1Motion - Protective OrderMP1Protective OrderPC1Protective OrderPC1Protective OrderPC1OtherOT0OtherOT0Qualified Residential TreatmentQRQualified Residential TreatmentRCQR0100.0%Remand CustodyRC0Total1,319Total1,319					•		-1
TruancyTR8+ 33.3%Voluntary Continuing Services and Support AgreerVA-33.3%Mental CommitmentMC3-80.0%Non-Family Abuse Protective OrderAP3Relief of CustodyCR2+100.0%Family Abuse - Protective OrderFP1Motion - Protective OrderFP1Protective OrderPC1Protective OrderPC1Unvenile SupportJS0Juvenile SupportJS0OtherOT0Qualified Residential TreatmentQRQualified Residential TreatmentRC0Remand CustodyRC0Total1,319-2							+2
Voluntary Continuing Services and Support Agreer VA 4 Voluntary Continuing Services and Support Agreer VA Mental Commitment MC 3 -80.0% Non-Family Abuse Protective Order AP 3 -80.0% Relief of Custody CR 2 +100.0% Family Abuse - Protective Order FP 1 -50.0% Motion - Protective Order PP 1 - Protective Order PC 1 - Protective Order PC 1 - Uvenile Support JS 0 Voluntary Juvenile Support JS 0 Voluntary Qualified Residential Treatment QR 0 Voluntary Qualified Residential Treatment QR Voluntary - Qualified Residential Treatment QR Voluntary - Remand Custody RC 0 Voluntary - Total RV 0 Voluntary - -							+2
Mental CommitmentMC380.0%Non-Family Abuse Protective OrderAP3Relief of CustodyCR2+100.0%Family Abuse - Protective OrderFP1Motion - Protective OrderMP1Protective OrderPC1Protective OrderPC1Unvenile SupportJS0-100.0%Juvenile SupportJS0-100.0%OtherOT0-100.0%Qualified Residential TreatmentQR0Remand CustodyRC0-100.0%Total1,319-17.8%-2							-2
Non-Family Abuse Protective Order AP 3 Image: CR 2 Image: H100.0% Relief of Custody CR 2 Image: H100.0% Im			•				-12
Relief of Custody CR 2 +100.0% Family Abuse - Protective Order Motion - Protective Order Protective Order PC A - Protective Order PC 1 - - Child In Need of Services CS 0 - - Juvenile Support JS 0 - - Other OT 0 - - Qualified Residential Treatment QR 0 - - Remand Custody RC 0 - - - Total RV 0 - - -						00.070	-
Family Abuse - Protective OrderFP1V-50.0%Motion - Protective OrderMP1A-Protective OrderPC1A-Child In Need of ServicesCS0V-100.0%Juvenile SupportJS0V-100.0%OtherOT0V-100.0%Qualified Residential TreatmentQR0V-100.0%Remand CustodyRC0V-100.0%Total1,319V-17.8%-2						+100.0%	+1
Motion - Protective OrderMP1A-Protective OrderPC1A-Child In Need of ServicesCS0V-100.0%Juvenile SupportJS0V-100.0%OtherOT0V-100.0%Qualified Residential TreatmentQR0V-100.0%Remand CustodyRC0V-100.0%Total1,319V-17.8%-2				2 1			-1
Protective OrderPC1A-Child In Need of ServicesCS0✓-100.0%Juvenile SupportJS0✓-100.0%OtherOT0✓-100.0%Qualified Residential TreatmentQR0✓-100.0%Remand CustodyRC0✓-100.0%Remand VisitationRV0✓-100.0%Total1,319✓-17.8%-2		· · ·		1		-	+1
Child In Need of Services CS 0 -100.0% Juvenile Support JS O -100.0% Other OT O -100.0% Qualified Residential Treatment QR -100.0% -100.0% -100.0% Remand Custody RC 0 -100.0% -100.0% -100.0% -100.0% Total Rev 0 -17.8% -2 				1		_	+1
Juvenile Support JS O ▼ -100.0% Other OT O ▼ -100.0% Qualified Residential Treatment QR O ▼ -100.0% Remand Custody RC O ▼ -100.0% Remand Visitation RV O ▼ -100.0% Total 1,319 ▼ -17.8% -2				0		-100.0%	-8
Other OT O -100.0% Qualified Residential Treatment QR QR				-			-1
Qualified Residential Treatment QR O -100.0% Remand Custody RC Q -100.0% -100.0							-3
Remand Custody RC 0 -100.0% Remand Visitation RV 0 -100.0% Total 1,319 -17.8% -2				•			-1
Remand Visitation RV 0 -100.0% Total 1,319 -17.8% -2				-			-3
Total 1,319 -17.8% -2		5		v			-3
				V			-285
GRAIND IOTAL 3,242 • -10.3% -3				-			-372
		GKAND IUIAL		5,242	•	-10.3%	-37

* Compared to same time period as previous year

** Case Type Categories are defined in the 2017 Virginia Judicial Workload Assessment

The data reported reflect the case management system. The case types reported may not necessitate judicial involvement.

4/14/2025 10:38:44AM

Richmond District: 13 FIPS: 760

January 2025 thru March 2025 Dispositions (Compared to January 2024 thru March 2024)

District: 13 FIPS: 760

Dispositions by Major Case Category**				
Category	Summary	Change	% Change	Absolute Change
Adult Criminal	777	•	-16.7%	-156
Child Dependency	153	▼	-21.5%	-42
Child in Need of Services/Supervision	9	A	-35.7%	-5
Custody and Visitation	814	•	-18.8%	-188
Delinquency	232	A	-11.5%	-30
Juvenile Miscellaneous	11	▼	-8.3%	-1
New to Workload Study	51		+59.4%	+19
Other	428	A	-2.3%	-10
Protective Orders	132	A	-5.0%	-7
Support	611	▼	+11.3%	+62
Traffic	24	•	-36.8%	-14
GRAND TOTAL	3,242	•	-10.3%	-372

* Compared to same time period as previous year

** Case Type Categories are defined in the 2017 Virginia Judicial Workload Assessment

The data reported reflect the case management system. The case types reported may not necessitate judicial involvement.

January 2025 thru March 2025 Dispositions (Compared to January 2024 thru March 2024)



Dispositions by Division & Code

Division	Case Type Description	Code	Summary	Change	% Change	Absolute Change
Adult	Show Cause	SC	486	▼	-9.8%	-53
Auun	Misdemeanor	CM	416	A	+7.2%	+28
	Civil Support	VS	407	•	-25.9%	-142
	Capias	CA	300		+14.1%	+37
	Other	ОТ	245	•	-16.9%	-50
	Felony	CF	167		+1.2%	+2
	Family Abuse - Protective Order	FP	164	▼	-7.9%	-14
	Motion - Protective Order	MP	28		+7.7%	+2
	Non-Family Abuse Protective Order	AP	8		+166.7%	+5
	Remand Support	RS	8	•	-50.0%	-8
	Violation of Protective Order	PV	8	•	-33.3%	-4
	Restricted License for Non-Support	SL	2	· · · ·	-60.0%	-3
	Total		2,239	•	-8.2%	-200
1	Custody Visitation	CV	1,265	•	-20.6%	-328
Juvenile	Misdemeanor	DM	254	T	-3.8%	-10
	Traffic	Т	135	•	-15.6%	-25
	Felony	DF	131		+48.9%	+43
	Special Immigrant Juvenile Status	SI	45		+36.4%	+12
	Show Cause	SC	43		+46.7%	+14
	Permanency Planning	PH	44		+8.1%	+3
	Foster Care Review	FC	39		+21.9%	+7
	Abuse and Neglect	AN	36		+33.3%	+9
		PT			+33.3%	+9
	Paternity	ST	27		+0.0%	—
	Status		21			+1
	Initial Foster Care	IF	16	<u> </u>	-33.3%	-8
	Child In Need of Services	CS	15	•	-25.0%	-5
	Temporary Detention Order	TD	13		+44.4%	+4
	Terminate Parental Rights	TP	10	•	-37.5%	-6
	Non-Family Abuse Protective Order	AP	9	•	-18.2%	-2
	Capias	CA	8		-33.3%	-4
	Relief of Custody	CR	6	A	+100.0%	+3
	Remand Visitation	RV	5	•	-72.2%	-13
	Remand Custody	RC	4	•	-77.8%	-14
	Voluntary Continuing Services and Support	t Agreen VA	4		+33.3%	+1
	Truancy	TR	3		+50.0%	+1
	Emergency Custody Order	EC	2	\Leftrightarrow		-
	Mental Commitment	MC	2		+100.0%	+1
	Motion - Protective Order	MP	2	A	+100.0%	+1
	Family Abuse - Protective Order	FP	1		-	+1
	Emancipation	EP	0	•	-100.0%	-1
	Other	ОТ	0	•	-100.0%	-2
	Total		2,137	•	-12.8%	-315
	GRAND TOTAL		4,376	•	-10.5%	-515

* Compared to same time period as previous year

** Case Type Categories are defined in the 2017 Virginia Judicial Workload Assessment

The data reported reflect the case management system. The case types reported may not necessitate judicial involvement.

4/14/2025 10:38:44AM

District: 14 FIPS: 087

January 2025 thru March 2025 Dispositions (Compared to January 2024 thru March 2024)

District: 14 FIPS: 087

Henrico

Dispositions by Major Case Category**				
Category	Summary	Change	% Change	Absolute Change
Adult Criminal	988	▼	+4.4%	+42
Child Dependency	151		+6.3%	+9
Child in Need of Services/Supervision	18		-18.2%	-4
Custody and Visitation	1,292	•	-20.1%	-326
Delinquency	437		+10.9%	+43
Juvenile Miscellaneous	21	\blacksquare		0
New to Workload Study	45		+36.4%	+12
Other	279	•	-22.7%	-82
Protective Orders	212		-3.2%	-7
Support	798	•	-18.2%	-177
Traffic	135	•	-15.6%	-25
GRAND TOTAL	4,376	•	-10.5%	-515

* Compared to same time period as previous year

** Case Type Categories are defined in the 2017 Virginia Judicial Workload Assessment

The data reported reflect the case management system. The case types reported may not necessitate judicial involvement.

January 2025 thru March 2025 Dispositions (Compared to January 2024 thru March 2024)



Dispositions by Division & Code

Division	Case Type Description	Code	Summary	Change	% Change	Absolute Change
Adult	Show Cause	SC	74		+42.3%	+22
	Misdemeanor	CM	64	•	-14.7%	-11
	Other	ОТ	55		+89.7%	+26
	Civil Support	VS	40	▼	-48.7%	-38
	Capias	CA	33		+106.3%	+17
	Felony	CF	31		+3.3%	+1
	Family Abuse - Protective Order	FP	21	•	-36.4%	-12
	Non-Family Abuse Protective Order	AP	4		+100.0%	+2
	Remand Support	RS	3	•	-25.0%	-1
	Restricted License for Non-Support	SL	2		-	+2
	Violation of Protective Order	PV	2	\Leftrightarrow		-
	Motion - Protective Order	MP	1	•	-75.0%	-3
	Violation Family Abuse Protective Order	PS	0		-100.0%	-1
	Total		330		1.2%	+4
Juvenile	Custody Visitation	CV	122	•	-35.8%	-68
Juvenne	Traffic	Т	20		+122.2%	+11
	Misdemeanor	DM	12	▼	-25.0%	-4
	Paternity	PT	12		+200.0%	+8
	Felony	DF	7		+16.7%	+1
	Non-Family Abuse Protective Order	AP	7		+133.3%	+4
	Child In Need of Services	CS	6		+200.0%	+4
	Foster Care Review	FC	4	A	+100.0%	+2
	Remand Custody	RC	4		-	+4
	Truancy	TR	4		+300.0%	+3
	Capias	CA	3		-	+3
	Show Cause	SC	3		+50.0%	+1
	Status	ST	3		+50.0%	+1
	Other	ОТ	2		-	+2
	Remand Visitation	RV	2		-	+2
	Civil Violation	CI	1		-	+1
	Emergency Custody Order	EC	1	\Leftrightarrow		-
	Relief of Custody	CR	1		-	+1
	Voluntary Continuing Services and Support	Agreen VA	1		-	+1
	Permanency Planning	PH	0	•	-100.0%	-1
	Temporary Detention Order	TD	Ő	▼	-100.0%	-1
	Total		215	•	-10.4%	-25
	GRAND TOTAL		545	•	-3.7%	-21

Dispositions by Major Case Category**

Category	Summary	Change	% Change	Absolute Change
Adult Criminal	133	•	-6.3%	-9
Child Dependency	6		+100.0%	+3
Child in Need of Services/Supervision	11		+266.7%	+8
Custody and Visitation	134		-30.9%	-60
Delinquency	24			0
Juvenile Miscellaneous	3		+50.0%	+ 1

* Compared to same time period as previous year

** Case Type Categories are defined in the 2017 Virginia Judicial Workload Assessment

The data reported reflect the case management system. The case types reported may not necessitate judicial involvement.

4/14/2025 10:38:44AM

FIPS: 033

District: 15

January 2025 thru March 2025 Dispositions (Compared to January 2024 thru March 2024)

District: 15 FIPS: 033

Caroline

New to Workload Study	1		-	+1
Other	67		+91.4%	+32
Protective Orders	33	▲	-21.4%	-9
Support	113	A	+0.9%	+1
Traffic	20	A	+122.2%	+11
GRAND TOTAL	545	▼	-3.7%	-21

* Compared to same time period as previous year


** Case Type Categories are defined in the 2017 Virginia Judicial Workload Assessment

The data reported reflect the case management system. The case types reported may not necessitate judicial involvement.

4/14/2025 10:38:44AM

Source: SCV-SQL-Information

January 2025 thru March 2025 Dispositions (Compared to January 2024 thru March 2024)



Dispositions by Division & Code

Division	Case Type Description	Code	Summary	Change	% Change	Absolute Change
Adult	Misdemeanor	CM	30		+42.9%	+9
Auun	Show Cause	SC	30		+400.0%	+24
	Other	ОТ	24		+26.3%	+5
	Civil Support	VS	10	▼	-41.2%	-7
	Family Abuse - Protective Order	FP	5	A	+150.0%	+3
	Felony	CF	5	•	-28.6%	-2
	Capias	CA	3		+50.0%	+1
	Motion - Protective Order	MP	1	▼	-66.7%	-2
	Total		108	A	40.3%	+31
Juvenile	Custody Visitation	CV	22	•	-8.3%	-2
Juvenne	Traffic	Т	14		+250.0%	+10
	Show Cause	SC	8		-	+8
	Foster Care Review	FC	2		+100.0%	+1
	Misdemeanor	DM	2	•	-71.4%	-5
	Felony	DF	1	▼	-80.0%	-4
	Paternity	PT	1		-	+1
	Permanency Planning	PH	1	\Leftrightarrow		-
	Status	ST	1	\Leftrightarrow		-
	Truancy	TR	1		-	+1
	Mental Commitment	MC	0	V	-100.0%	-1
	Total		53		20.5%	+9
	GRAND TOTAL		161		33.1%	+40

Dispositions by Major Case Category**

Summary	Change	% Change	Absolute Change
61		+84.8%	+28
3	A	+50.0%	+1
1		-	+1
23		-4.2%	-1
11		-8.3%	-1
1	\Leftrightarrow		0
24	▼	+20.0%	+4
6	A	+20.0%	+1
17		-15.0%	-3
14		+250.0%	+10
161		33.1%	+40
	61 3 1 23 11 1 24 6 17 14	$ \begin{array}{c c} 61 & \\ 3 & \\ 1 & \\ 23 & \\ 11 & \\ 1 & \\ 24 & \\ 6 & \\ 17 & \\ 14 & \\ \end{array} $	$ \begin{array}{c ccccccccccccccccccccccccccccccccccc$

* Compared to same time period as previous year


** Case Type Categories are defined in the 2017 Virginia Judicial Workload Assessment

The data reported reflect the case management system. The case types reported may not necessitate judicial involvement.

4/14/2025 10:38:44AM

Essex

January 2025 thru March 2025 Dispositions (Compared to January 2024 thru March 2024)



Dispositions by Division & Code

Division	Case Type Description	Code	Summary	Change	% Change	Absolute Change
Adult	Civil Support	VS	71		+61.4%	+27
Addit	Misdemeanor	CM	57		+3.6%	+2
	Other	ОТ	54	▼	+8.0%	+4
	Show Cause	SC	53		+60.6%	+2(
	Family Abuse - Protective Order	FP	33	A	+73.7%	+14
	Capias	CA	30		+275.0%	+22
	Felony	CF	20		+81.8%	+ 5
	Violation of Protective Order	PV	6		+50.0%	+2
	Motion - Protective Order	MP	3		+50.0%	+
	Non-Family Abuse Protective Order	AP	1		-50.0%	- '
	Remand Support	RS	0		-100.0%	- 1
	Total		328		43.2%	+99
uvenile	Custody Visitation	CV	178		+34.8%	+46
	Misdemeanor	DM	27	•	-35.7%	-15
	Terminate Parental Rights	ТР	13		+550.0%	+11
	Felony	DF	11	•	-45.0%	-9
	Initial Foster Care	IF	10	•	-23.1%	-3
	Traffic	Т	10		-64.3%	-18
	Abuse and Neglect	AN	8	•	-60.0%	-12
	Permanency Planning	PH	8		+60.0%	+3
	Mental Commitment	MC	7	•	-30.0%	-3
	Paternity	PT	7		+16.7%	+1
	Foster Care Review	FC	4	•	-69.2%	-0
	Status	ST	4		-20.0%	-1
	Child In Need of Services	CS	3		-	+3
	Special Immigrant Juvenile Status	SI	3		-	+3
	Truancy	TR	3		+200.0%	+2
	Capias	CA	2		-	+2
	Emancipation	EP	1		-	+ '
	Emergency Custody Order	EC	1	•	-50.0%	- 1
	Entrustment	ET	1	\leftrightarrow		
	Show Cause	SC	1	•	-50.0%	- 1
	Voluntary Continuing Services and Support	t Agreen VA	1		-	+
Civil Violation Non-Family Abuse Protective O Relief of Custody Remand Custody		CI	0	•	-100.0%	- '
	Non-Family Abuse Protective Order	AP	0	▼	-100.0%	- ^
		CR	0	•	-100.0%	-3
		RC	0	•	-100.0%	- 1
	Remand Visitation	RV	0	•	-100.0%	- ^
	Temporary Detention Order	TD	0	•	-100.0%	-2
	Total		303	•	-2.6%	-8
	GRAND TOTAL		631		16.9%	+91

Dispositions by Major Case Category**

Category	Summary	Change	% Change	Absolute Change
Adult Criminal	142		+44.9%	+44
Child Dependency	45	A	-21.1%	-12
Child in Need of Services/Supervision	6		+500.0%	+5

* Compared to same time period as previous year

** Case Type Categories are defined in the 2017 Virginia Judicial Workload Assessment

The data reported reflect the case management system. The case types reported may not necessitate judicial involvement.

4/14/2025 10:38:44AM

Fredericksburg

FIPS: 630

District: 15

January 2025 thru March 2025 Dispositions (Compared to January 2024 thru March 2024)

Fredericksburg District: 15 FIPS: 630

Custody and Visitation	185		+34.1%	+47
Delinquency	41		-35.9%	-23
Juvenile Miscellaneous	5			0
New to Workload Study	3		+200.0%	+2
Other	62	•	-7.5%	-5
Protective Orders	37	▼	+54.2%	+13
Support	95		+66.7%	+38
Traffic	10	▼	-64.3%	-18
GRAND TOTAL	631		16.9%	+91

* Compared to same time period as previous year

** Case Type Categories are defined in the 2017 Virginia Judicial Workload Assessment

The data reported reflect the case management system. The case types reported may not necessitate judicial involvement.

January 2025 thru March 2025 Dispositions (Compared to January 2024 thru March 2024)



Dispositions by Division & Code

Division	Case Type Description	Code	Summary	Change	% Change	Absolute Change
Adult	Misdemeanor	СМ	141		+24.8%	+28
Adun	Civil Support	VS	111	A	+9.9%	+10
	Show Cause	SC	108		+33.3%	+27
	Other	ОТ	83	▼	+16.9%	+12
	Capias	CA	53	A	+82.8%	+24
	Family Abuse - Protective Order	FP	42	•	-2.3%	-1
	Felony	CF	37	A	+48.0%	+12
	Non-Family Abuse Protective Order	AP	11		+57.1%	+4
	Remand Support	RS	9	A	-	+9
	Violation of Protective Order	PV	8	A	+166.7%	+5
	Motion - Protective Order	MP	6	A	+100.0%	+3
	Protective Order	PC	1		-	+1
	Total	2	610		28.2%	+134
Juvenile	Custody Visitation	CV	271	•	-12.3%	-38
Juvenne	Misdemeanor	DM	67	A	+24.1%	+13
	Felony	DF	32	A	+166.7%	+20
	Traffic	Т	22	•	-54.2%	-26
	Remand Custody	RC	17	A	-	+17
	Remand Visitation	RV	13	A	-	+13
	Foster Care Review	FC	7	•	-66.7%	-14
	Non-Family Abuse Protective Order	AP	5	A	+25.0%	+1
	Permanency Planning	PH	5	•	-44.4%	-4
	Show Cause	SC	5		-16.7%	-1
	Paternity	PT	4	▼	-20.0%	-1
	Truancy	TR	4		+300.0%	+3
	Status	ST	3	•	-50.0%	-3
	Terminate Parental Rights	TP	3		-	+3
	Child In Need of Services	CS	2	•	-66.7%	-4
	Other	ОТ	2	\Leftrightarrow		-
	Voluntary Continuing Services and Support	rt Agreen VA	2	•	-60.0%	-3
	Abuse and Neglect	AN	1	•	-83.3%	-5
Mental Co	Mental Commitment	MC	1		-	+1
	Temporary Detention Order	TD	1		-	+1
	Capias	CA	0	•	-100.0%	-5
	Emancipation	EP	Ő	•	-100.0%	-1
	Initial Foster Care	IF	Ő	•	-100.0%	-7
	Total		467	•	-7.9%	-40
	GRAND TOTAL		1,077		9.6%	+94

Dispositions by Major Case Category**

Category	Summary	Change	% Change	Absolute Change
Adult Criminal	293		+55.9%	+105
Child Dependency	18	A	-62.5%	-30
Child in Need of Services/Supervision	8		+14.3%	+1
Custody and Visitation	275	•	-12.4%	-39
Delinquency	102		+32.5%	+25
Juvenile Miscellaneous	3	•	-57.1%	-4

* Compared to same time period as previous year

** Case Type Categories are defined in the 2017 Virginia Judicial Workload Assessment

The data reported reflect the case management system. The case types reported may not necessitate judicial involvement.

January 2025 thru March 2025 Dispositions (Compared to January 2024 thru March 2024)

District: 15 FIPS: 085

Hanover


Other	126		+72.6%	+53
Protective Orders	64	A	+12.3%	+7
Support	166	A	+1.2%	+2
Traffic	22	▼	-54.2%	-26
GRAND TOTAL	1,077	A	9.6%	+94

* Compared to same time period as previous year

** Case Type Categories are defined in the 2017 Virginia Judicial Workload Assessment

The data reported reflect the case management system. The case types reported may not necessitate judicial involvement.

January 2025 thru March 2025 Dispositions (Compared to January 2024 thru March 2024)



Dispositions by Division & Code

Division	Case Type Description	Code	Summary	Change	% Change	Absolute Change
Adult	Civil Support	VS	26	▼	-42.2%	-19
Auun	Show Cause	SC	25		+47.1%	+8
	Other	ОТ	24		+4.3%	+1
	Misdemeanor	CM	21	•	-16.0%	-4
	Family Abuse - Protective Order	FP	17		+88.9%	+8
	Felony	CF	17		+41.7%	+5
	Capias	CA	11		+37.5%	+3
	Motion - Protective Order	MP	2	\Leftrightarrow		-
	Non-Family Abuse Protective Order	AP	2		-	+2
	Remand Support	RS	2	▼	-33.3%	-1
	Violation of Protective Order	PV	1		-	+1
	Total		148		2.8%	+4
Juvenile	Custody Visitation	CV	162		+54.3%	+57
Juvenne	Misdemeanor	DM	22	A	+57.1%	+8
	Traffic	Т	9		+28.6%	+2
	Truancy	TR	8		+300.0%	+6
	Permanency Planning	PH	5	•	-16.7%	-1
	Abuse and Neglect	AN	4	•	-60.0%	-6
	Child In Need of Services	CS	4	A	+300.0%	+3
	Voluntary Continuing Services and Suppor	t Agreen VA	4		+300.0%	+3
	Civil Violation	CI	3	•	-25.0%	-1
	Paternity	PT	3	•	-40.0%	-2
	Felony	DF	2	•	-81.8%	-9
	Non-Family Abuse Protective Order	AP	2	A	+100.0%	+1
	Remand Custody	RC	2	•	-33.3%	-1
	Remand Visitation	RV	2	•	-33.3%	-1
	Terminate Parental Rights	ТР	2	A	+100.0%	+1
	Foster Care Review	FC	1	A	-	+1
	Juvenile Support	JS	1		-	+1
	Motion - Protective Order	MP	1	A	-	+1
Othe Cap	Other	ОТ	1		-	+1
	Capias	CA	0	•	-100.0%	-1
	Initial Foster Care	IF	Ō	•	-100.0%	-2
	Special Immigrant Juvenile Status	SI	0	•	-100.0%	-1
	Status	ST	Ō	▼	-100.0%	-1
	Total		238		33.0%	+59
	GRAND TOTAL		386		19.5%	+63

Dispositions by Major Case Category**

Category	Summary	Change	% Change	Absolute Change
Adult Criminal	73		+32.7%	+18
Child Dependency	16		-20.0%	-4
Child in Need of Services/Supervision	12		+300.0%	+9
Custody and Visitation	165		+50.0%	+55
Delinquency	24	•	-7.7%	-2
Juvenile Miscellaneous	0	▼	-100.0%	-1

* Compared to same time period as previous year

** Case Type Categories are defined in the 2017 Virginia Judicial Workload Assessment

The data reported reflect the case management system. The case types reported may not necessitate judicial involvement.

4/14/2025 10:38:44AM

King George

District: 15 FIPS: 099

January 2025 thru March 2025 Dispositions (Compared to January 2024 thru March 2024)

King George District: 15 FIPS: 099

New to Workload Study	3	▼	-40.0%	-2
Other	31	A	-3.1%	-1
Protective Orders	24		+100.0%	+12
Support	29	A	-44.2%	-23
Traffic	9		+28.6%	+2
GRAND TOTAL	386	A	19.5%	+63

* Compared to same time period as previous year

** Case Type Categories are defined in the 2017 Virginia Judicial Workload Assessment

The data reported reflect the case management system. The case types reported may not necessitate judicial involvement.

January 2025 thru March 2025 Dispositions (Compared to January 2024 thru March 2024)



Dispositions by Division & Code

Division	Case Type Description	Code	Summary	Change	% Change	Absolute Change
Adult	Misdemeanor	СМ	16		+166.7%	+10
Auun	Civil Support	VS	14	▼	-33.3%	-7
	Show Cause	SC	13	•	-13.3%	-2
	Other	ОТ	10	▼	-33.3%	-5
	Felony	CF	4		-	+4
	Capias	CA	3	•	-72.7%	-8
	Family Abuse - Protective Order	FP	2		+100.0%	+1
	Motion - Protective Order	MP	2		+100.0%	+1
	Non-Family Abuse Protective Order	AP	0	▼	-100.0%	-1
	Total		64	▼	-9.9%	-7
Juvenile	Custody Visitation	CV	34	•	-2.9%	-1
Juvenne	Misdemeanor	DM	26		+136.4%	+15
	Child In Need of Services	CS	4		+300.0%	+3
	Felony	DF	3		-	+3
	Show Cause	SC	3		-	+3
	Truancy	TR	3		-	+3
	Abuse and Neglect	AN	2		-	+2
	Foster Care Review	FC	2	A	-	+2
	Traffic	Т	0		-100.0%	-2
	Total		77		57.1%	+28
	GRAND TOTAL		141		17.5%	+21

Dispositions by Major Case Category**

Category	Summary	Change	% Change	Absolute Change
Adult Criminal	31		+34.8%	+8
Child Dependency	4		-	+4
Child in Need of Services/Supervision	8	A	+700.0%	+7
Custody and Visitation	34	•	-2.9%	-1
Delinquency	31	A	+181.8%	+20
Other	10	▼	-33.3%	-5
Protective Orders	4		+33.3%	+1
Support	19	▼	-36.7%	-11
Traffic	0	•	-100.0%	-2
GRAND TOTAL	141	A	17.5%	+21

* Compared to same time period as previous year

** Case Type Categories are defined in the 2017 Virginia Judicial Workload Assessment

The data reported reflect the case management system. The case types reported may not necessitate judicial involvement.

4/14/2025 10:38:44AM

Lancaster


FIPS: 103

District: 15

January 2025 thru March 2025 Dispositions (Compared to January 2024 thru March 2024)

Northumberland

District: 15 FIPS: 133



Dispositions by Division & Code

Division	Case Type Description	Code	Summary	Change	% Change	Absolute Change
Adult	Show Cause	SC	32		+220.0%	+22
Auun	Misdemeanor	CM	31		+19.2%	+5
	Violation of Protective Order	PV	21	A	+2,000.0%	+20
	Civil Support	VS	14	A	+16.7%	+2
	Other	ОТ	8	•	-38.5%	-5
	Capias	CA	3	\Leftrightarrow		-
	Felony	CF	2	•	-60.0%	-3
	Non-Family Abuse Protective Order	AP	2	A	+100.0%	+1
	Family Abuse - Protective Order	FP	1	•	-88.9%	-8
	Total		114		42.5%	+34
Juvenile	Custody Visitation	CV	27	•	-15.6%	-5
Juvenne	Misdemeanor	DM	19		+216.7%	+13
	Child In Need of Services	CS	3		+50.0%	+1
	Foster Care Review	FC	3	A	+50.0%	+1
	Felony	DF	2	A	+100.0%	+1
	Truancy	TR	2	\Leftrightarrow		-
	Emergency Custody Order	EC	1		-	+1
	Status	ST	1			-
	Traffic	Т	1	•	-66.7%	-2
	Non-Family Abuse Protective Order	AP	0	•	-100.0%	-1
	Paternity	PT	0	•	-100.0%	-2
	Show Cause	SC	0	•	-100.0%	-2
	Total		59		9.3%	+5
	GRAND TOTAL		173		29.1%	+39

Dispositions by Major Case Category**

Category	Summary	Change	% Change	Absolute Change
Adult Criminal	80		+95.1%	+39
Child Dependency	3	A	+50.0%	+1
Child in Need of Services/Supervision	5		+25.0%	+1
Custody and Visitation	27	•	-20.6%	-7
Delinquency	21	A	+133.3%	+12
Juvenile Miscellaneous	1			0
Other	9		-30.8%	-4
Protective Orders	3	•	-72.7%	-8
Support	23	A	+43.8%	+7
Traffic	1	▼	-66.7%	-2
GRAND TOTAL	173	•	29.1%	+39

* Compared to same time period as previous year


** Case Type Categories are defined in the 2017 Virginia Judicial Workload Assessment

The data reported reflect the case management system. The case types reported may not necessitate judicial involvement.

January 2025 thru March 2025 Dispositions (Compared to January 2024 thru March 2024)

Richmond County

District: 15 FIPS: 159



Dispositions by Division & Code

Case Type Description	Code	Summary	Change	% Change	Absolute Change
Civil Support	VS	13		+160.0%	+8
Other	ОТ	11		+37.5%	+3
Misdemeanor	CM	9		+28.6%	+2
Show Cause	SC	7		+16.7%	+1
Family Abuse - Protective Order	FP	6		+50.0%	+2
Felony	CF	1	•	-75.0%	-3
Capias	CA	0	▼	-100.0%	-3
Restricted License for Non-Support	SL	0	▼	-100.0%	-1
Total		47		23.7%	+9
Custody Visitation	CV	24	A	+4.3%	+1
Felony	DF	4		-	+4
Misdemeanor	DM	3		+50.0%	+1
Traffic	Т	2	▼	-33.3%	-1
Abuse and Neglect	AN	1	\Leftrightarrow		-
Child In Need of Services	CS	1	\Leftrightarrow		-
Paternity	PT	1		-	+1
Show Cause	SC	1		-	+1
Status	ST	0	▼	-100.0%	-1
Truancy	TR	0	▼	-100.0%	-1
Total		37	A	15.6%	+5
GRAND TOTAL		84	A	20.0%	+14
	Civil Support Other Misdemeanor Show Cause Family Abuse - Protective Order Felony Capias Restricted License for Non-Support Total Custody Visitation Felony Misdemeanor Traffic Abuse and Neglect Child In Need of Services Paternity Show Cause Status Truancy Total	Civil SupportVSOtherOTMisdemeanorCMShow CauseSCFamily Abuse - Protective OrderFPFelonyCFCapiasCARestricted License for Non-SupportSLTotalCustody VisitationCVFelonyPelonyDFMisdemeanorDMTrafficTAbuse and NeglectANChild In Need of ServicesCSPaternityPTShow CauseSCStatusSTTruancyTRTotal	Civil SupportVS13OtherOT11MisdemeanorCM9Show CauseSC7Family Abuse - Protective OrderFP6FelonyCF1CapiasCA0Restricted License for Non-SupportSL0Total47Custody VisitationCV24FelonyDF4MisdemeanorDM3TrafficT2Abuse and NeglectAN1Child In Need of ServicesCS1PaternityPT1Show CauseSC1StatusST0TruancyTR0Total37	Civil SupportVS13OtherOT11MisdemeanorCM9Show CauseSC7Family Abuse - Protective OrderFP6FelonyCF1VCapiasCA0VRestricted License for Non-SupportSL0VTotal47▲Custody VisitationCV24▲FelonyDF4▲MisdemeanorDM3▲TrafficT2VAbuse and NeglectAN1Child In Need of ServicesCS1PaternityPT1▲Show CauseSC1✓StatusST0VTotal37▲	Civil SupportVS13▲+160.0%OtherOT11▲+37.5%MisdemeanorCM9▲+28.6%Show CauseSC7▲+16.7%Family Abuse - Protective OrderFP6▲+50.0%FelonyCF1▼-75.0%CapiasCA0▼-100.0%Restricted License for Non-SupportSL0▼-100.0%Total47▲23.7%Custody VisitationCV24▲+4.3%FelonyDF4▲-MisdemeanorDM3▲+50.0%TrafficT2▼-33.3%Abuse and NeglectAN1⇔Child In Need of ServicesCS1↔CauseSC1▲-Show CauseSC1▲-Show CauseSC1▲-StatusST0▼-100.0%TruancyTR0▼-100.0%Total37▲15.6%

Dispositions by Major Case Category**

Category	Summary	Change	% Change	Absolute Change
Adult Criminal	13	•	-23.5%	-4
Child Dependency	1	\Leftrightarrow		0
Child in Need of Services/Supervision	1	▼	-50.0%	-1
Custody and Visitation	25		+8.7%	+2
Delinquency	8		+300.0%	+6
Juvenile Miscellaneous	0	▼	-100.0%	-1
Other	11	A	+37.5%	+3
Protective Orders	6	A	+50.0%	+2
Support	17	A	+88.9%	+8
Traffic	2	•	-33.3%	-1
GRAND TOTAL	84		20.0%	+14

* Compared to same time period as previous year


** Case Type Categories are defined in the 2017 Virginia Judicial Workload Assessment

The data reported reflect the case management system. The case types reported may not necessitate judicial involvement.

January 2025 thru March 2025 Dispositions (Compared to January 2024 thru March 2024)

Spotsylvania

District: 15 FIPS: 177



Dispositions by Division & Code

Division	Case Type Description	Code	Summary	Change	% Change	Absolute Change
Adult	Civil Support	VS	273		+18.2%	+42
Adult	Show Cause	SC	269		+43.9%	+82
	Misdemeanor	CM	222		+53.1%	+77
	Other	ОТ	148	▼	-8.1%	-13
	Felony	CF	98	\Leftrightarrow		-
	Family Abuse - Protective Order	FP	89		+17.1%	+13
	Capias	CA	86		+104.8%	+44
	Motion - Protective Order	MP	22	•	-15.4%	-4
	Remand Support	RS	16	•	-40.7%	-11
	Violation of Protective Order	PV	7		+250.0%	+5
	Non-Family Abuse Protective Order	AP	6	A	+20.0%	+1
	Protective Order	PC	1		-	+1
	Restricted License for Non-Support	SL	1	\Leftrightarrow		-
	Criminal Support	CS	0	•	-100.0%	-3
	Total		1,238		23.3%	+234
Juvenile	Custody Visitation	CV	661	•	-1.6%	-11
Juvenne	Misdemeanor	DM	105	•	-10.3%	-12
	Felony	DF	52	A	+57.6%	+19
	Paternity	PT	35	A	+29.6%	+8
	Traffic	Т	34	A	+36.0%	+9
	Remand Custody	RC	24	•	-4.0%	-1
	Remand Visitation	RV	22	▼	-12.0%	-3
	Foster Care Review	FC	18	A	+100.0%	+9
	Special Immigrant Juvenile Status	SI	18		+1,700.0%	+17
	Status	ST	12	\Leftrightarrow		-
	Truancy	TR	11	•	-31.3%	-5
	Show Cause	SC	8	▼	-50.0%	-8
	Child In Need of Services	CS	7	\Leftrightarrow		-
	Initial Foster Care	IF	7		+75.0%	+3
	Voluntary Continuing Services and Suppor	rt Agreen VA	7	•	-36.4%	-4
	Child at Risk	RI	6		+200.0%	+4
	Permanency Planning	PH	5	•	-37.5%	-3
	Temporary Detention Order	TD	5		+66.7%	+2
	Abuse and Neglect	AN	4	•	-73.3%	-11
	Capias	CA	3		+200.0%	+2
	Emergency Custody Order	EC	3			+3
	Other	ОТ	1	•	-50.0%	-1
	Relief of Custody	CR	1	•	-75.0%	-3
	Motion - Protective Order	MP	0	•	-100.0%	-2
	Non-Family Abuse Protective Order	AP	Ő	•	-100.0%	-8
	Terminate Parental Rights	ТР	0	•	-100.0%	-1
	Total		1,049		0.3%	+3
	GRAND TOTAL		2,287		11.6%	+237

* Compared to same time period as previous year

** Case Type Categories are defined in the 2017 Virginia Judicial Workload Assessment

The data reported reflect the case management system. The case types reported may not necessitate judicial involvement.

January 2025 thru March 2025 Dispositions (Compared to January 2024 thru March 2024)

Spotsylvania District: 15 FIPS: 177

Dispositions by Major Case Category**				
Category	Summary	Change	% Change	Absolute Change
Adult Criminal	536		+49.7%	+178
Child Dependency	48	A	-11.1%	-6
Child in Need of Services/Supervision	18	•	-25.0%	-6
Custody and Visitation	696		-0.4%	-3
Delinquency	168		+1.2%	+2
Juvenile Miscellaneous	12	\Leftrightarrow		0
New to Workload Study	18	A	+1,700.0%	+17
Other	219	A	-9.9%	-24
Protective Orders	117	\blacksquare		0
Support	421		+19.9%	+70
Traffic	34		+36.0%	+9
GRAND TOTAL	2,287		11.6%	+237

* Compared to same time period as previous year

** Case Type Categories are defined in the 2017 Virginia Judicial Workload Assessment

The data reported reflect the case management system. The case types reported may not necessitate judicial involvement.

January 2025 thru March 2025 Dispositions (Compared to January 2024 thru March 2024)



Dispositions by Division & Code

Division	Case Type Description	Code	Summary	Change	% Change	Absolute Change
Adult	Misdemeanor	CM	257	▼	-8.9%	-25
Addit	Civil Support	VS	239		+11.7%	+25
	Other	ОТ	193		-27.7%	-74
	Show Cause	SC	134		-12.4%	-19
	Capias	CA	91		+24.7%	+18
	Family Abuse - Protective Order	FP	74		+21.3%	+13
	Felony	CF	68	•	-29.2%	-28
	Motion - Protective Order	MP	8		+166.7%	+5
	Remand Support	RS	4		+33.3%	+1
	Non-Family Abuse Protective Order	AP	3	•	-70.0%	-7
	Violation of Protective Order	PV	3		-	+3
	Criminal Support	CS	1		-	+1
	Emergency Custody Order	EC	1	•	-50.0%	-1
	Violation Family Abuse Protective Order	PS	0	▼	-100.0%	-1
	Total		1,076	•	-7.6%	-89
Juvenile	Custody Visitation	CV	557	▼	-3.6%	-21
Javenne	Misdemeanor	DM	116	•	-1.7%	-2
	Traffic	Т	50		+6.4%	+3
	Paternity	PT	42	•	-63.5%	-73
	Felony	DF	33	•	-17.5%	-7
	Permanency Planning	PH	30		+200.0%	+20
	Foster Care Review	FC	19		+35.7%	+5
	Status	ST	14	•	-41.7%	-10
	Capias	CA	10		+900.0%	+9
	Show Cause	SC	10	•	-9.1%	-1
	Child In Need of Services	CS	8		+100.0%	+4
	Special Immigrant Juvenile Status	SI	8	•	-55.6%	-10
	Non-Family Abuse Protective Order	AP	7		+250.0%	+5
	Other	ОТ	7	▼	-12.5%	-1
	Remand Custody	RC	5		+25.0%	+1
	Remand Visitation	RV	5	A	+25.0%	+1
	Truancy	TR	4	\Leftrightarrow		-
	Initial Foster Care	IF	3	•	-40.0%	-2
	Temporary Detention Order	TD	3	•	-57.1%	-4
	Family Abuse - Protective Order	FP	2		-	+2
	Terminate Parental Rights	ТР	2	▼	-71.4%	-5
	Voluntary Continuing Services and Support A	Agreen VA	2		-	+2
	Abuse and Neglect	AN	1	•	-85.7%	-6
	Civil Violation	CI	1	▼	-93.8%	-15
	Emergency Custody Order	EC	1	•	-50.0%	-1
	Entrustment	ET	1		-	+1
	Motion - Protective Order	MP	0	•	-100.0%	-1
	Total		941	▼	-10.1%	-106

* Compared to same time period as previous year

** Case Type Categories are defined in the 2017 Virginia Judicial Workload Assessment

The data reported reflect the case management system. The case types reported may not necessitate judicial involvement.

4/14/2025 10:38:44AM

District: 15

January 2025 thru March 2025 Dispositions (Compared to January 2024 thru March 2024)

Dispositions by Major Case Category**				
Category	Summary	Change	% Change	Absolute Change
Adult Criminal	495		-13.5%	-77
Child Dependency	58		+34.9%	+15
Child in Need of Services/Supervision	14		+40.0%	+4
Custody and Visitation	599	•	-13.6%	-94
Delinquency	167		-0.6%	-1
Juvenile Miscellaneous	14	•	-41.7%	-10
New to Workload Study	9	•	-73.5%	-25
Other	219	•	-26.3%	-78
Protective Orders	94		+22.1%	+17
Support	298		+20.6%	+51
Traffic	50		+6.4%	+3
GRAND TOTAL	2,017	▼	-8.8%	-195

* Compared to same time period as previous year


** Case Type Categories are defined in the 2017 Virginia Judicial Workload Assessment

The data reported reflect the case management system. The case types reported may not necessitate judicial involvement.

January 2025 thru March 2025 Dispositions (Compared to January 2024 thru March 2024)

Westmoreland

District: 15 FIPS: 193



Dispositions by Division & Code

Division	Case Type Description	Code	Summary	Change	% Change	Absolute Change
Adult	Show Cause	SC	63		+110.0%	+33
Adult	Misdemeanor	CM	46		+70.4%	+19
	Civil Support	VS	25	•	-39.0%	-16
	Other	ОТ	13	•	-66.7%	-26
	Capias	CA	12		+200.0%	+8
	Family Abuse - Protective Order	FP	7	•	-41.7%	-5
	Felony	CF	6		-45.5%	-5
	Motion - Protective Order	MP	2	•	-33.3%	-1
	Non-Family Abuse Protective Order	AP	2		+100.0%	+1
	Remand Support	RS	1	•	-50.0%	-1
	Total		177	A	4.1%	+7
Juvenile	Custody Visitation	CV	120		+10.1%	+11
Juvenne	Misdemeanor	DM	20		+5.3%	+1
	Child In Need of Services	CS	10		+100.0%	+5
	Traffic	Т	4		-33.3%	-2
	Show Cause	SC	3		+200.0%	+2
	Temporary Detention Order	TD	3		-	+3
	Abuse and Neglect	AN	2		+100.0%	+1
	Foster Care Review	FC	2	\leftrightarrow		-
	Child at Risk	RI	1	•	-50.0%	-1
	Terminate Parental Rights	ТР	1		-	+1
	Truancy	TR	1	▼	-75.0%	-3
	Emergency Custody Order	EC	0	•	-100.0%	-1
	Initial Foster Care	IF	0		-100.0%	-1
	Non-Family Abuse Protective Order	AP	0	▼	-100.0%	-1
	Paternity	PT	0	•	-100.0%	-3
	Permanency Planning	PH	0		-100.0%	-1
	Remand Custody	RC	0	•	-100.0%	-4
	Remand Visitation	RV	0	•	-100.0%	-4
	Voluntary Continuing Services and Suppo	rt Agreen VA	0	•	-100.0%	-1
	Total		167	A	1.2%	+2
	GRAND TOTAL		344		2.7%	+9

Dispositions by Major Case Category**

Summary	Change	% Change	Absolute Change
115		+74.2%	+49
6		-25.0%	-2
11		+22.2%	+2
120	▼	+7.1%	+8
23		+15.0%	+3
17	▲	-66.0%	-33
11	•	-35.3%	-6
37		-21.3%	-10
4	•	-33.3%	-2
344	A	2.7%	+9
	115 6 11 120 23 17 11 37 4	115 ▲ 6 ▲ 11 ▲ 120 ▼ 23 ▲ 17 ▲ 11 ▼ 37 ▲ 4 ▼	$\begin{array}{c c c c c c c c c c c c c c c c c c c $

* Compared to same time period as previous year

** Case Type Categories are defined in the 2017 Virginia Judicial Workload Assessment

The data reported reflect the case management system. The case types reported may not necessitate judicial involvement.

* Compared to same time period as previous year

** Case Type Categories are defined in the 2017 Virginia Judicial Workload Assessment

The data reported reflect the case management system. The case types reported may not necessitate judicial involvement.

January 2025 thru March 2025 Dispositions (Compared to January 2024 thru March 2024)

Albemarle

District: 16 FIPS: 003

2025 Overall GRAND TOTAL Distribution of Caseload		Change*		Percentage (%) of Caseload					
891	+113 14.5%	Adult Juvenile	477 414	54% 46%	18.4% ▲ 10.4% ▲	+74 +39	Adult Juvenile	<u>2024</u> 51.8% 48.2%	<u>2025</u> 53.5% 46.5%
2025 2024	\uparrow	GRAND TOTAL	891	100%	14.5% 🔺	+113	GRAND TOTAL	100%	100%

Dispositions by Division & Code

Division	Case Type Description	Code	Summary	Change	% Change	Absolute Change
Adult	Show Cause	SC	103		+5.1%	+5
Auun	Misdemeanor	СМ	98	A	+14.0%	+12
	Civil Support	VS	91		+56.9%	+33
	Other	ОТ	75		+13.6%	+9
	Capias	CA	34	▼	+36.0%	+9
	Family Abuse - Protective Order	FP	30		+25.0%	+6
	Felony	CF	21	A	+23.5%	+4
	Motion - Protective Order	MP	13		+62.5%	+5
	Violation of Protective Order	PV	6		+20.0%	+1
	Non-Family Abuse Protective Order	AP	3	▼	-80.0%	-12
	Remand Support	RS	2	A	+100.0%	+1
	Violation Family Abuse Protective Order	PS	1		-	+1
	Total		477	A	18.4%	+74
Juvenile	Custody Visitation	CV	222		+24.0%	+43
Juvenne	Traffic	Т	28	▼	-24.3%	-9
	Misdemeanor	DM	27		+8.0%	+2
	Permanency Planning	PH	27		+80.0%	+12
	Foster Care Review	FC	17		+13.3%	+2
	Special Immigrant Juvenile Status	SI	16	A	+77.8%	+7
	Felony	DF	14		+40.0%	+4
	Terminate Parental Rights	ТР	13		+225.0%	+9
	Abuse and Neglect	AN	12	▼	-42.9%	-9
	Initial Foster Care	IF	6	•	-62.5%	-10
	Motion - Protective Order	MP	6	▼	-14.3%	-1
	Remand Custody	RC	6	A	+200.0%	+4
	Remand Visitation	RV	6		+200.0%	+4
	Status	ST	4	A	-20.0%	-1
	Paternity	PT	3	▼	-25.0%	-1
	Truancy	TR	3	\Leftrightarrow		-
	Child In Need of Services	CS	1	•	-80.0%	-4
	Non-Family Abuse Protective Order	AP	1	\Leftrightarrow		-
	Other	ОТ	1	•	-75.0%	-3
	Voluntary Continuing Services and Support	Agreen VA	1	\Leftrightarrow		-
	Emergency Custody Order	EC	0	•	-100.0%	-1
	Relief of Custody	CR	Õ	•	-100.0%	-2
	Temporary Detention Order	TD	Ő	▼	-100.0%	-7
	Total		414		10.4%	+39
	GRAND TOTAL		891		14.5%	+113

Dispositions by Major Case Category**

Category	Summary	Change	% Change	Absolute Change
Adult Criminal	213		+9.8%	+19
Child Dependency	76		+2.7%	+2
Child in Need of Services/Supervision	4	•	-50.0%	-4
Custody and Visitation	225	▼	+23.0%	+42
Delinquency	41		+17.1%	+6
Juvenile Miscellaneous	4	A	-20.0%	-1

* Compared to same time period as previous year

** Case Type Categories are defined in the 2017 Virginia Judicial Workload Assessment

The data reported reflect the case management system. The case types reported may not necessitate judicial involvement.

January 2025 thru March 2025 Dispositions (Compared to January 2024 thru March 2024)

Albemarle District: 16 FIPS: 003

	-3.6% +48.4% -24.3%	-2 +46 -9
▼ ▲		-2 +46
•	-3.6%	-2
	+8.4%	+7
	+77.8%	+7
	▲ ▲	

* Compared to same time period as previous year


** Case Type Categories are defined in the 2017 Virginia Judicial Workload Assessment

The data reported reflect the case management system. The case types reported may not necessitate judicial involvement.

January 2025 thru March 2025 Dispositions (Compared to January 2024 thru March 2024)

Charlottesville

District: 16 FIPS: 540



Dispositions by Division & Code

Division	Case Type Description	Code	Summary	Change	% Change	Absolute Change
Adult	Misdemeanor	СМ	70	▼	-4.1%	-3
Auun	Show Cause	SC	67		+17.5%	+10
	Other	ОТ	60		+30.4%	+14
	Civil Support	VS	48		+84.6%	+22
	Capias	CA	25	•	-19.4%	-6
	Felony	CF	17		+183.3%	+11
	Family Abuse - Protective Order	FP	6	▼	-53.8%	-7
	Violation of Protective Order	PV	5	•	-28.6%	-2
	Non-Family Abuse Protective Order	AP	3		+50.0%	+1
	Motion - Protective Order	MP	2	▼	-33.3%	-1
	Remand Support	RS	1	\Leftrightarrow		-
	Total		304		14.7%	+39
Juvenile	Custody Visitation	CV	54		+3.8%	+2
Juvenne	Permanency Planning	PH	24		+700.0%	+21
	Foster Care Review	FC	17		+112.5%	+9
	Terminate Parental Rights	TP	13	▲	+550.0%	+11
	Abuse and Neglect	AN	12	•	-20.0%	-3
	Initial Foster Care	IF	10		-9.1%	-1
	Felony	DF	7	\Leftrightarrow		-
	Misdemeanor	DM	7	•	-74.1%	-20
	Special Immigrant Juvenile Status	SI	4		+300.0%	+3
	Temporary Detention Order	TD	3		+200.0%	+2
	Emergency Custody Order	EC	2		-	+2
	Motion - Protective Order	MP	2		-	+2
	Other	ОТ	2		+100.0%	+1
	Traffic	Т	2	•	-66.7%	-4
	Paternity	PT	1	▼	-66.7%	-2
	Show Cause	SC	1	•	-50.0%	-1
	Status	ST	1	\Leftrightarrow		
	Truancy	TR	1		-	+1
	Voluntary Continuing Services and Suppor	rt Agreen VA	1	•	-50.0%	-1
	Child In Need of Services	CS	0	•	-100.0%	-1
	Family Abuse - Protective Order	FP	0	•	-100.0%	-2
	Non-Family Abuse Protective Order	AP	0	▼	-100.0%	-1
	Total		164		12.3%	+18
	GRAND TOTAL		468		13.9%	+57

Dispositions by Major Case Category**

Category	Summary	Change	% Change	Absolute Change
Adult Criminal	141			0
Child Dependency	77		+87.8%	+36
Child in Need of Services/Supervision	1			0
Custody and Visitation	55	•		0
Delinquency	15	•	-58.3%	-21
Juvenile Miscellaneous	1	•	-50.0%	-1
New to Workload Study	4		+300.0%	+3

* Compared to same time period as previous year

** Case Type Categories are defined in the 2017 Virginia Judicial Workload Assessment


The data reported reflect the case management system. The case types reported may not necessitate judicial involvement.

CPSS - JCMS CASELOAD STATISTICS OF THE JUVENILE & DOMESTIC RELATIONS DISTRICT COURTS January 2025 thru March 2025 Dispositions (Compared to January 2024 thru March 2024)			Charlottesville District: 16 FIPS: 540		
Other	68	•	+41.7%	+20	
Protective Orders	13	A	-38.1%	-8	
Support	91		+54.2%	+32	
Traffic	2	•	-66.7%	-4	
GRAND TOTAL	468		13.9%	+57	

The data reported reflect the case management system. The case types reported may not necessitate judicial involvement.

January 2025 thru March 2025 Dispositions (Compared to January 2024 thru March 2024)

Culpeper District: 16 FIPS: 047



Dispositions by Division & Code

Division	Case Type Description	Code	Summary	Change	% Change	Absolute Change
Adult	Show Cause	SC	128		+36.2%	+34
Adult	Civil Support	VS	90		+25.0%	+18
	Misdemeanor	CM	67	•	-6.9%	-5
	Other	ОТ	52		+18.2%	+8
	Family Abuse - Protective Order	FP	32		+60.0%	+12
	Felony	CF	29		+45.0%	+9
	Capias	CA	23			-
	Motion - Protective Order	MP	7	•	-12.5%	-1
	Remand Support	RS	6		+50.0%	+2
	Violation of Protective Order	PV	3	\Leftrightarrow		-
	Non-Family Abuse Protective Order	AP	2	•	-33.3%	-1
	Restricted License for Non-Support	SL	2		-50.0%	-2
	Total		441		20.2%	+74
Juvenile	Custody Visitation	CV	260		+0.4%	+1
Javenne	Misdemeanor	DM	38	•	-22.4%	-11
	Traffic	Т	27	A	+42.1%	+8
	Remand Custody	RC	11	A	+175.0%	+7
	Remand Visitation	RV	11	A	+175.0%	+7
	Felony	DF	10	•	-9.1%	-1
	Special Immigrant Juvenile Status	SI	9	•	-30.8%	-4
	Abuse and Neglect	AN	8		+100.0%	+4
	Permanency Planning	PH	6		+200.0%	+4
	Foster Care Review	FC	3		+50.0%	+1
	Non-Family Abuse Protective Order	AP	3		+50.0%	+1
	Capias	CA	2		-	+2
	Child In Need of Services	CS	2	•	-77.8%	-7
	Entrustment	ET	2		+100.0%	+1
	Initial Foster Care	IF	2		+100.0%	+1
	Motion - Protective Order	MP	2	\Leftrightarrow		-
	Other	ОТ	2		-	+2
	Show Cause	SC	2	•	-50.0%	-2
	Temporary Detention Order	TD	2		+100.0%	+1
	Child at Risk	RI	1		-	+1
	Family Abuse - Protective Order	FP	1		-	+1
	Paternity	PT	1	•	-66.7%	-2
	Civil Violation	CI	0		-100.0%	-4
	Relief of Custody	CR	0	•	-100.0%	-1
	Status	ST	0	•	-100.0%	-2
	Terminate Parental Rights	TP	0	•	-100.0%	-2
	Truancy	TR	0	•	-100.0%	-4
	Total		405		0.5%	+2
	GRAND TOTAL		846		9.9%	+76

Dispositions by Major Case Category**

Category	Summary	Change	% Change	Absolute Change
Adult Criminal	203		+19.4%	+33
Child Dependency	22		+69.2%	+9

* Compared to same time period as previous year

** Case Type Categories are defined in the 2017 Virginia Judicial Workload Assessment

The data reported reflect the case management system. The case types reported may not necessitate judicial involvement.

January 2025 thru March 2025 Dispositions (Compared to January 2024 thru March 2024)

Culpeper District: 16 FIPS: 047

Child in Need of Services/Supervision	4	•	-73.3%	-11
Custody and Visitation	261	•	-0.4%	-1
Delinquency	50		-19.4%	-12
Juvenile Miscellaneous	0	•	-100.0%	-2
New to Workload Study	9	•	-47.1%	-8
Other	84	A	+47.4%	+27
Protective Orders	47		+34.3%	+12
Support	139		+17.8%	+21
Traffic	27		+42.1%	+8
GRAND TOTAL	846		9.9%	+76

* Compared to same time period as previous year

** Case Type Categories are defined in the 2017 Virginia Judicial Workload Assessment

The data reported reflect the case management system. The case types reported may not necessitate judicial involvement.

January 2025 thru March 2025 Dispositions (Compared to January 2024 thru March 2024)







Dispositions by Division & Code

Division	Case Type Description	Code	Summary	Change	% Change	Absolute Change
Adult	Other	ОТ	20	▼	-37.5%	-12
Auun	Civil Support	VS	19	•	-13.6%	-3
	Show Cause	SC	18	▼	-40.0%	-12
	Misdemeanor	CM	15	\Leftrightarrow		-
	Family Abuse - Protective Order	FP	13	•	-23.5%	-4
	Capias	CA	11		+83.3%	+5
	Remand Support	RS	9	▼	-10.0%	-1
	Felony	CF	6	\Leftrightarrow		-
	Motion - Protective Order	MP	3	\Leftrightarrow		-
	Non-Family Abuse Protective Order	AP	2	▼	-33.3%	-1
	Violation of Protective Order	PV	1	\Leftrightarrow		-
	Total		117	▼	-19.3%	-28
Juvenile	Custody Visitation	CV	84		+13.5%	+10
Juvenne	Misdemeanor	DM	16		+77.8%	+7
	Traffic	Т	8	A	+60.0%	+3
	Permanency Planning	PH	7	\Leftrightarrow		-
	Remand Custody	RC	7	\Leftrightarrow		-
	Abuse and Neglect	AN	6	A	+20.0%	+1
	Child In Need of Services	CS	6	▲	+100.0%	+3
	Initial Foster Care	IF	4	▼	-20.0%	-1
	Show Cause	SC	4		+300.0%	+3
	Non-Family Abuse Protective Order	AP	3		+50.0%	+1
	Civil Violation	CI	2		-	+2
	Felony	DF	2	▼	-33.3%	-1
	Foster Care Review	FC	2	▼	-50.0%	-2
	Temporary Detention Order	TD	2		-	+2
	Truancy	TR	2	▼	-50.0%	-2
	Family Abuse - Protective Order	FP	1	▲	-	+1
	Paternity	PT	1		-	+1
	Special Immigrant Juvenile Status	SI	1		-	+1
	Status	ST	1	A	-	+1
	Other	ОТ	0	•	-100.0%	-2
	Remand Visitation	RV	0	▼	-100.0%	-7
	Voluntary Continuing Services and Support	rt Agreen VA	0	▼	-100.0%	-2
	Total		159		13.6%	+19
	GRAND TOTAL		276	•	-3.2%	-9

Dispositions by Major Case Category**

Category	Summary	Change	% Change	Absolute Change
Adult Criminal	45		-4.3%	-2
Child Dependency	19	•	-17.4%	-4
Child in Need of Services/Supervision	8		+14.3%	+1
Custody and Visitation	85		+14.9%	+11
Delinquency	22		+69.2%	+9
Juvenile Miscellaneous	1		-	+1
New to Workload Study	3		-	+3

* Compared to same time period as previous year

** Case Type Categories are defined in the 2017 Virginia Judicial Workload Assessment

The data reported reflect the case management system. The case types reported may not necessitate judicial involvement.

CPSS - JCMS CASELOAD STATISTICS OF THE JUVENILE & DOMESTIC RELATIONS DISTRICT COURTS January 2025 thru March 2025 Dispositions (Compared to January 2024 thru March 2024)			Fluvanna District: 16 FIPS: 065		
Other	38		-34.5%	-20	
Protective Orders	22	A	-12.0%	-3	
Support	25	•	-24.2%	-8	
Traffic	8		+60.0%	+3	
GRAND TOTAL	276	▼	-3.2%	-9	

* Compared to same time period as previous year

** Case Type Categories are defined in the 2017 Virginia Judicial Workload Assessment

The data reported reflect the case management system. The case types reported may not necessitate judicial involvement.

January 2025 thru March 2025 Dispositions (Compared to January 2024 thru March 2024)



Dispositions by Division & Code

Division	Case Type Description	Code	Summary	Change	% Change	Absolute Change
Adult	Other	ОТ	17	▼	-5.6%	-1
Auun	Misdemeanor	CM	14	▼	-33.3%	-7
	Civil Support	VS	11		+57.1%	+4
	Show Cause	SC	10	▼	-9.1%	-1
	Family Abuse - Protective Order	FP	4	•	-42.9%	-3
	Felony	CF	4	•	-55.6%	-5
	Violation of Protective Order	PV	3		+50.0%	+1
	Capias	CA	2	▼	-75.0%	-6
	Non-Family Abuse Protective Order	AP	1		-	+1
	Total		66	▼	-20.5%	-17
Juvenile	Custody Visitation	CV	58		+38.1%	+16
Juvenne	Traffic	Т	18		+12.5%	+2
	Misdemeanor	DM	17	▼	-22.7%	-5
	Status	ST	6		+100.0%	+3
	Felony	DF	3	\Leftrightarrow		-
	Capias	CA	2	\leftrightarrow		-
	Other	ОТ	1	\Leftrightarrow		-
	Abuse and Neglect	AN	0	▼	-100.0%	-1
	Emergency Custody Order	EC	0	▼	-100.0%	-1
	Initial Foster Care	IF	0	▼	-100.0%	-1
	Non-Family Abuse Protective Order	AP	0	▼	-100.0%	-2
	Permanency Planning	PH	0	•	-100.0%	-2
	Special Immigrant Juvenile Status	SI	0	▼	-100.0%	-1
	Voluntary Continuing Services and Sup	port Agreen VA	0	▼	-100.0%	-2
	Total		105	A	6.1%	+6
	GRAND TOTAL		171	▼	-6.0%	-11

Dispositions by Major Case Category**

Category	Summary	Change	% Change	Absolute Change
Adult Criminal	32	▼	-28.9%	-13
Child Dependency	0	•	-100.0%	-6
Custody and Visitation	58	▼	+34.9%	+15
Delinquency	22	A	-15.4%	-4
Juvenile Miscellaneous	6	A	+100.0%	+3
New to Workload Study	0	▼	-100.0%	-1
Other	18	•	-10.0%	-2
Protective Orders	5		-44.4%	-4
Support	12	▼	-7.7%	-1
Traffic	18		+12.5%	+2
GRAND TOTAL	171	▼	-6.0%	-11

* Compared to same time period as previous year

** Case Type Categories are defined in the 2017 Virginia Judicial Workload Assessment

The data reported reflect the case management system. The case types reported may not necessitate judicial involvement.

4/14/2025 10:38:44AM

Goochland

FIPS: 075

District: 16

January 2025 thru March 2025 Dispositions (Compared to January 2024 thru March 2024)





Dispositions by Division & Code

Division	Case Type Description	Code	Summary	Change	% Change	Absolute Change
Adult	Civil Support	VS	33		+37.5%	+9
Adult	Show Cause	SC	29		+31.8%	+7
	Other	ОТ	22	▼	+37.5%	+6
	Misdemeanor	CM	16	•	-38.5%	-10
	Family Abuse - Protective Order	FP	14		+7.7%	+1
	Capias	CA	11		+175.0%	+7
	Felony	CF	7		+40.0%	+2
	Motion - Protective Order	MP	6		+500.0%	+5
	Non-Family Abuse Protective Order	AP	1	▼	-66.7%	-2
	Total		139		21.9%	+25
Juvenile	Custody Visitation	CV	94		+8.0%	+7
Juvenne	Foster Care Review	FC	9		+80.0%	+4
	Traffic	Т	8	•	-55.6%	-10
	Misdemeanor	DM	7	\Leftrightarrow		-
	Child In Need of Services	CS	4		-33.3%	-2
	Initial Foster Care	IF	2	A	+100.0%	+1
	Non-Family Abuse Protective Order	AP	2	•	-60.0%	-3
	Paternity	PT	2		+100.0%	+1
	Permanency Planning	PH	2	•	-66.7%	-4
	Temporary Detention Order	TD	2		-	+2
	Terminate Parental Rights	TP	2		-50.0%	-2
	Truancy	TR	2		-	+2
	Abuse and Neglect	AN	1	•	-75.0%	-3
	Civil Violation	CI	1		-	+1
	Emergency Custody Order	EC	1		-	+1
	Entrustment	ET	1	\Leftrightarrow		-
	Felony	DF	1		-66.7%	-2
	Other	ОТ	1		-	+1
	Remand Custody	RC	1	A	-	+1
	Remand Visitation	RV	1		-	+1
	Special Immigrant Juvenile Status	SI	1	•	-66.7%	-2
	Show Cause	SC	0	•	-100.0%	-2
	Status	ST	0		-100.0%	-2
	Voluntary Continuing Services and Suppo	ort Agreen VA	0		-100.0%	-2
	Total		145	•	-7.6%	-12
	GRAND TOTAL		284		4.8%	+13

Dispositions by Major Case Category**

Category	Summary	Change	% Change	Absolute Change
Adult Criminal	46		-8.0%	-4
Child Dependency	17	•	-26.1%	-6
Child in Need of Services/Supervision	6			0
Custody and Visitation	96		+9.1%	+8
Delinquency	8	•	-33.3%	-4
Juvenile Miscellaneous	0	•	-100.0%	-2
New to Workload Study	2		-33.3%	-1

* Compared to same time period as previous year

** Case Type Categories are defined in the 2017 Virginia Judicial Workload Assessment

The data reported reflect the case management system. The case types reported may not necessitate judicial involvement.

	AS CASELOAD STATISTICS OF THE JUVENILE & DOMESTIC RELATIONS DISTRICT COURTS D25 thru March 2025 Dispositions (Compared to January 2024 thru March 2024) Distric		District: 16	Greene FIPS: 079
Other	28		+75.0%	+12
Protective Orders	23		+4.5%	+1
Support	50		+61.3%	+19
Traffic	8	▼	-55.6%	-10
GRAND TOTAL	284		4.8%	+13

* Compared to same time period as previous year

** Case Type Categories are defined in the 2017 Virginia Judicial Workload Assessment

The data reported reflect the case management system. The case types reported may not necessitate judicial involvement.

January 2025 thru March 2025 Dispositions (Compared to January 2024 thru March 2024)



Dispositions by Division & Code

Division	Case Type Description	Code	Summary	Change	% Change	Absolute Change
Adult	Show Cause	SC	77		+35.1%	+20
Auun	Misdemeanor	CM	73	▼	-6.4%	-5
	Other	ОТ	61		+15.1%	+8
	Civil Support	VS	43		+4.9%	+2
	Capias	CA	26	▲	+23.8%	+5
	Felony	CF	19	▼	-20.8%	-5
	Family Abuse - Protective Order	FP	15	▼	-6.3%	-1
	Violation of Protective Order	PV	2	▼	-33.3%	-1
	Motion - Protective Order	MP	1	▼	-75.0%	-3
	Remand Support	RS	1		-	+1
	Restricted License for Non-Support	SL	1	▼	-50.0%	-1
	Non-Family Abuse Protective Order	AP	0	▼	-100.0%	-2
	Total		319		6.0%	+18
Juvenile	Custody Visitation	CV	147	•	-28.3%	-58
Juvenne	Misdemeanor	DM	19	▼	-13.6%	-3
	Traffic	Т	14	▼	-53.3%	-16
	Permanency Planning	PH	6		+200.0%	+4
	Abuse and Neglect	AN	5		-	+5
	Paternity	PT	4	\Leftrightarrow		-
	Terminate Parental Rights	TP	4		-	+4
	Non-Family Abuse Protective Order	AP	3	\Leftrightarrow		-
	Child In Need of Services	CS	2	▼	-80.0%	-8
	Felony	DF	2	▼	-60.0%	-3
	Initial Foster Care	IF	2	\Leftrightarrow		-
	Motion - Protective Order	MP	2	\Leftrightarrow		-
	Temporary Detention Order	TD	2		+100.0%	+1
	Capias	CA	1	▼	-75.0%	-3
	Civil Violation	CI	1	▼	-50.0%	-1
	Remand Custody	RC	1		-	+1
	Remand Visitation	RV	1		-	+1
	Truancy	TR	1	▼	-75.0%	-3
	Emergency Custody Order	EC	0	•	-100.0%	-1
	Foster Care Review	FC	0	▼	-100.0%	-4
	Show Cause	SC	0	▼	-100.0%	-1
	Status	ST	0	▼	-100.0%	-1
	Voluntary Continuing Services and Supp	oort Agreen VA	0	•	-100.0%	-2
	Total		217	▼	-28.9%	-88
	GRAND TOTAL		536	•	-11.6%	-70

Dispositions by Major Case Category**

Category	Summary	Change	% Change	Absolute Change
Adult Criminal	139	▼	-8.6%	-13
Child Dependency	17		+70.0%	+7
Child in Need of Services/Supervision	3	▼	-78.6%	-11
Custody and Visitation	151	•	-27.8%	-58
Delinquency	22	•	-31.3%	-10
Juvenile Miscellaneous	0	•	-100.0%	-1

* Compared to same time period as previous year

** Case Type Categories are defined in the 2017 Virginia Judicial Workload Assessment

The data reported reflect the case management system. The case types reported may not necessitate judicial involvement.

4/14/2025 10:38:44AM

Louisa

CPSS - JCMS CASELOAD STATISTICS OF THE JUVENILE & DOMESTIC RELATIONS DISTRICT COURTS lanuary 2025 thru March 2025 Dispositions (Compared to January 2024 thru March 2024)			Louisa FIPS: 109	
New to Workload Study	1	-50.0%	-1	
Other	66	+20.0%	+11	
Protective Orders	21	-22.2%	-6	
Support	102	+37.8%	+28	
Traffic	14	-53.3%	-16	
GRAND TOTAL	536	-11.6%	-70	

* Compared to same time period as previous year

** Case Type Categories are defined in the 2017 Virginia Judicial Workload Assessment

The data reported reflect the case management system. The case types reported may not necessitate judicial involvement.

January 2025 thru March 2025 Dispositions (Compared to January 2024 thru March 2024)



Dispositions by Division & Code

Division	Case Type Description	Code	Summary	Change	% Change	Absolute Change
Adult	Show Cause	SC	19		-5.0%	-1
Aduit	Civil Support	VS	17		+13.3%	+2
	Misdemeanor	СМ	12	▼	-50.0%	-12
	Other	ΟΤ	10		+66.7%	+4
	Felony	CF	4	\Leftrightarrow		-
	Family Abuse - Protective Order	FP	3	▼	-72.7%	-8
	Capias	CA	2	▼	-50.0%	-2
	Motion - Protective Order	MP	1	▼	-50.0%	-1
	Non-Family Abuse Protective Order	AP	0	▼	-100.0%	-3
	Violation of Protective Order	PV	0	▼	-100.0%	-3
	Total		68	•	-26.1%	-24
Juvenile	Custody Visitation	CV	82		+39.0%	+23
Juvenne	Foster Care Review	FC	6		+200.0%	+4
	Misdemeanor	DM	6	▼	-25.0%	-2
	Abuse and Neglect	AN	5		-	+5
	Initial Foster Care	IF	4		-	+4
	Permanency Planning	PH	4	▼	-55.6%	-5
	Voluntary Continuing Services and Support Agreen	r VA	3	▲	-	+3
	Entrustment	ET	1	\Leftrightarrow		-
	Felony	DF	1	•	-50.0%	-1
	Paternity	PT	1	▲	-	+1
	Traffic	Т	1	▼	-66.7%	-2
	Child In Need of Services	CS	0	•	-100.0%	-2
	Civil Violation	CI	0		-100.0%	-1
	Non-Family Abuse Protective Order	AP	0	▼	-100.0%	-2
	Status	ST	0	•	-100.0%	-1
	Terminate Parental Rights	TP	0	•	-100.0%	-4
	Total		114		21.3%	+20
	GRAND TOTAL		182	•	-2.2%	-4

Dispositions by Major Case Category**

Adult Criminal20-56.5%-Child Dependency23A+43.8%-Child in Need of Services/Supervision0-100.0%Custody and Visitation83A+40.7%+Delinquency7-30.0%-Iuvenile Miscellaneous0-100.0%-New to Workload Study0-100.0%-Other10A+66.7%-Protective Orders4-77.8%-Support34A+41.7%+Traffic1-66.7%-					
Child Dependency23A+43.8%Child in Need of Services/Supervision0-100.0%Custody and Visitation83A+40.7%+Delinquency7-30.0%Iuvenile Miscellaneous0-100.0%New to Workload Study0-100.0%Other10+66.7%Protective Orders4-77.8%-Support34+41.7%+Traffic1-66.7%	Category	Summary	Change	% Change	Absolute Change
Child in Need of Services/Supervision0▼-100.0%Custody and Visitation83▲+40.7%+Delinquency7▼-30.0%Iuvenile Miscellaneous0▼-100.0%New to Workload Study0▼-100.0%Other10▲+66.7%Protective Orders4▼-77.8%Support34▲+41.7%+Traffic1▼-66.7%	Adult Criminal	20	▼	-56.5%	-26
Custody and Visitation83 $+40.7\%$ $+$ Delinquency7 \checkmark -30.0% Iuvenile Miscellaneous0 \checkmark -100.0% New to Workload Study0 \checkmark -100.0% Other10 \blacktriangle $+66.7\%$ Protective Orders4 \checkmark -77.8% Support34 \bigstar $+41.7\%$ Traffic1 \checkmark -66.7%	Child Dependency	23		+43.8%	+7
Delinquency 7 ▼ -30.0% Juvenile Miscellaneous 0 ▼ -100.0% New to Workload Study 0 ▼ -100.0% Other 10 ▲ +66.7% Protective Orders 4 ▼ -77.8% - Support 34 ▲ +41.7% + Traffic 1 ▼ -66.7%	Child in Need of Services/Supervision	0	▼	-100.0%	-2
Invenile Miscellaneous0▼-100.0%New to Workload Study0▼-100.0%Other10▲+66.7%Protective Orders4▼-77.8%Support34▲+41.7%Traffic1▼-66.7%	Custody and Visitation	83		+40.7%	+24
New to Workload Study0▼-100.0%Other10▲+66.7%•Protective Orders4▼-77.8%-Support34▲+41.7%+Traffic1▼-66.7%+	Delinquency	7	•	-30.0%	-3
Other 10 ▲ +66.7% Protective Orders 4 ▼ -77.8% Support 34 ▲ +41.7% Traffic 1 ▼ -66.7%	Juvenile Miscellaneous	0	•	-100.0%	-1
Protective Orders 4 ▼ -77.8% - Support 34 ▲ +41.7% + Traffic 1 ▼ -66.7%	New to Workload Study	0	▼	-100.0%	-1
Support 34 ▲ +41.7% + Traffic 1 ▼ -66.7%	Other	10	A	+66.7%	+4
Image: SubscriptionImage: SubscriptionImage: Subscription1Image: Subscription1Image: Subscription-66.7%	Protective Orders	4	•	-77.8%	-14
	Support	34	A	+41.7%	+10
	Traffic	1	▼	-66.7%	-2
GRAND TOTAL 182 • -2.2%	GRAND TOTAL	182	•	-2.2%	-4

* Compared to same time period as previous year

** Case Type Categories are defined in the 2017 Virginia Judicial Workload Assessment

The data reported reflect the case management system. The case types reported may not necessitate judicial involvement.

4/14/2025 10:38:44AM

District: 16

* Compared to same time period as previous year

** Case Type Categories are defined in the 2017 Virginia Judicial Workload Assessment

The data reported reflect the case management system. The case types reported may not necessitate judicial involvement.

January 2025 thru March 2025 Dispositions (Compared to January 2024 thru March 2024)



Dispositions by Division & Code

Division	Case Type Description	Code	Summary	Change	% Change	Absolute Change
Adult	Show Cause	SC	58	▼	-20.5%	-15
Auun	Civil Support	VS	57	•	-5.0%	-3
	Misdemeanor	CM	45		+4.7%	+2
	Other	ОТ	42	▼	-2.3%	-1
	Family Abuse - Protective Order	FP	22	•	-35.3%	-12
	Capias	CA	20		+81.8%	+9
	Felony	CF	17		+6.3%	+1
	Non-Family Abuse Protective Order	AP	5	A	+400.0%	+4
	Motion - Protective Order	MP	3	•	-50.0%	-3
	Remand Support	RS	1	•	-66.7%	-2
	Violation of Protective Order	PV	1	\Leftrightarrow		-
	Bond Forfeiture	BF	0	•	-100.0%	-1
	Total		271	•	-7.2%	-21
Juvenile	Custody Visitation	CV	166	•	-24.2%	-53
Juvenne	Status	ST	8		+100.0%	+4
	Permanency Planning	PH	7	\leftrightarrow		-
	Remand Custody	RC	7		+16.7%	+1
	Remand Visitation	RV	7		+16.7%	+1
	Voluntary Continuing Services and Suppor		7		+250.0%	+5
	Foster Care Review	FC	6		+20.0%	+1
	Traffic	Т	6		+50.0%	+2
	Misdemeanor	DM	5	•	-50.0%	-5
	Initial Foster Care	IF	4		+300.0%	+3
	Abuse and Neglect	AN	3		+50.0%	+1
	Child In Need of Services	CS	3	•	-25.0%	-1
	Paternity	PT	3	•	-25.0%	-1
	Truancy	TR	2		-33.3%	-1
	Other	ОТ	1	•	-75.0%	-3
	Temporary Detention Order	TD	1	•	-50.0%	-1
	Civil Violation	CI	0		-100.0%	-3
	Emergency Custody Order	EC	0	•	-100.0%	-1
	Felony	DF	0	•	-100.0%	-13
	Non-Family Abuse Protective Order	AP	0		-100.0%	-2
	Terminate Parental Rights	TP	0		-100.0%	-4
	Total		236	•	-22.9%	-70
	GRAND TOTAL		507	•	-15.2%	-91

Dispositions by Major Case Category**

Category	Summary	Change	% Change	Absolute Change
Adult Criminal	112	•	-8.9%	-11
Child Dependency	27		+28.6%	+6
Child in Need of Services/Supervision	5	▼	-28.6%	-2
Custody and Visitation	169	•	-24.2%	-54
Delinquency	5	•	-78.3%	-18
Juvenile Miscellaneous	8		+100.0%	+4
New to Workload Study	0	•	-100.0%	-3

* Compared to same time period as previous year

** Case Type Categories are defined in the 2017 Virginia Judicial Workload Assessment

The data reported reflect the case management system. The case types reported may not necessitate judicial involvement.

4/14/2025 10:38:44AM

Orange

CPSS - JCMS CASELOAD STATISTICS OF THE JUVENILE & DOMESTIC RELATIONS DISTRICT COURTS January 2025 thru March 2025 Dispositions (Compared to January 2024 thru March 2024)				Orange District: 16 FIPS: 137		
Other	59	•	-9.2%	-6		
Protective Orders	30	A	-30.2%	-13		
Support	86		+4.9%	+4		
Traffic	6	A	+50.0%	+2		
GRAND TOTAL	507	▼	-15.2%	-91		

The data reported reflect the case management system. The case types reported may not necessitate judicial involvement.

January 2025 thru March 2025 Dispositions (Compared to January 2024 thru March 2024)





Dispositions by Division & Code

Division	Case Type Description	Code	Summary	Change	% Change	Absolute Change
Adult	Misdemeanor	СМ	156	\Leftrightarrow		-
	Civil Support	VS	111		+23.3%	+21
	Other	ОТ	93		+43.1%	+28
	Show Cause	SC	92		+4.5%	+4
	Capias	CA	61	•	-23.8%	-19
	Felony	CF	57		+3.6%	+2
	Family Abuse - Protective Order	FP	37	•	-5.1%	-2
	Motion - Protective Order	MP	5	La construction de la constructi	+150.0%	+3
	Non-Family Abuse Protective Order	AP	5		+400.0%	+4
	Restricted License for Non-Support	SL	2		+100.0%	+1
	Protective Order	PC	1		- 100.070	+1
	Violation Family Abuse Protective Order	PS	1			+1
	Violation of Protective Order	PV	0	-	-100.0%	-1
	Total		621		7.4%	+43
	Custody Visitation	CV	189		-5.5%	-11
Juvenile	Misdemeanor	DM	90	•	-6.3%	-6
	Felony	DF	74	· · · ·	-2.6%	-2
	Civil Violation	CI	50	The second se	-23.1%	-15
	Status	ST	36	•	-20.0%	-9
	Special Immigrant Juvenile Status	SI	29		20.070	+29
	Paternity	PT	23		+100.0%	+29
	Abuse and Neglect	AN	21		+16.7%	+3
	Traffic	T	20	-	-4.8%	-1
	Child In Need of Services	CS	17		+13.3%	+2
	Show Cause	SC	17		-37.0%	-10
	Truancy	TR	12	-	-42.9%	-10
	Foster Care Review	FC		•	+66.7%	-9
		PH	10	•	-55.6%	-10
	Permanency Planning		8	•		
	Initial Foster Care	IF	6	_	+20.0%	+1
	Terminate Parental Rights	TP	6	•	-14.3%	-1
	Capias	CA	4	_	+100.0%	+2
	Non-Family Abuse Protective Order	AP	3	•	-86.4%	-19
	Protective Order	PC	2	A	-	+2
	Other	ОТ	1		-	+1
	Voluntary Continuing Services and Support	-	1	A	-	+1
	Emergency Custody Order	EC	0		-100.0%	-1
	Entrustment	ET	0	•	-100.0%	-3
	Family Abuse - Protective Order	FP	0	•	-100.0%	-1
	Mental Commitment	MC	0	•	-100.0%	-1
	Motion - Protective Order	MP	0	▼	-100.0%	-1
	Temporary Detention Order	TD	0	▼	-100.0%	-1
	Total		618	•	-6.8%	-45
	GRAND TOTAL		1,239	•	-0.2%	-2

* Compared to same time period as previous year

** Case Type Categories are defined in the 2017 Virginia Judicial Workload Assessment

The data reported reflect the case management system. The case types reported may not necessitate judicial involvement.

January 2025 thru March 2025 Dispositions (Compared to January 2024 thru March 2024)

District: 17 FIPS: 013

Dispositions by Major Case Category**				
Category	Summary	Change	% Change	Absolute Change
Adult Criminal	320		-7.5%	-26
Child Dependency	52	A	-8.8%	-5
Child in Need of Services/Supervision	36		-2.7%	-1
Custody and Visitation	211			0
Delinquency	180	A	-10.0%	-20
Juvenile Miscellaneous	36	▼	-20.0%	-9
New to Workload Study	79		+21.5%	+14
Other	94		+38.2%	+26
Protective Orders	50		-24.2%	-16
Support	161		+28.8%	+36
Traffic	20	•	-4.8%	-1
GRAND TOTAL	1,239	•	-0.2%	-2

* Compared to same time period as previous year

** Case Type Categories are defined in the 2017 Virginia Judicial Workload Assessment

The data reported reflect the case management system. The case types reported may not necessitate judicial involvement.

January 2025 thru March 2025 Dispositions (Compared to January 2024 thru March 2024)



Dispositions by Division & Code

Division	Case Type Description	Code	Summary	Change	% Change	Absolute Change
Adult	Civil Support	VS	3	•	-25.0%	-1
Auun	Other	ОТ	3	\Leftrightarrow		-
	Family Abuse - Protective Order	FP	1	•	-50.0%	-1
	Misdemeanor	CM	1	▼	-66.7%	-2
	Capias	CA	0	▼	-100.0%	-2
	Felony	CF	0	▼	-100.0%	-6
	Show Cause	SC	0		-100.0%	-1
	Total		8	▼	-61.9%	-13
Juvenile	Custody Visitation	CV	7	A	+600.0%	+6
Juvenne	Traffic	т	3		+50.0%	+1
	Misdemeanor	DM	2	•	-60.0%	-3
	Status	ST	2		+100.0%	+1
	Special Immigrant Juvenile Status	SI	1	\Leftrightarrow		-
	Abuse and Neglect	AN	0	▼	-100.0%	-1
	Felony	DF	0	•	-100.0%	-1
	Total		15	A	25.0%	+3
	GRAND TOTAL		23	▼	-30.3%	-10

Dispositions by Major Case Category**

Category	Summary	Change	% Change	Absolute Change
Adult Criminal	1	▼	-90.9%	-10
Child Dependency	0	•	-100.0%	-1
Custody and Visitation	7		+600.0%	+6
Delinquency	2	•	-66.7%	-4
Juvenile Miscellaneous	2	A	+100.0%	+1
New to Workload Study	1	\Leftrightarrow		0
Other	3	\Leftrightarrow		0
Protective Orders	1	•	-50.0%	-1
Support	3	▼	-40.0%	-2
Traffic	3		+50.0%	+ 1
GRAND TOTAL	23	•	-30.3%	-10

* Compared to same time period as previous year

** Case Type Categories are defined in the 2017 Virginia Judicial Workload Assessment

The data reported reflect the case management system. The case types reported may not necessitate judicial involvement.

4/14/2025 10:38:44AM

Falls Church

FIPS: 610

District: 17

January 2025 thru March 2025 Dispositions (Compared to January 2024 thru March 2024)



Dispositions by Division & Code

Division	Case Type Description	Code	Summary	Change	% Change	Absolute Change
Adult	Misdemeanor	CM	125	▼	-16.7%	-25
Auuit	Other	ОТ	118	•	-11.3%	-15
	Civil Support	VS	110	A	+46.7%	+35
	Family Abuse - Protective Order	FP	50		+35.1%	+13
	Felony	CF	41	▼	-19.6%	-10
	Show Cause	SC	37		+27.6%	+8
	Capias	CA	33			-
	Motion - Protective Order	MP	7		+40.0%	+2
	Protective Order	PC	5	•	-16.7%	-1
	Restricted License for Non-Support	SL	5		-	+5
	Violation of Protective Order	PV	3		+50.0%	+1
	Non-Family Abuse Protective Order	AP	1	•	-66.7%	-2
	Bond Forfeiture	BF	0	▼	-100.0%	-2
	Total		535		1.7%	+9
Juvenile	Custody Visitation	CV	208	•	-15.4%	-38
Juvenne	Misdemeanor	DM	77		+32.8%	+19
	Status	ST	48	▼	+2.1%	+1
	Felony	DF	18	▼	-5.3%	-1
	Abuse and Neglect	AN	12	\Leftrightarrow		-
	Paternity	PT	10		+25.0%	+2
	Traffic	Т	10	\Leftrightarrow		-
	Foster Care Review	FC	7	•	-46.2%	-6
	Initial Foster Care	IF	7	▼	-41.7%	-5
	Non-Family Abuse Protective Order	AP	7		+40.0%	+2
	Permanency Planning	PH	7		+16.7%	+1
	Temporary Detention Order	TD	7		+133.3%	+4
	Voluntary Continuing Services and Suppor	rt Agreen VA	5		-	+5
	Emergency Custody Order	EC	4		+100.0%	+2
	Motion - Protective Order	MP	3	•	-78.6%	-11
	Terminate Parental Rights	ТР	3		+200.0%	+2
	Other	ОТ	2	•	-33.3%	-1
	Special Immigrant Juvenile Status	SI	2	•	-77.8%	-7
	Relief of Custody	CR	1	•	-66.7%	-2
	Show Cause	SC	1		-50.0%	-1
	Truancy	TR	1	•	-85.7%	-6
	Child In Need of Services	CS	Ó	▼	-100.0%	-1
	Civil Violation	CI	Ő	•	-100.0%	-4
	Total		440	• •	-9.3%	-45
	GRAND TOTAL		975	•	-3.6%	-36

Dispositions by Major Case Category**

Category	Summary	Change	% Change	Absolute Change
Adult Criminal	228	•	-12.0%	-31
Child Dependency	42		-10.6%	-5
Child in Need of Services/Supervision	2		-75.0%	-6
Custody and Visitation	218		-14.2%	-36
Delinquency	95	▼	+20.3%	+16

* Compared to same time period as previous year

** Case Type Categories are defined in the 2017 Virginia Judicial Workload Assessment

The data reported reflect the case management system. The case types reported may not necessitate judicial involvement.

4/14/2025 10:38:44AM

FIPS: 510

District: 18

January 2025 thru March 2025 Dispositions (Compared to January 2024 thru March 2024)

Alexandria District: 18 FIPS: 510

Juvenile Miscellaneous	48	▼	+2.1%	+1
New to Workload Study	2	▼	-84.6%	-11
Other	131		-7.1%	-10
Protective Orders	68	▼	+6.3%	+4
Support	131		+47.2%	+42
Traffic	10	\Leftrightarrow		0
GRAND TOTAL	975	•	-3.6%	-36

* Compared to same time period as previous year

** Case Type Categories are defined in the 2017 Virginia Judicial Workload Assessment

The data reported reflect the case management system. The case types reported may not necessitate judicial involvement.

January 2025 thru March 2025 Dispositions (Compared to January 2024 thru March 2024)



Dispositions by Division & Code

Division	Case Type Description	Code	Summary	Change	% Change	Absolute Change
	Misdemeanor	CM	760		-12.3%	-107
Adult	Civil Support	VS	578		+12.7%	+65
	Other	OT	458		-19.2%	-109
	Show Cause	SC	353		+6.6%	+22
	Family Abuse - Protective Order	FP	254	•	-9.6%	-27
	Felony	CF	242	•	-21.9%	-68
	Capias	CA	180		+12.5%	+20
	Protective Order	PC	13		+8.3%	+1
	Non-Family Abuse Protective Order	AP	10	•	-28.6%	-4
	Remand Support	RS	8	•	-50.0%	-8
	Violation of Protective Order	PV	3	•	-25.0%	-1
	Bond Forfeiture	BF	0	•	-100.0%	-1
	Total		2,859	•	-7.1%	-217
Juvenile	Custody Visitation	CV	1,364		+8.8%	+110
uvenne	Misdemeanor	DM	415		+4.0%	+16
	Status	ST	348		-24.8%	-115
	Traffic	Т	302		+25.8%	+62
	Felony	DF	207		-6.3%	-14
	Special Immigrant Juvenile Status	SI	167		+57.5%	+61
	Temporary Detention Order	TD	56	•	-1.8%	-1
	Abuse and Neglect	AN	50		-16.7%	-10
	Permanency Planning	PH	39	A	+34.5%	+10
	Paternity	PT	32	•	-44.8%	-26
	Show Cause	SC	32		-17.9%	-7
	Foster Care Review	FC	30	•	-11.8%	-4
	Capias	CA	17	•	-65.3%	-32
	Voluntary Continuing Services and Support	Agreen VA	17		+88.9%	+8
	Remand Custody	RC	16	•	-15.8%	-3
	Remand Visitation	RV	16	•	-15.8%	-3
	Terminate Parental Rights	ТР	13		-23.5%	-4
	Initial Foster Care	IF	12	•	-25.0%	-4
	Truancy	TR	11	•	-35.3%	-6
	Non-Family Abuse Protective Order	AP	8		-55.6%	-10
	Emergency Custody Order	EC	7	•	-22.2%	-2
	Child In Need of Services	CS	6		+100.0%	+3
	Civil Violation	CI	4		-75.0%	-12
	Family Abuse - Protective Order	FP	2		+100.0%	+1
	Motion - Protective Order	MP	2	•	-50.0%	-2
	Other	ОТ	0	•	-100.0%	-6
	Protective Order	PC	0	•	-100.0%	-1
	Total		3,173		0.3%	+9
	GRAND TOTAL		6,032	•	-3.3%	-208

Dispositions by Major Case Category**

Category	Summary	Change	% Change	Absolute Change
Adult Criminal	1,311	▼	-12.5%	-188
Child Dependency	161		-2.4%	-4

* Compared to same time period as previous year

** Case Type Categories are defined in the 2017 Virginia Judicial Workload Assessment

The data reported reflect the case management system. The case types reported may not necessitate judicial involvement.

4/14/2025 10:38:44AM

Fairfax

CPSS - JCMS CASELOAD STATISTICS OF THE JUVENILE & DO January 2025 thru March 2025 Dispositions (Compared to Januar	District: 19	Fairfax FIPS: 059		
Child in Need of Services/Supervision	19	•	-9.5%	-2
Custody and Visitation	1,398	•	+6.1%	+80
Delinquency	667	•	-5.0%	-35
Juvenile Miscellaneous	348		-24.8%	-115
New to Workload Study	171	▼	+40.2%	+49
Other	561	•	-19.0%	-132
Protective Orders	276	•	-13.2%	-42
Support	818		+17.0%	+119
Traffic	302	A	+25.8%	+62
GRAND TOTAL	6,032	▼	-3.3%	-208

* Compared to same time period as previous year

** Case Type Categories are defined in the 2017 Virginia Judicial Workload Assessment

The data reported reflect the case management system. The case types reported may not necessitate judicial involvement.

January 2025 thru March 2025 Dispositions (Compared to January 2024 thru March 2024)



Dispositions by Division & Code

Division	Case Type Description	Code	Summary	Change	% Change	Absolute Change
Adult	Civil Support	VS	74		+17.5%	+11
Adult	Misdemeanor	CM	54	•	-18.2%	-12
	Show Cause	SC	39	•	-17.0%	-8
	Other	ОТ	27		+17.4%	+4
	Capias	CA	19		-13.6%	-3
	Family Abuse - Protective Order	FP	19	•	-32.1%	-9
	Felony	CF	19	•	-57.8%	-26
	Remand Support	RS	6	•	-45.5%	-5
	Motion - Protective Order	MP	5	•	-16.7%	-1
	Violation of Protective Order	PV	4		-	+4
	Non-Family Abuse Protective Order	AP	0	•	-100.0%	-1
	Protective Order	PC	0	•	-100.0%	-1
	Total		266	•	-15.0%	-47
Juvenile	Custody Visitation	CV	212	▼	-0.9%	-2
Juvenne	Misdemeanor	DM	54		+31.7%	+13
	Traffic	Т	13	•	-70.5%	-31
	Felony	DF	11		+22.2%	+2
	Foster Care Review	FC	11	A	+57.1%	+4
	Remand Visitation	RV	7	•	-41.7%	-5
	Remand Custody	RC	6	•	-53.8%	-7
	Entrustment	ET	4	\Leftrightarrow		-
	Terminate Parental Rights	ТР	4	•	-75.0%	-12
	Abuse and Neglect	AN	3	•	-85.0%	-17
	Motion - Protective Order	MP	3		+50.0%	+1
	Temporary Detention Order	TD	3		-	+3
	Truancy	TR	3		+200.0%	+2
	Civil Violation	CI	2		-	+2
	Family Abuse - Protective Order	FP	2		-	+2
	Initial Foster Care	IF	2	•	-50.0%	-2
	Paternity	PT	2		+100.0%	+1
	Permanency Planning	PH	1	•	-85.7%	-6
	Show Cause	SC	1		-	+1
	Status	ST	1		-	+1
	Child at Risk	RI	0	•	-100.0%	-4
	Child In Need of Services	CS	0		-100.0%	-6
	Non-Family Abuse Protective Order	AP	0		-100.0%	-2
	Voluntary Continuing Services and Suppor	rt Agreen VA	0		-100.0%	-1
	Total		345	•	-15.4%	-63

Dispositions by Major Case Category**

Category	Summary	Change	% Change	Absolute Change
Adult Criminal	119		-27.9%	-46
Child Dependency	25	▼	-60.3%	-38
Child in Need of Services/Supervision	3		-57.1%	-4
Custody and Visitation	214		-0.5%	-1
Delinquency	66		+32.0%	+16

* Compared to same time period as previous year

** Case Type Categories are defined in the 2017 Virginia Judicial Workload Assessment

The data reported reflect the case management system. The case types reported may not necessitate judicial involvement.

4/14/2025 10:38:44AM

District: 20

January 2025 thru March 2025 Dispositions (Compared to January 2024 thru March 2024)

Fauquier District: 20 FIPS: 061

13		-70.5%	-31
10	_	70 50/	24
90		+13.9%	+11
29	A	-25.6%	-10
49	A	-16.9%	-10
2		-	+2
1		-	+1
	29 90	29 A 90 A	2 ▲ - 49 ▲ -16.9% 29 ▲ -25.6% 90 ▲ +13.9%

* Compared to same time period as previous year


** Case Type Categories are defined in the 2017 Virginia Judicial Workload Assessment

The data reported reflect the case management system. The case types reported may not necessitate judicial involvement.

January 2025 thru March 2025 Dispositions (Compared to January 2024 thru March 2024)



District: 20 FIPS: 107



Dispositions by Division & Code

Adult	Mindanaaaaa				5	Absolute Change
Adult	Misdemeanor	СМ	197	▼	-3.0%	-6
	Civil Support	VS	131	▼	-10.3%	-15
	Show Cause	SC	126	•	-6.7%	-9
	Other	ОТ	109	▼	-14.2%	-18
	Felony	CF	79		+2.6%	+2
	Family Abuse - Protective Order	FP	63	•	-13.7%	-10
	Capias	CA	57	A	+18.8%	+9
	Motion - Protective Order	MP	6	•	-64.7%	-11
	Remand Support	RS	6	\Leftrightarrow		-
	Violation of Protective Order	PV	6	\Leftrightarrow		-
	Non-Family Abuse Protective Order	AP	2	\leftrightarrow		-
	Violation Family Abuse Protective Order	PS	1		-	+1
	Total		783	•	-6.8%	-57
Juvenile	Custody Visitation	CV	387	•	-13.2%	-59
Juvenne	Misdemeanor	DM	154	A	+0.7%	+1
	Traffic	Т	110	•	-27.6%	-42
	Felony	DF	39	•	-15.2%	-7
	Mental Commitment	MC	36	A	+800.0%	+32
	Special Immigrant Juvenile Status	SI	15		-	+15
	Permanency Planning	PH	10		+25.0%	+2
	Foster Care Review	FC	9	\Leftrightarrow		-
	Temporary Detention Order	TD	9	•	-25.0%	-3
	Non-Family Abuse Protective Order	AP	8		+166.7%	+5
	Remand Custody	RC	8	\Leftrightarrow		-
	Status	ST	8	•	-33.3%	-4
	Terminate Parental Rights	ТР	7	•	-41.7%	-5
	Remand Visitation	RV	5	•	-37.5%	-3
	Truancy	TR	5		+150.0%	+3
	Abuse and Neglect	AN	4	•	-33.3%	-2
	Child In Need of Services	CS	4		-	+4
	Emergency Custody Order	EC	4	•	-20.0%	-1
	Motion - Protective Order	MP	3	· · ·	-40.0%	-2
	Show Cause	SC	3	•	-40.0%	-2
	Capias	CA	2	· · · · · · · · · · · · · · · · · · ·	-60.0%	-3
	Family Abuse - Protective Order	FP	2			+2
	Initial Foster Care	IF	2	-	-71.4%	-5
	Paternity	PT	2	•	-33.3%	-1
	Child at Risk	RI	1			+1
	Entrustment	ET	1		_	+1
	Relief of Custody	CR	1	\Leftrightarrow	_	τι
	Voluntary Continuing Services and Support A		1	\leftrightarrow		_
	Civil Violation	CI	0	▼	-100.0%	-1
	Total		840	•	-8.1%	-74
	GRAND TOTAL		1,623	•	-7.5%	-131

* Compared to same time period as previous year

** Case Type Categories are defined in the 2017 Virginia Judicial Workload Assessment

The data reported reflect the case management system. The case types reported may not necessitate judicial involvement.

January 2025 thru March 2025 Dispositions (Compared to January 2024 thru March 2024)

Loudoun District: 20 FIPS: 107


Dispositions by Major Case Category**				
Category	Summary	Change	% Change	Absolute Change
Adult Criminal	405		-4.3%	-18
Child Dependency	36		-18.2%	-8
Child in Need of Services/Supervision	9		+350.0%	+7
Custody and Visitation	389	▼	-13.4%	-60
Delinquency	198	▼	-5.3%	-11
Juvenile Miscellaneous	8	▼	-33.3%	-4
New to Workload Study	15		+1,400.0%	+14
Other	177		+4.1%	+7
Protective Orders	84		-16.0%	-16
Support	192			0
Traffic	110	•	-27.6%	-42
GRAND TOTAL	1,623	•	-7.5%	-131

* Compared to same time period as previous year

** Case Type Categories are defined in the 2017 Virginia Judicial Workload Assessment

The data reported reflect the case management system. The case types reported may not necessitate judicial involvement.

January 2025 thru March 2025 Dispositions (Compared to January 2024 thru March 2024)



Dispositions by Division & Code

Division	Case Type Description	Code	Summary	Change	% Change	Absolute Change
Adult	Misdemeanor	СМ	13		+333.3%	+10
Audit	Show Cause	SC	6		+500.0%	+5
	Civil Support	VS	5		+150.0%	+3
	Felony	CF	4	\Leftrightarrow		-
	Other	ОТ	4	\Leftrightarrow		-
	Family Abuse - Protective Order	FP	3		+50.0%	+1
	Capias	CA	2		+100.0%	+1
	Motion - Protective Order	MP	0	▼	-100.0%	-1
	Non-Family Abuse Protective Order	AP	0	▼	-100.0%	-1
	Remand Support	RS	0	▼	-100.0%	-3
	Total		37		68.2%	+15
Juvenile	Custody Visitation	CV	17		+6.3%	+1
Juvenne	Traffic	Т	7	▼	-46.2%	-6
	Misdemeanor	DM	6	▼	-33.3%	-3
	Felony	DF	3		-	+3
	Child In Need of Services	CS	2	A	+100.0%	+1
	Foster Care Review	FC	2		-	+2
	Capias	CA	1		-	+1
	Paternity	PT	1	▲	-	+1
	Permanency Planning	PH	1		-	+1
	Remand Custody	RC	0	▼	-100.0%	-6
	Remand Visitation	RV	0	▼	-100.0%	-6
	Total		40	▼	-21.6%	-11
	GRAND TOTAL		77		5.5%	+4

Dispositions by Major Case Category**

Category	Summary	Change	% Change	Absolute Change
Adult Criminal	25		+177.8%	+16
Child Dependency	3		-	+3
Child in Need of Services/Supervision	2		+100.0%	+1
Custody and Visitation	18		+12.5%	+2
Delinquency	10		+11.1%	+1
Other	4	▼	-78.9%	-15
Protective Orders	3	•	-25.0%	-1
Support	5		+150.0%	+3
Traffic	7	•	-46.2%	-6
GRAND TOTAL	77		5.5%	+4

* Compared to same time period as previous year

** Case Type Categories are defined in the 2017 Virginia Judicial Workload Assessment

The data reported reflect the case management system. The case types reported may not necessitate judicial involvement.

4/14/2025 10:38:44AM

Source: SCV-SQL-Information

Rappahannock District: 20 FIPS: 157

January 2025 thru March 2025 Dispositions (Compared to January 2024 thru March 2024)



Dispositions by Division & Code

Division	Case Type Description	Code	Summary	Change	% Change	Absolute Change
Adult	Civil Support	VS	117	▼	-12.0%	-16
Auun	Show Cause	SC	114		+65.2%	+45
	Misdemeanor	CM	76	•	-23.2%	-23
	Other	ОТ	56	•	-13.8%	-9
	Felony	CF	50		+13.6%	+6
	Capias	CA	35	\Leftrightarrow		-
	Family Abuse - Protective Order	FP	28		-30.0%	-12
	Motion - Protective Order	MP	9	\Leftrightarrow		-
	Violation of Protective Order	PV	3	A	+200.0%	+2
	Remand Support	RS	2		-	+2
	Non-Family Abuse Protective Order	AP	1	\Leftrightarrow		-
	Protective Order	PC	1	•	-66.7%	-2
	Bond Forfeiture	BF	0	•	-100.0%	-1
	Total		492	•	-1.6%	-8
Juvenile	Custody Visitation	CV	276	•	-10.7%	-33
	Misdemeanor	DM	38		+52.0%	+13
	Permanency Planning	PH	17	A	+21.4%	+3
	Traffic	Т	15		+50.0%	+5
	Foster Care Review	FC	13	•	-35.0%	-7
	Status	ST	11		-52.2%	-12
	Abuse and Neglect	AN	10	•	-47.4%	-9
	Paternity	PT	7	_	-46.2%	-6
	Temporary Detention Order	TD	7		-22.2%	-2
	Initial Foster Care	IF	6		-45.5%	-5
	Felony	DF	5		-61.5%	-8
	Remand Custody	RC	4	A	-	+4
	Remand Visitation	RV	4		-	+4
	Terminate Parental Rights	TP	3		-25.0%	-1
	Child In Need of Services	CS	2	A	+100.0%	+1
	Emergency Custody Order Motion - Protective Order	EC	2	A	+100.0%	+1
		MP	2	A	-	+2
	Other	OT CA	2	_	-50.0%	+2 -1
	Capias	ET	1		-50.0%	-1+1
	Entrustment Non-Family Abuse Protective Order	AP	1		-	+1+1
	Relief of Custody	CR	1	-	-75.0%	+ 1 -3
	Show Cause	SC	1	•	-75.0%	-3 +1
	Emancipation	EP	0	•	-100.0%	-1
	Special Immigrant Juvenile Status	SI	0	•	-100.0%	-1
	Truancy	TR	0	• •	-100.0%	-2
	Total	IK	429	▼ ▼	-100.0%	-53
	GRAND TOTAL		921		-6.2%	-61

Dispositions by Major Case Category**

Category	Summary	Change	% Change	Absolute Change
Adult Criminal	209		-9.5%	-22
Child Dependency	51	A	-29.2%	-21

* Compared to same time period as previous year

** Case Type Categories are defined in the 2017 Virginia Judicial Workload Assessment

The data reported reflect the case management system. The case types reported may not necessitate judicial involvement.

CPSS - JCMS CASELOAD STATISTICS OF THE JUVENILE & DOMESTIC RELATIONS DISTRICT COURTS January 2025 thru March 2025 Dispositions (Compared to January 2024 thru March 2024)			District: 21	Henry FIPS: 089	
Child in Need of Services/Supervision	2	\Leftrightarrow		0	
Custody and Visitation	283	•	-12.1%	-39	
Delinquency	45		+12.5%	+5	
Juvenile Miscellaneous	12	A	-50.0%	-12	
New to Workload Study	0	•	-100.0%	-2	
Other	76		+1.3%	+1	
Protective Orders	41		-18.0%	-9	
Support	187		+21.4%	+33	
Traffic	15		+50.0%	+5	
GRAND TOTAL	921	▼	-6.2%	-61	

* Compared to same time period as previous year

** Case Type Categories are defined in the 2017 Virginia Judicial Workload Assessment

The data reported reflect the case management system. The case types reported may not necessitate judicial involvement.

January 2025 thru March 2025 Dispositions (Compared to January 2024 thru March 2024)



Dispositions by Division & Code

Division	Case Type Description	Code	Summary	Change	% Change	Absolute Change
Adult	Show Cause	SC	60		+71.4%	+25
Addit	Misdemeanor	CM	40	A	+21.2%	+7
	Civil Support	VS	36	▼	-20.0%	-9
	Other	ОТ	15	▼	-21.1%	-4
	Felony	CF	14		+55.6%	+5
	Capias	CA	9	▼	-18.2%	-2
	Family Abuse - Protective Order	FP	3	•	-25.0%	-1
	Motion - Protective Order	MP	2		+100.0%	+1
	Restricted License for Non-Support	SL	1	A	-	+1
	Violation of Protective Order	PV	1	•	-50.0%	-1
	Total		181		13.8%	+22
Juvenile	Custody Visitation	CV	71	•	-39.3%	-46
Javenne	Misdemeanor	DM	11	•	-26.7%	-4
	Traffic	Т	6	•	-40.0%	-4
	Abuse and Neglect	AN	4		+33.3%	+1
	Felony	DF	3	•	-78.6%	-11
	Foster Care Review	FC	2		-	+2
	Permanency Planning	PH	2	•	-60.0%	-3
	Truancy	TR	2	•	-50.0%	-2
	Capias	CA	1	A	-	+1
	Child In Need of Services	CS	1	\Leftrightarrow		-
	Non-Family Abuse Protective Order	AP	1		-	+1
	Paternity	PT	1	▼	-80.0%	-4
	Voluntary Continuing Services and Supp	oort Agreen VA	1		-	+1
	Child at Risk	RI	0	•	-100.0%	-3
	Emergency Custody Order	EC	0	▼	-100.0%	-2
	Initial Foster Care	IF	0	▼	-100.0%	-1
	Relief of Custody	CR	0	•	-100.0%	-1
	Remand Custody	RC	0	▼	-100.0%	-1
	Remand Visitation	RV	0	▼	-100.0%	-1
	Temporary Detention Order	TD	0	•	-100.0%	-3
	Total		106	•	-43.0%	-80
	GRAND TOTAL		287	•	-16.8%	-58

Dispositions by Major Case Category**

Category	Summary	Change	% Change	Absolute Change
Adult Criminal	89		+20.3%	+15
Child Dependency	9	A	-30.8%	-4
Child in Need of Services/Supervision	3	•	-40.0%	-2
Custody and Visitation	72	•	-41.0%	-50
Delinquency	15	A	-48.3%	-14
Other	15	•	-42.3%	-11
Protective Orders	6		+20.0%	+1
Support	72		+18.0%	+11
Traffic	6	•	-40.0%	-4

* Compared to same time period as previous year

** Case Type Categories are defined in the 2017 Virginia Judicial Workload Assessment

The data reported reflect the case management system. The case types reported may not necessitate judicial involvement.

4/14/2025 10:38:44AM

Martinsville

District: 21 FIPS: 690

January 2025 thru March 2025 Dispositions (Compared to January 2024 thru March 2024)

-58

District: 21 FIPS: 690

GRAND TOTAL **287** ▼ -16.8%

* Compared to same time period as previous year

 $\ast\ast$ Case Type Categories are defined in the 2017 Virginia Judicial Workload Assessment


The data reported reflect the case management system. The case types reported may not necessitate judicial involvement.

4/14/2025 10:38:44AM

Source: SCV-SQL-Information

January 2025 thru March 2025 Dispositions (Compared to January 2024 thru March 2024)





Dispositions by Division & Code

Division	Case Type Description	Code	Summary	Change	% Change	Absolute Change
Adult	Misdemeanor	СМ	45		+87.5%	+21
Adult	Civil Support	VS	43	A	+72.0%	+18
	Show Cause	SC	29		+81.3%	+13
	Family Abuse - Protective Order	FP	12	•	-7.7%	-1
	Felony	CF	11	•	-15.4%	-2
	Other	ОТ	8	•	-20.0%	-2
	Capias	CA	3		+50.0%	+1
	Motion - Protective Order	MP	2	•	-66.7%	-4
	Remand Support	RS	1	▼	-50.0%	-1
	Violation Family Abuse Protective Orde	er PS	1		-	+1
	Total		155		39.6%	+44
Juvenile	Custody Visitation	CV	110	A	+0.9%	+1
Juvenne	Permanency Planning	PH	19		+46.2%	+6
	Misdemeanor	DM	12		-	+12
	Abuse and Neglect	AN	6	▼	-78.6%	-22
	Paternity	PT	5	▲	+150.0%	+3
	Traffic	Т	5	A	+150.0%	+3
	Felony	DF	4		-	+4
	Remand Custody	RC	3	▼	-50.0%	-3
	Remand Visitation	RV	3	▼	-50.0%	-3
	Temporary Detention Order	TD	3		+200.0%	+2
	Emergency Custody Order	EC	2		+100.0%	+1
	Family Abuse - Protective Order	FP	2	A	+100.0%	+1
	Terminate Parental Rights	ТР	2	\Leftrightarrow		-
	Voluntary Continuing Services and Sup	port Agreen VA	2	\Leftrightarrow		-
	Entrustment	ET	1		-	+1
	Capias	CA	0	▼	-100.0%	-1
	Foster Care Review	FC	0	•	-100.0%	-14
	Initial Foster Care	IF	0	▼	-100.0%	-2
	Motion - Protective Order	MP	0	•	-100.0%	-1
	Status	ST	0	▼	-100.0%	-1
	Total		179	•	-6.8%	-13
	GRAND TOTAL		334		10.2%	+31

Dispositions by Major Case Category**

Category	Summary	Change	% Change	Absolute Change
Adult Criminal	73		+40.4%	+21
Child Dependency	30	A	-50.8%	-31
Custody and Visitation	115		+3.6%	+4
Delinquency	16		+1,500.0%	+15
Juvenile Miscellaneous	0	▼	-100.0%	-1
Other	20	A	-23.1%	-6
Protective Orders	16	▼	-23.8%	-5
Support	59	A	+110.7%	+31
Traffic	5		+150.0%	+3

* Compared to same time period as previous year

** Case Type Categories are defined in the 2017 Virginia Judicial Workload Assessment

The data reported reflect the case management system. The case types reported may not necessitate judicial involvement.

CPSS - JCMS CASELOAD STATISTICS OF THE JUVENILE & DOMESTIC RELATIONS DISTRICT COURTS January 2025 thru March 2025 Dispositions (Compared to January 2024 thru March 2024)			District: 21	Patrick FIPS: 141
GRAND TOTAL	334		10.2%	+31

* Compared to same time period as previous year

** Case Type Categories are defined in the 2017 Virginia Judicial Workload Assessment

The data reported reflect the case management system. The case types reported may not necessitate judicial involvement.

January 2025 thru March 2025 Dispositions (Compared to January 2024 thru March 2024)





Dispositions by Division & Code

Division	Case Type Description	Code	Summary	Change	% Change	Absolute Change
Adult	Misdemeanor	CM	182	▼	-4.2%	-8
Adult	Show Cause	SC	130	A	+32.7%	+32
	Other	ОТ	128	•	-1.5%	-2
	Capias	CA	103	▼	-6.4%	-7
	Civil Support	VS	96	A	+7.9%	+7
	Felony	CF	43	A	+30.3%	+10
	Family Abuse - Protective Order	FP	35		+84.2%	+16
	Non-Family Abuse Protective Order	AP	6		+50.0%	+2
	Motion - Protective Order	MP	1	•	-50.0%	-1
	Violation of Protective Order	PV	1	•	-50.0%	-1
	Total		725	A	7.1%	+48
Juvenile	Custody Visitation	CV	128	▼	-17.4%	-27
Javenne	Misdemeanor	DM	54	▼	-6.9%	-4
	Felony	DF	27	A	+35.0%	+7
	Status	ST	24		-7.7%	-2
	Truancy	TR	14	▼	-54.8%	-17
	Permanency Planning	PH	11	A	+37.5%	+3
	Paternity	PT	7	A	+250.0%	+5
	Traffic	Т	7		+16.7%	+1
	Child In Need of Services	CS	4	A	+100.0%	+2
	Foster Care Review	FC	4	▲	+100.0%	+2
	Initial Foster Care	IF	4	A	+33.3%	+1
	Abuse and Neglect	AN	3	•	-40.0%	-2
	Other	ОТ	2		-	+2
	Special Immigrant Juvenile Status	SI	2	A	+100.0%	+1
	Terminate Parental Rights	TP	2	A	-	+2
	Family Abuse - Protective Order	FP	1		-	+1
	Temporary Detention Order	TD	1	▼	-66.7%	-2
	Emancipation	EP	0	•	-100.0%	-1
	Emergency Custody Order	EC	0		-100.0%	-1
	Entrustment	ET	0	•	-100.0%	-1
	Mental Commitment	MC	0	•	-100.0%	-1
	Non-Family Abuse Protective Order	AP	0	•	-100.0%	-1
	Total		295	•	-9.8%	-32
	GRAND TOTAL		1,020		1.6%	+16

Dispositions by Major Case Category**

Category	Summary	Change	% Change	Absolute Change
Adult Criminal	403	•	-1.0%	-4
Child Dependency	24		+26.3%	+5
Child in Need of Services/Supervision	18		-45.5%	-15
Custody and Visitation	135	A	-14.0%	-22
Delinquency	81		+3.8%	+3
Juvenile Miscellaneous	24	•	-11.1%	-3
New to Workload Study	2	A	+100.0%	+1
Other	131	A	-3.0%	-4

* Compared to same time period as previous year

** Case Type Categories are defined in the 2017 Virginia Judicial Workload Assessment

The data reported reflect the case management system. The case types reported may not necessitate judicial involvement.

CPSS - JCMS CASELOAD STATISTICS OF THE JUVENILE & DOMESTIC RELATIONS DISTRICT COURTS January 2025 thru March 2025 Dispositions (Compared to January 2024 thru March 2024)			District: 22	Danville FIPS: 590	
Protective Orders	43		+65.4%	+17	
Support	152		+32.2%	+37	
Traffic	7		+16.7%	+1	
GRAND TOTAL	1,020		1.6%	+16	

* Compared to same time period as previous year

** Case Type Categories are defined in the 2017 Virginia Judicial Workload Assessment

The data reported reflect the case management system. The case types reported may not necessitate judicial involvement.

January 2025 thru March 2025 Dispositions (Compared to January 2024 thru March 2024)

2025 Overall GRAND TOTAL Distribution of Caseload Change* Percentage (%) of Caseload <u>2025</u> <u>2024</u> -66 Adult Adult 55% 38.1% 🔺 54.7% 816 446 +123 36.6% -7.5% Juvenile 45% -33.8% 🔻 -189 <u>45.3%</u> 370 Juvenile 63.4% **GRAND TOTAL GRAND TOTAL** 2025 816 100% -7.5% 🔻 -66 100% 100% 2024

Dispositions by Division & Code

Division	Case Type Description	Code	Summary	Change	% Change	Absolute Change
Adult	Civil Support	VS	99		+22.2%	+18
Adult	Misdemeanor	CM	96		+39.1%	+27
	Show Cause	SC	72		+84.6%	+33
	Felony	CF	61		+454.5%	+50
	Other	ОТ	60	•	-7.7%	-5
	Family Abuse - Protective Order	FP	25	•	-10.7%	-3
	Capias	CA	17		+41.7%	+5
	Motion - Protective Order	MP	6		+50.0%	+2
	Violation of Protective Order	PV	5		+66.7%	+2
	Non-Family Abuse Protective Order	AP	4	▼	-55.6%	-5
	Restricted License for Non-Support	SL	1		-	+1
	Remand Support	RS	0		-100.0%	-2
	Total		446		38.1%	+123
Juvenile	Custody Visitation	CV	188	•	-36.9%	-110
Juvenne	Misdemeanor	DM	42	•	-45.5%	-35
	Abuse and Neglect	AN	39	•	-13.3%	-6
	Felony	DF	21		+320.0%	+16
	Traffic	Т	12	▼	-20.0%	-3
	Motion - Protective Order	MP	11	\Leftrightarrow		-
	Initial Foster Care	IF	9		+28.6%	+2
	Permanency Planning	PH	9	▼	-18.2%	-2
	Child In Need of Services	CS	8	•	-27.3%	-3
	Foster Care Review	FC	8	▼	-38.5%	-5
	Status	ST	8	▼	-50.0%	-8
	Non-Family Abuse Protective Order	AP	3	A	+50.0%	+1
	Paternity	PT	3	\Leftrightarrow		-
	Entrustment	ET	2		-	+2
	Restoration of Parental Rights	RR	2	A	-	+2
	Voluntary Continuing Services and Suppo	rt Agreen VA	2		-	+2
	Relief of Custody	CR	1	•	-80.0%	-4
	Terminate Parental Rights	TP	1	•	-80.0%	-4
	Truancy	TR	1	•	-75.0%	-3
	Remand Custody	RC	0	•	-100.0%	-14
	Remand Visitation	RV	0	•	-100.0%	-16
	Special Immigrant Juvenile Status	SI	Õ	•	-100.0%	-1
	Total		370	•	-33.8%	-189
	GRAND TOTAL		816	•	-7.5%	-66

Dispositions by Major Case Category**

Category	Summary	Change	% Change	Absolute Change
Adult Criminal	199		+71.6%	+83
Child Dependency	71		-17.4%	-15
Child in Need of Services/Supervision	9	▼	-40.0%	-6
Custody and Visitation	191	•	-36.5%	-110
Delinquency	63		-23.2%	-19
Juvenile Miscellaneous	8	▼	-50.0%	-8

* Compared to same time period as previous year

** Case Type Categories are defined in the 2017 Virginia Judicial Workload Assessment

The data reported reflect the case management system. The case types reported may not necessitate judicial involvement.

4/14/2025 10:38:44AM

Franklin County District: 22 FIPS: 067

January 2025 thru March 2025 Dispositions (Compared to January 2024 thru March 2024)

Franklin County District: 22 FIPS: 067

New to Workload Study	0	▼	-100.0%	-1
Other	62	A	-36.1%	-35
Protective Orders	49	A	-9.3%	-5
Support	152		+53.5%	+53
Traffic	12	•	-20.0%	-3
GRAND TOTAL	816	▼	-7.5%	-66

* Compared to same time period as previous year

** Case Type Categories are defined in the 2017 Virginia Judicial Workload Assessment

The data reported reflect the case management system. The case types reported may not necessitate judicial involvement.

January 2025 thru March 2025 Dispositions (Compared to January 2024 thru March 2024)



Dispositions by Division & Code

			-			
Division	Case Type Description	Code	Summary	Change	% Change	Absolute Change
Adult	Civil Support	VS	109	•	-0.9%	-1
	Misdemeanor	CM	105	•	-7.1%	-8
	Other	ОТ	63	•	-19.2%	-15
	Show Cause	SC	55		+19.6%	+9
	Family Abuse - Protective Order	FP	40		+21.2%	+7
	Capias	CA	15		+15.4%	+2
	Felony	CF	15	A	+15.4%	+2
	Violation of Protective Order	PV	4		+300.0%	+3
	Motion - Protective Order	MP	3		+50.0%	+1
	Non-Family Abuse Protective Order	AP	2	\leftrightarrow		-
	Restricted License for Non-Support	SL	1		-	+1
	Remand Support	RS	0	•	-100.0%	-1
	Violation Family Abuse Protective Order	PS	0		-100.0%	-1
	Total		412	•	-0.2%	-1
Juvenile	Custody Visitation	CV	281	•	-24.9%	-93
	Misdemeanor	DM	46	A	+253.8%	+33
	Abuse and Neglect	AN	17		+70.0%	+7
	Permanency Planning	PH	16		+128.6%	+9
	Foster Care Review	FC	13		+62.5%	+5
	Child at Risk	RI	10		+11.1%	+1
	Child In Need of Services	CS	10		+25.0%	+2
	Traffic	Т	9	•	-50.0%	-9
	Status	ST	6		+20.0%	+1
	Paternity	PT	5	•	-54.5%	-6
	Felony	DF	3		+50.0%	+1
	Initial Foster Care	IF	3	•	-50.0%	-3
	Truancy	TR	3	•	-25.0%	-1
	Voluntary Continuing Services and Support A	Agreen VA	3	•	-66.7%	-6
	Non-Family Abuse Protective Order	AP	2	•	-33.3%	-1
	Capias	CA	1		-	+1
	Other	ОТ	1		-	+1
	Relief of Custody	CR	1	•	-50.0%	-1
	Remand Custody	RC	1		-	+1
	Remand Visitation	RV	1		-	+1
	Show Cause	SC	1		-	+1
	Civil Violation	CI	0	•	-100.0%	-1
	Emancipation	EP	0	▼	-100.0%	-1
	Emergency Custody Order	EC	0	•	-100.0%	-1
	Motion - Protective Order	MP	0	▼	-100.0%	-2
	Temporary Detention Order	TD	0	▼	-100.0%	-4
	Total		433	•	-13.1%	-65
	GRAND TOTAL		845	•	-7.2%	-66

Dispositions by Major Case Category**

Category	Summary	Change	% Change	Absolute Change
Adult Criminal	174		-3.3%	-6
Child Dependency	63		+23.5%	+12

* Compared to same time period as previous year

** Case Type Categories are defined in the 2017 Virginia Judicial Workload Assessment

The data reported reflect the case management system. The case types reported may not necessitate judicial involvement.

4/14/2025 10:38:44AM

District: 22 FIPS: 143

Pittsylvania

January 2025 thru March 2025 Dispositions (Compared to January 2024 thru March 2024)

Pittsylvania District: 22 FIPS: 143

Child in Need of Services/Supervision	13	\leftrightarrow	+8.3%	+ 1
Custody and Visitation	286	•	-25.7%	-99
Delinquency	51	A	+240.0%	+36
Juvenile Miscellaneous	6	\mathbf{v}		0
New to Workload Study	0	•	-100.0%	-1
Other	66	A	-21.4%	-18
Protective Orders	47	▼	+11.9%	+5
Support	130		+11.1%	+13
Traffic	9	•	-50.0%	-9
GRAND TOTAL	845	▼	-7.2%	-66

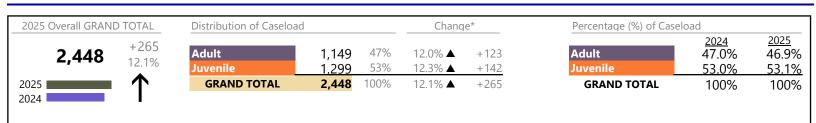
* Compared to same time period as previous year

** Case Type Categories are defined in the 2017 Virginia Judicial Workload Assessment

The data reported reflect the case management system. The case types reported may not necessitate judicial involvement.

January 2025 thru March 2025 Dispositions (Compared to January 2024 thru March 2024)

Roanoke District: 23 FIPS: 770



Dispositions by Division & Code

Division	Case Type Description	Code	Summary	Change	% Change	Absolute Change
Adult	Misdemeanor	СМ	327		+10.8%	+32
Auuit	Show Cause	SC	244		+151.5%	+147
	Civil Support	VS	192	•	-11.9%	-26
	Other	ОТ	176	•	-14.1%	-29
	Family Abuse - Protective Order	FP	110	\leftrightarrow		-
	Felony	CF	52		+4.0%	+2
	Non-Family Abuse Protective Order	AP	13		+85.7%	+6
	Motion - Protective Order	MP	12	•	-29.4%	-5
	Capias	CA	10	•	-16.7%	-2
	Violation of Protective Order	PV	9	A	+28.6%	+2
	Restricted License for Non-Support	SL	2		+100.0%	+1
	Protective Order	PC	1		-	+1
	Remand Support	RS	1	•	-85.7%	-6
	Total		1,149		12.0%	+123
Juvenile	Custody Visitation	CV	730		+24.6%	+144
	Misdemeanor	DM	117		+44.4%	+36
	Permanency Planning	PH	63		+12.5%	+7
	Traffic	Т	50	A	+13.6%	+6
	Abuse and Neglect	AN	37	•	-46.4%	-32
	Foster Care Review	FC	33	•	-21.4%	-9
	Truancy	TR	33		+10.0%	+3
	Initial Foster Care	IF	29	•	-6.5%	-2
	Terminate Parental Rights	ТР	28	•	-17.6%	-6
	Status	ST	27	A	+200.0%	+18
	Temporary Detention Order	TD	25	•	-39.0%	-16
	Felony	DF	23	A	+130.0%	+13
	Special Immigrant Juvenile Status	SI	21		+40.0%	+6
	Paternity	PT	15	A	+50.0%	+5
	Mental Commitment	MC	14	•	-26.3%	-5
	Motion - Protective Order	MP	11	▼	-21.4%	-3
	Relief of Custody	CR	7	•	-46.2%	-6
	Voluntary Continuing Services and Support	Agreen VA	7	A	+133.3%	+4
	Non-Family Abuse Protective Order	AP	6		+100.0%	+3
	Capias	CA	5		+150.0%	+3
	Entrustment	ET	4	A	+33.3%	+1
	Remand Custody	RC	4	▼	-63.6%	-7
	Child In Need of Services	CS	3	•	-50.0%	-3
	Emergency Custody Order	EC	3	•	-75.0%	-9
	Remand Visitation	RV	2	•	-80.0%	-8
	Civil Violation	CI	1		-	+1
	Other	ОТ	1		-	+1
	Family Abuse - Protective Order	FP	0	•	-100.0%	-2
	Restricted Operators License	RL	0	▼	-100.0%	-1
	Total		1,299		12.3%	+142
	GRAND TOTAL		2,448		12.1%	+265

* Compared to same time period as previous year

** Case Type Categories are defined in the 2017 Virginia Judicial Workload Assessment

The data reported reflect the case management system. The case types reported may not necessitate judicial involvement.

January 2025 thru March 2025 Dispositions (Compared to January 2024 thru March 2024)

Roanoke District: 23 FIPS: 770

Dispositions by Major Case Category**				
Category	Summary	Change	% Change	Absolute Change
Adult Criminal	477		+12.0%	+51
Child Dependency	208		-17.1%	-43
Child in Need of Services/Supervision	36	\blacksquare		0
Custody and Visitation	745	▼	+24.8%	+148
Delinquency	145	A	+57.6%	+53
Juvenile Miscellaneous	28		+211.1%	+19
New to Workload Study	22		+46.7%	+7
Other	225	•	-26.2%	-80
Protective Orders	152		-0.7%	-1
Support	360		+41.7%	+106
Traffic	50	▼	+11.1%	+5
GRAND TOTAL	2,448	A	12.1%	+265

* Compared to same time period as previous year

** Case Type Categories are defined in the 2017 Virginia Judicial Workload Assessment

The data reported reflect the case management system. The case types reported may not necessitate judicial involvement.

January 2025 thru March 2025 Dispositions (Compared to January 2024 thru March 2024)

Roanoke County

District: 23 FIPS: 161



Dispositions by Division & Code

Division	Case Type Description	Code	Summary	Change	% Change	Absolute Change
	Misdemeanor	СМ	169	j=	+47.0%	+54
Adult	Show Cause	SC	98		+60.7%	+37
	Civil Support	VS	79		-28.2%	-31
	Other	ОТ	72		+1.4%	+1
	Family Abuse - Protective Order	FP	39	T	-11.4%	-5
	Felony	CF	29		+26.1%	+6
	Capias	CA	9	•	-18.2%	-2
	Remand Support	RS	9		+125.0%	+5
	Motion - Protective Order	MP	4	\Leftrightarrow		-
	Non-Family Abuse Protective Order	AP	3		+200.0%	+2
	Restricted License for Non-Support	SL	0	▼	-100.0%	-1
	Total		511		14.8%	+66
Juvenile	Custody Visitation	CV	227	▼	-44.9%	-185
Juvenne	Misdemeanor	DM	95		+17.3%	+14
	Traffic	Т	25	▼	-19.4%	-6
	Permanency Planning	PH	23	▼	-28.1%	-9
	Abuse and Neglect	AN	19	▼	-29.6%	-8
	Truancy	TR	18		+100.0%	+9
	Felony	DF	13	▼	-59.4%	-19
	Voluntary Continuing Services and Support Agreem	VA	11	\Leftrightarrow		-
	Status	ST	10	▼	-79.6%	-39
	Foster Care Review	FC	9	▼	-18.2%	-2
	Motion - Protective Order	MP	8	\Leftrightarrow		-
	Remand Custody	RC	6		+20.0%	+1
	Child In Need of Services	CS	5	▼	-16.7%	-1
	Initial Foster Care	IF	5	▼	-58.3%	-7
	Paternity	ΡΤ	5	\Leftrightarrow		-
	Special Immigrant Juvenile Status	SI	4		-	+4
	Entrustment	ET	3		-	+3
	Relief of Custody	CR	3		-	+3
	Temporary Detention Order	TD	3	▼	-25.0%	-1
	Terminate Parental Rights	ТР	2	•	-85.7%	-12
	Capias	CA	1		-	+1
	Civil Violation	CI	1	•	-75.0%	-3
	Emergency Custody Order	EC	1		-	+1
	Remand Visitation	RV	1	A	-	+1
	Non-Family Abuse Protective Order	AP	0	▼	-100.0%	-8
	Total		498	•	-34.6%	-263
	GRAND TOTAL		1,009	•	-16.3%	-197

Dispositions by Major Case Category**

Category	Summary	Change	% Change	Absolute Change
Adult Criminal	256		+39.9%	+73
Child Dependency	75	A	-29.9%	-32
Child in Need of Services/Supervision	23		+53.3%	+8
Custody and Visitation	232	•	-44.4%	-185
Delinquency	109		-3.5%	-4

* Compared to same time period as previous year


** Case Type Categories are defined in the 2017 Virginia Judicial Workload Assessment

The data reported reflect the case management system. The case types reported may not necessitate judicial involvement.

CPSS - JCMS CASELOAD STATISTICS OF THE JUVENILE & DOMESTIC RELATIONS DISTRICT COURTS January 2025 thru March 2025 Dispositions (Compared to January 2024 thru March 2024)		Roanoke District: 23	e County FIPS: 161	
Juvenile Miscellaneous	10	•	-79.6%	-39
New to Workload Study	5		+25.0%	+ 1
Other	92		+9.5%	+8
Protective Orders	54		-16.9%	-11
Support	128	•	-7.2%	-10
Traffic	25	▼	-19.4%	-6
GRAND TOTAL	1,009	•	-16.3%	-197

The data reported reflect the case management system. The case types reported may not necessitate judicial involvement.

January 2025 thru March 2025 Dispositions (Compared to January 2024 thru March 2024)



Dispositions by Division & Code

Division	Case Type Description	Code	Summary	Change	% Change	Absolute Change
Adult	Misdemeanor	СМ	41	•	-30.5%	-18
Adult	Civil Support	VS	37	\leftrightarrow		-
	Show Cause	SC	31		+158.3%	+19
	Other	ОТ	29		+26.1%	+6
	Capias	CA	18	A	+63.6%	+7
	Family Abuse - Protective Order	FP	16	A	+14.3%	+2
	Felony	CF	16	A	+6.7%	+1
	Remand Support	RS	4	\Leftrightarrow		-
	Motion - Protective Order	MP	2	\Leftrightarrow		-
	Total		194		9.6%	+17
Juvenile	Custody Visitation	CV	88	A	+15.8%	+12
Juvenne	Misdemeanor	DM	43	•	-18.9%	-10
	Abuse and Neglect	AN	18	•	-14.3%	-3
	Traffic	Т	15	•	-44.4%	-12
	Felony	DF	10	A	+100.0%	+5
	Permanency Planning	PH	10		+150.0%	+6
	Remand Custody	RC	10		+150.0%	+6
	Remand Visitation	RV	10		+150.0%	+6
	Foster Care Review	FC	7	\Leftrightarrow		-
	Status	ST	5	•	-28.6%	-2
	Temporary Detention Order	TD	4		+300.0%	+3
	Initial Foster Care	IF	3	•	-62.5%	-5
	Voluntary Continuing Services and Supp	oort Agreen VA	2	•	-60.0%	-3
	Child In Need of Services	CS	0	•	-100.0%	-1
	Emergency Custody Order	EC	0	•	-100.0%	-1
	Mental Commitment	MC	0	•	-100.0%	-11
	Motion - Protective Order	MP	0	•	-100.0%	-4
	Total		225	•	-5.9%	-14
	GRAND TOTAL		419		0.7%	+3

Dispositions by Major Case Category**

Category	Summary	Change	% Change	Absolute Change
Adult Criminal	95		-1.0%	-1
Child Dependency	40	A	-11.1%	-5
Child in Need of Services/Supervision	0	•	-100.0%	-1
Custody and Visitation	88		+15.8%	+12
Delinquency	53	A	-8.6%	-5
Juvenile Miscellaneous	5	•	-28.6%	-2
Other	57		+18.8%	+9
Protective Orders	18	•	-10.0%	-2
Support	48		+26.3%	+10
Traffic	15	•	-44.4%	-12
GRAND TOTAL	419		0.7%	+3

* Compared to same time period as previous year

** Case Type Categories are defined in the 2017 Virginia Judicial Workload Assessment

The data reported reflect the case management system. The case types reported may not necessitate judicial involvement.

4/14/2025 10:38:44AM

Salem

January 2025 thru March 2025 Dispositions (Compared to January 2024 thru March 2024)



Dispositions by Division & Code

Division	Case Type Description	Code	Summary	Change	% Change	Absolute Change
Adult	Show Cause	SC	56		+36.6%	+15
Auun	Civil Support	VS	53	▼	-3.6%	-2
	Misdemeanor	CM	46	•	-32.4%	-22
	Other	ОТ	40	•	-20.0%	-10
	Family Abuse - Protective Order	FP	21	•	-36.4%	-12
	Felony	CF	12	•	-65.7%	-23
	Capias	CA	10	A	+11.1%	+1
	Motion - Protective Order	MP	7	\leftrightarrow		-
	Non-Family Abuse Protective Order	AP	1	•	-50.0%	-1
	Remand Support	RS	1	•	-66.7%	-2
	Violation of Protective Order	PV	11	•	-75.0%	-3
	Total		248	•	-19.2%	-59
Juvenile	Custody Visitation	CV	180		+14.6%	+23
Javenne	Misdemeanor	DM	21	•	-8.7%	-2
	Traffic	Т	12		+50.0%	+4
	Paternity	PT	11		+37.5%	+3
	Abuse and Neglect	AN	7	A	+250.0%	+5
	Felony	DF	7	•	-36.4%	-4
	Status	ST	5		+66.7%	+2
	Child In Need of Services	CS	3		-	+3
	Foster Care Review	FC	3	\Leftrightarrow		-
	Terminate Parental Rights	ТР	3		-	+3
	Initial Foster Care	IF	2	•	-33.3%	-1
	Non-Family Abuse Protective Order	AP	2	•	-33.3%	-1
	Permanency Planning	PH	2	\Leftrightarrow		-
	Relief of Custody	CR	2		-	+2
	Remand Custody	RC	2		-33.3%	-1
	Remand Visitation	RV	2	•	-33.3%	-1
	Truancy	TR	2	•	-33.3%	-1
	Emancipation	EP	1	A	-	+1
	Other	ОТ	1	A	-	+1
	Voluntary Continuing Services and Suppor	-	1		-	+1
	Entrustment	ET	0		-100.0%	-5
	Motion - Protective Order	MP	0	•	-100.0%	-3
	Special Immigrant Juvenile Status	SI	0	•	-100.0%	-1
	Temporary Detention Order	TD	0	•	-100.0%	-6
	Total		269		8.9%	+22
	GRAND TOTAL		517	•	-6.7%	-37

Dispositions by Major Case Category**

Category	Summary	Change	% Change	Absolute Change
Adult Criminal	100	▼	-30.6%	-44
Child Dependency	20	A	+33.3%	+5
Child in Need of Services/Supervision	5		+66.7%	+2
Custody and Visitation	191		+15.8%	+26
Delinquency	28	•	-17.6%	-6
Juvenile Miscellaneous	6		+100.0%	+3

* Compared to same time period as previous year

** Case Type Categories are defined in the 2017 Virginia Judicial Workload Assessment

The data reported reflect the case management system. The case types reported may not necessitate judicial involvement.

4/14/2025 10:38:44AM

```
Source: SCV-SQL-Information
```

Amherst

FIPS: 009

District: 24

January 2025 thru March 2025 Dispositions (Compared to January 2024 thru March 2024)

District: 24 FIPS: 009

Amherst

GRAND TOTAL	517	▼	-6.7%	-37
Traffic	12		+50.0%	+4
Support	78		+14.7%	+10
Protective Orders	31	•	-35.4%	-17
Other	46	A	-29.2%	-19
New to Workload Study	0	•	-100.0%	-1


* Compared to same time period as previous year

** Case Type Categories are defined in the 2017 Virginia Judicial Workload Assessment

The data reported reflect the case management system. The case types reported may not necessitate judicial involvement.

January 2025 thru March 2025 Dispositions (Compared to January 2024 thru March 2024)

Bedford District: 24 FIPS: 019



Dispositions by Division & Code

GRAND TOTAL			1,294		13.7%	+1
	Total		662	A	8.7%	+
	Other	ОТ	0	•	-100.0%	
	Juvenile Support	JS	0		-100.0%	
	Emergency Custody Order	EC	0	• • • • • • • • • • • • • • • • • • •	-100.0%	
	Emancipation	EP	0	•	-100.0%	
	Show Cause Special Immigrant Juvenile Status	SC SI	1		-50.0%	
	Relief of Custody	CR	2	•	-50.0%	
	Felony Ballaf of Custo du	DF	2		-81.8%	
	Child In Need of Services	CS	2	_	+100.0%	
	Temporary Detention Order	TD	4	\leftrightarrow	100.001	
	Non-Family Abuse Protective Order	AP	4	\leftrightarrow		
	Initial Foster Care	IF	4	•	-20.0%	
	Paternity	PT	5	\Leftrightarrow		
	Voluntary Continuing Services and Support Ag	-	7	A	+40.0%	
	Traffic	Т	12	•	-14.3%	
	Terminate Parental Rights	ТР	12		+71.4%	
	Entrustment	ET	14		+250.0%	
	Motion - Protective Order	MP	15	•	-11.8%	
	Misdemeanor	DM	16		+14.3%	
	Permanency Planning	PH	17	▼	-10.5%	
	Foster Care Review	FC	18	•	-33.3%	
	Status	ST	22	•	-15.4%	
	Remand Visitation	RV	26		+116.7%	
	Remand Custody	RC	26		+85.7%	
	Truancy	TR	32		+113.3%	
uvenile	Abuse and Neglect	AN	385		+1.0%	
	Custody Visitation	CV	385		+1.0%	
	Total		632		19.5%	+
	Restricted License for Non-Support	SL	1		_	
	Non-Family Abuse Protective Order	AP	5 1	▼ ↔	00.770	
	Violation of Protective Order	PV	3	-	-66.7%	
	Motion - Protective Order Remand Support	MP RS	18 15		-21.7%	
	Capias Matian Bratasting Orden	CA	26		-3.7% -21.7%	
	Felony	CF	29	<u> </u>	-6.5%	
	Family Abuse - Protective Order	FP	55		+27.9%	
	Other	ОТ	85		+34.9%	
	Civil Support	VS	118		+3.5%	
Addit	Misdemeanor	CM	138	A	+13.1%	
Adult	Show Cause	SC	143		+66.3%	
Division	Case Type Description		2	Change	% Change	Absolute Ch

Dispositions by Major Case Category**

Category	Summary	Change	% Change	Absolute Change
Adult Criminal	305		+22.5%	+56
Child Dependency	109		+29.8%	+25

* Compared to same time period as previous year

** Case Type Categories are defined in the 2017 Virginia Judicial Workload Assessment

The data reported reflect the case management system. The case types reported may not necessitate judicial involvement.

January 2025 thru March 2025 Dispositions (Compared to January 2024 thru March 2024)

Bedford District: 24 FIPS: 019

Child in Need of Services/Supervision	34		+100.0%	+17
Custody and Visitation	390		+1.0%	+4
Delinquency	19	•	-26.9%	-7
Juvenile Miscellaneous	22	•	-18.5%	-5
New to Workload Study	1		-	+1
Other	156		+47.2%	+50
Protective Orders	93	▼	+5.7%	+5
Support	153		+8.5%	+12
Traffic	12	•	-14.3%	-2
GRAND TOTAL	1,294		13.7%	+156

* Compared to same time period as previous year

** Case Type Categories are defined in the 2017 Virginia Judicial Workload Assessment

The data reported reflect the case management system. The case types reported may not necessitate judicial involvement.

January 2025 thru March 2025 Dispositions (Compared to January 2024 thru March 2024)







Dispositions by Division & Code

Division	Case Type Description	Code	Summary	Change	% Change	Absolute Change
Adult	Civil Support	VS	97	▼	-29.2%	-40
Addit	Misdemeanor	CM	91		+37.9%	+25
	Show Cause	SC	76	•	-8.4%	-7
	Family Abuse - Protective Order	FP	49		+53.1%	+17
	Other	ОТ	49	▲	-10.9%	-6
	Felony	CF	25		+4.2%	+1
	Capias	CA	22	•	-8.3%	-2
	Non-Family Abuse Protective Order	AP	2	•	-33.3%	-1
	Motion - Protective Order	MP	1	•	-75.0%	-3
	Remand Support	RS	1		-	+1
	Violation of Protective Order	PV	1		-	+1
	Total		414	▼	-3.3%	-14
Juvenile	Custody Visitation	CV	302	•	-4.4%	-14
	Misdemeanor	DM	35		+20.7%	+6
	Traffic	Т	19	\Leftrightarrow		-
	Abuse and Neglect	AN	15		+36.4%	+4
	Status	ST	12		+100.0%	+6
	Felony	DF	10		+400.0%	+8
	Permanency Planning	PH	10		+400.0%	+8
	Truancy	TR	9		+80.0%	+4
	Foster Care Review	FC	7	▼	-22.2%	-2
	Remand Custody	RC	6	A	-	+6
	Remand Visitation	RV	5	A	-	+5
	Temporary Detention Order	TD	4	A	+33.3%	+1
	Terminate Parental Rights	ТР	4	A	-	+4
	Child In Need of Services	CS	3		-	+3
	Initial Foster Care	IF	3	▼	-50.0%	-3
	Civil Violation	CI	2		-	+2
	Paternity	РТ	2	\leftrightarrow		-
	Relief of Custody	CR	2		-	+2
	Special Immigrant Juvenile Status	SI	2		-	+2
	Emergency Custody Order	EC	0	•	-100.0%	-1
	Motion - Protective Order	MP	Ő	•	-100.0%	-6
	Non-Family Abuse Protective Order	AP	Ő	•	-100.0%	-5
	Voluntary Continuing Services and Suppo	ort Agreen VA	Ő	•	-100.0%	-1
	Total		452		6.9%	+29
GRAND TOTAL			866		1.8%	+15

Dispositions by Major Case Category**

Category	Summary	Change	% Change	Absolute Change
Adult Criminal	180		+7.8%	+13
Child Dependency	41		+41.4%	+12
Child in Need of Services/Supervision	12		+140.0%	+7
Custody and Visitation	304	•	-4.4%	-14
Delinquency	45		+45.2%	+14
Juvenile Miscellaneous	12		+100.0%	+6

* Compared to same time period as previous year

** Case Type Categories are defined in the 2017 Virginia Judicial Workload Assessment

The data reported reflect the case management system. The case types reported may not necessitate judicial involvement.

January 2025 thru March 2025 Dispositions (Compared to January 2024 thru March 2024)

Campbell District: 24 FIPS: 031

19	\Leftrightarrow		0
10	0		0
132	•	-21.0%	-35
52	▼	+4.0%	+2
65	A	+10.2%	+6
4	A	-	+4
	65 52 132	65 ▲ 52 ▼ 132 ▼	65 ▲ +10.2% 52 ▼ +4.0% 132 ▼ -21.0%

* Compared to same time period as previous year

** Case Type Categories are defined in the 2017 Virginia Judicial Workload Assessment

The data reported reflect the case management system. The case types reported may not necessitate judicial involvement.

January 2025 thru March 2025 Dispositions (Compared to January 2024 thru March 2024)



Dispositions by Division & Code

Division	Case Type Description	Code	Summary	Change	% Change	Absolute Chang
Adult	Misdemeanor	CM	221		+39.0%	+6
Addit	Show Cause	SC	221	A	+44.4%	+6
	Other	ОТ	149		-5.7%	
	Civil Support	VS	122		-24.7%	-2
	Felony	CF	92	•	-18.6%	-7
	Capias	CA	57		+54.1%	+2
	Family Abuse - Protective Order	FP	48		-18.6%	- "
	Motion - Protective Order	MP	12	•	-14.3%	
	Remand Support	RS	4		+33.3%	
	Non-Family Abuse Protective Order	AP	3		-50.0%	
	Restricted License for Non-Support	SL	2		+100.0%	
	Total		931		7.6%	+
luvenile	Custody Visitation	CV	348		+4.5%	+
<i>avenue</i>	Misdemeanor	DM	92	A	+10.8%	
	Foster Care Review	FC	49		+22.5%	
	Terminate Parental Rights	ТР	47	•	-39.0%	
	Abuse and Neglect	AN	46		+7.0%	
	Permanency Planning	PH	38		-7.3%	
	Felony	DF	24	•	-7.7%	
	Traffic	Т	23		+43.8%	
	Truancy	TR	19		+11.8%	
	Paternity	PT	17		+21.4%	
	Initial Foster Care	IF	15	•	-34.8%	
	Emergency Custody Order	EC	14		+16.7%	
	Child at Risk	RI	12	•	-36.8%	
	Child In Need of Services	CS	11	•	-31.3%	
	Entrustment	ET	11		-71.8%	
	Temporary Detention Order	TD	11	A	+57.1%	
	Mental Commitment	MC	10	▼	-33.3%	
	Non-Family Abuse Protective Order	AP	5	A	+150.0%	
	Motion - Protective Order	MP	4		+33.3%	
	Special Immigrant Juvenile Status	SI	4		+100.0%	
	Status	ST	4	•	-85.7%	
	Voluntary Continuing Services and Support	t Agreen VA	4	▼	-42.9%	
	Other	ОТ	3		+200.0%	
	Remand Custody	RC	3	•	-57.1%	
	Civil Violation	CI	0	•	-100.0%	
	Remand Visitation	RV	0	▼	-100.0%	
	Total		814	•	-7.2%	
	GRAND TOTAL		1,745	A	0.2%	

Dispositions by Major Case Category**

Category	Summary	Change	% Change	Absolute Change
Adult Criminal	502		+19.5%	+82
Child Dependency	222	▼	-23.2%	-67
Child in Need of Services/Supervision	30	▼.	-9.1%	-3
Custody and Visitation	365		+5.2%	+18

* Compared to same time period as previous year

** Case Type Categories are defined in the 2017 Virginia Judicial Workload Assessment

The data reported reflect the case management system. The case types reported may not necessitate judicial involvement.

CPSS - JCMS CASELOAD STATISTICS OF THE JUVENILE & DOMESTIC RELATIONS DISTRICT COURTS January 2025 thru March 2025 Dispositions (Compared to January 2024 thru March 2024)			Lynchburg District: 24 FIPS: 680	
Delinquency	116		+6.4%	+7
Juvenile Miscellaneous	4	•	-85.7%	-24
New to Workload Study	4	\Leftrightarrow		0
Other	194		-6.3%	-13
Protective Orders	72		-14.3%	-12
Support	213		+3.9%	+8
Traffic	23		+43.8%	+7
GRAND TOTAL	1,745	A	0.2%	+3

* Compared to same time period as previous year

** Case Type Categories are defined in the 2017 Virginia Judicial Workload Assessment

The data reported reflect the case management system. The case types reported may not necessitate judicial involvement.

January 2025 thru March 2025 Dispositions (Compared to January 2024 thru March 2024)



Dispositions by Division & Code

Division	Case Type Description	Code	Summary	Change	% Change	Absolute Change
Adult	Show Cause	SC	27		+42.1%	+8
Auun	Misdemeanor	CM	21	•	-8.7%	-2
	Other	ОТ	15	•	-6.3%	-1
	Capias	CA	9		+80.0%	+4
	Civil Support	VS	6	•	-68.4%	-13
	Felony	CF	6	•	-50.0%	-6
	Family Abuse - Protective Order	FP	4	•	-42.9%	-3
	Remand Support	RS	1		-	+1
	Violation of Protective Order	PV	1	•	-50.0%	-1
	Motion - Protective Order	MP	0	▼	-100.0%	-3
	Total		90	•	-15.1%	-16
Juvenile	Custody Visitation	CV	59	•	-11.9%	-8
Juvenne	Misdemeanor	DM	6	▼	-33.3%	-3
	Terminate Parental Rights	TP	6		+50.0%	+2
	Abuse and Neglect	AN	5		+66.7%	+2
	Foster Care Review	FC	4		-	+4
	Traffic	Т	4	•	-20.0%	-1
	Child In Need of Services	CS	3		+200.0%	+2
	Remand Custody	RC	2		-	+2
	Child at Risk	RI	1	\Leftrightarrow		-
	Felony	DF	1		-	+1
	Initial Foster Care	IF	1	\Leftrightarrow		-
	Paternity	РТ	1	\Leftrightarrow		-
	Permanency Planning	PH	1	•	-80.0%	-4
	Entrustment	ET	0	•	-100.0%	-2
	Mental Commitment	MC	0	▼	-100.0%	-1
	Motion - Protective Order	MP	0	▼	-100.0%	-3
	Other	ОТ	0	•	-100.0%	-1
	Status	ST	0	•	-100.0%	-7
	Temporary Detention Order	TD	0	▼	-100.0%	-1
	Truancy	TR	0		-100.0%	-2
	Total		94	▼	-17.5%	-20
	GRAND TOTAL		184	•	-16.4%	-36

Dispositions by Major Case Category**

Category	Summary	Change	% Change	Absolute Change
Adult Criminal	57		+5.6%	+3
Child Dependency	18	A	+12.5%	+2
Child in Need of Services/Supervision	3			0
Custody and Visitation	60	•	-11.8%	-8
Delinquency	7	A	-22.2%	-2
Juvenile Miscellaneous	0	▼	-100.0%	-7
Other	18		-5.3%	-1
Protective Orders	4	•	-69.2%	-9
Support	13	▼	-50.0%	-13
Traffic	4	•	-20.0%	-1

* Compared to same time period as previous year

** Case Type Categories are defined in the 2017 Virginia Judicial Workload Assessment

The data reported reflect the case management system. The case types reported may not necessitate judicial involvement.

4/14/2025 10:38:44AM

Nelson

CPSS - JCMS CASELOAD STATISTICS OF THE JUVENILE & DOMESTIC RELATIONS DISTRICT COURTS		Nelson
January 2025 thru March 2025 Dispositions (Compared to January 2024 thru March 2024)	District: 24	FIPS: 125

GRAND TOTAL **184** ▼ -16.4%

The data reported reflect the case management system. The case types reported may not necessitate judicial involvement.

4/14/2025 10:38:44AM

-36

January 2025 thru March 2025 Dispositions (Compared to January 2024 thru March 2024)



Dispositions by Division & Code

Division	Case Type Description	Code	Summary	Change	% Change	Absolute Change
Adult	Misdemeanor	СМ	67		+31.4%	+16
Adun	Civil Support	VS	37	A	+15.6%	+5
	Other	ОТ	37		+2.8%	+1
	Show Cause	SC	34		-8.1%	-3
	Family Abuse - Protective Order	FP	10	•	-33.3%	-5
	Capias	CA	9		+50.0%	+3
	Felony	CF	7	•	-82.5%	-33
	Motion - Protective Order	MP	3	A	+50.0%	+1
	Non-Family Abuse Protective Order	AP	3	A	-	+3
	Violation of Protective Order	PV	2	•	-50.0%	-2
	Restricted License for Non-Support	SL	1	\Leftrightarrow		-
	Protective Order	PC	0	•	-100.0%	-1
	Remand Support	RS	0	•	-100.0%	-4
	Total		210	•	-8.3%	-19
Juvenile	Custody Visitation	CV	77	•	-30.0%	-33
Javenne	Misdemeanor	DM	16	A	+166.7%	+10
	Traffic	Т	16	A	+14.3%	+2
	Abuse and Neglect	AN	11		-	+11
	Foster Care Review	FC	10		-	+10
	Motion - Protective Order	MP	10	A	+150.0%	+6
	Felony	DF	8		+300.0%	+6
	Status	ST	8		-42.9%	-6
	Initial Foster Care	IF	7		-	+7
	Truancy	TR	5	A	+25.0%	+1
	Child In Need of Services	CS	4	\Leftrightarrow		-
	Permanency Planning	PH	4	A	+300.0%	+3
	Show Cause	SC	4		+300.0%	+3
	Emergency Custody Order	EC	3		+200.0%	+2
	Remand Custody	RC	3	•	-40.0%	-2
	Remand Visitation	RV	3		-	+3
	Temporary Detention Order	TD	3		+50.0%	+1
	Non-Family Abuse Protective Order	AP	2	\Leftrightarrow		-
	Other	ОТ	2	•	-50.0%	-2
	Paternity	PT	2	\Leftrightarrow		-
	Civil Violation	CI	0	•	-100.0%	-1
	Relief of Custody	CR	0	•	-100.0%	-1
	Total		198	A	11.2%	+20
	GRAND TOTAL		408		0.2%	+1

Dispositions by Major Case Category**

Category	Summary	Change	% Change	Absolute Change
Adult Criminal	98	•	-21.6%	-27
Child Dependency	32	A	+1,500.0%	+30
Child in Need of Services/Supervision	10	A	+11.1%	+1
Custody and Visitation	79	•	-29.5%	-33
Delinquency	27	A	+237.5%	+19
Juvenile Miscellaneous	8		-42.9%	-6

* Compared to same time period as previous year

** Case Type Categories are defined in the 2017 Virginia Judicial Workload Assessment

The data reported reflect the case management system. The case types reported may not necessitate judicial involvement.

4/14/2025 10:38:44AM

```
Source: SCV-SQL-Information
```

Alleghany

FIPS: 005

District: 25

January 2025 thru March 2025 Dispositions (Compared to January 2024 thru March 2024)

Alleghany District: 25 FIPS: 005

New to Workload Study	0	•	-100.0%	-1
Other	51	▲	-1.9%	-1
Protective Orders	28		+21.7%	+5
Support	59	A	+25.5%	+12
Traffic	16	A	+14.3%	+2
GRAND TOTAL	408		0.2%	+1

* Compared to same time period as previous year

** Case Type Categories are defined in the 2017 Virginia Judicial Workload Assessment

The data reported reflect the case management system. The case types reported may not necessitate judicial involvement.

January 2025 thru March 2025 Dispositions (Compared to January 2024 thru March 2024)



Dispositions by Division & Code

Division	Case Type Description	Code	Summary	Change	% Change	Absolute Change
Adult	Show Cause	SC	126		+63.6%	+49
Auun	Misdemeanor	CM	125		+14.7%	+16
	Civil Support	VS	87	•	-21.6%	-24
	Capias	CA	58		+34.9%	+15
	Other	ОТ	56	•	-21.1%	-15
	Felony	CF	42		+7.7%	+3
	Family Abuse - Protective Order	FP	36		+20.0%	+6
	Remand Support	RS	15	•	-16.7%	-3
	Motion - Protective Order	MP	6	•	-53.8%	- 7
	Non-Family Abuse Protective Order	AP	2	▼	-60.0%	-3
	Restricted License for Non-Support	SL	2		+100.0%	+1
	Violation of Protective Order	PV	2		-	+2
	Protective Order	PC	1		-	+1
	Total		558		7.9%	+41
Juvenile	Custody Visitation	CV	254	•	-30.4%	-111
	Misdemeanor	DM	68		+28.3%	+15
	Traffic	Т	65		+182.6%	+42
	Remand Custody	RC	22	•	-12.0%	-3
	Foster Care Review	FC	21	•	-4.5%	-1
	Abuse and Neglect	AN	15		+15.4%	+2
	Temporary Detention Order	TD	14		+27.3%	+3
	Remand Visitation	RV	13	▼	-48.0%	-12
	Emergency Custody Order	EC	12	▼	-14.3%	-2
	Felony	DF	11	\Leftrightarrow		-
	Permanency Planning	PH	8	•	-20.0%	-2
	Initial Foster Care	IF	6		+50.0%	+2
	Terminate Parental Rights	TP	6		+100.0%	+3
	Voluntary Continuing Services and Support Ac	green VA	5		+25.0%	+1
	Child In Need of Services	CS	4	▼	-42.9%	-3
	Truancy	TR	4	▼	-82.6%	-19
	Non-Family Abuse Protective Order	AP	3	•	-25.0%	-1
	Paternity	PT	3	•	-50.0%	-3
	Show Cause	SC	3		+50.0%	+1
	Status	ST	3	\mathbf{V}		
	Motion - Protective Order	MP	2	•	-77.8%	-7
	Civil Violation	CI	1	▼	-50.0%	-1
	Other	ОТ	1			
	Restricted Operators License	RL	1		-	+1
	Special Immigrant Juvenile Status	SI	1		-	+1
	Relief of Custody	CR	0	•	-100.0%	-1
	Total		546	V	-14.8%	-95
	GRAND TOTAL		1,104	•	-4.7%	-54

Dispositions by Major Case Category**

Category	Summary	Change	% Change	Absolute Change
Adult Criminal	290		+27.2%	+62
Child Dependency	61		+7.0%	+4

* Compared to same time period as previous year

** Case Type Categories are defined in the 2017 Virginia Judicial Workload Assessment

The data reported reflect the case management system. The case types reported may not necessitate judicial involvement.

4/14/2025 10:38:44AM

District: 25

January 2025 thru March 2025 Dispositions (Compared to January 2024 thru March 2024)

Augusta District: 25 FIPS: 015

Child in Need of Services/Supervision	8	•	-73.3%	-22
Custody and Visitation	257	▼	-30.7%	-114
Delinquency	82		+24.2%	+16
Juvenile Miscellaneous	3	▼.	-25.0%	-1
New to Workload Study	2			0
Other	133	A	-18.9%	-31
Protective Orders	49	•	-19.7%	-12
Support	153		+0.7%	+1
Traffic	66		+187.0%	+43
GRAND TOTAL	1,104	▼	-4.7%	-54


* Compared to same time period as previous year

** Case Type Categories are defined in the 2017 Virginia Judicial Workload Assessment

The data reported reflect the case management system. The case types reported may not necessitate judicial involvement.

January 2025 thru March 2025 Dispositions (Compared to January 2024 thru March 2024)





Dispositions by Division & Code

Division	Case Type Description	Code	Summary	Change	% Change	Absolute Change
Adult	Felony	CF	17		-	+17
Auun	Other	ОТ	7		+75.0%	+3
	Misdemeanor	CM	4		+100.0%	+2
	Civil Support	VS	2	▼	-50.0%	-2
	Family Abuse - Protective Order	FP	2	\Leftrightarrow		-
	Capias	CA	1		-	+1
	Motion - Protective Order	MP	1	\Leftrightarrow		-
	Show Cause	SC	0	•	-100.0%	-2
	Total		34		126.7%	+19
Juvenile	Custody Visitation	CV	15	A	+87.5%	+7
Juvenne	Misdemeanor	DM	7		+75.0%	+3
	Traffic	Т	4		+100.0%	+2
	Abuse and Neglect	AN	3		-	+3
	Felony	DF	1	A	-	+1
	Initial Foster Care	IF	1		-	+1
	Paternity	PT	1		-	+1
	Remand Custody	RC	1		-	+1
	Show Cause	SC	1		-	+1
	Child In Need of Services	CS	0	▼	-100.0%	-1
	Civil Violation	CI	0	▼	-100.0%	-1
	Total		34		112.5%	+18
	GRAND TOTAL		68	A	119.4%	+37

Dispositions by Major Case Category**

Category	Summary	Change	% Change	Absolute Change
Adult Criminal	22		+1,000.0%	+20
Child Dependency	4	A	-	+4
Child in Need of Services/Supervision	1			0
Custody and Visitation	16		+100.0%	+8
Delinquency	8		+100.0%	+4
New to Workload Study	0	▼	-100.0%	-1
Other	8		+100.0%	+4
Protective Orders	3	\Leftrightarrow		0
Support	2	▼	-66.7%	-4
Traffic	4		+100.0%	+2
GRAND TOTAL	68		119.4%	+37

* Compared to same time period as previous year


** Case Type Categories are defined in the 2017 Virginia Judicial Workload Assessment

The data reported reflect the case management system. The case types reported may not necessitate judicial involvement.

January 2025 thru March 2025 Dispositions (Compared to January 2024 thru March 2024)



District: 25 FIPS: 023



Dispositions by Division & Code

Division	Case Type Description	Code	Summary	Change	% Change	Absolute Change
Adult	Misdemeanor	СМ	42		+20.0%	+7
Adult	Other	ОТ	38	A	+40.7%	+11
	Show Cause	SC	28	A	+100.0%	+14
	Civil Support	VS	26	▼	-33.3%	-13
	Family Abuse - Protective Order	FP	16		+128.6%	+9
	Felony	CF	15	A	+50.0%	+5
	Capias	CA	7	A	+133.3%	+4
	Motion - Protective Order	MP	4	\Leftrightarrow		
	Non-Family Abuse Protective Order	AP	4	A	+300.0%	+3
	Remand Support	RS	4	•	-50.0%	-4
	Protective Order	PC	1		-	+1
	Total		185		25.0%	+37
Juvenile	Custody Visitation	CV	47	•	-44.7%	-38
Juvenne	Misdemeanor	DM	22		+83.3%	+10
	Felony	DF	14		+600.0%	+12
	Remand Custody	RC	14	▼	-50.0%	-14
	Remand Visitation	RV	14	•	-48.1%	-13
	Traffic	Т	10	▼	-60.0%	-15
	Abuse and Neglect	AN	4	•	-20.0%	-1
	Truancy	TR	3	•	-25.0%	-1
	Motion - Protective Order	MP	2		+100.0%	+1
	Non-Family Abuse Protective Order	AP	2		-	+2
	Permanency Planning	PH	2		+100.0%	+1
	Terminate Parental Rights	ТР	2		-	+2
	Child In Need of Services	CS	1	•	-50.0%	-1
	Civil Violation	CI	1	•	-83.3%	-5
	Foster Care Review	FC	1	A	-	+ 1
	Initial Foster Care	IF	1		-	+ 1
	Paternity	PT	1	A	-	+ 1
	Show Cause	SC	1	\Leftrightarrow		
	Status	ST	1	\Leftrightarrow		
	Emergency Custody Order	EC	0	•	-100.0%	-5
	Mental Commitment	MC	0	•	-100.0%	-1
	Temporary Detention Order	TD	0	▼	-100.0%	-1
	Total		143	•	-30.9%	-64
	GRAND TOTAL		328	•	-7.6%	-27

Dispositions by Major Case Category**

Category	Summary	Change	% Change	Absolute Change
Adult Criminal	75		+31.6%	+18
Child Dependency	10		+66.7%	+4
Child in Need of Services/Supervision	4	•	-33.3%	-2
Custody and Visitation	48		-43.5%	-37
Delinquency	37		+146.7%	+22
Juvenile Miscellaneous	1	\Leftrightarrow		0
New to Workload Study	1	•	-83.3%	-5

* Compared to same time period as previous year

** Case Type Categories are defined in the 2017 Virginia Judicial Workload Assessment

The data reported reflect the case management system. The case types reported may not necessitate judicial involvement.

CPSS - JCMS CASELOAD STATISTICS OF THE JUVENILE & DON January 2025 thru March 2025 Dispositions (Compared to January		Botetour District: 25 FIPS: 02:		
Other	70		-27.8%	-27
Protective Orders	28	A	+115.4%	+15
Support	44			0
Traffic	10	•	-60.0%	-15
GRAND TOTAL	328	▼	-7.6%	-27

* Compared to same time period as previous year

** Case Type Categories are defined in the 2017 Virginia Judicial Workload Assessment

The data reported reflect the case management system. The case types reported may not necessitate judicial involvement.

January 2025 thru March 2025 Dispositions (Compared to January 2024 thru March 2024)



District: 25 FIPS: 530



Dispositions by Division & Code

Division	Case Type Description	Code	Summary	Change	% Change	Absolute Change
Adult	Misdemeanor	СМ	31		+63.2%	+12
Auun	Other	ОТ	26		+136.4%	+15
	Civil Support	VS	15	•	-34.8%	-8
	Show Cause	SC	13			-
	Family Abuse - Protective Order	FP	9	•	-10.0%	-1
	Felony	CF	6	▼	-25.0%	-2
	Capias	CA	4	\Leftrightarrow		-
	Motion - Protective Order	MP	2	A	-	+2
	Non-Family Abuse Protective Order	AP	1	A	-	+1
	Remand Support	RS	0	•	-100.0%	-1
	Total		107		20.2%	+18
Juvenile	Custody Visitation	CV	22		+46.7%	+7
Juvenne	Motion - Protective Order	MP	8		+100.0%	+4
	Permanency Planning	PH	6	▼	-45.5%	-5
	Misdemeanor	DM	3	\Leftrightarrow		-
	Foster Care Review	FC	2		+100.0%	+1
	Paternity	PT	2	A	-	+2
	Terminate Parental Rights	ТР	2		-	+2
	Child In Need of Services	CS	1	A	-	+1
	Felony	DF	1	A	-	+1
	Protective Order	PC	1		-	+1
	Remand Custody	RC	1	▼	-80.0%	-4
	Truancy	TR	1	•	-88.9%	-8
	Abuse and Neglect	AN	0	•	-100.0%	-3
	Civil Violation	CI	0	•	-100.0%	-1
	Initial Foster Care	IF	0	•	-100.0%	-2
	Remand Visitation	RV	0	•	-100.0%	-2
	Traffic	Т	0	•	-100.0%	-2
	Voluntary Continuing Services and Suppo	rt Agreen VA	0	•	-100.0%	-1
	Total		50	•	-15.3%	-9
	GRAND TOTAL		157		6.1%	+9

Dispositions by Major Case Category**

Category	Summary	Change	% Change	Absolute Change
Adult Criminal	49		+40.0%	+14
Child Dependency	10	A	-44.4%	-8
Child in Need of Services/Supervision	2		-77.8%	-7
Custody and Visitation	24		+60.0%	+9
Delinquency	5	A	+66.7%	+2
New to Workload Study	0	▼	-100.0%	-1
Other	27		+42.1%	+8
Protective Orders	20	A	+42.9%	+6
Support	20	▼	-37.5%	-12
Traffic	0	▼	-100.0%	-2
GRAND TOTAL	157		6.1%	+9

* Compared to same time period as previous year

** Case Type Categories are defined in the 2017 Virginia Judicial Workload Assessment

The data reported reflect the case management system. The case types reported may not necessitate judicial involvement.

* Compared to same time period as previous year

** Case Type Categories are defined in the 2017 Virginia Judicial Workload Assessment

The data reported reflect the case management system. The case types reported may not necessitate judicial involvement.

January 2025 thru March 2025 Dispositions (Compared to January 2024 thru March 2024)



Dispositions by Division & Code

Case Type Description	Code	Summary	Change	% Change	Absolute Change
Misdemeanor	CM	6	▼	-60.0%	-9
Felony	CF	5		+150.0%	+3
Non-Family Abuse Protective Order	AP	5		+400.0%	+4
Civil Support	VS	4	▼	-50.0%	-4
Motion - Protective Order	MP	2		+100.0%	+1
Other	ОТ	2	•	-33.3%	-1
Show Cause	SC	2		-75.0%	-6
Capias	CA	1		-	+1
Total		27	•	-28.9%	-11
Custody Visitation	CV	30		+650.0%	+26
Misdemeanor	DM	3		-	+3
Traffic	Т	3		+50.0%	+1
Permanency Planning	PH	2		-	+2
Initial Foster Care	IF	1	▼	-66.7%	-2
Abuse and Neglect	AN	0	▼	-100.0%	-2
Motion - Protective Order	MP	0	•	-100.0%	-1
Remand Custody	RC	0	•	-100.0%	-1
Remand Visitation	RV	0	▼	-100.0%	-1
Temporary Detention Order	TD	0	▼	-100.0%	-1
Total		39		160.0%	+24
GRAND TOTAL		66		24.5%	+13
	Misdemeanor Felony Non-Family Abuse Protective Order Civil Support Motion - Protective Order Other Show Cause Capias Total Custody Visitation Misdemeanor Traffic Permanency Planning Initial Foster Care Abuse and Neglect Motion - Protective Order Remand Custody Remand Visitation Temporary Detention Order	MisdemeanorCMFelonyCFNon-Family Abuse Protective OrderAPCivil SupportVSMotion - Protective OrderMPOtherOTShow CauseSCCapiasCATotalCVMisdemeanorDMTrafficTPermanency PlanningPHInitial Foster CareIFAbuse and NeglectANMotion - Protective OrderMPRemand CustodyRCRemand VisitationRVTemporary Detention OrderTDTotalTotal	MisdemeanorCM6FelonyCF5Non-Family Abuse Protective OrderAP5Civil SupportVS4Motion - Protective OrderMP2OtherOT2Show CauseSC2CapiasCA1Total27Custody VisitationCV30MisdemeanorDM3TrafficT3Permanency PlanningPH2Initial Foster CareIF1Abuse and NeglectAN0Motion - Protective OrderMP0Remand CustodyRC0Remand VisitationRV0Temporary Detention OrderTD0Total390	Misdemeanor CM 6 ▼ Felony CF 5 ▲ Non-Family Abuse Protective Order AP 5 ▲ Civil Support VS 4 ▼ Motion - Protective Order MP 2 ▲ Other OT 2 ▼ Show Cause SC 2 ▲ Capias CA 1 ▲ Total 27 ▼ Custody Visitation CV 30 ▲ Misdemeanor DM 3 ▲ Traffic T 3 ▲ Permanency Planning PH 2 ▲ Initial Foster Care IF 1 ▼ Abuse and Neglect AN 0 ▼ Motion - Protective Order MP 0 ▼ Remand Custody RC 0 ▼ Remand Visitation RV 0 ▼ Temporary Detention Order TD 0 ▼	MisdemeanorCM6✓-60.0%FelonyCF5▲+150.0%Non-Family Abuse Protective OrderAP5▲+400.0%Civil SupportVS4✓-50.0%Motion - Protective OrderMP2▲+100.0%OtherOT2✓-33.3%Show CauseSC2▲-75.0%CapiasCA1▲-Total27✓-28.9%Custody VisitationCV30▲+650.0%MisdemeanorDM3▲-TrafficT3▲+50.0%Permanency PlanningPH2▲-Initial Foster CareIF1✓-66.7%Abuse and NeglectAN0✓-100.0%Motion - Protective OrderMP0✓-100.0%Remand CustodyRC0✓-100.0%Remand VisitationRV0✓-100.0%Total39▲160.0%

Dispositions by Major Case Category**

Summary	Change	% Change	Absolute Change
12		-52.0%	-13
3	A	-40.0%	-2
30	A	+650.0%	+26
3	A	-	+3
2	▼	-66.7%	-4
7	A	+133.3%	+4
6		-25.0%	-2
3		+50.0%	+ 1
66	A	24.5%	+13
	12 3 30 3 2 7 6 3	$ \begin{array}{cccccccccccccccccccccccccccccccccccc$	$ \begin{array}{c ccccccccccccccccccccccccccccccccccc$

* Compared to same time period as previous year

** Case Type Categories are defined in the 2017 Virginia Judicial Workload Assessment

The data reported reflect the case management system. The case types reported may not necessitate judicial involvement.

4/14/2025 10:38:44AM

District: 25

January 2025 thru March 2025 Dispositions (Compared to January 2024 thru March 2024)



Dispositions by Division & Code

Division	Case Type Description	Code	Summary	Change	% Change	Absolute Change
Adult	Felony	CF	3		+50.0%	+1
Auun	Misdemeanor	CM	3	▼	-40.0%	-2
	Other	ОТ	2		+100.0%	+1
	Family Abuse - Protective Order	FP	1		-	+1
	Show Cause	SC	1	▼	-66.7%	-2
	Capias	CA	0	▼	-100.0%	-2
	Civil Support	VS	0	▼	-100.0%	-1
	Non-Family Abuse Protective Order	AP	0	▼	-100.0%	-1
	Remand Support	RS	0	▼	-100.0%	-1
	Total		10	▼	-37.5%	-6
Juvenile	Custody Visitation	CV	7		+600.0%	+6
Juvenne	Abuse and Neglect	AN	1		-	+1
	Status	ST	1		-	+1
	Traffic	Т	1	\Leftrightarrow		-
	Remand Custody	RC	0	▼	-100.0%	-2
	Remand Visitation	RV	0	▼	-100.0%	-2
	Total		10		66.7%	+4
	GRAND TOTAL		20	•	-9.1%	-2

Dispositions by Major Case Category**

Category	Summary	Change	% Change	Absolute Change
Adult Criminal	6	▼	-33.3%	-3
Child Dependency	1	A	-	+1
Custody and Visitation	7		+600.0%	+6
Juvenile Miscellaneous	1		-	+ 1
Other	2	▼	-66.7%	-4
Protective Orders	1			0
Support	1	▼	-75.0%	-3
Traffic	1	\Leftrightarrow		0
GRAND TOTAL	20	•	-9.1%	-2

* Compared to same time period as previous year

** Case Type Categories are defined in the 2017 Virginia Judicial Workload Assessment

The data reported reflect the case management system. The case types reported may not necessitate judicial involvement.

4/14/2025 10:38:44AM


Source: SCV-SQL-Information

Highland

January 2025 thru March 2025 Dispositions (Compared to January 2024 thru March 2024)

Rockbridge

District: 25 FIPS: 163



Dispositions by Division & Code

Division	Case Type Description	Code	Summary	Change	% Change	Absolute Change
Adult	Civil Support	VS	43	▼	-10.4%	-5
Adult	Show Cause	SC	41		+115.8%	+22
	Felony	CF	35		+94.4%	+17
	Misdemeanor	CM	26		+13.0%	+3
	Other	ОТ	22	•	-21.4%	-6
	Capias	CA	9		+350.0%	+7
	Family Abuse - Protective Order	FP	6	•	-53.8%	-7
	Remand Support	RS	6		+500.0%	+5
	Motion - Protective Order	MP	3	\Leftrightarrow		-
	Violation of Protective Order	PV	2		-	+2
	Non-Family Abuse Protective Order	AP	0	▼	-100.0%	-2
	Total		193		22.9%	+36
Juvenile	Custody Visitation	CV	92		+4.5%	+4
Juvenne	Misdemeanor	DM	11	•	-15.4%	-2
	Remand Custody	RC	9		-	+9
	Remand Visitation	RV	9	A	-	+9
	Permanency Planning	PH	6		+100.0%	+3
	Truancy	TR	6		-33.3%	-3
	Abuse and Neglect	AN	4	•	-50.0%	-4
	Foster Care Review	FC	4		+33.3%	+1
	Traffic	Т	4		-55.6%	-5
	Initial Foster Care	IF	3		-	+3
	Paternity	PT	3		-	+3
	Felony	DF	2		+100.0%	+1
	Motion - Protective Order	MP	2		+100.0%	+1
	Civil Violation	CI	1	\Leftrightarrow		-
	Emancipation	EP	1		-	+1
	Relief of Custody	CR	1		-	+1
	Show Cause	SC	1	•	-80.0%	-4
	Status	ST	1		-	+1
	Temporary Detention Order	TD	1		-	+1
	Child In Need of Services	CS	0	•	-100.0%	-2
	Total		161		12.6%	+18
	GRAND TOTAL		354		18.0%	+54

Dispositions by Major Case Category**

Category	Summary	Change	% Change	Absolute Change
Adult Criminal	98		+96.0%	+48
Child Dependency	18	A	+28.6%	+4
Child in Need of Services/Supervision	6	▼	-50.0%	-6
Custody and Visitation	95	A	+8.0%	+7
Delinquency	14	A	-22.2%	-4
Juvenile Miscellaneous	2	A	-	+2
New to Workload Study	1	\Leftrightarrow		0
Other	47	A	+62.1%	+18
Protective Orders	11	•	-42.1%	-8

* Compared to same time period as previous year

** Case Type Categories are defined in the 2017 Virginia Judicial Workload Assessment

The data reported reflect the case management system. The case types reported may not necessitate judicial involvement.

January 2025 thru March 2025 Dispositions (Compared to January 2024 thru March 2024)

Rockbridge

District: 25 FIPS: 163

Support	58	▲	-3.3%	-2
Traffic	4	▼	-55.6%	-5
GRAND TOTAL	354	•	18.0%	+54

* Compared to same time period as previous year

** Case Type Categories are defined in the 2017 Virginia Judicial Workload Assessment

The data reported reflect the case management system. The case types reported may not necessitate judicial involvement.

January 2025 thru March 2025 Dispositions (Compared to January 2024 thru March 2024)

Staunton District: 25 FIPS: 790



Dispositions by Division & Code

Division	Case Type Description	Code	Summary	Change	% Change	Absolute Change
Adult	Show Cause	SC	80		+45.5%	+25
Auun	Other	ОТ	48		+77.8%	+21
	Civil Support	VS	43	A	+72.0%	+18
	Misdemeanor	CM	37	•	-57.0%	-49
	Family Abuse - Protective Order	FP	28		+75.0%	+12
	Capias	CA	25	A	+19.0%	+4
	Felony	CF	17	•	-70.7%	-41
	Motion - Protective Order	MP	5	A	+150.0%	+3
	Remand Support	RS	2	•	-60.0%	-3
	Violation of Protective Order	PV	1	\Leftrightarrow		-
	Non-Family Abuse Protective Order	AP	0	•	-100.0%	-1
	Restricted License for Non-Support	SL	0		-100.0%	-1
	Total		286	•	-4.0%	-12
Juvenile	Custody Visitation	CV	119	A	+20.2%	+20
Juvenne	Misdemeanor	DM	28	A	+366.7%	+22
	Foster Care Review	FC	21		+50.0%	+7
	Traffic	Т	14		+366.7%	+11
	Mental Commitment	MC	12	▼	-33.3%	-6
	Terminate Parental Rights	ТР	9		+12.5%	+1
	Felony	DF	8		-	+8
	Child In Need of Services	CS	4		+33.3%	+1
	Permanency Planning	PH	4	▼	-20.0%	-1
	Temporary Detention Order	TD	4	A	+100.0%	+2
	Abuse and Neglect	AN	3	▼	-90.3%	-28
	Emergency Custody Order	EC	3	A	+200.0%	+2
	Non-Family Abuse Protective Order	AP	2		+100.0%	+1
	Remand Custody	RC	2	▼	-75.0%	-6
	Remand Visitation	RV	2	•	-75.0%	-6
	Show Cause	SC	2		-	+2
	Voluntary Continuing Services and Suppo	rt Agreen VA	2		+100.0%	+1
	Initial Foster Care	IF	1	•	-88.9%	-8
	Paternity	PT	1	\Leftrightarrow		-
	Special Immigrant Juvenile Status	SI	0	▼	-100.0%	-2
	Status	ST	Ő	•	-100.0%	-1
	Truancy	TR	Ő	•	-100.0%	-2
	Total		241		8.1%	+18
	GRAND TOTAL		527		1.2%	+6

Dispositions by Major Case Category**

Category	Summary	Change	% Change	Absolute Change
Adult Criminal	109	▼	-43.5%	-84
Child Dependency	40	▼	-41.2%	-28
Child in Need of Services/Supervision	4	▼.	-20.0%	-1
Custody and Visitation	120		+20.0%	+20
Delinquency	38		+533.3%	+32
Juvenile Miscellaneous	0	•	-100.0%	-1

* Compared to same time period as previous year

** Case Type Categories are defined in the 2017 Virginia Judicial Workload Assessment

The data reported reflect the case management system. The case types reported may not necessitate judicial involvement.

January 2025 thru March 2025 Dispositions (Compared to January 2024 thru March 2024)

Staunton District: 25 FIPS: 790

New to Workload Study	0	▼	-100.0%	-2
Other	73		+5.8%	+4
Protective Orders	35		+75.0%	+15
Support	94	A	+74.1%	+40
Traffic	14	A	+366.7%	+11
GRAND TOTAL	527	A	1.2%	+6

* Compared to same time period as previous year


** Case Type Categories are defined in the 2017 Virginia Judicial Workload Assessment

The data reported reflect the case management system. The case types reported may not necessitate judicial involvement.

January 2025 thru March 2025 Dispositions (Compared to January 2024 thru March 2024)

Waynesboro

District: 25 FIPS: 820



Dispositions by Division & Code

Division	Case Type Description	Code	Summary	Change	% Change	Absolute Change
Adult	Show Cause	SC	105		+94.4%	+51
Auun	Civil Support	VS	70	•	-7.9%	-6
	Capias	CA	51	A	+112.5%	+27
	Misdemeanor	CM	50	\Leftrightarrow		-
	Other	ОТ	38		+8.6%	+3
	Felony	CF	30	▼	-28.6%	-12
	Family Abuse - Protective Order	FP	22	▼	-4.3%	-1
	Motion - Protective Order	MP	6	▲	+20.0%	+1
	Remand Support	RS	4		+33.3%	+1
	Restricted License for Non-Support	SL	1	\Leftrightarrow		-
	Non-Family Abuse Protective Order	AP	0	•	-100.0%	-4
	Violation of Protective Order	PV	0	V	-100.0%	-1
	Total		377		18.6%	+59
Juvenile	Custody Visitation	CV	124		+11.7%	+13
Javenne	Foster Care Review	FC	23	A	+21.1%	+4
	Terminate Parental Rights	ТР	12	A	+500.0%	+10
	Misdemeanor	DM	10	•	-16.7%	-2
	Remand Custody	RC	8	A	+60.0%	+3
	Remand Visitation	RV	8	A	+60.0%	+3
	Traffic	Т	7	A	+40.0%	+2
	Felony	DF	6	▼	-45.5%	-5
	Permanency Planning	PH	6	▼	-45.5%	-5
	Paternity	PT	4	•	-20.0%	-1
	Show Cause	SC	4	A	+100.0%	+2
	Voluntary Continuing Services and Suppor	rt Agreen VA	4	\Leftrightarrow		-
	Motion - Protective Order	MP	3		+200.0%	+2
	Abuse and Neglect	AN	2	▼	-33.3%	-1
	Status	ST	2	A	-	+2
	Temporary Detention Order	TD	2	•	-77.8%	-7
	Truancy	TR	2	\Leftrightarrow		-
	Child In Need of Services	CS	1	\Leftrightarrow		-
	Emergency Custody Order	EC	1		-	+1
	Family Abuse - Protective Order	FP	1		-	+1
	Initial Foster Care	IF	1	•	-75.0%	-3
	Total		231		9.0%	+19
	GRAND TOTAL		608		14.7%	+78

Dispositions by Major Case Category**

Category	Summary	Change	% Change	Absolute Change
Adult Criminal	178		+21.9%	+32
Child Dependency	48		+11.6%	+5
Child in Need of Services/Supervision	3	\Leftrightarrow		0
Custody and Visitation	128	▼	+10.3%	+12
Delinquency	20		-20.0%	-5
Juvenile Miscellaneous	2		-	+2
Other	61		+7.0%	+4

* Compared to same time period as previous year

** Case Type Categories are defined in the 2017 Virginia Judicial Workload Assessment

The data reported reflect the case management system. The case types reported may not necessitate judicial involvement.

CPSS - JCMS CASELOAD STATISTICS OF THE JUVENILE & DOMESTIC RELATIONS DISTRICT COURTS			Waynesborc		
January 2025 thru March 2025 Dispositions (Compared to January 2024 thru March 2024)			District: 25 FIPS: 820		
Protective Orders	32		-3.0%	-1	
Support	129		+26.5%	+27	
Traffic	7		+40.0%	+2	
GRAND TOTAL	608	A	14.7%	+78	

* Compared to same time period as previous year

** Case Type Categories are defined in the 2017 Virginia Judicial Workload Assessment

The data reported reflect the case management system. The case types reported may not necessitate judicial involvement.

January 2025 thru March 2025 Dispositions (Compared to January 2024 thru March 2024)



Dispositions by Division & Code

Division	Case Type Description	Code	Summary	Change	% Change	Absolute Change
			-	5		
Adult	Misdemeanor	CM	13		+30.0%	+3
	Civil Support	VS	8	\leftrightarrow	100 70/	-
	Family Abuse - Protective Order	FP	8	A	+166.7%	+5
	Felony	CF	6		14.20/	+6
	Other Show Cause	ОТ	6		-14.3%	-1
		SC	6		-53.8%	-7
	Motion - Protective Order	MP	2		-33.3%	-1
	Remand Support	RS	2	A	-	+2
	Capias	CA	1	A	-	+1
	Total		52		18.2%	+8
Juvenile	Custody Visitation	CV	24	•	-29.4%	-10
Juvenne	Misdemeanor	DM	6	▼	-33.3%	-3
	Remand Custody	RC	6		-	+6
	Remand Visitation	RV	6	A	-	+6
	Traffic	Т	6	A	+20.0%	+1
	Emergency Custody Order	EC	3	▲	+200.0%	+2
	Foster Care Review	FC	3		-	+3
	Paternity	PT	3	▼	-25.0%	-1
	Abuse and Neglect	AN	1	\Leftrightarrow		-
	Permanency Planning	PH	1	▼	-66.7%	-2
	Status	ST	1	▼	-50.0%	-1
	Temporary Detention Order	TD	1	\Leftrightarrow		-
	Voluntary Continuing Services and Support	rt Agreen VA	1	A	-	+1
	Civil Violation	CI	0	▼	-100.0%	-3
	Entrustment	ET	0	•	-100.0%	-1
	Initial Foster Care	IF	0	▼	-100.0%	-2
	Motion - Protective Order	MP	0	▼	-100.0%	-2
	Non-Family Abuse Protective Order	AP	0	•	-100.0%	-1
	Other	ОТ	0	•	-100.0%	-1
	Show Cause	SC	0	▼	-100.0%	-1
	Total		62	•	-12.7%	-9
	GRAND TOTAL		114	▼	-0.9%	-1

Dispositions by Major Case Category**

Category	Summary	Change	% Change	Absolute Change
Adult Criminal	23		+15.0%	+3
Child Dependency	6	A	-14.3%	-1
Custody and Visitation	27	•	-28.9%	-11
Delinquency	6	•	-40.0%	-4
Juvenile Miscellaneous	1	•	-50.0%	-1
New to Workload Study	0	•	-100.0%	-3
Other	24	A	+140.0%	+14
Protective Orders	10	▼	+11.1%	+1
Support	11			0
Traffic	6	A	+20.0%	+ 1

* Compared to same time period as previous year

** Case Type Categories are defined in the 2017 Virginia Judicial Workload Assessment

The data reported reflect the case management system. The case types reported may not necessitate judicial involvement.

CPSS - JCMS CASELOAD	O STATISTICS OF THE	E JUVENILE & DOMESTIC RELAT	IONS DISTRICT COURTS

January 2025 thru March 2025 Dispositions (Compared to January 2024 thru March 2024)

District: 26 FIPS: 043

GRAND TOTAL 114 ▼ -0.9% -1

* Compared to same time period as previous year

** Case Type Categories are defined in the 2017 Virginia Judicial Workload Assessment

The data reported reflect the case management system. The case types reported may not necessitate judicial involvement.

January 2025 thru March 2025 Dispositions (Compared to January 2024 thru March 2024)



District: 26 FIPS: 069



Dispositions by Division & Code

Division	Core Turne Description	Codo	C	cl.	0/ 61	
Division	Case Type Description	Code	Summary	Change	% Change	Absolute Change
Adult	Show Cause	SC	140	▲	+53.8%	+49
	Misdemeanor	CM	115	A	+59.7%	+43
	Civil Support	VS	100		+31.6%	+24
	Other	ОТ	70		+14.8%	+9
	Family Abuse - Protective Order	FP	37		+60.9%	+14
	Felony	CF	20	A	+25.0%	+4
	Capias	CA	19		+5.6%	+1
	Remand Support	RS	8	•	-11.1%	-1
	Violation of Protective Order	PV	4	A	-	+4
	Non-Family Abuse Protective Order	AP	3		+50.0%	+1
	Protective Order	PC	3		-	+3
	Motion - Protective Order	MP	2	•	-50.0%	-2
	Total		521		40.1%	+149
Juvenile	Custody Visitation	CV	306	•	-17.3%	-64
Juvenne	Misdemeanor	DM	59		+11.3%	+6
	Traffic	Т	47	▲	+46.9%	+15
	Remand Custody	RC	17		+13.3%	+2
	Remand Visitation	RV	17		+13.3%	+2
	Non-Family Abuse Protective Order	AP	11	▲	+175.0%	+7
	Status	ST	11	•	-21.4%	-3
	Foster Care Review	FC	10		+25.0%	+2
	Paternity	PT	7	•	-50.0%	-7
	Truancy	TR	7	•	-30.0%	-3
	Abuse and Neglect	AN	6	▼	-14.3%	-1
	Felony	DF	6	•	-62.5%	-10
	Other	ОТ	5		+400.0%	+4
	Initial Foster Care	IF	3	▼	-25.0%	-1
	Permanency Planning	PH	3	•	-25.0%	-1
	Special Immigrant Juvenile Status	SI	3	•	-57.1%	-4
	Temporary Detention Order	TD	3	\Leftrightarrow		-
	Emergency Custody Order	EC	2		+100.0%	+1
	Emancipation	EP	1		-	+1
	Child In Need of Services	CS	0	—	-100.0%	-1
	Civil Violation	CI	Ő	V	-100.0%	-1
	Motion - Protective Order	MP	0	•	-100.0%	-3
	Show Cause	SC	Ő	•	-100.0%	-1
	Voluntary Continuing Services and Suppo		0	•	-100.0%	-1
	Total		524	• •	-10.4%	-61
	GRAND TOTAL		1,045		9.2%	+88

Dispositions by Major Case Category**

Category	Summary	Change	% Change	Absolute Change
Adult Criminal	269		+52.8%	+93
Child Dependency	22	•	-8.3%	-2
Child in Need of Services/Supervision	7	▼	-36.4%	-4
Custody and Visitation	313	•	-18.5%	-71
Delinquency	65	•	-7.1%	-5

* Compared to same time period as previous year

** Case Type Categories are defined in the 2017 Virginia Judicial Workload Assessment

The data reported reflect the case management system. The case types reported may not necessitate judicial involvement.

January 2025 thru March 2025 Dispositions (Compared to January 2024 thru March 2024)

Frederick District: 26 FIPS: 069

Juvenile Miscellaneous	12		-14.3%	-2
New to Workload Study	3	▼	-62.5%	-5
Other	122		+16.2%	+17
Protective Orders	53		+47.2%	+17
Support	132		+36.1%	+35
Traffic	47		+46.9%	+15
GRAND TOTAL	1,045		9.2%	+88

The data reported reflect the case management system. The case types reported may not necessitate judicial involvement.

January 2025 thru March 2025 Dispositions (Compared to January 2024 thru March 2024)



Dispositions by Division & Code

Division	Case Type Description	Code	Summary	Change	% Change	Absolute Change
Adult	Civil Support	VS	33		+13.8%	+4
Adult	Misdemeanor	CM	31		+29.2%	+7
	Other	ОТ	27	▼	-20.6%	-7
	Show Cause	SC	24	▼	-22.6%	-7
	Family Abuse - Protective Order	FP	12	•	-14.3%	-2
	Felony	CF	12	▼	-14.3%	-2
	Capias	CA	10		-47.4%	-9
	Motion - Protective Order	MP	5		+25.0%	+1
	Non-Family Abuse Protective Order	AP	1		-50.0%	-1
	Total		155	•	-9.4%	-16
Juvenile	Custody Visitation	CV	127	•	-24.4%	-41
Juvenne	Status	ST	18		+80.0%	+8
	Misdemeanor	DM	16	•	-5.9%	-1
	Traffic	Т	13	▼	-7.1%	-1
	Permanency Planning	PH	11	\Leftrightarrow		-
	Paternity	PT	3		+200.0%	+2
	Show Cause	SC	3		+50.0%	+1
	Felony	DF	2	\Leftrightarrow		-
	Foster Care Review	FC	2	•	-33.3%	-1
	Initial Foster Care	IF	2	\Leftrightarrow		-
	Non-Family Abuse Protective Order	AP	2	•	-33.3%	-1
	Special Immigrant Juvenile Status	SI	2		-	+2
	Abuse and Neglect	AN	1	•	-50.0%	-1
	Capias	CA	0		-100.0%	-3
	Child In Need of Services	CS	0	•	-100.0%	-2
	Motion - Protective Order	MP	0	▼	-100.0%	-2
	Other	ОТ	0		-100.0%	-1
	Truancy	TR	0		-100.0%	-3
	Total		202	•	-17.9%	-44
	GRAND TOTAL		357	▼	-14.4%	-60

Dispositions by Major Case Category**

Category	Summary	Change	% Change	Absolute Change
Adult Criminal	67	▼	-4.3%	-3
Child Dependency	16	•	-11.1%	-2
Child in Need of Services/Supervision	0	•	-100.0%	-5
Custody and Visitation	130		-23.1%	-39
Delinquency	21	•	-12.5%	-3
Juvenile Miscellaneous	18	A	+80.0%	+8
New to Workload Study	2		-	+2
Other	27	•	-22.9%	-8
Protective Orders	20	▼	-20.0%	-5
Support	43	•	-8.5%	-4
Traffic	13	•	-7.1%	-1
GRAND TOTAL	357	▼	-14.4%	-60

* Compared to same time period as previous year

** Case Type Categories are defined in the 2017 Virginia Judicial Workload Assessment

The data reported reflect the case management system. The case types reported may not necessitate judicial involvement.

* Compared to same time period as previous year

** Case Type Categories are defined in the 2017 Virginia Judicial Workload Assessment

The data reported reflect the case management system. The case types reported may not necessitate judicial involvement.

January 2025 thru March 2025 Dispositions (Compared to January 2024 thru March 2024)



Dispositions by Division & Code

Division	Case Type Description	Code	Summary	Change	% Change	Absolute Change
Adult	Show Cause	SC	188		+39.3%	+53
Auun	Civil Support	VS	178		+29.9%	+41
	Misdemeanor	CM	177	•	-20.3%	-4
	Other	ОТ	105		+32.9%	+26
	Felony	CF	104		+60.0%	+39
	Capias	CA	69		+76.9%	+3(
	Family Abuse - Protective Order	FP	64	▼	-5.9%	-2
	Motion - Protective Order	MP	7	▼	-22.2%	-2
	Violation Family Abuse Protective Order	PS	6		-	+ (
	Remand Support	RS	5		-	+ [
	Violation of Protective Order	PV	4	▼	-33.3%	-2
	Non-Family Abuse Protective Order	AP	2	•	-33.3%	- 1
	Protective Order	PC	1		-	+1
	Restricted License for Non-Support	SL	1		-	+1
	Total		911	A	19.4%	+148
uvenile	Custody Visitation	CV	369	•	-15.9%	-70
uvenne	Misdemeanor	DM	122		+3.4%	+4
	Traffic	т	94		+19.0%	+15
	Abuse and Neglect	AN	65	•	-27.0%	-24
	Permanency Planning	PH	34	•	-22.7%	-1(
	Special Immigrant Juvenile Status	SI	32		+146.2%	+19
	Felony	DF	25		+92.3%	+12
	Motion - Protective Order	MP	22		+10.0%	+2
	Foster Care Review	FC	19		+18.8%	+3
	Initial Foster Care	IF	19		+11.8%	+2
	Remand Custody	RC	19		+850.0%	+1
	Remand Visitation	RV	19		+850.0%	+17
	Paternity	PT	17	•	-10.5%	-2
	Show Cause	SC	16	•	-20.0%	-4
	Entrustment	ET	15	▲	+87.5%	+7
	Terminate Parental Rights	TP	15		+36.4%	+4
	Truancy	TR	11		+37.5%	+3
	Non-Family Abuse Protective Order	AP	8		+166.7%	+5
	Civil Violation	CI	7		+16.7%	+ 1
	Temporary Detention Order	TD	7		+250.0%	+
	Emergency Custody Order	EC	1		+100.0%	+2
	Voluntary Continuing Services and Support A		4	\leftrightarrow	+100.076	Τ.
		CR	4	\leftrightarrow		
	Relief of Custody	ST	2	▼	75.00/	-6
	Status Child In Need of Services		2		-75.0%	
		CS	1		-85.7%	-(
	Other	ОТ	I	_	-	+ 1
	Capias	CA	0		-100.0%	-2
	Family Abuse - Protective Order	FP	0		-100.0%	
	Mental Commitment	MC	040	•	-100.0% - 0.9%	
	Total		949			-
	GRAND TOTAL		1,860		8.1%	+139

* Compared to same time period as previous year

** Case Type Categories are defined in the 2017 Virginia Judicial Workload Assessment

The data reported reflect the case management system. The case types reported may not necessitate judicial involvement.

4/14/2025 10:38:44AM

Rockingham

FIPS: 165

District: 26

January 2025 thru March 2025 Dispositions (Compared to January 2024 thru March 2024)

Rockingham

District: 26 FIPS: 165

Dispositions by Major Case Category**

Category	Summary	Change	% Change	Absolute Change
Adult Criminal	432		+5.6%	+23
Child Dependency	173	A	-9.4%	-18
Child in Need of Services/Supervision	13	•	-35.0%	-7
Custody and Visitation	386	•	-15.7%	-72
Delinquency	162	▼	+8.0%	+12
Juvenile Miscellaneous	2	•	-75.0%	-6
New to Workload Study	39		+105.3%	+20
Other	160	A	+81.8%	+72
Protective Orders	103	A	-1.0%	-1
Support	296	A	+51.8%	+101
Traffic	94	A	+19.0%	+15
GRAND TOTAL	1,860		8.1%	+139

* Compared to same time period as previous year

** Case Type Categories are defined in the 2017 Virginia Judicial Workload Assessment

The data reported reflect the case management system. The case types reported may not necessitate judicial involvement.

4/14/2025 10:38:44AM

Source: SCV-SQL-Information

January 2025 thru March 2025 Dispositions (Compared to January 2024 thru March 2024)

Shenandoah

District: 26 FIPS: 171

2025 Overall GRAND TOTAL		Distribution of Caseload		Change*		Percentage (%) of Caseload			
690	+21 3.1%	Adult Juvenile	299 391	43% 57%	4.2% ▲ 2.4% ▲	+12 +9	Adult Juvenile	<u>2024</u> 42.9% 57.1%	<u>2025</u> 43.3% 56.7%
2025 2024	` ↑	GRAND TOTAL	690	100%	3.1% ▲	+21	GRAND TOTAL	100%	100%

Dispositions by Division & Code

Division	Case Type Description	Code	Summary	Change	% Change	Absolute Change
Adult	Show Cause	SC	67		+11.7%	+7
Auun	Civil Support	VS	58	▼	-3.3%	-2
	Misdemeanor	CM	53	•	-11.7%	-7
	Other	ОТ	39		-4.9%	-2
	Felony	CF	32	A	+146.2%	+19
	Family Abuse - Protective Order	FP	21	\Leftrightarrow		-
	Capias	CA	17	•	-29.2%	-7
	Non-Family Abuse Protective Order	AP	5		+400.0%	+4
	Motion - Protective Order	MP	3	•	-40.0%	-2
	Remand Support	RS	2		+100.0%	+1
	Restricted License for Non-Support	SL	1	\Leftrightarrow		-
	Violation of Protective Order	PV	11		-	+1
	Total		299		4.2%	+12
Juvenile	Custody Visitation	CV	205	▼	-3.8%	-8
Juvenne	Misdemeanor	DM	62	A	+34.8%	+16
	Felony	DF	17		+1,600.0%	+16
	Show Cause	SC	16	A	+33.3%	+4
	Abuse and Neglect	AN	14	A	+180.0%	+9
	Traffic	Т	12	•	-25.0%	-4
	Status	ST	11	A	-31.3%	-5
	Paternity	PT	9		+28.6%	+2
	Remand Custody	RC	9		+800.0%	+8
	Remand Visitation	RV	9		+800.0%	+8
	Initial Foster Care	IF	8		+300.0%	+6
	Motion - Protective Order	MP	5		+66.7%	+2
	Truancy	TR	4	•	-63.6%	-7
	Foster Care Review	FC	3		+50.0%	+1
	Emergency Custody Order	EC	2	\Leftrightarrow		-
	Child In Need of Services	CS	1	▼	-90.0%	-9
	Permanency Planning	PH	1	▼	-91.7%	-11
	Special Immigrant Juvenile Status	SI	1	•	-80.0%	-4
	Temporary Detention Order	TD	1	\Leftrightarrow		-
	Voluntary Continuing Services and Suppor	rt Agreen VA	1		-	+1
	Civil Violation	CI	0	▼	-100.0%	-5
	Emancipation	EP	0	•	-100.0%	-1
	Entrustment	ET	0	▼	-100.0%	-2
	Juvenile Support	JS	0	•	-100.0%	-1
	Non-Family Abuse Protective Order	AP	0	▼	-100.0%	-5
	Relief of Custody	CR	0	▼	-100.0%	-2
	Total		391	A	2.4%	+9
	GRAND TOTAL		690		3.1%	+21

Dispositions by Major Case Category**

Category	Summary	Change	% Change	Absolute Change
Adult Criminal	153		+5.5%	+8
Child Dependency	27		+8.0%	+2
Child in Need of Services/Supervision	6	•	-76.0%	-19

* Compared to same time period as previous year

** Case Type Categories are defined in the 2017 Virginia Judicial Workload Assessment

The data reported reflect the case management system. The case types reported may not necessitate judicial involvement.

January 2025 thru March 2025 Dispositions (Compared to January 2024 thru March 2024)

Shenandoah District: 26 FIPS: 171

Custody and Visitation	214		-2.7%	-6
Delinquency	94		+70.9%	+39
Juvenile Miscellaneous	11	A	-35.3%	-6
New to Workload Study	1	▼	-90.0%	-9
Other	62	A	+31.9%	+15
Protective Orders	34		-2.9%	-1
Support	76	▼	+2.7%	+2
Traffic	12	•	-25.0%	-4
GRAND TOTAL	690		3.1%	+21


* Compared to same time period as previous year

** Case Type Categories are defined in the 2017 Virginia Judicial Workload Assessment

The data reported reflect the case management system. The case types reported may not necessitate judicial involvement.

January 2025 thru March 2025 Dispositions (Compared to January 2024 thru March 2024)

District: 26 FIPS: 187



Dispositions by Division & Code

· · ·						
Division	Case Type Description	Code	Summary	Change	% Change	Absolute Change
Adult	Show Cause	SC	70		+94.4%	+34
Adult	Felony	CF	58		+152.2%	+35
	Civil Support	VS	53		+10.4%	+5
	Misdemeanor	CM	47	▼	-7.8%	-4
	Other	ОТ	32	▼	-27.3%	-12
	Capias	CA	29	A	+107.1%	+15
	Family Abuse - Protective Order	FP	14	•	-12.5%	-2
	Motion - Protective Order	MP	4	A	+33.3%	+1
	Bond Forfeiture	BF	1	A	-	+1
	Non-Family Abuse Protective Order	AP	1	•	-66.7%	-2
	Remand Support	RS	1	▼	-75.0%	-3
	Restricted License for Non-Support	SL	0	•	-100.0%	-1
	Violation of Protective Order	PV	0	▼	-100.0%	-1
	Total		310		27.0%	+66
Juvenile	Custody Visitation	CV	243		+33.5%	+61
	Misdemeanor	DM	48	A	+9.1%	+4
	Permanency Planning	PH	27	A	+17.4%	+4
	Terminate Parental Rights	TP	23	▲	+283.3%	+17
	Traffic	Т	15	V	-16.7%	-3
	Foster Care Review	FC	11		+37.5%	+3
	Show Cause	SC	10		+900.0%	+9
	Paternity	PT	6	▼	-45.5%	-5
	Remand Custody	RC	6	•	-50.0%	-6
	Remand Visitation	RV	6	•	-50.0%	-6
	Truancy	TR	6		+100.0%	+3
	Abuse and Neglect	AN	4	•	-50.0%	-4
	Felony	DF	4		-71.4%	-10
	Initial Foster Care	IF	2	▼	-75.0%	-6
	Child In Need of Services	CS	1	•	-75.0%	-3
	Non-Family Abuse Protective Order	AP	1	•	-83.3%	-5
	Relief of Custody	CR	1		-	+1
	Special Immigrant Juvenile Status	SI	1			+1
	Status	ST	1	▼	-95.7%	-22
	Temporary Detention Order	TD	1	\Leftrightarrow		-
	Emergency Custody Order	EC	0	•	-100.0%	-2
	Motion - Protective Order	MP	0	•	-100.0%	-1
	Voluntary Continuing Services and Supp	ort Agreen VA	0	•	-100.0%	-1
	Total	_	417	A	7.5%	+29
	GRAND TOTAL		727		15.0%	+95

Dispositions by Major Case Category**

Category	Summary	Change	% Change	Absolute Change
Adult Criminal	176		+51.7%	+60
Child Dependency	68		+25.9%	+14
Child in Need of Services/Supervision	7			0
Custody and Visitation	249	▼	+29.0%	+56
Delinquency	62		+5.1%	+3

* Compared to same time period as previous year

** Case Type Categories are defined in the 2017 Virginia Judicial Workload Assessment

The data reported reflect the case management system. The case types reported may not necessitate judicial involvement.

CPSS - JCMS CASELOAD STATISTICS OF THE JUVENILE & DOMESTIC RELATIONS DISTRICT COURTS January 2025 thru March 2025 Dispositions (Compared to January 2024 thru March 2024)				Warren FIPS: 187
Juvenile Miscellaneous	1	•	-95.7%	-22
New to Workload Study	1		-	+1
Other	46	•	-38.7%	-29
Protective Orders	20	•	-31.0%	-9
Support	82		+41.4%	+24
Traffic	15	•	-16.7%	-3
GRAND TOTAL	727	A	15.0%	+95


** Case Type Categories are defined in the 2017 Virginia Judicial Workload Assessment

The data reported reflect the case management system. The case types reported may not necessitate judicial involvement.

January 2025 thru March 2025 Dispositions (Compared to January 2024 thru March 2024)

Winchester

District: 26 FIPS: 840



Dispositions by Division & Code

Division	Case Type Description	Code	Summary	Change	% Change	Absolute Change
Adult	Misdemeanor	СМ	88		+15.8%	+12
Adult	Show Cause	SC	49			-
	Civil Support	VS	45		+7.1%	+3
	Other	ОТ	45	▼	-8.2%	-4
	Felony	CF	19	•	-24.0%	-6
	Capias	CA	18	A	-18.2%	-4
	Family Abuse - Protective Order	FP	12		+9.1%	+1
	Protective Order	PC	9		+50.0%	+3
	Motion - Protective Order	MP	4	A	+33.3%	+1
	Violation of Protective Order	PV	3	▼	-40.0%	-2
	Non-Family Abuse Protective Order	AP	2		+100.0%	+1
	Remand Support	RS	0	•	-100.0%	-4
	Total		294		0.3%	+1
Juvenile	Custody Visitation	CV	152		+11.8%	+16
Juvenne	Misdemeanor	DM	43		-4.4%	-2
	Abuse and Neglect	AN	16		+6.7%	+1
	Felony	DF	11	▼	-45.0%	-9
	Status	ST	11	A	+83.3%	+5
	Foster Care Review	FC	10	A	+42.9%	+3
	Motion - Protective Order	MP	8		+300.0%	+6
	Special Immigrant Juvenile Status	SI	8		+166.7%	+5
	Permanency Planning	PH	7		+16.7%	+1
	Entrustment	ET	6		-	+6
	Initial Foster Care	IF	5	A	+66.7%	+2
	Traffic	Т	5	•	-37.5%	-3
	Emergency Custody Order	EC	4	A	+100.0%	+2
	Terminate Parental Rights	TP	4	\Leftrightarrow		-
	Child In Need of Services	CS	3	A	-	+3
	Civil Violation	CI	3	A	+50.0%	+1
	Paternity	PT	3	•	-57.1%	-4
	Truancy	TR	3	•	-57.1%	-4
	Temporary Detention Order	TD	2	•	-33.3%	-1
	Other	ОТ	1		-	+1
	Non-Family Abuse Protective Order	AP	0	•	-100.0%	-3
	Remand Custody	RC	0	▼	-100.0%	-1
	Remand Visitation	RV	0	•	-100.0%	-1
	Show Cause	SC	0	▼	-100.0%	-1
	Voluntary Continuing Services and Support	rt Agreen VA	0	•	-100.0%	-2
	Total		305	A	7.4%	+21
	GRAND TOTAL		599		3.8%	+22

Dispositions by Major Case Category**

Category	Summary	Change	% Change	Absolute Change
Adult Criminal	170	•	-1.7%	-3
Child Dependency	48	A	+29.7%	+11
Child in Need of Services/Supervision	6		-14.3%	-1
Custody and Visitation	155	▼	+8.4%	+12

* Compared to same time period as previous year

** Case Type Categories are defined in the 2017 Virginia Judicial Workload Assessment

The data reported reflect the case management system. The case types reported may not necessitate judicial involvement.

January 2025 thru March 2025 Dispositions (Compared to January 2024 thru March 2024)

Winchester District: 26 FIPS: 840


54	▼	-18.2%	-12
11		+83.3%	+5
11		+120.0%	+6
52	▲	-13.3%	-8
26	A	+30.0%	+6
61		+17.3%	+9
5	•	-37.5%	-3
599	A	3.8%	+22
	11 11 52 26 61 5	11 ▲ 11 ▲ 52 ▲ 26 ▲ 61 ▲ 5 ▼	$ \begin{array}{c ccccccccccccccccccccccccccccccccccc$

* Compared to same time period as previous year

** Case Type Categories are defined in the 2017 Virginia Judicial Workload Assessment

The data reported reflect the case management system. The case types reported may not necessitate judicial involvement.

January 2025 thru March 2025 Dispositions (Compared to January 2024 thru March 2024)



Dispositions by Division & Code

Division	Case Type Description	Code	Summary	Change	% Change	Absolute Change
Adult	Civil Support	VS	9		+350.0%	+7
Adult	Show Cause	SC	8		+166.7%	+5
	Misdemeanor	CM	4	▼	-33.3%	-2
	Other	ОТ	4	▼	-20.0%	-1
	Family Abuse - Protective Order	FP	3	▲	+50.0%	+1
	Capias	CA	1	A	-	+1
	Felony	CF	1	▼	-91.7%	-11
	Motion - Protective Order	MP	1		-	+1
	Total		31		3.3%	+1
Juvenile	Custody Visitation	CV	29		+93.3%	+14
Juvenne	Foster Care Review	FC	3		-	+3
	Felony	DF	2		-	+2
	Misdemeanor	DM	2	•	-60.0%	-3
	Traffic	Т	2	\Leftrightarrow		-
	Remand Custody	RC	1		-	+1
	Voluntary Continuing Services and Sup	port Agreen VA	1	\Leftrightarrow		-
	Abuse and Neglect	AN	0	•	-100.0%	-4
	Total		40		48.1%	+13
	GRAND TOTAL		71		24.6%	+14

Dispositions by Major Case Category**

Category	Summary	Change	% Change	Absolute Change
Adult Criminal	13		-35.0%	-7
Child Dependency	4	A	-20.0%	-1
Custody and Visitation	29		+93.3%	+14
Delinquency	4		-20.0%	-1
Other	5			0
Protective Orders	4	A	+100.0%	+2
Support	10	A	+233.3%	+7
Traffic	2	\leftrightarrow		0
GRAND TOTAL	71		24.6%	+14

* Compared to same time period as previous year

** Case Type Categories are defined in the 2017 Virginia Judicial Workload Assessment

The data reported reflect the case management system. The case types reported may not necessitate judicial involvement.

4/14/2025 10:38:44AM

Bland

FIPS: 021

District: 27

January 2025 thru March 2025 Dispositions (Compared to January 2024 thru March 2024)



Dispositions by Division & Code

Division	Case Type Description	Code	Summary	Change	% Change	Absolute Change
Adult	Misdemeanor	СМ	49		+28.9%	+11
Addit	Show Cause	SC	41		+17.1%	+6
	Civil Support	VS	32		+23.1%	+6
	Other	ОТ	31		+93.8%	+15
	Felony	CF	19		+216.7%	+13
	Capias	CA	15	•	-21.1%	-4
	Family Abuse - Protective Order	FP	12	•	-25.0%	-4
	Violation of Protective Order	PV	4		+100.0%	+2
	Motion - Protective Order	MP	3	A	-	+3
	Remand Support	RS	2	A	+100.0%	+1
	Non-Family Abuse Protective Order	AP	1		-	+1
	Restricted License for Non-Support	SL	1	\Leftrightarrow		-
	Total		210		31.3%	+50
Juvenile	Custody Visitation	CV	103	•	-28.0%	-40
Juvenne	Misdemeanor	DM	21		+31.3%	+5
	Motion - Protective Order	MP	15		+114.3%	+8
	Traffic	Т	14	•	-12.5%	-2
	Abuse and Neglect	AN	6	•	-45.5%	-5
	Foster Care Review	FC	6		+50.0%	+2
	Initial Foster Care	IF	4	\Leftrightarrow		-
	Permanency Planning	PH	4	•	-50.0%	-4
	Status	ST	4	▼	-50.0%	-4
	Non-Family Abuse Protective Order	AP	3	A	-	+3
	Remand Custody	RC	3	A	+200.0%	+2
	Remand Visitation	RV	3		+200.0%	+2
	Felony	DF	2	▼	-60.0%	-3
	Relief of Custody	CR	2	•	-50.0%	-2
	Temporary Detention Order	TD	1	\Leftrightarrow		-
	Truancy	TR	1	A	-	+1
	Emergency Custody Order	EC	0	•	-100.0%	-1
	Paternity	PT	0	•	-100.0%	-5
	Special Immigrant Juvenile Status	SI	0	•	-100.0%	-2
	Voluntary Continuing Services and Suppo	ort Agreen VA	0	•	-100.0%	-2
	Total		192	•	-19.7%	-47
GRAND TOTAL			402		0.8%	+3

Dispositions by Major Case Category**

Category	Summary	Change	% Change	Absolute Change
Adult Criminal	110		+15.8%	+15
Child Dependency	22	•	-33.3%	-11
Child in Need of Services/Supervision	1		-	+1
Custody and Visitation	103	•	-30.4%	-45
Delinquency	23	▼	+9.5%	+2
Juvenile Miscellaneous	4	▼	-50.0%	-4
New to Workload Study	0	•	-100.0%	-2
Other	40		+90.5%	+19

* Compared to same time period as previous year

** Case Type Categories are defined in the 2017 Virginia Judicial Workload Assessment

The data reported reflect the case management system. The case types reported may not necessitate judicial involvement.

4/14/2025 10:38:44AM

Carroll

FIPS: 035

District: 27

CPSS - JCMS CASELOAD STATISTICS OF THE JUVENILE & DOMESTIC RELATIONS DISTRICT COURTS				Carroll			
January 2025 thru March 2025 Dispositions (Compared to Januar	District: 27	FIPS: 035					
Protective Orders	34		+47.8%	+11			
Support	51		+59.4%	+19			
Traffic	14	•	-12.5%	-2			
GRAND TOTAL	402	A	0.8%	+3			

* Compared to same time period as previous year

** Case Type Categories are defined in the 2017 Virginia Judicial Workload Assessment

The data reported reflect the case management system. The case types reported may not necessitate judicial involvement.

January 2025 thru March 2025 Dispositions (Compared to January 2024 thru March 2024)



Dispositions by Division & Code

Division	Case Type Description	Code	Summary	Change	% Change	Absolute Change
Adult	Misdemeanor	СМ	25		+38.9%	+7
	Civil Support	VS	20		+17.6%	+3
	Other	ОТ	18	\Leftrightarrow	+50.0%	+6
	Felony	CF	12		+200.0%	+8
	Show Cause	SC	12		+9.1%	+1
	Family Abuse - Protective Order	FP	6	\Leftrightarrow		-
	Remand Support	RS	4	▼	-33.3%	-2
	Capias	CA	2		+100.0%	+1
	Non-Family Abuse Protective Order	AP	1	\Leftrightarrow		-
	Motion - Protective Order	MP	0	▼	-100.0%	-4
	Total		100		25.0%	+20
Juvenile	Custody Visitation	CV	46	•	-35.2%	-25
Juvenne	Remand Custody	RC	10	•	-23.1%	-3
	Remand Visitation	RV	10	•	-23.1%	-3
	Misdemeanor	DM	7	A	-	+7
	Abuse and Neglect	AN	6		+50.0%	+2
	Special Immigrant Juvenile Status	SI	4		-	+4
	Traffic	Т	4	▼	-33.3%	-2
	Initial Foster Care	IF	3	A	-	+3
	Foster Care Review	FC	2	▼	-50.0%	-2
	Permanency Planning	PH	2		+100.0%	+1
	Felony	DF	1	\Leftrightarrow		-
	Other	ОТ	1	A	-	+1
	Status	ST	1	▼	-66.7%	-2
	Temporary Detention Order	TD	1		-	+1
	Terminate Parental Rights	ТР	1		-	+1
	Emergency Custody Order	EC	0	▼	-100.0%	-1
	Paternity	PT	0	▼	-100.0%	-1
	Total		99	•	-16.1%	-19
GRAND TOTAL			199		0.5%	+1

Dispositions by Major Case Category**

Category	Summary	Change	% Change	Absolute Change
Adult Criminal	44		+33.3%	+11
Child Dependency	14		+55.6%	+5
Custody and Visitation	46	▼	-36.1%	-26
Delinquency	8		+700.0%	+7
Juvenile Miscellaneous	1	•	-66.7%	-2
New to Workload Study	4		-	+4
Other	44		-2.2%	-1
Protective Orders	7	•	-36.4%	-4
Support	27		+50.0%	+9
Traffic	4	▼	-33.3%	-2
GRAND TOTAL	199		0.5%	+1

* Compared to same time period as previous year

** Case Type Categories are defined in the 2017 Virginia Judicial Workload Assessment

The data reported reflect the case management system. The case types reported may not necessitate judicial involvement.

4/14/2025 10:38:44AM

Floyd

* Compared to same time period as previous year

** Case Type Categories are defined in the 2017 Virginia Judicial Workload Assessment

The data reported reflect the case management system. The case types reported may not necessitate judicial involvement.

January 2025 thru March 2025 Dispositions (Compared to January 2024 thru March 2024)



Dispositions by Division & Code

Division	Case Type Description	Code	Summary	Change	% Change	Absolute Change
Adult	Show Cause	SC	22		+450.0%	+18
Adult	Misdemeanor	CM	16	▼	-42.9%	-12
	Civil Support	VS	14	▼	-17.6%	-3
	Other	ОТ	12	▼	-50.0%	-12
	Felony	CF	7	▼	-30.0%	-3
	Capias	CA	5	\Leftrightarrow		-
	Non-Family Abuse Protective Order	AP	2		-	+2
	Family Abuse - Protective Order	FP	1	▼	-75.0%	-3
	Protective Order	PC	1	▲	-	+1
	Violation of Protective Order	PV	0	▼	-100.0%	-3
	Total		80	▼	-15.8%	-15
Juvenile	Custody Visitation	CV	34	▼	-26.1%	-12
Juvenne	Misdemeanor	DM	7	▲	+40.0%	+2
	Traffic	Т	5	\Leftrightarrow		-
	Foster Care Review	FC	4	A	+33.3%	+1
	Terminate Parental Rights	TP	4	▼	-20.0%	-1
	Child In Need of Services	CS	3		-	+3
	Initial Foster Care	IF	3	\Leftrightarrow		-
	Abuse and Neglect	AN	2	▼	-66.7%	-4
	Motion - Protective Order	MP	2	▼	-71.4%	-5
	Non-Family Abuse Protective Order	AP	1	▼	-50.0%	-1
	Temporary Detention Order	TD	1	▼	-50.0%	-1
	Voluntary Continuing Services and Supp	port Agreen VA	1	•	-50.0%	-1
	Felony	DF	0	•	-100.0%	-1
	Permanency Planning	PH	0	▼	-100.0%	-14
	Special Immigrant Juvenile Status	SI	0		-100.0%	-1
	Total		67	•	-34.3%	-35
	GRAND TOTAL		147	•	-25.4%	-50

Dispositions by Major Case Category**

Category	Summary	Change	% Change	Absolute Change
Adult Criminal	39		-20.4%	-10
Child Dependency	14	•	-57.6%	-19
Child in Need of Services/Supervision	3	A	-	+3
Custody and Visitation	34	•	-26.1%	-12
Delinquency	7	▼	+16.7%	+1
New to Workload Study	0	•	-100.0%	-1
Other	13	•	-50.0%	-13
Protective Orders	6	A	-53.8%	-7
Support	26		+44.4%	+8
Traffic	5	\Leftrightarrow		0
GRAND TOTAL	147	•	-25.4%	-50

* Compared to same time period as previous year

** Case Type Categories are defined in the 2017 Virginia Judicial Workload Assessment

The data reported reflect the case management system. The case types reported may not necessitate judicial involvement.

4/14/2025 10:38:44AM

Galax

FIPS: 640

District: 27

January 2025 thru March 2025 Dispositions (Compared to January 2024 thru March 2024)



Dispositions by Division & Code

Division	Case Type Description	Code	Summary	Change	% Change	Absolute Change
Adult	Civil Support	VS	33		+22.2%	+6
Aduit	Show Cause	SC	31		+6.9%	+2
	Misdemeanor	CM	19		+5.6%	+1
	Other	ОТ	13	▼	-23.5%	-4
	Family Abuse - Protective Order	FP	11		+22.2%	+2
	Felony	CF	10		+900.0%	+9
	Capias	CA	6	▼	-14.3%	-1
	Motion - Protective Order	MP	3		-	+3
	Bond Forfeiture	BF	1		-	+1
	Non-Family Abuse Protective Order	AP	1	▼	-50.0%	-1
	Remand Support	RS	1	\Leftrightarrow		-
	Violation of Protective Order	PV	0		-100.0%	-5
	Total		129		11.2%	+13
Juvenile	Custody Visitation	CV	131	•	-17.1%	-27
uvenne	Traffic	Т	19		+171.4%	+12
	Abuse and Neglect	AN	10		+100.0%	+5
	Foster Care Review	FC	8		+60.0%	+3
	Misdemeanor	DM	5	\Leftrightarrow		-
	Remand Custody	RC	4		+33.3%	+1
	Remand Visitation	RV	4		+33.3%	+1
	Initial Foster Care	IF	2	A	-	+2
	Motion - Protective Order	MP	2	•	-71.4%	-5
	Temporary Detention Order	TD	2	▼	-50.0%	-2
	Voluntary Continuing Services and Suppo	ort Agreen VA	2	A	-	+2
	Emergency Custody Order	EC	1	A	-	+1
	Felony	DF	1		-	+1
	Non-Family Abuse Protective Order	AP	1	•	-75.0%	-3
	Paternity	PT	1	•	-66.7%	-2
	Permanency Planning	PH	1	▼	-80.0%	-4
	Show Cause	SC	1		-	+1
	Terminate Parental Rights	TP	1	•	-75.0%	-3
	Truancy	TR	1	\Leftrightarrow		-
	Child In Need of Services	CS	0 0	•	-100.0%	-3
	Entrustment	ET	0	•	-100.0%	-2
	Other	ОТ	Õ	•	-100.0%	-3
	Relief of Custody	CR	0	▼.	-100.0%	-2
	Total		197	•	-12.1%	-27
	GRAND TOTAL		326	•	-4.1%	-14

Dispositions by Major Case Category**

Category	Summary	Change	% Change	Absolute Change
Adult Criminal	47		+9.3%	+4
Child Dependency	24		+4.3%	+1
Child in Need of Services/Supervision	1	•	-75.0%	-3
Custody and Visitation	132	•	-18.0%	-29
Delinquency	7	A	+40.0%	+2
Juvenile Miscellaneous	0	•	-100.0%	-1

* Compared to same time period as previous year

** Case Type Categories are defined in the 2017 Virginia Judicial Workload Assessment

The data reported reflect the case management system. The case types reported may not necessitate judicial involvement.

4/14/2025 10:38:44AM

```
Source: SCV-SQL-Information
```

Giles

FIPS: 071

District: 27

CPSS - JCMS CASELOAD STATISTICS OF THE JUVENILE & DOMESTIC RELATIONS DISTRICT COURTS January 2025 thru March 2025 Dispositions (Compared to January 2024 thru March 2024)			District: 27	Giles FIPS: 071	
Other	25	A	-16.7%	-5	
Protective Orders	18	A	-18.2%	-4	
Support	53		+20.5%	+9	
Traffic	19	A	+171.4%	+12	
GRAND TOTAL	326	•	-4.1%	-14	

** Case Type Categories are defined in the 2017 Virginia Judicial Workload Assessment

The data reported reflect the case management system. The case types reported may not necessitate judicial involvement.

46%

100%

104

227

-6.3% 🔻

12.9% 🔺

January 2025 thru March 2025 Dispositions (Compared to January 2024 thru March 2024)

Adult

Juvenile

GRAND TOTAL



<u>45.8%</u>

100%

55.2%

100%



Juvenile

GRAND TOTAL

-7

+26

Dispositions by Division & Code

2025 Overall GRAND TOTAL

227

2025

2024

+26

12.9%

Case Type Description	Code	Summary	Change	% Change	Absolute Change
Misdemeanor	СМ	30		+66.7%	+12
Civil Support	VS	29		+81.3%	+13
Family Abuse - Protective Order	FP	17		+325.0%	+13
Show Cause	SC	14		+7.7%	+1
Other	ОТ	13	•	-7.1%	-1
Felony	CF	7	•	-50.0%	-7
Capias	CA	6	\blacksquare		-
	MP	3		+200.0%	+2
	AP	3		-	+3
Remand Support	RS	1	▼	-50.0%	-1
Bond Forfeiture	BF	0	•	-100.0%	-1
Violation Family Abuse Protective Order	PS	0		-100.0%	-1
Total		123		36.7%	+33
Custody Visitation	CV	77		+18.5%	+12
Misdemeanor	DM	7	▼	-41.7%	-5
Permanency Planning	PH	5		+66.7%	+2
Foster Care Review	FC	2	•	-71.4%	-5
Temporary Detention Order	TD	2		+100.0%	+1
Traffic	Т	2		+100.0%	+1
Capias	CA	1		-	+1
Emergency Custody Order	EC	1		-	+1
Felony	DF	1	▼	-75.0%	-3
Paternity	PT	1	\Leftrightarrow		-
Remand Custody	RC	1		-	+1
Remand Visitation	RV	1	\Leftrightarrow		-
Special Immigrant Juvenile Status	SI	1		-	+1
Status	ST	1		-	+1
Voluntary Continuing Services and Suppor	rt Agreen VA	1		-	+1
Abuse and Neglect	AN	0	▼	-100.0%	-4
Civil Violation	CI	0	▼	-100.0%	-3
Initial Foster Care	IF	0	•	-100.0%	-6
Motion - Protective Order	MP	0	•	-100.0%	-1
Non-Family Abuse Protective Order	AP	0	•	-100.0%	-2
Total		104	•	-6.3%	-7
GRAND TOTAL		227		12.9%	+26
	Misdemeanor Civil Support Family Abuse - Protective Order Show Cause Other Felony Capias Motion - Protective Order Non-Family Abuse Protective Order Remand Support Bond Forfeiture Violation Family Abuse Protective Order Total Custody Visitation Misdemeanor Permanency Planning Foster Care Review Temporary Detention Order Traffic Capias Emergency Custody Order Felony Paternity Remand Custody Remand Custody Remand Visitation Special Immigrant Juvenile Status Status Voluntary Continuing Services and Suppor Abuse and Neglect Civil Violation Initial Foster Care Motion - Protective Order Non-Family Abuse Protective Order Total	MisdemeanorCMCivil SupportVSFamily Abuse - Protective OrderFPShow CauseSCOtherOTFelonyCFCapiasCAMotion - Protective OrderMPNon-Family Abuse Protective OrderAPRemand SupportRSBond ForfeitureBFViolation Family Abuse Protective OrderPSTotalCVMisdemeanorDMPermanency PlanningPHFoster Care ReviewFCTemporary Detention OrderTDTrafficTCapiasCAEmergency Custody OrderECFelonyDFPaternityPTRemand CustodyRCRemand CustodyRCRemand VisitationRVSpecial Immigrant Juvenile StatusSIStatusSTVoluntary Continuing Services and Support AgreenVAAbuse and NeglectANCivil ViolationCIInitial Foster CareIFMotion - Protective OrderMPNon-Family Abuse Protective OrderAPTotalTotal	MisdemeanorCM30Civil SupportVS29Family Abuse - Protective OrderFP17Show CauseSC14OtherOT13FelonyCF7CapiasCA6Motion - Protective OrderMP3Non-Family Abuse Protective OrderAP3Bond ForfeitureBF0Violation Family Abuse Protective OrderPS0Total123Custody VisitationCV77MisdemeanorDM7Permanency PlanningPH5Foster Care ReviewFC2Temporary Detention OrderTD2TrafficT2CapiasCA1Emergency Custody OrderEC1FelonyDF1PaternityPT1Remand CustodyRC1Remand VisitationRV1Special Immigrant Juvenile StatusSI1StatusST1Voluntary Continuing Services and Support Agreen VA1Abuse and NeglectAN0Civil ViolationCI0Initial Foster CareIF0Motion - Protective OrderMP0Non-Family Abuse Protective OrderAP0Non-Family Abuse Protective OrderAP0Non-Family Abuse Protective OrderAP0Non-Family Abuse Protective OrderAP0Non-Family Abu	MisdemeanorCM30Civil SupportVS29Family Abuse - Protective OrderFP17Show CauseSC14OtherOT13FelonyCF7CapiasCA6Motion - Protective OrderAP3Remand SupportRS1Bond ForfeitureBF0Violation Family Abuse Protective OrderPSOtherOVViolation Family Abuse Protective OrderPSOTotal123Custody VisitationCV77CapiasCACustody VisitationCV77Permanency PlanningPHPH5Foster Care ReviewFCPermanency PlanningPHSelencyCATrafficTCapiasCAChernyDFPaternityPTPaternityPTPaternityPTPaternityPTStatusSIStatusSIStatusSTVoluntary Continuing Services and Support Agreen VAAbuse and NeglectANCivi ViolationCICutorTotalNon-Family Abuse Protective OrderMotion - Protective OrderMPNon-Family Abuse Protective OrderMotion - Protect	Misdemeanor CM 30 4 + 66.7% Civil Support VS 29 4 + 81.3% Family Abuse - Protective Order FP 17 4 + 325.0% Show Cause SC 14 4 + 7.7% Other OT 13 -7.1% Felony CF 7 Capias CA 6 - Motion - Protective Order MP 3 40 Remand Support RS 1 -50.0% Bond Forfeiture BF 0 -100.0% Violation Family Abuse Protective Order PS 0 -100.0% Violation Family Abuse Protective Order PS 0 -100.0% Violation Family Abuse Protective Order PS 0 -100.0% Custody Visitation CV 77 4 +18.5% Misdemeanor DM 7 -41.7% Permanency Planning PH 5 4 +66.7% Custody Visitation CV 77 4 +18.5% Traffic T 2 4 +100.0% Capias

Dispositions by Major Case Category**

Category	Summary	Change	% Change	Absolute Change
Adult Criminal	50	▼	+6.4%	+3
Child Dependency	8	A	-60.0%	-12
Custody and Visitation	78		+18.2%	+12
Delinquency	9		-43.8%	-7
Juvenile Miscellaneous	1	A	-	+1
New to Workload Study	1	A	-66.7%	-2
Other	19	A	+5.6%	+1
Protective Orders	23	A	+187.5%	+15

* Compared to same time period as previous year

** Case Type Categories are defined in the 2017 Virginia Judicial Workload Assessment

The data reported reflect the case management system. The case types reported may not necessitate judicial involvement.

CPSS - JCMS CASELOAD STATISTICS OF THE JUVENILE & DOMESTIC RELATIONS DISTRICT COURTS				Grayson		
January 2025 thru March 2025 Dispositions (Compared to January		District: 27	FIPS: 077			
Support	36		+63.6%	+14		
Traffic	2		+100.0%	+1		
GRAND TOTAL	227		12.9%	+26		

** Case Type Categories are defined in the 2017 Virginia Judicial Workload Assessment

The data reported reflect the case management system. The case types reported may not necessitate judicial involvement.

January 2025 thru March 2025 Dispositions (Compared to January 2024 thru March 2024)



Dispositions by Division & Code

Division	Case Type Description	Code	Summary	Change	% Change	Absolute Change
Adult	Misdemeanor	CM	125	•	-14.4%	-21
Auun	Other	ОТ	99		+6.5%	+6
	Civil Support	VS	79		+17.9%	+12
	Show Cause	SC	60	▼	-52.4%	-66
	Felony	CF	54	A	+134.8%	+31
	Family Abuse - Protective Order	FP	46		+76.9%	+20
	Motion - Protective Order	MP	13	A	+550.0%	+11
	Capias	CA	12	•	-7.7%	-1
	Violation of Protective Order	PV	8		+700.0%	+7
	Remand Support	RS	6	A	+200.0%	+4
	Non-Family Abuse Protective Order	AP	1	•	-83.3%	-5
	Protective Order	PC	1	A	-	+1
	Total		504	•	-0.2%	-1
luvenile	Custody Visitation	CV	295		+47.5%	+95
avenie	Misdemeanor	DM	48	•	-30.4%	-21
	Felony	DF	21	•	-53.3%	-24
	Traffic	Т	21		+10.5%	+2
	Motion - Protective Order	MP	13		+160.0%	+8
	Abuse and Neglect	AN	11	▲	+57.1%	+4
	Paternity	PT	11		+175.0%	+7
	Status	ST	9		+80.0%	+4
	Temporary Detention Order	TD	9		+350.0%	+7
	Remand Custody	RC	7	\Leftrightarrow		-
	Terminate Parental Rights	ТР	6		-	+6
	Permanency Planning	PH	5		-	+5
	Truancy	TR	5		+25.0%	+1
	Initial Foster Care	IF	4	A	+100.0%	+2
	Remand Visitation	RV	4		+300.0%	+3
	Foster Care Review	FC	2	A	+100.0%	+1
	Other	ОТ	2	▼	-33.3%	-1
	Family Abuse - Protective Order	FP	1		-	+1
	Show Cause	SC	1	•	-93.8%	-15
	Child In Need of Services	CS	0	▼	-100.0%	-5
	Civil Violation	CI	0	•	-100.0%	-7
	Non-Family Abuse Protective Order	AP	0	•	-100.0%	-4
	Relief of Custody	CR	Ő	•	-100.0%	-1
	Special Immigrant Juvenile Status	SI	Ő	•	-100.0%	-3
	Voluntary Continuing Services and Suppor		0	•	-100.0%	-1
	Total		475	A	15.6%	+64
	GRAND TOTAL		979		6.9%	+63

Dispositions by Major Case Category**

Category	Summary	Change	% Change	Absolute Change
Adult Criminal	225		-18.5%	-51
Child Dependency	28		+133.3%	+16
Child in Need of Services/Supervision	5	•	-44.4%	-4
Custody and Visitation	306		+50.0%	+102

* Compared to same time period as previous year

** Case Type Categories are defined in the 2017 Virginia Judicial Workload Assessment

The data reported reflect the case management system. The case types reported may not necessitate judicial involvement.

4/14/2025 10:38:44AM

Montgomery District: 27 FIPS: 121

CPSS - JCMS CASELOAD STATISTICS OF THE JUVENILE & DOMESTIC RELATIONS DISTRICT COURTS January 2025 thru March 2025 Dispositions (Compared to January 2024 thru March 2024)			Montgomery District: 27 FIPS: 121		
Delinguency	70 🔻	-46.2%	-60		
Juvenile Miscellaneous	9 🔺	+80.0%	+4		
New to Workload Study	0 🔻	-100.0%	-10		
Other	127	+17.6%	+19		
Protective Orders	74	+72.1%	+31		
Support	114	+14.0%	+14		
Traffic	21	+10.5%	+2		
GRAND TOTAL	979	6.9%	+63		

** Case Type Categories are defined in the 2017 Virginia Judicial Workload Assessment

The data reported reflect the case management system. The case types reported may not necessitate judicial involvement.

January 2025 thru March 2025 Dispositions (Compared to January 2024 thru March 2024)



Dispositions by Division & Code

Division	Case Type Description	Code	Summary	Change	% Change	Absolute Change
Adult	Show Cause	SC	100		+66.7%	+40
Adult	Felony	CF	84		+342.1%	+65
	Civil Support	VS	79	A	+19.7%	+13
	Misdemeanor	CM	52	•	-10.3%	-6
	Other	ОТ	41	•	-35.9%	-23
	Family Abuse - Protective Order	FP	27	A	+22.7%	+5
	Capias	CA	24		+60.0%	+9
	Motion - Protective Order	MP	7	A	+133.3%	+4
	Violation of Protective Order	PV	3	•	-57.1%	-4
	Non-Family Abuse Protective Order	AP	1	\Leftrightarrow		-
	Total		418		32.7%	+103
Juvenile	Custody Visitation	CV	186		+9.4%	+16
Javenne	Misdemeanor	DM	28	•	-6.7%	-2
	Terminate Parental Rights	TP	11		+1,000.0%	+10
	Permanency Planning	PH	6		+20.0%	+1
	Paternity	PT	5		+150.0%	+3
	Show Cause	SC	5	A	-	+5
	Traffic	Т	5	•	-73.7%	-14
	Motion - Protective Order	MP	4	•	-42.9%	-3
	Child In Need of Services	CS	3		+50.0%	+1
	Felony	DF	3	•	-50.0%	-3
	Foster Care Review	FC	3	•	-25.0%	-1
	Voluntary Continuing Services and Support Ag	green VA	3	\Leftrightarrow		-
	Initial Foster Care	IF	2	\Leftrightarrow		-
	Other	ОТ	2	A	-	+2
	Truancy	TR	2	•	-77.8%	-7
	Abuse and Neglect	AN	1	•	-80.0%	-4
	Capias	CA	1	A	-	+1
	Emergency Custody Order	EC	1	\Leftrightarrow		-
	Status	ST	1	A	-	+1
	Child at Risk	RI	0	•	-100.0%	-9
	Non-Family Abuse Protective Order	AP	0	•	-100.0%	-4
	Temporary Detention Order	TD	0		-100.0%	-1
	Total		272	•	-2.9%	-8
	GRAND TOTAL		690		16.0%	+95

Dispositions by Major Case Category**

Category	Summary	Change	% Change	Absolute Change
Adult Criminal	202		+44.3%	+62
Child Dependency	26	A	-10.3%	-3
Child in Need of Services/Supervision	5	▼	-54.5%	-6
Custody and Visitation	191		+11.0%	+19
Delinquency	37		+2.8%	+1
Juvenile Miscellaneous	1	A	-	+1
Other	44		-33.3%	-22
Protective Orders	39		+5.4%	+2

* Compared to same time period as previous year

** Case Type Categories are defined in the 2017 Virginia Judicial Workload Assessment

The data reported reflect the case management system. The case types reported may not necessitate judicial involvement.

4/14/2025 10:38:44AM

District: 27

CPSS - JCMS CASELOAD STATISTICS OF THE JUVENILE & DOMESTIC RELATIONS DISTRICT COURTS January 2025 thru March 2025 Dispositions (Compared to January 2024 thru March 2024)			District: 27	Pulaski 7 FIPS: 155	
Support Traffic	140 5	▲	+64.7% -73.7%	+55 -14	
GRAND TOTAL	690	A	16.0%	+95	

** Case Type Categories are defined in the 2017 Virginia Judicial Workload Assessment

The data reported reflect the case management system. The case types reported may not necessitate judicial involvement.

4/14/2025 10:38:44AM

Source: SCV-SQL-Information

January 2025 thru March 2025 Dispositions (Compared to January 2024 thru March 2024)



Dispositions by Division & Code

Division	Case Type Description	Code	Summary	Change	% Change	Absolute Change
Adult	Misdemeanor	CM	30	▼	-21.1%	-8
Adun	Civil Support	VS	23	•	-14.8%	-4
	Show Cause	SC	19		+18.8%	+3
	Other	ОТ	17	•	-39.3%	-11
	Felony	CF	7	•	-12.5%	-1
	Family Abuse - Protective Order	FP	4	\Leftrightarrow		-
	Motion - Protective Order	MP	4		+100.0%	+2
	Violation of Protective Order	PV	4		+300.0%	+3
	Capias	CA	3		+50.0%	+1
	Non-Family Abuse Protective Order	AP	1		-	+1
	Remand Support	RS	1		-	+1
	Restricted License for Non-Support	SL	0		-100.0%	-1
	Total		113	•	-11.0%	-14
Juvenile	Custody Visitation	CV	78	•	-32.8%	-38
Juvenne	Felony	DF	10		+233.3%	+7
	Misdemeanor	DM	9		+80.0%	+4
	Abuse and Neglect	AN	5	\Leftrightarrow		-
	Permanency Planning	PH	5		+150.0%	+3
	Status	ST	5		+400.0%	+4
	Traffic	Т	4		+33.3%	+1
	Foster Care Review	FC	2	\Leftrightarrow		-
	Motion - Protective Order	MP	2	A	+100.0%	+1
	Civil Violation	CI	1	•	-50.0%	-1
	Paternity	PT	1	\Leftrightarrow		-
	Remand Custody	RC	1	•	-66.7%	-2
	Remand Visitation	RV	1		-	+1
	Truancy	TR	1	•	-75.0%	-3
	Emergency Custody Order	EC	0	•	-100.0%	-2
	Entrustment	ET	0	•	-100.0%	-1
	Initial Foster Care	IF	Õ	•	-100.0%	-3
	Relief of Custody	CR	0	•	-100.0%	-2
	Show Cause	SC	0	•	-100.0%	-1
	Temporary Detention Order	TD	Ő	•	-100.0%	-6
	Terminate Parental Rights	ТР	Ő	•	-100.0%	-2
	Voluntary Continuing Services and Suppo	rt Agreen VA	Ő	•	-100.0%	-1
	Total		125	•	-24.7%	-41
	GRAND TOTAL		238	•	-18.8%	-55

Dispositions by Major Case Category**

Category	Summary	Change	% Change	Absolute Change
Adult Criminal	52		-14.8%	-9
Child Dependency	12	•	-33.3%	-6
Child in Need of Services/Supervision	1	•	-75.0%	-3
Custody and Visitation	79	•	-32.5%	-38
Delinquency	19		+111.1%	+10
Juvenile Miscellaneous	5		+400.0%	+4

* Compared to same time period as previous year

** Case Type Categories are defined in the 2017 Virginia Judicial Workload Assessment

The data reported reflect the case management system. The case types reported may not necessitate judicial involvement.

4/14/2025 10:38:44AM

District: 27

January 2025 thru March 2025 Dispositions (Compared to January 2024 thru March 2024)

District: 27 FIPS: 750

Radford

New to Workload Study	1	▼	-50.0%	-1
Other	20		-48.7%	-19
Protective Orders	11		+57.1%	+4
Support	34		+6.3%	+2
Traffic	4		+33.3%	+1
GRAND TOTAL	238	▼	-18.8%	-55

* Compared to same time period as previous year

** Case Type Categories are defined in the 2017 Virginia Judicial Workload Assessment

The data reported reflect the case management system. The case types reported may not necessitate judicial involvement.

January 2025 thru March 2025 Dispositions (Compared to January 2024 thru March 2024)



Dispositions by Division & Code

1						
Division	Case Type Description	Code	Summary	Change	% Change	Absolute Change
Adult	Misdemeanor	СМ	82		+34.4%	+21
Adult	Other	ОТ	54	\bullet		-
	Show Cause	SC	45	•	-2.2%	-1
	Civil Support	VS	39	▼	-7.1%	-3
	Felony	CF	29		+38.1%	+8
	Family Abuse - Protective Order	FP	20		+17.6%	+3
	Capias	CA	4	•	-55.6%	-5
	Motion - Protective Order	MP	4		+33.3%	+1
	Non-Family Abuse Protective Order	AP	2		-	+2
	Violation of Protective Order	PV	2	•	-60.0%	-3
	Remand Support	RS	1		-50.0%	-1
	Total		282		8.5%	+22
Juvenile	Custody Visitation	CV	142	•	-3.4%	-5
Juvenne	Misdemeanor	DM	29		+38.1%	+8
	Traffic	Т	17		+142.9%	+10
	Abuse and Neglect	AN	12	•	-29.4%	-5
	Status	ST	9	\Leftrightarrow		-
	Foster Care Review	FC	6		-66.7%	-12
	Temporary Detention Order	TD	5	A	+66.7%	+2
	Felony	DF	4	\Leftrightarrow		-
	Truancy	TR	4		+33.3%	+1
	Initial Foster Care	IF	3	A	+200.0%	+2
	Paternity	PT	3	•	-62.5%	-5
	Terminate Parental Rights	TP	3	\Leftrightarrow		-
	Emergency Custody Order	EC	2		-	+2
	Non-Family Abuse Protective Order	AP	2		-	+2
	Remand Custody	RC	2	▼	-71.4%	-5
	Show Cause	SC	2		+100.0%	+1
	Motion - Protective Order	MP	1	•	-88.9%	-8
	Other	ОТ	1		-	+1
	Permanency Planning	PH	1	•	-88.9%	-8
	Child In Need of Services	CS	0	•	-100.0%	-1
	Relief of Custody	CR	0	▼	-100.0%	-2
	Voluntary Continuing Services and Suppo	ort Agreen VA	0	▼	-100.0%	-1
	Total		248	•	-8.5%	-23
	GRAND TOTAL		530	•	-0.2%	-1

Dispositions by Major Case Category**

Category	Summary	Change	% Change	Absolute Change
Adult Criminal	142	▼	+15.4%	+19
Child Dependency	25	▼	-51.0%	-26
Child in Need of Services/Supervision	4	$\mathbf{\nabla}$		0
Custody and Visitation	145	•	-6.5%	-10
Delinquency	35		+34.6%	+9
Juvenile Miscellaneous	9	\Leftrightarrow		0
Other	65		-1.5%	-1

* Compared to same time period as previous year

** Case Type Categories are defined in the 2017 Virginia Judicial Workload Assessment

The data reported reflect the case management system. The case types reported may not necessitate judicial involvement.

4/14/2025 10:38:44AM

Wythe

CPSS - JCMS CASELOAD STATISTICS OF THE JUVENILE & DOI January 2025 thru March 2025 Dispositions (Compared to January	District: 27	Wythe 7 FIPS: 197		
Protective Orders	29			0
Support	59	•	-3.3%	-2
Traffic	17		+142.9%	+10
GRAND TOTAL	530	•	-0.2%	-1

** Case Type Categories are defined in the 2017 Virginia Judicial Workload Assessment

The data reported reflect the case management system. The case types reported may not necessitate judicial involvement.

January 2025 thru March 2025 Dispositions (Compared to January 2024 thru March 2024)



Dispositions by Division & Code

Division	Case Type Description	Code	Summary	Change	% Change	Absolute Change
Adult	Misdemeanor	CM	103		+13.2%	+12
Adult	Show Cause	SC	51	A	+15.9%	+7
	Other	ОТ	41		+10.8%	+4
	Civil Support	VS	27		+8.0%	+2
	Capias	CA	24	•	-11.1%	-3
	Felony	CF	19	▼	-17.4%	-4
	Family Abuse - Protective Order	FP	16	\Leftrightarrow		-
	Violation of Protective Order	PV	8	▲	+300.0%	+6
	Motion - Protective Order	MP	2	▼	-33.3%	-1
	Remand Support	RS	2	▼	-75.0%	-6
	Non-Family Abuse Protective Order	AP	0	▼	-100.0%	-2
	Protective Order	PC	0	▼	-100.0%	-1
	Restricted License for Non-Support	SL	0	•	-100.0%	-1
	Total		293		4.6%	+13
Juvenile	Custody Visitation	CV	101	•	-18.5%	-23
Javenne	Misdemeanor	DM	38		+171.4%	+24
	Status	ST	27	▼	-30.8%	-12
	Traffic	Т	17		+54.5%	+6
	Felony	DF	13		+85.7%	+6
	Foster Care Review	FC	13	▼	-7.1%	-1
	Permanency Planning	PH	11	\Leftrightarrow		-
	Abuse and Neglect	AN	10	\Leftrightarrow		-
	Initial Foster Care	IF	5	▼	-28.6%	-2
	Paternity	PT	5		+66.7%	+2
	Remand Custody	RC	3	▼	-81.3%	-13
	Remand Visitation	RV	3	▼	-81.3%	-13
	Mental Commitment	MC	2		-	+2
	Terminate Parental Rights	TP	2	▼	-33.3%	-1
	Capias	CA	1		-	+1
	Non-Family Abuse Protective Order	AP	1	\Leftrightarrow		-
	Other	ОТ	1		-	+1
	Temporary Detention Order	TD	1	A	-	+1
	Truancy	TR	1	•	-66.7%	-2
	Civil Violation	CI	0	•	-100.0%	-1
	Entrustment	ET	0	•	-100.0%	-1
	Voluntary Continuing Services and Supp	ort Agreen VA	0	•	-100.0%	-3
	Total		255	•	-10.2%	-29
	GRAND TOTAL		548	•	-2.8%	-16

Dispositions by Major Case Category**

Category	Summary	Change	% Change	Absolute Change
Adult Criminal	184		+3.4%	+6
Child Dependency	41	•	-16.3%	-8
Child in Need of Services/Supervision	1	▼	-66.7%	-2
Custody and Visitation	106	A	-16.5%	-21
Delinquency	52	A	+147.6%	+31
Juvenile Miscellaneous	27	•	-30.8%	-12

* Compared to same time period as previous year

** Case Type Categories are defined in the 2017 Virginia Judicial Workload Assessment

The data reported reflect the case management system. The case types reported may not necessitate judicial involvement.

4/14/2025 10:38:44AM

Bristol

FIPS: 520


District: 28

CPSS - JCMS CASELOAD STATISTICS OF THE JUVENILE & DOMESTIC RELATIONS DISTRICT COURTS anuary 2025 thru March 2025 Dispositions (Compared to January 2024 thru March 2024)			District: 28	Bristol FIPS: 520	
			District. 20	111 5. 520	
New to Workload Study	0	•	-100.0%	-1	
Other	53	A	-31.2%	-24	
Protective Orders	19	▼	-13.6%	-3	
Support	48		+33.3%	+12	
Traffic	17	A	+54.5%	+6	
GRAND TOTAL	548	•	-2.8%	-16	

** Case Type Categories are defined in the 2017 Virginia Judicial Workload Assessment

The data reported reflect the case management system. The case types reported may not necessitate judicial involvement.

January 2025 thru March 2025 Dispositions (Compared to January 2024 thru March 2024)



Dispositions by Division & Code

Division	Case Type Description	Code	Summary	Change	% Change	Absolute Change
Adult	Show Cause	SC	159		+18.7%	+25
Auun	Misdemeanor	CM	76	•	-11.6%	-10
	Civil Support	VS	72		+10.8%	+7
	Other	ОТ	58	▼	-20.5%	-15
	Capias	CA	44	▼	+69.2%	+18
	Felony	CF	33		+135.7%	+19
	Family Abuse - Protective Order	FP	19		+90.0%	+9
	Violation of Protective Order	PV	12		+300.0%	+9
	Remand Support	RS	5		+66.7%	+2
	Motion - Protective Order	MP	2	▼	-50.0%	-2
	Restricted License for Non-Support	SL	1		-	+1
	Non-Family Abuse Protective Order	AP	0	•	-100.0%	-1
	Total		481		14.8%	+62
Juvenile	Custody Visitation	CV	213	•	-2.7%	-6
Juvenne	Status	ST	40	\blacksquare		-
	Misdemeanor	DM	28	•	-6.7%	-2
	Foster Care Review	FC	17		+54.5%	+6
	Terminate Parental Rights	TP	14		-	+14
	Abuse and Neglect	AN	10		+233.3%	+7
	Remand Custody	RC	10		+150.0%	+6
	Remand Visitation	RV	10		+150.0%	+6
	Motion - Protective Order	MP	8	•	-33.3%	-4
	Paternity	PT	8	▼	-33.3%	-4
	Permanency Planning	PH	7	▼	-65.0%	-13
	Traffic	Т	7	•	-41.7%	-5
	Emergency Custody Order	EC	5		+400.0%	+4
	Felony	DF	4	▼	-50.0%	-4
	Initial Foster Care	IF	3		-	+3
	Relief of Custody	CR	3		+200.0%	+2
	Show Cause	SC	2	\Leftrightarrow		-
	Temporary Detention Order	TD	2	•	-50.0%	-2
	Entrustment	ET	1		-	+1
	Non-Family Abuse Protective Order	AP	1	\Leftrightarrow		-
	Truancy	TR	1		-	+1
	Child In Need of Services	CS	0	•	-100.0%	-1
	Total		394	A	2.3%	+9
	GRAND TOTAL		875		8.8%	+71

Dispositions by Major Case Category**

Category	Summary	Change	% Change	Absolute Change
Adult Criminal	294		+26.7%	+62
Child Dependency	55		+57.1%	+20
Child in Need of Services/Supervision	1			0
Custody and Visitation	221	•	-4.3%	-10
Delinquency	34	•	-15.0%	-6
Juvenile Miscellaneous	40	\blacksquare		0

* Compared to same time period as previous year

** Case Type Categories are defined in the 2017 Virginia Judicial Workload Assessment

The data reported reflect the case management system. The case types reported may not necessitate judicial involvement.

CPSS - JCMS CASELOAD STATISTICS OF THE JUVENILE & DO January 2025 thru March 2025 Dispositions (Compared to Januar	District: 28	Smyth FIPS: 173		
Other	90		+1.1%	+1
Protective Orders	30	•	+7.1%	+2
Support	103		+7.3%	+7
Traffic	7	•	-41.7%	-5
GRAND TOTAL	875	A	8.8%	+71

** Case Type Categories are defined in the 2017 Virginia Judicial Workload Assessment

The data reported reflect the case management system. The case types reported may not necessitate judicial involvement.

4/14/2025 10:38:44AM

Source: SCV-SQL-Information

January 2025 thru March 2025 Dispositions (Compared to January 2024 thru March 2024)



Dispositions by Division & Code

Division	Case Type Description	Code	Summary	Change	% Change	Absolute Chang
Adult	Misdemeanor	СМ	119		+0.8%	+
Aduit	Show Cause	SC	85		+193.1%	+5
	Other	OT	84		+7.7%	+
	Civil Support	VS	63		+53.7%	+2
	Felony	CF	51		+34.2%	+1
	Family Abuse - Protective Order	FP	46		+15.0%	+
	Capias	CA	43	▼	+26.5%	+
	Motion - Protective Order	MP	13		+62.5%	+
	Violation of Protective Order	PV	6	•	-72.7%	-1
	Protective Order	PC	2		-	+
	Remand Support	RS	2	•	-33.3%	-
	Violation Family Abuse Protective Order	PS	1		-	+
	Bond Forfeiture	BF	0	•	-100.0%	-7
	Restricted License for Non-Support	SL	0	▼	-100.0%	-
	Total		515	A	24.4%	+10
uvenile	Custody Visitation	CV	215	▼	-7.7%	-1
avenie	Foster Care Review	FC	22		+29.4%	+
	Misdemeanor	DM	22		+69.2%	+
	Permanency Planning	PH	22	•	-18.5%	
	Traffic	Т	20		+25.0%	+-
	Remand Custody	RC	19		+216.7%	+1
	Remand Visitation	RV	19		+137.5%	+1
	Abuse and Neglect	AN	17		+30.8%	+-
	Status	ST	14	•	-30.0%	-
	Felony	DF	12	•	-47.8%	-1
	Terminate Parental Rights	TP	10		+66.7%	+
	Initial Foster Care	IF	6	•	-57.1%	-
	Paternity	PT	4	•	-60.0%	-
	Motion - Protective Order	MP	2		-	+
	Non-Family Abuse Protective Order	AP	2		+100.0%	+
	Temporary Detention Order	TD	2	•	-50.0%	-
	Child In Need of Services	CS	1		-	+
	Emergency Custody Order	EC	11	•	-50.0%	-
	Family Abuse - Protective Order	FP	1		-	+
	Other	ОТ	1		-	+
	Relief of Custody	CR	1	\leftrightarrow		
Truai	Truancy	TR	1	•	-66.7%	-
	Voluntary Continuing Services and Support A	green VA	1	•	-75.0%	-
	Total		415	•	-1.4%	-
	GRAND TOTAL		930		11.4%	+9

Dispositions by Major Case Category**

Category	Summary	Change	% Change	Absolute Change
Adult Criminal	285		+21.3%	+50
Child Dependency	79	•	-3.7%	-3
Child in Need of Services/Supervision	2		-33.3%	-1
Custody and Visitation	219	•	-9.9%	-24

* Compared to same time period as previous year

** Case Type Categories are defined in the 2017 Virginia Judicial Workload Assessment

The data reported reflect the case management system. The case types reported may not necessitate judicial involvement.

4/14/2025 10:38:44AM

FIPS: 191

District: 28

CPSS - JCMS CASELOAD STATISTICS OF THE JUVENILE & DOMESTIC RELATIONS DISTRICT COURTS January 2025 thru March 2025 Dispositions (Compared to January 2024 thru March 2024)			Washington District: 28 FIPS: 191		
Delinquency	34		-5.6%	-2	
Juvenile Miscellaneous	14	▼	-30.0%	-6	
Other	128		+26.7%	+27	
Protective Orders	64		+30.6%	+15	
Support	85		+70.0%	+35	
Traffic	20	A	+25.0%	+4	
GRAND TOTAL	930		11.4%	+95	

** Case Type Categories are defined in the 2017 Virginia Judicial Workload Assessment

The data reported reflect the case management system. The case types reported may not necessitate judicial involvement.

January 2025 thru March 2025 Dispositions (Compared to January 2024 thru March 2024)



District: 29 FIPS: 027



Dispositions by Division & Code

Division	Case Type Description	Code	Summary	Change	% Change	Absolute Change
Adult	Show Cause	SC	45	▼	-22.4%	-13
Auun	Other	ОТ	29	▼	-44.2%	-23
	Misdemeanor	CM	28	•	-26.3%	-10
	Civil Support	VS	13	▼	-55.2%	-16
	Capias	CA	10	▼	-44.4%	-8
	Family Abuse - Protective Order	FP	9		+12.5%	+1
	Felony	CF	7	▼	-22.2%	-2
	Non-Family Abuse Protective Order	AP	1		-	+1
	Remand Support	RS	1		-	+1
	Restricted License for Non-Support	SL	1	\Leftrightarrow		-
	Violation of Protective Order	PV	1		-	+1
	Motion - Protective Order	MP	0	•	-100.0%	-2
	Total		145	▼	-32.6%	-70
Juvenile	Custody Visitation	CV	48	•	-67.3%	-99
Juvenne	Motion - Protective Order	MP	9		-	+9
	Truancy	TR	8	•	-20.0%	-2
	Foster Care Review	FC	7		+16.7%	+1
	Permanency Planning	PH	7	•	-58.8%	-10
	Child at Risk	RI	5	•	-73.7%	-14
	Non-Family Abuse Protective Order	AP	3		+200.0%	+2
	Emergency Custody Order	EC	2		-	+2
	Misdemeanor	DM	2	•	-50.0%	-2
	Paternity	PT	2	\Leftrightarrow		-
	Remand Custody	RC	2	A	-	+2
	Remand Visitation	RV	2		-	+2
	Show Cause	SC	2		-	+2
	Terminate Parental Rights	TP	2	▼	-90.0%	-18
	Traffic	Т	2	•	-71.4%	-5
	Abuse and Neglect	AN	1	•	-83.3%	-5
	Child In Need of Services	CS	1		-	+1
	Felony	DF	1	\Leftrightarrow		_
	Initial Foster Care	IF	1	•	-83.3%	-5
	Status	ST	1	\Leftrightarrow		-
	Temporary Detention Order	TD	1	A	-	+1
	Voluntary Continuing Services and Suppor	rt Agreen VA	1	\Leftrightarrow		-
	Entrustment	ET	0	•	-100.0%	-10
	Relief of Custody	CR	0	•	-100.0%	-2
	Total		110	▼	-57.7%	-150
	GRAND TOTAL		255	•	-46.3%	-220

Dispositions by Major Case Category**

Category	Summary	Change	% Change	Absolute Change
Adult Criminal	83		-24.5%	-27
Child Dependency	24	•	-72.4%	-63
Child in Need of Services/Supervision	9		-10.0%	-1
Custody and Visitation	50	•	-66.4%	-99
Delinquency	5			0

* Compared to same time period as previous year

** Case Type Categories are defined in the 2017 Virginia Judicial Workload Assessment

The data reported reflect the case management system. The case types reported may not necessitate judicial involvement.

January 2025 thru March 2025 Dispositions (Compared to January 2024 thru March 2024)

Buchanan District: 29 FIPS: 027

Juvenile Miscellaneous	1	\Leftrightarrow		0
Other	37	▲	-28.8%	-15
Protective Orders	22	A	+100.0%	+11
Support	22	•	-48.8%	-21
Traffic	2	•	-71.4%	-5
GRAND TOTAL	255	•	-46.3%	-220

* Compared to same time period as previous year


** Case Type Categories are defined in the 2017 Virginia Judicial Workload Assessment

The data reported reflect the case management system. The case types reported may not necessitate judicial involvement.

January 2025 thru March 2025 Dispositions (Compared to January 2024 thru March 2024)

Dickenson

District: 29 FIPS: 051



Dispositions by Division & Code

Division	Case Type Description	Code	Summary	Change	% Change	Absolute Change
Adult	Show Cause	SC	33		+135.7%	+19
Adult	Misdemeanor	CM	32		+60.0%	+12
	Other	ОТ	26		+8.3%	+2
	Civil Support	VS	17	•	-43.3%	-13
	Capias	CA	10		-33.3%	-5
	Family Abuse - Protective Order	FP	9		+125.0%	+5
	Felony	CF	6		+500.0%	+5
	Motion - Protective Order	MP	2		+100.0%	+1
	Non-Family Abuse Protective Order	AP	1	\Leftrightarrow		-
	Remand Support	RS	0	•	-100.0%	-1
	Total		136		22.5%	+25
Juvenile	Custody Visitation	CV	92	•	-15.6%	-17
Juvenne	Felony	DF	21		+600.0%	+18
	Misdemeanor	DM	16		+23.1%	+3
	Child at Risk	RI	6		-	+6
	Permanency Planning	PH	6	•	-14.3%	-1
	Abuse and Neglect	AN	3		-	+3
	Foster Care Review	FC	2	\Leftrightarrow		-
	Status	ST	2	A	+100.0%	+1
	Truancy	TR	2	A	-	+2
	Child In Need of Services	CS	1		-	+1
	Initial Foster Care	IF	1	•	-50.0%	-1
	Paternity	PT	1	•	-66.7%	-2
	Relief of Custody	CR	1		-	+1
	Temporary Detention Order	TD	1		-	+1
	Traffic	Т	1	\Leftrightarrow		-
	Civil Violation	CI	0	•	-100.0%	-1
	Entrustment	ET	0	•	-100.0%	-4
	Show Cause	SC	0	•	-100.0%	-1
	Voluntary Continuing Services and Supp	port Agreen VA	0	•	-100.0%	-2
	Total		156	A	4.7%	+7
	GRAND TOTAL		292		12.3%	+32

Dispositions by Major Case Category**

Category	Summary	Change	% Change	Absolute Change
Adult Criminal	72		+67.4%	+29
Child Dependency	19		+11.8%	+2
Child in Need of Services/Supervision	3		-	+3
Custody and Visitation	93	•	-17.0%	-19
Delinquency	37		+117.6%	+20
Juvenile Miscellaneous	2		+100.0%	+ 1
New to Workload Study	0	•	-100.0%	-1
Other	27		+8.0%	+2
Protective Orders	12		+100.0%	+6
Support	26		-29.7%	-11
Traffic	1	\Leftrightarrow		0

* Compared to same time period as previous year

** Case Type Categories are defined in the 2017 Virginia Judicial Workload Assessment

The data reported reflect the case management system. The case types reported may not necessitate judicial involvement.

CPSS - JCMS CASELOAD STATISTICS OF THE JUVENILE & DOMESTIC RELATIONS DISTRICT COURTS	Dic	kenson
January 2025 thru March 2025 Dispositions (Compared to January 2024 thru March 2024)	District: 29	

GRAND TOTAL	292		12.3%	+32

** Case Type Categories are defined in the 2017 Virginia Judicial Workload Assessment

The data reported reflect the case management system. The case types reported may not necessitate judicial involvement.

January 2025 thru March 2025 Dispositions (Compared to January 2024 thru March 2024)



Dispositions by Division & Code

Division	Case Type Description	Code	Summary	Change	% Change	Absolute Change
A .ll.t	Show Cause	SC	122	▲	+64.9%	+48
Adult	Misdemeanor	CM	41	•	-24.1%	-13
	Other	OT	35	· · · · · · · · · · · · · · · · · · ·	-10.3%	-4
	Capias	CA	24		+60.0%	+9
	Civil Support	VS	21	•	-51.2%	-22
	Family Abuse - Protective Order	FP	18		+20.0%	+3
	Felony	CF	15		+275.0%	+11
	Motion - Protective Order	MP	5	•	-37.5%	-3
	Remand Support	RS	2	•	-60.0%	-3
	Violation of Protective Order	PV	2	▼	-33.3%	-1
	Bond Forfeiture	BF	1	T	-80.0%	-4
	Non-Family Abuse Protective Order	AP	1	T	-50.0%	-1
	Total		287		7.5%	+20
Juvenile	Custody Visitation	CV	105	•	-11.0%	-13
Juvenne	Permanency Planning	PH	17	▼	-10.5%	-2
	Foster Care Review	FC	15	A	+114.3%	+8
	Abuse and Neglect	AN	10	A	+150.0%	+6
	Initial Foster Care	IF	10		+100.0%	+5
	Misdemeanor	DM	9	•	-55.0%	-11
	Traffic	Т	5	•	-16.7%	-1
	Remand Custody	RC	4	▼	-50.0%	-4
	Remand Visitation	RV	4	▼	-50.0%	-4
	Paternity	PT	3	▼	-25.0%	-1
	Show Cause	SC	3	▼	-40.0%	-2
	Motion - Protective Order	MP	2	•	-75.0%	-6
	Status	ST	2		-	+2
	Truancy	TR	2	▼	-50.0%	-2
	Voluntary Continuing Services and Support Agr	een VA	2		-	+2
	Felony	DF	1	▼	-90.0%	-9
	Relief of Custody	CR	1	\Leftrightarrow		-
	Civil Violation	CI	0	•	-100.0%	-2
	Emergency Custody Order	EC	0	•	-100.0%	-2
	Entrustment	ET	Ő	▼	-100.0%	-15
	Mental Commitment	MC	Ő	▼	-100.0%	-1
	Other	ОТ	Ő	•	-100.0%	-2
	Temporary Detention Order	TD	0	▼	-100.0%	-2
	Terminate Parental Rights	TP	0	▼	-100.0%	-18
	Total		195	•	-27.5%	-74
	GRAND TOTAL		482	•	-10.1%	-54

Dispositions by Major Case Category**

Category	Summary	Change	% Change	Absolute Change
Adult Criminal	151		+9.4%	+13
Child Dependency	55	A	-20.3%	-14
Child in Need of Services/Supervision	2	▼	-71.4%	-5
Custody and Visitation	108	•	-11.5%	-14
Delinquency	13	•	-59.4%	-19

* Compared to same time period as previous year

** Case Type Categories are defined in the 2017 Virginia Judicial Workload Assessment

The data reported reflect the case management system. The case types reported may not necessitate judicial involvement.

4/14/2025 10:38:44AM

Russell

CPSS - JCMS CASELOAD STATISTICS OF THE JUVENILE & DON January 2025 thru March 2025 Dispositions (Compared to January		STRICT COURTS	District: 29	Russell FIPS: 167
Juvenile Miscellaneous	2		_	+2
New to Workload Study	0	•	-100.0%	-2
Other	45	•	-32.8%	-22
Protective Orders	26	▼	-21.2%	-7
Support	75		+25.0%	+15
Traffic	5	•	-16.7%	-1
GRAND TOTAL	482	▼	-10.1%	-54

** Case Type Categories are defined in the 2017 Virginia Judicial Workload Assessment

The data reported reflect the case management system. The case types reported may not necessitate judicial involvement.

January 2025 thru March 2025 Dispositions (Compared to January 2024 thru March 2024)



Dispositions by Division & Code

. ,						
Division	Case Type Description	Code	Summary	Change	% Change	Absolute Change
Adult	Misdemeanor	CM	99	▼	-31.3%	-45
Addit	Other	ОТ	85	▼	+1.2%	+1
	Show Cause	SC	71	▼	-11.3%	-9
	Civil Support	VS	42	▼	-22.2%	-12
	Felony	CF	19	•	-74.0%	-54
	Capias	CA	17	•	-46.9%	-15
	Family Abuse - Protective Order	FP	16	▼	-40.7%	-11
	Motion - Protective Order	MP	5	•	-28.6%	-2
	Non-Family Abuse Protective Order	AP	3		+50.0%	+1
	Remand Support	RS	2	\Leftrightarrow		-
	Restricted License for Non-Support	SL	0	•	-100.0%	-1
	Total		359	•	-29.1%	-147
luvenile	Custody Visitation	CV	212	▼	-3.6%	-8
uvenne	Felony	DF	34		+385.7%	+27
	Abuse and Neglect	AN	21	\Leftrightarrow		-
	Traffic	Т	16	•	-15.8%	-3
	Misdemeanor	DM	13	▼	-7.1%	-1
	Motion - Protective Order	MP	12	▼	-50.0%	-12
	Remand Custody	RC	12		+33.3%	+3
	Terminate Parental Rights	ТР	11		+1,000.0%	+10
	Other	ОТ	10		+400.0%	+8
	Permanency Planning	PH	9	•	-10.0%	-1
	Initial Foster Care	IF	7	•	-22.2%	-2
	Entrustment	ET	6		-	+6
	Foster Care Review	FC	5	•	-50.0%	-5
	Truancy	TR	5	\leftrightarrow		-
	Status	ST	3	▼	-82.4%	-14
	Non-Family Abuse Protective Order	AP	2	A	-	+2
	Voluntary Continuing Services and Support	rt Agreen VA	2		-	+2
	Paternity	PT	1	▼	-75.0%	-3
	Protective Order	PC	1		-	+1
	Show Cause	SC	1	•	-80.0%	-4
	Temporary Detention Order	TD	1	\Leftrightarrow		-
	Child at Risk	RI	0	•	-100.0%	-2
	Child In Need of Services	CS	0	•	-100.0%	-4
	Emergency Custody Order	EC	0 0	▼	-100.0%	-1
	Relief of Custody	CR	Ő	T	-100.0%	-2
	Total		384	•	-0.8%	-3
	GRAND TOTAL		743	•	-16.8%	-150

Dispositions by Major Case Category**

Category	Summary	Change	% Change	Absolute Change
Adult Criminal	190	•	-38.7%	-120
Child Dependency	61		+10.9%	+6
Child in Need of Services/Supervision	5	▼	-50.0%	-5
Custody and Visitation	213	•	-4.9%	-11
Delinquency	49		+96.0%	+24

* Compared to same time period as previous year

** Case Type Categories are defined in the 2017 Virginia Judicial Workload Assessment

The data reported reflect the case management system. The case types reported may not necessitate judicial involvement.

4/14/2025 10:38:44AM

District: 29

January 2025 thru March 2025 Dispositions (Compared to January 2024 thru March 2024)

Tazewell District: 29 FIPS: 185

Juvenile Miscellaneous	3	▼	-82.4%	-14
Other	110		+11.1%	+11
Protective Orders	38		-36.7%	-22
Support	58	▼	-21.6%	-16
Traffic	16	▼	-15.8%	-3
GRAND TOTAL	743	▼	-16.8%	-150

* Compared to same time period as previous year

** Case Type Categories are defined in the 2017 Virginia Judicial Workload Assessment

The data reported reflect the case management system. The case types reported may not necessitate judicial involvement.

4/14/2025 10:38:44AM

Source: SCV-SQL-Information

January 2025 thru March 2025 Dispositions (Compared to January 2024 thru March 2024)



2025 Overall GRAND TOTAL	Distribution of Caseload			Change	e*	Percentage (%) of Case	load	
473 ⁺⁶⁷ _{16.5%}	Adult Juvenile	212 261	45% 55%	41.3% ▲ 2.0% ▲	+62 +5	Adult Juvenile	<u>2024</u> 36.9% 63.1%	<u>2025</u> 44.8% 55.2%
2025	GRAND TOTAL	473	100%	16.5% ▲	+67	GRAND TOTAL	100%	100%

Dispositions by Division & Code

Division	Case Type Description	Code	Summary	Change	% Change	Absolute Change
Adult	Other	ОТ	54		+74.2%	+23
Adult	Misdemeanor	CM	44		+25.7%	+9
	Show Cause	SC	43	A	+4.9%	+2
	Capias	CA	27		+237.5%	+19
	Civil Support	VS	19	▲	+26.7%	+4
	Family Abuse - Protective Order	FP	18	A	+125.0%	+10
	Felony	CF	3	▼	-57.1%	-4
	Motion - Protective Order	MP	3	▲	+50.0%	+1
	Remand Support	RS	1	A	-	+1
	Non-Family Abuse Protective Order	AP	0	▼	-100.0%	-2
	Restricted License for Non-Support	SL	0	V	-100.0%	-1
	Total		212		41.3%	+62
Juvenile	Custody Visitation	CV	165		+39.8%	+47
avenne	Permanency Planning	PH	24		+41.2%	+7
	Terminate Parental Rights	TP	15		+50.0%	+5
	Foster Care Review	FC	12	•	-53.8%	-14
	Truancy	TR	11		+120.0%	+6
	Initial Foster Care	IF	5		+25.0%	+1
	Abuse and Neglect	AN	4	•	-42.9%	-3
	Remand Custody	RC	4		-	+4
	Traffic	Т	4	▼	-86.7%	-26
	Misdemeanor	DM	3	•	-90.9%	-30
	Remand Visitation	RV	2		-	+2
	Show Cause	SC	2		+100.0%	+1
	Capias	CA	1	A	-	+1
	Child at Risk	RI	1		-	+1
	Child In Need of Services	CS	1		-	+1
	Entrustment	ET	1	A	-	+1
	Felony	DF	1	•	-50.0%	-1
	Non-Family Abuse Protective Order	AP	1	A	-	+1
	Other	ОТ	1	A	-	+1
	Paternity	PT	1	•	-50.0%	-1
	Relief of Custody	CR	1		_	+1
	Restoration of Parental Rights	RR	1		-	+1
	Status	ST	0	•	-100.0%	-1
	Total		261	A	2.0%	+5
	GRAND TOTAL		473		16.5%	+67

Dispositions by Major Case Category**

Category	Summary	Change	% Change	Absolute Change
Adult Criminal	83		+27.7%	+18
Child Dependency	63		-1.6%	-1
Child in Need of Services/Supervision	13		+160.0%	+8
Custody and Visitation	167		+39.2%	+47
Delinquency	5	•	-86.1%	-31
Juvenile Miscellaneous	0	▼	-100.0%	-1

* Compared to same time period as previous year

** Case Type Categories are defined in the 2017 Virginia Judicial Workload Assessment

The data reported reflect the case management system. The case types reported may not necessitate judicial involvement.

January 2025 thru March 2025 Dispositions (Compared to January 2024 thru March 2024)

Lee District: 30 FIPS: 105

Other	63		+103.2%	+32
Protective Orders	22		+83.3%	+10
Support	53		+26.2%	+11
Traffic	4	▼	-86.7%	-26
GRAND TOTAL	473	A	16.5%	+67

* Compared to same time period as previous year

** Case Type Categories are defined in the 2017 Virginia Judicial Workload Assessment

The data reported reflect the case management system. The case types reported may not necessitate judicial involvement.

January 2025 thru March 2025 Dispositions (Compared to January 2024 thru March 2024)



Dispositions by Division & Code

Division	Case Type Description	Code	Summary	Change	% Change	Absolute Change
	Misdemeanor	СМ	37		-11.9%	-5
Adult	Other	OT	24		+14.3%	+3
	Show Cause	SC	19		+35.7%	+5
	Capias	CA	19	-	+75.0%	+6
	Family Abuse - Protective Order	FP	14		+225.0%	+9
	Felony	CF	12		+20.0%	+2
	Civil Support	VS	11	-	-15.4%	-2
	Non-Family Abuse Protective Order	AP	5		+66.7%	+2
	Motion - Protective Order	MP	3		+50.0%	+1
	Remand Support	RS	0	-	-100.0%	-3
	Total	110	138	_	15.0%	+18
luvonilo	Custody Visitation	CV	100		+12.4%	+11
Juvenile	Misdemeanor	DM	19	•	-62.0%	-31
	Traffic	Т	14	•	-17.6%	-3
	Permanency Planning	PH	11		+57.1%	+4
	Paternity	РТ	6		+500.0%	+5
	Terminate Parental Rights	ТР	4		+100.0%	+2
	Foster Care Review	FC	3	▼	-75.0%	-9
	Truancy	TR	3		-	+3
	Emergency Custody Order	EC	2		-	+2
	Felony	DF	2	▼	-84.6%	-11
	Remand Custody	RC	2	•	-60.0%	-3
	Remand Visitation	RV	2	•	-60.0%	-3
	Abuse and Neglect	AN	-		-	+1
	Child In Need of Services	CS	1	•	-50.0%	-1
	Voluntary Continuing Services and Suppo	rt Agreen VA	1	\leftrightarrow		-
	Capias	CA	0 0	▼	-100.0%	-1
	Initial Foster Care	IF	Ő	•	-100.0%	-2
	Non-Family Abuse Protective Order	AP	Ő	•	-100.0%	-1
	Status	ST	Ō	▼	-100.0%	-1
	Total		171	•	-18.2%	-38
	GRAND TOTAL		309	•	-6.1%	-20

Dispositions by Major Case Category**

Category	Summary	Change	% Change	Absolute Change
Adult Criminal	74		+8.8%	+6
Child Dependency	20	A	-16.7%	-4
Child in Need of Services/Supervision	4	A	+100.0%	+2
Custody and Visitation	106		+17.8%	+16
Delinquency	21	•	-67.2%	-43
Juvenile Miscellaneous	0	•	-100.0%	-1
Other	30	A	-11.8%	-4
Protective Orders	21		+110.0%	+11
Support	19			0
Traffic	14	•	-17.6%	-3

* Compared to same time period as previous year

** Case Type Categories are defined in the 2017 Virginia Judicial Workload Assessment

The data reported reflect the case management system. The case types reported may not necessitate judicial involvement.

4/14/2025 10:38:44AM

Scott

CPSS - JCMS CASELOAD STATISTICS OF THE JUVENILE & DOMESTIC RELATIONS DISTRICT COURTS		Scott
January 2025 thru March 2025 Dispositions (Compared to January 2024 thru March 2024)	District: 30	

GRAND TOTAL 309 ▼ -6.1% -20

* Compared to same time period as previous year

** Case Type Categories are defined in the 2017 Virginia Judicial Workload Assessment

The data reported reflect the case management system. The case types reported may not necessitate judicial involvement.

January 2025 thru March 2025 Dispositions (Compared to January 2024 thru March 2024)



Dispositions by Division & Code

Division	Case Type Description	Code	Summary	Change	% Change	Absolute Change
Adult	Other	ОТ	105	•	-6.3%	-7
Auun	Misdemeanor	CM	93	•	-17.7%	-20
	Show Cause	SC	72		+22.0%	+13
	Civil Support	VS	52		+4.0%	+2
	Capias	CA	39		+62.5%	+15
	Family Abuse - Protective Order	FP	32	•	-40.7%	-22
	Felony	CF	26		-21.2%	-7
	Motion - Protective Order	MP	2	•	-60.0%	-3
	Non-Family Abuse Protective Order	AP	1	▼	-80.0%	-4
	Remand Support	RS	1		-	+1
	Total		423	•	-7.0%	-32
Juvenile	Custody Visitation	CV	191	•	-35.7%	-106
Javenne	Misdemeanor	DM	26	•	-21.2%	-7
	Permanency Planning	PH	20		+5.3%	+1
	Foster Care Review	FC	17		-5.6%	-1
	Abuse and Neglect	AN	15		+66.7%	+6
	Terminate Parental Rights	TP	11		+57.1%	+4
	Truancy	TR	10		-23.1%	-3
	Child at Risk	RI	9	•	-40.0%	-6
	Traffic	Т	9		+50.0%	+3
	Initial Foster Care	IF	5	•	-44.4%	-4
	Entrustment	ET	4		-	+4
	Felony	DF	4	•	-20.0%	-1
	Other	OT	4		-	+4
	Relief of Custody	CR	4		+100.0%	+2
	Child In Need of Services	CS	3		+200.0%	+2
	Non-Family Abuse Protective Order	AP	3	\leftrightarrow		-
	Status	ST	3	•	-62.5%	-5
	Show Cause	SC	2	•	-33.3%	-1
	Paternity	PT	1		-	+1
	Capias	CA	0	▼	-100.0%	-1
	Remand Visitation	RV	0	•	-100.0%	-1
	Total		341	•	-24.2%	-109
	GRAND TOTAL		764	•	-15.6%	-141

Dispositions by Major Case Category**

Category	Summary	Change	% Change	Absolute Change
Adult Criminal	185	•	-10.2%	-21
Child Dependency	85		+7.6%	+6
Child in Need of Services/Supervision	13	A	-7.1%	-1
Custody and Visitation	192		-35.4%	-105
Delinquency	32	•	-23.8%	-10
Juvenile Miscellaneous	3	•	-62.5%	-5
Other	110		-2.7%	-3
Protective Orders	38	•	-43.3%	-29
Support	97	A	+32.9%	+24

* Compared to same time period as previous year

** Case Type Categories are defined in the 2017 Virginia Judicial Workload Assessment

The data reported reflect the case management system. The case types reported may not necessitate judicial involvement.

4/14/2025 10:38:44AM

Wise

CPSS - JCMS CASELOAD STATISTICS OF THE JUVENILE & DON January 2025 thru March 2025 Dispositions (Compared to January	District: 30	Wise FIPS: 195		
	0		50.000	2
Traffic	9		+50.0%	+3
GRAND TOTAL	764	•	-15.6%	-141

** Case Type Categories are defined in the 2017 Virginia Judicial Workload Assessment

The data reported reflect the case management system. The case types reported may not necessitate judicial involvement.

January 2025 thru March 2025 Dispositions (Compared to January 2024 thru March 2024)



District: 31 FIPS: 153



Dispositions by Division & Code

Division	Case Type Description	Code	Summary	Change	% Change	Absolute Change
Adult	Misdemeanor	CM	693		+0.1%	+1
Auun	Other	ОТ	500	▼	+9.6%	+44
	Civil Support	VS	363	•	-10.1%	-41
	Show Cause	SC	342		+7.9%	+25
	Capias	CA	263		+45.3%	+82
	Felony	CF	204	•	-30.1%	-88
	Family Abuse - Protective Order	FP	162	▼	-3.6%	-6
	Remand Support	RS	17	▼	-5.6%	-1
	Non-Family Abuse Protective Order	AP	16	•	-23.8%	-5
	Protective Order	PC	16		+128.6%	+9
	Motion - Protective Order	MP	10	▼	-9.1%	-1
	Violation of Protective Order	PV	7		+40.0%	+2
	Criminal Support	CS	0	▼	-100.0%	-1
	Restricted License for Non-Support	SL	0	•	-100.0%	-3
	Total		2,593		0.7%	+17
Juvenile	Custody Visitation	CV	988	▼	-9.2%	-100
	Misdemeanor	DM	389	▼	-2.3%	-9
	Traffic	Т	224	•	-7.8%	-19
	Felony	DF	147	•	-16.0%	-28
	Truancy	TR	30	•	-23.1%	-9
	Motion - Protective Order	MP	28	•	-40.4%	-19
	Status	ST	26	▼	-23.5%	-8
	Foster Care Review	FC	25	A	+25.0%	+5
	Remand Custody	RC	21	▼	-22.2%	-6
	Remand Visitation	RV	21	•	-19.2%	-5
	Permanency Planning	PH	19	•	-24.0%	-6
	Abuse and Neglect	AN	17	▼	-29.2%	-7
	Paternity	PT	12	▼	-29.4%	-5
	Non-Family Abuse Protective Order	AP	10	•	-66.7%	-20
	Child In Need of Services	CS	9	▼	-55.0%	-11
	Initial Foster Care	IF	7	•	-22.2%	-2
	Terminate Parental Rights	TP	5	•	-16.7%	-1
	Voluntary Continuing Services and Support Ag	green VA	4	\Leftrightarrow		-
	Temporary Detention Order	TD	3		+50.0%	+1
	Mental Commitment	MC	2	\Leftrightarrow		-
	Capias	CA	1	\Leftrightarrow		-
	Show Cause	SC	1		-75.0%	-3
	Civil Violation	CI	0	•	-100.0%	-1
	Family Abuse - Protective Order	FP	Ő	▼	-100.0%	-1
	Juvenile Support	JS	0	•	-100.0%	-1
	Other	OT	0	•	-100.0%	-3
	Relief of Custody	CR	0	▼	-100.0%	-2
	Violation Family Abuse Protective Order	PS	0	•	-100.0%	-2
	Total		1,989	V	-11.6%	-262
	GRAND TOTAL		4,582	•	-5.1%	-245

* Compared to same time period as previous year

** Case Type Categories are defined in the 2017 Virginia Judicial Workload Assessment

The data reported reflect the case management system. The case types reported may not necessitate judicial involvement.

January 2025 thru March 2025 Dispositions (Compared to January 2024 thru March 2024)

Prince William

District: 31 FIPS: 153

Dispositions by Major Case Category**				
Category	Summary	Change	% Change	Absolute Change
Adult Criminal	1,422		+2.7%	+37
Child Dependency	77	•	-14.4%	-13
Child in Need of Services/Supervision	39	•	-38.1%	-24
Custody and Visitation	1,000	▼	-9.5%	-105
Delinquency	538	A	-6.6%	-38
Juvenile Miscellaneous	26	•	-23.5%	-8
New to Workload Study	0	▼	-100.0%	-1
Other	564	▼	+5.6%	+30
Protective Orders	226	•	-18.7%	-52
Support	466	•	-10.0%	-52
Traffic	224	•	-7.8%	-19
GRAND TOTAL	4,582	▼	-5.1%	-245

* Compared to same time period as previous year

** Case Type Categories are defined in the 2017 Virginia Judicial Workload Assessment

The data reported reflect the case management system. The case types reported may not necessitate judicial involvement.

January 2025 thru March 2025 Dispositions (Compared to January 2024 thru March 2024)

Accomack

District: 32 FIPS: 001



Dispositions by Division & Code

Division	Case Type Description	Code	Summary	Change	% Change	Absolute Change
Adult	Misdemeanor	CM	56		+24.4%	+11
Auun	Civil Support	VS	45		+104.5%	+23
	Other	ОТ	43		+59.3%	+16
	Show Cause	SC	40		+42.9%	+12
	Capias	CA	15		+36.4%	+4
	Family Abuse - Protective Order	FP	14		+16.7%	+2
	Felony	CF	5	▼	-54.5%	-6
	Criminal Support	CS	1	A	-	+1
	Remand Support	RS	1	▼	-50.0%	-1
	Non-Family Abuse Protective Order	AP	0	▼	-100.0%	-1
	Total		220		38.4%	+61
Juvenile	Custody Visitation	CV	122	▼	-11.6%	-16
Juvenne	Misdemeanor	DM	23	A	+64.3%	+9
	Traffic	Т	18	A	+28.6%	+4
	Felony	DF	5		+400.0%	+4
	Status	ST	4	A	+300.0%	+3
	Abuse and Neglect	AN	3	\Leftrightarrow		-
	Permanency Planning	PH	3	•	-25.0%	-1
	Truancy	TR	3	A	+50.0%	+1
	Temporary Detention Order	TD	2		+100.0%	+1
	Terminate Parental Rights	TP	2		-	+2
	Initial Foster Care	IF	1	▼	-66.7%	-2
	Paternity	PT	1	•	-66.7%	-2
	Emergency Custody Order	EC	0		-100.0%	-2
	Foster Care Review	FC	0	▼	-100.0%	-4
	Non-Family Abuse Protective Order	AP	0	•	-100.0%	-1
	Other	ОТ	0		-100.0%	-5
	Remand Custody	RC	0	•	-100.0%	-5
	Remand Visitation	RV	0	•	-100.0%	-6
	Total		187	•	-9.7%	-20
	GRAND TOTAL		407		11.2%	+41

Dispositions by Major Case Category**

Summary	Change	% Change	Absolute Change
97		+18.3%	+15
9	A	-35.7%	-5
3		+50.0%	+1
123	▼	-12.8%	-18
28		+86.7%	+13
4		+300.0%	+3
46	▼	-4.2%	-2
14	$\mathbf{\nabla}$		0
65		+85.7%	+30
18		+28.6%	+4
407	A	11.2%	+41
	97 9 3 123 28 4 4 6 14 65 18	97 ▲ 9 ▲ 3 ▲ 123 ✓ 28 ▲ 4 ▲ 46 ✓ 14 ✓ 65 ▲ 18 ▲	$\begin{array}{c c c c c c c c c c c c c c c c c c c $

* Compared to same time period as previous year

** Case Type Categories are defined in the 2017 Virginia Judicial Workload Assessment

The data reported reflect the case management system. The case types reported may not necessitate judicial involvement.

** Case Type Categories are defined in the 2017 Virginia Judicial Workload Assessment

The data reported reflect the case management system. The case types reported may not necessitate judicial involvement.

January 2025 thru March 2025 Dispositions (Compared to January 2024 thru March 2024)

Northampton

District: 32 FIPS: 131



Dispositions by Division & Code

	GRAND TOTAL		157	•	-9.2%	-16
	Total		79	▼	-22.5%	-23
	Temporary Detention Order	TD	0	•	-100.0%	-1
	Paternity	PT	Ő	•	-100.0%	-2
	Mental Commitment	MC	O	•	-100.0%	-1
	Status	ST	1		-	+
	Permanency Planning	PH	1		-	+1
	Abuse and Neglect	AN	1		-92.3%	-12
	Remand Visitation	RV	4		_	+2
	Remand Custody	RC	1		0	+4
	Traffic	T	8	•	-42.9% -36.4%	-(
	Truancy Felony	DF	9	-	-42.9%	-6
	Misdemeanor	TR	20		+350.0%	-17 +7
Juvenile	Custody Visitation	CV DM	24	_	+14.3% -45.9%	+3 -17
	Total		78		9.9%	+7
	Motion - Protective Order	MP	0		-100.0%	- ^
	Remand Support	RS	1		-	+ 1
	Felony	CF	1	•	-85.7%	-6
	Capias	CA	4	\Leftrightarrow		
	Family Abuse - Protective Order	FP	7	•	-12.5%	-1
	Show Cause	SC	9	▼	-25.0%	-3
	Civil Support	VS	14		+100.0%	+7
Adult	Other	ОТ	17	•	-5.6%	-1
Adult	Misdemeanor	CM	25		+78.6%	+11
Division	Case Type Description	Code	Summary	Change	% Change	Absolute Change

Dispositions by Major Case Category**

Category	Summary	Change	% Change	Absolute Change
Adult Criminal	36	▼	+12.5%	+4
Child Dependency	2	A	-84.6%	-11
Child in Need of Services/Supervision	9	A	+350.0%	+7
Custody and Visitation	24	▼	+4.3%	+1
Delinquency	28	•	-45.1%	-23
Juvenile Miscellaneous	1	A	-	+1
Other	26		+30.0%	+6
Protective Orders	7	▼	-22.2%	-2
Support	17	A	+41.7%	+5
Traffic	7	▼	-36.4%	-4
GRAND TOTAL	157	•	-9.2%	-16

* Compared to same time period as previous year

** Case Type Categories are defined in the 2017 Virginia Judicial Workload Assessment

The data reported reflect the case management system. The case types reported may not necessitate judicial involvement.